



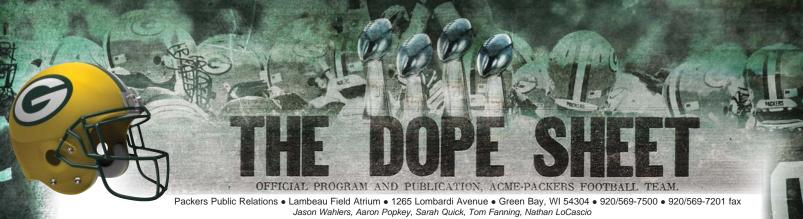


Steelers.

Packers Weekly Media Information Packet

GREEN BAY PACKERS OF PITTSBURGH STEELERS

Sunday, August 23, 2015 @ 12 pm CDT • Heinz Field



VOL. XVII; NO. 4

GREEN BAY, AUG. 18, 2015

PRESEASON WEEK 2

GREEN BAY (1-0) AT PITTSBURGH (0-2) Sunday, Aug. 23 ● Heinz Field ● Noon CDT

PACKERS TRAVEL TO PITTSBURGH TO FACE THE STEELERS

The Green Bay Packers stay on the road for their second preseason game against the Pittsburgh Steelers at Heinz Field.

- ► The last time the Packers played a preseason game on a Sunday was on Aug. 13, 2000, at the Denver Broncos.
- Due to Major League Baseball moving the San Francisco
 Giants at Pittsburgh Pirates from a day game to a night
 game, the kickoff time for the Packers and Steelers was changed from 6
 p.m. CDT to noon CDT.
- It will be the first time since 1995 that the Packers have played a preseason game that kicked off at noon CDT. During the 1995 preseason, Green Bay played three of four games at noon CDT, including a game at Pittsburgh on Sunday, Aug. 13.
- ▶ Dating back to 1990, it will be the 16th time Green Bay has played a preseason game that kicked off prior to 5 p.m. CDT and just the fifth time since 2000.
- ► Of the prior 15 preseason games the Packers have played that kicked off before 5 p.m. CDT since 1990, only five have taken place outside the state of Wisconsin.
- It will be the 25th preseason meeting between Green Bay and Pittsburgh but just the sixth since 1970. The Packers lead the preseason series 14-9-1, and have won each of the last three matchups.
- ► The 14 wins are the most Green Bay has against any AFC team during the preseason.
- ▶ Both teams are led by head coaches that have won a Super Bowl and rank in the top five among active coaches (min. 50 games) in regular-season winning percentage.
- ▶ Overall, Packers head coach **Mike McCarthy** and Steelers head coach Mike Tomlin have faced each other as head coaches five times, with McCarthy coming out victorious in a preseason contest and Super Bowl XLV and Tomlin winning both regular-season contests. All five games were decided by a touchdown or less (four points, one point, six points, seven points).
- ▶ The Packers' next preseason contest comes on Saturday, Aug. 29, at 7 p.m. CDT, when they host the Philadelphia Eagles at Lambeau Field. It will be the preseason home opener and the 66th annual Upper Midwest Shrine Game, in which the Packers donate a percentage of the gate to the Shriner's Hospitals for Children.

WITH THE CALL

Flagshipped by Milwaukee's WTMJ-TV and in conjunction with WGBA-TV in Green Bay, the game will be televised over the 16-station Packers TV Network throughout the state of Wisconsin, Upper Michigan, northeastern Minnesota, the Quad Cities, Des Moines, Cedar Rapids and Waterloo in Iowa, Omaha in Nebraska, Anchorage, Fairbanks and Juneau in Alaska and Honolulu in Hawaii.

- ▶ The top-notch broadcast team includes CBS's **Kevin Harlan** (play-by-play) alongside fellow CBS broadcaster **Rich Gannon** (analyst), with **Rod Burks** of WTMJ-TV and **Olivia Harlan** serving as the sideline reporters. An informative half-hour pregame show will air prior to the game, hosted by **Lance Allan** of WTMJ-TV, and featuring former Packers tackle **Mark Tauscher**.
- In addition to WTMJ-TV (Milwaukee) and WGBA-TV (Green Bay), preseason games will be televised over WKOW/ABC, Madison, Wis.; WAOW/ABC, Wausau/Rhinelander, Wis.; WXOW/ABC, La Crosse, Wis.; WQOW/

ABC, Eau Claire, Wis.; WLUC/NBC, Escanaba/Marquette, Mich.; KQDS-TV/FOX, Duluth/Superior, Minn.; KGCW-TV/CW, Davenport, Iowa (Quad Cities); KWWL-TV/NBC, Cedar Rapids/Waterloo, Iowa; KCWI-TV/CW, Des Moines, Iowa; KMTV-TV/CBS, Omaha, Neb.; KYUR/ABC, Anchorage, Alaska; KATN/ABC, Fairbanks, Alaska; KJUD/ABC, Juneau, Alaska; and KFVE-TV in Honolulu, Hawaii.

►In its fourth season, in conjunction with the Packers TV Network, Telemundo Wisconsin (WYTU-TV in Milwaukee, WACY-TV/My32 in Green Bay/Appleton and on Charter Cable elsewhere in Wisconsin) will broadcast four preseason games with **Kevin Holden** (play-by-play) and **Epigmenio (Epi) Guerrero** (analyst) calling the action.

Milwaukee's WTMJ (620 AM), airing Green Bay games since November 1929, heads up the Packers Radio Network that is made up of 50 stations in five states. Wayne Larrivee (play-by-play) and two-time Packers Pro Bowler Larry McCarren (analyst) call the action. McCarren first joined the team's broadcasts in 1995 and enters his 21st season calling Packers' games. After originally being paired together in 1999, McCarren and Larrivee enter their 17th season of broadcasts together.

PRESEASON

| Date | Opponent | Time (CT) | TV |
|---------------|-------------------------------|-----------|------------|
| Thu., Aug. 13 | at New England Patriots | W, 22-11 | 68,756 |
| Sun., Aug. 23 | at Pittsburgh Steelers | 12 p.m. | Packers TV |
| Sat., Aug. 29 | PHILADELPHIA EAGLES (Gold Pkg | .) 7 p.m. | Packers TV |
| | (Midwest Shrine Game) | | |
| Thu., Sept. 3 | NEW ORLEANS SAINTS | 6 p.m. | Packers TV |
| | (Richan's Charities Game) | | |

All Packers preseason games will also appear on Telemundo Wisconsin

REGULAR SEASON

| Date | Opponent | Time (CT) | TV |
|----------------|--------------------------------|------------|----------|
| Sun., Sept. 13 | at Chicago Bears | 12 p.m. | FOX |
| Sun., Sept. 20 | SEATTLE SEAHAWKS | 7:30 p.m. | NBC |
| Mon., Sept. 28 | KANSAS CITY CHIEFS (Gold Pkg.) | 7:30 p.m. | ESPN |
| Sun., Oct. 4 | at San Francisco 49ers | 3:25 p.m. | FOX |
| Sun., Oct. 11 | ST. LOUIS RAMS | *12 p.m. | CBS |
| Sun., Oct. 18 | SAN DIEGO CHARGERS | *3:25 p.m. | CBS |
| Sun., Oct. 25 | BYE | | |
| Sun., Nov. 1 | at Denver Broncos | *7:30 p.m. | NBC |
| Sun., Nov. 8 | at Carolina Panthers | *12 p.m. | FOX |
| Sun., Nov. 15 | DETROIT LIONS (Gold Pkg.) | *12 p.m. | FOX |
| Sun., Nov. 22 | at Minnesota Vikings | *12 p.m. | FOX |
| Thu., Nov. 26 | CHICAGO BEARS | 7:30 p.m. | NBC |
| Thu., Dec. 3 | at Detroit Lions | 7:25 p.m. | CBS/NFLN |
| Sun., Dec. 13 | DALLAS COWBOYS | *3:25 p.m. | FOX |
| Sun., Dec. 20 | at Oakland Raiders | *3:05 p.m. | FOX |
| Sun., Dec. 27 | at Arizona Cardinals | *3:25 p.m. | FOX |
| Sun., Jan. 3 | MINNESOTA VIKINGS | *12 p.m. | FOX |

*-Start time and broadcast may shift due to NFL flexible scheduling

NFL POSTSEASON DATES

| Jan. | 9-10 | AFC and NFC Wild Card Playoffs |
|------|-------|--|
| Jan. | 16-17 | AFC and NFC Divisional Playoffs |
| Jan. | 24 | AFC and NFC Championship Games |
| Jan. | 31 | Pro Bowl, Aloha Stadium, Honolulu, Hawaii |
| Feb. | 7 | Super Bowl 50, Levi's Stadium, Santa Clara, California |





BREAKING DOWN THE ROSTER

The Packers have an 87-man roster that is composed of 43 offensive players, 41 defensive players and three specialists.

- ► Of the 87 players on Green Bay's roster, 41 of them (47.1 percent) were draft picks of the Packers. Dating back to 2009, Green Bay has selected eight players in the first round, seven of which are still on the team.
- ► Green Bay has 44 players on the roster that began their careers as nondrafted free agents, with 31 of those originally signed by Green Bay.
- ► More than 60 percent of the players (53 of 87, 60.9 percent) on Green Bay's roster entered the league as a sixth-round or seventh-round pick or as a non-drafted player.
- ► The Packers have six players on the roster that played in the NFL prior to the 2009 season. Four of those players were draft picks of the Packers (QB Aaron Rodgers, K Mason Crosby, WR Jordy Nelson and G Josh Sitton) and five have made at least one Pro Bowl (FB John Kuhn, Rodgers, Nelson, LB Julius Peppers and Sitton).
- ► Of the 87 players on the roster, 72 began their pro careers with the Packers (82.8 percent).
- ▶ Only 20 of the 87 players on the roster (22.9 percent) were selected in the first three rounds of the draft, with 19 being drafted by the Packers.
- ▶ Of the 87 players on the roster, 77 of them (88.5 percent) are 28 years old or younger (as of Aug. 23) and 51 players (58.6 percent) are 24 years old or younger.

GREEN BAY'S ROSTER ... BY AGE (as of Aug. 23) 51 players 21-24 25-28 26 players 29-32 9 players 33-plus 1 players **BY EXPERIENCE** R-1 36 players 2-3 26 players 4-5 7 players 6-9 15 players 10-plus 3 players **BY DRAFT ROUND** 1st 9 players 2nd/3rd 11 players 4th/5th 14 players 6th/7th 9 players Undrafted 44 players

PACKERS WIN PRESEASON OPENER

Green Bay opened its preseason slate last Thursday night at New England. The Packers came out victorious (22-11) against the defending Super Bowl champions at Gillette Stadium in Foxborough, Mass.

- ►It was Green Bay's first victory in the preseason opener since beating the Cleveland Browns at Lambeau Field in 2009.
- ► The Packers scored at least a field goal in all four quarters while only giving up points to the Patriots in the second quarter.
- ► All four of Green Bay's quarterbacks played, combining to complete 27 of 43 passes (62.8 percent) for 295 yards, two touchdowns and a passer rating of 98.5.
- ► QB Aaron Rodgers recorded a team-high 117 passing yards and QB Scott Tolzien and QB Brett Hundley both completed a touchdown

pass and finished with a passer rating above 100.0.

- ► The Packers' starting offense, led by Rodgers, played a total of three drives in the first quarter, controlling the ball for 12:19 by having two drives of 14 and 15 plays that traveled more than 70 yards each.
- ► Green Bay's backup offensive units produced three touchdowns in the final three quarters.
- ► The Packers recorded 406 total net yards on 80 plays (5.1 avg.) while limiting New England to 211 total net yards on 59 plays (3.6 avg.).
- ► Green Bay completed passes to 16 different players, with nine recording multiple receptions.
- ► The Packers totaled 133 rushing yards on 34 attempts (3.9 avg.) and were led by rookie RB **Alonzo Harris**, who registered 41 yards on seven carries (5.9 avg.), including a 25-yard touchdown.
- ► RB **Eddie Lacy** led Green Bay's running backs in yards per carry, averaging 7.2 yards on five attempts (36 yards).
- Seven different Packers defenders combined for seven sacks and a loss of 52 yards.
- ▶ DE Datone Jones led the way with two sacks while LBs Jake Ryan, Adrian Hubbard, Carl Bradford and Jermauria Rasco each had one and LBs Jayrone Elliott and Andy Mulumba combined for one.
- ► Elliott led Green Bay's defense with seven tackles (three solo) while Ryan finished with a team-high two tackles for loss and was second on the team with six tackles (three solo).
- ► Rookie CB **Quinten Rollins** recorded two passes defensed to lead Green Bay.
- ► The Patriots' only touchdown came on a 55-yard run by RB Jonas Gray. Outside of the TD run, the Packers defense held New England to 39 yards on 17 carries (2.3 avg.).
- ► K **Mason Crosby** connected on a 25-yard field goal and made his only extra-point attempt of the game.
- ▶ P **Tim Masthay** landed two of three punts inside the 20-yard line.
- ► The Packers had 13 players not play in the game due to injury: WR Adrian Coxson, WR Javess Blue, CB Damarious Randall, CB Tay Glover-Wright, S Sean Richardson, CB Demetri Goodson, T Vince Kowalski, LB Clay Matthews, LB Nick Perry, DT Mike Daniels, WR Jared Abbrederis, LB Mike Neal and DT Letroy Guion.

SAVE THE DATE

Important dates to remember (all times CDT):

- ►Sunday, Aug. 23 Preseason game at Pittsburgh Steelers, 12 p.m., Heinz Field
- ► Saturday, Aug. 29 Preseason game vs. Philadelphia Eagles, 7 p.m., Lambeau Field (Midwest Shrine Game)
- ► Monday, Aug. 31 Final practice open to public, 11:45 a.m., Nitschke Field
- ► Tuesday, Sept. 1 Roster reduction to a maximum of 75 players by 3 p.m.
- ► Thursday, Sept. 3 Preseason game vs. New Orleans Saints, 6 p.m., Lambeau Field (Bishop's Charities Game)
- ► Saturday, Sept. 5 Roster reduction to a maximum of 53 players by 3 p.m.
- ► Sunday, Sept. 6 After 12 p.m., clubs may establish a practice squad of 10 players
- ► Sunday, Sept. 13 Regular-season opener at Chicago Bears, 12 p.m.
- ► Sunday, Sept. 20 Regular-season home opener vs. Seattle Seahawks, 7:30 p.m.

THE DOPE SHEET

THE DOPE ON THIS WEEK'S OPPONENT:

Packers vs. Steelers:

Regular season, all-time:

18-15

Preseason, all-time:

14-9-1

Preseason, all-time, in Pittsburgh:

3-2

All-time, postseason:

1-0

Streaks: The Packers won the past three preseason meetings.

Last meeting, regular season:

Dec. 22, 2013; Steelers won, 38-31, Lambeau Field

Last meeting, preseason:

Aug. 11, 2007; Packers won, 13-9, Heinz Field

COACHES CAPSULES

Mike McCarthy: 101-55-1, .643 (incl. 7-6 postseason); 10th NFL season **Mike Tomlin:** 87-50, .635; (incl. 5-4 postseason); 8th NFL season

*Head to Head: 2-2

*vs. Opponent: McCarthy 2-2 vs. Steelers; Tomlin 2-2 vs. Packers (*includes pre, regular and postseason games)

MIKE McCARTHY...Is in his 10th year as the Packers' 14th head coach.

- ► Joined Vince Lombardi and Mike Holmgren as the only coaches to guide the Packers to a Super Bowl title with a win over Pittsburgh in Super Bowl XLV.
- ► Led the Packers to their sixth consecutive playoff appearance last season, joining New England as the only two NFL teams to do so over that span. Has also led the team to seven playoff appearances in the last eight years (2007, 2009-14).
- ► Has guided the Packers to top-10 finishes in scoring each of the past eight seasons (2007-14), joining the Patriots as the only other team to accomplish the feat; Packers finished first overall in scoring in 2014.
- ► His .656 winning percentage during the regular season (94-49-1) ranks No. 3 among active NFL coaches (min. 50 games).
- ► Was named Packers head coach on Jan. 12, 2006, his first head-coaching job after 13 years as an NFL assistant.

MIKE TOMLIN...Is in his ninth year as the Steelers' 16th head coach.

- ► Has led Pittsburgh to two Super Bowl appearances. Became the youngest head coach (36 years, 323 days) in NFL history to win a Super Bowl when the Steelers defeated the Cardinals, 27-23, in Super Bowl XLIII.
- ▶ By winning the Super Bowl in only his second season as a head coach, he also became the fastest to win a Super Bowl title in Steelers history.
- ► Is the only coach in Steelers history to win division titles in each of his first two seasons.
- ► His .641 winning percentage during the regular season ranks No. 5 among active coaches (min. 50 games).
- ► Was the Minnesota Vikings' defensive coordinator in 2006 after spending the previous five seasons (2001-05) as defensive backs coach for the Tampa Bay Buccaneers.

THE PACKERS-STEELERS SERIES

- ► This will be the 25th preseason contest between the two clubs.
- ► The two teams first met in the preseason in 1945 (Hershey, Pa). The first time the Packers visited Pittsburgh was in 1947. This will be Green Bay's sixth preseason trip to Pittsburgh and first since 2007.
- ► Green Bay owns a 14-9-1 preseason record vs. Pittsburgh, having won its last meeting, 13-9, at Pittsburgh (2007).
- ► The Packers have won the past three preseason meetings as well as the last three preseason contests at Pittsburgh.

NOTABLE CONNECTIONS

Packers Head Coach Mike McCarthy grew up in Greenfield, a neighborhood just outside of downtown Pittsburgh. He also coached at the University of Pittsburgh for four seasons (1989-92)...Packers FB John Kuhn entered the NFL as an undrafted free agent with the Steelers in 2005 and played in nine games for Pittsburgh in 2006; he is also a York, Pa., native and played his college ball at Shippensburg University (Pa.)... Packers EVP/GM/Dir. of Football Operations Ted Thompson played with Pittsburgh's OL coach Mike Munchak with the Houston Oilers while Green Bay's equipment manager Red Batty was on staff in 1982...Packers DC Dom Capers held the same job with the Steelers from 1992-94...Packers special teams coordinator Ron Zook (1996-98) held the same position in Pittsburgh and secondary-safeties coach Darren Perry coached DBs for four seasons (2003-06) and played seven seasons (1992-98) with the Steelers, starting in Super Bowl XXX. Perry was coaching while Pittsburgh's OLB coach Joey Porter was a player for the Steelers (1999-06) and both were a part of the 2006 Super Bowl XL Championship team. Perry was a teammate of Steelers DBs coach Carnell Lake in Pittsburgh and Capers coached Lake in both Pittsburgh and Jacksonville when he was the DC with those clubs. Lake served as a coaching intern with the Packers in 2010...Packers assoc. HC/offense Tom Clements was born in McKees Rocks, Pa., and served as the QBs coach under Bill Cowher from 2001-03...Packers QBs/WRs coach Alex Van Pelt is a Pittsburgh native and played QB at the University of Pittsburgh from 1989-92. He was drafted by the Steelers in the eighth round of the 1993 NFL Draft. Van Pelt and Clements coached alongside Pittsburgh's RBs coach James Saxon and special teams coordinator Danny Smith in Buffalo in 2005... Packers asst. special teams coach Jason Simmons (1998-2001) played for the Steelers...Capers coached Porter while he was the DC in Miami in 2007...Packers college scout John Wojciechowski served as a player personnel assistant from 1996-97 with Pittsburgh; he was also born and resides in Pittsburgh...Packers assistant OL coach Mike Solari was the OC/OL coach for the University of Pittsburgh in 1986...Pittsburgh's WRs coach Richard Mann served as WRs/TEs coach from 1986-99 while Packers Clay Matthews' father, Clay Jr., played LB for the Browns. Mann was also the WRs coach from 1999-00 while Packers RBs coach Sam Gash played FB for the Baltimore Ravens. Mann handled the WR duties in Kansas City while Solari coached the OL in 2001... Packers dir. of player engagement Rob Davis also played at Shippensburg University (Pa.)... Packers S Chris Banjo participated on a tryout basis at rookie minicamp in 2012 with the Steelers...Packers T/G Don Barclay attended Seneca Valley High in Harmony, Pa., and played at West Virginia... Packers offensive quality control coach Luke Getsy was born in Munhall, Pa. and went to Steel Valley High School...Packers asst. LBs coach Scott McCurley was a four-year letterman (1999-02) at LB at the University of Pittsburgh, and was born in New Castle, Pa. ... Green Bay's G Matt Rotheram played at the University of Pittsburgh (2011-14)...Former college teammates include Barclay and Steelers LB Terence Garvin and FB Will Johnson (West Virginia), Packers DT Letroy Guion and Steelers LB Lawrence Timmons (Florida State), Packers C Corey Linsley and Steelers LB Ryan Shazier, DE Cameron Heyward, CB Doran Grant, and OT Mike Adams (Ohio State). Packers LB Julius Peppers and Steelers LS Greg Warren (North Carolina). Packers FB Aaron Ripkowski and Steelers QB Landry Jones (Oklahoma) and Packers S Chris Banjo and Steelers G Kelvin Beachum (SMU).

LAST MEETING, PRESEASON

Aug. 11, 2007, at Heinz Field; Packers won, 13-9.

- ► QB Aaron Rodgers threw for 168 yards and one touchdown on 18-of-27 passing (95.9 passer rating).
- ► WR James Jones led the Packers in receiving with a team-high six catches and 58 yards.
- ▶ QB Brian St. Pierre saw the most action as he completed 10 of 23 pass attempts for 99 yards. QB Charlie Batch completed 3 of 5 passes for 97 yards and one touchdown.

2015 OPPONENTS - STRENGTH OF SCHEDULE

The Packers' 2015 schedule includes seven games against 2014 playoff teams, including playing two teams (Dallas and Seattle) that they faced in the playoffs last season.

► A closer look at the Packers' 2015 opponents (games listed are regular season only):

| | | Last Overall | Last Lambeau Field |
|--------------|------------|--------------------|---------------------|
| Home Games | '14 Record | Meeting/Result | Meeting/Result |
| Chicago | 5-11 | 11/9/14, W, 55-14 | 11/9/14, W, 55-14 |
| Dallas | 12-4 | 12/15/13, W, 37-36 | 11/7/10, W, 45-7 |
| Detroit | 11-5 | 12/28/14, W, 30-20 | 12/28/14, W, 30-20 |
| Kansas City | 9-7 | 12/18/11, L, 19-14 | 10/12/03, L, 40-34* |
| Minnesota | 7-9 | 11/23/14, W, 24-21 | 10/2/14, W, 42-10 |
| St. Louis | 6-10 | 10/21/12, W, 30-20 | 10/16/11, W, 24-3 |
| San Diego | 9-7 | 11/6/11, W, 45-38 | 9/23/07, W, 31-24 |
| Seattle | 12-4 | 9/4/14, L, 36-16 | 12/27/09, W, 48-10 |
| Totals | 71-57 | (.555) | |
| * - overtime | | ` ' | |

| | | Last Overall | Last Away Meeting |
|---------------|------------|--------------------|---------------------|
| Road Games | '14 Record | Meeting/Result | Meeting/Result |
| Arizona | 11-5 | 11/4/12, W, 31-17 | 1/3/09, W, 33-7 |
| Carolina | 7-8-1 | 10/19/14, W, 38-17 | 9/18/11, W, 30-23 |
| Chicago | 5-11 | 11/9/14, W, 55-14 | 9/28/14, W, 38-17 |
| Denver | 12-4 | 10/2/11, W, 49-23 | 10/29/07, W, 19-13* |
| Detroit | 11-5 | 12/28/14, W, 30-20 | 9/21/14, L, 19-7 |
| Minnesota | 7-9 | 11/23/14, W, 24-21 | 11/23/14, W, 24-21 |
| Oakland | 3-13 | 12/11/11, W, 46-16 | 12/22/03, W, 41-7 |
| San Francisco | 8-8 | 9/8/13, L, 34-28 | 9/8/13, L, 34-28 |
| Totals | .64-63-1 | (.504) | |
| * - overtime | | ` , | |
| Overall 1 | 35-120-1 | (.529) | |

A LOOK AT THE SCHEDULE

The Green Bay Packers' 95th NFL regular-season schedule is headlined by five prime-time games (subject to flexible scheduling), including a Thanksgiving night game at Lambeau Field against the Chicago Bears, the first home Thanksgiving game since 1923.

- ► The Packers will honor two of its all-time greats Brett Favre and Ron Wolf in halftime ceremonies during the 2015 season, with Favre's name and retired No. 4 to be unveiled on Lambeau Field's north façade Nov. 26 and Wolf's name to be unveiled next to fellow Pro Football Hall of Famers on the stadium's east side Nov. 15.
- ► Green Bay's schedule includes seven games against 2014 playoff teams. Three of those games (Dallas, Detroit, Seattle) will be at Lambeau Field, while four (Arizona, Carolina, Denver, Detroit) will come on the road.
- ► For the third year in a row and just the fourth time in 10 seasons under Head Coach **Mike McCarthy** (2010), the Packers will open the season on the road, traveling to Chicago to play the Bears in Week 1 for the first time since 1981 and on the road against a division opponent for the first time since playing at Detroit in 2005.
- ▶ Dating back to 2001, the Packers have always played against an NFC team in Week 1. The last AFC team Green Bay faced in Week 1 was the New York Jets in 2000.
- ► Green Bay will spend the following two weeks at home, playing a Sunday night game against the Seattle Seahawks in Week 2 and facing the Kansas City Chiefs on *Monday Night Football* in Week 3. It is the first time since 2008 that the Packers will play their first two home games in primetime. It is the 23rd consecutive season (1993-2015) that the Packers are appearing on *MNF*. Green Bay is 14-8-1 at home on *MNF*, including 4-1 under McCarthy.
- ► After a trip to take on San Francisco in Week 4, the fifth time the Packers and 49ers will meet in the regular or postseason since 2012, Green Bay returns home for two games before its Week 7 bye.
- ► The St. Louis Rams visit Lambeau for the first time since 2011 in Week 5, and in Week 6 the Packers host the San Diego Chargers for the first time since 2007 and only the fifth time overall. Green Bay is 7-2 against

- the Rams at Lambeau Field (dating back to 1990) and has won nine of the 10 all-time meetings versus the Chargers.
- ▶ Following Green Bay's first Week 7 bye since 2007, the Packers travel to play the Broncos in Denver for the first time on a Sunday night. It will be Green Bay's seventh visit to the Mile High City during the regular season and first since a 19-13 overtime victory in 2007. It is a matchup of two of three NFL teams (New England) that have won their division each of the last four years. Under McCarthy, Green Bay is 8-1 (.889) in the game after the bye. It will be the first of a three-game stretch the Packers will play against 2014 playoff teams.
- ▶ The Packers stay on the road for a Week 9 game at Carolina, facing the Panthers in back-to-back seasons for the first time since 2007-08. Green Bay is 8-4 against the Panthers during the regular season, including 5-2 at Carolina. The Packers have scored 30-plus points in all four games against the Panthers under McCarthy.
- ▶ The second half of the regular season will see Green Bay face division opponents in four consecutive weeks. The Packers will face the Lions at home in Week 10, travel to play Minnesota in Week 11, come home to play the Bears on Thanksgiving in Week 12 and play at Detroit in another Thursday night game in Week 13. It will be the first time Green Bay has played division opponents in four consecutive weeks since 2000 (Weeks 14-17) and the first time the Packers have played on consecutive Thursdays since 2007 (Weeks 12-13).
- ▶ The Packers' final four regular-season games will be bookended by two home contests, starting with Dallas returning to Green Bay in Week 14. Including the postseason, the Packers have won four consecutive games against the Cowboys. Green Bay is 10-4 against Dallas at home during the regular and postseason.
- ► In Weeks 15-16, Green Bay travels west to play the Oakland Raiders and Arizona Cardinals. The Packers have won six consecutive games against the Raiders, including two on the road. In those six games, Green Bay has outscored the Raiders, 210-70. The Packers have won seven of the last eight regular-season matchups against the Cardinals, including each of the past three.
- ▶ Green Bay will host the Vikings at Lambeau to close out the regular season, marking the sixth time the two have met in the regular-season finale and first at Lambeau since 1996. Including playoffs, Green Bay has a 8-1-1 mark (.833) against the Vikings at Lambeau Field under McCarthy.

2014 Results REGULAR SEASON (12-4)

| REGULAR SEASON (12-4) | | | |
|-----------------------|---------------------------------|------------|--------|
| Date | Opponent | Time (CT) | TV |
| Thu., Sept. 4 | at Seattle Seahawks | | |
| Sun., Sept. 14 | NEW YORK JETS | W, 31-24 | 78,041 |
| Sun., Sept. 21 | at Detroit Lions | L, 7-19 | 62,418 |
| Sun., Sept. 28 | at Chicago Bears | W, 38-17 | 61,736 |
| Thu., Oct. 2 | MINNESOTA VIKINGS (Gold Pkg.) . | W, 42-10 | 78,054 |
| Sun., Oct. 12 | at Miami Dolphins | W, 27-24 | 70,875 |
| Sun., Oct. 19 | CAROLINA PANTHERS | W, 38-17 | 78,106 |
| Sun., Oct. 26 | at New Orleans Saints | L, 23-44 | 73,146 |
| Sun., Nov. 2 | Open Date | | |
| Sun., Nov. 9 | CHICAGO BEARS | W, 55-14 | 78,292 |
| Sun., Nov. 16 | PHILADELPHIA EAGLES (Gold Pkg.) | . W, 53-20 | 78,270 |
| Sun., Nov. 23 | at Minnesota Vikings | W, 24-21 | 52,386 |
| Sun., Nov. 30 | NEW ENGLAND PATRIOTS | W, 26-21 | 78,431 |
| Mon., Dec. 8 | ATLANTA FALCONS | W, 43-37 | 77,512 |
| Sun., Dec. 14 | at Buffalo Bills | L, 13-21 | 70,214 |
| Sun., Dec. 21 | at Tampa Bay Buccaneers | W, 20-3 | 64,247 |
| Sun., Dec. 28 | DETROIT LIONS | W, 30-20 | 78,408 |
| | POSTSEASON (1-1 |) | |
| Sun., Jan. 11 | DALLAS COWBOYS | W, 26-21 | 79,704 |
| Sun., Jan. 18 | at Seattle Seahawks L, | | |
| | | | |

A HISTORY OF SUCCESS

In Week 4 of the 2014 season, the Packers became the second NFL franchise to win 700 regular-season games.

► A look at the top regular-season win totals in league history:

| <u>Team</u> | Regular-Season Wins |
|----------------|---------------------|
| 1. Chicago | 735 |
| 2. Green Bay | 710 |
| 3. N.Y. Giants | 667 |
| 4. Pittsburgh | 579 |
| 5. Washington | 569 |

▶The Packers secured their 30th postseason berth in the history of the franchise last season, third most in league annals:

| <u>Team</u> | Postseason Appearances |
|-----------------|------------------------|
| 1t. Dallas | 31 |
| 1t. N.Y. Giants | 31 |
| 3. Green Bay | 30 |

▶The NFC Championship Game at Seattle marked Green Bay's 51st postseason game, the third most in NFL history:

| Team | Postseason Games |
|----------------|------------------|
| 1. Dallas | 60 |
| 2. Pittsburgh | 55 |
| 3. Green Bay | 51 |
| 4. N.Y. Giants | 48 |

▶The Packers have a 31-20 all-time record in the postseason, a .608 winning percentage that ranks No. 2 in the NFL:

| <u>Team</u> | Postseason Winning Pct. |
|-------------------|-------------------------|
| 1. Baltimore | .652 (15-8) |
| 2. Green Bay | .608 (31-20) |
| 3t. New England | .600 (27-18) |
| 3t. Pittsburgh | .600 (33-22) |
| 3t. San Francisco | .600 (30-20) |
| 6. Oakland | .581 (25-18) |

►Green Bay made the postseason each of the last six seasons, joining New England as the only team in the league to accomplish that feat each year from 2009-14. The streak of six consecutive postseason appearances is tied for No. 1 in team history:

| <u>Seasons</u> | Consecutive Playoff Berths |
|----------------|-----------------------------------|
| 1t. 2009-14 | 6 |
| 1t. 1993-98 | 6 |
| 3. 2001-04 | 4 |

2014 HONOR ROLL

S Ha Ha Clinton-Dix

Pro Football Writers of America All-Rookie Team

WR Randall Cobb

Pro Bowl - First selection

DB Micah Hyde

NFC Special Teams Player of the Week – Week 17 (vs. Detroit)

-first career Player of the Week Award.

-First Packers returner to be named Special Teams Player of the Week since 2008 (Will Blackmon, Week 1).

FB John Kuhn

Pro Bowl - Second selection (2011)

-The third most selections by a Packers' fullback, behind Clarke Hinkle (1938-40) and Jim Taylor (1960-64)

The Associated Press All-Pro First Team

RB Eddie Lacy

NFC Offensive Player of the Week – Week 12 (vs. Minnesota)

-First Packer to be named Offensive Player of the Week in both his rookie and

-Joins Ahman Green (six times) as the only Green Bay running backs to be named Offensive Player of the Week multiple times.

C Corey Linsley

Pro Football Writers of America All-Rookie Team

LB Clay Matthews

Pro Bowl - Fifth selection (2009-12, 2014) -Passes Bill Forester (1959-62) for the most selections for a Packers' line-

NFC Defensive Player of the Week – Week 16 (at Tampa Bay)

-Four Defensive Player of the Week Awards are tied with Charles Woodson for the most in franchise history.

WR Jordy Nelson

Pro Bowl - First selection

The Associated Press All-Pro Second Team Pro Football Writers of America All-NFC Team

Sporting News All-Pro Team

B Julius Peppers

NFC Defensive Player of the Week – Week 5 (vs. Minnesota)

-Sixth career Player of the Week Award and first with Gréen Bay.

-Second player to be named NFC Defensive Player of the Week with three different teams (CAR/CHI/GB), joining Pro Football Hall of Famer Chris Doleman (MIN/ATL/SF)

QB Aaron Rodgers The Associated Press NFL Most Valuable Player

-Was voted MVP following the 2011 season.

-Joined former Packer Brett Favre, who won it three times, as the only players in franchise history to be named MVP by AP multiple times. Paul Hornung, Bart Starr and Jim Taylor each won the award once.

The Associated Press All-Pro First Team

Pro Football Writers of America Most Valuable Player

Pro Football Writers of America All-NFL Team

Sporting News All-Pro Team

Pro Bowl - Fourth selection (2009, '11-12)
-Joins Bart Starr (1960-62, 1966) and Cecil Isbell (1938-39, 1941-42) for the second-most selections by a Green Bay quarterback, trailing Brett Favre's nine (1992-93, 1995-97, 2001-03, 2007). NFC Offensive Player of the Week – Week 4 (at Chicago)

NFC Offensive Player of the Week - Week 7 (vs. Carolina)

NFC Offensive Player of the Week – Week 10 (vs. Chicago) NFC Offensive Player of the Week – Week 17 (vs. Detroit)

-Tied for the most in franchise history with 12 Player of the Week Awards (Brett Favre)

Led the league with the most Player of the Week Awards this season (four) and the most since 2010 (12).

-Named Player of the Week for the fifth consecutive season. FedEx Air NFL Player of the Year (also won in 2010)

FedEx Air Player of the Week - Week 10 (vs. Chicago

FedEx Air Player of the Week - Week 11 (vs. Philadelphia)

NFC Offensive Player of the Month - November

-Seventh career Player of the Month Award.

-Tied with Tom Brady for the second most since the award was created in 1986 (Peyton Manning, eight).

CB Sam Shields Pro Bowl - First selection

G Josh Sitton

Pro Bowl - Second career Pro Bowl honor (2012), first as an original selection.

The Associated Press All-Pro Second Team
Pro Football Writers of America All-NFL Team

The Sporting News All-Pro Team



NICELY DONE

The Packers put together a fine 2014 regular season, finishing with 12 wins and a franchise-record fourth consecutive division title. They also finished among the best in many statistical categories.

► Green Bay scored 486 points in 2014, which is the second most in franchise history. The top three have all come under the direction of Head Coach Mike McCarthy.

| <u>Year</u> 1. 2011 | <u>Total Points</u> 560 |
|------------------------|----------------------------|
| 2. 2014 | 486 |
| 3. 2009 | 461 |
| 4. 1996 | 456 |

► The Packers scored 58 touchdowns during the 2014 regular season, the second most in franchise history:

| <u>Year</u> | Overall Touchdowns |
|-------------|--------------------|
| 1. 2011 | 70 |
| 2. 2014 | 58 |
| 3. 1996 | 56 |
| 4. 2009 | 54 |

▶ Dating back to 1960, the Packers' four games of 40-plus points in 2014 tied for the second most in a single regular season in franchise history:

| 40-Plus Point Games |
|---------------------|
| 6 |
| 4 |
| 4 |
| 4 |
| 5 |
| |

- ► Last season Green Bay set a single-season franchise mark for fewest giveaways in the regular season with 13, besting the mark of 14 in 2011.
- ► The Packers finished with 6,178 total yards in 2014, the fourth most in a season in team history. Four of the six 6,000-yard seasons have come under the direction (2009, 2011, 2013-14) of McCarthy.
- ► Green Bay set a single-season franchise record with 356 first downs last season, surpassing the previous mark of 354 first downs in 2004.
- ► Green Bay's offensive line only gave up 30 sacks during the 2014 regular season, the fewest since allowing 19 in 2007.
- ▶ After averaging 4.65 yards per carry in 2013, the Packers averaged 4.41 rushing yards per carry last season. Green Bay recorded consecutive seasons with a rushing average of 4.40 or better for the first time since the 1963 (4.46) and 1964 (4.60) seasons. It was also the first time the Packers averaged over 4.0 yards per carry in consecutive seasons since 2007-09 (4.12, 4.13, 4.30).
- ► Green Bay had 14 rushing touchdowns in 2014, registering consecutive seasons (17 in 2013) with 14-plus rushing touchdowns for the first time since 1983-85 (15, 18, 16).
- ▶QB **Aaron Rodgers** went over the 4,000-yard passing mark during the 2014 season, giving him five 4,000-yard seasons in his career, which tied Brett Favre for the franchise record.
- ▶Rodgers threw for 38 touchdowns last year and tied Favre (1995) for the fourth most in a single regular season in franchise history. It was the third most Rodgers had thrown in his career (2011: 45 / 2012: 39).
- ► Rodgers threw for a career-best five interceptions in 2014, the third fewest in a single regular season in Packers' history (min. 20 att.).

▶ Rodgers' 4,381 passing yards in 2014 were the fifth most in a single season in franchise history, giving him three of the top five:

| <u>Player</u> | Passing Yards |
|------------------------|---------------|
| 1. Aaron Rodgers, 2011 | 4,643 |
| 2. Lynn Dickey, 1983 | 4,458 |
| 3. Aaron Rodgers, 2009 | 4,434 |
| 4. Brett Favre, 1995 | 4,413 |
| 5. Aaron Rodgers, 2014 | 4,381 |

► Rodgers' 13 games (min. 15 attempts) without an interception last season were the third most in a regular season in NFL history:

| <u>Player</u> | Zero-Interception Games |
|---------------------------|--------------------------------|
| 1t. Tom Brady, NE, 2010 | 14 |
| 1t. Steve DeBerg, KC, 199 | 0 14 |
| 3. Aaron Rodgers, GE | 3, 2014 13 |

- ▶ Rodgers tied Patriots QB Tom Brady (eight in 2007) for the most three-touchdown/zero-interception games in NFL history in a single season.
- ▶ Rodgers extended his NFL record by finishing the 2014 regular season with a passer rating above 100.0 for the sixth season in a row. Rodgers' 112.2 passer rating in 2014 was the second-best mark in a season in team history, trailing only his own rating of 122.5 in 2011.
- ▶In 2014, Rodgers extended the streak he started in 2012 of passes at home without an interception to 418 and consecutive touchdown passes at home without an interception to 36, both NFL records.
- ▶Rodgers threw three or more touchdowns eight times during the 2014 regular season. It tied for the second-most (eight in 2012) three-plus passing touchdown games in a single regular season in his career (10 in 2011).
- ► Rodgers recorded a passer rating of at least 120.0 in seven regularseason games last year, setting a franchise record and tying for the third most in a single season in the NFL, dating back to 1960.
- ▶ Rodgers recorded a 100-plus passer rating 11 times in 2014, the second most he recorded in one regular season (13 in 2011). Green Bay was 11-0 during the 2014 regular season when Rodgers registered a 100-plus passer rating.
- ►With eight 300-yard passing games in 2014, Rodgers tied his singleseason franchise record (2011). Green Bay was 7-1 in the 2014 regular season when Rodgers threw for 300 yards.
- ► Last year, WR **Jordy Nelson** set a franchise record for receiving yards in a single season (1,519) and became just the eighth player in NFL history with 95-plus receptions (98), 1,500-plus receiving yards and 13-plus receiving touchdowns (13).
- ▶ In 2014, Nelson and WR **Randall Cobb** became the first teammate duo in NFL history to record 90-plus receptions, 1,200-plus yards and 12-plus touchdown receptions in the same regular season.
- ► Cobb and Nelson became just the third set of teammates in NFL history with at least 1,200 receiving yards and 10 touchdowns each in the same season, joining Minnesota's Cris Carter and Randy Moss in 1999 and Denver's Demaryius Thomas and Eric Decker in 2013.
- ▶RB **Eddie Lacy** (2,317) passed John Brockington (2,132) for the most rushing yards by a Packers running back in his first two NFL seasons.
- ► Lacy became the first player in franchise history to rush for at least 1,000 yards and score 10-plus scrimmage touchdowns in each of his first two seasons.
- ► Lacy (1,139) became the fifth player in franchise history to record consecutive 1,000-yard rushing seasons (Ryan Grant, 2008-09 / Ahman Green, 2000-04 / John Brockington, 1971-73 / Jim Taylor, 1960-64).
- ► Lacy's two 1,000-yard rushing seasons are tied for the fourth most in Packers' history.

THE DOPE SHEET

PACKERS AT STEELERS - PRESEASON WEEK 2

HOME SWEET HOME

Green Bay excelled at Lambeau Field during the 2014 season, finishing 8-0 at home for the second time in the last 12 regular seasons (2011) and the fifth time since the 1970 AFL-NFL merger (1996-97, 2002).

- ► Green Bay won nine games at home (including the postseason) for the fourth time in franchise history (nine in 1920 and 1997 / 10 in 1996).
- ►The Packers were one of only two teams to go undefeated at home during the 2014 regular season (Denver).
- ► Under Head Coach **Mike McCarthy**, Green Bay is 54-17-1 at home during the regular season. The Packers' .757 winning percentage ranks **No. 3 in the NFL** over that span:

| <u>Team</u> | Record At Home (since 2006) | Pct. |
|-----------------|-----------------------------|------|
| 1. New England | 62-10 | .861 |
| 2. Baltimore | 56-16 | .778 |
| 3. Green Bay | 54-17-1 | .757 |
| 4. Indianapolis | 54-18 | .750 |

- ▶ In the final seven home games of the 2014 regular season, the Packers outscored opponents 93-7 in the first quarter and 189-30 in the first half.
- ▶ Green Bay led the NFL with 318 points scored at home in 2014. It was the third-most points scored at home during the regular season in NFL history:

| Team, Season | Points Scored At Home |
|----------------------|-----------------------|
| 1. New Orleans, 2011 | 329 |
| 2. Green Bay, 2011 | 321 |
| 3. Green Bay, 2014 | 318 |
| 4. Denver, 2013 | 316 |

► The Packers were one of three teams in the NFL with a home point differential over 100 during the 2014 regular season:

| Team | Point Differential At Home |
|-----------------------------|----------------------------|
| 1. Green Bay 2. New England | +155 +130 |
| 3. Denver | +117 |
| 4. Baltimore | +94 |
| 5. Seattle | +86 |

- ► Green Bay's plus-155 point differential at home was the highest in franchise history (dating back to 1940), eclipsing the plus-151 in 1996.
- ►The Packers scored more than 40 points in four home games last season, which tied New England for the NFL lead in 2014. They were one behind the most by a Green Bay team since 1940 (five in 2011).
- ▶In 2014, Green Bay scored more than 30 points in each of the first five home games (31, 42, 38, 55, 53). Dating back to 1921, it was the first time the Packers registered at least 30 points in each of their first five home games.
- ► The Packers finished the 2014 regular season with seven 30-plus point games at home to lead the NFL and tie 2011 for the most by a Packers' team (dating back to 1940).
- ► Under McCarthy, Green Bay has scored 30-plus points at home during the regular season 35 times, winning 33 of those contests. The Packers' 35 home games with at least 30 points are tied for No. 2 in the league since 2006 (NO, 35 / NE, 38).

►The Packers had a plus-nine turnover ratio at home during the 2014 regular season to tie for the NFL lead:

| <u>Team</u> | Turnover Margin At Home |
|-----------------|-------------------------|
| 1t. Green Bay | +9 |
| 1t. New England | +9 |
| 3t. Arizona | +6 |
| 3t. Cleveland | +6 |
| 3t. Baltimore | +6 |
| 3t. Houston | +6 |

- ▶ QB Aaron Rodgers threw 24 touchdowns with zero interceptions on 240 attempts in 2014, joining Patriots QB Tom Brady (241 attempts in 2003) as the only QBs in NFL history to throw 200-plus passes at home in a single regular season with no interceptions.
- ► Rodgers recorded a passer rating of 133.2 at home last season, the highest in NFL history:

| <u>Player</u> | Passer Rating At Home |
|-----------------------------|-----------------------|
| 1. Aaron Rodgers, GB, | 2014 133.2 |
| 2. Aaron Rodgers, GB, 2011 | 128.5 |
| 3. Aaron Rodgers, GB, 2013 | 126.4 |
| 4. Drew Brees, NO, 2013 | 126.3 |
| 5. Russell Wilson, SEA, 201 | 2 123.6 |

► Rodgers led the league in a few other passing categories at home during the 2014 regular season (min. 150 att.):

| Yards/Attempt At Home 9.73 |
|-------------------------------|
| 8.85 |
| 8.78 |
| |

| <u>Player</u> | TD Pct. At Home |
|----------------------------|-----------------|
| 1. Aaron Rodgers, GB | 10.4 |
| 2. Peyton Manning, DEN | 8.0 |
| 3. Ben Roethlisberger, PIT | 7.3 |

| <u>Player</u> | INT Pct. At Home |
|-----------------------|------------------|
| 1. Aaron Rodgers, GB | 0.0 |
| 2. Carson Palmer, ARI | 0.6 |
| 3. Tom Brady, NE | 1.0 |

►WR Jordy Nelson registered at least one touchdown reception in seven of eight home games during the 2014 regular season and his nine touchdowns at home were No. 2 in the NFL:

| <u>Player</u> | TD Rec. At Home |
|--------------------------|-----------------|
| 1. Antonio Brown, PIT | 10 |
| 2. Jordy Nelson, GB | 9 |
| 3. Demaryius Thomas, DEN | 8 |

►RB Eddie Lacy's eight touchdowns at home in 2014 (five rushing, three receiving) ranked No. 3 in the NFL among running backs:

| Running Back | TDs At Home | |
|------------------------|-------------|--|
| 1. Marshawn Lynch, SEA | 12 | |
| 2. Jamaal Charles, KC | 9 | |
| 3. Eddie Lacy, GB | 8 | |



OUICK OUT OF THE GATE

During the 2014 regular season, Green Bay performed well in the first half of games and that was fueled by quick starts.

- ► The Packers scored on their opening drive in eight of the final 13 regularseason games (six TDs, two FGs). The Packers finished **No. 2 in the NFL** in 2014 with 48 points on the first offensive possession (San Francisco, 55).
- ► Green Bay scored 89 unanswered points at home in the first quarter from the Week 2 game vs. the N.Y. Jets through Week 14 vs. Atlanta. It was the most consecutive points scored at home in the first quarter since the Miami Dolphins scored 93 straight in the 1978-79 seasons.
- ► Green Bay produced an NFL-leading 151 points in the first quarter last season. It was the most first-quarter points by an NFL team in a single regular season, dating back to 1991:

| <u>Team</u> | First-Quarter Points |
|--------------------|----------------------|
| 1. Green Bay, 2014 | 151 |
| 2. Denver, 1998 | 144 |
| 3. St. Louis, 2001 | 140 |
| 4. Minnesota, 1998 | 135 |

► Green Bay averaged 19.4 points per game in the first half of games in 2014 to rank No. 1 in the NFL:

| <u>Team</u> | Points Per Game/First Half |
|-----------------|----------------------------|
| 1. Green Bay | 19.4 |
| 2. New England | 16.3 |
| 3. Philadelphia | 15.4 |
| 4. Denver | 15.1 |

► The Packers scored 38 touchdowns in the first half of games during the 2014 regular season to lead the league:

| 38 30 29 |
|----------------|
| 28 |
| |

▶ Dating back to 1991, Green Bay's average of 19.4 points in the first half of games was the second-best recorded in a single regular season:

| <u>Season</u> | First-Half Points Per Game |
|----------------------|----------------------------|
| 1. New England, 2007 | 20.8 |
| 2. Green Bay, 2014 | 19.4 |
| 3. St. Louis, 2001 | 19.1 |
| 4. Denver, 1998 | 18.8 |

► Green Bay led the league with a first-half point differential of plus-164 in the 2014 regular season:

| <u>Team</u> | First-Half Point Differential |
|----------------|-------------------------------|
| 1. Green Bay | +164 |
| 2. New England | +95 |
| 3. Dallas | +67 |
| 4. Denver | +60 |
| 5. St. Louis | +58 |

▶ Packers QB **Aaron Rodgers** ranked among the best in the league in several passing categories in the first half of games during the 2014 regular season (min. 115 att.):

| <u>Player</u> 1. Aaron Rodgers, GB | Passer Rating 120.3 |
|---------------------------------------|------------------------|
| 2. Tony Romo, DAL | 111.7 |
| 3. Peyton Manning, DEN | 108.0 |
| 4. Eli Manning, NYG | 104.8 |

| <u>Player</u> | Passing Touchdowns |
|---------------------------------|--------------------|
| 1. Aaron Rodgers, GB | 25 |
| 2. Peyton Manning, DEN | 23 |
| 3. Tony Romo, DAL | 19 |
| 4t. Andrew Luck, IND / Tom Brac | ly, NE 18 |

| <u>Player</u> 1. Aaron Rodgers, GB | Yards Per Attempt 8.81 |
|---------------------------------------|---------------------------|
| 2. Peyton Manning, DEN | 8.37 |
| 3. Russell Wilson, SEA | 8.25 |
| 4. Colin Kaepernick, SF | 8.22 |

| <u>Player</u> | Interception Percentage |
|----------------------------|-------------------------|
| 1. Aaron Rodgers, GB | 0.0 |
| 2. Alex Smith, KC | 0.5 |
| 3. Eli Manning, NYG | 1.0 |
| 4. Ben Roethlisberger, PIT | 1.2 |

| <u>Player</u> | Touchdown Percentage |
|------------------------|----------------------|
| 1. Aaron Rodgers, GB | 8.0 |
| 2. Tony Romo, DAL | 7.3 |
| 3. Peyton Manning, DEN | 7.2 |
| 4. Philip Rivers, SD | 5.9 |

- ► Rodgers threw 25 touchdowns and zero interceptions in the first half during the 2014 regular season.
- ▶ Rodgers threw for 275-plus yards in the first half four times in the 2014 regular season, the most by an NFL quarterback over the past 25 seasons (1990-2014), with no other QB posting more than two in a season.
- ► Green Bay scored on all five first-half drives in both Weeks 13 and 14 (six TDs, four FGs).
- ► With 30 points in the first half of the Week 11 victory over Philadephia, Green Bay became the first team in NFL history to score 28-plus points in the first half of four consecutive home games.
- ► In a 55-14, Week 10 victory over the Chicago Bears last season, the Packers put up a memorable performance in the first half:
 - Green Bay's 42 points scored were the third most in a first half in franchise history and the most since a 49-point performance vs. Tampa Bay on Oct. 2, 1983.
 - The Packers' 42-point lead tied for the second-biggest halftime lead in league history (also Green Bay vs. Tampa Bay on Oct. 2, 1983, 49-7). The NFL record is 45 points by New England vs. Tennessee (45-0) on Oct. 18, 2009.
 - Rodgers' six touchdown passes tied for the most in any half in NFL history (Raiders QB Daryle Lamonica vs. Buffalo on Oct. 19, 1969).

MAKING GAINS

During the 2014 regular season, the Packers registered 17 offensive plays of 40-plus yards and 70 plays of at least 20 yards, both ranking in the top 10 in the NFL last season.

- ► Green Bay's big-play ability allowed them to score quickly in 2014. The Packers **led the league** in points per play last season (0.486).
- ► Green Bay recorded 15 pass plays of 40 or more yards on offense, **tied** for the second most in the NFL during the 2014 regular season:

| <u>Team</u> | Pass Plays of 40-Plus Yards |
|------------------|-----------------------------|
| 1. Washington | 20 |
| 2t. Green Bay | 15 |
| 2t. Indianapolis | 15 |
| 2t. Pittsburgh | 15 |
| 5. Philadelphia | 13 |

- ▶ QB **Aaron Rodgers** tied for the league lead with 15 completions of 40 yards or more during the 2014 regular season (IND Andrew Luck and PIT Ben Roethlisberger).
- ►The Packers' nine passing touchdowns of 40 or more yards were No. 1 in the league last season (Indianapolis, seven).
- ► Since the start of the 2013 regular season, the Packers are **ranked No. 3 in the league** in pass plays of 25-plus yards:

| <u>Team</u> | Pass Plays of 25-Plus Yards |
|-----------------|-----------------------------|
| 1. Denver | 89 |
| 2. Philadelphia | 80 |
| 3. Green Bay | 78 |
| 4. Pittsburgh | 75 |

► Green Bay finished the 2014 regular season **ranked No. 1 in the NFL** in yards per play (6.17). The Packers have finished in the top 10 in yards per play in six of the nine seasons under Head Coach **Mike McCarthy**:

| <u>Season</u> | Yards Per Play/Ranking |
|---------------|------------------------|
| 2006 | 5.03 (19th) |
| 2007 | 6.02 (2nd) |
| 2008 | 5.55 (11th) |
| 2009 | 5.82 (9th) |
| 2010 | 5.73 (6th) |
| 2011 | 6.56 (2nd) |
| 2012 | 5.58 (14th) |
| 2013 | 5.96 (4th) |
| 2014 | 6.17 (1st) |

IN THE ZONE

The Packers registered 64 red-zone drives during the 2014 regular season, **No. 4 in the NFL**. Green Bay converted 55 of those into points, **No. 3 in the league**:

| <u>Team</u> | Red-Zone Scores |
|-----------------|-----------------|
| 1. New England | 61 |
| 2. Denver | 57 |
| 3. Green Bay | 55 |
| 4t. Miami | 54 |
| 4t. New Orleans | 54 |

► The Packers' 312 points scored in the red zone ranked No. 4 in the NFL last season:

| <u>Team</u> | Red-Zone Points |
|----------------|-----------------|
| 1. New England | 338 |
| 2. Denver | 328 |
| 3. New Orleans | 317 |
| 4. Green Bay | 312 |
| 5. Miami | 303 |

►The Packers scored 37 touchdowns in the red zone during the 2014 regular season, No. 4 in the league:

| <u>Team</u> | Red-Zone TDs |
|-----------------|--------------|
| 1t. Denver | 39 |
| 1t. New England | 39 |
| 1t. New Orleans | 39 |
| 4. Green Bay | 37 |
| 5. N.Y. Giants | 36 |
| 6. Miami | 35 |

►The Packers tied for No. 5 in the NFL in red-zone passing touchdowns during the 2014 regular season:

| <u>Team</u> | Red-Zone Passing TDs |
|------------------|----------------------|
| 1t. Denver | 26 |
| 1t. New England | 26 |
| 3t. Indianapolis | 25 |
| 3t. New Orleans | 25 |
| 5t. Green Bay | 24 |
| 5t. Miami | 24 |
| 5t. N.Y. Giants | 24 |

► Green Bay WR Randall Cobb recorded 10 touchdown receptions in the red zone during the 2014 regular season to lead the NFL.

| <u>Player</u> | Red-Zone Touchdowns |
|------------------------|---------------------|
| 1. Randall Cobb, GB | 10 |
| 2t. Antonio Gates, SD | 9 |
| 2t. Jimmy Graham, NO | 9 |
| 2t. Rob Gronkowski, NE | 9 |
| 2t. Julius Thomas, DEN | 9 |
| 2t. Mike Wallace, MIA | 9 |

► Cobb tied for third in the league in red-zone receptions (16) in 2014.

| <u>Player</u> | Red-Zone Receptions |
|----------------------------|---------------------|
| 1t. Antonio Brown, PIT | 18 |
| 1t. Demaryius Thomas, DEN | 18 |
| 3t. Randall Cobb, GB | 16 |
| 3t. Odell Beckham Jr., NYG | 16 |
| 3t. Emmanuel Sanders, DEN | 16 |
| 6t. Julius Thomas, DEN | 13 |
| 6t. Mike Wallace, MIA | 13 |

PROLIFIC PACKERS

Over the past five regular seasons, Green Bay has been one of the most productive offenses in the NFL.

► A glance at where the Packers rank in several offensive categories since 2010:

| <u>Team</u> | Points Per Game |
|----------------|-----------------|
| 1. New England | 31.3 |
| 2. Green Bay | 28.6 |
| 3. Denver | 27.8 |

| 30-Point Games |
|----------------|
| 48 |
| 37 |
| 36 |
| 34 |
| |

| | <u>Team</u> | 40-Point Games |
|---|----------------|----------------|
| ı | 1. New England | 17 |
| ı | 2. Green Bay | 15 |
| ı | 3. Denver | 11 |
| ı | 4. New Orleans | 10 |
| 1 | | |

| <u>Team</u> | Total Touchdowns |
|----------------|------------------|
| 1. New England | 292 |
| 2. Green Bay | 273 |
| 3. Denver | 267 |

| <u>Team</u> | Passing Touchdowns |
|----------------|--------------------|
| 1. New Orleans | 194 |
| 2. Green Bay | 185 |
| 3. Denver | 177 |

| <u>Team</u> | Net Yards Per Game |
|-----------------|--------------------|
| 1. New Orleans | 412.3 |
| 2. New England | 393.9 |
| 3. Philadelphia | 391.3 |
| 4. Denver | 384.7 |
| 5. Green Bay | 381.8 |

| <u>Team</u> | Net Passing Yards/Game |
|----------------|------------------------|
| 1. New Orleans | 305.8 |
| 2. Detroit | 275.8 |
| 3. New England | 272.5 |
| 4. Green Bay | 270.3 |
| 5. Denver | 263.9 |

► A look at Green Bay's regular-season record **since 2006** by point total:

| Points Scored | GB Record Since 2006 |
|---------------|-----------------------------|
| 30-plus | 56-5 (.918) |
| 21-29 | 28-17-1 (.620) |
| 11-20 | 7-17 (.292) |
| 10 or less | 3-10 (.300) |

NOT IN A GIVING MOOD

The Packers turned the ball over 13 times in the 2014 regular season, tied for the fewest in the league (New England). A look at Green Bay's giveaway totals each season since 2006 and where that ranked in the NFL:

| Season | Giveaways/Ranking |
|--------|-------------------|
| 2006 | 33 (26th) |
| 2007 | 24 (t-7th) |
| 2008 | 21 (t-8th) |
| 2009 | 16 (1st) |
| 2010 | 22 (10th) |
| 2011 | 14 (2nd) |
| 2012 | 16 (t-2nd) |
| 2013 | 25 (t-15th) |
| 2014 | 13 (t-1st) |

▶ QB Aaron Rodgers threw only five interceptions in 2014, the fewest he has thrown in a regular season as a starter. Green Bay's 106 turnovers since 2009 are No. 2 in the NFL:

| <u>Team</u> | Total Giveaways Since 2009 |
|------------------|----------------------------|
| 1. New England | 98 |
| 2. Green Bay | 106 |
| 3. San Francisco | 113 |
| 4. Baltimore | 131 |

►In 2014, the Packers recorded the fewest total giveaways in a single regular season in team history. The four best giveaway seasons in franchise history have come under Head Coach **Mike McCarthy's** direction:

| <u>Season</u> | Total Giveaways |
|----------------|-----------------|
| 1. 2014 | 13 |
| 2. 2011 | 14 |
| 3t. 2009, 2012 | 16 |

► Green Bay did not turn the ball over in seven games last season, tied for No. 2 in the NFL (New England-eight, Seattle-seven). For the first time in team history (since 1933), the Packers did not turn the ball over in four straight games in a single season (Weeks 11-14). Green Bay has registered 33 zero-turnover games since 2009, which is No. 3 in the NFL over that span:

| <u>Team</u> | Zero-Turnover Games Since 2009 |
|------------------|--------------------------------|
| 1. New England | 38 |
| 2. San Francisco | 34 |
| 3. Green Bay | 33 |
| 4. Kansas City | 29 |
| 5. Baltimore | 28 |

► Green Bay is 68-19-1 (.778) in the regular season under McCarthy when it doesn't have a giveaway or turns it over just once. A look at the Packers' record by the number of giveaways they have in a game since 2006:

| Giveaways In Game | GB Record Since 2006 |
|-------------------|----------------------|
| None | 37-5-1 (.872) |
| One | 31-14 (.689) |
| Two | 21-16 (.568) |
| Three-plus | 5-14 (.263) |

AT THE HELM

Having led Green Bay to the playoffs in seven of his nine seasons as head coach, **Mike McCarthy** is joined by Vince Lombardi and Mike Holmgren as the only coaches to guide the Packers to a Super Bowl win with a victory over Pittsburgh in Super Bowl XLV.

- ► McCarthy guided the Packers to a franchise-record fourth consecutive division title in 2014.
- ►With a win at Tampa Bay in Week 16 of the 2014 season, McCarthy passed Lombardi for the No. 2 spot in team history as far as overall victories:

| Coach 1. Curly Lambeau, 1921-49 2. Mike McCarthy, 2006-14 3. Vince Lombardi, 1959-67 4. Mike Holmgren, 1992-98 | Overall Wins 212 101 98 84 |
|--|--|
| 4. Mike Holmgren, 1992-98 | 84 |

- ▶The 101 overall wins are the most in the NFC and the third most in the NFL since 2006 (Indianapolis and New England). McCarthy reached 100 career wins (including playoffs) in just his 155th game. He is the fastest to reach 100 wins in the NFL since George Seifert in 1996 (132 games).
- ►McCarthy reached 100 overall wins faster than any active NFL coach:

| <u>Coach</u> | Games Needed For 100 Wins |
|---------------------------|---------------------------|
| 1. Mike McCarthy, GB | 155 |
| 2. Andy Reid, PHI/KC | 165 |
| 3. Bill Belichick, CLE/NE | 172 |

- ► McCarthy recorded his third regular season with 12-plus wins in 2014 (2007, 2011), passing Curly Lambeau (1929, 1931), Lombardi (1962, 1966), Holmgren (1996-97) and Mike Sherman (2001-02) for the most by a coach in franchise history.
- ► McCarthy has led the Packers to five seasons with 11-plus wins, passing Lombardi and Holmgren (four each) for the most in team history.
- ►In Week 12 of the 2014 season, McCarthy registered his 90th career regular-season win, passing Lombardi (89) for the second most in franchise history (Lambeau, 209).
- ► McCarthy joined Pittsburgh's Bill Cowher (2005) as the only Super Bowlwinning coaches to lead their respective teams to three road wins as the No. 6 seed in the postseason en route to a world title.
- ►Including playoffs, McCarthy has a 101-54-1 record since taking over as head coach in 2006, a .651 winning percentage that ranks No. 2 among current NFL head coaches (minimum 60 games):

| <u>Coach</u> | Winning Pct. |
|---------------------------|-----------------|
| 1. Bill Belichick, CLE/NE | .662 (231-118) |
| 2. Mike McCarthy, GB | .651 (101-54-1) |
| 3. John Harbaugh, BAL | .646 (82-45) |
| 4. Mike Tomlin, PIT | .635 (87-50) |
| | |

► McCarthy coached in his 134th game in Week 13 at Detroit last season (including playoffs), moving him past Bart Starr for No. 2 in team history:

| Coach | Overall Games |
|---------------------------|---------------|
| 1. Curly Lambeau, 1921-49 | 339 |
| 2. Mike McCarthy, 2006-14 | 156 |
| 3. Bart Starr, 1975-83 | 133 |

► McCarthy won his 75th career game (including playoffs) at Detroit in Week 11 of 2012, tying Kansas City's Andy Reid and New Orleans' Sean Payton for the fastest to 75 wins among active NFL head coaches. It is the third fastest in team history:

| <u>Coach</u> | Games Needed For 75 Wins |
|-----------------------|--------------------------|
| 1t. Mike McCarthy, GB | 114 |
| 1t. Sean Payton, NO | 114 |
| 1t. Andy Reid, PHI/KC | 114 |

| Coach | Games Needed For 75 Wins |
|-------------------|--------------------------|
| 1. Vince Lombardi | 102 |
| 2. Mike Holmgren | 111 |
| 3. Mike McCarthy | 114 |

- ► McCarthy has guided the Packers to five seasons with 11-plus wins (2007, 2009, 2011-12, 2014), passing Lombardi (1961-63, 1966) and Holmgren (1995-98) for the most by a coach in franchise history.
- ►McCarthy's six regular seasons with 10-plus wins is tied with Lambeau for the team record.
- ► Since McCarthy took over in 2006, the Packers rank No. 3 in the NFL in regular-season winning percentage:

| <u>Team</u> | Winning Pct. |
|-----------------|----------------|
| 1. New England | .778 (112-32) |
| 2. Indianapolis | .667 (96-48) |
| 3. Green Bay | .656 (94-49-1) |

WINNING WAYS

With a win in Week 15 at Chicago in 2012, Green Bay posted its fourth straight 10-win season, tying a franchise record that was done three other times in club annals (1929-32, 1995-98, 2001-04).

► A victory vs. Tennessee in Week 16 brought the Packers' win total to 47 from 2009-12, which ranks second in franchise history:

| Seasons | Regular-Season Wins |
|------------|---------------------|
| 1. 1995-98 | 48 |
| 2. 2009-12 | 47 |
| 3. 1994-97 | 46 |

- ► Green Bay's five 10-win regular seasons since 2009 are tied for No. 2 (Indianapolis) in the NFL behind New England's six.
- ► A look at the top regular-season win totals in the league since 2009:

| <u>Team</u> | Regular-Season Wins (Since 2009) |
|---------------------------------|----------------------------------|
| New England | 73 |
| 2. Green Bay | 67 |
| 3t. New Orleans | 61 |
| 3t. Baltimore | 61 |

- ► The Packers are the only NFC team and one of two teams in the league (New England) to make the playoffs each of the past six seasons (2009-14).
- ► Including playoffs, the Packers have won 73 games since 2009, which ranks **No. 2 in the league** over that span:

| <u>Team</u> | Total Wins (Since 2009) |
|----------------|-------------------------|
| 1. New England | 78 |
| 2. Green Bay | 73 |
| 3. Baltimore | 69 |





DIFFERENTIAL MAKES A DIFFERENCE

Green Bay finished in the top 10 in the league in turnover differential in six consecutive seasons (2007-12), the only team in the NFL to accomplish that feat over that span. The Packers finished the 2014 regular season with a plus-14 turnover differential, the **best in the NFL**:

| <u>Team</u> 1. Green Bay | <u>Turnover Margin</u> plus-14 |
|-----------------------------|-----------------------------------|
| 2t. Houston | plus-12 |
| 2t. New England | plus-12 |
| 4. Seattle | plus-10 |
| 5. Arizona | plus-8 |

► A look at where Green Bay ranks in the category since 2009:

| <u>Team</u> | Turnover Margin (Since 2009) |
|------------------|------------------------------|
| 1. New England | plus-97 |
| 2. Green Bay | plus-76 |
| 3. San Francisco | plus-64 |

- ► Green Bay has won or come out even in the turnover battle in 53 of its last 66 regular-season games.
- ► Green Bay ranked **No. 2 in the league** in 2011 with a plus-24 turnover differential, trailing only San Francisco (plus-28). That mark was tied for No. 2 in franchise history. Two of the top five ratios have come under Head Coach **Mike McCarthy**:

| <u>Season</u> | Turnover Margin |
|---------------|-----------------|
| 1. 1943 | plus-26 |
| 2t. 1941 | plus-24 |
| 2t. 1965 | plus-24 |
| 2t. 2009 | plus-24 |
| 2t. 2011 | plus-24 |

▶ During McCarthy's tenure, the Packers have a 66-8-1 (.887) regularseason record when they come out ahead in the game in turnover ratio:

| Turnover Margin minus-3 or worse minus-2 minus-1 even | GB Record Since 2006 0-2 (.000) 2-11 (.154) 8-16 (.333) 18-12 (.600) |
|---|--|
| plus-1 | 30-4-1 (.871) |
| plus-2 plus-3 or better | 17-2 (.895) 19-2 (.905) |

KEEPING THE CHAINS MOVING

The Packers finished the 2014 regular season with a 47.2 percent conversion rate on third down, which **ranked No. 3 in the NFL**:

| <u>Team</u> | Third-Down Conversion Rate |
|----------------|----------------------------|
| 1. New Orleans | 48.3 |
| 2. Dallas | 47.3 |
| 3. Green Bay | 47.2 |
| 4. San Diego | 45.1 |
| 5. Pittsburgh | 44.7 |

►In 2014, Green Bay converted 51.4% (55-107) of third downs from Week 10-17, No. 1 in the NFL over that span.

► The Packers were the best in the NFL on third-and-long (more than 6 yards to go), checking in at **No. 1** in the NFL last season:

| <u>Team</u> 1. Green Bay | Third-and-Long (>6 Yards) 39.6 |
|-----------------------------|-----------------------------------|
| 2. New Orleans | 37.1 |
| 3. Philadelphia | 36.3 |
| 4. San Diego | 34.7 |
| 5. Atlanta | 34.3 |

►The Packers were No. 1 in the league in third-and-10+ conversions during the 2014 season:

| <u>Team</u> | Third-and-10-Plus Yards |
|-----------------|-------------------------|
| 1. Green Bay | 36.5 |
| 2. New Orleans | 33.3 |
| 3. San Diego | 32.7 |
| 4. Philadelphia | 31.4 |
| 5. Kansas City | 28.1 |

- ► From 2007-14, Green Bay's offense finished in the top 10 on third down every season, one of only two teams in the league to do so over that span (New Orleans).
- ►Three of the top five seasons in team history since the 1970 AFL-NFL merger have come under Head Coach Mike McCarthy:

| <u>Season</u> | Third-Down Conversion Rate |
|---------------|----------------------------|
| 1. 1995 | 49.1 |
| 2. 2011 | 48.1 |
| 3. 2004 | 47.3 |
| 4. 2014 | 47.2 |
| 5. 2009 | 47.0 |

POINTS, POINTS, POINTS

During the 2014 regular season, the Packers were able to put up points.

- ► Green Bay **led the league** in points per play in the regular season (0.486).
- ► The Packers ranked No. 1 in the league in points per game (30.4) and tied for the lead the NFL in touchdowns scored per game (3.63)
- ►At home, Green Bay was even better during the 2014 regular season, averaging 39.8 points per game to lead the league.
- ► The Packers became the first team in NFL history to score 23-plus points in the first half in six consecutive home games in a single season.
- ► Green Bay scored a total of 108 points in Weeks 10-11, scoring 55 against Chicago and 53 versus Philadelphia.
- ► The Packers were only the second team in NFL history to score 53-plus points in back-to-back games, joining the Los Angeles Rams (1950).
- ►It marked the first time in franchise history that the Packers registered back-to-back 50-point games. It was the fifth time in NFL history that a team accomplished the feat.
- ► Green Bay was the only team to score at least 50 points twice during the 2014 regular season.
- ▶ Dating back to the AFL-NFL merger of 1970, it was the eighth time a team scored 50 or more points multiple times in one regular season (Denver-three in 2013 / New England-two in 2012 / Seattle-two in 2012 / New England-two in 2007 / Cincinnati-two in 1989 / Dallas-two in 1980 / New England-two in 1979).

THE DOPE SHEET

PACKERS AT STEELERS - PRESEASON WEEK 2

SACKING PACK

With **Dom Capers** as defensive coordinator (2009-14), the Packers have recorded 245 sacks, which is **No. 5 in the NFL** over that span.

- ► Green Bay's 41 sacks in 2014, **tied for No. 9 in the NFL** during the regular season, are only a partial representation to how much pressure they put on opposing quarterbacks. In 2014, the Packers registered at least six quarterback hits in 10 of 16 regular-season games (at Detroit-six / vs. Carolina-six / vs. New England-six / at Buffalo-six / vs. Detroit-seven / at Minnesota-eight / vs. Miami-nine / vs. N.Y. Jets-12 / at Tampa Bay-12 / vs. Minnesota-15).
- ▶ Dating back to 1963, the Packers nine sacks during the 2014 playoffs tied (1967) for the third most Green Bay has recorded in a single post-season (11 in 2010 and 10 in 2003).

SPREADING AROUND THE SACKS

During the 2014 regular season, six different Packers players registered at least three sacks (LB Clay Matthews, DT Mike Daniels, LB Julius Peppers, LB/DE Mike Neal, LB Nick Perry and DT Letroy Guion). Green Bay was tied for No. 4 in the league for the most players to register at least three sacks in 2014:

| <u>Team</u> | Players With Three Sacks |
|-------------------|--------------------------|
| 1t. Carolina | 7 |
| 1t. Indianapolis | 7 |
| 1t. Minnesota | 6 |
| 4t. Green Bay | 6 |
| 4t. Jacksonville | 6 |
| 4t. New England | 6 |
| 4t. N.Y. Jets | 6 |
| 4t. Philadelphia | 6 |
| 4t. San Francisco | 6 |
| 4t. St. Louis | 6 |

► Green Bay had multiple players from all three levels of the defense (defensive line, linebackers, defensive backs) with one or more sacks during the 2014 regular season.

TAKE IT AWAY NOW

The Packers finished the 2014 regular season **tied for No. 9 in the NFL** with 29 takeaways:

- A fumble recovery by S Ha Ha Clinton-Dix on a muffed punt by Seahawks S Earl Thomas in Week 1
- An interception by CB **Tramon Williams** in Week 2
- Interceptions by Clinton-Dix and CB Davon House in Week 3
- A forced fumble and recovery by LB Julius Peppers on a sack of QB Matthew Stafford in Week 3
- Interceptions on consecutive possessions by LB Clay Matthews and CB Sam Shields at Chicago in Week 4
- Three consecutive possessions with a turnover in Week 5: interceptions returned for a touchdown by Peppers, interception by LB
 Jamari Lattimore (first of his career) and a forced fumble by S
 Morgan Burnett that was recovered by CB Casey Hayward (the first of his career)
- Two interceptions in three possessions in the first half at Miami in Week 6 (Hayward and Shields) and a forced fumble by Matthews that was recovered by Peppers on the final play of the game
- In Week 7, Hayward recorded an interception for the second consecutive game, returning it 21 yards to the Carolina 49-yard line

- DT Letroy Guion forced a fumble by Saints FB Erik Lorig that was recovered by Williams in Week 8
- In Week 10, DB Micah Hyde recorded an interception in Bears' territory that set up a touchdown and Hayward returned an interception 82 yards for a touchdown. Peppers forced and recovered a fumble on a sack of Bears QB Jay Cutler at the Chicago 32-yard line that led to a touchdown
- Against Philadelphia, Peppers returned an interception 52 yards for a touchdown and Hayward returned a fumble recovery 49 yards for a touchdown. Williams registered an interception and LB Nick Perry recovered a fumble
- An interception by Hyde at the Green Bay 47-yard line that led to a touchdown on the ensuing drive in a Week 12 win at Minnesota
- Burnett returned an interception 32 yards to the Atlanta 15-yard line in Week 14
- Williams recorded an interception in the first half of the Week 15 matchup at Buffalo
- DE Datone Jones recorded his first career interception, returning it 18 yards to the Tampa Bay 13-yard line
- In Week 17, Burnett recovered a fumble at the Detroit 42-yard line after a failed handoff from Stafford to RB Joique Bell. The Packers scored on the ensuing possession to take a 28-14 lead with less than nine minutes left in the fourth guarter
- ► The Packers converted 15 turnovers into touchdowns. Green Bay ranked No. 3 in the league for points off of takeaways in 2014:

| <u>Team</u> | Points Off Of Takeaways |
|----------------|-------------------------|
| 1. Houston | 123 |
| 2. New England | 112 |
| 3. Green Bay | 110 |
| 4. Denver | 103 |

► The Packers **tied for No. 7** in the NFL with 18 interceptions during the 2014 regular season:

| <u>Team</u> | Interceptions |
|------------------|---------------|
| 1. San Francisco | 23 |
| 2. Cleveland | 21 |
| 3t. Cincinnati | 20 |
| 3t. Detroit | 20 |
| 3t. Houston | 20 |
| 6. Buffalo | 19 |
| 7t. Green Bay | 18 |
| 7t. Arizona | 18 |
| 7t. Dallas | 18 |
| 7t. Denver | 18 |

- ► Green Bay finished the 2014 regular season **No. 2** in the NFL with 396 interception return yards. The Packers tied for **No. 3** in the league with three interceptions returned for touchdowns.
- ►The Packers have a **63-16 record** (.797) when they record **at least two takeaways** in a game under Head Coach **Mike McCarthy**. A look at the Packers' record by the number of takeaways since 2006:

| Takeaways In Game | GB Record Since 2006 |
|-------------------|----------------------|
| None | 4-15 (.211) |
| One | 27-18-1 (.598) |
| Two | 28-9 (.757) |
| Three-plus | 35-7 (.833) |

AMONG THE LEADERS

QB **Aaron Rodgers** put together some masterful performances during the 2014 regular season. He threw for three-plus touchdowns eight times, recorded a passer rating over 120.0 seven times and totaled 300-plus yards passing eight times, including the second-highest single-game total of his career with 418 yards in Week 8 at New Orleans.

- ►He had eight three-touchdown/zero-interception games in 2014, which was tied for first in NFL history with NE QB Tom Brady (2007).
- ►In Week 10 of the 2014 season, he joined Raiders QB Daryle Lamonica (vs. BUF, Oct. 19, 1969) as the only players in NFL history to throw for six touchdowns in a first half.
- ►In 2014, he became the first quarterback in NFL history to throw for 18-plus touchdowns with one or fewer INTs in the first seven games of a season.
- ► His 13 games (min. 15 attempts) without an interception in 2014 were the third most in a regular season in NFL history.
- ▶ Rodgers extended his NFL record by finishing the 2014 regular season with a passer rating above 100.0 for the sixth season in a row. Rodgers' 112.2 passer rating was the second-best mark in a season in team history, trailing only his own rating of 122.5 in 2011.
- ▶ Dating back to 2012, he has thrown 418 passes at home without an interception and 36 consecutive touchdown passes at home without an interception, both NFL records.
- ► Rodgers once again finished the regular season among the league leaders in several categories this season:

| <u>Quarterback</u> | Passer Rating |
|----------------------------|---------------|
| 1. Tony Romo, DAL | 113.2 |
| 2. Aaron Rodgers, GB | 112.2 |
| 3. Ben Roethlisberger, PIT | 103.3 |

| Quarterback | Passing Touchdowns |
|------------------------|--------------------|
| 1. Andrew Luck, IND | 40 |
| 2. Peyton Manning, DEN | 39 |
| 3. Aaron Rodgers, GB | 38 |

| <u>Quarterback</u> | TD/INT Ratio (min. 250 att.) |
|----------------------|------------------------------|
| 1. Aaron Rodgers, GB | 7.6 |
| 2. Tony Romo, DAL | 3.8 |
| 3. Tom Brady, NE | 3.7 |

► Rodgers was responsible for two of the six highest single-game passer ratings in the 2014 regular season. He was also the only player in the NFL with two of the top 10 passer ratings (min. 20 att.):

| Quarterback | Single-Game Passer Rating |
|-------------------------|---------------------------|
| 1. Geno Smith, 12/28 a | t MIA 158.3 |
| 2. Peyton Manning, 10/ | 19 vs. SF 157.2 |
| 3. Matt Ryan, ATL, 9/18 | 3 vs. TB 155.9 |
| 4. Aaron Rodgers, GE | 3, 10/19 vs. CAR 154.5 |
| 5. Tony Romo, DAL, 12 | /21 vs. IND 151.7 |
| 6. Aaron Rodgers, 0 | GB, 9/28 at CHI 151.2 |

► His 154.5 rating in a Week 7 win over Carolina was the second best of his career and ranks No. 3 in team history (min. 20 att.).

| Quarterback | Single-Game Passer Rating |
|-----------------------------|---------------------------|
| 1. Aaron Rodgers, 10/2 | 25/09 at CLE 155.4 |
| 2. Brett Favre, 12/22/03 at | OAK 154.9 |
| 3. Aaron Rodgers, 10/1 | 9 vs. CAR 154.5 |

▶ Rodgers recorded seven games (min. 15 attempts) with a passer rating of 120.0 or more in 2014, tied for the most in the NFL last regular season:

| <u>Player</u> | 120-Plus Pas | ser Rating C | ames (2014) |
|-----------------|--------------|--------------|-------------|
| 1t. Aaron Ro | odgers, GB | 7 | |
| 1t. Tony Romo | o, DAL | 7 | |
| 3t. Peyton Ma | nning, DEN | 5 | |
| 3t. Philip Rive | rs, SD | 5 | |

► Rodgers' 38 touchdowns in 2014 tied for the fourth most in a single season in franchise history:

| <u>Player</u> | TD Passes |
|-------------------------|-----------|
| 1. Aaron Rodgers, 2011 | 45 |
| 2t. Aaron Rodgers, 2012 | 39 |
| 2t. Brett Favre, 1996 | 39 |
| 4t. Aaron Rodgers, 2014 | 38 |
| 4t. Brett Favre, 1995 | 38 |

► A look at where Rodgers ranks in several categories **since 2011** (min. 500 attempts):

| Quarterback | Passer Rating |
|----------------------------|---------------|
| 1. Aaron Rodgers, GB | 112.6 |
| 2. Peyton Manning, IND/DEN | 107.8 |
| 3. Drew Brees, NO | 102.1 |

| Quarterback 1. Drew Brees. NO | Touchdowns |
|--|------------|
| 2. Aaron Rodgers, GB | 139 |
| 3t. Tom Brady, NE 3t. Peyton Manning, IND/DEN | 131 131 |

| <u>Quarterback</u> | Yards/Attempt |
|----------------------------|---------------|
| 1. Aaron Rodgers, GB | 8.51 |
| 2. Peyton Manning, IND/DEN | 8.08 |
| 3. Russell Wilson, SEA | 7.95 |

| Quarterback | Completion Pct. |
|----------------------------|-----------------|
| 1. Drew Brees, NO | 68.0 |
| 2. Peyton Manning, IND/DEN | 67.7 |
| 3. Aaron Rodgers, GB | 67.0 |

| <u>Quarterback</u> | TD/INT Ratio |
|------------------------|---------------|
| 1. Aaron Rodgers, GB | 5.56 (139/25) |
| 2. Peyton Manning, DEN | 3.64 (131/36) |
| 3. Tom Brady, NE | 3.28 (131/40) |

| Quarterback | Yards/Completion |
|----------------------------|------------------|
| 1. Brian Hoyer, NE/ARI/CLE | 13.01 |
| 2. Aaron Rodgers, GB | 12.70 |
| 3. Cam Newton, CAR | 12.61 |

THE DOPE SHEET!

PACKERS AT STEELERS - PRESEASON WEEK 2

A RATINGS SUCCESS

QB Aaron Rodgers recorded a 100-plus passer rating 11 times during the 2014 regular season, the most in the NFL. Since taking over as the starter in 2008, Rodgers is **No. 1 in the NFL** in 100-plus passer rating games (min. 15 attempts) over that span:

| Quarterback | 100-Rating Games (Since '08 |
|----------------------|-----------------------------|
| 1. Aaron Rodgers, GB | 62 |
| 2. Drew Brees, NO | 59 |
| 3. Philip Rivers, SD | 53 |

► A look at where Rodgers ranks in the NFL since 2011 (min. 15 att.):

| <u>Quarterback</u> | 100-Rating Games |
|------------------------------------|------------------|
| 1. Aaron Rodgers, GB | 37 |
| 2. Drew Brees, NO | 35 |
| 3t. Tom Brady, NE / Tony Romo, DAL | 31 |

► Rodgers was **No. 2 in the NFL** during the 2014 regular season (min. 15 att.) with five games with a passer rating over 130.0:

| <u>Quarterback</u> | 130-Rating Games |
|----------------------|------------------|
| 1. Tony Romo, DAL | 6 |
| 2. Aaron Rodgers, GB | 5 |

► Since 2011, Rodgers leads the NFL in games with a passer rating of at least 130.0 (min. 15 att.):

| <u>Quarterback</u> | 130-Rating Games |
|------------------------|------------------|
| 1. Aaron Rodgers, GB | 16 |
| 2t. Drew Brees, NO | 12 |
| 2t. Tony Romo, DAL | 12 |
| 4. Peyton Manning, DEN | 11 |

► Rodgers was the only quarterback in the NFL to have two 150-plus rating games during the 2014 regular season.

PUTTING UP THE POINTS

QB **Aaron Rodgers** ranked **No. 3 in the league** in the regular season with 38 touchdown passes and **No. 2 in the NFL** with a touchdown percentage of 7.3.

► Rodgers recorded at least three touchdown passes in eight games last season, tied for **No. 1 in the NFL** in 2014:

| Player 1t. Aaron Rodgers, 1t. Peyton Manning, Dt 3t. Andrew Luck, IND 3t. Tony Romo, DAL | |
|--|---|
| 3t. Philip Rivers, SD | 7 |

➤ Since becoming the starter in 2008, he has 43 games with at least three touchdown passes during the regular season, the **third most in the league** over that time span:

| <u>Player</u> <u>Gam</u> | es With 3+ Passing TDs |
|----------------------------|------------------------|
| 1. Drew Brees, NO | 48 |
| 2. Peyton Manning, IND/DEN | 44 |
| 3. Aaron Rodgers, GB | 43 |
| 4. Philip Rivers, SD | 35 |

COOL UNDER FIRE

According to STATS LLC, QB **Aaron Rodgers** completed 80 of 123 passes (65.0%) for 1,119 yards, 15 touchdowns, one interception and a league-high passer rating of 130.4 against the blitz last season.

► A look at where Rodgers ranked against the blitz during the 2014 regular season (min. 60 att.):

| Quarterback 1. Aaron Rodgers, GB 2. Philip Rivers, SD 3. Tony Romo, DAL 4. Ben Roethlisberger, PIT | Passer Rating 130.4 123.2 117.5 113.0 |
|--|---------------------------------------|
| Quarterback 1t. Aaron Rodgers, GB 1t. Tony Romo, DAL 3t. Four players | <u>Passing TDs</u> 15 15 13 |
| Quarterback 1. Aaron Rodgers, GB 2. Tony Romo, DAL 3. Philip Rivers, SD 4. Mark Sanchez, PHI | TD Percentage 12.2 11.3 8.5 7.9 |

- ▶In 103 career starts, Rodgers has posted a 100-plus passer rating against the blitz 52 times (40-12 record in those games). That includes 29 games with a 125-plus rating, a mark he surpassed five times in 2014: 154.4 in Week 2, 145.8 in Week 5, 132.8 in Week 10, 125.1 in Week 11, 126.3 in Week 12 and 156.3 in Week 13.
- ► A glance at where some of Rodgers' numbers against the blitz rank among active quarterbacks **since 2008** (according to STATS LLC, min. 400 attempts):

| u attempts): | |
|--|---|
| Quarterback 1. Aaron Rodgers, GB 2. Tom Brady, NE 3. Drew Brees, NO | Passer Rating 110.7 104.0 102.6 |
| Quarterback 1. Aaron Rodgers, GB 2. Peyton Manning, IND/DEN 3. Philip Rivers, SD | TD Percentage 8.0 6.6 6.4 |
| Quarterback 1. Aaron Rodgers, GB 2. Philip Rivers, SD 3. Drew Brees, NO | Yards/Attempt 8.94 8.83 8.38 |
| Quarterback 1. Philip Rivers, SD 2. Eli Manning, NYG 3. Aaron Rodgers, GB | 25-Yard Passes 91 89 87 |
| Quarterback 1. Tom Brady, NE 2. Aaron Rodgers, GB 3. Drew Brees, NO | TD/INT Ratio 7.22 3.89 3.44 |

CLIMBING FAST

QB Aaron Rodgers has continued to reach marks in record time.

- ► Rodgers made his 100th career start during the 2014 regular season in a Week 14 victory over the Atlanta Falcons. He ranks **No. 1 in NFL history** in a quarterback's first 100 starts in:
 - Passing yards (27,520)
 - Zero-INT games (58)
 - 100-plus passer rating games (60)
 - Passer rating (107.3)
 - TD/INT ratio (4.11, 222-54)
- ▶In Week 5 against Minnesota last season, Rodgers threw the 200th touchdown of his career during the regular season. According to the Elias Sports Bureau, Rodgers set an NFL record for the fewest interceptions at the time of his 200th career touchdown pass with 53. It topped New England QB Tom Brady's (88) record by 35 interceptions.
- ► Rodgers reached 200 career touchdown passes in his 99th career game, the second fastest in NFL history behind only Dolphins QB Dan Marino (89 games).

| <u>Player</u> | # Games To 200 TD Passes |
|------------------------|--------------------------|
| 1. Dan Marino, MIA | 89 |
| 2. Aaron Rodgers, GE | 3 99 |
| 3. Peyton Manning, IND | 106 |
| 4. Brett Favre, GB | 107 |
| 5. Tom Brady, NE | 116 |

- ► He posted his 3,000th career passing attempt in the Week 2 win over the Jets in 2014, becoming just the third player in franchise history to register 3,000 career passing attempts (Brett Favre, 8,754; Bart Starr, 3,149).
- ►At the time of his 3,000th career passing attempt, Rodgers had 53 career interceptions, an NFL record by a quarterback for the fewest INTs at the time of his 3,000th career attempt (Neil O'Donnell, 59 INTs).
- ► Also in Week 2, Rodgers (25,871) moved past Bart Starr (24,718) for No. 2 on the all-time franchise list for passing yards.
- ► According to the Elias Sports Bureau, Rodgers reached the 25,000-yard mark in the fewest attempts in NFL history:

| <u>Player</u> | Pass Attempts To 25,000 Yards |
|------------------------|-------------------------------|
| 1. Aaron Rodgers, | GB 3,065 |
| 2. Kurt Warner, STL/N | G/AZ 3,076 |
| 3. Ben Roethlisberger, | PIT 3,109 |

► He reached 25,000 yards in his 98th regular-season game, making Rodgers the fourth fastest to get to the mark in league history in terms of games.

| <u>Player</u> # | Games To 25,000 Yards |
|-----------------------------|-----------------------|
| 1. Dan Marino, MIA | 92 |
| 2t. Peyton Manning, IND/DEN | 97 |
| 2t. Kurt Warner, STL/NYG/AR | 97 |
| 4. Aaron Rodgers, GB | 98 |

TAKING HIS PLACE AMONG THE GAME'S BEST

Rodgers surpassed the 1,500-attempt plateau for his career in 2010, the benchmark to qualify for passer rating in the NFL record book.

▶ Rodgers has completed 2,286 of 3,475 passes (65.8 percent) in his career for 28,578 yards and 226 touchdowns with 57 interceptions for a 106.0 passer rating in the regular season, No. 1 in NFL history:

| <u>Quarterback</u> 1. Aaron Rodgers, GB | Career Passer Rating 106.0 |
|--|-------------------------------|
| 2. Tony Romo, DAL | 97.6 |
| 3. Peyton Manning, IND/DEN | 97.5 |
| 4. Steve Young, TB/SF | 96.8 |
| 5. Tom Brady, NE | 95.9 |

- ► With his 112.2 passer rating last season (second highest of his career), Rodgers became the **first quarterback in NFL history** to register six straight 100-plus passer rating seasons. 49ers QB Steve Young (1991-94) accomplished the feat in four consecutive seasons.
- ►With 4,295 passing yards in 2012, Rodgers brought his total in five seasons as a starter to 21,332. That ranked **No. 1 in NFL history** for the most passing yards by a QB in his first five seasons as a starter, topping the previous mark held by Peyton Manning (20,618, 1998-2002).
- ►In 103 career regular-season starts, Rodgers has eclipsed the century mark in passer rating 62 times and recorded 40 games of 300-plus yards. He threw for over 300 yards eight times last season and recorded a passer rating over 100.0 11 times.
- ►Where Rodgers ranks among active NFL quarterbacks since he took over as the starter in 2008 (min. 1,000 attempts):

| ver as the starter in 2008 (min. 1,000 attempts): | | |
|---|--|--|
| Quarterback 1. Drew Brees, NO 2. Philip Rivers, SD 3. Eli Manning, NYG 4. Aaron Rodgers, GB | Passing Yards 34,844 29,967 28,370 28,249 | |
| Quarterback 1. Drew Brees, NO 2. Aaron Rodgers, GB 3. Peyton Manning, IND/DEN | <u>Passing TDs</u> 262 225 224 | |
| Quarterback 1. Aaron Rodgers, GB 2. Peyton Manning, IND/DEN 3. Drew Brees, NO | Passer Rating 106.6 101.6 100.5 | |
| Quarterback 1. Aaron Rodgers, GB 2. Philip Rivers, SD 3. Russell Wilson, SEA | Yards/Attempt 8.27 8.04 7.95 | |
| Quarterback 1. Tom Brady, NE 2. Aaron Rodgers, GB 3. Alex Smith, SF/KC | INT Percentage 1.62 1.64 1.92 | |
| Quarterback 1. Drew Brees, NO 2. Aaron Rodgers, GB 3. Philip Rivers, SD | 25-Yard Passes 263 245 229 | |
| Quarterback 1. Cam Newton, CAR 2. Michael Vick, PHI/NYJ 3. Russell Wilson, SEA 4. Aaron Rodgers, GB | Rushing Yards 2,571 2,151 1,877 1,784 | |

TAKING CARE OF THE BALL

Since taking over as the starter in 2008, QB Aaron Rodgers has been one of the best in the league when it comes to limiting interceptions. He ranked No. 1 in the NFL during the 2014 regular season with five interceptions, the third fewest in a single regular season (min. 250 att.) in Packers' history.

▶Rodgers finished the 2014 regular season with the fewest interceptions of his career since taking over as the starter in 2008:

| <u>Year</u> 1. 2014 | Interceptions 5 | <u>GP</u> 16 | |
|------------------------|--------------------|-----------------|--|
| 2t. 2011 | 6 | 15 | |
| 2t. 2013 | 6 | 9 | |

- ▶Rodgers finished the 2014 regular season on streaks of throwing 418 passes at home without an interception and 36 consecutive touchdown passes at home without an interception, both NFL records.
- ▶ Rodgers posted seven consecutive zero-interception games during teh 2014 regular season (Weeks 2-7), passing Bart Starr's franchise record of six (min. 15 attempts a game) set in 1964.
- ▶ Rodgers joined Patriots QB Tom Brady (2007) as the only players in NFL history to register four straight three-touchdown/zero-interception games in a single season (Weeks 4-7, 2014). His eight overall last season also tied Brady (2007) for the most during a single regular season.
- ▶Rodgers has thrown just 57 interceptions as a starter. His career INT percentage of 1.6 (57 INTs on 3,475 attempts) ranks No. 1 in NFL history (min. 1,500 attempts):

| <u>Quarterback</u> | Career INT Pct. |
|----------------------|-----------------|
| 1. Aaron Rodgers, GB | 1.6 |
| 2. Tom Brady, NE | 2.0 |

▶ Rodgers also ranks **No. 1 in league annals** in career TD/INT ratio:

| Quarterback | TD/INT Ratio |
|----------------------------|----------------|
| 1. Aaron Rodgers, GB | 3.96 (226/57) |
| 2. Tom Brady, NE | 2.74 (392/143) |
| 3. Peyton Manning, IND/DEN | 2.26 (530/234) |

▶Rodgers had an interception percentage of 0.96 in the 2014 regular season. He holds three of the four lowest interception-percentage marks (min. 200 attempts) in a season in team history:

| <u>Quarterback</u> | Season INT Pct. |
|-------------------------|-------------------------|
| 1. Aaron Rodgers, 2014 | 0.96 (5 INTs, 520 att.) |
| 2t. Aaron Rodgers, 2011 | 1.20 (6 INTs, 502 att.) |
| 2t. Bart Starr, 1966 | 1.20 (3 INTs, 251 att.) |
| 4. Aaron Rodgers, 2009 | 1.29 (7 INTs, 541 att.) |

▶Rodgers leads the NFL with 60 zero-INT games (min. 15 att.) since 2008:

| Quarterback | Zero-INT Games |
|----------------------|----------------|
| 1. Aaron Rodgers, GB | 60 |
| 2. Tom Brady, NE | 54 |

▶Rodgers recorded 212 pass attempts without an interception in the first half of the 2014 season (Weeks 1-8). It was the longest streak of his career and the second-longest streak in franchise history:

| Quarterback | Cons. Att. W/O An INT |
|------------------------|-----------------------|
| 1. Bart Starr, 1964-65 | 294 |
| 2. Aaron Rodgers, 2014 | 212 |
| 3. Aaron Rodgers, 2014 | 202 |

HITTING HIS MARK

QB Aaron Rodgers completed at least 70 percent of his passes six times last season, including connecting on a career-best (min. 20 att.) 86.36 percent (19-22) of his throws in Week 7 vs. Carolina, which was also the third-highest single-game mark in franchise history.

▶ Rodgers ranks No. 3 in NFL history in career completion percentage (min. 1,500 attempts):

| <u>Quarterback</u> | Career Completion Pct. |
|-----------------------------|------------------------|
| 1. Drew Brees, SD/NO | 66.20 |
| 2. Chad Pennington, NYJ/MIA | 66.05 |
| 3. Aaron Rodgers, GB | 65.78 |

▶ Rodgers holds the top three and four of the top five single-season marks in team annals:

| <u>Quarterback</u> | Completion Pct. |
|------------------------|-----------------|
| 1. Aaron Rodgers, 2011 | 68.33 |
| 2. Aaron Rodgers, 2012 | 67.21 |
| 3. Aaron Rodgers, 2013 | 66.55 |
| 4. Brett Favre, 2007 | 66.54 |
| 5. Aaron Rodgers, 2010 | 65.68 |

THIRD DOWN IS THE CHARM

In 2014, QB Aaron Rodgers recorded a passer rating of 100-plus on third downs in 11 regular season games:

- Week 2: passer rating of 134.0 6 of 9 85 yards one TD
- Week 3 passer rating of 100.6 3 of 7 39 yards and one TD

- Week 4: passer rating of 153.3 7 of 7 79 yards two TDs
 Week 5: passer rating of 120.8 3 of 5 35 yards one TD
 Week 6: passer rating of 104.0 6 of 11 69 yards one TD
- Week 10: passer rating of 153.3 5 of 7 108 yards three TDs
- Week 11: passer rating of 133.5 7 of 11 127 yards one TD
 Week 13: passer rating of 143.9 10 of 13 184 yards one TD
- Week 14: passer rating of 122.5 5 of 9 80 yards one TD • Week 16: passer rating of 131.7 - 6 of 9 - 80 yards - one TD
- Week 17: passer rating of 142.7 7 of 8 70 yards one TD
- ▶ During the 2014 regular season, Rodgers completed 81 of 134 passes for 1,228 yards, 15 touchdowns, two interceptions and a passer rating of 121.7 on third down, the highest in the NFL (min. 50 att.):

| <u>Quarterback</u> | Passer Rating |
|-----------------------|---------------|
| 1. Aaron Rodgers, GB | 121.7 |
| 2. Carson Palmer, ARI | 119.4 |
| 3. Tony Romo, DAL | 117.1 |

► A glance at where Rodgers ranks on third down during the regular season in several categories since 2009 (min. 250 attempts):

| Quarterback 1. Aaron Rodgers, GB 2. Tom Brady, NE 3. Drew Brees, NO | Passer Rating 112.7 101.2 100.2 |
|---|---|
| Quarterback 1. Tom Brady, NE 2. Aaron Rodgers, GB 3. Ben Roethlisberger, PIT | TD/INT Ratio 5.25 (63/12) 4.77 (62/13) 3.27 (49/15) |
| Quarterback1. Aaron Rodgers, GB2. Philip Rivers, SD3. Colin Kaepernick, SF | Yards/Attempt 9.15 8.49 8.37 |

LONG-DISTANCE DEDICATION

QB Aaron Rodgers connected with WR Jordy Nelson on a 73-yard touchdown in Week 10 last season, giving him 16 touchdown passes of 70-plus yards in his career.

- ▶ Rodgers ranks No. 1 in NFL history with 16 touchdown passes of 70-plus yards (Brett Favre and Peyton Manning-15).
- ▶ With the 16 TD passes of 70-plus yards since 2008, Rodgers has five more than any NFL quarterback in the category over that span (Eli
- ▶ Rodgers is the **only quarterback in the league** to have at least one 70-yard TD pass each of the last seven seasons (2008-14).
- ►Since 2008, Rodgers leads the league with 24 touchdown passes of 60-plus yards (NYG-Eli Manning, 18).
- ▶ Dating back to 2008, Rodgers ranks No. 1 among NFL quarterbacks with 49 completions of at least 50 yards (Drew Brees, 43).

GOOD COMBO

The Packers' top two receivers, Jordy Nelson and Randall Cobb, have both had strong individual performances to form one of the best receiving tandems in the league during the 2014 regular season.

- ▶ The two combined to record 189 of the team's 349 receptions (54.2) percent) and tally 2,806 of the Packers' 4,447 receiving yards (63.1 percent) in 2014.
- ▶ Of QB Aaron Rodgers' 38 touchdown passes in the 2014 regular season, 25 went to Cobb or Nelson (65.8 percent). The 25 touchdown receptions were the second most by two players on the same team last season (DAL: Dez Bryant and Terrance Williams). Green Bay was the only team to have two wide receivers each record 10-plus touchdown receptions during the 2014 regular season.
- ▶ The Packers were one of two teams to have two players in the top 10 in receiving touchdowns last season (Denver's TE Julius Thomas and WR Demaryius Thomas).
- ▶ The Packers and Broncos were also the only teams in the NFL to have two players ranked in the top 10 in receptions (DEN D. Thomas and Emmanuel Sanders) in 2014.
- ► Green Bay was once again joined by the Broncos as the only teams with two wide receivers in the top 15 in receiving yards last year.
- ▶ In the Week 4 victory at Chicago in 2014, Nelson (10 rec. / 108 yds. / two TDs) and Cobb (seven rec. / 113 yds. / two TDs) became the first Packers teammates to each have at least 100 receiving yards and two touchdowns in the same game since December 21, 1969 (Carroll Dale and Boyd Dowler).
- ▶ They combined for 43 receptions of 20-plus yards during the 2014 regular season:

 - Nelson: 80-yard touchdown reception vs. NYJ
 Nelson: 73-yard touchdown reception vs. CHI
 Cobb: 70-yard touchdown reception at NO
 Nelson: 66-yard touchdown reception vs. MIN
 Nelson: 64-yard reception vs. PHI
 Nelson: 60-yard touchdown reception vs. ATL
 Nelson: 50-yard touchdown reception vs. CAE
 Nelson: 50-yard touchdown reception vs. CAE

 - Nelson: 59-yard touchdown reception vs. CAR Cobb: 47-yard reception vs. CAR Nelson: 45-yard touchdown reception vs. NE

 - Cobb: 33-yard reception at CHI
 Nelson: 40-yard touchdown reception vs. CHI
 Cobb: 34-yard reception vs. DET
 Cobb: 33-yard reception vs. NE
 Cobb: 32-yard reception vs. CAP
 Cobb: 32-yard reception vs. CAP

 - Cobb: 33-yard reception vs. CAR Nelson: 33-yard reception vs. NY

 - Cobb 30-yard reception at TB Cobb: 29-yard reception vs. DET Nelson: 28-yard reception at TB

 - Nelson: 28-yard reception at 1B
 Cobb: 24-yard reception at TB
 Nelson: 24-yard reception at TB
 Cobb: 29-yard reception at MIN
 Cobb: 29-yard reception vs. CHI
 Nelson: 28-yard reception vs. ATL
 Cobb: 28-yard reception at MIA
 Nelson: 27-yard reception at MIA
 Nelson: 27-yard reception at MIA
 Nelson: 27-yard reception recentions
 Nelson: 28-yard reception at MIA
 Nelson: 27-yard receptions
 Nelson: 28-yard reception at MIA
 Nelson: 27-yard reception at MIA
 Nelson: 27-yard receptions Coub: 25-yard reception at MIA
 Nelson: 27-yard touchdown reception vs. PHI
 Cobb: 27-yard reception at NO
 Cobb: 23-yard reception vs. ATL
 Nelson: 23-yard reception at CHI
 Nelson: 23-yard reception vs. NYJ
 Cobb: 23-yard reception at SEA
 Nelson: 22-yard reception vs. DET

- Nelson: 22-yard reception vs. ATL
 Cobb: 22-yard reception vs. PHI
 Cobb: 22-yard reception vs. PHI
 Nelson: 22-yard reception at CHI
 Cobb: 22-yard reception at CHI
 Cobb: 22-yard reception at CHI
 Cobb: 21-yard reception vs. CHI
 Cobb: 20-yard reception at BUF
 Nelson: 20-yard reception at BUF
 Cobb: 20-yard reception at NO
 Cobb: 20-yard reception vs. PHI
 Cobb: 20-yard reception vs. MIN

HISTORIC SEASON

WRs Randall Cobb and Jordy Nelson led the way for the Packers offense during the 2014 regular season, putting up numbers of historical significance.

- ► Cobb (91) and Nelson (98) were the first duo in franchise history to both catch 90-plus passes in the same season. Nelson's 98 receptions in 2014 were the fourth most in a single season in franchise history and the most since Robert Brooks recorded 102 in 1995.
- ► Cobb reached the 1,000-yard recieving mark for the first time in his career last season (1,287). He joined Nelson (1,519) as the the first duo in Packers' history to each reach 1,250 receiving yards in the same season.
- ▶ Nelson passed Robert Brooks (1,497 in 1995) for the most receiving yards in a single season in franchise history in 2014.
- ▶ Cobb (12) and Nelson (13) are the first duo in franchise history to both catch 10-plus touchdown passes in the same season. The 25 touchdown receptions were the most by a Packers' duo, passing the 24 that Nelson (15) and Greg Jennings (nine) combined for in 2011.
- ▶ In 2014, they became just the third set of teammates in NFL history with at least 1,200 receiving yards and 10 touchdowns each in the same season, joining Minnesota's Cris Carter and Randy Moss in 1999 and Denver's Demaryius Thomas and Eric Decker in 2013.
- ▶ Last season Cobb and Nelson were the first duo in NFL history to record 90-plus receptions, 1,200-plus yards and 12-plus touchdown receptions in the same regular season.
- ▶ Nelson is the second player in team history to register two seasons with 13-plus touchdown catches (13 in 2014 / 15 in 2011), joining WR Sterling Sharpe (1992 and 1994).
- ▶ Nelson's 13 receiving touchdowns in 2014 were tied for the sixth most by a Packers receiver in a single regular season.
- ► Cobb set a career high with six consecutive games with a receiving touchdown (Games 4-9, 2014). It tied for the third-longest streak by a Packers' player, and was the longest since Sharpe (six) in 1994.
- ▶ Nelson had three touchdown receptions of 65-plus yards last season, the most by a Packer since Freeman had four in 1998.
- ▶In franchise history, Nelson's five games with nine-plus receptions in 2014 were the most a player has registered in an entire regular season.
 - Week 1 nine receptions for 83 yards
 - Week 2 nine receptions for 209 yards and one touchdown
 - Week 4 10 receptions for 108 yards and two touchdowns
- Week 6 nine receptions for 107 yards and one touchdown
- Week 16 nine receptions for 113 yards and one touchdown
- ►Green Bay was 4-1 last season when Nelson recorded at least nine receptions.
- ► Nelson had a career-high seven 100-yard receiving games last season while Cobb had five. They both rank in the top 10 for the most 100-yard games by a Packers player in a single regular season (Nelson, tied for second / Cobb tied for ninth).
- ▶ After setting a career high with 10 receptions at Soldier Field during the 2013 season, Nelson matched it at Chicago in Week 4 last season. He became the first player since Lions WR Calvin Johnson (Jan. 1, 2012 and Dec. 9, 2012, at Lambeau Field) to post 10-plus catches in back-toback games at a visiting stadium.
- ▶ In the Week 2 win over the Jets, Nelson finished with a career-high 209 yards receiving, which tied for the fourth most in a game in franchise history, and were the most by a Packer since Don Beebe registered 220 yards receiving vs. San Francisco on Oct. 14, 1996.

LEADING THE WAY

WR **Jordy Nelson** had the best season of his career and emerged as one of the top receivers in the NFL. He ranked in the **top five of the NFL** in both receiving yards and touchdown receptions during the 2014 regular season:

| <u>Player</u> | Touchdown Receptions |
|-----------------------------------|----------------------|
| 1. Dez Bryant, DAL | 16 |
| 2t. Jordy Nelson, GB | 13 |
| 2t. Antonio Brown, PIT | 13 |
| 4t. Six players, including Randal | l Cobb 12 |

| Player 1. Antonio Brown, PIT 2. Demaryius Thomas, DEN 3. Julio Jones, ATL 4. Jordy Nelson, GB | Receiving Yards 1,698 1,619 1,593 1,519 |
|---|--|
| 4. Jordy Nelson, GB | 1,519 |
| 5. Emmanuel Sanders, DEN | 1,404 |

- ► Nelson earned his first trip to the Pro Bowl and finished No. 7 in the NFL with 98 receptions during the 2014 regular season, the fourth-highest single-season total in franchise history.
- ► Nelson finished the 2014 regular season **No. 1 in the NFL** with five touchdown receptions of 50-plus yards:

| <u>Player</u> 1. Jordy Nelson, GB | 50-Yard TD Rec. |
|--------------------------------------|-----------------|
| 2. DeSean Jackson, WAS | 4 |
| 3t. Dez Bryant, DAL | 3 |
| 3t. Jeremy Maclin, PHI | 3 |
| 3t. Steve Smith Sr., BAL | 3 |

▶ Dating back to 2010, Nelson **leads the NFL** with 14 touchdown receptions of 50 or more yards:

| <u>Player</u> | 50-Yard TD Rec. (Since 2010) |
|--------------------------|------------------------------|
| 1. Jordy Nelson, GB | 14 |
| 2. DeSean Jackson, PHI/W | AS 11 |
| 3t. Victor Cruz, NYG | 9 |
| 3t. Calvin Johnson, DET | 9 |

▶ Nelson led the league in receptions of 60 yards or more last season:

| <u>Player</u> | 60-Yard Catches |
|------------------------|-----------------|
| 1. Jordy Nelson, GB | 5 |
| 2. DeSean Jackson, WAS | 4 |

► Since the start of the 2013 season, Nelson is **tied for No. 2 in the league** with 31 catches of 25-plus yards during the regular season:

| Player 1. Demaryius Thomas, DEN 2t. Jordy Nelson, GB 2t. DeSean Jackson, PHI/WAS | 25-Yard Catches 32 31 31 |
|--|-----------------------------------|
| 4. Alshon Jeffery, CHI | 27 |

► Nelson is **No. 3 in the NFL** in 25-yard catches since 2011:

| <u>Player</u> | 25-Yard Catches |
|--------------------------|-----------------|
| 1. Demaryius Thomas, DEN | 57 |
| 2. Calvin Johnson, DET | 55 |
| 3. Jordy Nelson, GB | 53 |

▶ Nelson ranks No. 4 in the NFL in TD catches since 2011:

| <u>Player</u> | Receiving TDs |
|--------------------------|---------------|
| 1. Dez Bryant, DAL | 50 |
| 2. Jimmy Graham, NO | 46 |
| 3. Rob Gronkowski, NE | 44 |
| 4. Jordy Nelson, GB | 43 |
| 5. Calvin Johnson, DET | 41 |
| 6. Demaryius Thomas, DEN | 39 |

▶ Nelson is No. 2 in the NFL in TD catches at home since 2011:

| <u>Player</u> | Receiving TDs (Home) |
|--------------------------|----------------------|
| 1. Jimmy Graham, NO | 29 |
| 2. Jordy Nelson, GB | 26 |
| 3. Rob Gronkowski, NE | 25 |
| 4. Dez Bryant, DAL | 24 |
| 5. Demaryius Thomas, DEN | 22 |

►Among players with 250-plus receptions, Nelson ranks No. 9 in team history with his average of 15.27 yards per catch:

| Player 1. Carroll Dale, 1965-72 | Receiving Avg. |
|--|-------------------------|
| Billy Howton, 1952-58 Max McGee, 1954, 57-67 James Lofton, 1978-86 | 18.42 18.39 18.22 |
| 5. Don Hutson, 1935-45 6. Boyd Dowler, 1959-69 | 16.38 15.44 |
| 7. Antonio Freeman, 1995-2001, 03 8. Greg Jennings, 2006-12 | 15.43 15.38 |
| 9. Jordy Nelson, 2008-14 10. James Jones, 2007-13 | 15.27 13.89 |

- ► In Week 2 of 2014 vs. the New York Jets, Nelson moved into a tie (WR Greg Jennings) for the **No. 1 spot in team history** for the most 80-yard TD catches with the fourth of his career.
- ► With four TD grabs of 80-plus yards during his career, Nelson is **tied for No. 1** among active NFL players:

| 80-Yard TD Catches |
|--------------------|
| 4 |
| 4 |
| 3 |
| 3 |
| 3 |
| |

USING THE BACKS

As the 2014 regular season wore on, Green Bay's backfield elevated its play.

- ▶The Packers recorded 25-plus carries and 100 yards 11 times in the final 12 regular seaosn games (Weeks 5-8, 10-17), averaging at least 4 yards a carry in Weeks 7 (4.1), 8 (4.7), 10 (4.1), 11 (4.4), 12 (4.8), 13 (4.5), 14 (6.0), 15 (6.3) and 17 (4.0).
- ▶ Dating back to the 2013 regular season, Green Bay is 13-2 in the last 15 games it ran the ball at least 25 times, including 10-1 during the 2014 regular season. The Packers are 73-15-1 under Head Coach **Mike McCarthy** when running the ball 25-plus times.
- ►RB Eddie Lacy finished tied for No. 3 among running backs with 13 touchdowns in 2014 (nine rushing / four receiving):

| Running Back | Overall Touchdowns |
|-------------------------|--------------------|
| 1. Marshawn Lynch, SEA | 17 |
| 2. Jamaal Charles, KC | 14 |
| 3t. Eddie Lacy, GB | 13 |
| 3t. Arian Foster, HOU | 13 |
| 3t. DeMarco Murray, DAL | 13 |

- ▶His nine rushing touchdowns were also tied for third in the NFL.
- ► Green Bay's run game had a breakout performance in the victory over the Vikings in Week 5, recording 156 yards on 28 carries (5.6 avg.) with two touchdowns. Its fourth-highest performance came against Minnesota in Week 12, totaling 155 yards on 32 carries (4.8 avg.).
- ▶In Week 14, Green Bay set a 2014 season high with 179 yards on 30 carries (6.0 avg.). It followed it up in Week 15 with 158 yards on 25 carries (6.3 avg.) with one touchdown. Green Bay finished off the 2014 regular season with 152 yards on 32 carries (4.0 avg.) in Week 17, including Lacy becoming only running back to record 100 yards rushing against Detroit this regular season.
- ►Twice last season, Week 7 and Week 14, Lacy and James Starks each averaged over 5 yards a carry and both recorded a rushing touchdown.
- ► Lacy set a franchise record by surpassong 100-plus scrimmage yards in nine consecutive games (Games 8-16).
- ▶Lacy tallied 10 games with 100-plus scrimmage yards during the 2014 regular season, which tied for No. 4 in the NFL.

| Player 100 | + Yards From Scrimmage Games |
|-----------------------|------------------------------|
| 1t. Le'Veon Bell, PIT | 13 |
| 1t. DeMarco Murray | DAL 13 |
| 3. Arian Foster, HOU | 11 |
| 4t. Eddie Lacy, G | B 10 |
| 4t. Demaryius Thom | as, DEN 10 |

- ► Lacy registered six games with 95-plus rushing yards during the 2014 regular season, tying for the **third most in the NFL in 2014**.
- ► Lacy (2,217) passed John Brockington (2,132) for the most rushing yards by a Packers' running back in his first two NFL seasons.
- ► Lacy became the **first player in team history** to post 1,000 rushing yards and 10-plus total TDs in both of his first two seasons.
- ► With 1,139 rushing yards during the 2014 season, Lacy became the **fifth player in franchise history** to record consecutive 1,000-yard rushing seasons (Ryan Grant, 2008-09 / Ahman Green, 2000-04 / John Brockington, 1971-73 / Jim Taylor, 1960-64).
- ▶Green Bay utilized the running-back position in the pass game as well:
 - Lacy recorded 123 yards on eight receptions at New Orleans in Week 8 of 2014, the second most by a Green Bay running back since the 1970 AFL-NFL merger, trailing only Eddie Lee Ivery's 128 yards at Tampa Bay on Oct. 12, 1980.
 - He became the first Green Bay running back to post a 100yard receiving game since Edgar Bennett (101 yards) on Dec. 18, 1994 (vs. Atlanta).

- Lacy registered a 67-yard reception against the Saints and a 56-yard touchdown reception versus Chicago to become the first Packers' running back to record 55-yard receptions in consecutive games.
- Lacy registered 32-yard touchdown reception in a Week 11 victory over Philadelphia in 2014.
- Lacy was the first Packers back ever to record 100 yards from scrimmage and a touchdown reception in three consecutive games (Weeks 10-12, 2014).
- Lacy's four touchdown receptions in 2014 were the most for a Packers' RB in a single season since Ahman Green had five in 2003.
 His 427 receiving yards were the most since Green's 594 in 2001.
- ▶ Lacy's 182 yards from scrimmage in Week 8 at New Orleans were the most by a Green Bay running back since Najeh Davenport posted 186 vs. St. Louis on Nov. 29, 2004.
- ▶In Week 5 last season, Lacy rushed for 105 yards on 13 carries (8.1 avg.) and recorded his second career game with two rushing touchdowns (vs. Pittsburgh, Week 16 in 2013). It was his lowest attempt total in a 100-yard rushing game and his best per-carry average in a game (min. 10 att.).
- ► Lacy recorded seven 100-yard rushing games during the 2013-14 regular seasons, tied for the sixth most in the NFL over that span.
- ▶ According to STATS LLC, the Packers recorded 67 runs of 10-plus yards during the 2014 regular season, the second most in the NFL. Lacy accounted for 38 of those, No. 3 in the league last season:

| <u>Player</u> | Rushes Of 10-Plus Yards |
|---|-------------------------|
| DeMarco Murray, DAL | 45 |
| 2. Justin Forsett, BAL | 40 |
| 3. Eddie Lacy, GB | 38 |
| 4. Marshawn Lynch, SEA | 35 |

RACKING UP POINTS

K Mason Crosby is moving his way up the record books.

►With 1,037 career points, **Mason Crosby** passed NE K Stephen Gostkowski (1,023) for the most points by an NFL player in his first eight regular seasons. He is only the second player in franchise history to reach 1,000 career points:

| <u>Player</u> | Career Points |
|-----------------------------|---------------|
| 1. Ryan Longwell, 1997-2004 | 1,054 |
| 2. Mason Crosby, 2007-14 | 1,037 |
| 3. Don Hutson, 1935-45 | 823 |

- ► Crosby (1,138) passed Longwell (1,119) for the most points scored in the regular and postseason combined in franchise history.
- ► Crosby had 134 points during the 2014 regular season, giving him the eighth 100-point season of his career and tying with Ryan Longwell (1997-2004) for the franchise record.
- ▶Including 2013, Crosby made 19 consecutive field goals in the regular season, until his final kick against the Bears was blocked in Week 4 of 2014. He now owns the two longest consecutive field-goal streaks in franchise history (23 straight from 2010-11).
- ▶ Dating back to the 2013 regular season, Crosby made at least one FG in 17 consecutive regular-season games before not getting an attempt in Week 3 at Detroit last year. It is the longest streak in team history.

| <u>Player</u> | Consec. Games/FG |
|---------------------------|------------------|
| 1. Mason Crosby, 2013-14 | 17 |
| 2. Ryan Longwell, 2004-05 | 15 |

► Crosby connected on a 53-yard field goal in Week 14, extending his career franchise record for the most 50-yard FGs. It was the longest field goal by a Packer kicker at Lambeau Field on Dec. 1 or later.

CLAY FINDS HIS WAY TO THE BALL

LB **Clay Matthews** led the team with 11.0 sacks during the 2014 regular season. It gave him 61.0 sacks since entering the NFL in 2009, which is **tied for No. 5 in the league** over that span:

| <u>Player</u> | Sacks (Since 2009) |
|----------------------------|--------------------|
| 1. Jared Allen, MIN/CHI | 76.5 |
| 2. DeMarcus Ware, DAL/DEN | 73.5 |
| 3. Elvis Dumervil, DEN/BAL | 64.0 |
| 4. Cameron Wake, MIA | 63.0 |
| 5t. Clay Matthews, GB | 61.0 |
| 5t. Tamba Hali, KC | 61.0 |

- ► Matthews finished the 2014 regular season with at least one sack in seven of the last nine games, totaling 9.5 sacks over that span.
- ► His 8.5 sacks in the final eight games of 2014 were a career best and tied Ezra Johnson (1983) for the third most in the second half of the regular season in franchise history (since 1982). They were also the most since DE Kabeer Gbaja-Biamila had 11.0 in 2004. Matthews tied for the fifthmost in the NFL last season in Games 9-16.
- ▶ Matthews' impact on the opposing offenses was felt beyond sacks last season due to the multiple positions he played. He finished the 2014 regular season second among Packers' linebackers with 69 tackles, which tied for the second most (2011) he recorded in his career (83 in 2010). His six passes defensed also tied for the second most (2009) he recorded in a single season (nine in 2011). His two forced fumbles in 2014 tied for the third most he has registered in a season. He also registered the fifth interception of his career last season.
- ► Matthews was one of three players in the league with at least one interception, one forced fumble and 10 sacks last season:

| <u>Player</u> | Sacks |
|-----------------------|-------|
| 1. J.J. Watt, HOU | 20.5 |
| 2. Clay Matthews, GB | 11.0 |
| 3. DeMarcus Ware, DEN | 10.0 |

► Matthews is **tied for No. 1 in team history** in 10-sack seasons and is **No. 4** in two-sack games:

| <u>Player</u> 10 | -Sack Seasons |
|---------------------------------------|---------------|
| 1t. Clay Matthews, 2009-10, 2012, 2 | 014 4 |
| 1t. Reggie White, 1993, 1995, 1997-98 | 4 |
| 1t. Kabeer Gbaja-Biamila, 2001-04 | 4 |

| <u>Player</u> | Two-Sack Games |
|----------------------------------|----------------|
| 1. Reggie White, 1993-98 | 16 |
| 2. Kabeer Gbaja-Biamila, 2000-08 | 15 |
| 3. Tim Harris, 1986-90 | 14 |
| 4. Clay Matthews, 2009-14 | 12 |

► Matthews ranks No. 3 in team history with 61.0 career sacks (games played in parentheses):

| <u>Player</u> | Career Sacks |
|----------------------------------|--------------|
| 1. Kabeer Gbaja-Biamila, 2000-08 | 74.5 (124) |
| 2. Reggie White, 1993-98 | 68.5 (95) |
| 3. Clay Matthews, 2009-14 | 61.0 (85) |

HEADED NORTH

During the 2014 offseason the Packers signed LB **Julius Peppers**. The former Carolina Panther and Chicago Bear has shown throughout his career the ablity to do a little bit of everything on defense, and the 2014 season was no different.

- ▶Peppers and Houston Texans DE J.J. Watt were the only players in the NFL last season to have at least one sack (seven), a forced fumble (four), a fumble recovery (three), an interception (two) and a defensive touchdown (two).
- ►For the fifth time in his career, Peppers recorded a sack, an interception, a forced fumble and a fumble recovery in a season (2004 / 2007 / 2009 / 2013 / 2014). Dating back to 2002 when he entered the league, that is **tied for the second-most seasons in the NFL** to record a stat in all four categories:

| <u>Player</u> | Seasons with Sack/INT/FF/FR |
|--------------------------|-----------------------------|
| 1. Charles Woodson, OA | K/GB 7 |
| 2t. Julius Peppers (C | CAR/CHI/GB) 5 |
| 2t. Keith Bulluck (TEN) | 5 |
| 2t. Michael Lewis (PHI/S | F) 5 |
| 2t. Ray Lewis (BAL) | 5 |

- ► He was **tied for No. 7 in the NFL** with five takeaways last season.
- ► In his first NFC North game for the Packers, Peppers forced a fumble that he recovered on a sack of Lions QB Matthew Stafford in Week 3 (2014). Against Chicago in Week 10, he did the same thing to QB Jay Cutler.
- ▶ Peppers had 2.5 sacks in division games last season. Since joining the NFC North in 2010, Peppers is tied for the **10th-most sacks** against division opponents (19.0).
- ▶ Peppers is No. 4 among active players with 125.5 career sacks during the regular season:

| <u>Player</u> | Career Sacks |
|--------------------------------|--------------|
| 1t. Jared Allen (KC/MIN/CHI) | 134.0 |
| 1t. John Abraham (NYJ/ATL/ARI) | 133.5 |
| 3. DeMarcus Ware (DAL/DEN) | 127.0 |
| 4. Julius Peppers (CAR/CHI/GB) | 125.5 |

- ▶ Peppers is No. 16 in NFL history (since 1982) in sacks. He is one sack behind Derrick Thomas (126.5) for 15th place.
- ▶ Peppers returned an interception 49 yards for a touchdown in the Week 5 win over Minnesota last season.
- ▶In Week 11 against the Eagles, Peppers recorded his 11th career interception, returning it 52 yards for touchdown to become the first player in NFL history with 100 career sacks and four interception returns for touchdowns. He also became the first linebacker in Packers' history to post two interception returns for touchdowns in the same season.
- ► He is the **only player in NFL history** to register at least 10 interceptions and 100.0 sacks (since 1982):

| <u>Player</u> | Career INTs | Career Sacks |
|-----------------------------------|-------------|--------------|
| 1. Julius Peppers | 11 | 125.5 |
| Lawrence Taylor | 9 | 132.5 |
| 3t. Richard Dent | 8 | 137.5 |
| 3t. Chris Doleman | 8 | 150.5 |
| 3t. Rickey Jackson | 8 | 128.0 |
| 3t. Jason Taylor | 8 | 139.5 |



CONTINUAL IMPACT

In his young career, DT **Mike Daniels** has seen his playing time steadily increase as well as his production. After playing in 14 games as a rookie in 2012, he played in all 16 in each of the last two seasons (2013-14). He led Green Bay's defensive line with 5.5 sacks and was the team leader in quarterback hits (19) and pressures (22) during the 2014 regular season.

▶ Daniels is second on the Packers with 12.0 sacks since the start of the 2013 season (Matthews-18.5). His 12.0 sacks are No. 7 among NFL defensive tackles over that span, according to STATS LLC:

| <u>Player</u> | Sacks 2013-14 |
|---------------------------|---------------|
| 1. Gerald McCoy, TB | 18.0 |
| 2. Marcell Dareus, BUF | 17.5 |
| 3. Kyle Williams, BUF | 16.0 |
| 4. Jurrell Casey, TEN | 15.5 |
| 5. Ndamukong Suh, DET | 14.0 |
| 6. Sen'Derrick Marks, JAX | 12.5 |
| 7. Mike Daniels, GB | 12.0 |

STIFLING SIGNAL-CALLERS

Since 2009, opposing quarterbacks have completed 1,958 of 3,375 passes (58.0 percent) for 23,757 overall yards and 154 touchdowns with 132 interceptions against the Packers. The 78.7 passer rating registered by opposing signal-callers over that span ranks **No. 1 in the NFL**:

| <u>Team</u> | Opp. Passer Rating (Since 2009) |
|------------------|---------------------------------|
| 1. Green Bay | 78.7 |
| 2. Baltimore | 78.7 |
| 3. Cincinnati | 78.8 |
| 4. San Francisco | 78.9 |

- ► Green Bay has held opposing starting quarterbacks to a passer rating of less than 80 in 47 of 96 games since 2009, including eight of 16 last season. The Packers have a **43-4 mark (.915)** in those contests.
- ► The Packers finished the 2014 regular season No. 3 in the NFC and No. 7 in the NFL in opponent passer rating:

| <u>Team</u> | Opp. Passer Rating |
|------------------|--------------------|
| 1. Cleveland | 74.1 |
| 2. Buffalo | 74.5 |
| 3. Cincinnati | 75.8 |
| 4. San Francisco | 79.5 |
| 5. Seattle | 80.4 |
| 6. Houston | 80.4 |
| 7. Green Bay | 82.0 |

►A look at the Packers' record by opponent passer rating since 2009:

| Passer Rating | GB Record Since 2009 |
|---------------|-----------------------------|
| Less than 70 | 31-3 (.912) |
| 70-79 | 11-1 (.917) |
| 80-89 | 15-5 (.750) |
| 90-99 | 1-5 (.167) |
| 100-plus | 9-14-1 (.396) |

DEFENSE SHIELD

The Packers' secondary is led by veteran cornerback **Sam Shields**, who earned his first trip to the Pro Bowl after a 2014 season that saw him record multiple interceptions for the fifth consecutive season.

- ► Shields is one of seven players in the NFL to register multiple interceptions in each of the last five seasons (2010-14).
- ► Including playoffs, Shields is **No. 3 in the NFL** among active players in interceptions since 2010:

| <u>Player</u> | <u>Interceptions</u> |
|-------------------------|----------------------|
| 1. Richard Sherman, SEA | 25 |
| 2. Tramon Williams, GB | 22 |
| 3. Sam Shields, GB | 20 |

► Shields registered an interception during the NFC Championship game at Seattle, giving him a franchise-record five career interceptions in the postseason.

GOOD START

Fourth-year CB **Casey Hayward** has found a way to get his hands on the football in his young career. He tied for the team lead with three interceptions during the 2014 regular season, including one returned 82 yards for a touchdown in Week 10.

- ▶In Week 11 of 2014, Hayward returned a fumble 49 yards for a touch-down against the Eagles. He became the first Green Bay defensive player to score a touchdown in back-to-back games since LB Keith McKenzie in 1999 (Weeks 13-14).
- ► Hayward, who also had two fumble recoveries, tied for No. 6 in the NFL last season in total takeaways with five.
- ► Hayward's nine interceptions tied for the sixth most by a Packers' player in their first three NFL regular seasons, dating back to 1970:

| <u>Player</u> | INTs In First | Three NFL | <u>Seasons</u> |
|------------------------|---------------|-----------|----------------|
| 1. Tim Lewis (1983-8 | 5) | 16 | |
| 2. Ken Ellis (1970-72 |) | 13 | |
| 3. Tom Flynn (1984-8 | 36) | 11 | |
| 4t. Terrell Buckley (1 | 992-94) | 10 | |
| 4t. Tramon Williams | (2007-09) | 10 | |
| 6t. Casey Haywar | d (2012-14) | 9 | |
| 6t. Mike McKenzie (1 | 999-2001) | 9 | |
| 6t. Sam Shields (2 | 2010-12) | 9 | |
| | | | |

► Hayward's six interceptions in 2012 led all NFL rookies and were tied for the second most by a Packers' rookie since 1970:

| <u>Player</u> | INTs In Rookie Season |
|--------------------------|-----------------------|
| 1. Tom Flynn (1984) | 9 |
| 2t. Casey Hayward (2012 | 2) 6 |
| 2t. Mike McKenzie (1999) | 6 |
| 4t. John Anderson (1978) | 5 |
| 4t. Tim Lewis (1983) | 5 |

ON THE ROAD AGAIN

Green Bay went 7-1 away from Lambeau Field in 2011, with the seven road wins setting a single-season franchise record.

- ►The Packers have been able to stay above the .500 mark on the road during Head Coach **Mike McCarthy's** tenure, a notable achievement in the National Football League.
- ► Since 2006, McCarthy's first season as the head coach in Green Bay, only 10 of 32 NFL teams have regular-season road records above .500.

| <u>Team</u> | W-L Record | Pct. |
|------------------|------------|------|
| 1. New England | 50-22-0 | .690 |
| 2t. Dallas | 42-30-0 | .583 |
| 2t. Indianapolis | 42-30-0 | .583 |
| 4. Philadelphia | 41-30-1 | .576 |
| 5t. Green Bay | 40-32-0 | .556 |
| 5t. New Orleans | 40-32-0 | .556 |
| 5t. N.Y. Giants | 40-32-0 | .556 |
| 8t. San Diego | 38-34-0 | .528 |
| 8t. Pittsburgh | 38-34-0 | .528 |
| 10. Denver | 37-35-0 | .514 |

309 AND COUNTING

Another packed house at Lambeau Field against the Lions in Week 17 last season brought the stadium's consecutive-sellouts streak to 309 regular-season games (not including replacement games).

- ▶The league's longest-tenured stadium, Lambeau Field hosted its 58th season of football in 2014. Including the playoffs, a total of 704,818 fans made their way through the turnstiles for the nine games this season. For the victory over Dallas in the Divisional round, Packers fans set a new Lambeau Field paid attendance record (79,704).
- ► Across American professional sports, only Boston's Fenway Park (1912) and Chicago's Wrigley Field (1914) have longer tenures.

THE LAMBEAU ADVANTAGE

The crown jewel of the National Football League, Lambeau Field has long been known as one of the tougher venues to play in, particularly during the harsh Wisconsin winter.

- ▶ Re-establishing home-field advantage after a 4-4 mark in 2008 was one of the goals of 2009, and with the Packers finishing 6-2 at home, they accomplished that goal. Green Bay followed that up with a 7-1 mark at Lambeau Field in 2010, a perfect 8-0 record in 2011, the first undefeated home mark since 2002, and a 7-1 mark in 2012. Last season the Packers were one of two teams to finish undefeated at home during the regular season (Denver).
- ► Head Coach **Mike McCarthy** stated consistently upon his arrival in Green Bay that one of the team's goals would be to reclaim the mystique of playing at Lambeau Field. Mission accomplished. The team is 54-17-1 (.757) at home in the regular-season since 2006.
- ►Since Ron Wolf and Mike Holmgren began the revitalization of the franchise in 1992, Green Bay owns the best home record in the NFL. A look at the top regular-season home W-L records since the '92 season:

| <u>Team</u> 1. Green Bay | <u>W-L Record</u> 141-42-1 | <u>Pct.</u> .769 |
|-----------------------------|-------------------------------|---------------------|
| 2. Pittsburgh | 132-51-1 | .720 |
| 3. New England | 132-52-0 | .717 |

HOT AT HOME

Since the start of 2009, the Packers have been one of the best teams in the league at home during the regular season:

| <u>Team</u> 1. New England | <u>W-L Record</u> 44-4-0 | <u>Pct.</u> .917 |
|-------------------------------|-----------------------------|---------------------|
| 2. Green Bay | 40-7-1 | .844 |
| 3. Baltimore | 39-9-0 | .813 |
| 4. Seattle | 35-13-0 | .729 |
| 5. San Francisco | 34-13-1 | .719 |

IN THE FREE-AGENCY ERA

Talk of unrestricted free agency in the early '90s led many to forecast tough times for the small-town Green Bay Packers.

- ► However, Green Bay has remained among the most successful teams since the advent of free agency in 1993. The Packers have won 10 or more games 14 times since '93 and captured 10 division crowns.
- ► A look at the most successful teams in the free-agency era:

| Team 1. New England 2. Green Bay 3. Pittsburgh 4. Denver | W-L Since '93 234-118-0 225-126-1 220-131-1 212-140-0 | Pct. .665 .641 .626 | Playoff Berths 16 17 14 12 |
|--|---|------------------------------|----------------------------|
| ľ | | | • • |
| 5. Indianapolis | 209-143-0 | .594 | 16 |

IN THE LEAGUE RANKINGS 2014 REGULAR SEASON







| GREEN BAY (Team) | | PITTSBURGH (Team) | |
|--|------------|-----------------------------------|------------|
| <u>Category</u> <u>NFC</u> | <u>NFL</u> | <u>Category</u> <u>AFC</u> | <u>NFL</u> |
| Turnover Margin (+14) 1 | 1 | Turnover Margin (0) 8t | 16t |
| Points Scored (30.4)1 | 1 | Points Scored (27.3) 4 | 7 |
| Points Allowed (21.8)6 | 13t | Points Allowed (23.0) 10 | 18 |
| Total Offense (386.1) 3 | 6 | Total Offense (411.1) 1 | 2 |
| Rushing (119.8)6 | 11 | Rushing (109.5)8 | 16 |
| Passing (266.3) 5 | 8 | Passing (301.6) 2 | 2 |
| Total Defense (346.4) 6 | 15 | Total Defense (353.4) 11 | 18 |
| vs. Rush (119.9)13 | 23 | vs. Rush (100.3) 4 | 6 |
| vs. Pass (226.4)4 | 10 | vs. Pass (253.1)16 | 27 |
| Third-Down Offense (47.2%) 3 | 3 | Third-Down Offense (44.7%) 2 | 5 |
| Third-Down Defense (40.3%)7 | 18 | Third-Down Defense (37.6%)7 | 10 |
| Red-Zone Offense (57.8%)6 | 10 | Red-Zone Offense (52.7%)9 | 18 |
| Red-Zone Defense (56.3%)8 | 20 | Red-Zone Defense (54.0%)12 | 18 |
| GREEN BAY (Individual) | | PITTSBURGH (Individual) | |
| ` · | NFI | Category AFC | NFI |
| Passing: Rodgers (112.2)2 | 2 | Passing: Roethlisberger (103.3) 1 | 3 |
| Rushing: Lacy (1,139) 4 | 7 | Rushing: Bell (1,361) 1 | 2 |
| Receptions: Nelson (98) 4 | 7 | Receptions: A. Brown (129) 1 | 1 |
| Rec. Yds.: Nelson (1,519) 2 | 4 | Rec. Yds.: A. Brown (1,698)1 | 1 |
| Interceptions: Hayward/Williams (3)17t | 27t | Interceptions: Gay/McCain (3) 11t | 27t |
| (0) | | (0) | |

Sacks: Matthews (11.0) 5 12t Sacks: Heyward/Worilds (7.5) . . 17t 31t





| TOTAL FIRST DOWNS Rushing Passing Penalty. 3rd Down: Made/Att. 3rd Down Pct. 4th Down: Made/Att. 4th Down Pct. POSSESSION AVG. TOTAL NET YARDS | 23 4 16 3 7/17 41.2 2/5 40.0 34:40 406 406.0 81 | 14 3 10 1 5/14 35.7 0/2 0.0 25:20 211 |
|---|--|--|
| Passing Penalty 3rd Down: Made/Att. 3rd Down Pct. 4th Down: Made/Att. 4th Down Pct POSSESSION AVG. TOTAL NET YARDS | 16 3 7/17 41.2 2/5 40.0 34:40 406 406.0 | 10 1 5/14 35.7 0/2 0.0 25:20 211 |
| Penalty. 3rd Down: Made/Att. 3rd Down Pct. 4th Down: Made/Att. 4th Down Pct. POSSESSION AVG. TOTAL NET YARDS | 3 7/17 41.2 2/5 40.0 34:40 406 406.0 | 1 5/14 35.7 0/2 0.0 25:20 211 |
| 3rd Down: Made/Att. 3rd Down Pct. 4th Down: Made/Att. 4th Down Pct. POSSESSION AVG. TOTAL NET YARDS | 7/17 41.2 2/5 40.0 34:40 406 406.0 | 5/14 35.7 0/2 0.0 25:20 211 |
| 3rd Down Pct. 4th Down: Made/Att. 4th Down Pct. POSSESSION AVG. TOTAL NET YARDS | 41.2 2/5 40.0 34:40 406 406.0 | 35.7 0/2 0.0 25:20 211 |
| 4th Down: Made/Att. 4th Down Pct. POSSESSION AVG. TOTAL NET YARDS | 2/5 40.0 34:40 406 406.0 | 0/2 0.0 25:20 211 |
| 4th Down Pct. POSSESSION AVG. TOTAL NET YARDS. | 40.0 34:40 406 406.0 | 0.0 25:20 211 |
| POSSESSION AVG | 34:40 406 406.0 | 25:20 211 |
| TOTAL NET YARDS | 406 406.0 | 211 |
| | 406.0 | |
| Avg. Par Cama | | 211 0 |
| Avg. Per Game | 01 | ١١.٥ ے |
| Total Plays | 01 | 59 |
| Avg. Per Play | 5.0 | 3.6 |
| NET YARDS RUSHING | 133 | 94 |
| Avg. Per Game | 133.0 | 94.0 |
| Total Rushes | 34 | 18 |
| NET YARDS PASSING | 273 | 117 |
| Avg. Per Game | 273.0 | 117.0 |
| Sacked/Yards Lost | 4/22 | 7/52 |
| Gross Yards | 295 | 169 |
| Att./Completions | 43/27 | 34/21 |
| Completion Pct | 62.8 | 61.8 |
| HAD INTERCEPTED | 0 | 1 |
| PUNTS/AVERAGE | 3/34.0 | 6/46.7 |
| Net Punting Avg | 3/34.0 | 6/44.3 |
| PENALTIES/YARDS | 4/30 | 8/78 |
| FUMBLES/BALL LOST | 0/0 | 0/0 |
| TOUCHDOWNS | 3 | 1 |
| Rushing | 1 | 1 |
| Passing | 2 | 0 |
| Returns | 0 | 0 |

| SCORE BY PERIODS PACKERS OPPONENTS | | G | 3 0 | Q2 6 11 | Q3 6 0 | Q4 7 0 | OT 0 0 | PTS 22 11 |
|--|----------------------------|-------------------------------------|--|-----------------------|-------------------|---------------------|-----------------------------|-------------------------------------|
| SCORING John Crockett Alonzo Harris Jeff Janis Mason Crosby. PACKERS OPPONENTS 2-Pt Conversions: Packers | 1 1 1 0 3 1 | -Ru - 0 1 0 0 1 1 | 1 0 1 0 2 0 | 0 0 0 0 0 | 1/1 1/1 0/0 | 1/1 1/1 1/1 | \$ 0 0 0 0 0 | PTS 6 6 6 4 22 11 |

SACKS: Datone Jones 2, Carl Bradford 1, Adrian Hubbard 1, Jermauria Rasco 1, Jake Ryan 1, Jayrone Elliott 0.5, Andy Mulumba 0.5, PACKERS 7, OPPONENTS 4

| RUSHING | No | Yds | Avg | Long | TD |
|----------------|----|-----|------|------|----|
| Alonzo Harris | 7 | 41 | 5.9 | 25t | 1 |
| Eddie Lacy | 5 | 36 | 7.2 | 15 | 0 |
| John Crockett | 10 | 26 | 2.6 | 6 | 0 |
| Rajion Neal | 4 | 15 | 3.8 | 9 | 0 |
| James Starks | 5 | 12 | 2.4 | 5 | 0 |
| Aaron Rodgers | 1 | 8 | 8.0 | 8 | 0 |
| Matt Blanchard | 1 | -1 | -1.0 | -1 | 0 |
| John Kuhn | 1 | -4 | -4.0 | -4 | 0 |
| PACKERS | 34 | 133 | 3.9 | 25t | 1 |
| OPPONENTS | 18 | 94 | 5.2 | 55t | 1 |

| RECEIVING | | | No | Yds | Avg | Long | TD |
|--|----|------|------|------|------|----------|-----|
| James Starks | | | 3 | 38 | 12.7 | 22 | 0 |
| Davante Adams | | | 3 | 17 | 5.7 | 10 | 0 |
| Jeff Janis | | | 2 | 31 | 15.5 | 26t | 1 |
| Ty Montgomery | | | 2 | 28 | 14.0 | 15 | 0 |
| Jordy Nelson | | | 2 | 25 | 12.5 | 15 | 0 |
| Justin Perillo | | | 2 | 23 | 11.5 | 16 | 0 |
| Andrew Quarless | | | 2 | 21 | 10.5 | 15 | 0 |
| Kennard Backman | | | 2 | 10 | 5.0 | 6 | 0 |
| Rajion Neal | | | 2 | 5 | 2.5 | 6 | 0 |
| Larry Pinkard | | | 1 | 31 | 31.0 | 31 | 0 |
| Richard Rodgers | | | 1 | 18 | 18.0 | 18 | 0 |
| Randall Cobb | | | i | 16 | 16.0 | 16 | 0 |
| John Crockett | | | 1 | 10 | 10.0 | 10t | 1 |
| Myles White | | | 1 | 10 | 10.0 | 10 | 0 |
| Alonzo Harris | | | 1 | 7 | 7.0 | 7 | 0 |
| Ed Williams | | | 1 | 5 | 5.0 | 5 | 0 |
| PACKERS | | | 27 | 295 | 10.9 | 31 | 2 |
| OPPONENTS | | | 21 | 169 | | 17 | 0 |
| OPPONENTS | | • | 21 | 109 | 8.0 | 17 | U |
| INTEROPRIONE | | | | | | | |
| INTERCEPTIONS | | | No | Yds | Avg | Long | TD |
| LaDarius Gunter | | | 1 | 28 | 28.0 | 28 | 0 |
| PACKERS | | | 1 | 28 | 28.0 | 28 | 0 |
| OPPONENTS | ٠. | | 0 | 0 | | | 0 |
| | | | | | | | |
| PUNTING | No | Yds | Avq | Net | ТВ | In 20 LG | Blk |
| Tim Masthay | 3 | 102 | 34.0 | 34.0 | 0 | 2 35 | 0 |
| PACKERS | 3 | 102 | 34.0 | 34.0 | Ō | 2 35 | Ö |
| OPPONENTS | 6 | 280 | 46.7 | 44.3 | 0 | 2 54 | 0 |
| 0.1.0.1.2.1.10.1.1.1.1.1.1.1.1.1.1.1.1.1 | · | | 10.7 | | · | _ 0. | · |
| DUNT DETUDNE | | | | | | | |
| <u>PUNT RETURNS</u> | | Ret | FC | Yds | Avç | | TD |
| Ty Montgomery | | 2 | 2 | 14 | 7.0 | | 0 |
| PACKERS | | 2 | 2 | 14 | 7.0 | | 0 |
| OPPONENTS | | 0 | 2 | 0 | | | 0 |
| MOVOEL DETIIDMS | | | | | | | |
| KICKOFF RETURNS | | | No | Yds | Avg | Long | TD |
| OPPONENTS | | | 5 | 123 | 24.6 | 35 | 0 |
| | | | | | | | |
| FIELD GOALS | | 1-19 | 20-2 | 29 3 | 0-39 | 40-49 | 50+ |
| Mason Crosby | | 0/0 | 1. | /1 | 0/0 | 0/0 | 0/0 |
| PACKERS | | 0/0 | 1, | /1 | 0/0 | 0/0 | 0/0 |
| OPPONENTS | | 0/0 | 0 | /0 | 0/0 | 0/0 | 1/1 |
| | | | | | | | |

Crosby: (25G) Opponents: (56G)

| PASSING PASSING | Att | Cmp | Yds | Cmp% | Yds/Att | TD | TD% | Int | Int% | Long | Sack/Lost | Rating |
|-----------------|-----|-----|-----|-------|---------|----|------|-----|------|------|-----------|--------|
| Aaron Rodgers | 19 | 11 | 117 | 57.9 | 6.16 | 0 | 0.0 | 0 | 0.0 | 22 | 2/12 | 76.0 |
| Scott Tolzien | 16 | 10 | 107 | 62.5 | 6.69 | 1 | 6.3 | 0 | 0.0 | 26t | 0/0 | 102.9 |
| Brett Hundley | 6 | 4 | 60 | 66.7 | 10.00 | 1 | 16.7 | 0 | 0.0 | 31 | 1/10 | 138.9 |
| Matt Blanchard | 2 | 2 | 11 | 100.0 | 5.50 | 0 | 0.0 | 0 | 0.0 | 6 | 1/0 | 89.6 |
| PACKERS | 43 | 27 | 295 | 62.8 | 6.86 | 2 | 4.7 | 0 | 0.0 | 31 | 4/22 | 98.5 |
| OPPONENTS | 34 | 21 | 169 | 61.8 | 4.97 | 0 | 0.0 | 1 | 2.9 | 17 | 7/52 | 62.0 |



2015 PRESEASON DEFENSIVE STATISTICS

Unofficial totals (based on press box statistics), through Aug. 13 at New England

| | Total | | | Sacks/ | Int/ | Fum | For | Pass |
|-------------------|----------------|------|-------------|--------------|--------------|-----|------------|------------|
| <u>Player</u> | Tackles | Solo | <u>Asst</u> | <u>Yards</u> | Yards | Rec | <u>Fum</u> | <u>Def</u> |
| Jayrone Elliott | . 7 | 3 | 4 | 0.5/5.5 | 0/0 | 0 | 0 | 0 |
| Jake Ryan | . 6 | 3 | 3 | 1.0/7.0 | 0/0 | 0 | 0 | 0 |
| Quinten Rollins | . 4 | 3 | 1 | 0.0/0.0 | 0/0 | 0 | 0 | 2 |
| Kyle Sebetic | | 3 | 1 | 0.0/0.0 | 0/0 | 0 | 0 | 0 |
| Jean Fanor | | 2 | 2 | 0.0/0.0 | 0/0 | 0 | 0 | 0 |
| Chris Banjo | . 3 | 2 | 1 | 0.0/0.0 | 0/0 | 0 | 0 | 0 |
| LaDarius Gunter | . 3 | 2 | 1 | 0.0/0.0 | 1/28 | 0 | 0 | 1 |
| Adrian Hubbard | . 3 | 2 | 1 | 1.0/5.0 | 0/0 | 0 | 0 | 0 |
| Mike Pennel | . 3 | 2 | 1 | 0.0/0.0 | 0/0 | 0 | 0 | 0 |
| Andy Mulumba | . 3 | 0 | 3 | 0.5/5.5 | 0/0 | 0 | 0 | 0 |
| Datone Jones | . 2 | 2 | 0 | 2.0/17.0 | 0/0 | 0 | 0 | 0 |
| Joe Thomas | | 2 | 0 | 0.0/0.0 | 0/0 | 0 | 0 | 0 |
| James Vaughters | . 2 | 2 | 0 | 0.0/0.0 | 0/0 | 0 | 0 | 0 |
| Carl Bradford | | 1 | 1 | 1.0/6.0 | 0/0 | 0 | 0 | 0 |
| Jermauria Rasco | . 2 | 1 | 1 | 1.0/6.0 | 0/0 | 0 | 0 | 0 |
| Morgan Burnett | . 2 | 0 | 2 | 0.0/0.0 | 0/0 | 0 | 0 | 0 |
| Josh Boyd | . 1 | 1 | 0 | 0.0/0.0 | 0/0 | 0 | 0 | 0 |
| Ha Ha Clinton-Dix | . 1 | 1 | 0 | 0.0/0.0 | 0/0 | 0 | 0 | 0 |
| Casey Hayward | . 1 | 1 | 0 | 0.0/0.0 | 0/0 | 0 | 0 | 0 |
| Sam Barrington | . 1 | 0 | 1 | 0.0/0.0 | 0/0 | 0 | 0 | 0 |
| Khyri Thornton | . 1 | 0 | 1 | 0.0/0.0 | 0/0 | 0 | 0 | 0 |
| Totals | . 57 | 33 | 24 | 7.0/52.0 | 1/28 | 0 | 0 | 3 |

SPECIAL TEAMS

| <u>Player</u> | TT | FR | FF |
|-----------------|----|----|----|
| Aaron Ripkowski | 2 | 0 | 0 |
| Jayrone Elliott | 1 | 0 | 0 |
| LaDarius Gunter | | 0 | 0 |
| Harold Spears | 1 | 0 | 0 |
| Myles White | 1 | 0 | 0 |
| Totals | 6 | 0 | 0 |



2014 REGULAR-SEASON STATISTICS

| | | | Packers | Opponent |
|--------------------|----|-------|---------|----------|
| TOTAL FIRST DOWNS | | | 356 | 339 |
| Rushing | | | 104 | 116 |
| Passing | | | 222 | 196 |
| Penalty | | | 30 | 27 |
| 3rd Down: Made/Att | | | 93/197 | 83/206 |
| 3rd Down Pct | | | 47.2 | 40.3 |
| 4th Down: Made/Att | | | 4/10 | 15/28 |
| 4th Down Pct | | | 40.0 | 53.6 |
| POSSESSION AVG | | | 30:32 | 29:28 |
| TOTAL NET YARDS | | | 6178 | 5542 |
| Avg. Per Game | | | 386.1 | 346.4 |
| Total Plays | | | 1001 | 1054 |
| Avg. Per Play | | | 6.2 | 5.3 |
| NET YARDS RUSHING | | | 1917 | 1919 |
| Avg. Per Game | | | 119.8 | 119.9 |
| Total Rushes | | | 435 | 449 |
| NET YARDS PASSING | | | 4261 | 3623 |
| Avg. Per Game | | | 266.3 | 226.4 |
| Sacked/Yards Lost | | | 30/186 | 41/261 |
| Gross Yards | | | 4447 | 3884 |
| Att./Completions | | | 536/349 | 564/333 |
| Completion Pct | | | 65.1 | 59.0 |
| HAD INTERCEPTED | | | 6 | 18 |
| PUNTS/AVERAGE | | | 51/42.3 | 62/43.4 |
| Net Punting Avg | | | 37.0 | 36.7 |
| PENALTIES/YARDS | | | 92/775 | 104/945 |
| FUMBLES/BALL LOST | | | 19/7 | 20/9 |
| TOUCHDOWNS | | | 58 | 40 |
| Rushing | | | 14 | 11 |
| Passing | | | 38 | 26 |
| Returns | | | 6 | 3 |
| SCORE BY PERIODS | Q1 | Q2 Q3 | Q4 | OT PTS |

| SCORE BY PERIODS | Q1 | Q2 | Q3 | Q4 | ОТ | PTS |
|------------------|-----|-----|----|-----|----|-----|
| PACKERS | 151 | 159 | 84 | 92 | 0 | 486 |
| OPPONENTS | 58 | 88 | 69 | 133 | 0 | 348 |

| SCORING | TD | -Ru | -Pa | -Rt | K-PAT | FG | s | PTS | | |
|--|----|-----|-----|-----|-------|-------|---|-----|--|--|
| Mason Crosby | 0 | 0 | 0 | 0 | 53/55 | 27/33 | 0 | 134 | | |
| Eddie Lacy | 13 | 9 | 4 | 0 | | | 0 | 78 | | |
| Jordy Nelson | 13 | 0 | 13 | 0 | | | 0 | 78 | | |
| Randall Cobb | 12 | 0 | 12 | 0 | | | 0 | 74 | | |
| Davante Adams | 3 | 0 | 3 | 0 | | | 0 | 18 | | |
| Andrew Quarless | 3 | 0 | 3 | 0 | | | 0 | 18 | | |
| Casey Hayward | 2 | 0 | 0 | 2 | | | 0 | 12 | | |
| Micah Hyde | 2 | 0 | 0 | 2 | | | 0 | 12 | | |
| Julius Peppers | 2 | 0 | 0 | 2 | | | 0 | 12 | | |
| Aaron Rodgers | 2 | 2 | 0 | 0 | | | 0 | 12 | | |
| Richard Rodgers | 2 | 0 | 2 | 0 | | | 0 | 12 | | |
| James Starks | 2 | 2 | 0 | 0 | | | 0 | 12 | | |
| Brandon Bostick | 1 | 0 | 1 | 0 | | | 0 | 6 | | |
| John Kuhn | 1 | 1 | 0 | 0 | | | 0 | 6 | | |
| PACKERS | 58 | 14 | 38 | 6 | 53/55 | 27/33 | 1 | 486 | | |
| OPPONENTS | 40 | 11 | 26 | 3 | 37/37 | 21/24 | 3 | 348 | | |
| 2-Pt Conversions: Cobb, Packers 1-3, Opponents 1-3 | | | | | | | | | | |

SACKS: Clay Matthews 11, Julius Peppers 7, Mike Daniels 5.5, Mike Neal 4.5, Letroy Guion 3.5, Nick Perry 3, Morgan Burnett 1.5, Datone Jones 1.5, Sam Barrington 1, Ha Ha Clinton-Dix 1, Micah Hyde 1, A.J. Hawk 0.5, PACKERS 41, OPPONENTS 30

| AR-SEASON STATIS | TICS | | | | | |
|--|---|---|--|---|--|---------------------------------------|
| Aaron Rodgers | | No 246 85 43 24 16 11 10 435 449 | Yds 1139 333 269 85 64 37 -10 1917 1919 | 4.6 3.9 6.3 3.5 4.0 3.4 -1.0 4.4 4.3 | Long 44t 41 19 11 12 12 -1 44t 40 | TD 9 2 2 1 0 0 0 14 11 |
| RECEIVING Jordy Nelson Randall Cobb Eddie Lacy Davante Adams Andrew Quarless Richard Rodgers James Starks John Kuhn Jarrett Boykin Jeff Janis Brandon Bostick DuJuan Harris Kevin Dorsey PACKERS OPPONENTS | | No 98 91 42 38 29 20 18 4 3 2 2 1 1 349 333 | Yds 1519 1287 427 446 323 225 140 23 16 3 11 4 4447 3884 | Avg 15.5 14.1 10.2 11.7 11.1 11.3 7.8 5.8 7.7 8.0 1.5 11.0 4.0 12.7 11.7 | 80t 70t 67 45 34 43 28 9 111 9 2 2 11 4 80t 79 | TD 13 12 4 3 3 2 0 0 0 1 0 38 26 |
| INTERCEPTIONS Casey Hayward Tramon Williams. Julius Peppers Sam Shields Micah Hyde. Clay Matthews Morgan Burnett. Datone Jones Jamari Lattimore. Ha Ha Clinton-Dix Davon House PACKERS OPPONENTS. | | No 3 3 2 2 2 1 1 1 1 1 1 18 6 | Yds 113 2 101 62 9 40 32 18 10 9 0 396 80 | Avg 37.7 0.7 50.5 31.0 9.0 40.0 32.0 10.0 9.0 0.0 22.0 13.3 | 82t 2 52t 62 9 40 32 18 10 9 0 82t 28 | TD 1 0 2 0 0 0 0 0 0 0 0 3 0 |
| PUNTING No Tim Masthay 44 PACKERS 55 OPPONENTS 62 | 9 2159 1 2159 | 44.1 42.3 | 37.0 37.0 | 4 4 | 14 63 14 63 14 63 19 67 | 2 2 0 |
| PUNT RETURNS Randall Cobb Micah Hyde. Ha Ha Clinton-Dix. PACKERS OPPONENTS. | Ret 14 14 1 29 22 | FC 9 3 0 12 10 | Yds 112 221 0 333 191 | 8.0 15.8 | 24 75t 0 75t 75t | TD 0 2 0 2 1 |
| KICKOFF RETURNS DuJuan Harris. Micah Hyde. Jarrett Boykin Randall Cobb Jordy Nelson PACKERS OPPONENTS. | | No 22 4 1 1 29 58 | Yds 456 96 3 0 0 555 1421 | Avg 20.7 24.0 3.0 0.0 0.0 19.1 24.5 | 41 28 3 0 0 41 101t | TD 0 0 0 0 0 0 0 |
| FIELD GOALS Mason Crosby. PACKERS OPPONENTS | 1-19 0/0 0/0 0/0 | 7 | 7/7 | 30-39 11/12 11/12 9/9 | 40-49 5/7 5/7 3/5 | 50+ 4/7 4/7 4/5 |

Crosby: (23G) (31G, 20G, 55G) () (53G, 38B) () (43G, 30G) (34G) (31G, 49G, 27G) (20G, 52G) (27G, 33G, 50N) (48G) (32G, 35G, 33G, 40N, 28G), (38G, 33G, 53G) (45G, 53B, 34G) (48N, 42G, 25G) (52B) Opponents: (35G, 20G) (52G) (30G, 41N) (23G) (26G) (48G) (33G), (31G, 29G, 37G)

(33G, 33G) () (39G, 51G) (47N) (53B, 50G) (27G, 51G, 35G, 48G) (43G) ()

| PASSING . | Att | Cmp | Yds | Cmp% | Yds/Att | TD | TD% | Int | Int% | Long | Sack/Lost | Rating |
|---------------|-----|-----|------|------|---------|----|-----|-----|------|------|-----------|--------|
| Aaron Rodgers | 520 | 341 | 4381 | 65.6 | 8.43 | 38 | 7.3 | 5 | 1.0 | 80t | 28/174 | 112.2 |
| Matt Flynn | 16 | 8 | 66 | 50.0 | 4.13 | 0 | 0.0 | 1 | 6.3 | 14 | 2/12 | 34.9 |
| PACKERS | 536 | 349 | 4447 | 65.1 | 8.30 | 38 | 7.1 | 6 | 1.1 | 80t | 30/186 | 109.9 |
| OPPONENTS | 564 | 333 | 3884 | 59.0 | 6 89 | 26 | 46 | 18 | 3.2 | 79 | 41/261 | 82.0 |

THE DOPE SHEET (YALL)

2014 REGULAR-SEASON DEFENSIVE STATISTICS

Official totals - based on coaches' film review, through Dec. 28 vs. Detroit

| Diagram | Total | Colo | Acat | Sacks/ Yards | Int/ | Fum | For | Pass |
|-------------------------------------|----------------|-------------------|-------------------|-----------------|----------------------|----------|----------|------------------|
| Player Morgan Purnett | Tackles 125 | <u>Solo</u> 99 | <u>Asst</u> 26 | 1.5/13.0 | <u>Yards</u> 1/32 | Rec | Fum | Def 6 |
| Morgan Burnett Ha Ha Clinton-Dix | | 73 | 22 | 1.0/0.0 | 1/32 | 0 | 0 | <u>0</u> 11 |
| | | | | | | 0 | 0 | <u> 11</u> 4 |
| A.J. Hawk | | 64 | 29 | 0.5/0.0 | 0/0 | <u>U</u> | <u> </u> | |
| Tramon Williams | | 62 | 16 | 0.0/0.0 | 3/2 | | | 16 |
| Clay Matthews | . 69 | 53 | 16 | 11.0/58.0 | 1/40 | 0 | 2 | 6 |
| Mike Daniels | | 42 | 27 | 5.5/45.5 | 0/0 | 0 | 0 | 0 |
| Sam Barrington | | 42 | 26 | 1.0/9.0 | 0/0 | 0 | 0 | 2 |
| Letroy Guion | . 62 | 31 | 31 | 3.5/26.0 | 0/0 | 0 | 1 | 1 |
| Micah Hyde | . 55 | 46 | 9 | 1.0/7.0 | 2/9 | 0 | 0 | 12 |
| Julius Peppers | . 45 | 33 | 12 | 7.0/41.5 | 2/101 | 3 | 4 | 11 |
| Jamari Lattimore | | 26 | 17 | 0.0/0.0 | 1/10 | 0 | 0 | 2 |
| Sam Shields | | 32 | 10 | 0.0/0.0 | 2/62 | 0 | 0 | 13 |
| Mike Neal | . 41 | 27 | 14 | 4.5/31.5 | 0/0 | 0 | 0 | 0 |
| Josh Boyd | | 18 | 16 | 0.0/0.0 | 0/0 | 0 | 0 | 0 |
| Casey Hayward | | 27 | 5 | 0.0/0.0 | 3/113 | 2 | 0 | 6 |
| Datone Jones | | 16 | 14 | 1.5/7.5 | 1/18 | 0 | 0 | 2 |
| Nick Perry | . 24 | 21 | 3 | 3.0/22.0 | 0/0 | 1 | 1 | 2 |
| Davon House | | 17 | 7 | 0.0/0.0 | 1/0 | 0 | 1 | 11 |
| Mike Pennel | | 7 | 11 | 0.0/0.0 | 0/0 | 0 | 0 | 0 |
| Sean Richardson | | 12 | 4 | 0.0/0.0 | 0/0 | 0 | 0 | 1 |
| Brad Jones | | 10 | 3 | 0.0/0.0 | 0/0 | 0 | 0 | 2 |
| Jarrett Bush | . 7 | 6 | 1 | 0.0/0.0 | 0/0 | 0 | 0 | 1 |
| Luther Robinson | 4 | 0 | 4 | 0.0/0.0 | 0/0 | 0 | 0 | 1 |
| Jayrone Elliott | | 3 | 0 | 0.0/0.0 | 0/0 | 0 | 0 | 0 |
| Totals | 1 090 | 767 | 323 | 41 0/261 0 | 18/396 | 8 | 10 | 110 |

SPECIAL TEAMS

| <u>Player</u> | TT | <u>FR</u> | FF |
|-------------------|-----|-----------|----|
| Sean Richardson | 17 | 0 | 0 |
| Jayrone Elliott | 15 | 0 | 0 |
| Morgan Burnett | | 0 | 0 |
| Jarrett Bush | 11 | 0 | 0 |
| Brad Jones | 9 | 0 | 0 |
| Casey Hayward | 7 | 0 | 0 |
| Demetri Goodson | 6 | 0 | 0 |
| Jarrett Boykin | 4 | 0 | 2 |
| Davon House | 4 | 0 | 0 |
| Jamari Lattimore | 4 | 0 | 0 |
| Chris Banjo | 3 | 0 | 0 |
| Sam Barrington | | 0 | 0 |
| Brandon Bostick | | 0 | 0 |
| Ha Ha Clinton-Dix | 3 | 1 | 0 |
| Mason Crosby | 2 | 0 | 0 |
| Kevin Dorsey | | 0 | 0 |
| DuJuan Harris | 2 | 0 | 0 |
| Micah Hyde | | 0 | 0 |
| David Bakhtiari | 1 | 0 | 0 |
| John Kuhn | 1 | 0 | 0 |
| Andy Mulumba | 1 | 0 | 0 |
| Nick Perry | 1 | 0 | 0 |
| Ryan Taylor | 1 | 0 | 0 |
| Totals | 113 | 1 | 2 |

BLOCKED KICKS

| <u>Player</u> | PAT | FG | <u>P</u> |
|---------------|-----|----|----------|
| Brad Jones | 0 | 1 | 0 |
| Totals | _ | 1 | 0 |

DEFENSIVE SCORING

| | Int Fum | | | | | | | |
|----------------|---------|-----|-----|-----------------|--|--|--|--|
| <u>Player</u> | TD | Ret | Ret | <u>Safeties</u> | | | | |
| Casey Hayward | 2 | 1 | 1 | 0 | | | | |
| Julius Peppers | 2 | 2 | 0 | 0 | | | | |
| Totals | 4 | 3 | 1 | 0 | | | | |

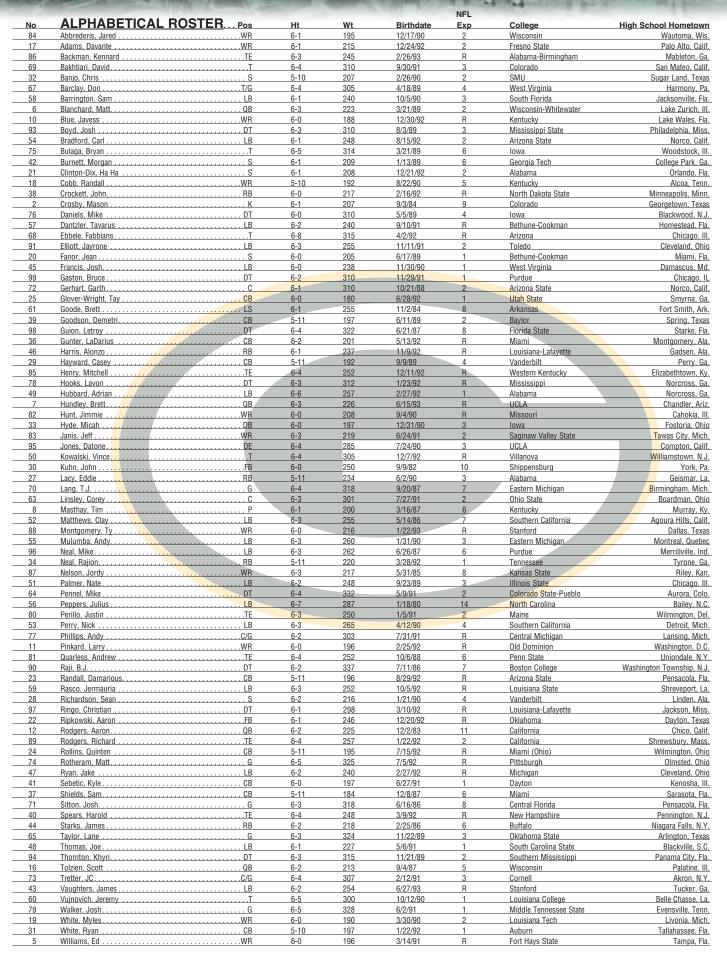
Defensive touchdowns (2):

Peppers — 49-yard INT return vs. Minnesota (10/2); 52-yard INT return vs. Philadelphia (11/16) Hayward — 82-yard INT return vs. Chicago (11/9); 49-yard fumble return vs. Philadelphia (11/16)

MISCELLANEOUS TACKLES

| <u>Player</u> | Tackles |
|-----------------|----------------|
| Corey Linsley | . 3 |
| Davante Adams | |
| Matt Flynn | |
| Eddie Lacy | . 1 |
| Aaron Rodgers | |
| Richard Rodgers | |
| James Starks | |
| Totals | |

THE DOPE SHEET



THE DOPE SHEET (Y)

| | | 明時间是 | 0.00 | 10000 | CHROLINGS. | NFL | THE RESERVE THE PERSON NAMED IN | How | Reg. season |
|-----------------|---------------------------------|------|-------------|------------|------------|---------------|----------------------------------|-----------------|--------------------|
| No | NUMERICAL ROSTER | Pos | Ht | Wt | Age | Ехр | College | Acquired | GP/GS/DNP/IA |
| 2 | Mason Crosby | K | 6-1 | 207 | 30 | 9 | Colorado | D6c-07 | 0/0/0/0 |
| <u>5</u> | Ed Williams | | 6-0 | 196 | 24 | R 2 | Fort Hays State | FA-15 | 0/0/0/0 |
| 7 | Matt Blanchard | | 6-3 6-3 | 223 226 | 26 22 | R | Wisconsin-Whitewater UCLA | FA-15 D5-15 | 0/0/0/0 0/0/0/0 |
| 8 | Tim Masthay | | 6-1 | 200 | 28 | 6 | Kentucky | FA-10 | 0/0/0/0 |
| 10 | Javess Blue | | 6-0 | 188 | 22 | R | Kentucky | FA-15 | 0/0/0/0 |
| 11 | Larry Pinkard | WR | 6-0 | 196 | 23 | R | Old Dominion | FA-15 | 0/0/0/0 |
| 12 | Aaron Rodgers | | 6-2 | 225 | 31 | 11 | California | D1-05 | 0/0/0/0 |
| 16 | Scott Tolzien | | 6-2 | 213 | 27 | 5 | Wisconsin | FA-13 | 0/0/0/0 |
| 17 | Davante Adams. | | 6-1 5-10 | 215 192 | 22 | <u>2</u> 5 | Fresno State | D2-14 D2-11 | 0/0/0/0 |
| <u>18</u> 19 | Randall Cobb | | 6-0 | 192 | 25 25 | 2 | Kentucky Louisiana Tech | FA-13 | 0/0/0/0 0/0/0/0 |
| 20 | Jean Fanor | | 6-0 | 205 | 26 | 1 | Bethune-Cookman | FA-14 | 0/0/0/0 |
| 21 | Ha Ha Clinton-Dix | | 6-1 | 208 | 22 | 2 | Alabama | D1-14 | 0/0/0/0 |
| 22 | Aaron Ripkowski | FB | 6-1 | 246 | 22 | R | Oklahoma | D6a-15 | 0/0/0/0 |
| 23 | Damarious Randall | | 5-11 | 196 | 22 | R | Arizona State | D1-15 | 0/0/0/0 |
| 24 | Quinten Rollins | | 5-11 | 195 | 23 | R | Miami (Ohio) | D2-15 | 0/0/0/0 |
| 25 | Tay Glover-Wright | | 6-0 5-11 | 180 234 | 23 | 3 | Utah State | FA-14 D2-13 | 0/0/0/0 |
| <u>27</u> 28 | Eddie Lacy | | 6-2 | 234 | 25 25 | 4 | Alabama Vanderbilt | FA-12 | 0/0/0/0 0/0/0/0 |
| 29 | Casey Hayward | | 5-11 | 192 | 25 | 4 | Vanderbilt | D2b-12 | 0/0/0/0 |
| 30 | John Kuhn | | 6-0 | 250 | 32 | 10 | Shippensburg | W-07 (Pit) | 0/0/0/0 |
| 31 | Ryan White | | 5-10 | 197 | 23 | 1 | Auburn | FA-15 | 0/0/0/0 |
| 32 | Chris Banjo | | 5-10 | 207 | 24 | 2 | SMU | FA-13 | 0/0/0/0 |
| 33 | Micah Hyde | | 6-0 | 197 | 24 | 3 | lowa | D5a-13 | 0/0/0/0 |
| 34 | Rajion Neal | | 5-11 | 220 | 23 | 11 | Tennessee | FA-14 | 0/0/0/0 |
| 36 | LaDarius Gunter | | 6-2 | 201 | 23 | R | Miami | FA-15 | 0/0/0/0 |
| 37 | Sam Shields | | 5-11 | 184 | 27 | 6 | Miami | FA-10 | 0/0/0/0 |
| <u>38</u> 39 | John Crockett | | 6-0 5-11 | 217 197 | 23 26 | R 2 | North Dakota State Baylor | FA-15 D6-14 | 0/0/0/0 0/0/0/0 |
| 40 | Harold Spears | | 6-4 | 248 | 23 | R | New Hampshire | FA-15 | 0/0/0/0 |
| 41 | Kyle Sebetic | | 6-0 | 197 | 24 | 1 | Dayton | FA-15 | 0/0/0/0 |
| 42 | Morgan Burnett. | | 6-1 | 209 | 26 | 6 | Georgia Tech | D3-10 | 0/0/0/0 |
| 43 | James Vaughters | | 6-2 | 254 | 22 | R | Stanford | FA-15 | 0/0/0/0 |
| 44 | James Starks | | 6-2 | 218 | 29 | 6 | Buffalo | D6-10 | 0/0/0/0 |
| 45 | Josh Francis | | 6-0 | 238 | 24 | 11 | West Virginia | FA-15 | 0/0/0/0 |
| 46 | Alonzo Harris | | 6-1 | 237 | 22 | R | Louisiana-Lafayette | FA-15 | 0/0/0/0 |
| 47 | Jake Ryan | | 6-2 | 240 | 23 | R | Michigan | D4-15 | 0/0/0/0 |
| 48 | Joe Thomas | | 6-1 | 227 | 24 | <u>1</u> | South Carolina State | FA-14 | 0/0/0/0 |
| <u>49</u> 50 | Adrian Hubbard | | 6-6 6-4 | 257 305 | 23 22 | 1 R | Alabama Villanova | FA-14 FA-15 | 0/0/0/0 0/0/0/0 |
| 51 | Nate Palmer | | 6-2 | 248 | 25 | 3 | Illinois State | D6-13 | 0/0/0/0 |
| 52 | Clay Matthews | | 6-3 | 255 | 29 | 7 | Southern California | D1b-09 | 0/0/0/0 |
| 53 | Nick Perry | | 6-3 | 265 | 25 | 4 | Southern California | D1-12 | 0/0/0/0 |
| 54 | Carl Bradford | | 6-1 | 248 | 23 | 2 | Arizona State | D4-14 | 0/0/0/0 |
| 55 | Andy Mulumba | | 6-3 | 260 | 25 | 3 | Eastern Michigan | FA-13 | 0/0/0/0 |
| 56 | Julius Peppers | | 6-7 | 287 | 35 | 14 | North Carolina | FA-14 | 0/0/0/0 |
| 57 | Tavarus Dantzler | | 6-2 | 240 | 23 | R | Bethune-Cookman | FA-15 | 0/0/0/0 |
| <u>58</u> 59 | Sam Barrington Jermauria Rasco | | 6-1 6-3 | 240 252 | 24 22 | 3 R | South Florida Louisiana State | D7c-13 FA-15 | 0/0/0/0 0/0/0/0 |
| 60 | Jeremy Vuinovich | | 6-5 | 300 | 24 | n1 | Louisiana College | FA-14 | 0/0/0/0 |
| 61 | Brett Goode. | | 6-1 | 255 | 30 | 8 | Arkansas | FA-08 | 0/0/0/0 |
| 63 | Corey Linsley | | 6-3 | 301 | 24 | 2 | Ohio State | D5a-14 | 0/0/0/0 |
| 64 | Mike Pennel | | 6-4 | 332 | 24 | 2 | Colorado State-Pueblo | FA-14 | 0/0/0/0 |
| 65 | Lane Taylor | G | 6-3 | 324 | 25 | 3 | Oklahoma State | FA-13 | 0/0/0/0 |
| 67 | Don Barclay | | 6-4 | 305 | 26 | 4 | West Virginia | FA-12 | 0/0/0/0 |
| 68 | Fabbians Ebbele | | 6-8 | 315 | 23 | R | Arizona | FA-15 | 0/0/0/0 |
| 69 | David Bakhtiari | | 6-4 | 310 | 23 | 7 | Colorado | D4a-13 | 0/0/0/0 |
| <u>70</u> 71 | T.J. Lang | | 6-4 6-3 | 318 318 | 27 29 | 8 | Eastern Michigan Central Florida | D4-09 D4b-08 | 0/0/0/0 0/0/0/0 |
| 72 | Garth Gerhart | | 6-1 | 310 | 26 | 2 | Arizona State | FA-13 | 0/0/0/0 |
| 73 | JC Tretter | | 6-4 | 307 | 24 | 3 | Cornell | D4b-13 | 0/0/0/0 |
| 74 | Matt Rotheram | | 6-5 | 325 | 23 | R | Pittsburgh | FA-15 | 0/0/0/0 |
| 75 | Bryan Bulaga | | 6-5 | 314 | 26 | 6 | Iowa | D1-10 | 0/0/0/0 |
| 76 | Mike Daniels | | 6-0 | 310 | 26 | 4 | Iowa | D4a-12 | 0/0/0/0 |
| 77 | Andy Phillips | | 6-2 | 303 | 23 | R | Central Michigan | FA-15 | 0/0/0/0 |
| 78 | Lavon Hooks | | 6-3 | 312 | 23 | R | Mississippi | FA-15 | 0/0/0/0 |
| 79 | Josh Walker | | 6-5 | 328 | 24 | 1 | Middle Tennessee State | FA-14 | 0/0/0/0 |
| <u>80</u> 81 | Justin Perillo | | 6-3 6-4 | 250 252 | 24 26 | <u>2</u> 6 | Maine Penn State | FA-14 D5a-10 | 0/0/0/0 0/0/0/0 |
| 82 | Jimmie Hunt | | 6-0 | 208 | 24 | R | Missouri | FA-15 | 0/0/0/0 |
| 83 | Jeff Janis | | 6-3 | 219 | 24 | 2 | Saginaw Valley State | D7-14 | 0/0/0/0 |
| 84 | Jared Abbrederis | | 6-1 | 195 | 24 | 2 | Wisconsin | D5b-14 | 0/0/0/0 |
| 85 | Mitchell Henry | TE | 6-4 | 252 | 22 | R | Western Kentucky | FA-15 | 0/0/0/0 |
| 86 | Kennard Backman | | 6-3 | 245 | 22 | R | Alabama-Birmingham | D6c-15 | 0/0/0/0 |
| 87 | Jordy Nelson | | 6-3 | 217 | 30 | 8 | Kansas State | D2a-08 | 0/0/0/0 |
| 88 | Ty Montgomery | | 6-0 | 216 | 22 | R | Stanford | D3-15 | 0/0/0/0 |
| 89 | Richard Rodgers | | 6-4 | 257 | 23 | 2 | California Reaten Callege | D3b-14 | 0/0/0/0 |
| 90 91 | B.J. Raji | | 6-2 | 337 | 29 | 7 2 | Boston College Toledo | D1a-09 FA-14 | 0/0/0/0 |
| 93 | Jayrone Elliott. Josh Boyd | | 6-3 6-3 | 255 310 | 23 26 | 3 | Toledo Mississippi State | D5b-13 | 0/0/0/0 0/0/0/0 |
| 94 | Khyri Thornton | | 6-3 | 315 | 24 | 2 | Southern Mississippi | D3a-14 | 0/0/0/0 |
| 95 | Datone Jones | | 6-4 | 285 | 25 | 3 | UCLA | D1-13 | 0/0/0/0 |
| 96 | Mike Neal | | 6-3 | 262 | 28 | 6 | Purdue | D2-10 | 0/0/0/0 |
| 97 | Christian Ringo | | 6-1 | 298 | 23 | R | Louisiana-Lafayette | D6b-15 | 0/0/0/0 |
| 98 | Letroy Guion | | 6-4 | 322 | 28 | 8 | Florida State | FA-14 | 0/0/0/0 |
| 99 | Bruce Gaston | DT | 6-2 | 310 | 23 | 1 | Purdue | FA-14 | 0/0/0/0 |

ROSTER BY POSITION

QUARTERBACK (4/3)

Matt Blanchard Brett Hundley Aaron Rodgers Scott Tolzien

FULLBACK (2/1)

John Kuhn Aaron Ripkowski

RUNNING BACK (5/3)

John Crockett Alonzo Harris Eddie Lacy Rajion Neal James Starks

WIDE RECEIVER (11/5)

Jared Abbrederis
Davante Adams
Javess Blue
Randall Cobb
Jimmie Hunt
Jeff Janis
Ty Montgomery
Jordy Nelson
Larry Pinkard
Myles White
Ed Williams

TIGHT END (6/4)

Kennard Backman Mitchell Henry Justin Perillo Andrew Quarless Richard Rodgers Harold Spears

OFFENSIVE LINE (15/8)

David Bakhtiari
Don Barclay
Bryan Bulaga
Fabbians Ebbele
Garth Gerhart
Vince Kowalski
T.J. Lang
Corey Linsley
Andy Phillips
Matt Rotheram
Josh Sitton
Lane Taylor
JC Tretter
Jeremy Vujnovich
Josh Walker

DEFENSIVE LINE (10/5)

Josh Boyd Mike Daniels Bruce Gaston Letroy Guion Lavon Hooks Datone Jones Mike Pennel B.J. Raji Christian Ringo Khyri Thornton

Rookies and first-year players are underlined

The first number lists how many players are currently on the roster at that position, while the second indicates how many players at that position were on the Packers' opening-day roster in 2014.

LINEBACKER (16/11)

Sam Barrington Carl Bradford Tavarus Dantzler Jayrone Elliott Josh Francis Adrian Hubbard Clay Matthews Andv Mulumba Mike Neal Nate Palmer Julius Peppers Nick Perry Jermauria Rasco Jake Ryan Joe Thomas James Vaughters

CORNERBACK (9/6)

Tay Glover-Wright
Demetri Goodson
LaDarius Gunter
Casey Hayward
Damarious Randall
Quinten Rollins
Kyle Sebetic
Sam Shields
Ryan White

SAFETY (6/4)

Chris Banjo Morgan Burnett Ha Ha Clinton-Dix <u>Jean Fanor</u> Micah Hyde Sean Richardson

SPECIALIST (3/3)

Mason Crosby Brett Goode Tim Masthay


PLAYERS Jared Abbrederis. ab-bruh-DAIR-is Kennard Backman kuh-NARD David Bakhtiari bock-tee-R-ee Don Barclay BAR-clay Javess Blue JAY-viss Bryan Bulaga buh-LAH-guh Tavarus Dantzler tuh-VARR-us Fabbians Ebbele FAY-bians uh-BELLY Jayrone Elliott jay-RONE Jean Fanor JEEN fuh-NOR Garth Gerhart GAIR-hart Brett Goode GEWD Letroy Guion GUY-on LaDarius Gunter luh-DAIR-ee-us Datone Jones DAY-tone John Kuhn KOON

Andy Mulumba moo-LOOM-bah

PRONUNCIATION GUIDE

| Justin Perillopuh-RILL-oh |
|--|
| Larry Pinkard pin-KARD |
| Andrew Quarless |
| B.J. Raji |
| Damarious Randall |
| Jermauria Rascojer-MAUR-ee-ay |
| Matt Rotheram |
| Kyle Sebeticsuh-BET-ick |
| Josh Sitton |
| Scott Tolzien |
| James VaughtersVAW-ters |
| Jeremy VujnovichVIEW-nuh-vitch |
| 5015g - 13,110.110 11 11 11 11 11 11 11 11 11 11 11 11 11 11 1 |
| |

| CUACHES | | | |
|----------------|------|------|-------------|
| James Campen . | | | KAMP-ei |
| Tom Clements | | | . KLEMM-int |
| Jerry Fontenot | | | FON-tin-o |
| | | | |
| | | | |
| Mike Trgovac | | | .TER-guh-va |
| | | | |



| | | | | N | C | |
|---|---|---|---|----|---|--|
| U | Г | г | _ | IV | J | |

| WR: | 87 | Jordy Nelson | 17 | Davante Adams | 83 <u>82</u> | Jeff Janis <u>Jimmie Hunt</u> | | | | |
|------------------------------|-------------------------|---|--|---|----------------------------------|---|--|--|--|--|
| LT: LG: C: | 69 71 63 | David Bakhtiari Josh Sitton Corey Linsley | 60 65 73 | <u>Jeremy Vujnovich</u> Lane Taylor JC Tretter | 11 50 72 | Larry Pinkard Vince Kowalski Garth Gerhart | | | | |
| RG: RT: TE: | 70 75 89 | T.J. Lang Bryan Bulaga Richard Rodgers | 79 67 81 86 | Josh Walker Don Barclay Andrew Quarless Kennard Backman | 77 74 68 80 85 40 | Andy Phillips Matt Rotheram Fabbians Ebbele Justin Perillo Mitchell Henry Harold Spears | | | | |
| WR: | 18 | Randall Cobb | <u>88</u> 84 | <u>Ty Montgomery</u> Jared Abbrederis | 19 10 5 6 | Myles White Javess Blue Ed Williams | | | | |
| QB: | 12 | Aaron Rodgers | 16 | Scott Tolzien | 6 7 | Matt Blanchard | | | | |
| RB: | 27 | Eddie Lacy | 44 46 | James Starks | 34 38 | Rajion Neal | | | | |
| FB: | 30 | John Kuhn | <u>22</u> | <u>Aaron Ripkowski</u> | <u>30</u> | JOHN GIOCKELL | | | | |
| | | | | DEFENSE | | | | | | |
| LDE: NT: | 98 90 | Letroy Guion B.J. Raji | 95 64 | Datone Jones Mike Pennel | 94 99 78 | Khyri Thornton Bruce Gaston | | | | |
| RDE: LOLB: | 76 52 | Mike Daniels Clay Matthews | 93 53 49 | Josh Boyd Nick Perry Adrian Hubbard | 97 55 59 | Christian Ringo Andy Mulumba | | | | |
| BLB: | 58 | Sam Barrington | 54 | Carl Bradford | 45 57 | Josh Francis | | | | |
| MLB: ROLB: | 51 56 | Nate Palmer Julius Peppers | <u>47</u> 96 | <u>Jake Ryan</u> Mike Neal | <u>48</u> 91 | Joe Thomas Jayrone Elliott | | | | |
| LCB: | 29 | Casey Hayward | <u>23</u> | Damarious Randall | 24 11 | Quinten Rollins | | | | |
| RCB: | 37 | Sam Shields | 39 36 | Demetri Goodson | 25 31 | Tay Glover-Wright | | | | |
| SS: FS: | 42 21 | Morgan Burnett Ha Ha Clinton-Dix | 28 33 | Sean Richardson Micah Hyde | 32 20 | Chris Banjo Jean Fanor | | | | |
| | | | ie Lacy 44 James Starks 46 Alonzo Harris 7 Rajion Neal 7 John Crockett 8 John | | | | | | | |
| K: P: H: PR: KR: | 2 8 8 33 88 | Mason Crosby Tim Masthay Tim Masthay Micah Hyde Ty Montgomery Brett Goode | 8 2 18 <u>88</u> 33 | Tim Masthay Mason Crosby Randall Cobb <u>Ty Montgomery</u> Micah Hyde Justin Perillo | 18 18 83 67 | Randall Cobb Randall Cobb Jeff Janis Don Barclay | | | | |
| | | | | | | | | | | |

Rookies and first-year players are underlined

COACH LOCATIONS

- ► Coaches' Box: Dom Capers (defensive coordinator), Luke Getsy (offensive quality control), Scott McCurley (assistant linebackers), David Raih (coaching administrator), John Rushing (defensive quality control), Alex Van Pelt (quarterbacks/ wide receivers), Joe Whitt Jr. (secondary cornerbacks).
- ▶Sideline: Edgar Bennett (offensive coordinator), James Campen (offensive line), Tom Clements (associate head coach/offense), Mike Eayrs (research and development), Jerry Fontenot (tight ends), Sam Gash (running backs), Jerry Montgomery (defensive front assistant), Winston Moss (associate head coach/linebackers), Darren Perry (secondary safeties), Jason Simmons (assistant special teams), Mike Solari (assistant offensive line), Mike Trgovac (defensive line), Ron Zook (special teams coordinator).



HOW THE PACKERS WERE BUILT

| Year | Record | Draft (41) | Waivers (1) | Free Agents (45) |
|------|--------|--|--------------------|----------------------------------|
| 2005 | 4-12 | QB Aaron Rodgers D1 | FD 1-1 (C-1 (D2) | |
| 2007 | 13-3 | K Mason Crosby D6c | FB John Kuhn (Pit) | 100 100 1 |
| 2008 | 6-10 | WR Jordy Nelson D2a G Josh Sitton D4b | | LS Brett Goode |
| 2009 | 11-5 | DT B.J. Raji D1a | | |
| | 11.0 | LB Clay Matthews D1b | | |
| | | G T.J. Lang D4 | | |
| 2010 | 10-6 | T Bryan Bulaga D1 | | P Tim Masthay |
| | 10 0 | LB Mike Neal D2 | | CB Sam Shields |
| | | S Morgan Burnett D3 | | ob our ornored |
| | | TE Andrew Quarless D5a | | |
| | | RB James Starks D6 | | |
| 2011 | 15-1 | WR Randall Cobb D2 | | |
| 2012 | 11-5 | LB Nick Perry D1 | | T/G Don Barclay |
| | | CB Casey Hayward D2b | | S Sean Richardson |
| | | DT Mike Daniels D4a | | |
| 2013 | 8-7-1 | DE Datone Jones D1 | | S Chris Banjo |
| | | RB Eddie Lacy D2 | | C Garth Gerhart |
| | | T David Bakhtiari D4a | | LB Andy Mulumba |
| | | C/G JC Tretter D4b | | G Lane Taylor |
| | | DB Micah Hyde D5a | | QB Scott Tolzien |
| | | DT Josh Boyd D5b | | WR Myles White |
| | | LB Nate Palmer D6 | | |
| | | LB Sam Barrington D7c | | |
| 2014 | 12-4 | S Ha Ha Clinton-Dix D1 | | LB Jayrone Elliott |
| | | WR Davante Adams D2 | | S Jean Fanor |
| | | DT Khyri Thornton D3a | | DT Bruce Gaston |
| | | TE Richard Rodgers D3b | | CB Tay Glover-Wright |
| | | LB Carl Bradford D4 | | DT Letroy Guion |
| | | C Corey Linsley D5a | | LB Adrian Hubbard |
| | | WR Jared Abbrederis D5b | | RB Rajion Neal |
| | | CB Demetri Goodson D6 | | DT Mike Pennel |
| | | WR Jeff Janis D7 | | LB Julius Peppers |
| | | | | TE Justin Perillo |
| | | | | LB Joe Thomas |
| | | | | T Jeremy Vujnovich |
| 2015 | | CB Damarious Randall D1 | | G Josh Walker QB Matt Blanchard |
| 2013 | | CB Quinten Rollins D2 | | WR Javess Blue |
| | | WR Ty Montgomery D3 | | RB John Crockett |
| | | LB Jake Ryan D4 | | LB Tavarus Dantzler |
| | | QB Brett Hundley D5 | | T Fabbians Ebbele |
| | | FB Aaron Ripkowski D6a | | LB Josh Francis |
| | | DT Christian Ringo D6b | | CB LaDarius Gunter |
| | | TE Kennard Backman D6c | | RB Alonzo Harris |
| | | TE Normal a Baokinan Boo | | TE Mitchell Henry |
| | | | | DT Lavon Hooks |
| | | | | WR Jimmie Hunt |
| | | | | T Vince Kowalski |
| | | | | C/G Andy Phillips |
| | | | | WR Larry Pinkard |
| | | | | LB Jermauria Rasco |
| | | | | G Matt Rotheram |
| | | | | TE Harold Spears |
| | | | | DB Kyle Sebetic |
| | | | | LB James Vaughters |
| | | | | CB Ryan White |
| | | | | WR Ed Williams |

National Football League Game Summary

NFL Copyright © 2015 by The National Football League. All rights reserved. This summary and play-by-play is for the express purpose of assisting media in their coverage of the game; any other use of this material is prohibited without the written permission of the National Football League.

Updated: 8/14/2015

Date: Thursday, 8/13/2015 Green Bay Packers at New England Patriots

at Gillette Stadium, Foxborough, MA

- Game Day Weather ——

Game Weather: Partly Cloudy and Warm

Temp: 79° F (26.1° C) Humidity: 42%, Wind: West 5 mph

Head Linesman: Mello, Jim (48)

Start Time: 7:36 PM EDT

Played Outdoor on Turf: Field Turf

Officials

Referee: Allen, Brad (122) Umpire: Walsh, Fred (11)

Line Judge: Symonette, Thomas (100) Side Judge: Hill, Tom (97) Field Judge: Rosenbaum, Doug (67)

Back Judge: Hochuli, Shawn (83) Replay Official: Lapetina, Jim ()

Lineups

| | | Green Bay Packers | | | New England Patriots | | | | | | | |
|----|----------------|--------------------------|----|---------------|----------------------|----|----------------|-----|----|-------------|--|--|
| | Offense | | | Defense | | | Offense | | | Defense | | |
| WR | 87 J.Nelson | LE | 93 | J.Boyd | TE | 65 | J.Devey | DB | 22 | R.McClain | | |
| LT | 69 D.Bakhtiari | NT | 90 | B.Raji | LT | 64 | C.Barker | DT | 92 | M.Brown | | |
| LG | 71 J.Sitton | RE | 64 | M.Pennel | LG | 69 | S.Mason | DT | 98 | A.Johnson | | |
| С | 63 C.Linsley | LOLB | 55 | A.Mulumba | С | 60 | D.Andrews | RE | 95 | Cha. Jones | | |
| RG | 70 T.Lang | BLB | 58 | S.Barrington | RG | 63 | T.Jackson | LB | 91 | J.Collins | | |
| RT | 75 B.Bulaga | MLB | 51 | N.Palmer | RT | 71 | C.Fleming | LB | 55 | J.Freeny | | |
| TE | 89 R.Rodgers | ROLB | 56 | J.Peppers | TE | 47 | M.Hoomanawanui | LB | 50 | R.Ninkovich | | |
| WR | 18 R.Cobb | LCB | 29 | C.Hayward | WR | 82 | J.Boyce | LCB | 21 | M.Butler | | |
| QB | 12 A.Rodgers | RCB | 37 | S.Shields | QB | 12 | T.Brady | RCB | 28 | D.Roberts | | |
| RB | 27 E.Lacy | SS | 42 | M.Burnett | RB | 35 | J.Gray | S | 23 | P.Chung | | |
| WR | 17 D.Adams | FS | 21 | H.Clinton-Dix | WR | 13 | B.Gibson | S | 32 | D.McCourty | | |

Substitutions — Substitutions –

K 2 M.Crosby, WR 5 E.Williams, QB 6 M.Blanchard, QB 7 B.Hundley, P 8 T.Masthay, WR 11 L.Pinkard, QB 16 S.Tolzien, WR 19 M.White, DB 20 J.Fanor, RB 22 A.Ripkowski, DB 24 Q.Rollins, FB 30 J.Kuhn, DB 31 R.White, DB 32 C.Banjo, DB 33 M.Hyde, RB 34 R.Neal, CB 36 L.Gunter, RB 38 J.Crockett, TE 40 H.Spears, DB 41 K.Sebetic, LB 43 J.Vaughters, RB 44 J.Starks, LB 45 J.Francis, RB 46 A.Harris, LB 47 J.Ryan, LB 48 J.Thomas, LB 49 A.Hubbard, LB 54 C.Bradford, OLB 59 J.Rasco, T 60 J.Vujnovich, LS 61 B.Goode, G 65 L.Taylor, G 67 D.Barclay, T 68 F.Ebbele, C 72 G.Gerhart, T 73 J.Tretter, G 74 M.Rotheram, C 77 A.Phillips, DT 78 L.Hooks, G 79 J.Walker, TE 80 J.Perillo, TE 81 A.Quarless, WR 82 J.Hunt, WR 83 J.Janis, TE 85 M.Henry, TE 86 K.Backman, WR 88 T.Montgomery, LB 91 J.Elliott, DE 94 K.Thornton, DE 95 D.Jones, DT 97 C.Ringo, NT 99 B.Gaston

K 3 S.Gostkowski, P 6 R.Allen, QB 10 J.Garoppolo, WR 14 C.Harper, WR 15 Z.D'Orazio, WR 16 J.Krause, WR 18 M.Slater, CB 24 B.Fletcher, DB 25 D.Swanson, RB 25 T.Creecy, DB 26 L.Ryan, DB 27 T.Wilson, RB 28 J.White, DE 30 D.Harmon, RB 34 E.Kettani, DB 35 J.Jean, S 36 B.King, DB 37 J.Richards, OLB 41 D.Watson, DE 42 X.Dickson, DB 43 N.Ebner, TE 44 L.Stokes, LB 45 C.Gordon, LB 46 L.Fort, RB 46 J.Develin, DE 48 G.Grissom, LB 49 J.Morris, LS 49 J.Cardona, LB 54 D.Hightower, DT 64 A.Pataiali'i, G 67 J.Kline, LB 70 R.Johnson, G 72 M.Asper, DE 74 T.Flowers, WR 80 D.Amendola, TE 81 J.Mundine, DE 90 Z.Moore, DE 93 J.Sheard, DE 99 D.Easley

Did Not Play -

Did Not Play –

WR 1 A.Coxson, WR 10 J.Blue, DB 23 D.Randall, DB 25 T.Glover-Wright, DB 28 S.Richardson, DB 39 D.Goodson, T 50 V.Kowalski, OLB 52 C.Matthews, LB 53 N.Perry, LB 57 T.Dantzler, DT 76 M.Daniels, WR 84 J.Abbrederis, DE 96 M.Neal, DT 98 L.Guion

Not Active

Green Bay Packers

Otr

QB 7 R.Lindley, WR 11 J.Edelman, WR 17 A.Dobson, WR 19 B.LaFell, RB 29 L.Blount, CB 31 T.Brown, RB 33 D.Lewis, RB 38 B.Bolden, RB 39 T.Cadet, ILB 51 J.Mayo, OLB 52 D.Fletcher, LB 53 E.Martin, LB 58 D.Fleming, T 61 M.Cannon, C 62 R.Wendell, C 66 B.Stork, T 68 C.Hauptmann, G 70 R.Groy, DT 72 J.Vellano, T 76 S.Vollmer, T 77 N.Solder, WR 84 B.Tyms, TE 85 J.Bequette, TE 87 R.Gronkowski, TE 88 S.Chandler, DT 94 Chr. Jones, NT 96 S.Siliga, DT 97 A.Branch

Not Active -

| | | Field Goals (made () & missed) | | | | | |
|----------|------|---------------------------------|---|---|------|----|-------|
| M.Crosby | (25) | S.Gostkowski | | | (56) | | |
| | | 1 | 2 | 3 | 4 | ОТ | Total |

3

6

11

New England Patriots 0
Scoring Plays -

0

22

11

VISITOR:

HOME:

National Football League Game Summary

NFL Copyright © 2015 by The National Football League. All rights reserved. This summary and play-by-play is for the express purpose of assisting media in their coverage of the game; any other use of this material is prohibited without the written permission of the National Football League.

Updated: 8/14/2015

| Packers | 1 | 0:11 | M.Crosby 25 yd. Field Goal (15-79, 5:35) | 3 | 0 |
|--------------|------------|-------|--|-----|----------|
| Patriots | 2 | 13:44 | J.Gray 55 yd. run (J.Gray run) (4-74, 1:27) | 3 | 8 |
| Packers | 2 | 5:11 | J.Janis 26 yd. pass from S.Tolzien (pass failed) (7-60, 2:41) | 9 | 8 |
| Patriots | 2 | 0:00 | S.Gostkowski 56 yd. Field Goal (7-11, 0:53) | 9 | 11 |
| Packers | 3 | 12:13 | A.Harris 25 yd. run (pass failed) (2-29, 0:47) | 15 | 11 |
| Packers | 4 | 7:42 | J.Crockett 10 yd. pass from B.Hundley (M.Crosby kick) (8-61, 4:44) | 22 | 11 |
| Paid Attenda | nce: 68,75 | 56 | | Tir | ne: 2:56 |

Green Bay Packers vs New England Patriots 8/13/2015 at Gillette Stadium

Final Individual Statistics

| | | | | | na | I T | na | ivia | uai St | laı | LISTI | | | | | | | | |
|------------------------|--------|--------|-------|----------|------------|-----|----------|--------|----------------------|-------|-------|-----|------|------|-------|------|----------|-----|------|
| | Gree | en Bay | / Pac | kers | | | | | New England Patriots | | | | | | | | | | |
| RUSHING | | | ATT | YDS | AV | G | LG | TD | RUSHING | ì | | | | ATT | YDS | AVG | ì | LG | TD |
| A.Harris | | | 7 | 41 | 5. | 9 | 25 | 1 | J.Gray | | | | | 7 | 74 | 10.6 | 5 | 55 | 1 |
| E.Lacy | | | 5 | 36 | 7. | 2 | 15 | 0 | J.White | | | | | 8 | 12 | 1.5 | 5 | 7 | 0 |
| J.Crockett | | | 10 | 26 | 2. | 6 | 6 | 0 | J.Garoppol | 0 | | | | 2 | 8 | 4.0 |) | 5 | 0 |
| R.Neal | | | 4 | 15 | 3. | 8 | 9 | 0 | T.Creecy | | | | | 1 | 0 | 0.0 |) | 0 | 0 |
| J.Starks | | | 5 | 12 | 2. | 4 | 5 | 0 | | | | | | | | | | | |
| A.Rodgers | | | 1 | 8 | 8. | 0 | 8 | 0 | | | | | | | | | | | |
| M.Blanchard | | | 1 | -1 | -1. | 0 | -1 | 0 | | | | | | | | | | | |
| J.Kuhn | | | 1 | -4 | -4. | | -4 | 0 | | | | | | | | | | | |
| Total | | | 34 | 133 | 3. | 9 | 25 | 1 | Total | | | | | 18 | 94 | 5.2 | 2 | 55 | 1 |
| PASSING | ATT | СМР | YDS | SK/YD | TD | LG | IN | RT | PASSING | i | | ATT | СМР | YDS | SK/YD | TD | LG | IN | RT |
| A.Rodgers | 19 | 11 | 117 | 2/12 | 0 | 22 | 0 | 76.0 | J.Garoppol | 0 | | 30 | 20 | 159 | 7/52 | 0 | 17 | 1 | 65.8 |
| S.Tolzien | 16 | 10 | 107 | 0/0 | 1 | 26 | 0 | 102.9 | T.Brady | | | 4 | 1 | 10 | 0/0 | 0 | 10 | 0 | 39.6 |
| B.Hundley | 6 | 4 | 60 | 1/10 | 1 | 31 | 0 | 138.9 | | | | | | | | | | | |
| M.Blanchard | 2 | 2 | 11 | 0/0 | 0 | 6 | 0 | 89.6 | | | | | | | | | | | |
| Total | 43 | 27 | 295 | 3/22 | 2 | 31 | 0 | 98.5 | Total | | | 34 | 21 | 169 | 7/52 | 0 | 17 | 1 | 62.0 |
| PASS RECEIVING | | TAR | REC | YDS | AV | G | LG | TD | PASS REC | CEIV | ING | | TAR | REC | YDS | AVG | 3 | LG | TD |
| J.Starks | | 3 | 3 | 38 | 12. | 7 | 22 | 0 | C.Harper | | | | 7 | 7 | 48 | 6.9 | 9 | 15 | 0 |
| D.Adams | | 7 | 3 | 17 | 5. | | 10 | 0 | J.White | | | | 5 | 4 | 52 | 13.0 |) | 17 | 0 |
| J.Janis | | 3 | 2 | 31 | 15. | 5 | 26 | 1 | B.Gibson | | | | 4 | 4 | 29 | 7.3 | 3 | 10 | 0 |
| T.Montgomery | | 4 | 2 | 28 | 14. | 0 | 15 | 0 | J.Krause | | | | 3 | 3 | 20 | 6.7 | 7 | 9 | 0 |
| J.Nelson | | 2 | 2 | 25 | 12. | 5 | 15 | 0 | J.Boyce | | | | 11 | 2 | 19 | 9.5 | 5 | 16 | 0 |
| J.Perillo | | 3 | 2 | 23 | 11. | 5 | 16 | 0 | E.Kettani | | | | 1 | 1 | 1 | 1.0 |) | 1 | 0 |
| A.Quarless | | 5 | 2 | 21 | 10. | 5 | 15 | 0 | M.Hooman | ıawar | nui | | 1 | 0 | 0 | 0.0 |) | 0 | 0 |
| K.Backman | | 2 | 2 | 10 | 5. | 0 | 6 | 0 | J.Mundine | | | | 1 | 0 | 0 | 0.0 |) | 0 | 0 |
| R.Neal | | 4 | 2 | 5 | 2. | 5 | 6 | 0 | | | | | | | | | | | |
| L.Pinkard | | 1 | 1 | 31 | 31. | | 31 | 0 | | | | | | | | | | | |
| R.Rodgers | | 1 | 1 | 18 | 18. | | 18 | 0 | | | | | | | | | | | |
| R.Cobb | | 1 | 1 | 16 | 16. | | 16 | 0 | | | | | | | | | | | |
| M.White | | 2 | 1 | 10 | 10. | | 10 | 0 | | | | | | | | | | | |
| J.Crockett | | 1 | 1 | 10 | 10. | | 10 | 1 | | | | | | | | | | | |
| A.Harris | | 2 | 1 | 7 | 7. | | 7 | 0 | | | | | | | | | | | |
| E.Williams | | 1 | 1 | 5 | 5. | _ | 5 | 0 | | | | | | | | | | | |
| E.Lacy | | 1 | 0 | 0 | 0. | | 0 | 0 | | | | | | | | | _ | | _ |
| Total | | 43 | 27 | 295 | 10. | 9 | 31 | 2 | Total | | | | 33 | 21 | 169 | 8.0 |) | 17 | 0 |
| INTERCEPTIONS | | | NO | YDS | AV | | LG | TD | INTERCE | PTIC | NS | | | NO | YDS | AVG | 3 | LG | TD |
| L.Gunter Total | | | 1 | 28 28 | 28. 28. | | 28 28 | 0 0 | Total | | | | | 0 | 0 | (| 1 | 0 | 0 |
| PUNTING | NO | YDS | AVG | NET | T | | N20 | LG | PUNTING | 2 | | NO | YDS | AVG | NET | TE | | N20 | LG |
| T.Masthay | 3 | 102 | 34.0 | 34.0 | | 0 | 2 | 35 | R.Allen | , | | 6 | 280 | 46.7 | 44.3 | |) | 2 | |
| Total | 3 | 102 | 34.0 | 34.0 | | 0 | 2 | 35 | Total | | | 6 | 280 | 46.7 | 44.3 | |) | 2 | 54 |
| PUNT RETURNS | | NO | YDS | AVG | F | С | LG | TD | PUNT RET | TURI | NS | | NO | YDS | AVG | FC | | LG | TD |
| T.Montgomery | | 2 | 14 | 7.0 | | 2 | 14 | 0 | C.Harper | | | | 0 | 0 | 0.0 | 2 | 2 | 0 | 0 |
| [DOWNED] | | 2 | 0 | 0.0 | | 0 | 0 | 0 | [OUT OF B | OUN | DS] | | 1 | 0 | 0.0 | (|) | 0 | 0 |
| Total | | 2 | 14 | 7.0 | | 2 | 14 | 0 | Total | | | | 0 | 0 | 0.0 | 2 | 2 | 0 | 0 |
| KICKOFF RETURNS | | NO | YDS | AVG | F | С | LG | TD | KICKOFF | RET | URNS | | NO | YDS | AVG | FC | | LG | TD |
| [TOUCHBACK] | | 2 | 0 | 0.0 | | 0 | 0 | 0 | J.Boyce | | | | 3 | 83 | 27.7 | |) | 35 | 0 |
| | | | | | | | | | C.Harper | | | | 2 | 40 | 20.0 | |) | 27 | 0 |
| Total | | 0 | 0 | 0.0 | | 0 | 0 | 0 | Total | | | | 5 | 123 | 24.6 | (|) | 35 | 0 |
| Green Bay P FUMBLES | ackers | | | FUM | l LO | ST | OV | WN-REC | YDS TD |) F | ORCED | ОРР | -REC | YDS | TD | OUT | Γ-BD | S | |

Total

0

0

0

0

Final Individual Statistics

| FUMBLES | FUM | LOST | OWN-REC | YDS | TD | FORCED | OPP-REC | YDS | TD | OUT-BDS |
|---------|-----|------|---------|-----|----|--------|---------|-----|----|---------|
| Total | | 0 | 0 | 0 | 0 | 0 | 0 | 0 | 0 | 0 |

Final Team Statistics

| | Visitor | Home |
|--|---------------------|-------------|
| TOTAL FIRST DOWNS | Packers 23 | Patriots 14 |
| By Rushing | 4 | 3 |
| By Passing | 16 | 10 |
| By Penalty | 3 | 10 |
| THIRD DOWN EFFICIENCY | 7-16-44% | 5-14-36% |
| FOURTH DOWN EFFICIENCY | 7-10-44% 2-5-40% | 0-2-0% |
| TOTAL NET YARDS | 2-5-40% 406 | 211 |
| Total Offensive Plays (inc. times thrown passing) | 80 | 59 |
| Average gain per offensive play | 5.1 | 3.6 |
| NET YARDS RUSHING | 133 | 94 |
| | | _ |
| Total Rushing Plays | 34 | 18 |
| Average gain per rushing play | 3.9 | 5.2 |
| Tackles for a loss-number and yards NET YARDS PASSING | 2-5 273 | 3-4 |
| | | 117 |
| Times thrown - yards lost attempting to pass | 3-22 | 7-52 |
| Gross yards passing | 295 | 169 |
| PASS ATTEMPTS-COMPLETIONS-HAD INTERCEPTED | 43-27-0 | 34-21-1 |
| Avg gain per pass play (inc.# thrown passing) | 5.9 | 2.9 |
| KICKOFFS Number-In End Zone-Touchbacks | 5-4-0 | 2-2-2 |
| PUNTS Number and Average | 3-34.0 | 6-46.7 |
| Had Blocked | 0 | 0 |
| FGs - PATs Had Blocked | 0-0 | 0-0 |
| Net Punting Average | 34.0 | 44.3 |
| TOTAL RETURN YARDAGE (Not Including Kickoffs) | 42 | 0 |
| No. and Yards Punt Returns | 2-14 | 0-0 |
| No. and Yards Kickoff Returns | 0-0 | 5-123 |
| No. and Yards Interception Returns | 1-28 | 0-0 |
| PENALTIES Number and Yards | 4-30 | 8-78 |
| FUMBLES Number and Lost | 0-0 | 0-0 |
| TOUCHDOWNS | 3 | 1 |
| Rushing | 1 | 1 |
| Passing | 2 | 0 |
| EXTRA POINTS Made-Attempts | 1-3 | 1-1 |
| Kicking Made-Attempts | 1-1 | 0-0 |
| Passing Made-Attempts | 0-2 | 0-0 |
| Rushing Made-Attempts | 0-0 | 1-1 |
| FIELD GOALS Made-Attempts | 1-1 | 1-1 |
| RED ZONE EFFICIENCY | 1-4-25% | 0-0-0% |
| GOAL TO GO EFFICIENCY | 0-3-0% | 0-0-0% |
| SAFETIES | 0 | 0 |
| FINAL SCORE | 22 | 11 |
| TIME OF POSSESSION | 34:40 | 25:20 |

Ball Possession And Drive Chart

Green Bay Packers

| # | Time Recd | Time Lost | | How Ball Obtained | Drive Began | # Play | Yds Gain | Yds Pen | Net Yds | 1st Down | Last Scrm | How Given Up |
|----|--------------|--------------|------|----------------------|----------------|-----------|-------------|------------|------------|-------------|--------------|-----------------|
| 1 | 15:00 | 9:16 | 5:44 | Kickoff | GB 20 | 14 | 73 | 5 | 78 | 5 | * NE 2 | Downs |
| 2 | 8:22 | 7:22 | 1:00 | Punt | NE 43 | 4 | 9 | 0 | 9 | 0 | NE 34 | Downs |
| 3 | 5:46 | 0:11 | | Punt | GB 14 | 15 | 79 | 0 | 79 | 4 | * NE 7 | Field Goal |
| 4 | 13:44 | 10:23 | | Kickoff | GB 20 | 6 | 37 | -10 | 27 | 2 | GB 47 | Punt |
| 5 | 7:52 | 5:11 | 2:41 | Punt | GB 40 | 7 | 60 | 0 | 60 | 2 | NE 26 | Touchdown |
| 6 | 2:37 | 0:53 | 1:44 | Punt | GB 20 | 8 | 24 | 5 | 29 | 2 | GB 49 | Downs |
| 7 | 13:00 | 12:13 | 0:47 | Interception | NE 29 | 2 | 29 | 0 | 29 | 1 | NE 25 | Touchdown |
| 8 | 6:36 | 4:01 | | Downs | GB 48 | 4 | 10 | -5 | 5 | 0 | NE 47 | Punt |
| 9 | 0:40 | 14:43 | | Punt | GB 13 | 3 | 0 | 0 | 0 | 0 | GB 13 | Punt |
| 10 | 12:26 | 7:42 | 4:44 | Downs | GB 39 | 8 | 48 | 13 | 61 | 3 | * NE 10 | Touchdown |
| 11 | 5:32 | 0:00 | 5:32 | Punt | GB 42 | 10 | 37 | 15 | 52 | 4 | * NE 5 | End of Game |

(384) Average GB 35

| New | Enal | land | Pat | riots |
|-----|------|------|-----|-------|
|-----|------|------|-----|-------|

| | | _ | | | | | | | | | | | |
|---|----|--------------|--------------|------|----------------------|----------------|-----------|-------------|------------|------------|-------------|--------------|-----------------|
| • | # | Time Recd | Time Lost | _ | How Ball Obtained | Drive Began | # Play | Yds Gain | Yds Pen | Net Yds | 1st Down | Last Scrm | How Given Up |
| | 1 | 9:16 | 8:22 | 0:54 | Downs | NE 2 | 3 | 2 | 0 | 2 | 0 | NE 4 | Punt |
| | 2 | 7:22 | 5:46 | | Downs | NE 34 | 4 | 16 | 0 | 16 | 1 | 50 | Punt |
| | 3 | 0:11 | 13:44 | | Kickoff | NE 26 | 4 | 79 | -5 | 74 | 2 | NE 45 | Touchdown |
| | 4 | 10:23 | 7:52 | 2:31 | Punt | NE 18 | 5 | 3 | 0 | 3 | 1 | NE 21 | Punt |
| | 5 | 5:11 | 2:37 | 2:34 | Kickoff | NE 14 | 7 | 21 | 5 | 26 | 2 | NE 40 | Punt |
| | 6 | 0:53 | 0:00 | 0:53 | Downs | GB 49 | 7 | 6 | 5 | 11 | 1 | GB 38 | Field Goal |
| | 7 | 15:00 | 13:00 | 2:00 | Kickoff | NE 37 | 4 | 10 | 0 | 10 | 1 | NE 47 | Interception |
| | 8 | 12:13 | 6:36 | 5:37 | Kickoff | NE 11 | 11 | 41 | 0 | 41 | 3 | GB 42 | Downs |
| | 9 | 4:01 | 0:40 | | Punt | NE 15 | 7 | 21 | 0 | 21 | 2 | NE 36 | Punt |
| ٠ | 10 | 14:43 | 12:26 | | Punt | NE 37 | 5 | 24 | 0 | 24 | 1 | GB 42 | Downs |
| | 11 | 7:42 | 5:32 | 2:10 | Kickoff | NE 24 | 3 | -12 | 0 | -12 | 0 | NE 12 | Punt |
| | | | | | | | | | | | | | |

(269) Average NE 24

^{*} inside opponent's 20

| Time of | Possession by Quarter | 1st | 2nd | 3rd | 4th | ОТ | Total |
|---------|-----------------------|-------|------|-------|-------|----|-------|
| Visitor | Green Bay Packers | 12:19 | 7:46 | 4:02 | 10:33 | | 34:40 |
| Home | New England Patriots | 2:41 | 7:14 | 10:58 | 4:27 | | 25:20 |

Kickoff Drive No.-Start Average Packers: 2 - GB 20 Patriots: 5 - NE 22

Final Defensive Statistics

| Green Bay Packers | | | R | egular | Defensi | ive Pl | lays | 5 | | | | S | pecial ' | Team | ıs | | | Misc | | |
|--------------------------|-----|-----|------|--------|---------|--------|------|-----|----|----|----|-----|----------|------|----|----|-----|------|----|----|
| | TKL | AST | СОМВ | SK | / YDS | TFL | Q | IN | PD | FF | FR | TKL | AST | FF | FR | BL | TKL | AST | FF | FR |
| J.Elliott | 3 | 4 | 7 | 0.5 | 5.5 | 1 | . 1 | 1 0 | 0 | 0 | 0 | 1 | 0 | 0 | 0 | 0 | 0 | 0 | 0 | 0 |
| J.Ryan | 3 | 3 | 6 | 1 | 7 | 2 | . 1 | 1 0 | 0 | 0 | 0 | 0 | 0 | 0 | 0 | 0 | 0 | 0 | 0 | 0 |
| Q.Rollins | 3 | 1 | 4 | 0 | 0 | 0 | (| 0 0 | 2 | 0 | 0 | 0 | 0 | 0 | 0 | 0 | 0 | 0 | 0 | 0 |
| K.Sebetic | 3 | 1 | 4 | 0 | 0 | 0 | (| 0 0 | 0 | 0 | 0 | 0 | 0 | 0 | 0 | 0 | 0 | 0 | 0 | 0 |
| J.Fanor | 2 | 2 | 4 | 0 | 0 | 0 | (| 0 0 | 0 | 0 | 0 | 0 | 0 | 0 | 0 | 0 | 0 | 0 | 0 | 0 |
| A.Hubbard | 2 | 1 | 3 | 1 | 5 | 1 | . 1 | 1 0 | 0 | 0 | 0 | 0 | 0 | 0 | 0 | 0 | 0 | 0 | 0 | 0 |
| L.Gunter | 2 | 1 | 3 | 0 | 0 | 0 | (|) 1 | 1 | 0 | 0 | 1 | 0 | 0 | 0 | 0 | 0 | 0 | 0 | 0 |
| M.Pennel | 2 | 1 | 3 | 0 | 0 | 1 | . (| 0 0 | 0 | 0 | 0 | 0 | 0 | 0 | 0 | 0 | 0 | 0 | 0 | 0 |
| C.Banjo | 2 | 1 | 3 | 0 | 0 | 0 | (| 0 0 | 0 | 0 | 0 | 0 | 0 | 0 | 0 | 0 | 0 | 0 | 0 | 0 |
| A.Mulumba | 0 | 3 | 3 | 0.5 | 5.5 | 0 |)] | 1 0 | 0 | 0 | 0 | 0 | 0 | 0 | 0 | 0 | 0 | 0 | 0 | 0 |
| D.Jones | 2 | 0 | 2 | 2 | 17 | 2 | . 2 | 2 0 | 0 | 0 | 0 | 0 | 0 | 0 | 0 | 0 | 0 | 0 | 0 | 0 |
| J.Vaughters | 2 | 0 | 2 | 0 | 0 | 0 | (| 0 0 | 0 | 0 | 0 | 0 | 0 | 0 | 0 | 0 | 0 | 0 | 0 | 0 |
| J.Thomas | 2 | 0 | 2 | 0 | 0 | 0 | (| 0 0 | 0 | 0 | 0 | 0 | 0 | 0 | 0 | 0 | 0 | 0 | 0 | 0 |
| C.Bradford | 1 | 1 | 2 | 1 | 6 | 1 | . 1 | 1 0 | 0 | 0 | 0 | 0 | 0 | 0 | 0 | 0 | 0 | 0 | 0 | 0 |
| J.Rasco | 1 | 1 | 2 | 1 | 6 | 1 | . 1 | 1 0 | 0 | 0 | 0 | 0 | 0 | 0 | 0 | 0 | 0 | 0 | 0 | 0 |
| M.Burnett | 0 | 2 | 2 | 0 | 0 | 0 | (| 0 0 | 0 | 0 | 0 | 0 | 0 | 0 | 0 | 0 | 0 | 0 | 0 | 0 |
| C.Hayward | 1 | 0 | 1 | 0 | 0 | 0 | (| 0 0 | 0 | 0 | 0 | 0 | 0 | 0 | 0 | 0 | 0 | 0 | 0 | 0 |
| J.Boyd | 1 | 0 | 1 | 0 | 0 | 0 | (| 0 0 | 0 | 0 | 0 | 0 | 0 | 0 | 0 | 0 | 0 | 0 | 0 | 0 |
| H.Clinton-Dix | 1 | 0 | 1 | 0 | 0 | 0 | (| 0 0 | 0 | 0 | 0 | 0 | 0 | 0 | 0 | 0 | 0 | 0 | 0 | 0 |
| S.Barrington | 0 | 1 | 1 | 0 | 0 | 0 | (| 0 0 | 0 | 0 | 0 | 0 | 0 | 0 | 0 | 0 | 0 | 0 | 0 | 0 |
| K.Thornton | 0 | 1 | 1 | 0 | 0 | 0 | (| 0 0 | 0 | 0 | 0 | 0 | 0 | 0 | 0 | 0 | 0 | 0 | 0 | 0 |
| A.Ripkowski | 0 | 0 | 0 | 0 | 0 | 0 | (| 0 0 | 0 | 0 | 0 | 1 | 1 | 0 | 0 | 0 | 0 | 0 | 0 | 0 |
| H.Spears | 0 | 0 | 0 | 0 | 0 | 0 | (| 0 0 | 0 | 0 | 0 | 1 | 0 | 0 | 0 | 0 | 0 | 0 | 0 | 0 |
| M.White | 0 | 0 | 0 | 0 | 0 | 0 | (| 0 0 | 0 | 0 | 0 | 0 | 1 | 0 | 0 | 0 | 0 | 0 | 0 | 0 |
| Total | 33 | 24 | 57 | 7 | 52 | 9 | 8 | 3 1 | 3 | 0 | 0 | 4 | 2 | 0 | 0 | 0 | 0 | 0 | 0 | 0 |

TKL = Tackle AST = Assist COMB = Combined QH=QB Hit IN = Interception PD = Pass Defense FF = Forced Fumble FR = Fumble Recovery

Final Defensive Statistics

| New England Patriots | | | R | egular | Defens | ive Pla | ays | | | | | S | Special [*] | Геат | s | | | Misc | | |
|----------------------|-----|-----|------|--------|--------|---------|-----|----|----|----|----|-----|----------------------|------|----|----|-----|------|----|----|
| | TKL | AST | СОМВ | SK | / YDS | TFL | QН | IN | PD | FF | FR | TKL | AST | FF | FR | BL | TKL | AST | FF | FR |
| J.Freeny | 7 | 2 | 9 | 0 | 0 | 2 | 0 | 0 | 0 | 0 | 0 | 0 | 0 | 0 | 0 | 0 | 0 | 0 | 0 | 0 |
| J.Richards | 3 | 2 | 5 | 0 | 0 | 0 | 0 | 0 | 0 | 0 | 0 | 1 | 0 | 0 | 0 | 0 | 0 | 0 | 0 | 0 |
| D.Roberts | 3 | 2 | 5 | 0 | 0 | 0 | 0 | 0 | 0 | 0 | 0 | 0 | 0 | 0 | 0 | 0 | 0 | 0 | 0 | 0 |
| J.Morris | 3 | 2 | 5 | 0 | 0 | 0 | 0 | 0 | 0 | 0 | 0 | 0 | 0 | 0 | 0 | 0 | 0 | 0 | 0 | 0 |
| T.Wilson | 2 | 3 | 5 | 0 | 0 | 0 | 0 | 0 | 0 | 0 | 0 | 0 | 0 | 0 | 0 | 0 | 0 | 0 | 0 | 0 |
| D.Harmon | 2 | 2 | 4 | 0 | 0 | 0 | 0 | 0 | 0 | 0 | 0 | 1 | 0 | 0 | 0 | 0 | 0 | 0 | 0 | 0 |
| R.McClain | 1 | 3 | 4 | 0 | 0 | 0 | 0 | 0 | 0 | 0 | 0 | 0 | 0 | 0 | 0 | 0 | 0 | 0 | 0 | 0 |
| X.Dickson | 1 | 3 | 4 | 0 | 0 | 0 | 0 | 0 | 0 | 0 | 0 | 0 | 0 | 0 | 0 | 0 | 0 | 0 | 0 | 0 |
| C.Gordon | 1 | 3 | 4 | 0 | 0 | 0 | 0 | 0 | 0 | 0 | 0 | 0 | 0 | 0 | 0 | 0 | 0 | 0 | 0 | 0 |
| D.Watson | 0 | 4 | 4 | 0 | 0 | 0 | 0 | 0 | 0 | 0 | 0 | 0 | 0 | 0 | 0 | 0 | 0 | 0 | 0 | 0 |
| Z.Moore | 1 | 2 | 3 | 0 | 0 | 0 | 0 | 0 | 0 | 0 | 0 | 0 | 0 | 0 | 0 | 0 | 0 | 0 | 0 | 0 |
| L.Ryan | 2 | 0 | 2 | 0 | 0 | 0 | 0 | 0 | 1 | 0 | 0 | 0 | 0 | 0 | 0 | 0 | 0 | 0 | 0 | 0 |
| B.Fletcher | 2 | 0 | 2 | 0 | 0 | 0 | 0 | 0 | 0 | 0 | 0 | 0 | 0 | 0 | 0 | 0 | 0 | 0 | 0 | 0 |
| Cha. Jones | 1 | 1 | 2 | 1 | 4 | 1 | 1 | 0 | 0 | 0 | 0 | 0 | 0 | 0 | 0 | 0 | 0 | 0 | 0 | 0 |
| T.Flowers | 1 | 1 | 2 | 1 | 8 | 1 | 1 | 0 | 0 | 0 | 0 | 0 | 0 | 0 | 0 | 0 | 0 | 0 | 0 | 0 |
| P.Chung | 1 | 1 | 2 | 0 | 0 | 0 | 0 | 0 | 0 | 0 | 0 | 0 | 0 | 0 | 0 | 0 | 0 | 0 | 0 | 0 |
| J.Sheard | 1 | 1 | 2 | 0 | 0 | 0 | 0 | 0 | 0 | 0 | 0 | 0 | 0 | 0 | 0 | 0 | 0 | 0 | 0 | 0 |
| G.Grissom | 1 | 1 | 2 | 0 | 0 | 0 | 0 | 0 | 0 | 0 | 0 | 0 | 0 | 0 | 0 | 0 | 0 | 0 | 0 | 0 |
| D.Swanson | 1 | 1 | 2 | 0 | 0 | 0 | 0 | 0 | 0 | 0 | 0 | 0 | 0 | 0 | 0 | 0 | 0 | 0 | 0 | 0 |
| A.Pataiali'i | 0 | 2 | 2 | 0 | 0 | 0 | 0 | 0 | 0 | 0 | 0 | 0 | 0 | 0 | 0 | 0 | 0 | 0 | 0 | 0 |
| R.Johnson | 1 | 0 | 1 | 1 | 10 | 1 | 1 | 0 | 1 | 0 | 0 | 0 | 0 | 0 | 0 | 0 | 0 | 0 | 0 | 0 |
| M.Butler | 1 | 0 | 1 | 0 | 0 | 0 | 0 | 0 | 0 | 0 | 0 | 0 | 0 | 0 | 0 | 0 | 0 | 0 | 0 | 0 |
| M.Brown | 1 | 0 | 1 | 0 | 0 | 0 | 0 | 0 | 0 | 0 | 0 | 0 | 0 | 0 | 0 | 0 | 0 | 0 | 0 | 0 |
| J.Collins | 1 | 0 | 1 | 0 | 0 | 0 | 0 | 0 | 0 | 0 | 0 | 0 | 0 | 0 | 0 | 0 | 0 | 0 | 0 | 0 |
| D.Easley | 1 | 0 | 1 | 0 | 0 | 0 | 0 | 0 | 0 | 0 | 0 | 0 | 0 | 0 | 0 | 0 | 0 | 0 | 0 | 0 |
| D.McCourty | 0 | 1 | 1 | 0 | 0 | 0 | 0 | 0 | 0 | 0 | 0 | 0 | 0 | 0 | 0 | 0 | 0 | 0 | 0 | 0 |
| J.Jean | 0 | 1 | 1 | 0 | 0 | 0 | 0 | 0 | 0 | 0 | 0 | 0 | 0 | 0 | 0 | 0 | 0 | 0 | 0 | 0 |
| L.Fort | 0 | 1 | 1 | 0 | 0 | 0 | 0 | 0 | 0 | 0 | 0 | 0 | 0 | 0 | 0 | 0 | 0 | 0 | 0 | 0 |
| N.Ebner | 0 | 1 | 1 | 0 | 0 | 0 | 0 | 0 | 0 | 0 | 0 | 0 | 0 | 0 | 0 | 0 | 0 | 0 | 0 | 0 |
| J.Devey | 0 | 0 | 0 | 0 | 0 | 0 | 0 | 0 | 0 | 0 | 0 | 0 | 0 | 0 | 0 | 0 | 1 | 0 | 0 | 0 |
| Total | 39 | 40 | 79 | 3 | 22 | 5 | 3 | 0 | 2 | 0 | 0 | 2 | 0 | 0 | 0 | 0 | 1 | 0 | 0 | 0 |

First Half Summary

PERIOD SCORES

TIME OF POSSESSION

| | | Scoring Flays | |
|----------|-----------|-----------------|-------|
| | | Scoring Plays — | |
| Patriots | 0 11 = 11 | Patriots | 9:55 |
| Packers | 3 6 = 9 | Packers | 20:05 |

| Team | Qtr | Time | Play Description (Extra Point) (Drive Info) | Visitor | Home |
|----------|-----|-------|---|---------|------|
| Packers | 1 | 0:11 | M.Crosby 25 yd. Field Goal (15-79, 5:35) | 3 | 0 |
| Patriots | 2 | 13:44 | J.Gray 55 yd. run (J.Gray run) (4-74, 1:27) | 3 | 8 |
| Packers | 2 | 5:11 | J.Janis 26 yd. pass from S.Tolzien (pass failed) (7-60, 2:41) | 9 | 8 |
| Patriots | 2 | 0:00 | S.Gostkowski 56 yd. Field Goal (7-11, 0:53) | 9 | 11 |

| | Green Bay Packers | New England Patriots |
|--|-------------------|----------------------|
| TOTAL FIRST DOWNS | 15 | 7 |
| First Downs Rushing-Passing-by Penalty | 2 - 12 - 1 | 1 - 5 - 1 |
| THIRD DOWN EFFICIENCY | 4-11-36% | 2-7-29% |
| TOTAL NET YARDS | 282 | 127 |
| Total Offensive Plays | 53 | 29 |
| NET YARDS RUSHING | 70 | 72 |
| NET YARDS PASSING | 212 | 55 |
| Gross Yards Passing | 224 | 73 |
| Times thrown-yards lost attempting to pass | 2-12 | 2-18 |
| Pass Attempts-Completions-Had Intercepted | 35 - 21 - 0 | 17 - 6 - 0 |
| Punts-Number and Average | 1 - 35 | 4 - 45.8 |
| Penalties-Number and Yards | 3 - 20 | 4 - 30 |
| Fumbles-Number and Lost | 0 - 0 | 0 - 0 |
| Red Zone Efficiency | 0-2-0% | 0-0-0% |
| Average Drive Start | GB 28 | NE 24 |

| | Gr | een Ba | y Pack | ers | | | | | | New | Englan | d Patr | iots | | | | |
|----------------|-----|--------|--------|-------|-----|----|----|-------|----------------|-----|--------|--------|-------|-----|----------|----|------|
| RUSHING | | | ATT | YDS | AV | G | LG | TD | RUSHING | | | ATT | YDS | AV | G | LG | TD |
| E.Lacy | | | 5 | 36 | 7. | 2 | 15 | 0 | J.Gray | | | 6 | 73 | 12. | 2 | 55 | 1 |
| R.Neal | | | 4 | 15 | 3. | 8 | 9 | 0 | J.White | | | 4 | -1 | -0. | 3 | 3 | 0 |
| J.Starks | | | 5 | 12 | 2. | 4 | 5 | 0 | | | | | | | | | |
| A.Rodgers | | | 1 | 8 | 8. | 0 | 8 | 0 | | | | | | | | | |
| A.Harris | | | 1 | -1 | -1. | 0 | -1 | 0 | | | | | | | | | |
| Total | | | 16 | 70 | 4. | 4 | 15 | 0 | Total | | | 10 | 72 | 7. | 2 | 55 | 1 |
| PASSING | ATT | СМР | YDS | SK/YD | TD | LG | IN | RT | PASSING | ATT | СМР | YDS | SK/YD | TD | LG | IN | RT |
| A.Rodgers | 19 | 11 | 117 | 2/12 | 0 | 22 | 0 | 76.0 | J.Garoppolo | 13 | 5 | 63 | 2/18 | 0 | 17 | 0 | 54.3 |
| S.Tolzien | 16 | 10 | 107 | 0/0 | 1 | 26 | 0 | 102.9 | T.Brady | 4 | 1 | 10 | 0/0 | 0 | 10 | 0 | 39.6 |
| Total | 35 | 21 | 224 | 2/12 | 1 | 26 | 0 | 88.3 | Total | 17 | 6 | 73 | 2/18 | 0 | 17 | 0 | 49.4 |
| PASS RECEIVING | | TAR | REC | YDS | AV | G | LG | TD | PASS RECEIVING | | TAR | REC | YDS | AV | G | LG | TD |
| J.Starks | | 3 | 3 | 38 | 12. | 7 | 22 | 0 | J.White | | 3 | 2 | 34 | 17. | 0 | 17 | 0 |
| D.Adams | | 7 | 3 | 17 | 5. | 7 | 10 | 0 | J.Krause | | 2 | 2 | 13 | 6. | 5 | 9 | 0 |
| J.Janis | | 3 | 2 | 31 | 15. | 5 | 26 | 1 | J.Boyce | | 8 | 1 | 16 | 16. | 0 | 16 | 0 |
| J.Nelson | | 2 | 2 | 25 | 12. | 5 | 15 | 0 | B.Gibson | | 1 | 1 | 10 | 10. | 0 | 10 | 0 |
| J.Perillo | | 3 | 2 | 23 | 11. | 5 | 16 | 0 | M.Hoomanawanui | | 1 | 0 | 0 | 0. | 0 | 0 | 0 |
| A.Quarless | | 5 | 2 | 21 | 10. | 5 | 15 | 0 | J.Mundine | | 1 | 0 | 0 | 0. | 0 | 0 | 0 |
| R.Neal | | 4 | 2 | 5 | 2. | 5 | 6 | 0 | | | | | | | | | |
| R.Rodgers | | 1 | 1 | 18 | 18. | 0 | 18 | 0 | | | | | | | | | |
| R.Cobb | | 1 | 1 | 16 | 16. | 0 | 16 | 0 | | | | | | | | | |
| T.Montgomery | | 1 | 1 | 13 | 13. | 0 | 13 | 0 | | | | | | | | | |
| M.White | | 2 | 1 | 10 | 10. | 0 | 10 | 0 | | | | | | | | | |
| A.Harris | | 2 | 1 | 7 | 7. | 0 | 7 | 0 | | | | | | | | | |
| E.Lacy | | 1 | 0 | 0 | 0. | 0 | 0 | 0 | | | | | | | | | |
| Total | | 35 | 21 | 224 | 10. | 7 | 26 | 1 | Total | | 16 | 6 | 73 | 12. | 2 | 17 | 0 |

Green Bay Packers Regular Defensive Plays Special Teams Misc

First Half Summary

| | TKL | AST | COMB | SK | / YDS | TFL | Q | IN | PD | FF | FR | TKL | AST | FF | FR | BL | TKL | AST | FF | FR |
|-----------|-----|-----|------|-----|-------|-----|---|----|----|----|----|-----|-----|----|----|----|-----|-----|----|----|
| J.Elliott | 1 | 2 | 3 | 0.5 | 5.5 | 1 | 1 | 0 | 0 | 0 | 0 | 1 | 0 | 0 | 0 | 0 | 0 | 0 | 0 | 0 |
| A.Mulumba | 0 | 3 | 3 | 0.5 | 5.5 | 0 | 1 | 0 | 0 | 0 | 0 | 0 | 0 | 0 | 0 | 0 | 0 | 0 | 0 | 0 |
| K.Sebetic | 2 | 0 | 2 | 0 | 0 | 0 | 0 | 0 | 0 | 0 | 0 | 0 | 0 | 0 | 0 | 0 | 0 | 0 | 0 | 0 |
| A.Hubbard | 1 | 1 | 2 | 0 | 0 | 0 | 0 | 0 | 0 | 0 | 0 | 0 | 0 | 0 | 0 | 0 | 0 | 0 | 0 | 0 |
| Total | 4 | 6 | 10 | 1 | 11 | 1 | 2 | 0 | 0 | 0 | 0 | 1 | 0 | 0 | 0 | 0 | 0 | 0 | 0 | 0 |

| New England Patriots | | | R | egular | Defens | ive Pl | ays | | | | | S | pecial | Team | ıs | | | Misc | | |
|----------------------|-----|-----|------|--------|--------|--------|-----|----|----|----|----|-----|--------|------|----|----|-----|------|----|----|
| | TKL | AST | СОМВ | SK | / YDS | TFL | QH | IN | PD | FF | FR | TKL | AST | FF | FR | BL | TKL | AST | FF | FR |
| J.Freeny | 7 | 2 | 9 | 0 | 0 | 2 | 0 | 0 | 0 | 0 | 0 | 0 | 0 | 0 | 0 | 0 | 0 | 0 | 0 | 0 |
| D.Roberts | 3 | 2 | 5 | 0 | 0 | 0 | 0 | 0 | 0 | 0 | 0 | 0 | 0 | 0 | 0 | 0 | 0 | 0 | 0 | 0 |
| J.Richards | 2 | 1 | 3 | 0 | 0 | 0 | 0 | 0 | 0 | 0 | 0 | 1 | 0 | 0 | 0 | 0 | 0 | 0 | 0 | 0 |
| R.McClain | 1 | 2 | 3 | 0 | 0 | 0 | 0 | 0 | 0 | 0 | 0 | 0 | 0 | 0 | 0 | 0 | 0 | 0 | 0 | 0 |
| Total | 13 | 7 | 20 | 0 | 0 | 2 | 0 | 0 | 0 | 0 | 0 | 1 | 0 | 0 | 0 | 0 | 0 | 0 | 0 | 0 |

Green Bay Packers vs New England Patriots at Gillette Stadium First Quarter **Play By Play** 8/13/2015 NE wins the coin toss and elects to defer. GB elects to Receive, and NE elects to defend the north goal. S.Gostkowski kicks 65 yards from NE 35 to end zone, Touchback. Green Bay Packers at 15:00 1-10-GB 20 (15:00) (Shotgun) A.Rodgers sacked at GB 16 for -4 yards (Cha. Jones). 2-14-GB 16 (14:31) (Shotgun) A.Rodgers pass short left to D.Adams to GB 22 for 6 yards (D.Roberts). 3-8-GB 22 (14:03) (No Huddle, Shotgun) A.Rodgers pass incomplete short middle to R.Cobb (R.McClain). PENALTY on NE-R.Ninkovich, Defensive Offside, 5 yards, enforced at GB 22 - No Play. Ρ1 3-3-GB 27 (13:59) (Shotgun) A.Rodgers pass short left to J.Nelson to GB 42 for 15 yards (P.Chung). 1-10-GB 42 (13:32) (No Huddle) E.Lacy right guard to NE 43 for 15 yards (D.McCourty; D.Roberts). R2 1-10-NE 43 (13:06) (No Huddle, Shotgun) A.Rodgers pass incomplete deep right to D.Adams. 2-10-NE 43 (13:02) (No Huddle, Shotgun) A.Rodgers pass short right to D.Adams to NE 33 for 10 yards (M.Butler). P3 1-10-NE 33 (12:24) (No Huddle) J.Starks left end to NE 33 for no gain (R.McClain). 2-10-NE 33 (11:59) (No Huddle, Shotgun) A.Rodgers pass short left to J.Nelson pushed ob at NE 23 for 10 yards (D.Roberts). P4 1-10-NE 23 (11:45) (No Huddle) J.Starks left tackle to NE 20 for 3 yards (M.Brown). 2-7-NE 20 (11:15) (No Huddle) E.Lacy left guard to NE 5 for 15 yards (P.Chung; R.McClain). R5 1-5-NE 5 (10:45) (No Huddle) E.Lacy up the middle to NE 5 for no gain (J.Freeny; Cha. Jones). 2-5-NE 5 (10:08) A.Rodgers pass incomplete short right to D.Adams. 3-5-NE 5 (10:05) (Shotgun) E.Lacy left guard to NE 2 for 3 yards (J.Collins). 4-2-NE 2 (9:24) (Shotgun) A.Rodgers pass incomplete short left to E.Lacy. New England Patriots at 9:16 1-10-NE 2 (9:16) J.Devey reported in as eligible. T.Brady pass incomplete deep left to J.Boyce. 2-10-NE 2 (9:12) J.Gray left guard to NE 4 for 2 yards (A.Mulumba; M.Burnett). 3-8-NE 4 (8:38) (Shotgun) T.Brady pass incomplete short left to J.Boyce. 4-8-NE 4 (8:34) R.Allen punts 53 yards to GB 43, Center-J.Cardona. T.Montgomery ran ob at NE 43 for 14 yards (J.Richards). Green Bay Packers at 8:22 1-10-NE 43 (8:22) E.Lacy right guard to NE 40 for 3 yards (J.Morris; T.Flowers). 2-7-NE 40 (7:54) A.Rodgers pass incomplete short right to A.Quarless.

- 3-7-NE 40 (7:49) (Shotgun) A.Rodgers pass short right to A.Quarless pushed ob at NE 34 for 6 yards (J.Freeny).
- 4-1-NE 34 (7:26) (No Huddle) J.Starks up the middle to NE 34 for no gain (J.Sheard).

New England Patriots at 7:22

| 1-10-NE 34 | (7:22) (Shotgun) T.Brady pass short right to B.Gibson to NE 44 for 10 yards (C.Hayward). | P1 |
|-------------------|---|----|
| <u>1-10-NE 44</u> | (6:53) J.Devey reported in as eligible. J.Gray left guard to NE 46 for 2 yards (S.Barrington; J.Elliott). | |
| 0.0 NE 46 | (COS) I C = 1 (c = 1) + 50 C = 4 = 1 (ID = 1) | |

- 2-8-NE 46 (6:25) J.Gray left tackle to 50 for 4 yards (J.Boyd).
- 3-4-50 (5:55) (Shotgun) T.Brady pass incomplete short middle to M.Hoomanawanui.
- 4-4-50 (5:52) R.Allen punts 36 yards to GB 14, Center-J.Cardona, fair catch by T.Montgomery.

(5:46) (Shotgun) A Rodgers pass incomplete short left to A Quarless

Green Bay Packers at 5:46

1 10 CR 14

| 1-10-GB 14 | (3.40) (Shorigun) A.Rougers pass incomplete short left to A.Quaness. | |
|------------|--|----|
| 2-10-GB 14 | (5:42) (Shotgun) A.Rodgers pass short right to J.Starks to GB 36 for 22 yards (D.Roberts). | P6 |
| | Penalty on NE-J.Sheard, Illegal Use of Hands, declined. | |
| 1-10-GB 36 | (5:24) (Shotgun) J.Starks right end to GB 41 for 5 yards (J.Sheard; D.Roberts). | |

| <u>1-10-GB 36</u> | (5:24) (Shotgun) J.Starks right end to GB 41 for 5 yards (J.Sheard; D.Roberts). | |
|-------------------|--|----|
| 2-5-GB 41 | (4:55) (Shotgun) A.Rodgers pass short middle to J.Starks to 50 for 9 yards (J.Freeny). | P7 |

- 1-10-50 (4:27) (No Huddle, Shotgun) A.Rodgers pass short right to J.Starks to NE 43 for 7 yards (L.Ryan).
- 2-3-NE 43 (3:53) (No Huddle, Shotgun) A.Rodgers sacked at GB 49 for -8 yards (T.Flowers).
- 3-11-GB 49 (3:11) (Shotgun) A.Rodgers scrambles right end ran ob at NE 43 for 8 yards.

Timeout #1 by GB at 02:42.

| 4-3-NE 43 | (2:42) (Shotgun) A Rodgers pass short right to A Quarless pushed ob at NE 28 for 15 yards (I Freeny) | P8 |
|-----------|--|----|

1-10-NE 28 (2:23) A.Rodgers pass incomplete short right to A.Quarless.

- 2-10-NE 28 (2:12) (Shotgun) J.Starks right guard to NE 24 for 4 yards (J.Richards). NE-T.Flowers was injured during the play.
- 3-6-NE 24 (1:37) (Shotgun) A.Rodgers pass short middle to R.Cobb to NE 8 for 16 yards (R.McClain; D.Harmon). **P9**

1-8-NE 8 (:53) (Shotgun) A.Rodgers pass incomplete short middle to D.Adams.

| 4-7-NE 7 | (:14) M.Crosby 25 yard field goal is GOOD, Center-B.Goode, Holder-T.Masthay. |
|----------|---|
| 3-7-NE 7 | (:21) (Shotgun) A.Rodgers pass incomplete short right to D.Adams. |
| | Timeout #1 by NE at 00:21. |
| 2-8-NE 8 | (:47) (Shotgun) A.Rodgers pass short left to D.Adams to NE 7 for 1 yard (B.Fletcher). |

GB 3 NE 0, 15 plays, 79 yards, 5:35 drive, 14:49 elapsed

M.Crosby kicks 70 yards from GB 35 to NE -5. J.Boyce to NE 26 for 31 yards (J.Elliott).

New England Patriots at 0:11, (1st play from scrimmage 0:06)

1-10-NE 26 (:06) NE 10-Garoppolo now at QB. J.Devey reported in as eligible.

PENALTY on NE-J.Devey, False Start, 5 yards, enforced at NE 26 - No Play.

1-15-NE 21 (:06) J.Devey reported in as eligible. J.Gray right tackle to NE 26 for 5 yards (M.Pennel; A.Mulumba).

| END OF QUARTER | | Time | F | irst D | owns | | Efficiencies | | | |
|--------------------------|-------|-------|---|--------|------|---|--------------|--------|--|--|
| | Score | Poss | R | P | X | T | 3 Down | 4 Down | | |
| Green Bay Packers | 3 | 12:19 | 2 | 7 | 0 | 9 | 2/6 | 1/3 | | |
| New England Patriots | 0 | 2:41 | 0 | 1 | 0 | 1 | 0/2 | 0/0 | | |

Second Quarter Play By Play 8/13/2015 New England Patriots continued. 2-10-NE 26 (15:00) J.White up the middle to NE 29 for 3 yards (M.Burnett; A.Hubbard). P2 3-7-NE 29 (14:29) (Shotgun) J.Garoppolo pass deep left to J.Boyce to NE 45 for 16 yards (H.Clinton-Dix). 1-10-NE 45 (13:54) J.Gray right tackle for 55 yards, TOUCHDOWN. R3 TWO-POINT CONVERSION ATTEMPT. J.Gray rushes left end. ATTEMPT SUCCEEDS. GB 3 NE 8, 4 plays, 74 yards, 1:27 drive, 1:16 elapsed S.Gostkowski kicks 65 yards from NE 35 to end zone, Touchback. Green Bay Packers at 13:44 1-10-GB 20 (13:44) (Shotgun) S.Tolzien pass short left to M.White to GB 30 for 10 yards (B.Fletcher). P10 1-10-GB 30 (13:17) (No Huddle) R.Neal right tackle to GB 34 for 4 yards (D.Easley). P11 2-6-GB 34 (12:48) (No Huddle) S.Tolzien pass short right to R.Neal to GB 40 for 6 yards (T.Wilson; J.Morris). 1-10-GB 40 (12:15) (No Huddle) S.Tolzien pass short left to R.Neal to GB 39 for -1 yards (J.Freeny). 2-11-GB 39 (11:39) (No Huddle, Shotgun) S.Tolzien pass incomplete short left to R.Neal. 3-11-GB 39 (11:34) (No Huddle, Shotgun) S.Tolzien scrambles right end to NE 49 for 12 yards (R.McClain). PENALTY on GB-D.Barclay, Offensive Holding, 10 yards, enforced at GB 39 - No Play. 3-21-GB 29 (11:04) (Shotgun) S.Tolzien pass deep middle to R.Rodgers to GB 47 for 18 yards (J.Freeny). 4-3-GB 47 (10:30) (Punt formation) T.Masthay punts 35 yards to NE 18, Center-B.Goode, fair catch by C.Harper. New England Patriots at 10:23 1-10-NE 18 (10:23) J.Devey reported in as eligible. J.White left guard to NE 16 for -2 yards (M.Pennel). 2-12-NE 16 (9:48) (Shotgun) J.Garoppolo pass short left to J.White to NE 33 for 17 yards (A.Hubbard). GB-A.Hubbard was injured during the play. P4 1-10-NE 33 (9:23) J.Devey reported in as eligible. J.Garoppolo pass incomplete deep left to J.Boyce. 2-10-NE 33 (9:15) (Shotgun) J.White left end to NE 32 for -1 yards (J.Elliott). 3-11-NE 32 (8:36) (Shotgun) J.Garoppolo sacked at NE 21 for -11 yards (sack split by A.Mulumba and J.Elliott). 4-22-NE 21 (8:04) R.Allen punts 54 yards to GB 25, Center-J.Cardona, downed by NE-J.Jean. PENALTY on NE-D.Swanson, Unnecessary Roughness, 15 yards, enforced at GB 25. Green Bay Packers at 7:52 1-10-GB 40 (7:52) R.Neal left tackle to GB 40 for no gain (G.Grissom). 2-10-GB 40 (7:25) (No Huddle, Shotgun) R.Neal right end to GB 49 for 9 yards (J.Freeny). 3-1-GB 49 (6:48) S.Tolzien pass short left to J.Perillo pushed ob at NE 35 for 16 yards (D.Harmon). P12 (6:25) (No Huddle, Shotgun) R.Neal up the middle to NE 33 for 2 yards (J.Morris). 1-10-NE 35 2-8-NE 33 (6:00) (No Huddle, Shotgun) S.Tolzien pass incomplete short right to R.Neal. 3-8-NE 33 (5:56) (Shotgun) S.Tolzien pass short left to J.Perillo to NE 26 for 7 yards (T.Wilson). 4-1-NE 26 (5:17) (Shotgun) S.Tolzien pass deep right to J.Janis for 26 yards, TOUCHDOWN. P13 TWO-POINT CONVERSION ATTEMPT. S. Tolzien pass to M. White is incomplete. ATTEMPT FAILS. GB 9 NE 8, 7 plays, 60 yards, 2:41 drive, 9:49 elapsed M.Crosby kicks 68 yards from GB 35 to NE -3. J.Boyce to NE 14 for 17 yards (A.Ripkowski). New England Patriots at 5:11, (1st play from scrimmage 5:08) 1-10-NE 14 (5:08) J.Garoppolo pass incomplete short right to J.Mundine. 2-10-NE 14 (5:03) J.White left end to NE 13 for -1 yards (J.Ryan). 3-11-NE 13 (4:25) (Shotgun) J.Garoppolo pass incomplete deep middle to J.Boyce. X5 PENALTY on GB, Illegal Contact, 5 yards, enforced at NE 13 - No Play. 1-10-NE 18 (4:18) J.Devey reported in as eligible. J.Garoppolo pass incomplete deep left to J.Boyce. 2-10-NE 18 (4:12) (Shotgun) J.Garoppolo pass short left to J.White to NE 35 for 17 yards (L.Gunter; J.Fanor). Р6 1-10-NE 35 (3:31) J.Devey reported in as eligible. J.Gray right guard to NE 40 for 5 yards (J.Ryan; C.Bradford). 2-5-NE 40 (2:59) J.Garoppolo pass incomplete short right to J.Boyce. 3-5-NE 40 (2:50) (Shotgun) J.Garoppolo pass incomplete deep right to J.Boyce (Q.Rollins). 4-5-NE 40 (2:44) R.Allen punts 40 yards to GB 20, Center-J.Cardona, fair catch by T.Montgomery. Green Bay Packers at 2:37 1-10-GB 20 (2:37) A.Harris left guard to GB 19 for -1 yards (J.Freeny).

Timeout #2 by NE at 02:17.

| 2-11-GB 19 | (2:17) (Shotgun) S.Tolzien pass incomplete deep left to M.White. | |
|--------------------|---|-----|
| 3-11-GB 19 | (2:10) (Shotgun) S.Tolzien pass short middle to T.Montgomery to GB 32 for 13 yards (J.Richards). | P14 |
| Two-Minute Warning | g S | |
| <u>1-10-GB 32</u> | (2:00) (Shotgun) S.Tolzien pass short middle to A.Harris to GB 39 for 7 yards (J.Freeny; J.Richards). | |
| 2-3-GB 39 | (1:36) (No Huddle, Shotgun) S.Tolzien pass incomplete short middle. | |
| | PENALTY on NE-L.Ryan, Defensive Holding, 5 yards, enforced at GB 39 - No Play. | X15 |
| <u>1-10-GB 44</u> | (1:33) (No Huddle, Shotgun) S.Tolzien pass incomplete short left to A.Harris (R.Johnson). | |
| 2-10-GB 44 | (1:28) (Shotgun) S.Tolzien pass short left to J.Janis to GB 49 for 5 yards (L.Ryan). | |
| 3-5-GB 49 | (1:01) (No Huddle, Shotgun) S.Tolzien pass incomplete deep middle to J.Perillo. | |
| 4-5-GB 49 | (:57) (Shotgun) S.Tolzien pass incomplete short right to J.Janis (L.Ryan). | |
| New England Patrio | ots at 0:53 | |
| 1-10-GB 49 | (:53) (Shotgun) J.Garoppolo pass short left to J.Krause pushed ob at GB 40 for 9 yards (K.Sebetic). | |
| 2-1-GB 40 | (:44) J.Garoppolo pass incomplete short right to J.White. | |
| | Timeout #3 by NE at 00:42. | |
| 3-1-GB 40 | (:42) J.Garoppolo pass short left to J.Krause pushed ob at GB 36 for 4 yards (K.Sebetic). | P7 |
| <u>1-10-GB 36</u> | (:37) (Shotgun) J.Garoppolo pass short middle to J.Gray to GB 29 for 7 yards (C.Banjo; B.Gaston). | |
| | PENALTY on GB, Defensive Offside, 5 yards, enforced at GB 36 - No Play. | |
| 1-5-GB 31 | (:32) (Shotgun) J.Garoppolo pass incomplete deep right to J.Boyce (Q.Rollins). | |
| 2-5-GB 31 | (:27) (Shotgun) J.Garoppolo sacked at GB 38 for -7 yards (D.Jones). | |
| 3-12-GB 38 | (:04) J.Garoppolo spiked the ball to stop the clock. | |
| | Timeout #2 by GB at 00:03. | |
| 4-12-GB 38 | (:03) S.Gostkowski 56 yard field goal is GOOD, Center-J.Cardona, Holder-R.Allen. | |

| GB 9 NE 11 , 7 plays, 11 ya | rds, 1 penalty, 0:53 | drive, 15:00 elapsed |
|------------------------------------|----------------------|----------------------|
|------------------------------------|----------------------|----------------------|

| END OF QUARTER | | Time | F | irst D | owns | | Effici | encies |
|----------------------|-------|------|---|--------|--------------|---|--------|--------|
| | Score | Poss | R | P | \mathbf{X} | T | 3 Down | 4 Down |
| Green Bay Packers | 9 | 7:46 | 0 | 5 | 1 | 6 | 2/5 | 1/2 |
| New England Patriots | 11 | 7:14 | 1 | 4 | 1 | 6 | 2/5 | 0/0 |

Third Quarter **Play By Play** 8/13/2015

P8

R16

R9

P10

P12

P13

NE elects to Receive, and GB elects to defend the South goal.

M.Crosby kicks 63 yards from GB 35 to NE 2. J.Boyce pushed ob at NE 37 for 35 yards (L.Gunter).

| | New England | Patriots at 15:00, | (1st play from | scrimmage | 14:52) |
|--|-------------|--------------------|----------------|-----------|--------|
|--|-------------|--------------------|----------------|-----------|--------|

| 1-10-NE 37 | (14:52) J.Devey reported in as eligible. | J.Gray left guard to NE 38 for 1 yard (J.Elliott). |
|------------|--|--|
| | | |

2-9-NE 38 (14:23) (Shotgun) J.Garoppolo pass short right to J.Boyce to NE 41 for 3 yards (K.Sebetic).

(13:45) (Shotgun) J.Garoppolo pass short middle to B.Gibson to NE 47 for 6 yards (L.Gunter). 3-6-NE 41

(13:11) J.Garoppolo pass intended for J.Boyce INTERCEPTED by L.Gunter at GB 43. L.Gunter to NE 29 for 28 yards (J.Devey). 1-10-NE 47

Green Bay Packers at 13:00

1-10-NE 29 (13:00) A.Harris up the middle to NE 25 for 4 yards (X.Dickson).

2-6-NE 25 (12:21) A.Harris left end for 25 yards, TOUCHDOWN.

shotgun TWO-POINT CONVERSION ATTEMPT. S. Tolzien pass to T. Montgomery is incomplete. ATTEMPT FAILS.

GB 15 NE 11, 2 plays, 29 yards, 0:47 drive, 2:47 elapsed

M.Crosby kicks 67 yards from GB 35 to NE -2. C.Harper to NE 11 for 13 yards (A.Ripkowski; M.White).

New England Patriots at 12:13, (1st play from scrimmage 12:09)

| 1-10-NE 11 | (12:09) (Shotgun) J.Garoppolo pass short left to C.Harper to NE 18 for 7 yards (L.Gunter). |
|------------|--|
| | |

2-3-NE 18 (11:41) (Shotgun) J.White left end to NE 25 for 7 yards (J.Ryan).

1-10-NE 25 (11:04) (Shotgun) J.Garoppolo pass short left to C.Harper to NE 30 for 5 yards (J.Fanor).

2-5-NE 30 (10:41) (No Huddle, Shotgun) J.Garoppolo pass short middle to J.Krause to NE 37 for 7 yards (C.Banjo).

1-10-NE 37 (10:10) J.White right end to NE 38 for 1 yard (K.Thornton; J.Elliott).

2-9-NE 38 (9:37) (Shotgun) J.Garoppolo pass short left to C.Harper to NE 46 for 8 yards (J.Elliott; K.Sebetic).

(9:11) J.Garoppolo scrambles left end to GB 49 for 5 yards (J.Elliott). 3-1-NE 46

R11 1-10-GB 49 (8:35) (Shotgun) J.Garoppolo pass short right to C.Harper to GB 42 for 7 yards (Q.Rollins).

2-3-GB 42 (8:01) (Shotgun) J.Garoppolo sacked at GB 47 for -5 yards (A.Hubbard).

3-8-GB 47 (7:22) (Shotgun) J.Garoppolo pass short right to C.Harper to GB 42 for 5 yards (Q.Rollins).

4-3-GB 42 (6:43) (Shotgun) J.Garoppolo sacked at GB 48 for -6 yards (C.Bradford).

Green Bay Packers at 6:36

1-10-GB 48 (6:36) GB 7-Hundley now at QB. A.Harris right guard to NE 42 for 10 yards (J.Morris).

PENALTY on GB-L.Taylor, Offensive Holding, 10 yards, enforced at 50.

1-18-GB 40 (6:11) A.Harris up the middle to GB 43 for 3 yards (J.Morris).

2-15-GB 43 (5:27) (Shotgun) B.Hundley sacked at GB 33 for -10 yards (R.Johnson).

3-25-GB 33 (4:48) (Shotgun) B.Hundley pass short middle to T.Montgomery to GB 48 for 15 yards (R.McClain; J.Richards).

4-10-GB 48 (4:17) (Punt formation) PENALTY on NE, Defensive 12 On-field, 5 yards, enforced at GB 48 - No Play.

4-5-NE 47 (4:09) T.Masthay punts 32 yards to NE 15, Center-B.Goode, fair catch by C.Harper.

New England Patriots at 4:01

| 1-10-NE 15 (4:01) T.Creecy up the middle to NE 15 for no gain (M.Pennel). |
|---|
|---|

2-10-NE 15 (3:28) (Shotgun) J.Garoppolo pass short left to B.Gibson to NE 21 for 6 yards (Q.Rollins; J.Rasco).

3-4-NE 21 (2:49) (Shotgun) J.Garoppolo pass short middle to B.Gibson to NE 28 for 7 yards (C.Banjo).

(2:13) J.Garoppolo pass short right to J.White to NE 41 for 13 yards (J.Fanor). 1-10-NE 28

1-10-NE 41 (1:38) (Shotgun) J.Garoppolo pass short middle to J.White to NE 46 for 5 yards (J.Vaughters).

2-5-NE 46 (1:00) J.Garoppolo pass incomplete short right to J.Boyce.

(:54) (Shotgun) J.Garoppolo sacked at NE 36 for -10 yards (D.Jones). 3-5-NE 46

Penalty on NE-C.Fleming, Offensive Holding, declined.

4-15-NE 36 (:50) R.Allen punts 51 yards to GB 13, Center-J.Cardona. T.Montgomery to GB 13 for no gain (D.Harmon).

Green Bay Packers at 0:40

1-10-GB 13 (:40) B.Hundley pass incomplete short right to T.Montgomery.

2-10-GB 13 (:31) J.Crockett left guard to GB 13 for no gain (C.Gordon).

| END OF QUARTER | 1 ime | r | irst D | owns | | Efficiencies | | |
|----------------------|-------|-------|--------|------|---|--------------|--------|--------|
| | Score | Poss | R | P | X | T | 3 Down | 4 Down |
| Green Bay Packers | 15 | 4:02 | 1 | 0 | 0 | 1 | 0/1 | 0/0 |
| New England Patriots | 11 | 10:58 | 2 | 4 | 0 | 6 | 3/5 | 0/1 |

Fourth Quarter Play By Play 8/13/2015 Green Bay Packers continued. 3-10-GB 13 (15:00) (Shotgun) B.Hundley pass incomplete deep right to T.Montgomery. Timeout #1 by GB at 14:51. 4-10-GB 13 (14:51) T.Masthay punts 35 yards to GB 48, Center-B.Goode, out of bounds. PENALTY on NE-D.Harmon, Personal Foul, 15 yards, enforced at GB 48. New England Patriots at 14:43 1-10-NE 37 (14:43) J.Garoppolo pass short middle to C.Harper to GB 48 for 15 yards (J.Thomas). P14 1-10-GB 48 (14:13) J.White right guard to GB 46 for 2 yards (J.Vaughters). 2-8-GB 46 (13:44) J.Garoppolo pass short right to E.Kettani to GB 45 for 1 yard (J.Thomas). GB-K.Sebetic was injured during the play. 3-7-GB 45 (13:06) J.White right end to GB 42 for 3 yards (J.Fanor; J.Ryan). 4-4-GB 42 (12:30) (Shotgun) J.Garoppolo scrambles up the middle to GB 38 for 4 yards (C.Banjo; J.Ryan). Green Bay challenged the first down ruling, and the play was REVERSED. (Shotgun) J.Garoppolo scrambles up the middle to GB 39 for 3 yards (C.Banjo; J.Ryan). Green Bay Packers at 12:26 1-10-GB 39 (12:26) J.Kuhn up the middle to GB 35 for -4 yards (T.Wilson; J.Jean). 2-14-GB 35 (11:48) (Shotgun) B.Hundley pass short right to K.Backman to GB 39 for 4 yards (D.Swanson; C.Gordon). 3-10-GB 39 (11:06) (Shotgun) B.Hundley pass deep left to L.Pinkard pushed ob at NE 30 for 31 yards (J.Richards). P17 1-10-NE 30 (10:31) J.Crockett right end to NE 28 for 2 yards (D.Swanson). 2-8-NE 28 (9:57) J.Crockett left tackle to NE 26 for 2 yards (C.Gordon; G.Grissom). 3-6-NE 26 (9:12) (Shotgun) B.Hundley pass incomplete deep left to L.Pinkard. NE-R.Johnson was injured during the play. PENALTY on NE-C. Gordon, Roughing the Passer, 13 yards, enforced at NE 26 - No Play. X18 (9:07) (Shotgun) J.Crockett right guard to NE 13 for no gain (Z.Moore; D.Watson). 1-10-NE 13 2-10-NE 13 (8:32) J.Crockett up the middle to NE 10 for 3 yards (L.Fort; X.Dickson). 3-7-NE 10 (7:49) (Shotgun) B.Hundley pass short right to J.Crockett for 10 yards, TOUCHDOWN. P19 M.Crosby extra point is GOOD, Center-B.Goode, Holder-T.Masthay. GB 22 NE 11, 8 plays, 61 yards, 1 penalty, 4:44 drive, 7:18 elapsed M.Crosby kicks 68 yards from GB 35 to NE -3. C.Harper to NE 24 for 27 yards (H.Spears). New England Patriots at 7:42, (1st play from scrimmage 7:36) 1-10-NE 24 (7:36) (Shotgun) J.Garoppolo sacked at NE 18 for -6 yards (J.Rasco). 2-16-NE 18 (6:57) (Shotgun) J.Garoppolo pass short right to C.Harper to NE 19 for 1 yard (Q.Rollins). 3-15-NE 19 (6:21) (Shotgun) J.Garoppolo sacked at NE 12 for -7 yards (J.Ryan). 4-22-NE 12 (5:42) R.Allen punts 46 yards to GB 42, Center-J.Cardona, downed by NE-J.Jean. Green Bay Packers at 5:32 1-10-GB 42 (5:32) GB 6-Blanchard now at QB. J.Crockett right end to GB 45 for 3 yards (Z.Moore). 2-7-GB 45 (4:52) J.Crockett right tackle to GB 47 for 2 yards (A.Pataiali'i; D.Watson). 3-5-GB 47 (4:23) (Shotgun) M.Blanchard sacked at GB 32 for -15 yards (D.Watson). PENALTY on NE-[35d], Face Mask (15 Yards), 15 yards, enforced at GB 47 - No Play. X20 1-10-NE 38 (4:08) J.Crockett left end to NE 33 for 5 yards (A.Pataiali'i; N.Ebner). 2-5-NE 33 (3:29) (Shotgun) M.Blanchard pass short left to K.Backman pushed ob at NE 27 for 6 yards (T.Wilson). P2.1 (3:22) A.Harris up the middle to NE 21 for 6 yards (X.Dickson; D.Watson). 1-10-NE 27 2-4-NE 21 (2:49) M.Blanchard pass short left to E.Williams pushed ob at NE 16 for 5 yards (D.Harmon). P22 1-10-NE 16 (2:41) A.Harris right tackle to NE 14 for 2 yards (X.Dickson; Z.Moore). Two-Minute Warning 2-8-NE 14 (2:00) J.Crockett left guard to NE 8 for 6 yards (T.Wilson; D.Watson). 3-2-NE 8 (1:18) J.Crockett up the middle to NE 5 for 3 yards (C.Gordon; D.Harmon). R23 (:33) M.Blanchard kneels to NE 6 for -1 yards. 1-5-NE 5

| END OF QUARTER | Time | F | irst D | owns | | Efficiencies | | |
|----------------------|-------|-------|--------|------|---|---------------------|--------|--------|
| | Score | Poss | R | P | X | T | 3 Down | 4 Down |
| Green Bay Packers | 22 | 10:33 | 1 | 4 | 2 | 7 | 3/4 | 0/0 |
| New England Patriots | 11 | 4:27 | 0 | 1 | 0 | 1 | 0/2 | 0/1 |

Miscellaneous Statistics Report

Green Bay Packers vs New England Patriots 8/13/2015 at Gillette Stadium

Ten Longest Plays for Green Bay Packers

| Yards | Qtr | Play Start | Play Description |
|-------|-----|------------|--|
| 31 | 4 | 3-10-GB 39 | (11:06) (Shotgun) B.Hundley pass deep left to L.Pinkard pushed ob at NE 30 for 31 yards (J.Richards). |
| 26 | 2 | 4-1-NE 26 | (5:17) (Shotgun) S.Tolzien pass deep right to J.Janis for 26 yards, TOUCHDOWN. |
| 25 | 3 | 2-6-NE 25 | (12:21) A.Harris left end for 25 yards, TOUCHDOWN. |
| 22 | 1 | 2-10-GB 14 | (5:42) (Shotgun) A.Rodgers pass short right to J.Starks to GB 36 for 22 yards (D.Roberts). Penalty on NE-J.Sheard, Illegal Use of Hands, declined. |
| 18 | 2 | 3-21-GB 29 | (11:04) (Shotgun) S.Tolzien pass deep middle to R.Rodgers to GB 47 for 18 yards (J.Freeny). |
| 16 | 1 | 3-6-NE 24 | (1:37) (Shotgun) A.Rodgers pass short middle to R.Cobb to NE 8 for 16 yards (R.McClain; D.Harmon). |
| 16 | 2 | 3-1-GB 49 | (6:48) S.Tolzien pass short left to J.Perillo pushed ob at NE 35 for 16 yards (D.Harmon). |
| 15 | 1 | 3-3-GB 27 | (13:59) (Shotgun) A.Rodgers pass short left to J.Nelson to GB 42 for 15 yards (P.Chung). |
| 15 | 1 | 1-10-GB 42 | (13:32) (No Huddle) E.Lacy right guard to NE 43 for 15 yards (D.McCourty; D.Roberts). |
| 15 | 1 | 2-7-NE 20 | (11:15) (No Huddle) E.Lacy left guard to NE 5 for 15 yards (P.Chung; R.McClain). |

Ten Longest Plays for New England Patriots

| Yards | Qtr | Play Start | Play Description |
|-------|-----|------------|--|
| 55 | 2 | 1-10-NE 45 | (13:54) J.Gray right tackle for 55 yards, TOUCHDOWN. |
| 17 | 2 | 2-12-NE 16 | (9:48) (Shotgun) J.Garoppolo pass short left to J.White to NE 33 for 17 yards (A.Hubbard). GB-A.Hubbard was injured during |
| 17 | 2 | 2-10-NE 18 | (4:12) (Shotgun) J.Garoppolo pass short left to J.White to NE 35 for 17 yards (L.Gunter; J.Fanor). |
| 16 | 2 | 3-7-NE 29 | (14:29) (Shotgun) J.Garoppolo pass deep left to J.Boyce to NE 45 for 16 yards (H.Clinton-Dix). |
| 15 | 4 | 1-10-NE 37 | (14:43) J.Garoppolo pass short middle to C.Harper to GB 48 for 15 yards (J.Thomas). |
| 13 | 3 | 1-10-NE 28 | (2:13) J.Garoppolo pass short right to J.White to NE 41 for 13 yards (J.Fanor). |
| 10 | 1 | 1-10-NE 34 | (7:22) (Shotgun) T.Brady pass short right to B.Gibson to NE 44 for 10 yards (C.Hayward). |
| 9 | 2 | 1-10-GB 49 | (:53) (Shotgun) J.Garoppolo pass short left to J.Krause pushed ob at GB 40 for 9 yards (K.Sebetic). |
| 8 | 3 | 2-9-NE 38 | (9:37) (Shotgun) J.Garoppolo pass short left to C.Harper to NE 46 for 8 yards (J.Elliott; K.Sebetic). |
| 7 | 3 | 1-10-NE 11 | (12:09) (Shotqun) J.Garoppolo pass short left to C.Harper to NE 18 for 7 yards (L.Gunter). |

| Touchdown Sco | ring Information | Offense | Defense | Special Teams |
|---------------|----------------------|---------|---------|---------------|
| VISITOR | Green Bay Packers | 3 | 0 | 0 |
| HOME | New England Patriots | 1 | 0 | 0 |

Player Scoring Information

| Club | Player | TD | Rush TD | Rec K | O TD | Punt In | t TD | Fum TD | Misc TD | FG | ХP | 2Pt Rush | 2Pt Rec | Sfty | Points | |
|------|--------------|----|------------|-------|------|---------|------|-----------|------------|----|----|-------------|------------|------|--------|--|
| GB | A.Harris | 0 | 1 | 0 | 0 | 0 | 0 | 0 | 0 | 0 | 0 | 0 | 0 | 0 | 6 | |
| GB | J.Janis | 0 | 0 | 1 | 0 | 0 | 0 | 0 | 0 | 0 | 0 | 0 | 0 | 0 | 6 | |
| GB | J.Crockett | 0 | 0 | 1 | 0 | 0 | 0 | 0 | 0 | 0 | 0 | 0 | 0 | 0 | 6 | |
| GB | M.Crosby | 0 | 0 | 0 | 0 | 0 | 0 | 0 | 0 | 1 | 1 | 0 | 0 | 0 | 4 | |
| NE | J.Gray | 0 | 1 | 0 | 0 | 0 | 0 | 0 | 0 | 0 | 0 | 1 | 0 | 0 | 8 | |
| NE | S.Gostkowski | 0 | 0 | 0 | 0 | 0 | 0 | 0 | 0 | 1 | 0 | 0 | 0 | 0 | 3 | |

| Possession Detail | First H | alf | Second I | Half | Game | | | |
|-----------------------------|---------|------|----------|-------|---------|-------|--|--|
| | Visitor | Home | Visitor | Home | Visitor | Home | | |
| Largest Lead | 3 | 5 | 11 | 0 | 11 | 5 | | |
| Drives Leading | 1 | 1 | 4 | 1 | 5 | 2 | | |
| Time of Possession Leading | 1:44 | 2:31 | 13:48 | 2:00 | 15:32 | 4:31 | | |
| Largest Deficit | -5 | -3 | 0 | -11 | -5 | -11 | | |
| Drives Trailing | 2 | 3 | 1 | 4 | 3 | 7 | | |
| Time of Possession Trailing | 6:02 | 4:54 | 0:47 | 13:25 | 6:49 | 18:19 | | |
| Times Score Tied Up | | 0 | | 0 | | 0 | | |
| Lead Changes | | 4 | | 1 | | 5 | | |

Playtime Percentage

Percent of playtime per player on offense, defense and special teams

| | Gree | en Ba | <i>Perce</i> ay Pack | | olaytii | ne per pla | yer on | offense, defense and s | | | and Pat | riots | | | |
|--------------|------|-------|-------------------------|------|---------|------------|--------|------------------------|---------|----|---------|-------|-------|-----------|-------|
| | 0.0 | | ense | Defe | nse | Special | Teams | | | - | ense | | ense | Special ' | Teams |
| J Walker | G | 45 | 51% | Deic | 50 | 1 | | C Barker | G | | 100% | 50. | CHISC | 1 | 5% |
| M White | WR | 44 | 50% | | | 7 | | C Fleming | T | 60 | 95% | | | 1 | 5% |
| J Vujnovich | T | 43 | 49% | | | 1 | | D Andrews | C | 56 | 89% | | | • | 370 |
| T Montgomery | WR | 34 | 39% | | | 10 | | J Garoppolo | QB | 56 | 89% | | | | |
| L Taylor | G | 34 | 39% | | | 1 | | S Mason | QБ G | 53 | 84% | | | 3 | 16% |
| J Tretter | С | 34 | 39% | | | 1 | | T Jackson | G | 49 | 78% | | | 1 | 5% |
| D Barclay | T | 34 | 39% | | | 1 | | B Gibson | WR | 47 | 75% | | | 1 | 370 |
| D Bakhtiari | T | 33 | 38% | | | 1 | | J White | RB | 44 | 70% | | | 3 | 16% |
| J Sitton | G | 33 | 38% | | | 1 | | J Boyce | WR | 43 | 68% | | | 3 | 16% |
| T Lang | G | 33 | 38% | | | 1 | | J Krause | | | | | | 3 | 10% |
| B Bulaga | T | 33 | 38% | | | 1 | 5% | | WR | 42 | 67% | | | | |
| R Cobb | WR | 33 | 38% | | | - | 370 | J Mundine | TE | 37 | 59% | | 40/ | _ | 260/ |
| C Linsley | С | 33 | 38% | | | | | C Harper | WR | 27 | 43% | 1 | 1% | 5 | 26% |
| D Adams | WR | 33 | 38% | | | | | J Kline | G | 25 | 40% | | | 4 | 21% |
| A Rodgers | QB | 33 | 38% | | | | | J Gray | RB – | 18 | 29% | | | | |
| J Nelson | WR | 32 | | | | | | J Devey | T | 16 | 25% | | | 1 | 5% |
| J Janis | WR | | 35% | | | 10 | 53% | E Kettani | FB | 10 | 16% | | | 9 | 47% |
| S Tolzien | QB | 27 | 31% | | | 10 | 33 70 | M Hoomanawanui | TE | 9 | 14% | | | 3 | 16% |
| R Rodgers | TE | 22 | | | | 5 | 26% | L Stokes | TE | 9 | 14% | | | | |
| A Harris | RB | 20 | 23% | | | 3 | 16% | T Brady | QB | 7 | 11% | | | | |
| F Ebbele | T | 20 | 23% | | | 1 | 5% | D Amendola | WR | 7 | 11% | | | | |
| M Rotheram | G | 20 | 23% | | | 1 | 5% | J Develin | FB | 5 | 8% | | | 3 | 16% |
| A Phillips | С | 20 | 23% | | | - | 370 | Z D'Orazio | WR | 3 | 5% | | | 8 | 42% |
| G Gerhart | С | 20 | 23% | | | | | R Groy | G | 3 | 5% | | | | |
| J Crockett | RB | 19 | 22% | | | | | M Asper | Т | 3 | 5% | | | | |
| J Hunt | WR | 18 | 20% | | | 2 | 11% | T Creecy | RB | 1 | 2% | | | | |
| A Quarless | TE | 18 | 20% | | | _ | | R McClain | СВ | | | 66 | 75% | 2 | 11% |
| J Starks | RB | | 19% | | | 5 | 26% | G Grissom | DE | | | 65 | 74% | 14 | 74% |
| L Pinkard | WR | | 18% | | | 7 | 37% | J Freeny | LB | | | 56 | 64% | | |
| B Hundley | QB | 16 | 18% | | | | | B Fletcher | СВ | | | 53 | 60% | 3 | 16% |
| J Perillo | TE | 16 | 18% | | | | | D Harmon | FS | | | 52 | 59% | 9 | 47% |
| E Lacy | RB | 16 | 18% | | | | | L Ryan | СВ | | | 52 | 59% | | |
| R Neal | RB | 15 | 17% | | | 1 | 5% | T Wilson | SS | | | 48 | 55% | | |
| K Backman | TE | | 16% | | | 1 | 5% | J Richards | DB | | | 45 | 51% | 12 | 63% |
| A Ripkowski | RB | | 12% | | | 12 | 63% | J Morris | LB | | | 41 | 47% | 8 | 42% |
| M Blanchard | QB | | 12% | | | | | Z Moore | DE | | | 38 | 43% | 2 | 11% |
| J Kuhn | FB | 10 | 11% | | | 5 | 26% | R Johnson | LB | | | 36 | 41% | 1 | 5% |
| E Williams | WR | 8 | 9% | | | 1 | 5% | D Easley | DE | | | 32 | 36% | 2 | 11% |
| M Henry | TE | 6 | 7% | | | 7 | 37% | M Brown | DT | | | 32 | 36% | | |
| H Spears | TE | 6 | 7% | | | 1 | 5% | X Dickson | DE | | | 29 | 33% | 18 | 95% |
| C Banjo | FS | 1 | 1% | 51 | 81% | 9 | 47% | A Pataiali'i | DT | | | 27 | 31% | 2 | 11% |
| J Elliott | LB | 1 | 1% | | 57% | 7 | 37% | D Watson | LB | | | 26 | 30% | | |
| C Bradford | LB | 1 | 1% | | 56% | 10 | 53% | A Johnson | DT | | | 26 | 30% | | |
| N Palmer | LB | 1 | 1% | | 25% | 5 | 26% | D Roberts | DB | | | 23 | 26% | 3 | 16% |
| M Hyde | FS | 1 | 1% | | 19% | 1 | 5% | N Ebner | FS | | | 23 | 26% | 2 | 11% |
| , | | - | - / 0 | | | - | 3,0 | | | | | | | | |

| T Masthay | Р | 1 | 1% | | | 5 | 26% | J Sheard | LB | 23 | 26% | | |
|---------------|----|---|----|----|-----|----|-----|--------------|----|----|-----|----|-----|
| B Goode | LS | 1 | 1% | | | 5 | 26% | D Swanson | DB | 21 | 24% | 10 | 53% |
| L Gunter | СВ | | | 49 | 78% | 9 | 47% | L Fort | LB | 18 | 20% | 12 | 63% |
| Q Rollins | DB | | | 49 | 78% | 7 | 37% | R Ninkovich | DE | 16 | 18% | | |
| J Fanor | DB | | | 45 | 71% | 12 | 63% | J Jean | WR | 15 | 17% | 18 | 95% |
| J Ryan | LB | | | 45 | 71% | 8 | 42% | M Butler | СВ | 15 | 17% | | |
| K Sebetic | DB | | | 31 | 49% | 3 | 16% | P Chung | FS | 15 | 17% | | |
| A Hubbard | LB | | | 30 | 48% | 5 | 26% | C Jones | DE | 15 | 17% | | |
| M Pennel | NT | | | 30 | 48% | 2 | 11% | D McCourty | SS | 15 | 17% | | |
| D Jones | DE | | | 30 | 48% | 2 | | J Collins | LB | 15 | 17% | | |
| B Gaston | DT | | | 26 | 41% | 1 | 5% | C Gordon | LB | 14 | 16% | 13 | 68% |
| J Rasco | LB | | | 25 | 40% | | | T Flowers | DE | 14 | 16% | | |
| K Thornton | DT | | | 20 | 32% | 1 | 5% | B King | S | 1 | 1% | 17 | 89% |
| J Vaughters | LB | | | 16 | 25% | 6 | 32% | J Cardona | LS | | | 7 | 37% |
| A Mulumba | LB | | | 16 | 25% | 1 | 5% | R Allen | Р | | | 7 | 37% |
| J Thomas | LB | | | 15 | 24% | 9 | 47% | S Gostkowski | K | | | 3 | 16% |
| H Clinton-Dix | FS | | | 14 | 22% | | | | | | | | |
| S Barrington | LB | | | 13 | 21% | | | | | | | | |
| M Burnett | SS | | | 13 | 21% | | | | | | | | |
| J Boyd | DE | | | 12 | 19% | 3 | 16% | | | | | | |
| C Hayward | CB | | | 12 | 19% | 1 | 5% | | | | | | |
| S Shields | CB | | | 12 | 19% | | | | | | | | |
| B Raji | DT | | | 11 | 17% | 1 | 5% | | | | | | |
| R White | DB | | | 10 | 16% | | | | | | | | |
| C Ringo | DT | | | 10 | 16% | | | | | | | | |
| L Hooks | DT | | | 6 | 10% | | | | | | | | |
| J Peppers | LB | | | 3 | 5% | | | | | | | | |
| M Crosby | K | | | | | 7 | 37% | | | | | | |
| J Francis | LB | | | | | 1 | 5% | | | | | | |
| | | | | | | | | | | | | | |