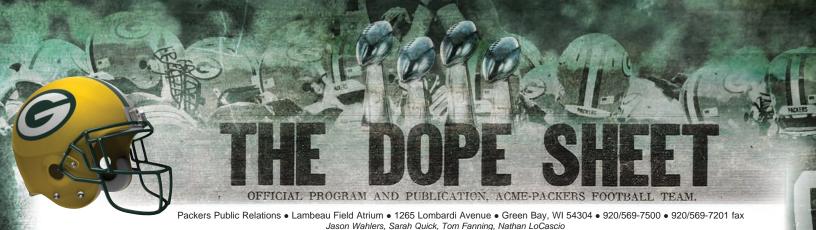
PACKERS

WEEKLY MEDIA INFORMATION PACKET



GREEN BAY PACKERS VS CAROLINA PANTHERS

Sunday, December 17, 2017 @ 12:00 p.m. CST • Bank of America Stadium



VOL. XIX; NO. 21

GREEN BAY (7-6) AT CAROLINA (9-4)

Sunday, Dec. 17 ● Bank of America Stadium ● 12 p.m. CST

PACKERS FACE ROAD TEST AT THE PANTHERS

The Green Bay Packers travel to Charlotte to take on the Carolina Panthers. It will be the third time the two teams have met in the last four seasons.

- ►The Packers are 9-5 overall against Carolina (including playoffs), with wins in six of the last nine.
- ►This is the first December game in Carolina for the Packers since 1997, a 31-10 win by Green Bay.
- ► Either Green Bay (2014, 2016) or Carolina (2015) has made it to the NFC Championship each of the last three seasons.
- ►The Packers have scored 29-plus points in each of the last six games against the Panthers.
- ▶Three of the last four matchups between Green Bay and Carolina have been decided by eight points or less.
- ▶The first time the two teams played was in the NFC Championship on Jan. 12, 1997 in Green Bay. The Packers beat a Carolina team, 31-13, that was led by current Green Bay defensive coordinator Dom Capers.
- ▶It is the second game of a run of three road games in four weeks, the first time since 2009 that Green Bay will finish the regular season with three of the final four games taking place on the road.
- ▶The Packers are above .500 after Week 14 for the ninth time in 12 seasons under Head Coach **Mike McCarthy**, including for the fourth consecutive season. Green Bay has not been below .500 at this point in the season since 2008.
- ► Next week, Green Bay returns to Lambeau Field for the final regular season home game. The Packers will host the Minnesota Vikings in primetime on Saturday, marking the first time Green Bay has played a Saturday game in back-to-back seasons since 1994-95.

GREEN BAY IN DECEMBER

Dating back to 2014, Green Bay has won 12 of the 14 games it has played in December, including six in a row. It is the longest December winning streak for the Packers since 2006-07. Green Bay's 12 December wins since 2014 and .857 winning percentage both rank **No. 2 in the NFL** over that span behind the Pittsburgh Steelers (13-1, .929).

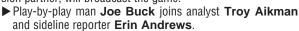
- ► The Packers join Pittsburgh as the only teams in the NFL to be undefeated in December last season and this season.
- ► Green Bay is **tied for No. 8 in the NFL** in points per game (26.5) in December this season. Dating back to 2016, the Packers have averaged 30.0 points per game in December, **No. 2 in the NFL** behind the Baltimore Ravens (32.8).
- ► Since 2016, Green Bay ranks **No. 3 in the NFL** in point differential (plus-64) in December (New England, plus-87 / Atlanta, plus-70).
- ► Under McCarthy, the Packers are 35-13 (.729) in the month of December, No. 2 in the NFL behind New England, 42-8 (.840).
- ► Green Bay is 22-3 (.880) at home in the month of December under McCarthy, No. 1 in the NFL since 2006.
- ▶ Nine times in the first 11 seasons under McCarthy (2006-16), including each of the last six, Green Bay won three-plus games and lost one or less in the month of December. The Packers are 2-0 this season.

REGULAR-SEASON WEEK 15

▶ Dating back to 2006, Green Bay is tied with Carolina (plus-37) for No. 2 in turnover margin in the month of December (New England, plus-41). At plus-two, the Packers are tied for No. 3 in the NFL so far this December.

WITH THE CALL

FOX Sports, now in its 24th season as an NFL network television partner, will broadcast the game.



- Milwaukee's WTMJ (620 AM), airing Green Bay games since November 1929, heads up the Packers Radio Network that is made up of 50 stations in five states. Wayne Larrivee (play-by-play) and two-time Packers Pro Bowler Larry McCarren (analyst) call the action. McCarren first joined the team's broadcasts in 1995 and enters his 23rd season calling Packers games. After originally being paired together in 1999, McCarren and Larrivee enter their 19th season of broadcasts together.
- ➤ Westwood One Sports will air the game on radio across the country. Ryan Radtke (play-by-play) and Derek Rackley (analyst) will call the action, with Scott Graham hosting the pregame and halftime shows.
- ► The broadcast is also available on Sirius Satellite Radio (WTMJ feed).
- ▶ DIRECTV subscribers can watch the game on Channel 710.

REGULAR SEASON			
Date	Opponent	Time (CT) TV	
Sun., Sept. 10	SEATTLE SEAHAWKS	W, 17-9 78,381	
Sun., Sept. 17	at Atlanta Falcons	L, 23-34 70,826	
Sun., Sept. 24	CINCINNATI BENGALS (Gold Pkg.)	W, 27-24 (OT) 78,323	
Thu., Sept. 28	CHICAGO BEARS	W, 35-14 78,362	
Sun., Oct. 8	at Dallas Cowboys	W, 35-31 93,329	
Sun., Oct. 15	at Minnesota Vikings	L, 10-23 66,848	
Sun., Oct. 22	NEW ORLEANS SAINTS	L, 17-26 78,380	
Sun., Oct. 29	BYE		
Mon., Nov. 6	DETROIT LIONS (Gold Pkg.)	L, 17-30 77,575	
Sun., Nov. 12	at Chicago Bears	W, 23-16 61,285	
Sun., Nov. 19	BALTIMORE RAVENS	L, 0-23 77,945	
Sun., Nov. 26	at Pittsburgh Steelers	L, 28-31 62,147	
Sun., Dec. 3	TAMPA BAY BUCCANEERS	W, 26-20 (OT) 77,684	
Sun., Dec. 10	at Cleveland Browns	W, 27-21 (OT) 67,431	
Sun., Dec. 17	at Carolina Panthers	12 p.m. FOX	
Sat., Dec. 23	MINNESOTA VIKINGS	7:30 p.m. NBC	
Sun., Dec. 31	at Detroit Lions	*12 p.m. FOX	
*—Start time an	nd broadcast may shift due to N	FL flexible scheduling	

NFL POSTSEASON DATES

	, – – – – – – – – – – – – – – – – – – –
Jan. 6-7	AFC and NFC Wild Card Playoffs
Jan. 13-14	AFC and NFC Divisional Playoffs
Jan. 21	AFC and NFC Championship Games
Jan. 28	Pro Bowl, Camping World Stadium, Orlando, Fla.
Feb. 4	Super Bowl LII. U.S. Bank Stadium, Minneapolis



ODDS AND ENDS

- ▶QB Brett Hundley has registered a passer rating of 110-plus in all three of his road starts this season (110.8 at Chicago, 134.3 at Pittsburgh, 111.2 at Cleveland). He is tied for the third-most road games with a 110.0 passer rating this season (KC Alex Smith, five / MIN Case Keenum, four).
- ► Hundley tied **Aaron Rodgers** (2009) for the second-most consecutive road starts with a passer rating of 110-plus (Rodgers, six in 2011) in franchise history.
- ► Hundley tied Matt Flynn (three) for the second-most games with a 100plus passer rating by a quarterback in his first seven starts for Green Bay (Aaron Rodgers, five) among quarterbacks who made their first start for the Packers since 1960.
- ► Hundley is one of three NFL quarterbacks to register at least three games with a passer rating of 110-plus since Week 10 (NE Tom Brady, three / MIN Case Keenum, three).
- ► Hundley was the first NFL quarterback since Atlanta Falcons QB Matt Ryan vs. Carolina on Oct. 2, 2016, to have three touchdown passes of 35-plus yards in a game (Week 12 at Pittsburgh).
- ► Hundley ranks **No. 2 among NFL quarterbacks** in yards per carry (7.39) this season (min. 20 att.).
- ►With 18 sacks in the last five games, the Packers rank No. 2 in the NFL since Week 10 (Tennessee, 24).
- ► The Packers registered seven sacks in Week 13, the most by Green Bay since recording seven vs. Kansas City on Sept. 28, 2015.
- ► The Packers are **tied for No. 3 in the NFL** in opponent fumbles recovered (11) this season (Chicago and Tampa Bay, 12).
- ►WR **Trevor Davis** recorded a career-long 65-yard punt return to the Cleveland 25-yard line with under three minutes to play that set up a game-tying touchdown in Week 14.
- ▶ Davis posted a career-best (min. four returns) 30.3-yard average on four kickoff returns in Week 13. It was the highest average by a Packer (min. four returns) since DB Micah Hyde averaged 33.4 yards on five kick returns vs. Pittsburgh on Dec. 22, 2013.
- ▶DE Dean Lowry returned a fumble 62 yards for a touchdown in Week 13, marking the longest by a Packer since DE Keith McKenzie's 88-yard fumble return for a touchdown at Pittsburgh on Nov. 9, 1998.
- ▶ CB Damarious Randall recorded an interception in three consecutive games (Weeks 5-7), the first Packer to do so since CB Casey Hayward in 2012 (Weeks 5-7). A fumble recovery vs. Detroit marked his fourth consecutive game with a turnover.
- ▶ Randall has four interceptions on the season, surpassing his career high set in 2015 and 2016. Randall joins Ace Loomis (1951-53), Bobby Dillon (1952-54), Val Joe Walker (1953-55), Ken Ellis (1970-72) and Tim Lewis (1983-85) as the only Packers (since 1940) with three-plus INTs in each of their first three seasons in the NFL.
- ▶ Randall is **tied for No. 6 in the NFL** with four interceptions.
- ►LB Blake Martinez has registered 10-plus tackles in seven games this season (12 vs. Cincinnati, 13 at Dallas, 14 at Minnesota, 15 vs. New Orleans, 12 vs. Detroit, career-high 17 at Pittsburgh, 10 vs. Tampa Bay). Martinez also recorded an interception and recovered a fumble in Week 12 against the Steelers.
- ▶ The Packers held their opponent to less than 65 yards rushing in three straight games (Weeks 9-11). It marked just the sixth time since the 1970 AFL-NFL merger that Green Bay limited its opponent to less than 65 rushing yards in at least three consecutive games.

STATS OF THE WEEK

- ► Green Bay has won three games in overtime (Weeks 3, 13 and 14) this season, the most by the Packers in a single season in franchise history.
- ► The Packers registered overtime wins in back-to-back games (Weeks 13-14) for the first time in team history.
- ►For the first time in team history, the Packers have recorded three comeback wins from 14-plus points down in a single season, according to the Elias Sports Bureau.
- ▶In the Week 14 victory at Cleveland, QB **Brett Hundley** completed 35 of 46 passes for 265 yards, three touchdowns, zero interceptions and a passer rating of 111.2. His completion percentage of 76.1 was the best single-game mark in team history among quarterbacks with 35-plus completions.
- ►In three road starts this season, Hundley has recorded a passer rating of 117.3 by completing 70 of 97 passes (72.2 pct.) for 722 yards (240.7 avg.), seven touchdowns and zero interceptions.
- ►WR Davante Adams recorded 10 receptions in second half/OT in Week 14, the most by a player in the NFL this season in second half/OT and the most in second half/OT by a Packer since STATS began recording in 1991.
- ►In Week 9, Green Bay held Detroit to 64 yards on 33 carries (1.9 avg.), marking just the fourth time since the merger that the Packers allowed 65 or fewer rushing yards on 30-plus attempts by an opponent: 11/5/78, at Philadelphia, 30-51 (1.7 avg.) / 10/22/78, at Minnesota, 32-60 (1.9 avg.) / 10/5/09, at Minnesota, 30-63 (2.1 avg.).
- ► The Packers have scored touchdowns 10 times on 10-play drives this season, No. 3 in the NFL:

<u>Team</u>	TDs On 10-Play Drives
1t. Dallas	12
1t. Denver	12
3. Green Bay	10
4t. Atlanta	9
4t. Carolina	9
4t. Philadelphia	9
4t. Tampa Bay	9
8t. Seven teams	8

► In the previous nine seasons (2008-16), the Packers ranked in the top 10 in touchdowns on 10-play drives six times:

	TDs On	
<u>Year</u>	10-Play Drives	Rank
2016	15	3t
2015	13	6t
2014	11	13t
2013	10	16t
2012	14	5t
2011	15	2t
2010	10	7t
2009	7	16t
2008	14	5t



Two years after he co-founded the Packers with Curly Lambeau, George Calhoun began writing a piece called The Dope Sheet, which served as the official press release from 1921-24.



ON THE ROAD

The Packers take to the road for the sixth time in the 2017 regular season, looking to improve on their 3-3 record away from Lambeau Field.

- ► Dating back to last season, Green Bay has won six of its past nine regular-season away games.
- ► With a 4-4 road record during the 2016 regular season, Green Bay finished with at least a .500 record away from Lambeau Field for the ninth time in the first 11 seasons under Head Coach Mike McCarthy.

Season	Road Record	Pct.
2016	4-4	.500
2015	5-3	.625
2014	4-4	.500
2013	4-4	.500
2012	4-4	.500
2011	7-1	.500
2010	3-5	.375
2009	5-3	.625
2008	2-6	.250
2007	6-2	.750
2006	5-3	.625

► Green Bay is 52-42 in regular-season away games during the McCarthy era. Its .553 road winning percentage since 2006 is No. 2 in the NFC and No. 4 in the NFL over that span:

<u>Team</u>	Road Record (Since 2006)	Pct.
1. New England	69-26	.726
2. Dallas	55-39	.585
3. Pittsburgh	53-42	.558
4. Green Bay	52-42	.553
5. Philadelphia	51-43-1	.542
6. Indianapolis	51-44	.537

- ►The Packers have won five-plus regular-season road games five times since 2006.
- ►The Packers have scored 23-plus points in five of six road games this season.
- ► Green Bay's five road games of 23-plus points is **tied for No. 1 in the NFL** this season:

Road Games With				
<u>Team</u>	23-Plus Points (2017)			
1t. Green Bay	5			
1t. Detroit	5			
1t. Kansas City	5			
1t. New England	5			
1t. Los Angeles Rams	5			
1t. Philadelphia	5			
7t. Six teams	4			

- ► WR Davante Adams has 13 receiving touchdowns in the past 14 road games. He has recorded at least one receiving touchdown in each of the past seven road contests, tying WR Donald Driver (seven games, 2006-07) for the most consecutive regular-season road games with a TD catch in franchise history (according to the Elias Sports Bureau).
- ► Adams ranks No. 1 in the NFL with 13 receiving touchdowns in regular-season away games since 2016 (three players with nine).

▶ Dating back to 2006, the Packers rank **No. 3 in the NFL** in points per game on the road:

Team Points Per Gar	me On The Road (Since 2006)
1. New England	29.0
2. New Orleans	25.6
3. Green Bay	25.0
4. Philadelphia	24.6
5. Los Angeles Chargers	24.3

► Green Bay ranks **No. 9 in the NFL** this season in points per game on the road (24.3 avg.). In the first 11 seasons under McCarthy (2006-16), the Packers finished the season ranked in the top 10 in points per game as the away team eight times, including five finishes in the top five:

Season	Points Per Game On The Road	Rank
2016	26.3	6
2015	22.8	11t
2014	21.0	17
2013	26.8	5t
2012	25.0	8
2011	29.9	2
2010	18.0	22
2009	30.3	2
2008	25.1	5
2007	26.8	4
2006	23.4	9

► Green Bay has registered multiple takeaways in four of five road games this season, tied for No. 3 in the NFL:

Road Games With Team Multiple Takeaways (2017)			
	Multiple Takeaways (2017)		
1t. Jacksonville	5		
1t. Los Angeles Charge	rs 5		
3t. Green Bay, four of	others 4		

- ►The Packers defense has registered six interceptions in road games this season, tied for No. 7 in the NFL.
- ►The Packers defense ranks at or near the top of the NFL in interceptions and sacks on the road since 2006:

<u>Player</u>	Interceptions On The Road (Since 2006)		
1. Green E	Bay	115	
2. Arizona		105	
3t. New Yor	k Giants	103	
3t. Philadelp	hia	103	
5t. Baltimore	е	96	
5t. Kansas C	City	96	
5t. New Eng	land	96	

<u>Player</u> 1. Pittsburgh	Sacks On	The Road (Sin 238	ce 2006)
2. Dallas		236	
3t. Green Bay		234	
3t. Los Angeles Chargers		234	
3t. New England		234	



IN THE CONFERENCE

The Packers have established themselves as one of the best teams in the NFC.

- ► In Week 13, Green Bay won its 200th regular-season game against the NFC since 1992, the most in the league over that time span (Dallas and Philadelphia, 176).
- Green Bay has won 10 of its last 14 regular-season games against NFC opponents.
- ► Under Head Coach **Mike McCarthy**, Green Bay tallied a winning record against NFC opponents in 10 of his first 11 seasons (2006-16):

<u>Season</u>	Record Against NFC Teams
2017	5-4
2016	8-4
2015	7-5
2014	9-3
2013	6-5-1
2012	8-4
2011	12-0
2010	8-4
2009	9-3
2008	5-7
2007	9-3
2006	7-5

► Dating back to 2006, Green Bay ranks No. 1 in the NFC in intraconference games:

<u>Team</u>	NFC vs. NFC Winning Pct.
1. Green Bay	.663 (93-47-1)
2. New Orleans	.599 (85-57)
3. Seattle	.578 (81-59-1)
4. Dallas	.563 (80-62)
5. Atlanta	.553 (78-63)
6. Philadelphia	.549 (78-64)
7t. Carolina/Minnesota	.532 (75-66)

► The Packers rank No. 1 in the NFC in point differential in intraconference games since 2006:

	Point Differential	
<u>Team</u>	vs. NFC Teams (Since 2006)	
1. Green Bay	plus-745	
2. New Orleans	plus-604	
3. Seattle	plus-500	
4. Philadelphia	plus-446	
5. Dallas	plus-237	

► Green Bay ranks No. 2 in the NFC and No. 3 in the NFL in points per game against NFC opponents since 2006:

<u>Team</u>	Points Per Game Vs. NFC
1. New England	29.9
2. New Orleans	27.6
3. Green Bay	26.4
4. Los Angeles Chargers	25.9
5. Indianapolis	25.7
6. Pittsburgh	25.5

- ► The Packers have scored 20-plus points in five games against NFC opponents this season, winning four of those contests.
- ▶ Dating back to 2008 when he entered the NFL, WR **Jordy Nelson** (51) ranks **No. 2 among active players** in touchdown receptions against NFC opponents:

<u>Player</u>	TD Receptions Against NFC Teams (Since 2008)
1. Larry Fitzgerald, ARI	57
2. Jordy Nelson, GB	51
3. Dez Bryant, DAL	49
4. Jimmy Graham, NO/SEA	45
5. Vernon Davis, SF/DEN/W	AS 41

▶ Dating back to 1970, Nelson ranks No. 2 among Packers in touchdown receptions against NFC teams:

Packers Player	TD Receptions Against NFC Teams (Since 1970)
1. Sterling Sharpe, 1988-94	53
2. Jordy Nelson, 2008-14,	2016-pres. 51
3. Donald Driver, 1999-2012	42
4. Greg Jennings, 2006-12	41
5. Antonio Freeman, 1995-200 ⁻	1, 2003 37

► Nelson ranks in the top five among Green Bay players in receptions and receiving yards against NFC opponents since 1970:

	Receptions Against
Packers Player	NFC Teams (Since 1970)
1. Donald Driver, 1999-2012	556
2. Sterling Sharpe, 1988-94	479
3. James Lofton, 1978-86	404
4. Jordy Nelson, 2008-14,	2016-pres. 399
5. Greg Jennings, 2006-12	333

	Receiving Yards Against	
Packers Player	NFC Teams (Since 1970)	
1. Donald Driver, 1999-2012	7,380	
2. James Lofton, 1978-86	7,211	
3. Sterling Sharpe, 1988-94	6,614	
4. Jordy Nelson, 2008-14, 2016-pres. 5,810		
5. Greg Jennings, 2006-12	5,058	

- ▶ While LB Clay Matthews not only passed DE Kabeer Gbaja-Biamila for the franchise sack record earliest this season, his 59 career sacks against NFC teams eclipsed Gbaja-Biamila (56.5) for the most by a Green Bay player since 1982.
- ► WR Davante Adams is tied for No. 4 in the NFL with six receiving touchdowns against NFC teams this season.
- ► CB Damarious Randall is tied for No. 2 in the league with three interceptions against NFC teams this season.
- ▶ DT Kenny Clark has two forced fumbles this season against NFC teams, tied for No. 4 in the NFL.



TURNOVERS

A big factor in winning football games is turnovers, protecting the ball on offense and taking it away on defense. Under Head Coach **Mike McCarthy**, the Packers rank **No. 2** in the NFL in turnover margin since 2006 (according to pro-football-reference.com):

<u>Team</u> 1. New England	Turnover Margin (Since 2006)
2. Green Bay	+107
3t. Atlanta	+42
3t. Baltimore 3t. Seattle	+42 +42

- ▶Green Bay has won or been even in the turnover battle in 10 games this season, tied for No. 2 in the NFL. The Packers are 7-3 in those contests.
- ▶The Packers are **tied for No. 6** in **the NFL** in turnover margin this season (plus-seven). From 2006-16, Green Bay finished in the top-10 in the NFL in turnover margin nine times, including in the top five four times:

<u>Season</u>	Turnover Margin	Rank
2016	+8	6
2015	+5	10t
2014	+14	1
2013	-3	19
2012	+7	10
2011	+24	2
2010	+10	4
2009	+24	1
2008	+7	6
2007	+4	10t
2006	0	17t

- ►The Packers have registered a takeaway in 12 of 13 games this season, including each of the last 11, which is the longest active streak in the NFI
- ► Green Bay is **tied for No. 1 in the NFL** in games with at least one takeaway this season:

	Games With At Least
<u>Team</u>	One Takeaway (2017)
1t. Green Bay	12
1t. Seattle	12
3t. Seven teams	11

▶The Packers are **tied for No. 6 in the NFL** in takeaways this season:

<u>Team</u>	Takeaways (2017)
1. Jacksonville	30
2. Baltimore	29
3t. Detroit	24
3t. Philadelphia	24
3t. Tampa Bay	24
6t. Green Bay	22
6t. Los Angeles Chargers	22
6t. Los Angeles Rams	22

- ►The Packers have turned the ball over one time in the last three games and are tied with the Baltimore Ravens and Los Angeles Chargers for the fewest giveaways since Week 12.
- ► Green Bay has four zero-giveaway games in the last six weeks.

GRINDING GROUND GAME

Due to injuries, the Packers have used multiple backs in a ground attack that has improved as the season has gone on. Green Bay is one of seven teams to have multiple players with 380-plus yards rushing and multiple rushing touchdowns this season (**Aaron Jones**, 388 yards, four rushing TDs / **Jamaal Williams**, 386 yards, four rushing TDs).

- ► The Packers are the only team in the NFL to have two rookie running backs each gain 300-plus rushing yards this season. Jones and Williams rank No. 7-8 in rushing yards among rookie RBs in 2017.
- ► For the first time since 1933 (Buckets Goldenberg and Bob Monnett), Green Bay has two rookie running backs with three-plus touchdowns each.
- ► This is the first time since 1985 that the Packers have had three different running backs (Williams, six / Jones, four / Ty Montgomery, four) with four-plus touchdowns in a season (Jessie Clark, Gerry Ellis, Eddie Lee Ivery).
- ▶ Green Bay is **tied for No. 5 in the NFL** in rushing TDs this season:

<u>Team</u>	Rushing Touchdowns (2017)
1. New Orleans	19
2. Tennessee	17
3. Dallas	16
4. Carolina	14
5t. Green Bay, thre	e others 13

- ▶Green Bay has four 160-yard rushing games this season, tied for No. 6 in the NFL. Over the last 14 seasons (2004-17), the only season the Packers have had more 160-yard rushing games was in 2013 (six).
- ▶ Over the last four games (Weeks 11-14), Williams made the first four starts of his career and ranks No. 3 among running backs in yards from scrimmage over that span:

Running Back	Scrimmage Yards (Wks 11-14)
1. Le'Veon Bell, PIT	593
2. Alvin Kamara, NO	477
3. Jamaal Williams,	GB 471

- ► Williams is the first Green Bay rookie to have three consecutive games with 115-plus yards from scrimmage (Weeks 12-14) since Billy Howton in 1952
- ▶ Williams recorded a rushing touchdown in three consecutive games (Weeks 12-14), the longest streak of rushing touchdowns by a Green Bay player since RB Eddie Lacy recorded a rushing touchdown in three consecutive games in 2014 (Weeks 14-16), according to pro-footballreference.com.
- ► Williams has five touchdowns (three rushing, two receiving) over the last three games, tied for No. 1 among RBs over that span:

Running Back	Touchdowns (Wks 12-14)
1t. Jamaal Williams, G	iB 5
1t. Jonathan Stewart, CAR	5
3t. Six players	4

- ►Williams is the first Packers rookie since Gerry Ellis in 1980 with fiveplus touchdowns over three-game span.
- ▶ Williams and New Orleans RB Alvin Kamara are the **only rookie running backs** to have two games with both a rushing and receiving touchdown this season. Williams is the only rookie in franchise history to have two games with both a rushing and receiving touchdown (according to the Elias Sports Bureau).
- ▶ QB Brett Hundley became the first quarterback in team history (since 1940) to register a rushing touchdown in both of his first two career starts with the Packers (according to the Elias Sports Bureau).
- ► In Week 7, Jones reached 131 yards in 17 carries (7.7 avg.), the fewest number of carries needed by a Green Bay rookie in a 125-yard rushing game.
- ▶Jones is **tied for No. 3 in the NFL** with two 125-yard rushing games this season (CHI Jordan Howard, four / PIT Le'Veon Bell, three).
- ▶ Jones joined RBs Eddie Lacy and John Brockington in a tie for the most 125-yard rushing games in a season by a Green Bay rookie.



AT THE HELM

Having led Green Bay to the playoffs in nine of his first 11 seasons as head coach, **Mike McCarthy** is joined by Vince Lombardi and Mike Holmgren as the only coaches to guide the Packers to a Super Bowl win with a victory over Pittsburgh in Super Bowl XLV.

- ► McCarthy guided the Packers to a franchise-record fourth consecutive division title in 2014. In his 11 seasons, he has won six division titles, tying Lombardi for the second most in franchise history.
- ►With a win at Tampa Bay in Week 16 of the 2014 season, McCarthy passed Lombardi for the No. 2 spot in team history as far as overall victories:

Coach 1. Curly Lambeau, 1921-49 2. Mike McCarthy, 2006-17 3. Vince Lombardi, 1959-67	Overall Wins 212 131 98
4. Mike Holmgren, 1992-98	84

- ►The 131 overall wins are the most in the NFC and the second most in the NFL since 2006 (New England, 161).
- ▶ In Week 6, McCarthy recorded his 200th career game as a head coach (including the postseason), Having compiled 128 victories, he tied Bud Grant and Chuck Noll for the **sixth-most wins by a head coach** through 200 games: Don Shula, 149 / Joe Gibbs, 138 / George Halas, 134 / Tony Dungy, 130 / Curly Lambeau, 130.
- ► McCarthy reached 100 career wins (including playoffs) in just his 155th game. He was the fastest to reach 100 wins in the NFL since George Seifert in 1996 (132 games).
- ► McCarthy's 114 regular-season wins in his first 11 years as a head coach (2006-16) are **tied for No. 3 in NFL history**:

<u>Coach</u>	Wins In Fire	st 11 Regular	Seasons
1. Don Shula	, BAL/MIA	117	
2. Joe Gibbs,	WAS	115	
3t. Mike Mo	Carthy, GB	114	
3t. Tony Dun	gy, TB/IND	114	
3t. George Se	eifert, SF/CAR	114	

- ► McCarthy recorded his third regular season with 12-plus wins in 2014 (2007, 2011), passing Lambeau (1929, 1931), Lombardi (1962, 1966), Holmgren (1996-97) and Mike Sherman (2001-02) for the most by a coach in franchise history.
- ► McCarthy has guided the Packers to five seasons with 11-plus wins (2007, 2009, 2011-12, 2014), passing Lombardi (1961-63, 1966) and Holmgren (1995-98) for the most by a coach in franchise history.
- ► McCarthy's eight regular seasons with 10-plus wins are a **franchise record** (since 1921). Among current NFL head coaches, only Bill Belichick (17) and Andy Reid (11) have more 10-plus-win seasons.
- ►McCarthy is the only coach in franchise history to post three or more consecutive 10-win seasons twice in his career (2009-12, 2014-16).
- ► McCarthy joined Pittsburgh's Bill Cowher (2005) as the only Super Bowlwinning coaches to lead their respective teams to three road wins as the No. 6 seed in the postseason en route to a world title.
- ►Including playoffs, McCarthy has a 131-75-1 record since taking over as head coach in 2006, a .635 winning percentage that ranks No. 3 among current NFL head coaches (minimum 100 games):

Coach	Winning Pct.
1. Bill Belichick, CLE/NE	.683 (274-127)
2. Mike Tomlin, PIT	.652 (122-65)
3. Mike McCarthy, GB	.635 (131-75-1)

►McCarthy has coached in 207 games (including playoffs), No. 2 in team history behind Lambeau (339 from 1921-49).

▶In the Week 6 victory over the San Diego Chargers in 2015, McCarthy earned the 100th regular-season win of his career in just his 150th game, making him the seventh-fastest coach in NFL history and the fastest current NFL coach to reach the 100-win plateau:

Coach (Current)	Games Needed For 100 Regular-Season Wins
1. Mike McCarthy, GB	150
2. Andy Reid, PHI/KC	164
3. Bill Belichick, CLE/NE	177
4. John Fox, CAR/DEN	182

► Since McCarthy took over in 2006, the Packers rank No. 3 in the NFL in regular-season winning percentage:

<u>Team</u>	Winning Pct.
1. New England	.783 (148-41)
2. Pittsburgh	.646 (122-67)
3. Green Bay	.643 (121-67-1)

► Green Bay's seven 10-win regular seasons since 2009 are No. 2 in the NFL:

<u>Team</u>	10-Win Regular Seasons (Since 2009)
1. New England	9
2. Green Bay	7
3. Pittsburgh	6

WINNING WAYS

- ► The Packers are the only NFC team and one of two teams in the league (New England) to make the playoffs each of the past eight seasons (2009-16). Those eight appearances are more than the rest of the NFC North Division combined during that span (Minnesota-three / Detroit-three / Chicago-one).
- ► McCarthy became just the **fourth head coach in NFL history** to lead a single franchise to eight-plus consecutive playoff appearances:

Coach	<u>Years</u>
Tom Landry, DAL	1966-73 and 1975-83
Chuck Noll, PIT	1972-79
Mike McCarthy, GB	2009-16
Bill Belichick, NE	2009-16

- ►There are seven teams in the NFL with five-plus playoff appearances from 2009-16, with only two in the NFC (New England and Green Bay, eight / Cincinnati and Seattle, six / Baltimore, Denver, Indianapolis, five).
- ► With the victory over Dallas in the 2016 playoffs, McCarthy has led the Packers to 10 wins in the postseason, passing Vince Lombardi and Mike Holmgren for the **most in team history**:

Postseason Wins
10
9
9

► The 10 postseason wins since 2007 are **tied for No. 2 in the NFL** with Baltimore and Seattle (New England, 13). The rest of the NFC North has combined for two postseason wins over the last 10 seasons (Minnesota and Chicago).



THE DOPE ON THIS WEEK'S **OPPONENT:**

Packers vs. Panthers:

Regular season, all-time:

All-time, in Carolina:

5-3

Streaks: The teams have split

the last four meetings.

Last meeting, regular season:

Nov. 8, 2015, at Bank of America Stadium: Panthers won, 37-29

COACHES CAPSULES

Mike McCarthy: 131-75-1, .635 (incl. 10-8 postseason); 12th NFL season Ron Rivera: 65-49-1, .569, (incl. 3-3 postseason); 7th NFL season

Head to Head: McCarthy 2-1

vs. Opponent: McCarthy 3-2 vs. Panthers; Rivera 1-2 vs. Packers

MIKE McCarthy...Is in his 12th year as the Packers' 14th head coach.

- Led the Packers to their eighth consecutive playoff appearance last season, tied for the third-longest streak in NFL history. Has also led the team to nine playoff appearances in the last 10 years (2007, 2009-16).
- ►Ranks second in franchise history in total victories, trailing only Curly Lambeau.
- ► Guided the Packers to top-10 finishes in scoring in eight straight seasons (2007-14), joining the Patriots as the only other team to accomplish the feat over that time; Packers finished first overall in scoring in 2014.
- ▶ Reached the 100-win plateau faster than any active NFL head coach, needing just 155 games.
- ▶ Joined Vince Lombardi and Mike Holmgren as the only coaches to guide the Packers to a Super Bowl title with a win over Pittsburgh in Super Bowl XLV.

RON RIVERA...Is in his seventh year as the Panthers' fourth head coach.

- ► A two-time winner of the NFL's Coach of the Year honor (2013, 2015).
- ►After inheritiing a 2-14 team in 2011, helped the Panthers to three consecutive division titles from 2013-15, winning the club's second NFC title in 2015.
- ►Including the playoffs, led Carolina to a 17-2 record in 2015, with an appearance in Super Bowl 50.
- ▶Led Carolina to four consecutive wins to finish the 2014 season at 7-8-1, and captured his first career playoff victory vs. Arizona Cardinals.
- ► Helped his franchise become the first team in NFC South history to win back-to-back division titles (2013-14).

THE PACKERS-PANTHERS SERIES

- ▶ The first-ever meeting between the two teams came in the 1996 NFC Championship, when the Packers beat a Panthers team coached by current Green Bay defensive coordinator Dom Capers, 30-13, at Lambeau Field.
- ▶ This will be the 14th regular-season contest between the two teams. with the Packers holding an 8-5 advantage, with the teams splitting the past four meetings, each club having won once on the road.
- The series is tied at a game apiece in the month of December.

NOTABLE CONNECTIONS

Packers DC Dom Capers served as the first HC in Carolina franchise history from 1995-98, guiding the Panthers to the NFC Championship Game in just his second season...Packers DL coach Mike Trgovac coached on Carolina's staff for seven seasons (2002-08), the final six as DC...Packers TE Richard Rodgers' father, Richard Rodgers Sr., is the Panthers asst. DBs/safeties coach...Panthers RB Christian McCaffrey is the younger brother of Packers practice squad WR Max McCaffrey...Packers LB Joe Thomas played at South Carolina State and is from Blackville, S.C. ... Panthers DE Julius Peppers spent the previous three seasons with the Packers, tallying 25 sacks and eight forced fumbles while being named to the 2015 Pro Bowl...Carolina CB LaDarius Gunter originally entered the NFL as an undrafted free agent with Green Bay and played parts of three seasons with the Packers...Packers CB Josh Hawkins is a native of Winston-Salem, N.C., and attended East Carolina University...Green Bay S Josh Jones started 32 games at North Carolina State over three years... Panthers C Greg Van Roten was on the Packers' roster from 2012-13...Panthers LS J.J. Jansen entered the NFL with the Packers as an UDFA in 2008 and spent that season on IR with Green Bay... Panthers defensive backs coach Curtis Fuller played safety for the Packers from 2003-04 and was Green Bay's special teams asst. in 2009 and coaching administrator in 2010...Fuller also coached for the Raiders in 2007 while Packers secondary-safeties coach Darren Perry was on staff...Carolina WRs coach Lance Taylor played for the Green Bay Blizzard of the af2 in 2005...Packers senior personnel executive Alonzo Highsmith and Panthers OC Mike Shula were high school teammates at Christopher Columbus High School in Miami, Fla. ... Packers associate HC/LBs Winston Moss and Shula were both 1987 draft picks by the Tampa Bay Buccaneers...In 2005, Packers HC Mike McCarthy was the OC for San Francisco while Panthers TEs coach Pete Hoener worked in the same role and QBs coach Ken Dorsey and S Mike Adams played for the 49ers...In 1998, Panthers head coach Ron Rivera coached for the Bears while Packers OC Edgar Bennett played for in Chicago...Capers coached on the same staff as Panthers RBs coach Jim Skipper at San Jose State in 1977, for the Philadelphia/Baltimore Stars in the USFL in 1984-85 and for the Saints from 1986-91...Panthers special teams coordinator Thomas McGaughev coached in the same role with the 49ers while Packers LB Ahmad Brooks and DT Quinton Dial played in San Francisco...Brooks also teamed with Panthers S Colin Jones with the 49ers in 2011...Carolina assistant DBs/nickels Jeff Imamura was a defensive assistant coach with the Rams while Green Bay TE Lance Kendricks played in St. Louis and Los Angeles...Green Bay QBs coach Alex Van Pelt and Carolina OL coach Ray Brown were on the same Buffalo coaching staff from 2008-09...Packers special teams coordinator Ron Zook was a defensive back at Miami (Ohio) while Panthers running game coordinator John Matsko was a graduate assistant...Packers RBs coach Ben Sirmans held the same title at Boston College during Panthers LB Luke Kuechly's playing career... Taylor was the RBs coach at Stanford while Packers LB Blake Martinez played for the Cardinal...College teammates include: Green Bay FB Joe Kerridge, LB Jake Ryan and Carolina WR Devin Funchess (Michigan), Packers C Corey Linsley and G Andrew Norwell (Ohio State), Carolina T Daryl Williams and Green Bay FB Aaron Ripkowski (Oklahoma), Packers LB Clay Matthews and Panthers C Ryan Kalil (Southern California), Matthews and Packers LB Nick Perry also teamed with Panthers T Matt Kalil and DE Wes Horton at Southern California, and McCaffrey and Martinez (Stanford).

LAST MEETING, REGULAR SEASON

Nov. 8, 2015, at Bank of America Stadium: Panthers won. 37-29.

- ▶ Panthers QB Cam Newton threw for three touchdowns and ran for another, helping to solidify his case as the 2015 NFL MVP.
- ► After being down 27-7 at halftime, QB Aaron Rodgers helped lead a valiant comeback attempt, throwing for 252 yards and three touchdown passes in the second half.
- Carolina's defense sacked Rodgers four times and forced two turnovers on the afternoon.



GROUP EFFORT

The Packers have a history of relying on many receivers over the years and that has continued.

- ► So far this season, 13 different players have recorded a reception, including eight players with 10-plus receptions and 150-plus yards.
- ► Green Bay is one of six teams to three players with 45-plus receptions, 440-plus receiving yards and two plus TDs and is the only team where at least three of the players are wide receivers (**Davante Adams**, **Randall Cobb**, **Jordy Nelson**).
- ► In Week 12, Green Bay had three players record a touchdown reception over 35 yards (Adams, 55 / RB Jamaal Williams, 54 / WR Randall Cohb, 39)
- Adams leads the Packers with 69 receptions, 828 receiving yards and nine receiving touchdowns.
- ►It is the third consecutive season Adams has reached 50 catches (50 in 2015 and 75 in 2016).
- ►Adams and Steelers WR Antonio Brown are the only players in the NFL to have registered 65-plus receptions and nine-plus touchdowns last season and this season.
- ► For the first time in his career, Adams registered a receiving touchdown in three consecutive regular-season games (Games 4-6). Adams totaled five receiving touchdowns over that span.
- Adams is **tied for No. 2 in the NFL** in receiving TDs this season:

Player 1. DeAndre Hopkins, HOU 2t. Davante Adams 2t. Antonio Brown, PIT	Receiving TDs (2017) 11 9 9
2t. Jimmy Graham, SEA	9

Adams and Nelson both rank at the top of the NFL in receiving touchdowns since 2016:

<u>Player</u>	Receiving TDs (Since 2016)
1t. Davante Adams, GB	21
1t. Antonio Brown, PIT	21
3. Jordy Nelson, GB	20
4. Mike Evans, TB	16

- ► Adams recorded the fourth 10-plus reception game of his career in Week 14 at Cleveland (10 rec. for 84 rec. yards and two TDs). Adams is **one of seven wide receivers in the NFL** to have a 10-plus catch game each of the last three seasons.
- ►Adams is **tied for No. 3** in the franchise history in 10-catch games:

	Games With
Packers Player	10-Plus Receptions
1t. Donald Driver, 1999-2012	7
1t. Sterling Sharpe, 1988-94	7
3t. Davante Adams, 2014-pr	esent 4
3t. Don Hutson, 1935-45	4

- ►Adams recorded a season-high 126 yards (third highest of his career) on eight receptions (15.8 avg.) in Week 11.
- ►Adams leads the team and is **tied for No. 6 in the NFL** with five games of seven-plus receptions this season, a career high.
- ▶ Nelson registered two touchdowns in both Weeks 3-4, marking the the third time in his career (Weeks 10-11, 16-17 in 2011) that he posted back-to-back games with two-plus TD receptions.
- Adams and Nelson are both **tied for No. 2 in the NFL** this season in games with multiple receiving touchdowns:

<u>Player</u>	Games With Two-Plus Receiving TDs (2017)
1. Will Fuller V, HOU	3
2t. Davante Adams, GB,	
Jordy Nelson, GB, nine others 2	

►Adams and Nelson both have five multiple-receiving-touchdown games since 2016, tied for No. 1 in the NFL:

<u>Player</u>	Games With Two-Plus Receiving TDs (Since 2016)
1t. Davante Adams, GB	5
1t. Jordy Nelson, GB	5
1t. Antonio Brown, PIT	5
4. Odell Beckham Jr. NYG	4

► Since Week 11, Williams ranks in the top five among running backs in receiving touchdowns (two, **T-No. 1**), receptions (17, **No. 3**) and receiving yards (186, **No. 4**).

NELSON MAKES HISTORY

► WR Jordy Nelson ranks in the top five in franchise history in receptions, receiving yards and receiving touchdowns:

Packers Player	Receptions
1. Donald Driver, 1999-2012	743
2. Sterling Sharpe, 1988-94	595
3. Jordy Nelson, 2008-14, 2016-preser	nt 544

Packers Player	Receiving Yards
1. Donald Driver, 1999-2012	10,137
2. James Lofton, 1978-86	9,656
3. Sterling Sharpe, 1988-94	8,134
4. Don Hutson, 1935-45	7,991
5. Jordy Nelson, 2008-14, 2016-pres	sent 7,809

Packers Player	Receiving TDs
1. Don Hutson, 1935-45	99
2. Jordy Nelson, 2008-14, 2016-prese	ent 69

- ► For the second straight season, Nelson had five TD catches through the first four games (2016-17). He joined Don Hutson (1944-45) as the only players in franchise history to have five-plus TD catches in the first four games in back-to-back seasons.
- ► QB Aaron Rodgers and Nelson have connected for 65 touchdowns, the most by a duo in team history (Brett Favre and Antonio Freeman, 57).
- ► In 2016, Nelson joined WR Sterling Sharpe as the **only players in team history** to record two seasons with 95-plus catches.
- ► In 2016, Nelson registered the fourth 1,200-yard (1,257) receiving season of his career, tying James Lofton for the **best mark in team history**.
- ▶ In 2016 Nelson recorded 10-plus receiving TDs (14) for the third time (15 in 2011 and 13 in 2014). He joined Sharpe (four) and Hutson (three) as the only players in franchise history to post 10-plus TD catches in three or more seasons.
- ▶ Nelson is the first player in franchise history to record 13-plus receiving touchowns in three different seasons (2011, 2014, 2016). His three seasons of 13-plus TD receptions tie Pro Football Hall of Famers Lance Alworth, Cris Carter and Marvin Harrison for the fourth most in NFL history. Only Pro Football Hall of Famer Jerry Rice (eight), Terrell Owens (seven) and Randy Moss (six) have more such seasons in NFL history.
- ► With at least one touchdown reception in 11 games last season, Nelson tied Sharpe (1992 and 1994) for the most games with at least one TD catch in a single season in franchise history.
- Nelson has 25 100-yard receiving games in his career, passing Hutson (24) for No. 3 in team history. He trails Sharpe (29) for the second most.



IN THE RED ZONE

► Green Bay ranks **No. 3 in the NFL** in red-zone percentage this season (24 TDs on 37 drives):

Team 1. Philadelphia 2. Oakland	Red-Zone Percentage (2017) 67.4 66.7
3. Green Bay 4. Dallas	64.9 63.0
5. Chicago	61.5

- ► From 2008-16, the Packers finished in the top 10 in red-zone percentage seven of nine seasons.
- ► The Packers are **tied for No. 7 in the NFL** in red-zone touchdowns (24) this season:

<u>Team</u>	Red-Zone TDs (2017)
1. Philadelphia	31
2t. Los Angeles Rams	30
2t. New England	30
4. Dallas	29
5. New Orleans	27
6. Minnesota	26
7t. Green Bay	24
7t. Baltimore	24
7t. Pittsburgh	24

- ► The Packers are **tied for No. 8 in the NFL** this season with 10 redzone rushing touchdowns.
- ► WRs Jordy Nelson and Davante Adams are tied for No. 7 in the NFL in red-zone touchdown receptions this season:

<u>Player</u>	Red-Zone Rec. TDs (2017)
1. Jimmy Graham, SEA	9
2. Jarvis Landry, MIA	8
3. Zach Ertz, PHI	7
4t. Jordy Nelson, GB	6
4t. Antonio Brown, PIT	6
4t. Evan Engram, NYG	6
4t. A.J. Green, CIN	6
4t. DeAndre Hopkins, HO	J 6
4t. Alshon Jeffrey, PHI	6
4t. Kyle Rudolph, MIN	6
4t. Sammy Watkins, LAR	6

► Nelson leads the NFL and Adams is tied for No. 4 in receiving touchdowns in the red zone since the start of the 2016 regular season:

<u>Player</u>	Red-Zone	Rec. TDs (Sinc	e 2016)
1. Jordy Nelson	, GB	16	
2t. Davante Ada	ms, GB	13	
2t. Cameron Brate,	TB	13	
2t. Jimmy Graham,	SEA	13	
5t. Two players		11	

► Nelson's 11 red-zone touchdown receptions in 2016 were a career high and tied for the top mark by a Packer since STATS began recording in 1991 (James Jones, 2012; Sterling Sharpe, 1994).

RIGHT FROM THE START

▶ The Packers rank No. 1 in the NFL in points on opening drives:

Team Points Or	Opening Possession (2017)
1. Green Bay	54
2. Los Angeles Rams	50
3t. New England	40
3t. New Orleans	40
3t. Washington	40

► The Packers have finished in the top 10 in points scored on opening possessions in each season dating back to 2013:

<u>Season</u>	Points On Opening Poss.	<u>Rank</u>
2016	58	4
2015	37	9t
2014	48	2
2013	36	8t

- ► Since 2016, Green Bay has scored touchdowns on its first drive in 14 of 29 games (48.3 percent).
- ► The Packers are the only team with seven touchdowns on opening drives this season.

<u>Team</u>	TDs On First Possession (2017)	
1. Green Bay	7	
2t. Los Angeles Ra	ms 5	
2t New England	5	
2t. Philadelphia	5	
5t. Five teams	4	

►Since 2013, the Packers rank at the top of the league in a few first-possession statistics:

<u>Team</u> <u>Points C</u>	On First Possession (Since 2013)
1. Green Bay	233
2. Atlanta	213
3. New England	210
4. Cincinnati	198
5. Philadelphia	186

Team TD Pct. On Fir	st Possession (Since 2013)
1. Green Bay	35.1
2. Los Angeles Rams	34.5
3. New England	34.2
4. Los Angeles Chargers	32.8
5t. Atlanta	31.2
5t. Cincinnati	31.2

Team I	Passing Touchdowns On First Possessions (Since 2013)	
1. Green Bay	20	
2. Denver	18	
3. New England	17	
4. Los Angeles Char	gers 16	
5. Cincinnati	13	



CLAY FINDS HIS WAY TO THE BALL

LB Clay Matthews continues to make an impact on opposing offenses.

- ▶ Matthews has recorded a sack in each of the last three games he has played in (Weeks 11, 13-14), marking the eighth time he has recorded a sack in at least three straight games that he has played in during the same regular season. Even though he missed Week 12 due to injury, his five sacks since Week 11 are **tied for No. 2 in the NFL** over that span.
- ► For the seventh time in his career, Matthews has registered at least six sacks (team-high 7.5) and forced a fumble this season, which is tied for the second-most seasons with six-plus sacks and one or more forced fumbles since 2009 (Julius Peppers, nine).
- ► In Week 4, he registered a sack/forced fumble of Bears QB Mike Glennon to move past DE Kabeer Gbaja-Biamila to set the team record:

Player 1. Clay Matthews, 2009-17 2. Kabeer Gbaja-Biamila, 2000-08 3. Reggie White, 1993-98 4. Tim Harris, 1986-90	Career Sacks 80.0 74.5 68.5 55.0
5. Aaron Kampman, 2002-09	54.0
o. Haron Hampman, 2002 00	0 1.0

► He is **tied for the second-most** six-plus-sack seasons among active players in the NFL since 2009:

<u>Player</u>	Six-Plus-Sac	k Seasons (Since 2009)
 Julius Peppers, 	CAR/CHI/GB	9	
2t. Clay Matthe	ws, GB	8	
2t. Calais Campbe	II, ARI/JAX	8	
2t. Cameron Wake	e, MIA	8	
5t. Ahmad Broo	oks, SF/GB	7	
5t. Tamba Hali, K(7	
5t. Ryan Kerrigan,	WAS	7	
5t. Brian Orakpo,	WAS/TEN	7	

▶ Matthews ranks in the top five in sacks since 2009 among active players:

<u>Player</u>	Sacks (Since 2009)
1. Cameron Wake, MIA	89.5
2. Von Miller, DEN	83.5
3. Julius Peppers, CAR/CHI/GB	82.5
4. Clay Matthews, GB	80.0
5. Elvis Dumervil, DEN/BAL/SF	78.5

Matthews is tied for No. 1 in team history in 10-sack seasons, tied for No. 2 in three-sack games and tied for No. 3 in two-sack games:

Player 10-S	ack Seasons
1t. Clay Matthews, 2009-10, 2012, 201	4 4
1t. Reggie White, 1993, 1995, 1997-98	4
1t. Kabeer Gbaja-Biamila, 2001-04	4

<u>Player</u>	Three-Sack Games
1. Kabeer Gbaja-Biamila, 2000-08	6
2t. Clay Matthews, 2009-present	4
2t. Aaron Kampman, 2002-09	4

Player	Two-Sack Games
1. Reggie White, 1993-98	16
2. Kabeer Gbaja-Biamila, 2000-08	15
3t. Clay Matthews, 2009-present	14
3t. Tim Harris, 1986-90	14

PERRY ON THE RUSH

Packers LB **Nick Perry** is a big part of a pass rush that has recorded a sack in 12 of 13 games this season.

- ▶ Perry ranks No. 2 on the team with seven sacks this season.
- ▶ Perry registered a career-high three sacks against the Chicago Bears in Week 10. It was the first time a Packers player had three-plus sacks in one game since LB A.J. Hawk (three) on Oct. 13, 2013, at Baltimore.
- ▶ Perry has recorded at least one two-sack game in each season since 2013, the lone Packer to accomplish that feat over that span.
- ▶ Despite missing two games, Perry registered a team-high 11 sacks, **tied for No. 8 in the NFL,** in 2016. He became the 11th player in team history (since 1982) to register a double-digit sack total in a season.
- ► According to STATS, Perry ranks No. 5 among Green Bay line-backers in sacks (since 1982):

Packers Linebacker Sacks	s (Since 1982)
1. Clay Matthews, 2009-present	80.0
2. Tim Harris, 1986-90	55.0
3. Tony Bennett, 1990-93	36.0
4. Bryce Paup, 1990-94	32.5
5. Nick Perry, 2012-present	30.5

BURNETT BRINGS IT

Packers S **Morgan Burnett** has been a steady force on the Packers defense for years, starting 105 games (including playoffs) since 2011.

- ▶ From 2011-14, he was the only Packer to surpass 100 tackles each season, and despite missing five games in 2015, he tied for the team lead in solo tackles (54) and led the team with 14 total tackles in the postseason. In 2016, he was **No. 1 on the team** in tackles (92) despite missing a game.
- With a forced fumble in Week 12 at Pittsburgh, Burnett has eight forced fumbles since 2011, tied for the eighth most among NFL safeties over that span (according to STATS).
- ▶ Burnett has registered at least one forced fumble in five of the past seven seasons (2011-17), **tied for No. 5 among NFL safeties** over that span (according to pro-football-reference.com).
- ►He set a single-season career high with three sacks in 2016, No. 2 among safeties according to STATS.
- ▶ Burnett recorded two interceptions in 2016, tied for the second most of his career (two in 2012 / three in 2011).
- ►Burnett has 7.5 sacks since 2011, tied for No. 5 among safeties over that time span:

<u>Player</u>	Sacks (Since 2011)
1. Harrison Smith, MIN	9.0
2t. Roman Harper, NO/CAR	8.5
2t. Reshad Jones, MIA	8.5
2t. T.J. Ward, CLE/DEN/TB	8.5
5t. Morgan Burnett, GB	7.5
5t. Tony Jefferson, BAL	7.5
5t. Kenny Vaccaro, NO	7.5

► He ranks No. 3 among Green Bay safeties (since 1982) in career sacks, according to STATS:

Packers Safety	Career Sacks
1. LeRoy Butler, 1990-2001	20.5
2. Mark Murphy, 1980-85, 87-91	11.0
3. Morgan Burnett, 2010-present	7.5



ON THE RISE

S **Ha Ha Clinton-Dix** has been a presence on the Packers defense since his rookie season and earned his first trip to the Pro Bowl and second-team All-Pro recognition from *The Associated Press* in 2016.

- ► After starting 10 of 16 games and both postseason contests as a rookie, he has started every game since 2015.
- ▶ Dating back to 2016, he is **tied for No. 2 among safeties** with eight interceptions during the regular season:

<u>Safety</u>	Interceptions (Since 2016)
1. Eric Weddle, BAL	9
2t. Ha Ha Clinton-Dix,	GB 8
2t. Micah Hyde, GB/BUF	8
4. Landon Collins, NYG	7

► Clinton-Dix is **tied for No. 6 on the team** with three INTs this season and is **tied for No. 4 among safeties** in INTs since 2014 (including the postseason):

Safety	Interceptions (Since 2014)
1. Reggie Nelson, CIN/OAK	17
2t. Kurt Coleman, KC/CAR	16
2t. Glover Quin, DET	16
4t. Ha Ha Clinton-Dix, G	B 14
4t. Mike Adams, IND	14
4t. Micah Hyde, GB/BUF	14
7. Tashaun Gipson, CLE/JAX	13

- ► His three career postseason interceptions rank No. 1 among safeties since he entered the league in 2014, according to STATS.
- ► His career-best five interceptions were **tied for No. 5 in the NFL** in 2016 and **tied for No. 2 among safeties**. It was the most interceptions by a Packers safety in a single season since Charles Woodson (seven) and Charlie Peprah (five) in 2011.
- ►In 2016, Clinton-Dix posted a career-high two interceptions in both Week 9 and Week 15, becoming the first Packer to have multiple two-INT games in a season since Woodson in 2011.
- ►In Week 9 of 2016, he joined CB Al Harris (vs. New Orleans, Oct. 9, 2005) as the only players to post two INTs in a first quarter for the Packers since 1993.

PROLIFIC PUNT TEAM

Packers P **Justin Vogel** ranks **No. 4 in the NFL** this season in net punting average:

Team 1. Brett Kern, TEN 2. Johnny Hekker, LAR 3. Marquette King, OAK	Net Punting Avg. 45.5 45.1 43.0
4. Justin Vogel, GB 5. Rigoberto Sanchez, IND	42.7 42.5

- ► Green Bay ranks **No. 4 this season** in opponent punt return average (4.9).
- ► Under special teams coordinator **Ron Zook** (since 2015), the Packers rank **No. 1** in the **NFL** in opponent punt return average (5.5).

CONTINUAL IMPACT

In his career, DT **Mike Daniels** has seen his playing time steadily increase as well as his production, earning him a role as a standout on the defense

►He has recorded at least 3.5 sacks in each season since 2013, which is tied for No. 1 in the NFL among defensive tackles (according to pro-football-reference.com):

<u>Defensive Tackles</u>	Seasons With 3.5-Plus Sacks (Since 2013)
1t. Mike Daniels, GB	5
1t. Jurrell Casey, TEN	5
1t. Gerald McCoy, TB	5
1t. Ndamukong Suh, DET/MIA	5
5t. Geno Atkins, CIN	4
5t. Aaron Donald, LAR	4
5t. Kawann Short, CAR	4

▶ Daniels is **tied for No. 2 among Packers defensive tackles** in sacks (since 1982), according to STATS LLC:

Packers Defensive Tackles	Sacks (Since 1982)
1. Cullen Jenkins, 2004-10	29.0
2t. Mike Daniels, 2012-present	26.0
2t. Santana Dotson, 1996-2001	26.0
4t. Cletidus Hunt, 1999-2004	17.0
4t. Corey Williams, 2004-07	17.0
6. Matt Brock, 1989-94	12.5

- ▶Daniels is third on the Packers with 24.0 sacks since the start of the 2013 season. He is tied for No. 9 among NFL defensive tackles over that span, according to STATS LLC.
- ► He has started all but two regular-season and postseason games for Green Bay and has played the most defensive snaps among Packers defensive linemen since the start of the 2014 season.

RACKING UP POINTS

- K Mason Crosby is moving his way up the record books.
- ► Crosby has played in 173 straight games for the Packers, the **third most all-time** behind only QB Brett Favre (255) and T Forrest Gregg (187).
- ► Crosby passed Ryan Longwell in Week 2 of the 2015 season to become the franchise career points leader:

Career Points
1,335
1,054
823

- ► Crosby's 1,272 points from 2007-16 were the **second most by an**NFL player in his first 10 seasons (NE Stephen Gostkowski, 1,330 from 2006-15).
- ► Crosby (1,465) passed Longwell (1,119) for the most points scored in the regular and postseason combined in franchise history.
- ▶ Crosby recorded 122 points during the 2016 season, giving him the 10th 100-point season of his career and **extending his franchise record**. Crosby's 10 seasons with 100-plus points are the **most in the NFL since 2007**. The only other kickers to have 10 or more consecutive seasons of 100-plus points are Jason Elam (16, 1993-2008) and Adam Vinatieri (13, 1996-2008).

THE DOPE SHEET TO

PACKERS AT PANTHERS - WEEK 15

ON THE ROAD AGAIN

Green Bay went 7-1 away from Lambeau Field in 2011, with the seven road wins setting a single-season franchise record.

- ►The Packers have been able to stay above the .500 mark on the road during Head Coach **Mike McCarthy's** tenure, a notable achievement in the National Football League.
- ► Since 2006, McCarthy's first season as the head coach in Green Bay, only eight of 32 NFL teams have regular-season road records above .500.

_			
<u>Team</u>	W-L Record	Pct.	
1. New England	69-26-0	.726	
2. Dallas	55-39-0	.585	
3. Pittsburgh	53-42-0	.558	
4. Green Bay	52-42-0	.553	
Philadelphia	51-43-1	.542	
6. Indianapolis	51-44-0	.537	
7. New Orleans	50-45-0	.526	
8. N.Y. Giants	48-47-0	.505	

333 AND COUNTING

Another packed house at Lambeau Field against the Tampa Bay Buccaneers in Week 13 brought the stadium's consecutive-sellouts streak to 333 regular-season games (not including replacement games).

- ▶The league's longest-tenured stadium, Lambeau Field is hosting its 61st season of football in 2017. For the victory over Dallas in the Divisional round of the 2014 playoffs, Packers fans set a new Lambeau Field paid-attendance record (79,704).
- ► Across American professional sports, only Boston's Fenway Park (1912) and Chicago's Wrigley Field (1914) have longer tenures.

THE LAMBEAU ADVANTAGE

The crown jewel of the National Football League, Lambeau Field has long been known as one of the tougher venues to play in, particularly during the harsh Wisconsin winter.

- ▶ Re-establishing home-field advantage after a 4-4 mark in 2008 was one of the goals of 2009, and with the Packers finishing 6-2 at home, they accomplished that goal. Green Bay followed that up with a 7-1 mark at Lambeau Field in 2010, a perfect 8-0 record in 2011, the first undefeated home mark since 2002, and a 7-1 mark in 2012. The Packers were one of two teams to finish undefeated at home during the 2014 regular season (Denver).
- ► Head Coach Mike McCarthy stated consistently upon his arrival in Green Bay that one of the team's goals would be to reclaim the mystique of playing at Lambeau Field. Mission accomplished. The team is 69-25-1 (.732) at home in the regular season since 2006, No. 4 in the NFL.
- ► Since Ron Wolf and Mike Holmgren began the revitalization of the franchise in 1992, Green Bay owns the best home record in the NFL. A look at the top regular-season home W-L records since the '92 season:

<u>Team</u> 1. Green Bay	W-L Record 156-50-1	<u>Pct.</u> .756	_
2. Pittsburgh	149-56-1	.726	
3. New England	149-57-0	.723	

HOT AT HOME

Since the start of 2009, the Packers have been one of the best teams in the league at home during the regular season:

<u>Team</u>	W-L Record	<u>Pct.</u>
1. New England	61-9-0	.871
2. Green Bay	55-15-1	. 782
3. Baltimore	52-18-0	.743
4t. Pittsburgh	51-19-0	.729
4t. Seattle	51-19-0	.729

IN THE FREE-AGENCY ERA

Talk of unrestricted free agency in the early '90s led many to forecast tough times for the small-town Green Bay Packers.

- ► However, Green Bay has remained among the most successful teams since the advent of free agency in 1993. The Packers have won 10 or more games 15 times since '93 and captured 10 division crowns.
- ► A look at the most successful teams in the free-agency era:

<u>Team</u>	W-L Since '93	Pct.	Playoff Berths
1. New England	270-127-0	.680	18
2t. Green Bay	252-144-1	.636	18
2t. Pittsburgh	252-144-1	.636	17
4. Denver	237-160-0	.597	13
5. Indianapolis	228-169-0	.574	16

IN THE LEAGUE RANKINGS 2017 REGULAR SEASON







	<u>u</u>		
GREEN BAY (Team)		CAROLINA (Team)	
<u>Category</u> <u>NFC</u>	<u>NFL</u>	<u>Category</u> <u>NFC</u>	<u>NFL</u>
Turnover Margin (+7) 2	6t	Turnover Margin (-4)13t	22t
Points Scored (21.9) 10t	17t	Points Scored (23.1) 8	14
Points Allowed (23.2) 10	19	Points Allowed (20.2) 5	10
Total Offense (308.6) 14	25	Total Offense (329.9) 12	18
Rushing (106.8)9	17	Rushing (134.5)4	5
Passing (201.8) 13	24	Passing (195.4) 15	28
Total Defense (354.1) 13	26	Total Defense (302.1) 3	5
vs. Rush (113.8) 10	18	vs. Rush (89.5) 3	3t
vs. Pass (240.3)	24	vs. Pass (212.6)3	7
Third-Down Offense (41.5%) 7	9	Third-Down Offense (42.9%) 5	5
Third-Down Defense (44.4%). 15	30	Third-Down Defense (36.9%)3	9
Red-Zone Offense (64.9%)2	3	Red-Zone Offense (56.1%)8	16
Red-Zone Defense (68.6%) 16	31	Red-Zone Defense (58.1%)10	22t
GREEN BAY (Individual)		CAROLINA (Individual)	
<u>Category</u> <u>NFC</u>	<u>NFL</u>	<u>Category</u> <u>NFC</u>	<u>NFL</u>
Passing: Hundley (78.0) 16	28t	Passing: Newton (81.9)14	26
Rushing: A.Jones (388) 20	39	Rushing: Stewart (634)8	19
Receptions: D.Adams (69) 6	12	Receptions: McCaffrey (67) 7	14
Rec. Yds.: D.Adams (828) 8	17	Rec. Yds.: Funchess (762) 11	22
INTs: Randall (4) 2t	6t	INTs: Kuechly (3) 4t	13t
Sacks: Matthews (7.5) 11t	22t	Sacks: Addison/Peppers (9.5)5t	10t



2017 SCHEDULE NOTES

2017 OPPO	NENTS		NEL D.	- L- (0047
		Record	NFL Rar Offense	-
	Seattle Seahawks	.(8-5)	10	13
	at Atlanta Falcons	.(8-5)	9	7
	Cincinnati Bengals	.(5-8)	32	19
	Chicago Bears	.(4-9)	30	11
	at Dallas Cowboys	.(7-6)	15t	17
	Minnesota Vikings	.(10-3)	7	3
	New Orleans Saints	.(9-4)	1	15
	Detroit Lions	.(7-6)	14	27
	Baltimore Ravens	.(7-6)	27	14
	at Pittsburgh Steelers	(11-2)	4	6
	Tampa Bay Buccaneers	(4-9)	12	31
	at Cleveland Browns	.(0-13)	23t	12
	at Carolina Panthers	.(9-4)	18	5

A LOOK AT THE SCHEDULE

The Green Bay Packers' 97th NFL regular-season schedule – highlighted by five prime-time contests (subject to flexible scheduling) – was released April 20 by the National Football League.

- ▶ It will be the first regular season that has the Packers playing home games on a Saturday, Thursday and Monday.
- ► Green Bay's schedule includes six games against 2016 playoff teams. Two of those contests (Detroit, Seattle) are at Lambeau Field, while four (Atlanta, Dallas, Detroit, Pittsburgh) will come on the road. The Packers will play two teams (Atlanta, Dallas) that it played during the 2016 regular and postseason.
- ► For the first time since 2012, the Packers opened the season at home, and will play three of their first four games at Lambeau Field.
- ▶ In Week 1, Green Bay hosted the Seattle Seahawks, marking the third consecutive regular season that the Packers have played the Seahawks at home. Green Bay improved to 11-3 against the Seahawks at home during the regular and postseason, including eight straight wins.
- ► For the second straight season, the Packers played a prime-time game on the road in Week 2, traveling to Atlanta for an NFC Championship rematch with the Falcons.
- ► Week 3 saw the Cincinnati Bengals play in Green Bay for just the sixth time, and Week 4 had the Packers hosting the Chicago Bears on a Thursday night for the third consecutive season (12th straight year in primetime). The division rivals squared off in a prime-time contest for the 12th straight season.
- ►Green Bay begins October with back-to-back road games. The Packers first traveled to play the Dallas Cowboys, marking the fourth matchup between the two clubs since 2015 (including postseason), and then faced the Vikings in Minnesota in Week 6.
- ►In Week 7, the New Orleans Saints visited Lambeau, it was their latest trip by date to Wisconsin since playing the Packers in Milwaukee on Nov. 17, 1985.
- ► The Packers had a Week 8 bye, the latest bye week for Green Bay since 2014 (Week 9).
- ▶Green Bay hosted the Detroit Lions on Monday Night Football in Week 9, marking the third time the two teams have met on MNF and the first since 1972. Green Bay swept the regular-season series with the Lions last season for the first time since 2012 and for the seventh time under McCarthy.
- ► In Week 10, Green Bay faced the Bears in Chicago, recording a win in the regular season at Soldier Field for the seventh consecutive year.
- ►After welcoming the Baltimore Ravens to Lambeau Field in Week 11 for just the fourth time, the Packers traveled to Pittsburgh to play the Steelers in a Sunday night matchup in Week 12.
- ►After stopping back in Green Bay in Week 13 to play Tampa Bay, the Buccaneers' first December trip to Lambeau since 2000, the Packers began a stretch of three road games in four weeks with a trip to Cleveland in Week 14. It is the first time since 2009 that Green Bay will finish the regular season with three of the final four games taking place on the road.
- ►The Packers will finish their slate against the NFC South when they play at the Carolina Panthers in Week 15.
- ► For the second consecutive season, Green Bay will host the Vikings on a Saturday in Week 16. The Packers have won their last five regular-season games played on Saturdays.
- ►Green Bay will close out the regular season at Detroit for the second consecutive year, marking the first time it has finished the regular season on the road against the same team in back-to-back seasons since 1991-92 (Minnesota).



BREAKING DOWN THE ROSTER

The Packers currently have a 53-man roster that is composed of 25 offensive players, 25 defensive players and three specialists.

- ▶ Of the 53 players on Green Bay's roster, 32 of them (60.4 percent) were draft picks of the Packers. Dating back to 2007, Green Bay has at least one member of each draft class still on the roster.
- ► Green Bay has 16 players on the roster that began their careers as undrafted free agents, with 11 of those originally signed by Green Bay.
- ► Over a third (41.5 percent) of the players (22 of 53) on Green Bay's roster entered the league as a sixth-round or seventh-round pick or as an undrafted player.
- ▶ The Packers have four players on the roster that played in the NFL prior to the 2009 season. Three of the four players were draft picks of the Packers (K Mason Crosby, WR Jordy Nelson and LB Clay Matthews) and two have made at least one Pro Bowl.
- ► Of the 53 players on the roster, 43 began their pro careers with the Packers (81.1 percent).
- ▶ Only 16 of the 53 players on the roster (30.2 percent) were selected in the first three rounds of the draft, with 14 being drafted by the Packers.

GREEN BAY'S ROSTER ... BY AGE (as of Dec. 17) 21-24 25 players 25-28 21 players 3 players 29-32 33-plus 4 players **BY EXPERIENCE** R-1 15 players 2-3 16 players 4-5 10 players 6-9 7 players 10-plus 5 players BY DRAFT ROUND 5 players 2nd/3rd 11 players 4th/5th 15 players 6th/7th 6 players Undrafted 16 players

2017 HONOR ROLL

RB Aaron Jones

Pepsi NFL Rookie of the Week (Week 5, at Dallas), voted by fans Pepsi NFL Rookie of the Week (Week 7, vs. New Orleans), voted by fans FedEx Ground Player of the Week (Week 7, vs. New Orleans), voted by fans

Castrol Edge Clutch Performer of the Week (Week 13, vs. Tampa Bay), voted by fans

QB Aaron Rodgers

NFC Offensive Player of the Week – Week 5 (at Dallas)

- -Ranks first in franchise history with 16 Player of the Week Awards, passing Brett Favre (12).
- -Leads the league with the most Player of the Week Awards since 2010 (16).
- -Named Player of the Week at least once for the eighth consecutive season.

Castrol Edge Clutch Performer of the Week (Week 5, at Dallas), voted by fans

RB Jamaal Williams

FedEx Ground Player of the Week (Week 13, vs. Tampa Bay), voted by fans

PACKERS IN WEEKLY 2017 TEAM RANKINGS

NFL Offense

NFL Defense

After							
Week	Орр.	Total	Rush	Pass	Total	Rush	Pass Pass
1	SEA	8	15	6	5t	17	4
2	@ATL	7	27	4	8	20t	9
3	CIN	10	29t	2	8	21	7
4	CHI	16	28	10	6	19	5
5	@DAL	16	22	11	11	22	6
6	@MIN	22	26	15	14	24	11
7	NO	23	20	23	22	27	16
8	Bye	22	18	24	23	26	16
9	DET	23	21t	21	25	23	20
10	@CHI	23t	19	22	24	17	20
11	BAL	23	19t	23	18	11	18
12	@PIT	25	22	20	23	11	25
13	TB	25	16	27	24	14	26
14	@CLE	25	17	24	26	18	24
Packers i	in 2016	8	20	7	22	8	31
Packers i	in 2015	23	12	25t	15	21	6
Packers i	in 2014	6	11	8	15	23	10
Packers i	in 2013	3	7	6	25	25	24
Packers i	in 2012	13	20	9	11	17	11
Packers i	in 2011	3	27	3	32	14	32
Packers i	in 2010	9	24	5	5	18	5
Packers i	in 2009	6	14	7	2	1	5
Packers i	in 2008	8	17	8	20	26	12
Packers i	in 2007	2	21	2	11	14	12
Packers i	in 2006	9	23	8	12	13	17
Packers i	in 2005	18	30	7	7	23	1
Packers i	in 2004	3	10	3	25	14	25
Packers i	in 2003	4	3	16	17	10	23
Packers i	in 2002	12	12	10	12	21	3
Packers i	in 2001	6	21	3	12	16	15
Packers i	in 2000	15	23	8	15	8	19
Packers i	in 1999	9	21	7	19	22	18
Packers i	in 1998	5	25	3	4	4	10
Packers i	in 1997	4	12	3	7	20	8
Packers i	in 1996	5	11	5	1	4	1
Packers i	in 1995	7	26	3	14	7	21
Packers i	in 1994	9	19	9	6	3	15
Packers i	in 1993	19	22	18	2	8	7
Packers i	in 1992	15	21	9	23	16	23

PACKERS STARTERS - OFFENSE

WR Jordy Nelson, 10th Year, Kansas State, D2a-08

Became the fourth player in franchise history to reach 500 receptions.

► Has 69 career receiving TDs, No. 2 in Packers history behind Don Hutson (99).

▶ Became the first player in franchise history to record 13-plus receiving touchowns in three different seasons (2011, 2014, 2016). His three seasons of 13-plus TD receptions tie Prò Football Hall of Famers Lance Alworth, Cris Carter and Marvin Harrison for the fourth most in NFL his-

► Missed all of the 2015 season due to a knee injury.

Finished the 2014 regular season ranked fourth in the NFL in receiving yards (1,519), seventh in receptions (98) and tied for second in receiv-

ing touchdowns (13). Earned first selection to the Pro Bowl.

▶ Led the team in 2013 with 85 catches for 1,314 yards and eight TDs.

Ranked No. 10 in the NFL that season in receiving yards.

With 15 TD catches in 2011, became only the third player in franchise history to catch 15 or more TDs in a season, joining WRs Sterling Sharpe (18 in 1994) and Don Hutson (17 in 1942).

LT David Bakhtiari, 5th Year, Colorado, D4a-13 ► Named to first career Pro Bowl in 2016.

► Has started all but six games at LT since the start of the 2013 regular season. Missed Weeks 2-5 this season and the final two games of the 2015 regular season due to injury

► Started all 16 games at left tackle in 2013, the only rookie in the NFL to do so in 2013 and the first Packer rookie to do so since the league went

to a 16-game schedule in 1978.

▶ Became just the fourth Green Bay rookie to start at LT in the season opener since the 1970 AFL-NFL merger and the first since 1985.

LG Lane Taylor, 5th Year, Oklahoma State, FA-13

► Has played in 59 regular-season games for Green Bay, with all but two of his 30 starts (LT in Week 4-5 this season) taking place at LG.

- ▶ Made the first starts of his career in 2015, opening at RG at Detroit in Week 13 in place of an injured T.J. Lang and at LG in Week 17 vs. Minnesota with Josh Sitton sliding to LT in place of an injured David
- ► A four-year letterman at OSU, starting 47 of 50 games played at right guard. Unanimous first-team All-Big 12 selection by the conference's coaches as a senior.

- C Corey Linsley, 4th Year, Ohio State, D5a-14

 ► Has started every game at C since Week 9 of 2016. Was on reserve/ physically unable to perform for the entire preseason and the first seven regular-season games last season.
- ► Started 29 games and four postseason contests in his first two seasons. ► First rookie center to start for Green Bay in Week 1 since the merger.
- ► Was the first rookie center to start every game for the Packers since the league went to a 16-game schedule in 1978.
- Named to PFWA's All-Rookie team, the first Green Bay center to be honored since its inception in 1974.

RG Jahri Evans, 12th Year, Bloomsburg, UFA (NO)-17

▶ Selected to six Pro Bowls (2009-14) and has been named first-team All-Pro by *The Associated Press* four times (2009-12).

► Has started all 182 games he has played in since entering the league in 2006, the most games played by an active NFL offensive lineman over

Started all 16 games in nine of his 11 seasons in New Orleans (2006-

16), missing just seven contests due to injury.

► Helped the Saints finish in the top six in the NFL in total offense in all 11 of his seasons in New Orleans (2006-16), including six No. 1 rankings (2006, 2008-09, 2011, 2014, 2016).

Entered the NFL with New Orleans in 2006 as a fourth-round pick (No. 108 overall) out of Bloomsburg (Pa.) University, where he was a finalist for the Gene Upshaw Player of the Year Award in both of his final two

RT Jason Spriggs, 2nd Year, Indiana, D2-16

- ► Has played in five games this season and started at right tackle (his first starts at the position) in Weeks 12-14. After playing in Week 1, was sidelined with a hamstring injury through Week 10.
- ▶ Played in all 16 games as a rookie in 2016, making two starts at right guard.
- Was the only Green Bay rookie on offense to appear in all 16 regularseason games last season.
- Named first-team All-America buy the Football Writers Association of America (FWAA) and Phil Steele's College Football as a senior.

► Was the first Outland Trophy semi-finalist in school history.

TE Lance Kendricks, 7th Year, Wisconsin, FA-17

► Has started six of 13 games played this season.

Scored on a 1-yard reception in the first quarter of the Week 3 win over Cincinnati, his first TD catch as a Packer. He also recorded a 51-yard reception against the Bengals, the second-longest catch of his career (80 yards at Tampa Bay, Dec. 23, 2012).

In 2016, set career highs in starts (16) and receptions (50).

- Originally drafted by the Rams in the second round, and in six seasons posted 17 touchdown receptions, the second most by a tight end in franchise history behind only Damone Johnson (18, 1986-92)
- ► Played at the University of Wisconsin, starting 20 games and registering 78 receptions for 1,160 yards (14.9 avg.) and eight touchdowns.
- ► A native of Milwaukee, Wis., he attended Rufus King High School in Milwaukee and earned all-state honors as a senior in 2005.

WR Randall Cobb, 6th Year, Kentucky, D2-11

Despite missing a game, is No. 2 on the team with 51 receptions this season. It is the fourth consecutive season he has registered 50-plus receptions.

► Led the team with a 13.5-yard punt-return average in 2016.

- ►Posted the 12th 100-yard receiving game of his career in Week 4 (108) on nine receptions) and tied his single-game high for receptions (11 for 95 yards and a TD) in Week 7 last season.
- ►Led the team in receptions (79), was No. 2 in receiving yards (829) and was No. 3 in touchdown receptions (six) in 2015.
- ►Set a new single-season career high with five 100-yard receiving games during the 2014 season (three-2012). Earned first trip to the Pro Bowl.
- ►His career-best 91 receptions in 2014 are the eighth most in team history.
- ► Finished the regular season tied for fourth in the NFL with 12 touchdown receptions in 2014.
- ► Set a franchise single-season record with a league-high 2,342 combined net yards in 2012, topping the previous team mark of 2,250 yards by RB Ahman Green in 2003.

QB Brett Hundley, 3rd Year, UCLA, D5-15

► Made first career start in Week 7 vs. New Orleans.

- ► With a 110-plus passer rating in all three road starts, tied Aaron Rodgers (2009) for the second-most consecutive road starts with a passer rating of 110-plus (Rodgers, six in 2011) in franchise history.
- ►Tied Matt Flynn (three) for the second-most games with a 100-plus passer rating by a quarterback in his first seven starts for Green Bay (Rodgers, five) among quarterbacks who made their first start for the Packers since 1960.
- Served as the No. 3 quarterback in 2015 and the No. 2 quarterback in
- ► Ranked No. 2 in the NFL with 630 passing yards in the 2015 preseason, completing 45 of 65 passes (69.2 percent) for seven TDs with one INT for a passer rating of 129.6 (No. 3 in the NFL).
- Finished career at UCLA ranked No. 1 in school history in passing TDs (75), total offense (11,713 yards) and completions (837) despite playing just three seasons for the Bruins.

RB Jamaal Williams, Rookie, Brigham Young, D4b-17

- Over the last four games (Weeks 11-14), has made the first four starts of his career and ranks No. 3 among running backs in yards from scrimmage over that span (471).
- ►Williams is the first Green Bay rookie to have three consecutive games with 115-plus yards from scrimmage (Weeks 12-14) since Billy Howton in 1952.
- Finished his career at BYU as the school's all-time leader in rushing yards (3,901), rushing attempts (726) and 100-yard rushing games (16).
- ►Is one of only four players in school history to register multiple 1,000yard rushing seasons, posting 1,233 yards in 2013 and a career-best 1,375 yards in 2016.

FB Aaron Ripkowski, 2nd Year, Oklahoma, D6a-15

Has played in 44 career games with nine starts.

- ► Scored his first career rushing touchdown in Week 12 (2016) and followed it up with one in Week 13.
- ► Led the team and set career highs in Week 17 (2016) at Detroit with 61 rushing yards on nine carries (6.8 avg.)
- ► Played in 15 games as a rookie, seeing action primarily on special teams. Was tied for No. 4 on the team with nine special teams tackles.



PACKERS STARTERS - DEFENSE

DE Dean Lowry, 2nd Year, Northwestern, D4b-16

► Made first career start in the season-opening win over Seattle. Has

started 11 of 13 games this season.

► Saw action in 15 games as a rookie (2016) and registered 14 tackles (eight solo), two sacks, three tackles for a loss, nine QB pressures and three QB hits. Also appeared in all three postseason contests and posted two tackles (one solo) and a QB pressure.

▶ Posted sacks in back-to-back games in 2016, recording one in Week 13

vs. Houston and one in Week 14 vs. Seattle.

▶ Played in 48 games with 33 starts for Northwestern and registered 134 tackles (83 solo), 31½ tackles for a loss, 12½ sacks, three interceptions (one returned for a TD), 21 passes defensed, three fumble recoveries and three forced fumbles.

► Earned second-team All-Big Ten honors as a senior in 2015 after posting 46 tackles (27 solo), 13½ tackles for a loss (second on the team), three sacks, an interception, a fumble recovery and seven passes defensed.

NT Kenny Clark, 2nd Year, UCLA, D1-16

▶Despite missing Week 12 due to injury, ranks No. 5 on the team with 60 tackles this season, a career high.

Finished the 2016 regular season ranked No. 3 on the GB defensive line

in tackles (33).

▶ Became the youngest player to appear in a season opener for the

Packers since Arnie Herber (20 years old) in 1930.

► Earned third-team All-America honors from The Associated Press and first-team All-Pacific-12 recognition from the coaches and media as a junior in 2015.

DT Mike Daniels, 6th Year, Iowa, D4a-12

Ranks No. 4 on the team with 63 tackles this season.

▶ Leads Packers defensive linemen with 24.0 sacks since the start of the

2013 regular season.

► Has recorded at least 3.5 sacks in each season since 2013, which is tied for No. 1 in the NFL among defensive tackles (according to pro-footballreference.com).

Led the defensive line in both tackles and sacks in 2014 and 2015.

► Starred as an interior pass rusher at lowa, posting a team-high 24.5 tackles for a loss and 13 sacks from 2010-11.

LOLB Clay Matthews, 9th Year, Southern California, D1b-09

► With 80.0 career sacks, passed Kabeer Gbaja-Biamila (74.5) for the most sacks in Packers history. Leads the team with 7.5 sacks this sea-

▶ Despite injuries forcing him to miss four games and limiting him in six

others, finished No. 3 on the team with five sacks in 2016. ▶ For the first time in his career, recorded at least one sack in each of the

first three regular-season games he played in (2016).

Selected to his sixth Pro Bowl and first as an inside linebacker in 2015 after recording 6.5 sacks (second on the team), 15 QB hits (No. 1 on the team) and a career-high 85 tackles (No. 2 on the team).

With a team-high 11.0 sacks in 2014, is tied for the most 10-plus sack

seasons in franchise history (four).

ls the only player in franchise history to score a defensive TD (interception or fumble return) in each of his first three seasons in the NFL (2009-11).

ILB Jake Ryan, 3rd Year, Michigan, D4-15

► Ranks No. 3 on the team with 70 tackles this season.

- Finished No. 2 on the team with 84 tackles during the 2016 regular season.
- ► Started the final five games of the regular season and both playoff contests in 2015.

► Recorded a team-best nine tackles (eight solo) and one fumble recovery in Week 13 (2015) at Detroit in his first pro start.

- ► Served as a team captain for his final two seasons at Michigan and was a three-time winner (2012-14) of the Roger Zatkoff Award, given to the Wolverines top linebacker. He was the only player to win the award (est. 1991) three times.
- ► Startéd 41 of 46 games played in college, appearing at inside linebacker as a senior after spending his first three seasons at outside linebacker and defensive end.

ILB Blake Martinez, 2nd Year, Stanford, D4a-16

► Ranks No. 1 on the Packers with 130 total tackles this season.

► Has registered 10-plus tackles in seven games this season (12 vs. Cincinnati, 13 at Dallas, 14 at Minnesota, 15 vs. New Orleans, 12 vs. Detroit, 17 at Pittsburgh, 10 vs. Tampa bay)

Started nine of 13 games he played in 2016 during the regular season, missing Weeks 12-14 due to injury. Became the first rookie to start on defense for Green Bay in Week 1 since LB Nick Perry in 2012.

► Started all 27 games played in his final two seasons, leading the team in tackles as a junior (102) and senior (141).

ROLB Nick Perry, 6th Year, Southern California, D1-12

Ranks second on the team with 7.0 sacks this season. Registered a career-high three sacks against the Chicago Bears in Week 10. It was the first time a Packers player had three-plus sacks in a game since LB A.J. Hawk (three) on Oct. 13, 2013, at Baltimore.

Led the team with a career-high 11.0 sacks in 2016.

▶ Registered mulitple sacks in each of his first five seasons in the NFL and has posted a two-sack game in each of the last four seasons (2013-16).

- Has totaled seven sacks in eight playoff games, including 3.5 in the 2015 postseason, which tied Clay Matthews (2010) for the franchise record in a single posteason.
- ► His seven postseason sacks rank No. 3 in franchise history (since 1982) behind Matthews (11) and Reggie White (eight).

LCB Davon House, 7th Year, New Mexico State, FA-17

▶ Registered the third sack of his career in Week 10 at Chicago. Also recorded a career-high nine tackles (eight solo) for the second straight week (Week 9 vs. Detroit).

▶ Rejoined the Packers after spending the 2015-16 seasons with the Jacksonville Jaguars, starting 19 of 32 games played.
 ▶ In 2015, his first season in Jacksonville, set career highs in starts (15),

tackles (60), solo tackles (49), passes defensed (23, franchise singleseason record) and interceptions (four).

▶ Despite missing three regular-season games with a shoulder injury in 2014, his 11 passes defensed tied for No. 4 on the Packers.

▶ After seeing action in two games as a rookie (2011), appeared in 25 games for Green Bay between 2012-13, starting five games in each season.

RCB Damarious Randall, 3rd Year, Arizona State, D1-15

▶ Leads the team and is tied for No. 6 in the NFL with a career-best four interceptions this season.

▶ Tied for No. 4 in the NFL with two interceptions returned for touchdowns since 2015.

► Was second on the team with three interceptions in 2016 despite missing six games due to injury.

▶ Played in 15 games with nine starts (six at LCB, two at RCB, one in the slot) in 2015 and tied for the team lead and No. 2 among NFL rookies with three interceptions, including one he returned for a TD. Finished with a team-best 16 passes defensed.

► Named the NFL's Defensive Rookie of the Month for November 2015, joining CB Casey Hayward (October 2012) as the only Green Bay defen-

sive backs to win the award.

Earned first-team All-Pacific-12 honors at safety as a senior in 2014 after he led the Sun Devils in tackles (106) and passes defensed (12) and tied for the team lead with three interceptions.

SS Morgan Burnett, 8th Year, Georgia Tech, D3-10

► With a forced fumble in Week 12 at Pittsburgh, has eight forced fumbles since 2011, tied for the eighth most among NFL safeties over that span (according to STATS).

▶Tied for No. 1 among NFL safeties with a career-best three sacks last

season. Finished No. 1 on the team in tackles (92).

►Missed five games due to injury in 2015, but finished No. 4 on the team with 54 solo tackles.

▶Totaled a team-high 125 tackles in 2014, the second most of his career (137 in 2012). Ranked No. 2 on the team with 106 tackles (77 solo) in 2013, despite missing the first three games due to injury. Recovered three fumbles, including one for a TD, and added nine passes defensed.

▶Participated in all 1,088 plays for Green Bay's defense in 2012, one of only four non-OL in the NFL to appear in 100 percent of his team's snaps.

<u>FS Ha Ha Clinton-Dix, 4th Year, Alabama, D1-14</u>

►Ranks No. 2 on the team with 75 tackles and three INTs this season.

Named to his first career Pro Bowl in 2016. His career-best five interceptions tied for No. 5 in the NFL last season and tied for No. 1 among safeties. It was the most interceptions by a Packers safety in a single season since Charles Woodson (seven) and Charlie Peprah (five) in 2011

▶In 2016, posted a career-high two interceptions in both Week 9 and Week 14, becoming the first Packer to have two two-INT games in a

season since Woodson in 2011

▶Led the team in tackles in 2015 with 117 (97 solo) and was tied for fourth on the team in interceptions (two).

►According to STATS, his three sacks during the 2015 regular season tied for the fifth most in a single regular season by a Packers safety (since 1982) and the most since Mark Roman recorded 3.5 in 2004.

2017 REGULAR-SEASON STATISTICS

	Packers C	pponents
TOTAL FIRST DOWNS	254	269
Rushing	81	75
Passing	147	175
Penalty	26	19
3rd Down: Made/Att	71/171	75/169
3rd Down Pct	41.5	44.4
4th Down: Made/Att	12/19	8/10
4th Down Pct	63.2	80.0
POSSESSION AVG	28:47	31:13
TOTAL NET YARDS	4012	4603
Avg. Per Game	308.6	354.1
Total Plays	804	829
Avg. Per Play	5.0	5.6
NET YARDS RUSHING	1388	1479
Avg. Per Game	106.8	113.8
Total Rushes	316	370
NET YARDS PASSING	2624	3124
Avg. Per Game	201.8	240.3
Sacked/Yards Lost	43/295	31/213
Gross Yards	2919	3337
Att./Completions	445/289	428/294
Completion Pct	64.9	68.7
HAD INTERCEPTED	11	11
PUNTS/AVERAGE	57/45.1	50/43.3
Net Punting Avg	57/42.7	50/39.0
PENALTIES/YARDS	76/614	82/720
FUMBLES/BALL LOST	11/4	19/11
TOUCHDOWNS	36	33
Rushing	13	9
Passing	21	22
Returns	2	2

SCORE BY PERIODS PACKERS OPPONENTS			21 68 51	Q2 54 110	Q3 44 49	Q4 104 92	OT 15 0	PTS 285 302
SCORING Mason Crosby	TD 0	-Ru 0	-Pa 0	- Rt 0	K-PAT 30/32	FG 13/17	S 0	PTS 69

SCOKING	טו	-ĸu	-Pa	-ĸt	K-PAI	FG	5	P15
Mason Crosby	0	0	0	0	30/32	13/17	0	69
Davante Adams	9	0	9	0			0	54
Jordy Nelson	6	0	6	0			0	36
Jamaal Williams	6	4	2	0			0	36
Aaron Jones	4	4	0	0			0	24
Ty Montgomery	4	3	1	0			0	24
Randall Cobb	2	0	2	0			0	12
Brett Hundley	2	2	0	0			0	12
Lance Kendricks	1	0	1	0			0	6
Dean Lowry	1	0	0	1			0	6
Damarious Randall	1	0	0	1			0	6
PACKERS	36	13	21	2	30/32	13/17	0	285
OPPONENTS	33	9	22	2	30/32	24/27	0	302
2-Pt Conversions: Packers	s 0-2	Or	non	ents	1-1			

SACKS: Clay Matthews 7.5, Nick Perry 7, Mike Daniels 4, Kyler Fackrell 2, Josh Jones 2, Dean Lowry 2, Ahmad Brooks 1.5, Kenny Clark 1.5, Davon House 1, Blake Martinez 1, Jake Ryan 1, Joe Thomas 0.5, PACKERS 31, OPPONENTS 43

AR-SEASON STATI	51	ICS					
RUSHING			No	Yds	Avg	Long	TD
Aaron Jones			75	388	5.2	46t	4
Jamaal Williams			106	386	3.6	25	4
Ty Montgomery			71	273	3.8	37t	3
Brett Hundley			28	207	7.4	22	2
Aaron Rodgers			18	83	4.6	18	0
Randall Cobb			7	19	2.7	10	0
Trevor Davis			2	13	6.5	9	0
Aaron Ripkowski			5	13	2.6	4	0
Jermaine Whitehead			1 3	7 -1	7.0	7 2	0
Devante Mays			ა 316	1388	-0.3 4.4	46t	13
OPPONENTS			370	1479	4.4	37	9
RECEIVING			No	Yds	Avq	Long	TD
Davante Adams			69	828	12.0	55t	9
Randall Cobb			51	502	9.8	46	2
Jordy Nelson			47	443	9.4	58	6
Martellus Bennett			24	233	9.7	33	0
Ty Montgomery			23	173	7.5	23	1
Jamaal Williams			22	231	10.5	54t	2
Geronimo Allison			15	196	13.1	72	0
Lance Kendricks			13	162	12.5	51	1
Richard Rodgers			8 8	83 16	10.4 2.0	25 9	0
Aaron Jones			6	35	5.8	12	0
Trevor Davis			2	14	7.0	9	0
Joe Kerridge			1	3	3.0	3	0
PACKERS			289	2919	10.1	72	21
OPPONENTS			294	3337	11.4	63	22
INTERCEPTIONS			No	Yds	Avg	Long	TD
Damarious Randall			4	35	8.8	21t	1
Ha Ha Clinton-Dix			3	5	1.7	3	0
Kentrell Brice			1	11	11.0	11	0
Blake Martinez			1	3	3.0	3	0
Davon House			1	0	0.0	0	0
Josh Jones			1	0	0.0	0	0
PACKERS			11	54	4.9	21t	1
OPPONENTS			11	156	14.2	75t	1
PUNTING	No	Yds	Avg	Net	ТВ	In 20 LG	Blk
Justin Vogel	57	2573			1	15 62	0
PACKERS	57	2573			1	15 62	0
OPPONENTS	50	2167	43.3	39.0	1	30 59	0
PUNT RETURNS		Ret	FC	Yds	Avg	Long	TD
Trevor Davis		17	17	199	11.7	65	0
Geronimo Allison		1	0	0	0.0	0	0
Jermaine Whitehead		1	0	0	0.0	0	0
PACKERS		19	17	199	10.5	65	0
OPPONENTS		24	21	117	4.9	28	0
KICKOFF RETURNS			No	Yds	Avg	Long	TD
Trevor Davis			25 2	601 28	24.0 14.0	34 17	0
PACKERS			2 7	6 29	23.3	34	0
OPPONENTS			27 25	572	23.3	34 43	0
O ORLINIO			20	312	22.3	75	Ū
FIELD GOALS		1-19	20-2	29 3	0-39	40-49	50 +
Mason Crosby		0/0		7/7	2/4	3/3	1/3
PACKERS		0/0		/7	2/4	3/3	1/3
OPPONENTS		1/1	3	3/3	8/8	8/10	4/5

Crosby: (40G) (28G) (28G, 27G) () (22G) (26G) (59N, 46G) (38B, 35G) (40G, 24G, 50G, 35N) () (57N) (37G, 22G) ()
Opponents: (33G, 21G, 41G) (51G, 53G) (48N, 46G) (47N) (43G) (36G, 34G, 53G) (28G, 44G) (55N, 44G, 19G, 31G) (45G, 44G, 49G) (32G, 39G, 23G) (53G) (36G, 30G) ()

PASSING	Att	Cmp	Yds	Cmp%	Yds/Att	TD	TD%	Int	Int%	Long	Sack/Lost	Rating
Brett Hundley	252	161	1534	63.9	6.09	8	3.2	8	3.2	55t	24/153	78.0
Aaron Rodgers	193	128	1385	66.3	7.18	13	6.7	3	1.6	72	19/142	103.2
PACKERS	445	289	2919	64.9	6.56	21	4.7	11	2.5	72	43/295	89.0
OPPONENTS	428	294	3337	68.7	7.80	22	5.1	11	2.6	63	31/213	98.2



2017 REGULAR-SEASON DEFENSIVE STATISTICS

Official totals - based on coaches' film review, through Week 14 at Cleveland

	Total			Sacks/	Int/	Fum	For	Pass
<u>Player</u>	Tackles	Solo	<u>Asst</u>	<u>Yards</u>	<u>Yards</u>	Rec	<u>Fum</u>	Def
Blake Martinez	. 130	88	42	1.0/8.0	1/3	2	1_	8
Ha Ha Clinton-Dix	. 75	61	14	0.0/0.0	3/5	0	0	8
Jake Ryan	. 70	53	17	1.0/1.0	0/0	1	1	1
Mike Daniels	. 63	38	25	4.0/32.0	0/0	0	1_	0
Kenny Clark	. 60	27	33	1.5/9.5	0/0	0	2	1
Josh Jones	. 58	53	5	2.0/14.0	1/0	0	0	5
Damarious Randall	. 55	44	11	0.0/0.0	4/35	1	0	12
Morgan Burnett	. 52	44	8	0.0/0.0	0/0	0	1	7
Davon House	. 47	40	7	1.0/8.0	1/0	0	0	7
Clay Matthews		30	15	7.5/53.0	0/0	1	1	2
Nick Perry	. 44	28	16	7.0/43.0	0/0	1	1_	1
Kevin King	. 31	23	8	0.0/0.0	0/0	0	0	8
Quinton Dial	. 29	14	15	0.0/0.0	0/0	0	0	1
Josh Hawkins	. 28	24	4	0.0/0.0	0/0	0	1	6
Kyler Fackrell	. 27	18	9	2.0/8.0	0/0	1	0	0
Dean Lowry	. 27	17	10	2.0/21.0	0/0	1	0	1
Kentrell Brice	. 24	21	3	0.0/0.0	1/11	0	0	4
Quinten Rollins	. 18	13	5	0.0/0.0	0/0	1	0	2
Marwin Evans	. 13	12	1	0.0/0.0	0/0	0	1	1
Ahmad Brooks	. 10	8	2	1.5/10.0	0/0	0	0	2
Vince Biegel	. 10	6	4	0.0/0.0	0/0	0	0	0
Lenzy Pipkins	. 8	4	4	0.0/0.0	0/0	0	0	0
Chris Odom		3	5	0.0/0.0	0/0	0	0	0
Jermaine Whitehead	. 5	3	2	0.0/0.0	0/0	0	0	0
Montravius Adams	. 4	1	3	0.0/0.0	0/0	0	0	0
Ricky Jean Francois	. 3	1	2	0.0/0.0	0/0	0	0	0
Joe Thomas	. 3	3	0	0.5/5.5	0/0	0	0	1
Totals	947	677	270	31.0/213.0	11/54	9	10	78

DEFENSIVE SCORING

	Int Fum						
<u>Player</u>	TD	Ret	Ret	<u>Safeties</u>			
Dean Lowry	1	0	1	0			
Damarious Randall	1	1	0	0			
Totals	2	1	1	0			

<u>Defensive touchdowns (2):</u>
Randall — 21-yard INT return at Dallas (10/8)
Lowry — 62-yard fumble return vs. Tampa Bay (12/3)

MISCELLANEOUS

<u>- </u>	
Player	Tackles
Geronimo Allison	2
Jahri Evans	
Randall Cobb	1
Lance Kendricks	1
Corey Linsley	
Jordy Nelson	
Totals	8
Diamen	ED

<u>Player</u>	FR
Jahri Evans	1
Brett Hundley	
Justin McCray	
Aaron Rodgers	
Jason Spriggs	
Totals	5

SPECIAL TEAMS

Player	TT	FR	FF
Marwin Evans	11	0	0
Jeff Janis	5	0	0
Josh Jones	5	0	0
Jermaine Whitehead	5	0	0
Vince Biegel	4	0	0
Trevor Davis		0	0
Aaron Ripkowski	4	0	0
Kyler Fackrell		0	0
Lance Kendricks	3	0	0
Quinten Rollins		1	0
Kentrell Brice		0	0
Blake Martinez		0	0
Jamaal Williams	2	0	0
Geronimo Allison	1	0	0
Mason Crosby		0	0
Derek Hart		0	0
Aaron Jones	1	0	0
Kevin King		0	0
Lenzy Pipkins	1	0	0
Jake Ryan	1	0	0
Joe Thomas	1	0	0
Justin Vogel	1	0	0
Totals	62	1	0

BLOCKED KICKS

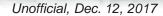
<u>Player</u>	PAT	FG	<u>P</u>
Kenny Clark	1	0	0
Totals	1	0	0



	AL DUADETICAL	DOOTED	STATE OF THE PARTY	Annual Contraction	HANNE STATE	NFL	A STATE OF THE PARTY OF THE PAR	A STATE OF THE PERSON NAMED IN
No	ALPHABETICAL		Ht	Wt	Birthdate	Exp	College	High School Hometown
17		WR	6-1	215	12/24/92	<u>4</u>	Fresno State	Palo Alto, Calif.
<u>90</u> 81	Adams, Montravius		6-4 6-3	304 202	7/24/95 1/18/94	R 2	Auburn Illinois	<u>Vienna, Ga.</u> Riverview, Fla.
69	Bakhtiari, David		6-4	310	9/30/91	5	Colorado	San Mateo, Calif.
45	Biegel, Vince		6-3	246	7/2/93	R	Wisconsin	Wisconsin Rapids, Wis.
55	Brooks, Ahmad		6-3	259	3/14/84	11	Virginia	Fairfax, Va.
44	Brown, Donatello		6-0	190	5/15/91	R	Valdosta State	Kennesaw, Ga.
42	Burnett, Morgan		6-1	209	1/13/89	8	Georgia Tech	College Park, Ga.
6	Callahan, Joe		6-1	216	6/4/93	2	Wesley	Absecon, N.J.
97	Clark, Kenny	DT	6-3	314	10/4/95	2	UCLA	Rialto, Calif.
89	Clark, Michael		6-6	217	10/26/95	R 4	Marshall	St. Petersburg, Fla.
<u>21</u> 18	Clinton-Dix, Ha Ha		6-1 5-10	208 192	12/21/92 8/22/90	4 7	Alabama Kentucky	Orlando, Fla. Alcoa. Tenn.
2	Crosby, Mason		6-1	207	9/3/84	11	Colorado	Georgetown, Texas
76	Daniels, Mike		6-0	310	5/5/89	6	lowa	Blackwood, N.J.
11	Davis, Trevor		6-1	188	7/4/93	2	California	Martinez, Calif.
91	Dial, Quinton	DT	6-5	318	6/21/90	5	Alabama	Pinson, Ala.
73	Evans, Jahri		6-4	318	8/22/83	12	Bloomsburg	Philadelphia, Pa.
25	Evans, Marwin		5-11	211	4/10/93	2	Utah State	Oak Creek, Wis.
51	Fackrell, Kyler		6-5	245	11/25/91	2	Utah State	Mesa, Ariz.
61	Goode, Brett		6-1	255	11/2/84	10	Arkansas	Fort Smith, Ark.
39	Goodson, Demetri		5-11	197	6/11/89	4	Baylor	Spring, Texas
<u>28</u> 31	Hawkins, Josh		5-10 6-0	189 195	1/23/93 7/10/89	7	East Carolina New Mexico State	<u>Kernersville, N.C.</u> Palmdale, Calif.
<u>31</u> 7	Hundley, Brett		6-3	226	6/15/93	3	UCLA	Chandler, Ariz.
83	Janis, Jeff		6-3	219	6/24/91	4	Saginaw Valley State	Tawas City, Mich.
74	John, Ulrick		6-6	309	5/20/92	4	Georgia State	Hinesville, Ga.
33	Jones, Aaron		5-9	208	12/2/94	R	Texas-El Paso	El Paso, Texas
27	Jones, Josh	S	6-2	220	9/20/94	R	North Carolina State	Walled Lake, Mich.
84	Kendricks, Lance		6-3	250	1/30/88	7	Wisconsin	Milwaukee, Wis.
40	Kerridge, Joe	FB	6-0	245	9/17/92	2	Michigan	Traverse City, Mich.
63	Linsley, Corey		6-3	301	7/27/91	4	Ohio State	Boardman, Ohio
94	Lowry, Dean		6-6	296	6/9/94	2	Northwestern	Rockford, III.
<u>50</u> 52	Martinez, Blake Matthews, Clay		6-2 6-3	237 255	1/9/94 5/14/86	9	Stanford Southern California	Oro Valley, Ariz. Agoura Hills, Calif.
32	Mays, Devante		5-10	230	5/26/94	<u>9</u>	Utah State	Livingston, Texas
64	McCray, Justin.		6-3	317	5/31/92	1	Central Florida	Miami, Fla.
87	Nelson, Jordy		6-3	217	5/31/85	10	Kansas State	Riley, Kan.
98	Odom, Chris		6-4	262	9/16/94	R	Arkansas State	Arlington, Texas
77	Pankey, Adam	G/T	6-5	313	2/2/94	R	West Virginia	Hamilton, Ohio
62	Patrick, Lucas		6-3	313	7/30/93	1	Duke	Brentwood, Tenn.
53	Perry, Nick	LB	6-3	265	4/12/90	6	Southern California	Detroit, Mich.
41	Pipkins, Lenzy		6-0	196	11/7/93	R	Oklahoma State	Mansfield, Texas
23	Randall, Damarious		5-11	196	8/29/92	3	Arizona State	Pensacola, Fla.
22	Ripkowski, Aaron		6-1	246	12/20/92	<u>3</u> 4	Oklahoma California	Dayton, Texas
<u>82</u> 47	Rodgers, Richard	LB	6-4 6-2	257 240	1/22/92 2/27/92	3	California Michigan	Shrewsbury, Mass. Cleveland, Ohio
78		T	6-6	301	5/17/94	2	Indiana	Elkhart, Ind.
65	Taylor, Lane	G	6-3	324	11/22/89	5	Oklahoma State	Arlington, Texas
48	Thomas. Joe		6-1	227	5/6/91	3	South Carolina State	Blackville, S.C.
8	Vogel, Justin	P	6-4	219	10/14/93	R	Miami	Tampa, Fla.
35	Whitehead, Jermaine	S	5-11	195	3/12/93	11	Auburn	Greenwood, Miss.
30	Williams, Jamaal	RB	6-0	213	4/3/95	R	Brigham Young	Fontana, Calif.
	ICE SQUAD	2	0.0	004	7/00/04		0 11 51 11	D 1 0 : 0
<u>79</u>	Amichia, Kofi		6-3	304	7/29/94	R	South Florida	Powder Springs, Ga.
<u>86</u>	Evans, Jerod		6-2	240	12/9/94	R R	Marshall Virginia Tooh	Albany, Ga.
93	Gilbert, Reggie		6-3 6-3	232 261	1/16/94 4/1/93	n	Virginia Tech Arizona	<u>Dallas, Texas</u> Laveen, Ariz.
71	Lunsford, Izaah		6-3	310	10/21/93	R	Bowling Green State	Cincinnati, Ohio
13	McCaffrey, Max		6-0	200	5/17/94	1	Duke	Castle Rock, Colo.
46	Pringle, Raysean		6-0	191	8/31/93	R	Southern Utah	Haywayrd, Calif.
56	Thomas, Ahmad		6-0	220	12/15/94	R	Oklahoma	Miami, Fla.
80	Tonyan, Robert		6-5	237	4/30/94	R	Indiana State	McHenry, III.
10	Yancey, DeAngelo	WR	6-1	220	11/18/94	R	Purdue	Atlanta, Ga.
	VE/INJURED							
29	Brice, Kentrell	<u>S</u>	5-11	200	8/11/94	2	Louisiana Tech	Ruston, La.
<u>75</u>	Bulaga, Bryan		6-5	314	3/21/89	8	lowa	Woodstock, III.
20	King, Kevin		6-3	200	5/5/95	R 2	Washington Stanford	Oakland, Calif.
88 	Montgomery, Ty Murphy, Kyle		6-0 6-6	216	1/22/93	<u>3</u>	Stanford Stanford	<u>Dallas, Texas</u> San Clemente, Calif.
<u>68</u> 59	Pepper, Taybor		6-6 6-4	305 245	12/11/93 5/28/94	2 R	Michigan State	San Clemente, Calif. Saline, Mich.
12	Rodgers, Aaron		6-2	225	12/2/83	13	California	Chico, Calif.
24	Rollins, Quinten		5-11	195	7/15/92	3	Miami (Ohio)	Wilmington, Ohio
10	Schum, Jacob		5-10	211	1/21/89	2	Buffalo	Hamburg, N.Y.
57	Talley, David		6-1	236	11/9/94	R	Grand Valley State	Orchard Lake, Mich.
26	Waters, Herb		6-0	188	11/10/92	1	Miami	Homestead, Fla.

THE DOPE SHEET

	Alliton A	and a					OFFICIAL P	ROGRAM AND PUBLICATION, ACME-	The state of the s
	NUMERICAL POSTER					NFL		How	Reg. season
No	NUMERICAL ROSTER	Pos	Ht	Wt	Age	Exp	College	Acquired	GP/GS/DNP/IA
2	Mason Crosby	K	6-1	207	33	11	Colorado	D6c-07	13/0/0/0
6	Joe Callahan	QB	6-1	216	24	2	Wesley	FA-17	0/0/7/0
7	Brett Hundley		6-3	226	24	3	UCLA	D5-15	9/7/4/0
8	Justin Vogel		6-4	219	24	R	Miami	FA-17	13/0/0/0
11	Trevor Davis		6-1	188	24	2	California	D5-16	13/0/0/0
17	Davante Adams		6-1	215	24	4	Fresno State	D2-14	13/13/0/0
18	Randall Cobb		5-10	192	27	7	Kentucky	D2-11	12/12/0/1
21	Ha Ha Clinton-Dix	S	6-1	208	24	4	Alabama	D1-14	13/13/0/0
22	Aaron Ripkowski		6-1	246	24	3	Oklahoma	D6a-15	13/1/0/0
23	Damarious Randall		5-11	196	25	3	Arizona State	D1-15	13/11/0/0
25			5-11	211	24	2	Utah State	FA-16	13/1/0/0
	Marwin Evans								
27	Josh Jones		6-2	220	23	R	North Carolina State	D2b-17	13/4/0/0
28	Josh Hawkins	CB	5-10	189	24	2	East Carolina	FA-16	12/2/0/1
30	Jamaal Williams	RB	6-0	213	22	R	Brigham Young	D4b-17	13/4/0/0
31	Davon House		6-0	195	28	7	New Mexico State	FA-17	10/10/0/3
32	Devante Mays		5-10	230	23	R	Utah State	D7a-17	4/0/4/5
33	•		5-9			R			10/4/0/3
	Aaron Jones			208	23		Texas-El Paso	D5b-17	
35	Jermaine Whitehead		5-11	195	24	1	Auburn	FA-16	7/0/0/0
39	Demetri Goodson	CB	5-11	197	28	4	Baylor	D6-14	0/0/0/1
40	Joe Kerridge	FB	6-0	245	25	2	Michigan	FA-17	4/0/0/0
41	Lenzy Pipkins		6-0	196	24	R	Oklahoma State	FA-17	9/0/0/4
42	Morgan Burnett		6-1	209	28	8	Georgia Tech	D3-10	9/9/0/4
44	Donatello Brown		6-0	190	26	R	Valdosta State	FA-17	1/0/1/4
45	Vince Biegel	LB	6-3	246	24	R	Wisconsin	D4a-17	6/0/0/0
47	Jake Ryan	LB	6-2	240	25	3	Michigan	D4-15	12/10/0/1
48	Joe Thomas		6-1	227	26	3	South Carolina State	FA-15 (PS-Dal.)	9/0/0/4
50	Blake Martinez		6-2	237	23	2	Stanford	D4a-16	13/13/0/0
51	Kyler Fackrell		6-5	245	26	2	Utah State	D3-16	13/1/0/0
52	Clay Matthews	LB	6-3	255	31	9	Southern California	D1b-09	12/12/0/1
53	Nick Perry	LB	6-3	265	27	6	Southern California	D1-12	11/10/0/2
55	Ahmad Brooks		6-3	259	33	11	Virginia	FA-17	9/3/0/4
61	Brett Goode		6-1	255	33	10	Arkansas	FA-08	7/0/0/0
						1			
62	Lucas Patrick		6-3	313	24		Duke	FA-16	9/1/1/3
63	Corey Linsley	C	6-3	301	26	4	Ohio State	D5a-14	13/13/0/0
64	Justin McCray	G	6-3	317	25	1	Central Florida	FA-17	11/6/2/0
65	Lane Taylor	G	6-3	324	28	5	Oklahoma State	FA-13	12/12/0/1
69	David Bakhtia <mark>ri</mark>		6-4	310	26	5	Colorado	D4a-13	9/9/0/4
73			6-4	318	34	12	Bloomsburg	UFA (NO)-17	13/13/0/0
	Jahri Evans								
74	Ulrick John		6-6	309	25	4	Georgia State	FA-17 (PS-Ari.)	4/0/4/2
76	Mike Daniels	DT	6-0	310	28	6	Iowa	D4a-12	11/11/0/2
77	Adam Pankey	G/T	6-5	313	23	R	West Virginia	FA-17	0/0/5/7
78	Jason Spriggs		6-6	301	23	2	Indiana	D2-16	5/3/0/1
81	Geronimo Allison		6-3	202	23	2	Illinois	FA-16	12/0/0/0
82	Richard Rodgers		6-4	257	25	4	California	D3b-14	13/0/0/0
83	Jeff Janis		6-3	219	26	4	Saginaw Valley State	D7-14	13/0/0/0
84	Lance Kendricks	TE	6-3	250	29	7	Wisconsin	FA-17	13/5/0/0
87	Jordy Nelson	WR	6-3	217	32	10	Kansas State	D2a-08	13/13/0/0
89	Michael Clark		6-6	217	22	R	Marshall	FA-17	0/0/0/2
90	Montravius Adams		6-4	304	22	R	Auburn	D3-17	5/0/0/8
91	Quinton Dial		6-5	318	27	5	Alabama	FA-17	10/2/0/3
94	Dean Lowry	DE	6-6	296	23	2	Northwestern	D4b-16	13/11/0/0
97	Kenny Clark	DT	6-3	314	22	2	UCLA	D1-16	12/12/0/1
98	Chris Odom	LB	6-4	262	23	R	Arkansas State	W-17 (Atl.)	6/0/2/5
								· /	
DDACTI	CE SQUAD								
		OB	0.0	000	00	Б	Ministra Tark	EA 47	0.10.10.10
9	Jerod Evans		6-3	232	23	R	Virginia Tech	FA-17	0/0/0/0
10	DeAngelo Yancey	WR	6-1	220	23	R	Purdue	FA-17	0/0/0/0
13	Max McCaffrey	WR	6-2	200	23	1	Duke	FA-17	0/0/0/0
46	Raysean Pringle		6-0	191	24	R	Southern Utah	FA-17	0/0/0/0
56	Ahmad Thomas		6-0	220	22	R	Oklahoma	FA-17	0/0/0/0
71	Izaah Lunsford		6-3	310	24	R	Bowling Green State	FA-17	0/0/0/0
79	Kofi Amichia		6-3	304	23	R	South Florida	FA-17	0/0/0/0
80	Robert Tonyan	TE	6-5	237	23	R	Indiana State	FA-17	0/0/0/0
86	Emanuel Byrd	TE	6-2	240	22	R	Marshall	FA-17	0/0/0/0
93	Reggie Gilbert		6-3	261	24	1	Arizona	FA-17	0/0/0/0
			J U	LUI			,		3, 3, 0, 0
DE0551									
	E/INJURED								
10	Jacob Schum		5-10	211	28	2	Buffalo	W-16 (T.B.)	0/0/0/0
12	Aaron Rodgers		6-2	225	34	13	California	D1-05	6/6/0/0
20	Kevin King		6-3	200	22	R	Washington	D2a-17	9/5/0/3
24	Quinten Rollins		5-11	195	25	3	Miami (Ohio)	D2-15	6/1/0/0
26	Herb Waters		6-0	188	25	1	Miami	FA-16	0/0/0/0
29	Kentrell Brice		5-11	200	23	2	Louisiana Tech	FA-16	6/3/0/1
57	David Talley	LB	6-1	236	22	R	Grand Valley State	FA-17	0/0/0/0
59	Taybor Pepper		6-4	245	23	R	Michigan State	FA-17	4/0/0/0
68	Kyle Murphy		6-6	305	24	2	Stanford	D6-16	3/3/0/0
			6-5	314	28	8	lowa	D1-10	5/5/0/4
<u>75</u>	Bryan Bulaga								
88	Ty Montgomery	KB	6-0	216	24	3	Stanford	D3-15	8/5/0/3





				OFFENSE		
WR:	87	Jordy Nelson	17	Davante Adams	83	Jeff Janis
LT:	69	David Bakhtiari	74	Ulrick John	<u>77</u>	Adam Pankey
LG:	65	Lane Taylor	62	Lucas Patrick		
C:	63	Corey Linsley	64	Justin McCray	62	Lucas Patrick
RG:	73	Jahri Evans	64	Justin McCray		
RT:	78	Jason Spriggs	74	Ulrick John	<u>77</u>	Adam Pankey
TE:	84	Lance Kendricks	82	Richard Rodgers		
WR:	18	Randall Cobb	81	Geronimo Allison	11	Trevor Davis
					<u>89</u>	Michael Clark
QB:	7	Brett Hundley	6	Joe Callahan		
RB:	<u>30</u>	Jamaal Williams	<u>33</u>	<u>Aaron Jones</u>	<u>32</u>	<u>Devante Mays</u>
FB:	22	Aaron Ripkowski	40	Joe Kerridge		
				DEFENSE		
DE:	94	Dean Lowry	91	Quinton Dial		
NT:	97	Kenny Clark	91	Quinton Dial		
DT:	76	Mike Daniels	<u>90</u>	Montravius Adams		
LOLB:	52	Clay Matthews	55	Ahmad Brooks	<u>45</u>	Vince Biegel
ILB:	47	Jake Ryan	48	Joe Thomas		
ILB:	50	Blake Martinez	48	Joe Thomas		
ROLB:	53	Nick Perry	51	Kyler Fackrell	<u>98</u>	Chris Odom
LCB:	31	Davon House	28	Josh Hawkins	<u>41</u>	Lenzy Pipkins
RCB:	23	Damarious Randall	39	Demetri Goodson	<u>44</u>	<u>Donatello Brown</u>
SS:	42	Morgan Burnett	<u>27</u>	<u>Josh Jones</u>		
FS:	21	Ha Ha Clinton-Dix	35	Jermaine Whitehead	25	Marwin Evans
			S	PECIAL TEAMS		
K:	2	Mason Crosby				
P:	<u>8</u>	Justin Vogel				
H:	<u>8</u>	Justin Vogel	18	Randall Cobb		
PR:	11	Trevor Davis	18	Randall Cobb		
KR:	11	Trevor Davis	83	Jeff Janis	<u>33</u>	Aaron Jones
LS:	61	Brett Goode				

OFFENSE

Rookies are underlined

COACH LOCATIONS

- ► Coaches' Box: Edgar Bennett (offensive coordinator), Jeff Blasko (assistant offensive line), Dom Capers (defensive coordinator), Scott McCurley (assistant linebackers), Tim McGarigle (defensive quality control), Omar Young (coaching administrator).
- ➤ Sideline: Brian Angelichio (tight ends), James Campen (offensive line), Luke Getsy (wide receivers), Jerry Montgomery (defensive front assistant), Winston Moss (associate head coach/linebackers), Darren Perry (secondary safeties), David Raih (offensive perimeter), Jason Simmons (assistant special teams), Ben Sirmans (running backs), Mike Trgovac (defensive line), Alex Van Pelt (quarterbacks), Joe Whitt Jr. (secondary cornerbacks), Ron Zook (special teams coordinator).

ROSTER BY POSITION

QUARTERBACK (2)

Joe Callahan Brett Hundley

FULLBACK (2)

Aaron Ripkowski Joe Kerridge

RUNNING BACK (3)

Aaron Jones

Devante Mays

Jamaal Williams

WIDE RECEIVER (7)

Davante Adams
Geronimo Allison
Michael Clark
Randall Cobb
Trevor Davis
Jeff Janis
Jordy Nelson

TIGHT END (2)

Lance Kendricks Richard Rodgers

OFFENSIVE LINE (9)

David Bakhtiari Jahri Evans Ulrick John Corey Linsley Justin McCray Adam Pankey Lucas Patrick Jason Spriggs Lane Taylor

DEFENSIVE LINE (5)

Montravius Adams Kenny Clark Mike Daniels Quinton Dial Dean Lowry

Rookies are underlined

LINEBACKER (9)

Vince Biegel
Ahmad Brooks
Kyler Fackrell
Blake Martinez
Clay Matthews
Chris Odom
Nick Perry
Jake Ryan
Joe Thomas

CORNERBACK (6)

Donatello Brown
Demetri Goodson
Josh Hawkins
Davon House
Lenzy Pipkins
Damarious Randall

SAFETY (5)

Morgan Burnett
Ha Ha Clinton-Dix
Marwin Evans
Josh Jones
Jermaine Whitehead

SPECIALIST (3)

Mason Crosby Brett Goode Justin Vogel

Mike Trgovac..... TER-guh-vac

PRONUNCIATION GUIDE **PLAYERS** Montravius Adamsmon-TRAY-vee-us Izaah Lunsfordi-ZAY-uh Kofi Amichia......KOE-fee uh-MEE-chee-uh Taybor PepperTAY-burr David Bakhtiari bock-tee-R-ee Damarious Randallduh-MAIR-ee-us Kentrell Briceken-TRELL **COACHES** Ahmad Brooksuh-MAHD Brian Angelichio.....an-juh-LEEK-o Bryan Bulaga buh-LAH-guh James CampenKAMP-en Jahri Evans jah-REE Mark Lovatluh-VOTT Jerod Evans juh-ROD Tim McGarigle.....mac-GARGLE Kyler FackrellFACK-rull David Raih RYE

Joe Kerridge......KAIR-idge



HOW THE PACKERS WERE BUILT

Year	Record	Draft (30)	Waivers (1)	Free Agents (22)
2007	13-3	K Mason Crosby D6c		
2008	6-10	WR Jordy Nelson D2a		LS Brett Goode
2009	11-5	LB Clay Matthews D1b		
2010	10-6	S Morgan Burnett D3		
2011	15-1	WR Randall Cobb D2		
2012	11-5	LB Nick Perry D1		
		DT Mike Daniels D4a		
2013	8-7-1	T David Bakhtiari D4a		G Lane Taylor
2014	12-4	S Ha Ha Clinton-Dix D1		
		WR Davante Adams D2		
		TE Richard Rodgers D3b		
		C Corey Linsley D5a		
		CB Demetri Goodson D6		
		WR Jeff Janis D7		
2015	10-6	CB Damarious Randall D1		LB Joe Thomas (PS-Dal.)
		LB Jake Ryan D4		
		QB Brett Hundley D5		
		FB Aaron Ripkowski D6a		
2016	10-6	DT Kenny Clark D1		WR Geronimo Allison
		T Jason Spriggs D2		QB Joe Callahan
		LB Kyler Fackrell D3		S Marwin Evans
		LB Blake Martinez D4a		CB Josh Hawkins
		DE Dean Lowry D4b		FB Joe Kerridge
		WR Trevor Davis D5		G Lucas Patrick
				S Jermaine Whitehead
2017	7-6	S Josh Jones D2b	LB Chris Odom (ATL)	LB Ahmad Brooks
		DT Montravius Adams D3		CB Donatello Brown
		LB Vince Biegel D4a		WR Michael Clark
		RB Jamaal Williams D4b		DT Quinton Dial
		RB Aaron Jones D5b		G Jahri Evans (UFA-NO)
		RB Devante Mays D7a		CB Davon House (D4-11)
		•		T Ulrick John (PS-Ari.)
				TE Lance Kendricks
				G Justin McCray
				G/T Adam Pankey
				CB Lenzy Pipkins
				P Justin Vogel

TEAM STATISTICS/STARTERS

OFI	EI	NSI	Ξ					F	irst	Dοι	vns	Thi	d Fourt	h To	tal Of	fense	Net	Rushi	ng	Net	Pas	sing			QB	Punts	Punts	Pen	Fumbles	2-pt	
Date/0	Орр		_ 1	2	3	4	ОТ	То	t R	u I	Pa P	e Dov	ns Down	s Pl	Yds	Avg	Att	Yds	ΤĎ	Att	-Con	n-Int	Yds	TD	Sacked	No/Avg	NetAvg	No/Yds	No-Lost	Conv	Poss
9/10		Sea	0	0	14	3	0	2	6 8	3	16	2 9-1	6 0-0	74	370	5.0	28	84	1	42	28	1	286	1	4	5/43.8	42.4	8/70	1-0	0-0	10
9/17	at	Atl	7	0	3	13	0	2	4 4	4	18	2 5-1	2 3-3	68	367	5.4	15	59	1	50	33	1	308	2	3	3/39.7	39.7	10/70	1-1	0-1	11
9/24		Cin	7	0	7	10	3	2	2 4	4	15	3 7-1	5 0-0	65	344	5.3	17	64	0	42	28	1	280	3	6	6/49.3	44.2	4/33	0-0	0-0	12
9/28		Chi	14	7	7	7	0	1	7 :	5	9	3 7-1	4 1-1	53	260	4.9	24	91	1	27	19	0	169	4	2	5/47.6	46.2	7/55	0-0	0-0	11
10/8	at	Dal	6	6	3	20	0	2	5 9	9 .	13	3 3-	1-1	58	342	5.9	25	160	1	29	19	0	182	3	4	2/48.5	49.0	6/38	1-1	0-1	7
10/15	at	Min	0	10	0	0	0	14	4 :	2	11	1 4-1	7 2-3	65	227	3.5	24	72	0	37	20	3	155	1	4	6/43.8	44.7	8/92	2-0	0-0	12
10/22		NO	7	7	0	3	0	1	6 8	В	4	4 4-1	1 0-0	50	260	5.2	24	181	2	25	12	1	79	0	1	5/47.6	46.2	8/54	2-0	0-0	10
11/6		Det	0	3	0	14	0	2	1 3	7	13	1 2-	0-2	58	311	5.4	17	78	2	38	26	0	233	0	3	3/42.7	39.7	2/20	0-0	0-0	9
11/12	at	Chi	3	7	3	10	0	18	8 (6	10	2 7-1	6 1-1	65	342	5.3	37	160	1	25	18	0	182	1	3	4/40.0	38.0	5/35	0-0	0-0	11
11/19		Bal	0	0	0	0	0	1	6 :	5	11	0 4-1	3 1-4	67	265	4.0	25	75	0	36	21	3	190	0	6	5/40.4	34.8	5/53	4-2	0-0	13
11/26	at	Pit	14	0	7	7	0	1	5 (6	8	1 6-1	3 1-1	54	307	5.7	24	80	1	26	17	0	227	3	4	5/48.2	46.4	3/27	0-0	0-0	11
12/3		TB	3	14	0	3	6	1	6 10)	5	1 5-1	2 0-0	53	276	5.2	29	199	2	22	13	1	77	0	2	4/45.3	42.3	7/47	0-0	0-0	11
12/10	at	Cle	7	0	0	14	6	2	4	7	14	3 8-1	6 2-3	74	341	4.6	27	85	1	46	35	0	256	3	1	4/47.8	41.5	3/20	0-0	0-0	10
12/17	at	Car																													
12/23		Min																													
12/31	at	Det																													
SEAS	SON		68	54	441	104	15	254	4 81	1 14	7 2	6 71-1	71 12-19	804	4012	5.0	316	1388	13	445	289	11	2624	21	43	57/45.1	42.7	76/614	11-4	0-2	138

DEI	E	NSI	Ε					Fi	irst D	ow	ns	Third	Fourth	Tota	al Offe	nse	Net	Rushi	ng	Net	Pas	sing			QB	Punts	Punts	Pen	Fumbles	2-pt	
Date/0	Орр		_ 1	2	3	4	ОТ	Tot	t Ru	Pa	a Pe	Downs	Downs	PI	Yds	Avg	Att	Yds	ΤĎ	Att	-Cor	n-Int	Yds	TD	Sacked	No/Avg	NetAvg	No/Yds	No-Lost	Conv	Poss
9/10		Sea	0	3	3	3	0	12	2 3	3	3 1	3-12	0-0	48	225	4.7	18	90	0	27	14	0	135	0	3	6/45.8	45.8	8/50	1-1	0-0	10
9/17	at	Atl	7	17	10	0	0	19	7	12	2 0	5-11	0-0	58	364	6.3	27	141	2	28	19	0	223	1	3	4/41.3	41.3	6/34	0-0	0-0	9
9/24		Cin	7	14	0	3	0	21	1 6	13	3 2	4-12	0-0	60	301	5.0	30	110	0	27	21	0	191	2	3	6/49.3	37.7	7/68	1-1	0-0	11
9/28		Chi	0	7	0	7	0	20	7	11	1 2	5-12	2-2	64	308	4.8	30	103	1	33	21	2	205	1	1	3/49.0	47.3	8/62	2-2	0-0	11
10/8	at	Dal	7	14	0	10	0	26	3 10	15	5 1	7-12	3-3	72	408	5.7	35	163	1	35	25	1	245	3	1	1/38.0	38.0	7/70	3-2	0-0	9
10/15	at	Min	0	14	3	6	0	24	1 7	13	3 4	4-12	0-1	70	351	4.9	32	112	1	38	24	1	239	1	0	4/38.8	36.8	7/65	2-1	0-0	13
10/22		NO	0	7	9	10	0	25	5 7	16	3 2	8-15	1-1	75	485	6.5	36	161	2	38	27	2	324	1	1	2/39.0	39.0	7/80	1-0	0-0	11
11/6		Det	7	7	3	13	0	24	1 4	19	9 1	8-13	0-0	67	417	6.2	33	64	1	33	26	0	353	2	1	0/0.0	0.0	2/19	2-1	0-0	8
11/12	at	Chi	3	3	0	10	0	14	1 1	12	2 1	4-14	0-1	57	323	5.7	17	55	0	35	21	0	268	1	5	5/48.2	39.8	8/78	1-1	0-0	11
11/19		Bal	0	6	7	10	0	14	1 4	7	7 3	3-14	1-1	57	219	3.8	26	58	1	28	22	1	161	1	3	7/41.4	37.3	3/30	1-0	0-0	14
11/26	at	Pit	6	8	7	10	0	28	3 6	21	1 1	8-13	1-1	70	462	6.6	24	121	0	45	33	2	341	4	1	3/32.3	32.3	5/45	1-1	1-1	11
12/3		TB	7	3	0	10	0	25	5 8	16	3 1	9-16	0-0	74	395	5.3	35	165	0	32	21	0	230	2	7	5/35.2	34.8	8/74	3-1	0-0	10
12/10	at	Cle	7	7	7	0	0	17	7 5	12	2 0	7-13	0-0	57	345	6.1	27	136	0	28	20	2	209	3	2	4/52.3	36.5	6/45	1-0	0-0	10
12/17	at	Car																													
12/23		Min																													
12/31	at	Det																													
SEAS	SON		51	110	49	92	0	269	75	175	19	75-169	8-10	829	4603	5.6	370	1479	9	428	294	111	3124	1 22	31	50/43.3	39.0	82/720	19-11	1-1	138

OFFE	NSI	VE STA	ARTERS													
9/10 9/17 9/24 9/28 10/8 10/15 11/22 11/6 11/12 11/19 11/26 12/3	at at at	Sea Atl Cin Chi Dal Min NO Det	ARTERS WR J.Nelson	WR R.Cobb R.Cobb D.Adams R.Cobb R.Cobb R.Cobb R.Cobb R.Cobb R.Cobb R.Cobb	L.Kendricks L.Kendricks L.Kendricks	D.Bakhtiari K.Murphy K.Murphy L.Taylor	L.Taylor L.Taylor L.Patrick J.McCray L.Taylor J.McCray L.Taylor L.Taylor L.Taylor L.Taylor L.Taylor	C.Linsley C.Linsley C.Linsley C.Linsley C.Linsley C.Linsley C.Linsley C.Linsley C.Linsley C.Linsley C.Linsley C.Linsley	J.Evans J.Evans J.Evans J.Evans J.Evans J.Evans J.Evans J.Evans J.Evans J.Evans J.Evans	K.Murphy J.McCray B.Bulaga J.McCray B.Bulaga B.Bulaga B.Bulaga	2nd TE L.Kendricks	3rd V D.Ada D.Ada D.Ada D.Ada D.Ada D.Ada D.Ada D.Ada D.Ada	ms A. ms A. ms A. ms A. ms A. ms A. ms B. ms B. ms B. ms B. ms B. ms B.	B Rodgers Rodgers Rodgers Rodgers Rodgers Hundley Hundley Hundley Hundley Hundley Hundley	RB T.Montgomery T.Montgomery T.Montgomery T.Montgomery A.Jones A.Jones A.Jones A.Jones J.Williams J.Williams J.Williams	FB A.Ripkowski
12/10	at	Cle	J.Nelson	R.Cobb	L.Kendricks	D.Bakhtiari		C.Linsley		J.Spriggs		D.Ada		Hundley	J.Williams	
12/17 12/23 12/31																
DEFE	NSI	VE STA	ARTERS													
9/10 9/17 9/24 9/28 10/8 10/15 10/22 11/6 11/12 11/19 11/26 12/3 12/10 12/17 12/23 12/31	at at at at	Sea Atl Cin Chi Dal Min NO Det Chi Bal Pit TB Cle Car Min Det	DE D.Lowry D.Lowry D.Lowry D.Lowry D.Lowry D.Lowry D.Lowry D.Lowry D.Lowry D.Lowry D.Lowry D.Lowry	DT M.Daniels M.Daniels Q.Dial M.Daniels M.Daniels M.Daniels M.Daniels M.Daniels M.Daniels M.Daniels	NT K.Clark	LOLB C.Matthews C.Matthews A.Brooks C.Matthews N.Perry N.Perry C.Matthews C.Matthews N.Perry C.Matthews N.Perry N.Perry C.Matthews A.Brooks	S J.Ryan S M.Burnett B.Martinez S J.Ryan J.Ryan J.Ryan J.Ryan S B.Martinez B.Martinez J.Ryan J.Ryan J.Ryan J.Ryan	B.Martinez B.Martinez B.Martinez B.Martinez M.Burnett	A.Brook C.Matth C.Matth N.Perry N.Perry C.Matth K.Fackre N.Perry	ews D.Hou ews D.Ran D.Hou D.Hou D.Ran ews D.Hou	see D.Ranc dall K.King dall K.King dall J.Hawk lse K.King dall D.Hous lse D.Ranc lse D.Ranc lse D.Ranc	dall	SS M.Burnett (.Brice M.Evans M.Burnett M.Burnett M.Burnett M.Brice (.Brice J.Jones J.Jones M.Burnett M.Burnett M.Burnett M.Burnett M.Burnett	FS H.Clinton-I	Dix O.Rollins Dix M.Burnett Dix	

RUSHIN	NG	T.M	lontge	omer	у	:	A.R	odge	ers		:	J.W	/illian	ns		:	R.C	obb			:	A.J	lones	;		:	A.R	lipko	wsk	i	
		No	Yds			<u>TD</u> :	No	Yds	Avg	Lg	TD:	No	<u>Yds</u>	Avg	Lg	<u>TD</u> :	No	<u>Yds</u>	Avg	Lg	TD:	No	Yds	Avg	Lg T	<u>D</u> :	No	<u>Yds</u>	Avg	Lg :	TD
9/10	Sea	19	54	2.8	8	1 :	7	21	3.0	13	0 :	2	9	4.5	6	0 :	0	0			0 :		(Inactive))	:	0	0			0
9/17 at	Atl	10	35	3.5	7	1 :	2	8	4.0	9	0 :	2	6	3.0	4	0:	1	10	10.0	10	0 :	0	0			0:	0	0			0
9/24	Cin	12	35	2.9	8	0 :	4	23	5.8	13	0:	1	6	6.0	6	0 :		(Inactiv	e)						- :					
9/28	Chi	5	28	5.6	11	0 :	1	-1	-1.0	-1	0 :	4	11	2.8	4	0 :	0	0			0 :	13	49	3.8	11	1:	1	4	4.0	4	0
10/8 at	Dal		(Inactiv	e)	:	4	32	8.0	18	0:	1	1	1.0	1	0:	0	0			0 :	19	125	6.6	22	1:	1	2	2.0	2	0
10/15 at	Min	10	28	2.8	7	0 :	0	0			0 :	0	0			0 :	0	0			0 :	13	41	3.2	9	0 :	0	0			0
10/22	NO	4	6	1.5	5	0:	(1	njured	Reser	ve)	:	0	0			0:	0	0			0:	17	131	7.7	46t	1:	0	0			0
11/6	Det	5	33	6.6	9	0:	(1	njured	Reser	ve)	:	1	1	1.0	1t	1 :	1	1	1.0	1	0 :	5	12	2.4	4	0:	0	0			0
11/12 at	Chi	6	54	9.0	37t	1 :	(I	njured	Reser	ve)	:	20	67	3.4	7	0 :	4	8	2.0	6	0 :	3	12	3.0	6	0 :	2	3	1.5	2	0
11/19	Bal		(Inactiv	e)	:	(1	njured	Reser	ve)	:	18	57	3.2	8	0:	1	0	0.0	0	0 :		(Inactive))	:	0	0			0
11/26 at	Pit		(Inactiv	e)	:	(I	njured	Reser	ve)	:	21	66	3.1	12	1 :	0	0			0 :		(Inactive))	:	1	4	4.0	4	0
12/3	TB	(Injured	Reser	ve)	;	(I	njured	Reser	ve)	:	21	113	5.4	25	1:	0	0			0 :	1	20	20.0 2	20t	1:	0	0			0
12/10 at	Cle	(Injured	Reser	ve)	:	(1	njured	Reser	ve)	:	15	49	3.3	12	1 :	0	0			0 :	4	-2	-0.5	1	0:	0	0			0
12/17 at	Car					:					:					:					:					:					
12/23	Min					:					:					:					:					:					
12/31 at	Det					:					:					:					:					:					
SEASON		71	273	3.8	37t	3	18	83	4.6	18	0	106	386	3.6	25	4:	7	19	2.7	10	0	75	388	5.2 4	l6t	4:	5	13	2.6	4	0
CAREER		151	744	4.9	61	6 :	519 2	2627	5.1	35	25 :	106	386	3.6	25	4	57	354	6.2	67	0 :	75	388	5.2 4	l6t	4:	39	163	4.2	15	2

RUS	HI	<u>NG</u>	B.H No	undle Yds	ey Avg	La	TD
9/10		Sea			Did No		
9/17	at	Atl			Did No		/) :
9/24		Cin			Did No		ν̈́ :
9/28		Chi	0	0`			0
10/8	at	Dal		(Did No	t Play	/) :
10/15	at	Min	1	3	3.0	3	/) 0 1
10/22		NO	3	44	14.7	22	1:
11/6		Det	4	22	5.5	12	1 :
11/12	at	Chi	2	16	8.0	17	0 0 0 0
11/19		Bal	3	19	6.3	12	0 :
11/26	at	Pit	1	6	6.0	6	0
12/3		TB	7	66	9.4	18	0:
12/10	at	Cle	7	31	4.4	19	0
12/17	at	Car					:
12/23		Min					
12/31	at	Det					:
SEAS	ON		28	207	7.4	22	2
CARE	ER		31	205	6.6	22	2

ADDITIONAL REGULAR-SEASON RUSHING: T.Davis 2-13, J.Whitehead 1-7, D.Mays 3--1.

PASSING	A.R	odgers								B.H	undley							
	<u>Att</u>	Com	Pct	<u>Yds</u>	Sk/Yd	TD	Lg	<u>Int</u>	Rtng	Att	<u>Com</u>	Pct	<u>Yds</u>	Sk/Yd	<u>TD</u>	Lg	<u>Int</u>	Rtng
9/10 Sea	42	28	66.7	311	4/25	1	32t	1	86.5				(D	id Not Play)				
9/17 at Atl	50	33	66.0	343	3/35	2	33t	1	90.7				(D	id Not Play)				
9/24 Cin	42	28	66.7	313	6/33	3	72	1	102.6				(D	id Not Play)				
9/28 Chi	26	18	69.2	179	2/10	4	58	0	128.0	1	1	100.0	0	0/0	0	0	0	79.2
10/8 at Dal	29	19	65.5	221	4/39	3	33	0	122.9				(0	oid Not Play)				
10/15 at Min	4	2	50.0	18	0/0	0	10	0	62.5	33	18	54.5	157`	4/20	1	26	3	39.6
10/22 NO				(1	njured Rese	rve)				25	12	48.0	87	1/8	0	14	1	39.9
11/6 Det				Ì	njured Rese	rve)				38	26	68.4	245	3/12	0	46	0	86.0
11/12 at Chi				Ì	njured Rese	rve)				25	18	72.0	212	3/30	1	42	0	110.8
11/19 Bal					njured Rese					36	21	58.3	239	6/49	0	33	3	43.6
11/26 at Pit					njured Rese					26	17	65.4	245	4/18	3	55t	0	134.3
12/3 TB					njured Rese					22	13	59.1	84	2/7	Ō	14	1	48.3
12/10 at Cle					njured Rese					46	35	76.1	265	1/9	3	30t	0	111.2
12/17 at Car				ζ.	.,	,				"								
12/23 Min																		
12/31 at Det										1								
SEASON	193	128	66.3	1385	19/142	13	72	3	103.2	252	161	63.9	1534	24/153	8	55t	8	78.0
CAREER	4850	3162	65.2		360/2305	310	93t	75	104.1	262	163	62.2	1551	24/153	8	55t	9	74.5

RECE	ΞΙ۷	ING	R.	Cobb)		:	J.N	lelso	n			. D./	Adam	s		:	T.N	/lontg	jome	ry		: M.E	Benne	ett		:	L.K	endr	icks		
			No	Yds	Avg	Lg	TD:	No	<u>Yds</u>	Avg	Lg	<u>TD</u>	<u>No</u>	<u>Yds</u>	Avg	Lg	TD:	No	Yds	Avg	Ĺg	<u>TD</u>	: <u>No</u>	<u>Yds</u>	Avg	Lg	TD:	<u>No</u>	<u>Yds</u>	Avg	Lg :	<u>TD</u>
9/10		Sea	9	85	9.4	29	0 :	7	79	11.3	32t	1	: 3	47	15.7	21	0:	4	39	9.8	20	0	; 3	43	14.3	26	0 :	2	18	9.0	9	0
9/17	at	Atl	6	60	10.0	23	0 :	0	0			0	8	99	12.4	33t	1:	6	75	12.5	23	1	: 5	47	9.4	18	0:	0	0			0
9/24		Cin		(Inactiv	e)	:	6	52	8.7	23	2	: 3	60	20.0	41	0 :	8	15	1.9	5	0	: 3	12	4.0	6	0:	2	52	26.0	51	1
9/28		Chi	4	44	11.0	26	1:	4	75	18.8	58	2	: 2	13	6.5	8	1:	0	0			0	: 6	39	6.5	26	0:	1	0	0.0	0	0
10/8	at	Dal	4	29	7.3	13	0 :	2	24	12.0	14	1	: 7	66	9.4	14	2:		(Inactiv	e)		: 3	53	17.7	33	0:	1	24	24.0	24	0
10/15	at	Min	3	28	9.3	14	0 :	6	60	10.0	26	0	5	54	10.8	19	1:	1	3	3.0	3	0	: 2	22	11.0	14	0:	0	0			0
10/22		NO	2	15	7.5	14	0 :	1	13	13.0	13	0	: 2	12	6.0	8	0:	1	9	9.0	9	0	: 2	17	8.5	12	0:	0	0			0
11/6		Det	5	58	11.6	46	0 :	4	35	8.8	12	0	: 7	53	7.6	9	0 :	1	18	18.0	18	0	:	(Inactiv	e)	:	2	32	16.0	21	0
11/12	at	Chi	3	52	17.3	38	0 :	3	20	6.7	14	0	: 5	90	18.0	42	1:	2	14	7.0	7	0	: (Not W	th Tea	m)	:	1	9	9.0	9	0
11/19		Bal	3	34	11.3	18	0 :	2	24	12.0	17	0	: 8	126	15.8	33	0:		(Inactiv	e)		: (Not Wi	ith Tea	m)	:	1	5	5.0	5	0
11/26	at	Pit	4	58	14.5	39t	1:	3	11	3.7	7	0	: 5	82	16.4	55t	1:		į (Inactiv	e)		: (Not Wi	ith Tea	m)	:	0	0			0
12/3		TB	0	0			0 :	5	17	3.4	6	0	: 4	42	10.5	14	0:	((Injured	Rese	ve)		: (Not Wi	ith Tea	m)	:	1	11	11.0	11	0
12/10	at	Cle	8	39	4.9	16	0 :	4	33	8.3	12	0	: 10	84	8.4	25t	2	(Injured	Rese	ve)		: (Not Wi	ith Tea	m)	:	2	11	5.5	6	0
12/17	at	Car					:						:				:		. ,		,		:			•						
12/23		Min					:						:				:						:				:					
12/31	at	Det					:						:				:						:				:					
SEASO	N		51	502	9.8	46	2	47	443	9.4	58	6	69	828	12.0	55t	9:	23	173	7.5	23	1	: 24	233	9.7	33	0:	13	162	12.5	51	1
CAREE	R		417	4990	12.0	70t	37	544	7809	14.4	93t	69	232	2754	11.9	66t	24	82	657	8.0	31t	3	427	4520	10.6	58	30	217	2294	10.6	80t	18

RECEI	VING	G./	Allisc	n		:	R.R	odge	ers			T.D	avis			:	J.W	/illiai	ms			A.R	ipko	wski		:	A.J	ones	i		
		No	Yds	Avg	Lg	<u>TD</u> :	No	Yds	Avg	Lg	TD	<u>No</u>	Yds	Avg	Lg	TD:	No	Yds	Avg	Lg	TD	<u>No</u>	Yds	Avg	Lg	TD:	No	Yds	Avg	Lg]	ΓD
9/10	Sea	(1	Reserv	e/Susp	ende	d) :	0	0			0	0	0			0 :	0	0			0	0	0			0:		(Inactive	e) _	
9/17 at	Atl	3	24	8.0	13	0:	2	22	11.0	14	0	: 1	9	9.0	9	0:	1	5	5.0	5	0	1	2	2.0	2	0:	0	0			0
9/24	Cin	6	122	20.3	72	0 :	0	0			0	0	0			0 :	0	0			0	0	0			0:	0	0			0
9/28	Chi	0	0			0:	0	0			0	0	0			0:	1	2	2.0	2	0	: 1	6	6.0	6	0:	0	0			0
10/8 at	Dal	0	0			0 :	1	16	16.0	16	0	0	0			0 :	0	0			0	0	0			0:	1	9	9.0	9	0
10/15 at	Min	1	7	7.0	7	0 :	0	0			0	0	0			0 :	0	0			0	1	0	0.0	0	0:	1	1	1.0	1	0
10/22	NO	1	14	14.0	14	0:	0	0			0	: 0	0			0:	0	0			0	. 0	0			0:	3	7	2.3	4	0
11/6	Det	0	0			0 :	1	5	5.0	5	0	1	5	5.0	5	0 :	2	31	15.5	18	0	1	9	9.0	9	0:	2	-1	-0.5	2	0
11/12 at	Chi	0	0			0:	1	8	8.0	8	0	: 0	0			0:	1	7	7.0	7	0	1	12	12.0	12	0:	1	0	0.0	0	0
11/19	Bal	0	0			0 :	1	3	3.0	3	0	0	0			0 :	4	38	9.5	16	0	1	6	6.0	6	0:		(Inactive	e)	
11/26 at	Pit	0	0			0 :	1	25	25.0	25	0	. 0	0			0:	4	69	17.3	54t	1	: 0	0			0:		(Inactive	e)	
12/3	TB	0	0			0 :	1	4	4.0	4	0	0	0			0:	2	10	5.0	12	0	. 0	0			0:	0	0			0
12/10 at	Cle	4	29	7.3	9	0 :	0	0			0	. 0	0			0 :	7	69	9.9	30t	1	0	0			0:	0	0			0
12/17 at	Car					:						:				:						:				:					
12/23	Min					:						:				:						:				:					
12/31 at	Det					:						:				:						:				:					
SEASON		15	196	13.1	72	0 :	8	83	10.4	25	0	2	14	7.0	9	0 :	22	231	10.5	54t	2	6	35	5.8	12	0:	8	16	2.0	9	0
CAREER		27	398	14.7	72	2 :	116	1089	9.4	61t	12	5	38	7.6	9t	1	22	231	10.5	54t	2	16	99	6.2	18	1;	8	16	2.0	9	0

ADDITIONAL REGULAR-SEASON RECEIVING: J.Kerridge 1-3.

RUS	HII	NG		T.M	lonto	gome	ery							Α.	Rodg	ers							:	J.V	Villia	ms						
				Firs	st Ha	lf		Se	econ	d Ha	If/OT	· :	:	Fir	st Ha	alf		S	ecor	nd Ha	alf/O	Т		Fire	st Ha	alf		Se	con	d Ha	If/OT	Ī
			No	Yds	Avg	Lq	TD	No	Yds	Avg	Lg	TD	No	Yds	Avg	Lq	TD	No	Yds	Avg	Lq	TD	No	Yds	Avg	Lq	TD	No '	Yds	Avg	Lq	<u>TD</u>
9/10		Sea	8	16	2.0	3	0	11	38	3.5	8	1	1	5	5.0	5	0	6	16	2.7	13	0	: 1	3	3.0	3	0	1	6	6.0	6	0
9/17	at	Atl	6	14	2.3	7	1	4	21	5.3	7	0	1	-1	-1.0	-1	0	1	9	9.0	9	0	: 1	2	2.0	2	0	1	4	4.0	4	0
9/24		Cin	4	10	2.5	7	0	8	25	3.1	8	0	1	9	9.0	9	0	3	14	4.6	13	0	: 1	6	6.0	6	0	0	0			0
9/28		Chi	5	28	5.6	11	0	0	0			0	1	-1	-1.0	-1	0	0	0			0	: 4	11	2.8	4	0	0	0			0
10/8	at	Dal				(1	Inactiv	e)					0	0			0	4	32	8.0	18	0	. 0	0			0	1	1	1.0	1	0
10/15	at	Min	6	13	2.2	7`	0	4	15	3.8	6	0	0	0			0	0	0			0	: 0	0			0	0	0			0
10/22		NO	3	6	2.0	5	0	1	0	0.0	0	0				(1	njured	l Rese	rve)				: 0	0			0	0	0			0
11/6		Det	2	17	8.5	9	0	3	16	5.3	8	0				(1	njured	l Rese	rve)				: 0	0			0	1	1	1.0	1t	1
11/12	at	Chi	6	54	9.0	37t	1	0	0			0				(1	njured	l Rese	rve)				: 0	0			0	20	67	3.4	7	0
11/19		Bal				(1	Inactiv	e)				:				(1	njured	l Rese	rve)				: 9	34	3.8	8	0	9	23	2.6	7	0
11/26	at	Pit				(1	Inactiv	e)								(1	njured	l Rese	rve)				: 9	31	3.4	12	0	12	35	2.9	9	1
12/3		TB				(1	Injured	Res	erve)							(1	njured	l Rese	rve)				: 11	66	6.0	25	1	10	47	4.7	9	0
12/10	at	Cle				(1	Injured	l Res	erve)			:				(1	njured	l Rese	rve)				: 5	15	3.0	6	0	10	34	3.4	12	1
12/17	at	Car																					:									
12/23		Min										:											:									
12/31	at	Det																					:									
SEAS	ON		40	158	3.8	37t	2	31	115	3.7	8	1	4	12	3.0	9	0	14	71	5.1	18	0	41	168	4.1	25	1	65	218	3.4	12	3

RUSHING		R.C	obb									Α.,	Jone	s								A.F	Ripko	wsk	i					
		Firs	st Ha	lf		Se	cond	d Hal	f/OT			Fir	st Ha	alf		S	eco	nd Ha	alf/O	Т		Fire	st Ha	lf		Se	con	d Ha	If/OT	•
	No	<u>Yds</u>	Avg	Lg	<u>TD</u>	No	Yds	Avg	Lg	TD :	No	Yds	Avg	Lg	<u>TD</u>	No	Yds	Avg	Lg	TD	No	<u>Yds</u>	Avg	Lg	<u>TD</u>	No Y	/ds	Avg	Lg :	<u>TD</u>
9/10 Sea	0	0			0	0	0			0			_	_(I	nactiv	e)		_	_		0	0			0	0	0			0
9/17 at Atl	1	10	10.0	10	0	0	0			0	0	0		`	0	0	0			0	0	0			0	0	0			0
9/24 Cin				(1	nactiv	e)				:	0	0			0	0	0			0	0	0			0	0	0			0
9/28 Chi	0	0			0	0	0			0	4	12	3.0	6	1	9	37	4.1	11	0	. 0	0			0	1	4	4.0	4	0
10/8 at Dal	0	0			0	0	0			0	7	33	4.7	13	1	12	92	7.7	22	0	1	2	2.0	2	0	0	0			0
10/15 at Min	0	0			0	0	0			0 :	6	17	2.8	5	0	7	24	3.4	9	0	. 0	0			0	0	0			0
10/22 NO	0	0			0	0	0			0	10	97	9.7	46t	1	7	34	4.9	21	0	0	0			0	0	0			0
11/6 Det	1	1	1.0	1	0	0	0			0 :	4	9	2.3	4	0	1	3	3.0	3	0	: 0	0			0	0	0			0
11/12 at Chi	1	-1	-1.0	-1	0	3	9	3.0	6	0	3	12	4.0	6	0	0	0			0	. 0	0			0	2	3	1.5	2	0
11/19 Bal	1	0	0.0	0	0	0	0			0				(1	nactiv	e)					: 0	0			0	0	0			0
11/26 at Pit	0	0			0	0	0			0 :				(Ì	nactiv	e)					: 1	4	4.0	4	0	0	0			0
12/3 TB	0	0			0	0	0			0	0	0			0	1	20	20.0	20t	1	. 0	0			0	0	0			0
12/10 at Cle	0	0			0	0	0			0 :	4	-2	-0.5	1	0	0	0			0	: 0	0			0	0	0			0
12/17 at Car										:											:									
12/23 Min										:											:									
12/31 at Det																					:									
SEASON	4	10	2.5	10	0	3	9	3.0	6	0	38	178	4.7	46t	3	37	210	5.7	22	1	2	6	3.0	2	0	3	7	2.3	4	0

RUS	HII	<u>NG</u>		B.F	lund	ley						:
				Firs	st Ha	lf		Se	con	d Ha	If/OT	· :
			No	<u>Yds</u>	Avg	Lg	TD	No	<u>Yds</u>	Avg	Lg	TD:
9/10		Sea				1)	Did No	t Play	/)			:
9/17	at	Atl					Did No					:
9/24		Cin				1)	Did No	it Play	/)			:
9/28		Chi	0	0			0	0	0			0 :
10/8	at	Dal					Did No	t Play	/)			:
10/15	at	Min	1	3	3.0	3	0	0	0			0 :
10/22		NO	2	36	18.0	22	1	1	8	8.0	8	0:
11/6		Det	3	21	7.0	12	0	1	1	1.0	1	0 :
11/12	at	Chi	0	0			0	2	16	8.0	17	0:
11/19		Bal	2	7	3.5	4	0	1	12	12.0	12	0 :
11/26	at	Pit	1	6	6.0	6	0	0	0			0 :
12/3		TB	4	27	6.8	14	0	3	39	13.0	18	0:
12/10	at	Cle	2	2	1.0	3	0	5	29	5.8	19	0 :
12/17	at	Car										:
12/23		Min										:
12/31	at	Det										:
SEAS	ON		15	102	6.8	22	1	13	105	8.1	19	0

PASSI	NG	P	A.Rodg	gers															
		F	irst H	alf							s	econd	Half/0	TC					
		Att	Com	Pct	Yds	Sk/Yd	<u>TD</u>	Lg	<u>Int</u>	Rtng	<u>Att</u>	Com	Pct	Yds	Sk/Yd	TD	Lg	<u>Int</u>	Rtng
9/10	Sea	22	14	63.6	153	4/25	0	29	1	65.2	20	14	70.0	158	0/0	1	32t	0	110.0
9/17 at	Atl	18	10	55.5	85	1/8	0	23	1	44.9	32	23	71.9	258	2/27	2	33t	0	116.4
9/24	Cin	15	9	60.0	73	5/20	1	41	1	66.8	27	19	70.4	240	1/13	2	72	0	122.5
9/28	Chi	15	9	60.0	119	2/10	2	58	0	124.7	11	9	81.8	60	0/0	2	26	0	129.0
10/8 at	Dal	13	11	84.6	107	3/23	1	24	0	126.6	16	8	50.0	114	1/16	2	33	0	113.0
10/15 at	Min	4	2	50.0	18	0/0	0	10	0	62.5	0	0		0		0		0	
10/22	NO					Injured R									njured Rese				
11/6	Det					Injured R									njured Rese				
11/12 at	Chi					Injured R									njured Rese				
11/19	Bal					Injured R									njured Rese				
11/26 at	Pit					Injured R									njured Rese				
12/3	TB					Injured R									njured Rese				
12/10 at	Cle				(1	Injured R	eserve	:)						(1	njured Rese	erve)			
12/17 at	Car																		
12/23	Min																		
12/31 at	Det																		
SEASON		87	55	63.2	555	15/86	4	58	3	82.3	106	73	68.9	830	4/56	9	72	0	120.4

PAS	<u> </u>	<u>NG</u>	E	3.Hund	lley															
			F	irst H	alf							s	econd	Half/0	ТС					
			<u>Att</u>	Com	Pct	<u>Yds</u>	Sk/Yd	TD	Lg	<u>Int</u>	Rtng	Att	Com	Pct	Yds	Sk/Yd	<u>TD</u>	Lg	<u>Int</u>	Rtng
9/10		Sea				(Did Not F	Play)							1)	id Not Play)				
9/17	at	Atl					Did Not F									id Not Play)				
9/24		Cin				(Did Not F	Play)							1))id Not Play)				
9/28		Chi	0	0		0		0		0		1	1	100.0	0	0/0	0	0	0	79.2
10/8	at	Dal					Did Not F	Play))id Not Play)				
10/15	at	Min	8	4	50.0	43	2/13	1	26	1	66.1	25	14	56.0	114	2/7	0	19	2	34.4
10/22		NO	15	7	46.7	56	0/0	0	14	0	56.5	10	5	50.0	31	1/8	0	13	1	17.1
11/6		Det	18	13	72.2	80	2/4	0	18	0	80.0	20	13	65.0	165	1/8	0	46	0	90.6
11/12	at	Chi	12	8	66.7	86	2/22	0	38	0	87.5	13	10	76.9	126	1/8	1	42	0	132.2
11/19		Bal	16	9	56.3	115	2/25	0	33	2	39.3	20	12	60.0	124	4/24	0	25	1	57.1
11/26	at	Pit	9	7	77.8	108	0/0	2	54t	0	156.2	17	10	58.8	137	4/18	1	55t	0	104.3
12/3		TB	9	6	66.7	48	0/0	0	13	1	40.3	13	7	53.8	36	2/7	0	14	0	59.5
12/10	at	Cle	13	8	61.5	80	1/9	1	30t	0	104.6	33	27	81.8	185	0/0	2	25t	0	110.2
12/17	at	Car																		
12/23		Min																		
12/31		Det																		
SEAS	NO		100	62	62.0	616	9/73	4	54t	4	76.1	152	99	65.1	918	15/80	4	55t	4	79.3

RECEIV														ns								J.	Nelse	on							
		Fir	st H	alf			Se	con	d Hal	f/OT		Fi	rst H	alf			Se	con	d Ha	If/OT		Fi	rst H	alf			Se	cor	nd Ha	alf/OT	Γ
		No	Yds	Avq	Lq	TD	No	Yds	Avq	Lq	TD	: No	Yds	Avq	Lq	TD	No	Yds	Avq	Lq	TD	: <u>No</u>	Yds	Avq	Lg	TD	No	Yds	Avq	Lq	TD
9/10	Sea	5	56	11.2	29	0	4	29	7.3	10	0	: 3	47	15.7	21	0	0	0			0	: 3	24	8.0	13	0	4	55	13.8	32t	1
9/17 at	Atl	2	22	11.0	17	0	4	38	9.5	18	0	: 3	18	6.0	9	0	5	81	16.2	33t	1	: 0	0			0	0	0			0
9/24	Cin				(1	nactiv	/e)					: 2	51	25.5	41	0	1	9	9.0	9	0	: 1	9	9.0	9	0	5	43	8.6	23	2
9/28	Chi	3	18	6.0	12`	1	´1	26	26.0	26	0	: 1	5	5.0	5t	1	1	8	8.0	8	0	: 1	58	58.0	58	0	3	17	5.7	8t	2
10/8 at	Dal	4	29	7.3	13	0	0	0			0	: 4	29	7.3	10	1	3	37	12.3	14	1	: 0	0			0	2	24	12.0	14	1
10/15 at	Min	0	0			0	3	28	9.3	14	0	: 1	14	14.0	14t	1	4	40	10.0	19	0	: 3	36	12.0	26	0	3	24	8.0	11	0
10/22	NO	1	14	14.0	14	0	1	1	1.0	1	0	: 0	0			0	2	12	6.0	8	0	: 0	0			0	1	13	13.0	13	0
11/6	Det	1	-3	-3.0	-3	0	4	61	15.3	46	0	: 4	29	7.3	9	0	3	24	8.0	9	0	: 3	23	7.7	8	0	1	12	12.0	12	0
11/12 at	Chi	2	46	23.0	38	0	1	6	6.0	6	0	: 1	8	8.0	8	0	4	82	20.5	42	1	: 2	18	9.0	14	0	1	2	2.0	2	0
11/19	Bal	0	0			0	3	34	11.3	18	0	: 4	64	16.0	33	0	4	62	15.5	25	0	: 2	24	12.0	17	0	0	0			0
11/26 at	Pit	2	40	20.0	39t	1	2	18	9.0	12	0	: 2	7	3.5	5	0	3	75	25.0	55t	1	: 1	2	2.0	2	0	2	9	4.5	7	0
12/3	TB	0	0			0	0	0			0	: 3	28	9.3	13	0	1	14	14.0	14	0	: 1	5	5.0	5	0	4	12	3.0	6	0
12/10 at	Cle	5	29	5.8	16	0	3	10	3.3	5	0	: 0	0			0	10	84	8.4	25t	2	: 1	12	12.0	12	0	3	21	7.0	9	0
12/17 at	Car											:										:									
12/23	Min											:										:									
12/31 at	Det											:										:									
SEASON		25	251	10.0	39t	2	26	251	9.7	46	0	28	300	10.7	41	3	41	528	12.9	55t	6	18	211	11.7	58	0	29 2	232	8.0	32t	6

RECEIV	INC	<u>а</u> м.	Ben	nett								L.	Ken	drick	s							Т.	Mon	tgon	nery						
		Fir	st H	alf			Se	con	d Hal	f/OT		: Fi	rst I	Half			Se	econ	nd Ha	If/OT		Fi	rst H	lalf			Se	con	d Ha	If/OT	Γ
		No	Yds	Avq	Lq	TD	No	Yds	Avq	Lq	TD	:No	Yds	Avq	Lq	TD	No	Yds	Avq	Lq	TD	: <u>No</u>	Yds	Avq	<u>Lg</u>	TD	No '	Yds	Avq	Lq	TD
9/10	Sea	1	12	12.0	12	0	2	31	15.5	26	0	: 1	9	9.0	9	0	1	9	9.0	9	0	: 1	5	5.0	5	0	3	34	11.3	20	0
9/17 at	Atl	0	0			0	5	47	9.4	18	0	: 0	0			0	0	0			0	: 2	21	10.5	23	0	4	54	13.5	23	1
9/24	Cin	1	1	1.0	1	0	2	11	5.5	6	0	: 1	1	1.0	1t	1	1	51	51.0	51	0	: 3	1	0.3	4	0	5	14	2.8	5	0
9/28	Chi	2	30	15.0	26	0	4	9	2.3	7	0	: 0	0			0	1	0	0.0	0	0	: 0	0			0	0	0			0
10/8 at	Dal	0	0			0	3	53	17.7	33	0	: 1	24	24.0	24	0	0	0			0	:			(I	nactiv	re)				
	Min	1	8	8.0	8	0	1	14	14.0	14	0	: 0	0			0	0	0			0	: 1	3	3.0	3	0	0	0			0
10/22	NO	1	12	12.0	12	0	1	5	5.0	5	0	: 0	0			0	0	0			0	: 1	9	9.0	9	0	0	0			0
	Det					nactiv						: 0	0			0	2	32	16.0	21	0	: 1	18	18.0	18	0	0	0			0
	Chi			1)	Not W	ith Tea	am)					: 0	0			0	1	9	9.0	9	0	: 2	14	7.0	7	0	0	0			0
11/19	Bal			1)	Not W	ith Tea	am)					: 0	0			0	1	5	5.0	5	0	:			(1	nactiv	re)				
11/26 at	Pit			1)	Not W	ith Tea	am)					: 0	0			0	0	0			0	:			(I	nactiv	re)				
12/3	TB			1)	Not W	ith Tea	am)					: 1	11	11.0	11	0	0	0			0	:		(Injured	Rese	rve)				
12/10 at	Cle			1)	Not W	ith Tea	am)					: 0	0			0	2	11	5.5	6	0	:		(Injured	Rese	rve)				
12/17 at	Car											:										:									
	Min											:										:									
12/31 at	Det											:										:									
SEASON		6	63	10.5	26	0	18	170	9.4	33	0	: 4	45	11.3	24	1	9	117	13.0	51	0	11	71	6.5	23	0	12 1	02	8.5	23	1

RECEI														on								Α.	Ripk	ows	ki						
		Fir	st H	alf			Se	con	d Hal	f/OT		Fil	rst Ha	alf			Se	con	d Ha	If/OT		: Fi	rst H	lalf			S	eco	nd Ha	alf/O	Г
		No	<u>Yds</u>	Avg	Lg	TD	No	<u>Yds</u>	Avg	Lg	TD	<u>No</u>	Yds /		Lg	TD			Avg	Lg	TD	: <u>No</u>	Yds	Avg	Lg	TD	No	Yds	Avg	Lg	TD
9/10	Sea	0	0			0	0	0			0	:		_(F	Reserve	e/Sus	pende	d)	_	_		: 0	0			0	0	0			0
9/17 at	Atl	1	14	14.0	14	0	1	8	8.0	8	0	: 1	8	8.0	8	0	2	16	8.0	13	0	: 1	2	2.0	2	0	0	0			0
9/24	Cin	0	0			0	0	0			0	: 1	10 1	10.0	10	0	5	112	22.4	72	0	: 0	0			0	0	0			0
9/28	Chi	0	0			0	0	0			0	: 0	0			0	0	0			0	: 1	6	6.0	6	0	0	0			0
10/8 at	Dal	1	16	16.0	16	0	0	0			0	: 0	0			0	0	0			0	: 0	0			0	0	0			0
10/15 at	Min	0	0			0	0	0			0	. 0	0			0	1	7	7.0	7	0	: 0	0			0	1	0	0.0	0	0
10/22	NO	0	0			0	0	0			0	: 1	14 1	14.0	14	0	0	0			0	: 0	0			0	0	0			0
11/6	Det	0	0			0	1	5	5.0	5	0	: 0	0			0	0	0			0	: 1	9	9.0	9	0	0	0			0
11/12 at	Chi	0	0			0	1	8	8.0	8	0	: 0	0			0	0	0			0	: 0	0			0	1	12	12.0	12	0
11/19	Bal	0	0			0	1	3	3.0	3	0	. 0	0			0	0	0			0	: 1	6	6.0	6	0	0	0			0
11/26 at	Pit	0	0			0	1	25	25.0	25	0	: 0	0			0	0	0			0	: 0	0			0	0	0			0
12/3	TB	1	4	4.0	4	0	0	0			0	. 0	0			0	0	0			0	: 0	0			0	0	0			0
12/10 at	Cle	0	0			0	0	0			0	: 0	0			0	4	29	7.3	9	0	: 0	0			0	0	0			0
12/17 at	Car											:										:									
12/23	Min											:										:									
12/31 at	Det											:										:									
SEASON		3	34	11.3	16	0	5	49	9.8	25	0	: 3	32	10.7	14	0	12	164	13.7	72	0	: 4	23	5.8	9	0	2	12	6.0	12	0

RECEI	VINC	<u>à</u> J.'	Willi	ams								T.I	Davi	s								: A	Jon	es							
		Fir	st H	alf			Se	con	d Hal	f/OT		: Fi	rst F	lalf			Se	con	d Ha	lf/OT		: Fi	rst F	lalf			Se	cor	nd Ha	If/O	Г
		No	<u>Yds</u>	Avg	Lg	TD	No	<u>Yds</u>	Avg	Lg	TD	: <u>No</u>	Yds	Avg	Lg	TD	No	Yds	Avg	Lg	TD	: <u>No</u>	Yds	Avg	Lg	TD			Avg	Lg	TD
9/10	Sea	0	0			0	0	0			0	: 0	0			0	0	0			0	:				(lı	nactiv	e)			
9/17 at	Atl	0	0			0	1	5	5.0	5	0	: 0	0			0	1	9	9.0	9	0	: 0	0			0	0	0			0
9/24	Cin	0	0			0	0	0			0	: 0	0			0	0	0			0	: 0	0			0	0	0			0
9/28	Chi	1	2	2.0	2	0	0	0			0	; 0	0			0	0	0			0	: 0	0			0	0	0			0
10/8 at	Dal	0	0			0	0	0			0	: 0	0			0	0	0			0	: 1	9	9.0	9	0	0	0			0
10/15 at	Min	0	0			0	0	0			0	: 0	0			0	0	0			0	: 0	0			0	1	1	1.0	1	0
10/22	NO	0	0			0	0	0			0	: 0	0			0	0	0			0	: 3	7	2.3	4	0	0	0			0
11/6	Det	0	0			0	2	31	15.5	18	0	: 1	5	5.0	5	0	0	0			0	: 2	-1	-0.5	2	0	0	0			0
11/12 at	Chi	0	0			0	1	7	7.0	7	0	: 0	0			0	0	0			0	: 1	0	0.0	0	0	0	0			0
11/19	Bal	2	21	10.5	16	0	2	17	8.5	14	0	: 0	0			0	0	0			0	:				(lı	nactiv	e)			
11/26 at	Pit	2	59	29.5	54t	1	2	10	5.0	7	0	: 0	0			0	0	0			0	:				(lı	nactiv	e)			
12/3	TB	0	0			0	2	10	5.0	12	0	: 0	0			0	0	0			0	: 0	0			0	0	0			0
12/10 at	Cle	2	39	19.5	30t	1	5	30	6.0	9	0	: 0	0			0	0	0			0	: 0	0			0	0	0			0
12/17 at	Car											:										:									
12/23	Min											:										:									
12/31 at	Det											:										:									
SEASON		7	121	17.3	54t	2	15	110	7.3	18	0	1	5	5.0	5	0	1	9	9.0	9	0	. 7	15	2.1	9	0	1	1	1.0	1	0

			M.A	Adan	ns			: K	Bri	се			:	A.E	Broo	oks		:	M.I	3ur				K.C	lark			:	H.C	lint	on-Dix	(
9/10		Sea	<u>UT</u>	A (li	<u>Sk</u> nactive)	<u>Int</u>	<u>PD</u>	<u>U1</u>	<u> </u>	A SI 0 0-	<u>(l</u>	<u>nt</u> F	<u>qe</u> :	<u>UT</u>	<u>A</u>	<u>Sk</u> 0-0	<u>Int</u> 0	PD 0	<u>UT</u>	<u>A</u> 2	<u>Sk</u> 0-0	<u>Int</u> 0	<u>PD</u>	<u>UT</u>	<u>A</u> 3	<u>Sk</u> 0-0	<u>Int</u> 0	PD :	<u>UT</u>	<u>A</u>	<u>Sk</u> 0-0	<u>Int</u> 0	<u>PD</u>
9/17	at	Atl		,	nactive)			: 4	1	0 0-		0	0:		(Inactive)		4	0	0-0	0	1	2	1	0-0	0	0:	5	1	0-0	0	0
9/24		Cin	0	0`	0-0 ´	0	0	:		(Inactiv	e)		:	2	0`	1-7	0	0	2	- 1	0-0	0	0	3	3	0-0	0	0:	3	0	0-0	0	0
9/28		Chi		(li	nactive)			: 3	3	1 0-) ์	1	1:	1	0	0-0	0	0	9	1	0-0	0	0	1	2	0-0	0	0:	8	0	0-0	1	1
10/8	at	Dal		(lı	nactive)			: 2	2	0 0-)	0	1	1	1	0-0	0	0	5	1	0-0	0	1	2	2	0-0	0	0 :	4	1	0-0	0	0
10/15	at	Min		(lı	nactive)			: 3	3	1 0-)	0	1:		(Inactive)				(Inactive)			5	5	0-0	0	0:	4	0	0-0	0	2
10/22		NO		(lı	nactive)			: 7	7	1 0-)	0	0 :		(Inactive)				(Inactive)			2	6	0-0	0	0:	5	3	0-0	0	1
11/6		Det	0	0	0-0	0	0	:	(1	njured R	eser	ve)	:		(Inactive)		5	0	0-0	0	0	2	3	0-0	0	0:	3	1	0-0	0	0
11/12	at	Chi	0	2	0-0	0	0	:	(I	njured R	eser	/e)	:	0	0	0-0	0	1			(Inactive)			1	2	0-0	0	0:	3	0	0-0	0	0
11/19		Bal		(li	nactive)			:	(1	njured R	eser	ve)	:	2	1	0.5-3	0	0 :			(Inactive)			2	1	0-0	0	0:	5	0	0-0	1	2
11/26	at	Pit	0	1	0-0	0	0	:	(1	njured R	eser	/e)	:	1	0	0-0	0	1	7	1	0-0	0	0		(1)	nactive)	:	4	2	0-0	0	0
12/3		TB		(li	nactive)			:	(1	njured R	eser	ve)	:	0	0	0-0	0	0	5	2	0-0	0	1	3	4 1	.5-9.5	0	0:	6	6	0-0	0	0
12/10	at	Cle	1	0	0-0	0	0	:	(I	njured R	eser	/e)	:	1	0	0-0	0	0	4	0	0-0	0	1	3	1	0-0	0	0:	7	0	0-0	1	1
12/17	at	Car						:					:											:				:					
12/23		Min						:					:															:					
12/31	at	Det						:					:															:					
SEAS	ON		1	3	0-0	0	0	: 21		3 0-0)	1	4:	8	2	1.5-10	0	2	44	8	0-0	0	7	27	33 1	.5-9.5	0	1	61	14	0-0	3	8
CARE	ER		1	3	0-0	0	0	32	2	3 0-0)	1	5 :	353	150	55-348	5 3	32	545	161	7.5-67	9	69	39	511	.5-9.5	0	3 :	302	68	4.5-17	11	32

			M.E	Dani	els			: G	.D	ial		:	M.E	var	าร		:	K.F	ack	rell			L.	Gun	ter				J.Ha	awki	ns		
			UT	Α	Sk	Int	PD	: U	Т	A Sk	Int	PD:	UT	Α	Sk	Int	PD:	UT	Α	Sk	Int	PD	ַדט :	[/	4	Sk	Int	PD	UT	Α	Sk	Int I	PD
9/10		Sea	7	2	1.5-12	0	0	; -	_	(Inactive)	_	-:	0	<u>A</u>	0-0	0	0:	0	0	0-0	0	0	: 0		Ō	0-0	0	0 :	_	_(I	nactive)		
9/17	at	Atl	0	0	0-0	0	0	:	3	0 0-0	0	0:	0	0	0-0	0	0 :	0	1	0-0	0	0	:	(Not	With	Tean	1)		0	0	0-0	0	0
9/24		Cin		(1	nactive))		:	1	2 0-0	0	0:	5	0	0-0	0	0 :	0	2	0-0	0	0	:	(Not	With	Tean	1)	:	0	0	0-0	0	0
9/28		Chi		(1	nactive))		:	4	1 0-0	0	0:	0	0	0-0	0	0 :	1	0	0-0	0	0	:	(Not	With	Tean	1)		5	2	0-0	0	3
10/8	at	Dal	3	3	0-0	0	0	:	0	1 0-0	0	0:	0	0	0-0	0	0 :	0	0	0-0	0	0	:	(Not	With	Tean	1)		2	0	0-0	0	1
10/15	at	Min	2	4	0-0	0	0	:	0	3 0-0	0	0:	1	0	0-0	0	0 :	1	0	0-0	0	0	:	(Not	With	Tean	1)		8	1	0-0	0	0
10/22		NO	3	0	0-0	0	0	:	2	1 0-0	0	0 :	1	1	0-0	0	0 :	2	1	0-0	0	0	:	(Not	With	Tean	ı)	:	0	0	0-0	0	0
11/6		Det	2	3	0-0	0	0	:		(Inactive)		:	2	0	0-0	0	0 :	2	0	0-0	0	0	:	(Not	With	Tean	ı)		- 1	0	0-0	0	0
11/12	at	Chi	5	0	1-6	0	0	:		(Inactive)		:	1	0	0-0	0	1 :	1	1	0-0	0	0	:	(Not	With	Tean	1)		0	0	0-0	0	0
11/19		Bal	1	4	0-0	0	0	:	2	2 0-0	0	0:	2	0	0-0	0	0 :	5	2	1-8	0	0	:	(Not	With	Tean	ı)		0	0	0-0	0	0
11/26	at	Pit	8	1	1-10	0	0	:	1	3 0-0	0	0:	0	0	0-0	0	0 :	2	0	0-0	0	0	:	(Not	With	Tean	ı)		3	1	0-0	0	0
12/3		TB	3	5	0.5-4	0	0	:	1	2 0-0	0	0:	0	0	0-0	0	0 :	2	1	0-0	0	0	:	(Not	With	Tean	ı)	:	3	0	0-0	0	2
12/10	at	Cle	4	3	0-0	0	0	;	0	0 0-0	0	0:	0	0	0-0	0	0 :	2	1	1-0	0	0	:	(Not	With	Tean	ı)		2	0	0-0	0	0
12/17	at	Car						:				:					:						:	•			•						
12/23		Min						:				:					:						:										
12/31	at	Det										:					:						:					:					
SEAS	ON		38	25	4-32	0	0	: 1	4	15 0-0	0	0:	12	1	0-0	0	1 :	18	9	2-8	0	0	: (0 ()	0-0	0	0	24	4	0-0	0	6
CARE	ER	1	182	116	26-194.	5 1	4	: 11	8	82 4.5-21.5	0	4:	12	1	0-0	0	1 :	27	9	4-23	0	1	49	9 9	9	0-0	0	15	24	4	0-0	0	7

			D.H	lous	e			: R.	Jean	Franc	cois	:	J.Jo	one	s		:	K.k	(ing			:	D.L	owr	у		:	B.M	lartiı	nez		
0/10		Caa	<u>UT</u>	A	<u>Sk</u>	<u>Int</u> 0	<u>PD</u>	UŢ	A	<u>Sk</u> 0-0		PD:	<u>UT</u>	A	<u>Sk</u> 0-0	<u>Int</u>	PD :	<u>UT</u>	Ą	<u>Sk</u> 0-0	Int	PD :	ΠŢ	<u>A</u>	<u>Sk</u> 0-0		PD:	ÜΤ	A	<u>Sk</u> 0-0	<u>Int</u> 0	PD 0
9/10		Sea	I	ı	0-0	U	U	: "			0	0:	U	U		0	0:	U	!		U	1	: 0	U		0	0:	3	2		U	U
9/17	at	Atl	3	0	0-0	0	0	:	(Not	With Te	eam)	:	2	1	0-0	0	0 :	2	1	0-0	0	2	: 0	3	0-0	0	0:	5	0	1-8	0	0
9/24		Cin		(1	nactive)			: 0	0	0-0	0	0:	10	1	2-14	0	0 :	6	1	0-0	0	0	2	0	0-0	0	1	6	6	0-0	0	0
9/28		Chi		(1	nactive)			: 0	1	0-0	0	0:	5	0	0-0	0	0 :	2	0	0-0	0	0 ;	: 0	1	0-0	0	0:	5	3	0-0	0	0
10/8	at	Dal	2	2	0-0	0	1	: 0	1	0-0	0	0:	3	0	0-0	0	0 :	2	0	0-0	0	0	: 1	1	0-0	0	0:	10	3	0-0	0	1
10/15	at	Min		(1	nactive)			: 1	0	0-0	0	0:	1	0	0-0	0	1 :		(1	nactive)			1	1	0-0	0	0:	12	2	0-0	0	3
10/22		NO	7	1	0-0	1	2	: 0	0	0-0	0	0:	4	0	0-0	0	0:	2	4	0-0	0	0	: 1	0	0-0	0	0:	13	2	0-0	0	0
11/6		Det	9	0	0-0	0	0	:	(Not	With Te	eam)	:	8	0	0-0	0	0	3	1	0-0	0	2	2	0	0.5-4	0	0:	8	4	0-0	0	0
11/12	at	Chi	8	1	1-8	0	1	:		With Te		:	5	0	0-0	0	0 :	2	0	0-0	0	2	: 0	1	0-0	0	0:	2	1	0-0	0	1
11/19		Bal	2	1	0-0	0	0	:	(Not	With Te	eam)	:	8	0	0-0	0	1		(nactive)			3	0	0.5-3	0	0	4	5	0-0	0	0
11/26	at	Pit	2	0	0-0	0	2	:		With Te		:	3	1	0-0	0	0 :	4	o`	0-0	0	1 3	. 0	2	0-0	0	0:	10	7	0-0	1	2
12/3		TB	4	1	0-0	ñ	1	:		With Te		:	3	2	0-0	Ô	0		(nactive)	,		. 4	0	1-14	ñ	0:	6	4	0-0	'n	1
12/10	at	Cle	2	Ö	0-0	ñ	'n	:		With Te		:	1	n	0-0	1	3:	- (ed Reser		:	. 3	1	0-0	ñ	0:	4	3	0-0	n	'n
12/17		Car	_	U	0 0	0	U	:	(1401	vvilii i	uiiij	:	'	U	0 0			'	iiijui	Ju 110301	100)				0 0	0	٠:	7	U	0 0	U	O
12/17	aı	Min						:				:															:					
	-							:				:					:					:	:				:					
12/31	at	Det						:				:															:					
SEAS	_		40	7	1-8	1_	7	: 1	2	0-0	0	0:	53	5	2-14	1_	5		8	0-0	0	8		10	2-21	0	1	88	42	1-8	1_	8
CARE	ER		162	36	3-17	7	67	129	110	12-74.5	5 0	9:	53	5	2-14	- 1	5 :	23	8	0-0	0	8	25	16	4-40	0	2 :	134	58	2-13	2	13

			C.N	/latt	hews			: (c.o	dom	1		:	N.P	err	у		:	L.P	ipk	ins		D.F	anda	all		:	Q.F	lollir	าร		
040		•	<u>UT</u>	<u>A</u>	Sk	<u>Int</u>	PD	Ţ	ĴΪ	A	<u>Sk</u> 0-0	<u>Int</u>	PD:	<u>UT</u>	A	Sk	<u>Int</u>	PD :	<u>UT</u>	A	<u>Sk</u> (Inactive)	<u>Int</u>	PD UŢ	<u>A</u>	<u>Sk</u> 0-0	<u>Int</u>	PD:	<u>UT</u>	<u>A</u> 3	Sk		PD
9/10		Sea	2	-	0-0	0	U	:	U			0	0:	3	4	1.5-11	0	1 :		(: /	Ü		0	1:	6	3	0-0	0	1
9/17	at	Atl	5	0	1.5-15.5	0	0	:		(Did N	Not Play	')	:	3	1	0-0	0	0 :		((Inactive)		: 2	1	0-0	0	0:	3	0	0-0	0	0
9/24		Cin	3	0	0-0	0	0	:	1	1	0-0	0	0 :		(Inactive)	:	0	0	0-0	0	0 ; 4	1	0-0	0	0 :	0	0	0-0	0	0
9/28		Chi	3	0	1-13	0	0	:	0	0	0-0	0	0:	3	1	0-0	0	0 :		((Inactive)		: 5	0	0-0	0	0:	0	0	0-0	0	0
10/8	at	Dal	5	1	0-0	0	1	:		(In	active)		:	2	1	1-6	0	0 :		((Inactive)		: 1	2	0-0	1	2:	4	1	0-0	0	0
10/15	at	Min	2	0	0-0	0	0	:	0	0	0-0	0	0:	1	2	0-0	0	0 :	4	4	0-0	0	0:4	1	0-0	1	1:	0	1	0-0	0	1
10/22		NO	3	3	0-0	0	0	:	1	2	0-0	0	0:	2	1	1-7	0	0:	0	0	0-0	0	0: 2	0	0-0	1	1:		(1	njured l	Resen	ve)
11/6		Det	1	3	0-0	0	0	:	1	2	0-0	0	0:	3	0	0.5-4	0	0 :	0	0	0-0	0	0:4	0	0-0	0	1:		(Ì	njured I	Resen	ve)
11/12	at	Chi	1	3	0-0	0	1	:		(In	active)		:	6	0	3-15	0	0 :	0	0	0-0	0	0 : 3	0	0-0	0	0:		(Ì	njured I	Reserv	ve)
11/19		Bal	1	0	1-8	0	0	:		(In	active)		:	0	1	0-0	0	0 :	0	0	0-0	0	0: 2	2	0-0	0	0:		(Ì	njured I	Reserv	ve)
11/26	at	Pit		11)	nactive)			:		(Did N	Not Pláy)	:	0	2	0-0	0	0 :	0	0	0-0	0	0 : 5	2	0-0	1	3:		(Ì	njured I	Reserv	ve)
12/3		TB	2	à	3-11.5	0	0	:		(In	active)		:	5	3	0-0	0	0:	0	0	0-0	0	0:3	1	0-0	0	1:		(Ì	njured I	Reserv	ve)
12/10	at	Cle	2	2	1-5	0	0	:		(In	active)		:		(Inactive)	:	0	0	0-0	0	0 : 2	1	0-0	0	2:		(Ì	njured I	Reserv	ve)
12/17	at	Car						:		,	,		:		,		,	:					:				:		,	,		- /
12/23		Min						:					:					:					:				:					
12/31	at	Det						:					:					:					:				:					
SEAS	ON		30	15	7.5-53	0	2	:	3	5	0-0	0	0	28	16	7-43	0	1	4	4	0-0	0	0 : 44	11	0-0	4	12	13	5	0-0	0	2
CARE	ER	3	379	163	80-496	6	40	:	3	5	0-0	0	0:	155	79 3	30.5-21	9 1	9 :	4	4	0-0	0	0 126	25	0-0	10	37	73	21	1-11	3	13

			J.F	Ryan			:	J.T	hon	nas		:	V.B	ieg	el		:	J.W	hite	head		:
0/40		•	ŲΤ	Ą	Sk	<u>Int</u>	PD :	UŢ	A	Sk	<u>Int</u>	PD:	UT	<u>A</u> ,	<u>Sk</u>		PD :	<u>UT</u>	<u>A</u> ,	<u>Sk</u>	Int	
9/10		Sea	1	1	0-0	U	0	0	U	0-0	0	0:			Reserve					Practice		
9/17	at	Atl	5	0	0-0	0	0 :	: 2	0 (0.5-5.5	0	0:			Reserve		:			Practice		
9/24		Cin		11)	nactive)			0	0	0-0	0	0 :		(Reserve	/PUP)			(F	ractice	Squa	d) :
9/28		Chi	2	3	0-0	0	1 :	. 0	0	0-0	0	1:		(Reserve	/PUP)			(F	ractice	Squa	d) :
10/8	at	Dal	7	2	0-0	0	0		(Inactive)		:		(Reserve	/PUP)	. :		(F	ractice	Squa	d) :
10/15	at	Min	5	4	0-0	0	0		Ì	Inactive)		:		ì	Reserve	/PUP)			(F	ractice	Saua	d) :
10/22		NO	1	1	0-0	0	0		(Inactive)		:		ì	Reserve	/PUP)	:	0	0`	0-0	Ö	0:
11/6		Det	2	0	0-0	0	0		ì	Inactive)		:	1	2`	0-0	0 ′	0	0	0	0-0	0	0 :
11/12	at	Chi	4	1	0-0	0	0	0	0`	0-0	0	0:	0	1	0-0	0	0 :	1	0	0-0	0	0:
11/19		Bal	8	0	0-0	Ō	0	0	Ō	0-0	Ō	0:	2	1	0-0	Ō	0	0	1	0-0	Ō	0 :
11/26	at	Pit	5	2	0-0	0	0	0	0	0-0	0	0:	1	0	0-0	0	0	0	0	0-0	0	0 :
12/3		TB	9	1	1-1	Ō	0	1	0	0-0	0	0:	0	Ō	0-0	0	0	1	1	0-0	Ō	0 :
12/10	at	Cle	4	2	0-0	Ō	0	0	Ō	0-0	Ō	0:	2	Ō	0-0	Ō	0	1	0	0-0	Ō	0 :
12/17	at	Car																				
12/23		Min										:										:
12/31	at	Det										:										:
SEAS	ON		53	17	1-1	0	1	3	0	0.5-5.5	0	1	6	4	0-0	0	0	3	2	0-0	0	0 :
CARE	FR	-	143	58	1-1	0	4	81	23	1.5-7.5	1	1	6	4	0-0	0	0	3	2	0-0	0	0:

DEFENSIVE FUMBLE STATISTICS

FORCED FUMBLES (10)
K.Clark - (2) at Minnesota, Oct. 15 (J.McKinnon); vs. Tampa Bay, Dec. 3 (J.Winston)

M.Daniels - (1) vs. Seattle, Sept. 10 (R.Wilson) C.Matthews - (1) vs. Chicago, Sept. 28 (M.Glennon)

N.Perry - (1) at Dallas, Oct. 8 (D.Prescott) J.Hawkins - (1) at Minnesota, Oct. 15 (A.Thielen)

J.Ryan - (1) vs. Detroit, Nov. 6 (A.Abdullah)

B.Martinez - (1) vs. Detroit, Nov. 6 (A.Abdullah)

M.Evans - (1) at Chicago, Nov. 12 (B.Cunningham)

M.Burnett - (1) at Pittsburgh, Nov. 26 (L.Bell)

FUMBLE RECOVERIES (9)

B.Martinez - (2) vs. Chicago, Sept. 28 (M.Glennon); at Pittsburgh, Nov. 26 (L.Bell)

K.Fackrell - (1) vs. Seattle, Sept. 10 (R.Wilson) J.Ryan - (1) vs. Chicago, Sept. 28 (M.Glennon)

N.Perry - (1) at Dallas, Oct. 8 (J.Witten)

Q.Rollins - (1) at Dallas, Oct. 8 (T.Frederick)

C.Matthews - (1) at Minnesota, Oct. 15 (J.McKinnon)

D.Randall - (1) vs. Detroit, Nov. 6 (A.Abdullah)

D.Lowry - (1) vs. Tampa Bay, Dec. 3 (J.Winston)

QUARTERBACK SACKS (31-213)

```
M. Daniels 1.5-12, N. Perry 1.5-11.
9/10
                       Seattle:
                                  (3-23)
9/17
                      Atlanta:
                                  (3-29)
                                             C.Matthews 1.5-15.5, B.Martinez 1-8, J.Thomas 0.5-5.5.
9/24
                    Cincinnati:
                                  (3-21)
                                             J.Jones 2-14, A.Brooks 1-7.
                                 (1-13)
9/28
                     Chicago:
                                             C.Matthews 1-13.
                                             N.Perry 1-6.
10/8
        at
                       Dallas:
                                   (1-6)
10/15
       at
                   Minnesota:
                                   (0-0)
                                             None.
10/22
                 New Orleans:
                                   (1-7)
                                             N.Perry 1-7.
                                             D.Lowry 0.5-4, N.Perry 0.5-4.
                      Detroit:
                                  (1-8)
11/6
11/12
                                  (5-29)
                                             N.Perry 3-15, M.Daniels 1-6, D.House 1-8.
                     Chicago:
       at
                                  (3-22)
                                             K.Fackrell 1-8, C.Matthews 1-8, A.Brooks 0.5-3, D.Lowry 0.5-3.
11/19
                    Baltimore:
11/26
       at
                   Pittsburgh:
                                  (1-10)
                                             M.Daniels 1-10.
                   Tampa Bay:
                                  (7-40)
                                             C.Matthews 3-11.5, K.Clark 1.5-9.5, D.Lowry 1-14, J.Ryan 1-1, M.Daniels 0.5-4.
12/3
12/10
                    Cleveland:
                                  (2-5)
                                             K.Fackrell 1-0, C.Matthews 1-5.
       at
12/17
                     Carolina:
        at
12/23
                   Minnesota:
12/31
                       Detroit:
```

<u>SEASON TOTALS</u>: (31-213): C.Matthews 7.5-53, N.Perry 7-43, M. Daniels 4-32, K.Fackrell 2-8, J.Jones 2-14, D.Lowry 2-21, A.Brooks 1.5-10, K.Clark 1.5-9.5, D.House 1-8, B.Martinez 1-8, J.Ryan 1-1, J.Thomas 0.5-5.5.

QUARTERBACK HITS (80)

```
N.Perry 4, M.Daniels 2, K.Clark 1, K.Fackrell 1.
N.Perry 3, K.Fackrell 1, C.Matthews 1.
9/10
                          Seattle:
                                          (8)
(5)
9/17
                          Atlanta:
         at
9/24
                                          (4)
                       Cincinnati:
                                                   A.Brooks 2, K.Fackrell 2.
                                          (7)
(5)
9/28
                         Chicago:
                                                   C.Matthews 2, M.Burnett 1, K.Clark 1, D.Lowry 1, N.Perry 1, J.Ryan 1.
                                                   B.Martinez 2, K.Brice 1, N.Perry 1, Q.Rollins 1.
M.Daniels 4, J.Jones 2, D.Lowry 2, C.Matthews 2, K.Clark 1, Q.Rollins 1.
10/8
         at
                           Dallas:
10/15
                      Minnesota:
                                         (12)
        at
                                                   K.Clark 2, M.Daniels 1, D.Lowry 1.
                                          (4)
(4)
10/22
                   New Orleans:
11/6
                          Detroit:
                                                   M.Daniels 1, K.Fackrell 1, C.Matthews 1, C.Odom 1.
11/12
                                          (5)
                                                   M.Daniels 2, M.Adams 1, K.Clark 1, C.Matthews 1.
                         Chicago:
                                          (9)
(2)
11/19
                       Baltimore:
                                                   N.Perry 5, D.Lowry 2, K.Clark 1, C.Matthews 1.
11/26
         at
                     Pittsburgh:
                                                   V.Biegel 1, N.Perry 1.
                                                   M.Daniels 3, K.Fackrell 2, A.Brooks 1, K.Clark 1, D.Lowry 1, B.Martinez 1, N.Perry 1, J.Ryan 1.
12/3
                     Tampa Bay:
                                         (11)
12/10
                       Cleveland:
                                          (4)
                                                   C.Matthews 3, M.Daniels 1.
         at
12/17
                        Carolina:
         at
                      Minnesota:
12/23
12/31
                          Detroit:
```

SEASON TOTALS: (80): N.Perry 16, M.Daniels 14, C.Matthews 11, K.Clark 8, K.Fackrell 7, D.Lowry 7, A.Brooks 3, B.Martinez 3, J.Jones 2, Q.Rollins 2, J.Ryan 2, M.Adams 1, V.Biegel 1, K.Brice 1, M.Burnett 1, C.Odom 1.

PASSES DEFENSED (78)

```
9/10
                       Seattle:
                                              M.Burnett 3, K.Brice 1, K.Clark 1, H.Clinton-Dix 1, K.King 1, N.Perry 1, D.Randall 1, Q.Rollins 1.
                                     (10)
9/17
                       Atlanta:
                                      (3)
                                              K.King 2, M.Burnett 1.
        at
                                      (1)
(8)
9/24
                    Cincinnati:
                                              D.Lowry 1.
9/28
                      Chicago:
                                              J.Hawkins 3, K.Brice 1, H.Clinton-Dix 1, Q.Dial 1, J.Ryan 1, J.Thomas 1.
10/8
                        Dallas:
                                      (8)
                                              D.Randall 2, K.Brice 1, M.Burnett 1, J.Hawkins 1, D.House 1, B.Martinez 1, C.Matthews 1.
                                      (9)
(4)
10/15
                    Minnesota:
                                              B.Martinez 3, H.Clinton-Dix 2, K.Brice 1, J.Jones 1, D.Randall 1, Q.Rollins 1.
        at
                                              D.House 2, H.Clinton-Dix 1, D.Randall 1.
10/22
                 New Orleans:
                                      (3)
                                              K.King 2, D.Randall 1.
11/6
                       Detroit:
                                      (7)
(3)
                                              K.King 2, A.Brooks 1, M.Evans 1, D.House 1, B.Martinez 1, C.Matthews 1.
11/12
                      Chicago:
11/19
                                              H.Clinton-Dix 2, J.Jones 1.
                     Baltimore:
11/26
                    Pittsburgh:
                                      (9)
                                              D.Randall 3, D.House 2, B.Martinez 2, A.Brooks 1, K.King 1.
       at
                                              J.Hawkins 2, M.Burnett 1, D.House 1, B.Martinez 1, D.Randall 1.
                   Tampa Bay:
                                      (6)
12/3
12/10
                                              J.Jones 3, D.Randall 2, M.Burnett 1, H.Clinton-Dix 1.
        at
                     Cleveland:
12/17
                      Carolina:
12/23
                    Minnesota:
12/31
                       Detroit:
```

SEASON TOTALS: (78): D.Randall 12, H.Clinton-Dix 8, K.King 8, B.Martinez 8, M.Burnett 7, D.House 7, J.Hawkins 6, J.Jones 5, K.Brice 4, A.Brooks 2, C.Matthews 2, Q.Rollins 2, K.Clark 1, Q.Dial 1, M.Evans 1, D.Lowry 1, N.Perry 1, J.Ryan 1, J.Thomas 1.

INDIVIDUAL STATISTICS, SPECIAL TEAMS

PUN	<u>ITI</u>	<u>NG</u>	J.V	ogel						
			No	Yds	Avg	TB	<u>In20</u>	Lg	Bk	Net
9/10		Sea	5	219	43.8	0	1	57	0	42.4
9/17	at	Atl	3	119	39.7	0	1	47	0	39.7
9/24		Cin	6	296	49.3	0	2	61	0	44.2
9/28		Chi	5	238	47.6	0	1	62	0	46.2
10/8	at	Dal	2	97	48.5	0	1	59	0	49.0
10/15	at	Min	6	263	43.8	0	4	56	0	44.7
10/22		NO	5	238	47.6	0	1	60	0	46.2
11/6		Det	3	128	42.7	0	1	48	0	39.7
11/12	at	Chi	4	160	40.0	0	1	53	0	38.0
11/19		Bal	5	202	40.4	0	1	47	0	34.8
11/26	at	Pit	5	241	48.2	0	0	53	0	46.4
12/3		TB	4	181	45.3	0	0	57	0	42.3
12/10	at	Cle	4	191	47.8	1	1	55	0	41.5
12/17	at	Car								
12/23		Min								
12/31	at	Det								
SEAS	ON		57	2573	45.1	1	15	62	0	42.7
CARE	ER		57	2573	45.1	1	15	62	0	42.7

KIC	KIN	<u>IG</u>	M.	Crosby					
							Kicko		
			EC	PAT	Dto	No.	TD	TB Pct	OΒ
0/40		Caa	<u>FG</u>		<u>Pts</u>	Ret	TB ₁		<u>OB</u>
9/10		Sea	1/1	2/2	5	4	1	25.0	0
9/17	at	Atl	1/1	2/2	5	2	3	60.0	0
9/24		Cin	2/2	3/3	9	1	5	83.3	0
9/28		Chi	0/0	5/5	5	1	4	80.0	0
10/8	at	Dal	1/1	2/4	5	1	6	85.7	0
10/15	at	Min	1/1	1/1	4	1	2	66.7	0
10/22		NO	1/2	2/2	5	2	2	50.0	0
11/6		Det	1/2	2/2	5	1	1	50.0	0
11/12	at	Chi	3/4	2/2	11	6	0	0.0	0
11/19		Bal	0/0	0/0	0	1	0	0.0	0
11/26	at	Pit	0/1	4/4	4	2	3	60.0	0
12/3		TB	2/2	2/2	8	1	4	80.0	0
12/10	at	Cle	0/0	3/3	3	2	3	60.0	0
12/17	at	Car							
12/23		Min							
12/31	at	Det							
SEAS	ON	-	13/17	30/32	69	25	34	57.6	0
CARE	ER	27	5/343	511/520	1336	607	306	33.0	16

ADDITIONAL KICKOFFS:

ONSIDE KICK RECOVERIES

OWN KICKS (0/0)

OPPONENT KICKS (0/0)

KIC	KO	FF	J.Ja	nis				T.Da	avis			
RET	UF	RNS	No	Yds	Avg	Lg	TD	: <u>No</u>	<u>Yds</u>	Avg	Lg	TD
9/10		Sea	0	0			0	. 0	0			0
9/17	at	Atl	0	0			0	: 0	0			0
9/24		Cin	0	0			0	: 0	0			0
9/28		Chi	0	0			0	: 0	0			0
10/8	at	Dal	1	17	17.0	17	0	: 0	0			0
10/15	at	Min	1	11	11.0	11	0	2	55	27.5	29	0
10/22		NO	0	0			0	: 2	52	26.0	27	0
11/6		Det	0	0			0	. 7	140	20.0	28	0
11/12	at	Chi	0	0			0	: 2	51	25.5	34	0
11/19		Bal	0	0			0	: 2	48	24.0	30	0
11/26	at	Pit	0	0			0	3	59	19.7	23	0
12/3		TB	0	0			0	: 4	121	30.3	33	0
12/10	at	Cle	0	0			0	3	75	25.0	26	0
12/17	at	Car						:				
12/23		Min						:				
12/31	at	Det						:				
SEAS	ON		2	28	14.0	17	0	25	601	24.0	34	0
CARE	ER		22	553	25.1	17	0	28	665	23.8	34	0

ADDITIONAL KICKOFF RETURNS:

PUNT	T.Da	avis					:					
<u>RETURNS</u>	No	Yds	Avg	FC	Lg	TD	: <u>No</u>	Yds	Avg	FC	Lg	TD
9/10 Sea	2	0	0.0	1	0	0	:		_		_	
9/17 at Atl	0	0		3		0	:					
9/24 Cin	5	70	14.0	1	33	0	:					
9/28 Chi	1	5	5.0	2	5	0	:					
10/8 at Dal	0	0		0		0	:					
10/15 at Min	1	8	8.0	2	8	0						
10/22 NO	0	0		1		0	:					
11/6 Det	0	0		0		0	:					
11/12 at Chi	4	42	10.5	0	15	0	:					
11/19 Bal	1	9	9.0	2	9	0	:					
11/26 at Pit	0	0		2		0	:					
12/3 TB	1	2	2.0	3	2	0	:					
12/10 at Cle	2	63	31.5	0	65	0	:					
12/17 at Car							:					
12/23 Min							:					
12/31 at Det							:					
SEASON	17	199	11.7	17	65	0	:					
CAREER	26	314	12.1	28	65	0	:					

ADDITIONAL PUNT RETURNS: G.Allison 1-9, J.Whitehead 1-0.

SPECIAL TEAMS FUMBLE STATISTICS

FORCED FUMBLES (0)

FUMBLE RECOVERIES (1)

Q.Rollins - (1) vs. Cincinnati, Sept. 24 (W.Jackson)

BLOCKED KICKS

PACKERS (1)

BLOCKED PUNTS

BLOCKED FIELD GOALS

BLOCKED PATs

K.Clark - (1) vs. New Orleans, Oct. 22 (W.Lutz)

OPPONENTS (1)

A.Robinson - (1) vs. Detroit, Nov. 6 (M.Crosby)

DRIVE STATISTICS

PACKERS SCORING DRIVES (game-by-game)

				- Jui		,		
	<u>Opponent</u>	<u>Plays</u>	<u>Yards</u>		Result	<u>Qtr</u>	Scoring Play	Quarterback
9/10	Seattle	1	6	0:06	TD	3	T.Montgomery 6 run	A.Rodgers
9/10	Seattle	9	75	4:03	TD	3	A.Rodgers 32 pass to J.Nelson	A.Rodgers
9/10	Seattle	12	53	5:37	FG	4	M.Crosby 40 field goal	A.Rodgers
9/17	at Atlanta	11	75	6:08	TD	1	T.Montgomery 1 run	A.Rodgers
9/17	at Atlanta	11	65	4:31	FG	3	M.Crosby 28 field goal	A.Rodgers
9/17	at Atlanta	13	75	6:37	TD	4	A.Rodgers 33 pass to D.Adams	A.Rodgers
9/17	at Atlanta	8	85	3:44	TD	4	A.Rodgers 1 pass to T.Montgomery	A.Rodgers
9/24	Cincinnati	6	60	1:54	TD	1	A.Rodgers 1 pass to L.Kendricks	A.Rodgers
9/24	Cincinnati	8	75	5:06	TD	3	A.Rodgers 1 pass to J.Nelson	A.Rodgers
9/24	Cincinnati	8	52	2:58	FG	4	M.Crosby 28 field goal	A.Rodgers
9/24	Cincinnati	12	75	3:29	TD	4	A.Rodgers 3 pass to J.Nelson	A.Rodgers
9/24	Cincinnati	5	70	1:17	FG	OT	M.Crosby 27 field goal	A.Rodgers
9/28	Chicago	10	75	5:11	TD	1	A.Rodgers 5 pass to D.Adams	A.Rodgers
9/28	Chicago	3	3	0:45	TD	1	A.Rodgers 2 pass to R.Cobb	A.Rodgers
9/28	Chicago	2	60	0:40	TD	2	A.Jones 2 run	A.Rodgers
9/28	Chicago	13	63	7:43	TD	3	A.Rodgers 4 pass to J.Nelson	A.Rodgers
9/28	Chicago	6	42	2:51	TD	4	A.Rodgers 8 pass to J.Nelson	A.Rodgers
10/8	at Dallas	8	75	4:23	TD	1	A.Rodgers 10 pass to D.Adams	A.Rodgers
10/8	at Dallas	13	75	5:16	TD	2	A.Jones 7 run	A.Rodgers
10/8	at Dallas	9	71	3:51	FG	3	M.Crosby 22 field goal	A.Rodgers
10/8	at Dallas	14	88	7:43	TD	4	A.Rodgers 10 pass to J.Nelson	A.Rodgers
10/8	at Dallas	9	75	1:02	TD	4	A.Rodgers 12 pass to D.Adams	A.Rodgers
10/15	at Minnesota	3	18	1:24	TD	2	B.Hundley 14 pass to D.Adams	B.Hundley
10/15		7	30	2:11	FG	2	M.Crosby 26 field goal	B.Hundley
10/22	vs. New Orleans	5	75	2:00	TD	1	A.Jones 46 run	B.Hundley
10/22	vs. New Orleans	8	75	3:54	TD	2	B.Hundley 14 run	B.Hundley
10/22	vs. New Orleans	10	53	4:18	FG	4	M.Crosby 46 field goal	B.Hundley
11/6	vs. Detroit	12	68	2:47	FG	2	M.Crosby 35 field goal	B.Hundley
11/6	vs. Detroit	7	78	2:39	TD	4	B.Hundley 1 run	B.Hundley
11/6	vs. Detroit	6	75	1:42	TD	4	J.Williams 1 run	B.Hundley
11/12	at Chicago	11	70	4:37	FG	1	M.Crosby 40 field goal	B.Hundley
11/12	at Chicago	3	70 79	1:43	TD	2	T.Montgomery 37 run	B.Hundley
11/12	at Chicago	10	40	4:44	FG	3	M.Crosby 24 field goal	B.Hundley
11/12	at Chicago	10	26	4:44	FG	4	M.Crosby 50 field goal	B.Hundley
11/12	at Chicago	8	75	5:10	TD	4	B.Hundley 19 pass to D.Adams	B.Hundley
11/26	at Pittsburgh	6	60	3:29	TD	1	B.Hundley 39 pass to B.Adams	B.Hundley
11/26	at Pittsburgh	3	55	0:50	TD	1	B.Hundley 54 pass to A.Gobb B.Hundley 54 pass to J.Williams	B.Hundley
11/26	at Pittsburgh	6	76	2:54	TD	3	B.Hundley 55 pass to D.Adams	B.Hundley
11/26	at Pittsburgh	12	70 77	6:40	TD	4		B.Hundley
12/3		14	61	7:22	FG	1	J.Williams 4 run	
	vs. Tampa Bay				TD		M.Crosby 37 field goal	B.Hundley
12/3	vs. Tampa Bay	5	45	2:32		2	J.Williams 1 run	B.Hundley
12/3	vs. Tampa Bay	10	70	4:01	FG	4	M.Crosby 22 field goal	B.Hundley
12/3	vs. Tampa Bay	8	72	4:01	TD	<u> </u>	A.Jones 20 run	B.Hundley
12/10	at Cleveland	11	74	6:10	TD	1	B.Hundley 30 pass to J.Williams	B.Hundley
12/10	at Cleveland	13	75	4:59	TD	4	J.Williams 1 run	B.Hundley
12/10	at Cleveland	7	25	2:20	TD	4	B.Hundley 1 pass to D.Adams	B.Hundley
12/10	at Cleveland	6	42	3:23	TD	OT.	B.Hundley 25 pass to D.Adams	B.Hundley

Scoring-Drive Length, Regular Season

	Pac	Kers	Oppo	onent
<u>Length</u>	TD	FG	TD	FG
(minus)	0	0	0	0
0—9	2	0	1	2
10—19	1	0	0	0
20-29	1	1	0	1
30-39	0	1	1	3
40-49	3	1	1	3
50-59	1	3	7	8
60-69	4	3	3	4
70-79	20	4	12	3
80-89	2	0	5	0
90—99	0	0	1	0
SEASON	34	13	31	24

Possessions at a glance

		Avg.	*3-Plays	Snaps/
Reg. Season	No.	Snaps	& Out	TD
Packers	138	62	33	23.6
Opponent	138	64	25	26.7
*—less if turnove	er, no fir	st downs or so	ore	

Game-Opening Drives

			P	acke	rs	0	opon	ent
Gam	e		Pts	FD	<u>Yds</u>	<u>Pts</u>	FD	Yds
9/10		Sea	0	4	51	0	0	-9
9/17	at	Atl	7	5	75	7	4	86
9/24		Cin	7	4	60	7	5	79
9/28		Chi	7	5	75	0	0	-13
10/8	at	Dal	6	4	75	7	5	75
10/15	at	Min	0	0	8	0	2	30
10/22		NO	7	3	75	0	3	55
11/6		Det	0	5	58	7	4	71
11/12	at	Chi	3	3	70	0	1	15
11/19		Bal	0	2	63	0	3	25
11/26	at	Pit	7	3	60	6	5	59
12/3		TB	3	4	61	7	4	75
12/10	at	Cle	7	4	74	7	4	84
12/17	at	Car						
12/23		Min						
12/31	at	Det						
SEAS	ON		54	46	805	48	40	632

Second-Half Opening Drives

			P	acke	rs	O	Opponent		
Game			<u>Pts</u>	FD	Yds	<u>Pts</u>	FD	Yds	
9/10		Sea	0	1	10	0	0	-15	
9/17	at	Atl	0	0	-10	3	3	40	
9/24		Cin	7	5	75	0	1	12	
9/28		Chi	7	6	63	0	2	43	
10/8	at	Dal	3	3	71	0	1	20	
10/15	at	Min	0	1	16	3	4	57	
10/22		NO	0	1	17	6	3	59	
11/6		Det	0	1	17	3	3	50	
11/12	at	Chi	3	2	40	0	0	-2	
11/19		Bal	0	2	26	7	2	59	
11/26	at	Pit	7	2	76	0	2	24	
12/3		TB	0	0	6	0	3	28	
12/10	at	Cle	0	4	69	0	0	7	
12/17	at	Car							
12/23		Min							
12/31	at	Det							
SEASON			27	28	476	22	24	379	

DRIVE STATISTICS

YARDS-GAINED ANALYSIS, REGULAR SEASON

	1st	Down.		2nd	Down.		3rd E	own		4th D	own		Seas	on		By Q	uarter			Ву Н	alf	
	Att	Yds	Avg	<u>Att</u>	<u>Yds</u>	Avg	Att	<u>Yds</u>	Avg	Att	<u>Yds</u>	Avg	<u>Att</u>	<u>Yds</u>	Avg	1st	2nd	3rd	<u>4th</u>	1st	2nd	OT
Packers	349	1809	5.2	265	1143	4.3	171	980	5.7	19	80	4.2	804	4012	5.0	960	702	997	1169	1662	2166	184
Opponents	367	1895	5.2	283	1668	5.9	169	1005	5.9	10	35	3.5	829	4603	5.6	1054	1400	971	1165	2454	2136	13

DRIVE ENGINEERING, REGULAR SEASON

	Drives	Drives 6	ended by								Points
<u>QB</u>	Started	<u>TD</u>	FG	MFG	<u>PUNT</u>	BLK	DOWN	TO	SAF	CLK	<u>Yielded</u>
A.Rodgers	52	17	5	0	22	0	0	4	0	4	130
B.Hundley	86	17	8	4	35	0	7	10	0	5	141
Packers	138	34	13	4	57	0	7	14	0	9	271
Opponents	138	31	24	3	50	0	2	20	0	8	288

RED-ZONE EFFICIENCY

	Regular ackers	Season Opponent
Times Penetrated Opponent 20	. 37	35
Total Scores	33	35
Touchdowns	24	24
Field Goals-Attempts	9-10	10-10
Touchdown Percentage	.649	.686
Scoring Percentage	.892	1.000
Turnovers	3	0
Downs	1	0
Missed Field Goals	1	0
Time Ran Out	0	0
Ended Not Trying To Score	0	0
Scores From Outside The 20	. 14	20
Touchdowns	10	7
Field Goals	4	13

AVERAGE FIELD POSITION

	Regular	Season
	Packers Packers	<u>Opponent</u>
Drives Started	138	138
Average Field Position	GB26	OPP30
Drives Started in Plus Territory	12	13
Scores	8	6
Touchdowns	6	3
Field Goals	2	3
Missed Field Goals	1	1
Blocked Field Goals	0	0
Punts	0	3
Turnovers	0	2
Turnover on Downs	1	0
Ran Out Clock	1	0
Did Not Attempt to Score	0	0
Drives Started Inside Own 20		26

GOAL-TO-GO SITUATIONS. REGULAR SEASON

	Summary								GTG Plays		
	Total	TD	Pct	FG	MFG	TO	CLK	DOWN	Plays	<u>TD</u>	<u>Pct</u>
Packers	23	18	.782	4	0	1	0	0	50	18	.360
Opponents	20	16	800	4	0	0	0	0	54	16	296

2017 SUPERLATIVES

LONGEST REGULAR-SEASON RETURNS

Packers			
Type	Yards	Opp, Date	Player
Punt	65	at Cle, Dec. 10	T.Davis
Fumble	63	at Min, Oct. 15	C.Matthews
Fumble	62t	vs. TB, Dec. 3	D.Lowry
Kickoff	34	at Chi, Nov. 12	T.Davis
Punt	33	vs. Cin, Sept. 24	T.Davis
Kickoff	33	vs. TB, Dec. 3	T.Davis
Kickoff	32	vs. TB, Dec. 3	T.Davis
Kickoff	30	vs. Bal, Nov. 19	T.Davis
Kickoff	29	at Min, Oct. 15	T.Davis
Kickoff	29	vs. TB, Dec. 3	T.Davis
Kickoff	28	vs. Det, Nov. 6	T.Davis
Kickoff	27	vs. NO, Oct. 22	T.Davis
Kickoff	27	vs. TB, Dec. 3	T.Davis
Kickoff	26	at Min, Oct. 15	T.Davis
Kickoff	26	at Cle, Dec. 10	T.Davis
Kickoff	25	vs. NO, Oct. 22	T.Davis
Kickoff	25	vs. Det, Nov. 6	T.Davis
Kickoff	25	at Cle, Dec. 10	T.Davis
Kickoff	24	at Cle, Dec. 10	T.Davis

No. of returns 20-plus yards in length: 24 No. of returns 40-plus yards in length: 3

Opponent

Opponone			
Type	Yards	Opp, Date	Player
Interception	75t	vs. Cin, Sept. 24	W.Jackson
Kickoff [*]	43	vs. Sea, Sept. 10	T.Lockett
Kickoff	39	vs. NO, Oct. 22	T.Lewis
Kickoff	38	at Pit, Nov. 26	M.Bryant
Kickoff	35	vs. Bál, Nov. 19	C.Moore
Kickoff	34	at Chi, Nov. 12	T.Cohen
Punt	28	vs. Bal, Nov. 19	M.Campanaro
Kickoff	27	vs. Chi, Sept. 28	D.Thompson
Kickoff	25	vs. Chi, Sept. 28	B.Cunningham
Kickoff	25	at Dal, Oct. 8	R.Switzer
Interception	24	vs. Sea, Sept. 10	N.Jones
Kickoff [']	24	at Chi, Nov. 12	T.Cohen
Kickoff	21	at Chi, Nov. 12	T.Cohen

No. of returns 20-plus yards in length: 17 No. of returns 40-plus yards in length: 2

LONGEST REGULAR-SEASON PLAYS FROM SCRIMMAGE

Pack	ers		Opponer	nt	
<u>Yards</u>	Opp.	<u>Play</u>	<u>Yards</u>	Opp.	<u>Play</u>
72	vs. Cin	A.Rodgers to G.Allison	63	vs. Det	M.Stafford to T.Riddick
58	vs. Chi	A.Rodgers to J.Nelson	49	at Dal	D.Prescott to B.Butler
55t	at Pit	B.Hundley to D.Adams	47	vs. NO	D.Brees to T.Ginn
54t	at Pit	B.Hundley to J.Williams	46t	at Chi	M.Trubisky to J.Bellamy
51	vs. Cin	A.Rodgers to L.Kendricks	40	vs. NO	D.Brees to T.Ginn
46t	vs. NO	A.Jones run	39	at Pit	B.Roethlisberger to A.Brown
46	vs. Det	B.Hundley to R.Cobb	38	at Cle	D.Kizer to J.Gordon
42	at Chi	B.Hundley to D.Adams	37	at Cle	I.Crowell run
41	vs. Cin	A.Rodgers to D.Adams	35	at Atl	T.Coleman run
39t	at Pit	B.Hundley to R.Cobb	34	vs. Sea	R.Wilson to D.Baldwin
38	at Chi	B.Hundley to R.Cobb	34	at Atl	M.Ryan to J.Jones
37t	at Chi	T.Montgomery run	34	vs. TB	J.Winston to P.Barber
33t	at Atl	A.Rodgers to D.Adams	33	vs. Bal	J.Flacco to B.Watson
33	at Dal	A.Rodgers to M.Bennett	33t	at Pit	B.Roethlisberger to A.Brown
33	vs. Bal	B.Hundley to D.Adams	31	at Chi	M.Trubisky to A.Shaheen
32t	vs. Sea	A.Rodgers to J.Nelson	30	vs. Sea	C.Carson run
30t	at Cle	B.Hundley to J.Williams	29	vs. Sea	R.Wilson run
29	vs. Sea	A.Rodgers to R.Cobb	29	vs. Chi	M.Glennon to Z.Miller
26	vs. Sea	A.Rodgers to M.Bennett	28	vs. Sea	R.Wilson to P.Richardson
26	vs. Chi	A.Rodgers to M.Bennett	28t	vs. TB	J.Winston to C.Brate
26	vs. Chi	A.Rodgers to R.Cobb	27	at Atl	M.Ryan to J.Jones
26	at Min	B.Hundley to J.Nelson	27t	at Min	C.Keenum to J.McKinnon
		•	26	at Chi	M.Trubisky to D.Inman
Long			Long run:		
46t		A.Jones	37	at Cle	I.Crowell
37t	at Chi	T.Montgomery	35	at Atl	T.Coleman
25	vs. TB	J.Williams	30	vs. Sea	C.Carson
22	at Dal	A.Jones	29	vs. Sea	R.Wilson
22	vs. NO	B.Hundley	25	vs. Cin	G.Bernard
21	vs. NO	A.Jones	25	at Dal	E.Elliott
20t	vs. TB	A.Jones	25	at Chi	J.Howard
			23	vs. NO	M.Ingram
No pla	vs 20-plu	s vards: 37	No plays 20)-plus yards:	54
No. plays 20-plus yards: 37 No. plays 40-plus yards: 9)-plus yards:	

MISCELLANEOUS

WEEKLY INACTIVES

9/10		Seattle:	M.Adams, B.Bulaga, Q.Dial, J.Hawkins, A.Jones, L.Patrick, L.Pipkins
9/17	at	Atlanta:	M.Adams, D.Bakhtiari, A.Brooks, B.Bulaga, D.Mays, L.Pipkins, J.Spriggs
9/24		Cincinnati:	D.Bakhtiari, K.Brice, R.Cobb, M.Daniels, D.House, N.Perry, J.Ryan
9/28		Chicago:	M.Adams, D.Bakhtiari, B.Bulaga, M.Daniels, D.House, D.Mays, L.Pipkins
10/8	at	Dallas:	M.Adams, D.Bakhtiari, T.Montgomery, C.Odom, A.Pankey, L.Pipkins, J.Thomas
10/15	at	Minnesota:	M.Adams, A.Brooks, M.Burnett, D.House, K.King, A.Pankey, J.Thomas
10/22		New Orleans:	M.Adams, A.Brooks, M.Burnett, D.Mays, A.Pankey, L.Taylor, J.Thomas
11/6		Detroit:	M.Bennett, A.Brooks, D.Brown, Q.Dial, U.John, A.Pankey, J.Thomas
11/12	at	Chicago:	D.Brown, B.Bulaga, M.Burnett, Q.Dial, D.Mays, C.Odom
11/19		Baltimore:	M.Adams, M.Burnett, A.Jones, K.King, T.Montgomery, C.Odom, A.Pankey
11/26	at	Pittsburgh:	D.Brown, K.Clark, A.Jones, C.Matthews, T.Montgomery, A.Pankey, L.Patrick
12/3		Tampa Bay:	M.Adams, D.Brown, M.Clark, K.King, C.Odom, A.Pankey, L.Patrick.
12/10	at	Cleveland:	M.Clark, D.Goodson, U.John, D.Mays, C.Odom, A.Pankey, N.Perry.
12/17	at	Carolina:	
12/23		Minnesota:	

SEASON TOTALS: M.Adams (8), A.Pankey (8), D.Mays (5), C.Odom (5), D.Bakhtiari (4), B.Bulaga (4), M.Burnett (4), A.Brooks (4), L.Pipkins (4), J.Thomas (4), D.Brown (3), Q.Dial (3), D.House (3), A.Jones (3), K.King (3), T.Montgomery (3), L.Patrick (3), M.Clark (2), M.Daniels (2), U.John (2), N.Perry (2), M.Bennett (1), K.Brice (1), K.Clark (1), R.Cobb (1), D.Goodson (1), J.Hawkins (1), C.Matthews (1), J.Ryan (1), J.Spriggs (1), L.Taylor (1).

NON-OFFENSIVE SCORES

REGULAR SEASON

Packers (2): D.Randall 21-yard interception return at Dal, Oct. 8; D.Lowry 62-yard fumble return vs. TB, Dec. 3.

Opponent (2): D.Trufant 15-yard fumble return at Atl, Sept. 17; W.Jackson 75-yard interception return vs. Cin, Sept. 24.

TIME SPENT IN THE LEAD

	<u> </u>	<u> </u>		
			Packers	Packers
Oppo	ner	<u>nt</u>	. In Lead	Trailing
9/10		Sea	25:33	4:27
9/17	at	Atl	0:00	54:09
9/24		Cin	0:00	41:17
9/28		Chi	50:11	0:00
10/8	at	Dal	12:03	24:54
10/15	at	Min	0:00	20:59
10/22		NO	6:49	29:06
11/6		Det	0:00	51:56
11/12	at	Chi	25:18	0:00
11/19		Bal	0:00	44:56
11/26	at	Pit	17:39	10:09
12/3		TB	25:54	16:43
12/10	at	Cle	4:05	20:46
12/17	at	Car		
12/23		Min		
12/31	at	Det		
SEAS	ON	l	2:47:32	5:19:22
SEAS	ON	I AVG	12:53	24:34

TWO-POINT CONVERSIONS

REGULAR SEASON Packers (0-2):

Opponent (1-1): B.Roethlisberger-A.Brown pass at Pit (Nov. 26)

PENALTIES AND REPLAY CHALLENGES

PENALTY STATISTICS

Regular Season Packers Opponent

Times Penalized after Offensive Gain	8	13
Gains Wiped Out, Offensive Penalties	69	172
Touchdowns Cost	2	1
Field Goals Cost	0	0
First Downs Lost	2	6
Intentional-Grounding Penalties	1	1
Defensive Pass Interference, Times Flagged	3	10
Yards Given Up	50	119
Defensive 3rd/4th Down Flags (kept drive alive	e) 9	13
Kick/Punt Return Penalties	8	7
Return Yards Wiped Out	170	66

Touchdowns nullified — GREEN BAY (2): A.Rodgers 3-yard pass to R.Cobb at Atl (Sept. 17), A.Rodgers 6-yard pass to D.Adams vs. Chi (Sept. 28)

OPPONENTS (1): J.Winston 6-yard pass to D.Jackson vs. TB (Dec. 3)

2017 REGULAR-SEASON REPLAY CHALLENGES

PACKERS (2/3)

Date, Opp.	Initial Ruling	Ruling
9/28, vs. Chi	Downed punt by J.Janis, no fumble	Upheld
10/8, at Dal	C.Beasley first-down reception	Reversed
12/10, at Cle	D.Kizer competed pass to D.Njoku	Reversed

OPPONENTS (3/5)

0.1.0.1=11.0 (0.0)										
Date, Opp.	Initial Ruling	Ruling								
9/28, vs. Chi	M.Bennett first-down reception	Reversed								
10/8, at Dal	E.Elliott stopped short of the line to gain	Reversed								
11/12, at Chi	B.Cunningham out of bounds	Reversed								
11/19, vs. Bal	S.Koch punt touchback	Upheld								
12/10, at Cle	B.Hundley completed pass to R.Cobb	Upheld								

REPLAY ASSISTANT (4/10)

	(-, /	
Last two minutes of the half	f, overtime, turnovers	and scoring plays

Date, Opp.	Initial Ruling	Ruling
9/17 at Atl	A.Rodgers fumbles, recovered by D.Trufant	Upheld
9/24 vs. Cin	D.Adams fumbles, recovered by D.Kirkpatrick	. Reversed
10/8 at Dal	A.Rodgers completed pass to A.Jones	Upheld
10/15 at Min	J.McKinnon touchdown	Upheld
10/15 at Min	B.Hundley completed touchdown pass to T.Montgomery	. Reversed
11/19, vs. Bal	B.Hundley completed pass to J.Williams, fumble	. Reversed
11/26, at Pit	D.Randall interception, not down by contact	. Reversed
11/26, at Pit	L.Bell fumble	Upheld
11/26, at Pit	B.Roethlisberger to A.Brown, completed pass	Confirmed
12/10, at Cle	B.Hundley broke the plane of the goal line	. Reversed

2017 REGULAR-SEASON PENALTIES ACCEPTED (76)

OFFENSE (27)

Delay of Game (3) — A.Rodgers vs. Sea (Sept. 10), A.Rodgers vs. Cin (Sept. 24), B.Hundley at Chi (Nov. 12)

False Start (9) — J.McCray at Atl (Sept. 17), R.Cobb at Atl (Sept. 17), L.Kendricks at Atl (Sept. 17), K.Murphy at Atl (Sept. 17), M.Bennett vs. Chi (Sept. 28), J.McCray at Dal (Oct. 8), B.Bulaga vs. NO (Oct. 22), B.Hundley vs. Bal (Nov. 19), J.Evans at Cle (Dec. 10)

Holding (7) — J.Evans vs. Sea (Sept. 10), J.Evans vs Sea (Sept. 10), C.Linsley at Atl (Sept. 17), J.McCray vs. Chi (Sept. 28), C.Linsley at Min (Oct. 15), D.Bakhtiari vs. TB (Dec. 3), C.Linsley at Cle (Dec. 10)

Illegal Motion (1) — A.Rodgers at Atl (Sept. 17)

Intentional Grounding (1) — B.Hundley vs. Bal (Nov. 19)

Pass Interference (3) — M.Bennett at Atl (Sept. 17), G.Allison at Atl (Sept. 17), R.Rodgers vs. NO (Oct. 22)

Taunting (1) — R.Cobb vs. Sea (Sept. 10)

Tripping (1) — L.Kendricks vs. TB (Dec. 3)

Unnecessary Roughness (1) — M.Bennett vs. Sea (Sept. 10)

DEFENSE (29)

Encroachment (3) — D.Lowry vs. Chi (Sept. 28), D.Lowry vs. TB (Dec. 3), M.Daniels vs. TB (Dec. 3)

Facemask (1) — M.Evans vs. Cin (Sept. 24)

Holding (3) — C.Matthews vs. Chi (Sept. 28), B.Martinez at Min. (Oct. 15), K.Clark at Chi (Nov. 12)

Horse-Collar Tackle (1) — K.Brice vs. NO (Oct. 22)

Illegal Contact (1) — J.Jones at Min. (Oct. 15)

Neutral-Zone Infraction (4) — Q.Rollins at Min. (Oct. 15), R.Jean Francois at Min. (Oct. 15), D.Lowry vs. NO (Oct. 22), M.Daniels vs. TB (Dec. 3)

Offside (5) — N.Perry vs. Sea (Sept. 10), N.Perry at Dal (Oct. 8), C.Matthews vs. Det (Nov. 6), A.Brooks at Chi (Nov. 12), A.Brooks at Cle (Dec. 10)

Pass Interference (3) — K.King vs. Cin (Sept. 24), J.Hawkins at Min. (Oct. 15), D.House at Pit (Nov. 26)

Roughing the Passer (1) — D.Lowry vs. Bal (Nov. 19)

Taunting (1) — D.Randall at Dal (Oct. 8)

Tripping (1) — B.Martinez vs. Bal (Nov. 19)

Unnecessary Roughness (5) — H.Clinton-Dix vs. Chi (Sept. 28), B.Martinez at Dal (Oct. 8), J.Ryan at Min (Oct. 15), M.Daniels vs. Det (Nov. 7), H.Clinton-Dix vs. Bal (Nov. 19)

SPECIAL TEAMS (20)

Holding (3) — J.Williams vs. NO (Oct. 22), A.Ripkowski at Pit (Nov. 26), V.Biegel vs. TB (Dec. 3)

Illegal Block above the Waist (2) — J.Thomas at Chi (Nov. 12), L.Pipkins at Chi (Nov. 12)

Illegal Block in the Back (4) — J.Janis at Atl (Sept. 17), K.Fackrell vs. Cin (Sept. 24), J.Hawkins vs. Chi (Sept. 28), M.Evans at Min. (Oct. 15)

Illegal Formation (2) — Team vs. Chi (Sept. 28), K.Clark at Dal (Oct. 8)

Illegal Motion (1) — J.Jones vs. NO (Oct. 22)

Facemask (1) — J.Jones at Pit (Nov. 26)

Fair-Catch Interference (1) — J.Jones vs. NO (Oct. 22)

False Start (2) — M.Evans vs. Sea (Sept. 10), J.Jones vs. NO (Oct. 22)

Offsides (3) — J.Jones vs. Sea (Sept. 10), K.Brice at Dal (Oct. 8), D.Lowry vs. TB (Dec. 3)

Unsportsmanline Conduct (1) — M.McCarthy at Atl (Sept. 17)

WEEKLY INDIVIDUAL STATISTICAL LEADERS

REGULAR-SEASON PACKERS WEEKLY LEADERS

								Rush				Receivir	ng				
			Scoring	Passing		Carries		Yards		Reception	ıs:	Yards	;	Tackles (S	Solo)	Sacks	
9/10		Seattle:	2 tied 6	: A.Rodgers	311	: T.Montgomery	19	: T.Montgomery	54	: R.Cobb	9:	R.Cobb	85	2 tied	9	2 tied with	1.5
9/17	at	Atlanta:	T.Montgomery 12	A.Rodgers	343	: T.Montgomery	10	T.Montgomery	35	D.Adams	8:	D.Adams	99	H.Clinton-Dix	6 (5)	Matthews	1.5
9/24		Cincinnati:	J.Nelson 12	: A.Rodgers	313	: T.Montgomery	12	: T.Montgomery	35	: T.Montgomery	8:	G.Allison	122	J.Jones	12 (11)	: J.Jones	2.0
9/28		Chicago:	J.Nelson 12				13	: A.Jones		: M.Bennett		J.Nelson		M.Burnett	10 (9)	: C.Matthews	1.0
10/8	at	Dallas:	D.Adams 12	: A.Rodgers	221	: A.Jones	19	: A.Jones	125	D.Adams	7:	D.Adams	66	B.Martinez	13 (10)	N.Perry	1.0
10/15	at	Minnesota:		: B.Hundley				: A.Jones		: J.Nelson		J.Nelson		B.Martinez	14 (2)	: None	
10/22		New Orleans:		B.Hundley						: A.Jones	3:	M.Bennett		B.Martinez	15 (13)	N.Perry	1.0
11/6		Detroit:		B.Hundley				: T.Montgomery				R.Cobb		B.Martinez	12 (8)	: 2 tied	0.5
	at	Chicago:	M.Crosby 11						67	: D.Adams		D.Adams		D.House	9 (8)	: N.Perry	3.0
11/19		Baltimore:				: J.Williams				D.Adams		D.Adams		B.Martinez	9 (4)	3 tied	1.0
11/26	at	Pittsburgh:	J.Williams 12							: D.Adams		D.Adams		B.Martinez	17 (10)	: M.Daniels	1.0
12/3		Tampa Bay:				J.Williams			113	: J.Nelson		D.Adams		H.Clinton-Dix	12 (6)	C.Matthews	2.5
12/10	at	Cleveland:	2 tied 12	B.Hundley	265	: J.Williams	15	: J.Williams	49	: D.Adams	10:	D.Adams	84	3 tied	7	: 2 tied	1.0
12/17	at	Carolina:		:		:		:		:	:					:	
12/23		Minnesota:		:		:		:		:	:					:	
12/31	at	Detroit:		:		:		:		:	:					:	

REGULAR-SEASON OPPONENTS WEEKLY LEADERS

									Rush	Receiving								
			Scoring	:	Passing	:	Carries	:	<u>Yards</u>	:	Reception	ıs:	Yards Yards	:	Tackles (S	Solo)	Sacks	
9/10		Seattle:	B.Walsh	9:	R.Wilson	158:	C.Carson	6 :	R.Wilson	40:	2 tied with	4	D.Baldwin	63 :	E.Thomas	11 (7)	: M.Bennett	1.5
9/17	at	Atlanta:	D.Freeman 1	12 :	M.Ryan	252 :	D.Freeman	19	D.Freeman	84 :	2 tied with	5	J.Jones	108	R.Alford	8 (7)	3 tied with	1.0
9/24		Cincinnati:	4 tied	6:	A.Dalton	212 :	J.Mixon	18:	J.Mixon				A.Green	111:	D.Dennard	10 (7)	: C.Lawson	2.5
9/28		Chicago:	2 tied with	6:	M.Glennon	218 :	J.Howard	18	J.Howard	53 :	D.Thompson	5	K.Wright	51	D.Trevathan	13 (6)	2 tied with	1.0
10/8	at	Dallas:	C.Beasley 1						E.Elliott		J.Witten		J.Witten		J.Lewis	7 (5)	D.Irving	2.0
10/15	at	Minnesota:	J.McKinnon 1							69 :	A.Thielen	9	A.Thielen	96 :	E.Kendricks	11 (6)	: H.Smith	1.5
10/22		New Orleans:					M.Ingram			105 :	2 tied		T.Ginn Jr.	141 :	A.Klein	6 (6)	A.Okafor	1.0
11/6		Detroit:					A.Abdullah				2 tied		G.Tate		J.Davis	8 (7)	: 3 tied	1.0
11/12	at	Chicago:			M.Trubisky				J.Howard		D.Inman		D.Inman		N.Kwiatkoski	10 (9)	2 tied	1.0
11/19		Baltimore:	J.Tucker 1	11 :	J.Flacco	183 :	A.Collins	20:	A.Collins	49 :	D.Woodhead	5	: M.Wallace		P.Onwuasor	10 (8)	: 3 tied	2.0
11/26	at	Pittsburgh:			B.Roethlisberge				L.Bell				A.Brown		R.Shazier	8 (7)	: C.Heyward	2.0
12/3		Tampa Bay:			J.Winston						2 tied		P.Barber		L.David	7 (5)	: W.Clarke	2.0
12/10	at	Cleveland:	3 tied	6:	D.Kizer	214:	I.Crowell	19 :	I.Crowell	121:	C.Coleman	5	J.Gordon	69 :	J.McCourty	10 (8)	: N.Orchard	1.0
12/17	at	Carolina:		:		:		:		:				:			:	
12/23		Minnesota:		:		:		:		;			:	:			:	
12/31	at	Detroit:		:		:				:				:			:	
				:		:		:		:			:	:			:	

TURNOVER STATISTICS AND NOTES

TURNOVER ANALYSIS												
	Р	acker	s	P	acker	s						
		Take		I	Give		l					
		\ways			Aways			_	NFC	NFL.		
		<u>Fum</u>			<u>Fum</u>			Cum	Rank	Rank		
SEA	0	1	1	1	0	1	0	0	5t	9t		
Atl	0	0	0	1	1	2	-2	-2	14	25t		
CIN	0	1	1	1	0	1	0	-2	12t	22t		
CHI	2	2	4	0	0	0	+4	+2	3t	8t		
Dal	1	2	3	0	1	1	+2	+4	2t	5t		
Min	1	1	2	3	0	3	-1	+3	5	8t		
NO	2	0	2	1	0	1	+1	+4	3t	6t		
BYE	-	-	-	-	-	-	-	+4	4t	8t		
DET	0	1	1	0	0	0	+1	+5	3t	6t		
Chi	0	1	1	0	0	0	+1	+6	3t	6t		
BAL	1	0	1	3	2	5	-4	+2	6t	13t		
Pit	2	1	3	0	0	0	+3	+5	3t	9t		
TB	0	1	1	1	0	0	0	+5	5	11		
Cle	2	0	2	0	0	0	+2	+7	2	6t		
Car												
MIN												
Det												
Total	11	11	22	11	4	15	+7	+7				

Regular-Season Takeaway	Breakdov	<u>/n</u>
-	<u>Packers</u>	Opponent
Total	22	15
Interceptions	11	10
Fumble Rec	11	4
Points off Turnovers	64	44
Touchdowns	9	6
Field Goals	1	3
Didn't attempt score	11	6

REGULAR-SEASON TOUCHDOWN RETURNS
Packers (2): D.Randall 21-yard interception return;
D.Lowry 62-yard fumble return.
Opponent (2): D.Trufant 15-yard fumble return;
W.Jackson 75-yard interception return.

ZU1/ KECUKD	WHEN	
When	Record	Postseason
+4 turnover margin	1-0	0-0
+3 turnover margin	0-1	0-0
+2 turnover margin	2-0	0-0
+1 turnover margin	1-2	0-0
even turnover margin	3-0	0-0
-1 turnover margin	0-1	0-0
-2 turnover margin	0-1	0-0
-3 turnover margin	0-0	0-0
-4 turnover margin	0-1	0-0
recording 0 takeaways	0-1	0-0
recording 1 takeaway	4-2	0-0
recording 2 takeaways	1-2	0-0
recording 3 takeaways	1-1	0-0
recording 4 takeaways	1-0	0-0
recording 5 takeaways	0-0	0-0
recording 0 giveaways	3-2	0-0
recording 1 giveaway	4-1	0-0
recording 2 giveaways	0-1	0-0
recording 3 giveaways	0-1	0-0
recording 4 giveaways	0-0	0-0
recording 5 giveaways	0-1	0-0
recording 0 interceptions	4-2	0-0
recording 1 interception .	1-2	0-0
recording 2 interceptions	2-2	0-0
recording 3 interceptions	0-0	0-0
recording 4 interceptions	0-0	0-0
surrendering 0 interceptio	ns 4-2	0-0
surrendering 1 interceptio	n 3-2	0-0
surrendering 2 interceptio	ns0-0	0-0
surrendering 3 interceptio	ns 0-2	0-0
recovering 0 fumbles		0-0
recovering 1 fumble		0-0
recovering 2 fumbles		0-0
recovering 3 fumbles	0-0	0-0
	6-4	0-0
losing 1 fumble		0-0
losing 2 fumbles		0-0
losing 3 fumbles	0-0	0-0

TAKEAWAY SUMMARY (22)

HOME GAMES UPPERCASED IN BOLD

9/10		Seattle:	K.Fackrell (fumble recovery).
9/17	at	Atlanta:	None
9/24		Cincinnati:	Q.Rollins (fumble recovery).
9/28		Chicago:	J.Ryan (fumble recovery), B.Martinez (fumble recovery), H.Clinton-Dix (interception), K.Brice (interception).
10/8	at	Dallas:	D.Randall (interception), N.Perry (fumble recovery), Q.Rollins (fumble recovery).
10/15	at	Minnesota:	C.Matthews (fumble recovery), D.Randall (interception).
10/22		New Orleans:	D.House (interception), D.Randall (interception).
11/6		Detroit:	D.Randall (fumble recovery).
11/12	at	Chicago:	Fumble out of bounds in end zone.
11/19		Baltimore:	H.Clinton-Dix (interception).
11/26	at	Pittsburgh:	D.Randall (interception), B.Martinez (interception), B.Martinez (fumble recovery).
12/3		Tampa Bay:	D.Lowry (fumble recovery).
12/10	at	Cleveland:	H.Clinton-Dix (interception), J.Jones (interception).
12/17	at	Carolina:	
12/23		Minnesota:	
12/31	at	Detroit:	

SEASON TOTALS: D.Randall 5 (four interceptions, fumble recovery), H.Clinton-Dix 3 (three interceptions), B.Martinez 3 (two fumble recoverles, interception), Q.Rollins 2 (two fumble recoverles), K.Brice 1 (interception), K.Fackrell 1 (fumble recovery), D.House 1 (interception), J.Jones 1 (interception), D.Lowry 1 (fumble recovery), C.Matthews 1 (fumble recovery), N.Perry 1 (fumble recovery), J.Ryan 1

Note: Only fumbles lost are credited. Fumbles in which the team maintained possession are not included.

TAKEAWAY POINTS Packers Regular Season (64)

<u>Date</u>	Opp.	Turnover	<u>Result</u>	<u>Points</u>
9/10	vs. Sea	Fumble	TD	7
9/28	vs. Chi	Fumble	TD	7
9/28	vs. Chi	Fumble	TD	7
9/28	vs. Chi	Interception	TD	7
10/8	at Dal	Interception	TD	6
10/15	at Min	Fumble	TD	7
10/15	at Min	Interception	FG	3
11/26	at Pit	Interception	TD	7
12/3	vs. TB	Fumble	TD	7
12/10	at Cle	Interception	TD	6

GIVFAWAY SIIMMARY (15)

ui I	diversity of the state of the s												
9/10		Seattle:	A.Rodgers (interception).										
9/17	at	Atlanta:	A.Rodgers (interception), A.Rodgers (fumble).										
9/24		Cincinnati:	A.Rodgers (interception).										
9/28		Chicago:	None										
10/8	at	Dallas:	N.Perry (fumble).										
10/15	at	Minnesota:	B.Hundley 3 (three interceptions).										
10/22		New Orleans:	B.Hundley (interception).										
11/6		Detroit:	None										
11/12	at	Chicago:	None										
11/19		Baltimore:	B.Hundley 4 (three interceptions, fumble), D.Mays 1 (fumble).										
11/26	at	Pittsburgh:	None										
12/3		Tampa Bay:	B.Hundley (interception).										
12/10	at	Cleveland:	None										
12/17	at	Carolina:											
12/23		Minnesota:											
12/31	at	Detroit:											

SEASON TOTALS: B.Hundley 9 (eight interceptions, fumble), A.Rodgers 4 (three interceptions, fumble), D.Mays 1 (fumble), N.Perry 1

Opponent Regular Season (44)

Opponent negular Season (44)											
Date	Opp.	Turnover	Result	Points							
9/17	at Atl	Interception	TD	7							
9/17	at Atl	Fumble	TD	7							
9/24	vs. Cin	Interception	TD	7							
10/15	at Min	Interception	TD	7							
10/15	at Min	Interception	FG	3							
11/19	vs. Bal	Interception	FG	3							
11/19	vs. Bal	Fumble	FG	3							
11/19	vs. Bal	Interception	TD	7							

REGULAR-SEASON PLAYER PARTICIPATION

NFL WEEK	1	2	3	4	5	6	7	9_	10	11	12	13	14 15	16	17	Season Totals —
<u>Player</u>	SEA	at ATL	CIN	CHI	at DAL	at MIN	NO	DET	at CHI	BAL	at PIT	<u>TB</u>	at CLE at CAR	MIN	at DET	GP GS DNP INA
Adams, Davante	3WR	3WR	WR	3WR	3WR	3WR	3WR	3WR	3WR	3WR	3WR	3WR	3WR			13 13 0 0
Adams, Montravius	INA	INA	SUB	INA	INA	INA	INA	SUB	SUB	INA	SUB	INA	SUB			5 0 0 8
Allison, Geronimo	SUS	SUB	SUB	SUB	SUB	SUB	SUB	SUB	SUB	SUB	SUB	SUB	SUB			12 0 0 0
Amichia, Kofi	PS	PS	PS	PS	PS	PS	PS	PS	PS	PS	PS	PS	PS			0 0 0 0
Bakhtiari, David	LT	INA	INA	INA	INA	LT	LT	LT	LT	LT	LT	LT	LT			9 9 0 4
Barclay, Don	IR	IR	IR	IR	IR ——	IR	IR	-	-	-	-	-	-			0 0 0 0
Bennett, Martellus	TE	TE	TE	TE	TE	TE	TE	INA	-	-	-	-	-			7 7 0 1
Biegel, Vince	PUP	PUP	PUP	PUP	PUP	PUP	PUP	SUB	SUB	SUB	SUB	SUB	SUB			6 0 0 0
Brice, Kentrell	SUB	SS	INA	SUB	SUB	SS	SS	IR	IR	IR	IR	IR	IR			6 3 0 1
Brooks, Ahmad	SUB	INA	LOLB	ROLB	SUB	INA	INA	INA	SUB	SUB	SUB	SUB	LOLB			9 3 0 4
Brown, Donatello	PS	PS	PS RT	PS	PS RT	PS	PS	INA RT	INA	DNP	INA	INA	SUB IR			1 0 1 4 5 5 0 4
Bulaga, Bryan	INA SS	INA ILB	3CB	INA SS	SS	RT INA	RT INA	ILB	INA INA	IR INA	IR SS	IR SS	SS			9 9 0 4
Burnett, Morgan Bvrd. Emanuel	-	ILD -	300	-	- 33	IIVA	IIVA	PS	PS	PS	PS	PS	PS			0 0 0 0
Callahan, Joe	PS	PS	PS	PS	PS	PS	DNP	DNP	DNP	DNP	DNP	DNP	DNP			0 0 0 0
Clark, Kenny	NT	NT	NT	NT	NT	NT	NT	NT	NT	NT	INA	NT	NT			12 12 0 1
Clark, Michael	PS	PS	PS	PS	PS	PS	PS	PS	PS	PS	PS	INA	INA			0 0 0 2
Clinton-Dix, Ha Ha	FS	FS	FS	FS	FS	FS	FS	FS	FS	FS	FS	FS	FS			13 13 0 0
Cobb, Randall	WR	WR	INA	WR	WR	WR	WR	WR	WR	WR	WR	WR	WR			12 12 0 1
Crosby, Mason	SUB	SUB	SUB	SUB	SUB	SUB	SUB	SUB	SUB	SUB	SUB	SUB	SUB			13 0 0 0
Daniels, Mike	DT	DT	INA	INA	DT	DT	DT	DT	DT	DT	DT	DT	DT			11 11 0 2
Davis, Trevor	SUB	SUB	SUB	SUB	SUB	SUB	SUB	SUB	SUB	SUB	SUB	SUB	SUB			13 0 0 0
Dial. Quinton	INA	SUB	SUB	DT	SUB	SUB	SUB	INA	INA	SUB	NT	SUB	SUB			11 2 0 2
Evans, Jahri	RG	RG	RG	RG	RG	RG	RG	RG	RG	RG	RG	RG	RG			13 13 0 0
Evans, Jerod	-	-	-	-	-	-	PS	PS	PS	PS	PS	PS	PS			0 0 0 0
Evans, Marwin	SUB	SUB	SS	SUB	SUB	SUB	SUB	SUB	SUB	SUB	SUB	SUB	SUB			13 1 0 0
Fackrell, Kyler	SUB	SUB	SUB	SUB	SUB	SUB	SUB	SUB	SUB	SUB	ROLB	SUB	SUB			13 1 0 0
Gilbert, Reggie	PS	PS	PS	PS	PS	PS	PS	PS	PS	PS	PS	PS	PS			0 0 0 0
Goode, Brett	SUB	SUB	SUB	IR	-	-	-	-	-	SUB	SUB	SUB	SUB			7 0 0 0
Goodson, Demetri	PUP	PUP	PUP	PUP	PUP	PUP	PUP	PUP	PUP	PUP	PUP	PUP	INA			0 0 0 1
Greene, Darrell	-	PS	PS	PS	PS	PS	PS	PS	PS	PS	PS	PS	PS			0 0 0 0
Gunter, LaDarius	SUB	-	-	-	-	-	-	-	-	-	-	-	-			1 0 0 0
Hart, Derek	-	-	-	-	-	-	-	SUB	SUB	-	-	-	-			2 0 0 0
Hawkins, Josh	INA	SUB	SUB	SUB	SUB	RCB	SUB	SUB	SUB	SUB	SUB	SUB	SUB			12 1 0 1
House, Davon	LCB	LCB	INA	INA	LCB	INA	LCB	LCB	RCB	LCB	LCB	LCB	RCB			10 10 0 3
Hundley, Brett	DNP	DNP	DNP	SUB	DNP	SUB	QB	QB	QB	QB	QB	QB	QB			9 7 4 0
Janis, Jeff	SUB	SUB	SUB	SUB	SUB	SUB	SUB	SUB	SUB	SUB	SUB	SUB	SUB			13 0 0 0
Jean Francois, Ricky	SUB	-	SUB	SUB	SUB	SUB	SUB	-	-	-	-	-	<u>-</u>			6 0 0 0
John, Ulrick	-	- CLID	-	DNP	DNP	SUB	DNP	INA	SUB	DNP	SUB	SUB	INA			4 0 4 2
Jones, Aaron	INA	SUB	SUB	SUB	RB	SUB	RB	RB	RB	INA	INA	SUB	SUB			10 4 0 3
Jones, Josh	SUB	SUB	ILB	SUB	SUB	SUB	SUB	SS	SS	SS	SUB	SUB	SUB			13 4 0 0
Kallon, Francis	CLID	CLID	OTE	CLID	SUB	CLID	CLID		TE		PS TE	SUB	TE			0 0 0 0 13 6 0 0
Kendricks, Lance	SUB -	SUB	2TE	SUB	508	SUB	SUB	TE -	16	TE SUB	TE SUB		SUB			13 6 0 0 4 0 0 0
Kerridge, Joe King, Kevin	SUB	SUB	RCB	RCB	RCB	INA	RCB	RCB	SUB	INA	SUB	SUB INA	IR			9 5 0 3
Linsley, Corey	C	C	C	C	C	C	С	C	C	C	C	C	C			13 13 0 0
Lowry, Dean	DE	SUB	DE	DE	DE	DE	DE	SUB	DE	DE	DE	DE	DE			13 11 0 0
Lunsford, Izaah	PS	PS	PS	PS	PS	PS	PS	PS	PS	PS	PS	PS	PS			0 0 0 0
Martinez, Blake	ILB	ILB	ILB	ILB	ILB	ILB	ILB	ILB	ILB	ILB	ILB	ILB	ILB			13 13 0 0
Mathews, Derrick	PS	PS	PS	PS	PS	PS	PS	PS	-	PS	PS	-	-			0 0 0 0
Matthews, Clay	LOLB	LOLB	ROLB	LOLB	ROLB	ROLB	LOLB	LOLB	LOLB	ROLB	INA	LOLB	ROLB			12 12 0 1
Mays, Devante	SUB	INA	SUB	INA	SUB	DNP	INA	DNP	INA	SUB	DNP	SUB	INA			5 0 3 5
McCaffrey, Max	-	-	-	-	-	-	-	PS	PS	PS	PS	PS	PS			0 0 0 0
McCray, Justin	SUB	RT	SUB	RT	LG	SUB	LG	SUB	RT	RT	DNP	DNP	SUB			11 6 2 0
Montgomery, Ty	RB	RB	RB	RB	INA	RB	SUB	SUB	SUB	INA	INA	IR	IR			8 5 0 3
Murphy, Kyle	RT	LT	LT	IR	IR	IR	IR	IR	IR	IR	IR	IR	IR			3 3 0 0
Nelson, Jordy	WR	WR	WR	WR	WR	WR	WR	WR	WR	WR	WR	WR	WR			13 13 0 0
Odom, Chris	SUB	DNP	SUB	SUB	INA	SUB	SUB	SUB	INA	INA	DNP	INA	INA			6 0 2 5
Pankey, Adam	PS	DNP	DNP	DNP	INA	INA	INA	INA	DNP	INA	INA	INA	INA			0 0 4 8
Patrick, Lucas	INA	SUB	SUB	LG	SUB	SUB	SUB	SUB	SUB	SUB	INA	INA	DNP			9 2 1 3
Pepper, Taybor	-	-	-	SUB	SUB	SUB	SUB	IR	IR	IR	IR	IR	l IR			4 0 0 0
Perry, Nick	ROLB	ROLB	INA	SUB	LOLB	LOLB	ROLB	ROLB	ROLB	LOLB	LOLB	ROLB	INA			11 10 0 2
Pipkins, Lenzy	INA	INA	SUB	INA	INA	SUB	SUB	SUB	SUB	SUB	SUB	SUB	SUB			9 0 0 4
Pringle, Raysean	-	-	-	-	-	-	-	-	-	-	-	PS	PS			0 0 0 0
Randall, Damarious		RCB	LCB	LCB	SUB	LCB	SUB	3CB	LCB	RCB	RCB	RCB	LCB			13 11 0 0
Ripkowski, Aaron	SUB	SUB	SUB	SUB	SUB	SUB	SUB	SUB	SUB	SUB	SUB	FB	SUB			13 1 0 0
Rodgers, Aaron	QB	QB	QB	QB	QB	QB	IR	IR	IR	IR	IR	IR	IR			6 6 0 0
Rodgers, Richard	SUB	SUB	SUB	SUB	SUB	SUB	SUB	SUB	SUB	SUB	SUB	SUB	SUB			13 0 0 0
Rollins, Quinten Ryan, Jake	SUB ILB	3CB SUB	SUB INA	SUB	SUB ILB	SUB	IR ILB	IR SUB	IR II B	IR II B	IR II B	IR II B	IR ILB			6 1 0 0 12 10 0 1
Spriggs, Jason	SUB	INA	INA	ILB IR	ILB IR	ILB IR	IL B IR	IR	ILB IR	ILB SUB	ILB RT	ILB RT	RT			5 3 0 1
Taylor, Lane Talley, David	LG IR	LG IR	LG IR	LT IR	LT IR	LG IR	INA IR	LG IR	LG IR	LG IR	LG IR	LG IR	L G IR			12 12 0 1 0 0 0 0
	in -	in -	In	in -	IN	in -	in -	in -	I IN	IN -	in -		PS			
Thomas, Ahmad Thomas, Joe	SUB	SUB	SUB	SUB	INA	INA	INA	INA	SUB	SUB	SUB	PS SUB	SUB			$ \begin{array}{cccccccccccccccccccccccccccccccccccc$
Tonyan, Robert	- 20B	50B	5UB	- 50B	IINA	IIVA	IIVA	IIVA	- 50B	5UB	5UB	JUD -	PS			0 0 0 0
Vogel, Justin	SUB	SUB	SUB	SUB	SUB	SUB	SUB	SUB	SUB	SUB	SUB	SUB	SUB			13 0 0 0
Waters, Herb	IR	IR	IR	SUB IR	IR	IR	IR	IR	IR	IR	IR	IR	IR			0 0 0 0
Whitehead, Jermaine		PS	PS	PS	PS	PS	SUB	SUB	SUB	SUB	SUB	SUB	SUB			7 0 0 0
Williams, Jamaal	SUB	SUB	SUB	SUB	SUB	SUB	SUB	SUB	SUB	RB	RB	RB	RB			13 4 0 0
Yancey, DeAngelo	PS	PS	PS	PS	PS	PS	PS	PS	PS	PS	PS	PS	PS			0 0 0 0
. anoby, Dornigoid	. 0	. 0	. 0	. 0		. 0	. 0	. 0	1 . 0	. 0	. 0	. 0				0 0 0

SEASON-HIGHS/W-L BREAKDOWN

INDIVIDUAL

Longest Scoring Run — 46, A.Jones, Oct. 22 vs. New Orleans Longest Non-Scoring Run — 25, J.Williams, Dec. 3 vs. Tampa Bay

Longest Scoring Pass — 55, B.Hundley to D.Adams, Nov. 26 at Pittsburgh Longest Non-Scoring Pass — 72, A.Rodgers to G.Allison, Sept. 24 vs. Cincinnati

Longest Kickoff Return — 34, T.Davis, Nov. 12 at Chicago Longest Punt Return — 65, T.Davis, Dec. 10 at Cleveland Longest Interception Return — 21t, D.Randall, Oct. 8 at Dallas Longest Fumble Return — 63, C.Matthews, Oct. 15 at Minnesota

Longest Punt - 62, J. Vogel, Sept. 28 vs. Chicago

Longest Field Goal — 50, M.Crosby, Nov. 12 at Chicago Most Field Goals Attempted — 4, M.Crosby, Nov. 12 at Chicago Most Field Goals Made — 3, M.Crosby, Nov. 12 at Chicago

Most Touchdowns - 2, five times, most recently J.Williams, Nov. 26 at Pittsburgh Most Rushing Attempts — 21, J.Williams twice, most recently Dec. 3 vs. Tampa Bay Most Rushing Yards — 131, A.Jones, Oct. 22 vs. New Orleans

Most Passing Attempts — 50, A.Rodgers, Sept. 17 at Atlanta Most Completions — 35, B.Hundley, Dec. 10 at Cleveland Most Passing Yards — 343, A.Rodgers, Sept. 17 at Atlanta Most Touchdown Passes — 4, A.Rodgers, Sept. 28 vs. Chicago

Most Receptions - 10, D.Adams, Dec. 10 at Cleveland Most Receiving Yards — 126, D.Adams, Nov. 19 vs. Baltimore

Most Total Yards from Scrimmage — 138, A.Jones, Oct. 22 vs. New Orleans

Most Defensive Interceptions — 1, 11 times, most recently H.Clinton-Dix and J.Jones, Dec. 10 at Cleveland Most Tackles — 17. B.Martinez, Nov. 26 at Pittsburgh Most Solo Tackles — 13, B.Martinez, Oct. 22 vs. New Orleans

Most Sacks — 3.0, N.Perry, Nov. 12 at Chicago

Most Passes Defensed — 3, five times, most recently J.Jones, Dec. 10 at Cleveland

<u>TEAM</u>

Offensive Most..

First Downs - 26, Sept. 10 vs. Seattle Rushing Attempts — 37, Nov. 12 at Chicago Rushing Yards — 199, Dec. 3 vs. Tampa Bay Pass Attempts — 50, Sept. 17 at Atlanta Completions - 35, Dec. 10 at Cleveland TDs Thrown — 4, Sept. 28 vs. Chicago Ints. Thrown — 3, two times, most recently Nov. 19 vs. Baltimore

Net Passing Yards — 308, Sept. 17 at Atlanta

Offensive Plays — 74, two times, most recently Dec. 10 at Cleveland

Total Offense — 370, Sept. 10 vs. Seattle Time of Possession - 39:13, Sept. 10 vs. Seattle Turnovers — 5, Nov. 19 vs. Baltimore Fumbles - 4, Nov. 19 vs. Baltimore Fumbles Lost — 2, Nov. 19 vs. Baltimore

Longest Scoring Drives

Plays — 14, two times, most recently Dec. 3 vs. Tampa Bay Yards — 88, Oct. 8 at Dallas

Time — 7:43, two times, most recently Oct. 8 at Dallas

Shortest Scoring Drives Plays — 1, Sept. 10 vs. Seattle Yards — 3, Sept. 28 vs. Chicago Time - 0:06, Sept. 10 vs. Seattle

Defensive Fewest...

First Downs Allowed — 12, Sept. 10 vs. Seattle Rushing Att. Allowed — 17, Nov. 12 at Chicago Rushing Yards Allowed — 55, Nov. 12 at Chicago Pass Att. Allowed — 27, two times, most recently Sept. 24 vs. Cincinnati Pass Comp. Allowed — 14, Sept. 10 vs. Seattle Net Passing Yards Allowed — 135, Sept. 10 vs. Seattle Total Plays Allowed — 48, Sept. 10 vs. Seattle Total Yards Allowed — 225, Sept. 10 vs. Seattle

Defensive Most..

Takeaways — 4, Sept. 28 vs. Chicago

Interceptions - 2, four times, most recently Dec. 10 at Cleveland Fumbles Forced — 2, two times, most recently Nov. 6 vs. Detroit Fumbles Recovered - 2, two times, most recently Oct. 8 at Dallas Passes Defensed — 9, two times, most recently Nov. 26 at Pittsburgh Sacks — 7, Dec. 3 vs. Tampa Bay

	2017	regular se	ason	2016	regular se	ason	2015	regular sea	son	1992-p	resent	
	<u>Home</u>	Road	Overall :	<u>Home</u>	Road	Overall	: Home	Road	<u>Overall</u>	Home	Road	Overall
Overall	4-3	3-3	7-6	6-2	4-4	10-6	5-3	5-3	10-6	156-50-1	105-101	261-151-1
On Grass	4-3	2-1	6-4	6-2	3-2	9-4	5-3	4-3	9-6	:156-50-1	60-40	216-90-1
On Artificial Surfaces	0-0	1-2	1-2	0-0	1-2	1-2	0-0	1-0	1-0	: 0-0	45-63	45-63
In Open-Air Stadiums	4-3	2-2	6-5	6-2	3-2	9-4	5-3	4-2	9-5	:156-50-1	68-63	224-113-1
In Indoor Stadiums	0-0	1-1	1-1	0-0	1-2	1-2	0-0	1-1	1-1	: 0-0	37-38	37-38
vs. Division Opponents	1-1	1-1	2-2	3-0	2-1	5-1	0-3	3-0	3-3	: 68-18-1	49-38	117-56-1
vs. NFC	3-2	2-2	5-4	5-1	3-3	8-4	3-3	4-2	7-5	120-34-1	80-74	200-108-1
vs. AFC	1-1	1-1	1-2	1-1	1-1	2-2	: 2-0	1-1	3-1	36-16	25-27	61-44
When scoring first	1-1	2-0	3-1	6-0	4-1	10-1	5-2	3-0	8-2	111-20-1	65-36	176-56-1
When Opponent scored first	3-2	1-3	4-5	0-2	0-3	0-5	: 0-1	2-3	2-4	: 44-30	40-65	84-95
In overtime	2-0	1-0	3-0	0-0	0-0	0-0	: 0-0	0-0	0-0	7-3-1	2-5	9-8-1
When leading after first quarter	1-1	0-1	1-2	5-0	1-1	6-1	5-2	3-1	8-3	: 95-15-1	54-25	149-40-1
When leading at halftime	2-1	1-0	3-1	6-0	2-1	8-1	· 5-0	3-0	8-0	: 123-10	80-27	203-37
When leading after third quarter	3-0	1-0	4-0	5-0	4-0	9-0	: 4-0	4-0	8-0	: 129-5	93-22	222-27
When trailing after first quarter	1-1	1-0	2-1	0-2	0-3	0-5	: 0-0	1-2	1-2	27-25	19-47	46-72
When trailing at halftime	2-2	2-2	3-4	0-2	1-3	1-5	: 0-2	2-3	2-5	: 24-34-1	21-63	45-97-1
When trailing after third quarter	1-3	2-2	3-5	0-2	0-4	0-6	1-3	1-3	2-6	: 17-42-1	9-77	26-119-1
When tied at halftime	0-0	0-1	0-1	0-0	1-0	1-0	0-1	0-0	0-1	9-6	4-10	13-16
On Thursday	1-0	0-0	1-0	1-0	0-0	1-0	0-1	1-0	1-1	: 6-1	5-7	11-8
On Friday	0-0	0-0	0-0	0-0	0-0	0-0	: 0-0	0-0	0-0	: 0-0	1-0	1-0
On Saturday	0-0	0-0	0-0	1-0	0-0	1-0	: 0-0	0-0	0-0	· 2-0	2-0	4-0
On Sunday/Early Games	1-2	2-1	3-3	2-0	2-1	4-1	1-1	1-1	2-2	93-27-1	49-48	142-75-1
On Sunday/Late Afternoon Games	2-0	1-0	3-0	1-2	0-1	1-3	: 2-0	3-1	5-1	30-13	24-22	54-35
On Sunday/Night Games	0-0	0-2	0-2	1-0	1-2	2-2	1-1	0-1	1-2	13-3	11-9	24-12
On Monday	0-1	0-0	0-1	0-0	1-0	1-0	: 1-0	0-0	1-0	: 12-7	12-13	24-20
When Packers had 100-yard rusher	1-1	1-0	2-1	1-0	1-0	2-0	2-1	1-0	3-1	: 40-11-1	31-9	71-20-1
When Packers had 100-yard receiver	1-1	0-0	1-1	6-0	2-2	8-2	2-1	2-0	4-1	76-17	45-34	121-51
When Packers had 300-yard passer	2-0	0-1	2-1	2-0	2-2	4-2	: 1-1	0-1	1-2	: 40-13	33-23	73-36
When Opponent had 100-yard rusher	1-1	2-0	3-1	0-1	0-2	0-3	2-0	1-1	3-1	: 26-22-1	22-30	48-52-1
When Opponent had 100-yard receiver	1-2	0-2	1-4	2-0	1-3	3-3	2-0	2-2	4-2	49-18	29-39	78-57
When Opponent had 300-yard passer	0-2	0-1	0-3	2-0	3-1	5-1	1-0	0-1	1-1	25-9	18-21	43-30

TRANSACTIONS BY DATE

igned C Jacob Flores, LB Reggie Gilbert, WR Antwan Goodley, LB Derrick Mathews, G Lucas Patrick,	5/8	Signed LB Josh Letuligasenoa, CB Raysean Pringle, RB William Stanback, LB David Talley and S	9/3	Signed LB Ahmad Brooks; Claimed LB Chris Odom off waivers from the Atlanta Falcons; Placed G/T Don	11/1 11/3	Released DT Ricky Jean Francois. Activated LB Vince Biegel from reserve/ physically unable to perform; Signed
						LS Derek Hart; Signed CB Donatello Brown to the active roster from the
	5/11	Signed CB Kevin King	9/3			practice squad; Signed TE Emanuel
Released RB James Starks	5/19	Signed S Josh Jones		Brown, QB Joe Callahan, WR Michael		Byrd to the practice squad; Placed S
Released CB Sam Shields		Signed TE Emanuel Byrd		Clark, LB Reggie Gilbert, DT Izaah		Kentrell Brice and LS Taybor Pepper
	8/5				4.4.10	on injured reserve.
	0./0					Waived TE Martellus Bennett.
	8/8 0/10				11/11	Released LB Derrick Mathews from the practice squad.
			0/5		11/13	Signed LB Derick Mathews to the prac-
	0/10		3/0		11/10	tice squad.
Re-signed RB Joe Kerridge and LB		Claimed DE Shaneil Jenkins off waivers	9/12	Released CB LaDarius Gunter;	11/14	Signed LS Brett Goode; Released LS
Jordan Tripp; Signed CB Davon		from the Seattle Seahawks.		Activated WR Geronimo Allison from		Ďerek Hart.
			0440		11/18	Signed FB Joe Kerridge to the active
	8/28		9/13			roster from the practice squad;
	0/2					Activated T Jason Spriggs from injured reserve; Placed T Bryan
	3/2					Bulaga on injured reserve.
					11/22	Signed T Francis Kallon to the practice
Re-signed RB Don Jackson		Michael Clark, WR Montay Crockett,	9/21	Signed DT Ricky Jean Francois; Placed		squad.
Released CB Makinton Dorleant				T Jason Spriggs on injured reserve.	11/28	Released T Francis Kallon and LB
			9/25			Derrick Matthews from the practice
			0/26		11/20	squad. Signed LB Ahmad Thomas to the prac-
			9/20		11/29	tice squad.
					11/30	Signed CB Raysean Pringle to the
signed G Kofi Amichia, WR Malachi			10/16		11,00	practice squad.
Dupre, RB Aaron Jones, RB Devante		Adam Pankey, TE Aaron Peck, RB		roster; Placed CB Quentin Rollins on	12/1	Signed WR Michael Clark to the active
						roster from the practice squad;
			10/20			Placed RB Ty Montgomery on injured
			10/21		19/5	reserve. Signed TE Robert Tonyan to the prac-
			10/21		12/3	tice squad.
			10/24		12/6	Activated CB Demetri Goodson from
Lunsford, G/T Adam Pankey, TE		unable to perform; placed FB Joe		tice squad; Released G/T Don Barclay		reserve/physically unable to perform;
		Kerridge and LB David Talley on		from injured reserve.		Placed CB Kevin King on injured
			10/30			reserve.
Justili vogei		Allison on the reserve/suspended list				
Oll Sicker Sicke	Ğilbert, WR Antwan Goodley, LB Derrick Mathews, G Lucas Patrick, DT Brian Price, TE Beau Sandland and S Jermaine Whitehead igned LS Taybor Pepper eleased RB James Starks eleased CB Sam Shields e-signed LB Nick Perry e-signed LB Nick Perry e-signed T/G Don Barclay; Signed TE Martellus Bennett igned TE Lance Kendricks e-signed LB Jayrone Elliott e-signed BJ Joe Kerridge and LB Jordan Tripp; Signed CB Davon House e-signed RB Joe Kerridge and LB Jordan Tripp; Signed CB Davon House e-signed RB Christine Michael igned DT Ricky Jean Francois igned G Justin McCray igned LS Derek Hart e-signed RB Christine Michael eleased CB Makinton Dorleant e-signed W Geronimo Allison igned G Jahri Evans eleased CB Makinton Dorleant e-signed W Geronimo Allison igned G Jahri Evans ieleased RB Don Jackson and RB Christine Michael igned G Jahri Evans ieleased RB Don Jackson and RB Christine Michael igned G Kofi Amichia, WR Malachi Dupre, RB Aaron Jones, RB Devante Mays and WR DeAngelo Yancey igned CB Donatello Brown, LB Johnathan Calvin, WR Michael Clark, WR Montay Crockett, G Thomas Evans, G Geoff Gray, LB Cody Heiman, QB Taysom Hill, DT Izaah	Gilbert, WR Antwan Goodley, LB Derrick Mathews, G Lucas Patrick, DT Brian Price, TE Beau Sandland and S Jermaine Whitehead gned LS Taybor Pepper eleased RB James Starks e-signed LB James Starks e-signed P Jacob Schum 8/5 e-signed P Jacob Schum 8/5 e-signed RB Nick Perry e-signed LB Nick Perry e-signed LB Joe Thomas e-signed LB Jayrone Elliott e-signed RB Coke Ferridge and LB Jordan Tripp; Signed CB Davon House e-signed LB Joe Thomas e-signed RB Christine Michael igned OT Ricky Jean Francois gned G Justin McCray gned LB Derek Hart e-signed RB Don Jackson eleased CB Makinton Dorleant e-signed WR Geronimo Allison igned G Jahri Evans ieleased RB Don Jackson and RB Christine Michael gned G Jahri Evans ieleased RB Don Jackson and RB Christine Michael igned G Jahri Evans ieleased RB Don Jackson and RB Christine Michael igned G Jahri Evans ieleased CB Makinton Dorleant e-signed WR Geronimo Allison igned G Jahri Evans ieleased CB Monatello Brown, LB Johnathan Calvin, WR Malachi Dupre, RB Aaron Jones, RB Devante Mays and WR DeAngelo Yancey igned CB Donatello Brown, LB Johnathan Calvin, WR Michael Clark, WR Montay Crockett, G Thomas Evans, G Geoff Gray, LB Cody Heiman, QB Taysom Hill, DT Izaah Lunsford, G/T Adam Pankey, TE Aaron Peck, RB Kalif Phillips, CB Lenzy Pipkins, CB David Rivers and P	Ğilberric, WR Antwas, Goudley, LBCB Raysean Pringle, RB WilliamDerrick Mathews, G Lucas Patrick, DT Brian Price, TE Beau Sandland and S Jermaine Whitehead (gned LS Taybor Pepper5/11Gleased RB James Starks5/19eleased RB James Starks5/19e-signed P Jacob Schum8/5e-signed P Jacob Schum8/5e-signed TR Mick Perry8/8e-signed TG Mon Barclay; Signed TE Martellus Bennett8/12gned TE Lance Kendricks8/13e-signed LB Jayrone Elliott8/12e-signed B Jayrone Elliott8/13e-signed B Joe Kerridge and LB Jordan Tripp; Signed CB Davon8/15House8/28e-signed BB Don Jackson and RB Christine Michael8/28egned G Justin McCray8/28gned G Justin McCray8/28gned G Jahri Evans9/2eleased CB Makinton Dorleant8/28e-signed RB Don Jackson and RB Christine Michael8/28Christine Michael8/28Gned G Jahri Evans8/28eleased CB Makinton Dorleant8/28e-signed DT Christian Ringo8/28e-signed BD On Jackson and RB Christine Michael8/28Christine Michael8/28Gpned G Sori, LB Cody8/28Heiman, QB Taysom Hill, DT Izaah8/28Lunsford, GT Adam Pankey, TE Aaron Peck, RB8/28Aaron Peck, RB Kalif Phillips, CB8/28Larright R Sori, Markey8/28Larright R Sori, Markey8/28Bodoson on reserve/physically8/28Larright R Sori, Markey	Gilbert, WR Antwan Goodley, LB Derrick Mathews, G Lucas Patrick, DT Brian Price, TE Beau Sandland and S Jermaine Whitehead (gned LS Taybor Pepper 5/11 (signed CB Sam Shields 8/5 e-signed P Jacob Schum 8/5 e-signed P Jacob Schum 8/5 (signed S Josh Jones 8/5 (signed S Josh Jones 9/3 (signed S Josh Jones 9/3 (signed S Josh Jones 9/3 (signed S Josh Jones 9/4 (signed TE Emanuel Byrd 9/4 (signed TE Emanuel Byrd 9/4 (signed TE Emanuel Byrd 9/5 (signed TE Beau Sandland on injured reserve (claimed DE Shaneil Jenkins off waivers 10/5 (signed TE Beau Sandland on injured reserve (claimed DE Shaneil Jenkins 0/5 (signed TE Beau Sandland on injured reserve (Claimed DE Shaneil Jenkins 0/5 (signed TE Beau Sand	Gübert, WR Antwan Goodley, LB Derrick Mathews, G Lucas Patrick, DT Brian Price, TE Beau Sandland and S Jermaine Whithehead gned LS Taybor Pepper gleased RB James Starks eleased CB Stanks (S 10 James) Signed S Josh Jones Signed P Jacob Schum e-signed LB Shick Petry e-signed P Jacob Schum e-signed P Jacob Schum e-signed P Jacob Schum e-signed P Jacob Schum e-signed RB blick Petry e-signed T/G Don Barclay; Signed TE Emanuel Byrd placed GB Herb Waters on injured reserve e-signed T/G Don Barclay; Signed TE Beau Sandland on injured reserve (Signed T E Beau Sandland on injured reserve) Released CB Shaneil Jenkins off waivers from the Seathlewks. 8, 28 Released DS Shaneil Jenkins off waivers from the Seathlewks. 8, 28 Released DS Shaneil Jenkins off waivers from the Seathlewks. 8, 28 Released DS Shaneil Jenkins off waivers from the Seathle Seahawks. 8, 28 Released DS Shaneil Jenkins off waivers from the Seathle Seahawks. 8, 28 Released DS Shaneil Jenkins off waivers from the Seathle Seahawks. 8, 28 Released DS Shaneil Jenkins off waivers from the Seathle Seahawks. 8, 28 Released DS Shaneil Jenkins off waivers from the Atlanta Falcons; Placed GB GT Don Barclay on injured reserve; Traded LB Jayrone Elliott to the Dallas Cowboys; Signed S Josh Jones Placed CB Herb Waters on injured reserve. Traded LB Jayrone Elliott to the Dallas Cowboys; Signed S Josh Jones Placed CB Herb Waters on injured reserve. Traded LB Jayrone Elliott to the Dallas Cowboys; Signed S Josh Jones Placed CB Herb Waters on injured reserve. Traded LB Jayrone Elliott to the Dallas Cowboys; Signed S Josh Jones Placed CB Herb Waters on injured reserve. Traded LB Jayrone Elliott to the Dallas Cowboys; Signed S Josh Jones Placed CB Herb Waters on injured reserve. Traded LB Jayrone Elliott to the Dallas Cowboys; Signed S Josh Jones Placed CB Herb Waters on injured reserve. Traded LB Jayrone Elliott to the Dallas Cowboys; University of Lark, LB Released D T Letroy Guion Falcased D T L	Gilbert, WR Antwan Goodley, IB Derrick Mathews, G Lucas Patrick, DT Brian Price, TE Beau Sandland and S Jernaine Whitehead goed LS Taybor Pepper (Signed P Jacob) Schume (Signed T E manuel Byrd (Signed T E Emanuel Byrd (Signed T E Martellus Bennett (Signed T E Jacob) Schume (Signed T E Stanback (Signed T E Stanback) (Signed T E Stanbac

TRANSACTIONS BY PLAYER

	1141110110110		
Allison, Geronimo - WR	Gilbert, Reggie - LB 1/24/17 Signed	Kerridge, Joe - FB 3/15/17 Re-signed 9/2/17 Placed on injured reserve	Price, Brian - DT
4/14/17 Re-signed	1/24/17 Signed	3/15/17 Re-signed	1/24/17 Signed
9/2/17 Placed on reserve/suspended list	9/2/17 Released 9/3/17 Signed to practice squad	9/2/17 Placed on injured reserve	9/2/17 Released
9/12/17 Activated from exempt status Amichia, Kofi - G	Goode, Brett - LS	10/30/17 Signed to practice squad 11/18/17 Signed to active roster	Pringle, Raysean - CB 5/8/17 Signed
5/5/17 Signed	8/12/17 Signed	King, Kevin - CB	11/30/17 Signed to practice squad
9/2/17 Released	9/21/17 Placed on injured reserve	5/11/17 Signed	Ringo, Christian - DT
9/3/17 Signed to practice squad	11/14/17 Signed	12/6/17 Placed on injured reserve	4/13/17 Re-signed
Barclay, Don - T/G	8/12/17 Signed 9/21/17 Placed on injured reserve 11/14/17 Signed Goodson, Demetri - CB 12/6/17 Activated from reserve/PUP Goodlev, Antwan - WB	Letuligasenoa, Josh - LB	9/5/17 Released
3/10/17 Re-signed	12/6/17 Activated from reserve/PUP	5/8/17 Signed	Rivers, David - CB
	Goodley, Antwan - WR	9/2/17 Released	5/5/17 Signed
10/24/17 Released from injured reserve Bennett, Martellus - TE	1/24/17 Signed 5/8/17 Released	Lunsford, Izaah - DT 5/5/17 Signed	Rodgers, Aaron - QB 10/20/17 Placed on injured reserve
3/10/17 Signed	Guion, Letroy - DT	9/2/17 Released	Rollins, Quinten - CB
11/8/17 Waived	8/8/17 Released	9/3/17 Signed to practice squad	10/16/17 Placed on injured reserve
Biegel, Vince - LB	Gunter, LaDarius - CB	Mathews, Derrick - LB	Sandland, Beau - TE
11/3/17 Activated from reserve/PUP	9/12/17 Released	1/24/17 Signed	1/24/17 Re-signed
Brice, Kentrell - S	Gray, Geoff - G	9/2/17 Released	8/13/17 Placed on injured reserve
11/3/17 Placed on injured reserve	5/5/17 Signed	9/3/17 Signed to practice squad	Schum, Jacob - P
Brown, Donatello - CB 5/5/17 Signed	9/2/17 Released Greene, Darrell - G	11/11/17 Released from practice squad 11/13/17 Signed to practice squad	3/8/17 Re-signed Shields, Sam - CB
9/2/17 Released	9/13/17 Signed to practice squad	11/28/17 Released from practice squad	2/8/17 Released
9/3/17 Signed to practice squad	10/30/17 Released from practice squad	Mays, Devante - RB	Spriggs, Jason - T
Brown, Donatello - CB 5/5/17 Signed 9/2/17 Released 9/3/17 Signed to practice squad 11/3/17 Signed to active roster Bulana Rivan - T	Hart, Derek - LS	5/5/17 Signed	9/21/17 Placed on injured reserve
	3/31/17 Signed 8/28/17 Released	McCray, Justin - G	11/18/17 Activated from injured reserve
11/18/17 Placed on injured reserve	8/28/17 Released	3/29/17 Signed	Stanback, William - RB
Byrd, Emanuel - TE	11/3/17 Signed	McCaffrey, Max - WR	5/8/17 Signed
8/5/17 Signed 9/2/17 Released	11/14/17 Released	9/2/17 Released 10/24/17 Signed to practice squad	8/28/17 Released Starks. James - RB
11/3/17 Signed to practice squad	Heiman, Cody - LB 5/5/17 Signed	5/5/17 Signed McCray, Justin - G 3/29/17 Signed McCaffrey, Max - WR 9/2/17 Released 10/24/17 Signed to practice squad Michael, Christine - RB	2/7/17 Released
Callahan, Joe - QB	9/2/17 Released	3/23/17 Re-signed	Talley, David - LB
9/3/17 Signed to practice squad	Hill, Taysom - QB	5/1/17 Released	5/8/17 Signed
10/16/17 Signed to active roster	5/5/17 Signed	Montgomery, Ty - RB	9/2/17 Placed on injured reserve
Calvin, Johnathan - LB	9/2/17 Released	12/1/17 Placed on injured reserve	Taylor, Aaron - S
5/5/17 Signed	House, Davon - CB	Murphy, Kyle - T 9/26/17 Placed on injured reserve	5/8/17 Signed 9/2/17 Released
Clark. Michael - WR	3/13/17 Signed	Pankey, Adam - G/T	Thomas. Ahmad - LB
5/5/17 Signed	4/5/17 Re-signed	5/5/17 Signed	11/90/17 Signed to practice squad
9/2/17 Released	5/1/17 Released	9/2/17 Released	Thomas, Joe - LB
9/3/17 Signed to practice squad	Jean Francois, Ricky - DT	9/3/17 Signed to practice squad	3/20/17 Re-signed
12/1/17 Signed to active roster	3/24/17 Signed	9/13/17 Signed to active roster	Tonyan, Robert - TE
Crockett, Montay - WR	9/13/17 Released	Patrick, Lucas - Ğ	12/5/17 Signed to practice squad
5/5/17 Signed	9/21/17 Signed 11/1/17 Released	1/24/17 Signed	Tripp, Jordan - LB 3/15/17 Re-signed
Dorleant, Makinton - CB	Intitit heleaseu	Pearson, Colby - WR 8/28/17 Released	9/2/17 Released
4/11/17 Released	8/13/17 Claimed off waivers from SEA	Deals Asses TE	Vogel, Justin - P
Dial, Quinton - DT	5/5/17 Released	5/5/17 Signed 9/2/17 Released	5/5/17 Signed
9/5/17 Signed	John, Ulrick - T		Waters, Herb - CB
Dupre, Malachi - WR	9/26/17 Signed from Arizona's practice squad	Pepper, Taybor - LS	8/5/17 Placed on injured reserve
5/5/17 Signed	Jones, Aaron - RB	1/27/17 Signed	Whitehead, Jermaine - S
9/2/17 Released	5/5/17 Signed	5/8/17 Released 9/21/17 Signed	1/24/17 Signed 9/2/17 Released
Elliott, Jayrone - LB	Jones, Aaron - RB 5/5/17 Signed Jones, Josh - S 5/19/17 Signed	9/21/17 Signed 11/3/17 Placed on injured reserve	9/2/17 Released 9/3/17 Signed to practice squad
9/3/17 Traded to DAL	Kallon, Francis - T	Perry, Nick - LB	10/21/17 Signed to practice squad
Evans, Jahri - G	11/22/17 Signed to practice squad	3/9/17 Re-signed	Yancey, DeAngelo - WR
4/26/17 Signed	11/28/17 Released from practice squad	Phillips, Kalif - RB	5/5/17 Signed
10/16/17 Signed to active roster Calvin, Johnathan - LB 5/5/17 Signed Released Clark, Michael - WR 5/5/17 Signed 9/2/17 Released 9/3/17 Signed to active roster Crockett, Montay - WR 5/5/17 Signed to active roster Crockett, Montay - WR 5/5/17 Signed 9/2/17 Released Dorleant, Makinton - CB 4/11/17 Released Dial, Quinton - T 9/5/17 Signed Dupre, Malachi - WR 5/5/17 Signed 9/2/17 Released Elliott, Jayrone - LB 3/14/17 Re-signed 9/3/17 Traded to DAL Evans, Jahri - G 4/26/17 Signed Evans, Thomas - G 5/5/17 Signed Flores, Jacob - C	Kallon, Francis - T 11/22/17 Signed to practice squad 11/28/17 Released from practice squad Kendricks, Lance - TE 3/11/17 Signed	5/5/17 Signed	9/2/17 Released
5/5/17 Signed	3/11/17 Signed	9/2/17 Released	9/3/17 Signed to practice squad
Flores, Jacob - C 1/24/17 Signed		Pipkins, Lenzy - CB 5/5/17 Signed	
1/24/17 Signeu		J/J/17 Jigileu	

THE LAST TIME

Regular-Season Games Only

RUSHING

200 Yards Rushing, Individual

BY PACKERS — Ahman Green, Dec. 28, 2003, vs. Denver (218 yards) BY OPPONENT — Adrian Peterson, Dec. 2, 2012, vs. Minnesota (210 yards)

100 Yards Rushing, Individual
BY PACKERS — Jamaal Williams, Dec. 3, 2017, vs. Tampa Bay (113 yards)
BY OPPONENT — Isaiah Crowell, Dec. 10, 2017, at Cleveland (121 yards)

100 Yards Rushing, Individual, One Half BY PACKERS — Ty Montgomery, Dec. 18, 2016, at Chicago (123 yards in first half)

BY OPPONENT — Robert Kelley, Nov. 20, 2016, at Washington (102 yards in second half)

100 Yards Rushing and Receiving, Individual
BY PACKERS — Never
BY OPPONENT — Darrin Nelson, Nov. 13, 1983, at Minnesota (119 yards rushing, 137 receiving)

Two 100-Yard Rushers
BY PACKERS — Ryan Grant (106 yards) and DeShawn Wynn (106 yards), Dec. 28, 2008, vs. Detroit

BY OPPONENT — Tony Dorsett (149 yards) and Robert Newhouse (101 yards), Nov. 12, 1978, vs. Dallas at Milw.

Two 100-Yard Rushers and Two 100-Yard Receivers
BY PACKERS — Ryan Grant (106 yards) and DeShawn Wynn (106), Dec. 28, 2008, vs. Detroit, Donald Driver (111 yards) and Greg Jennings (101 yards), Dec. 28, 2008, vs. Detroit* BY OPPONENT — Never

*First time in NFL history

Four Touchdowns Rushing, Individual
BY PACKERS — Dorsey Levens, Jan. 2, 2000, vs. Arizona (8, 1, 5, 1 yards)
BY OPPONENT — DeAngelo Williams, Nov. 30, 2008, vs. Carolina (1, 1, 1, 1 yards)

Three Touchdowns Rushing, Individual
BY PACKERS — Ahman Green, Oct. 20, 2002, vs. Washington (24, 2, 8 yards)
BY OPPONENT — Robert Kelley, Nov. 20, 2016, at Washington (10, 1, 4 yards)

Two Touchdowns Rushing, Individual
BY PACKERS — Ty Montgomery, Dec. 18, 2016, at Chicago (4, 3 yards)
BY OPPONENT — Devonta Freeman, Sept. 17, 2017, at Atlanta (1, 2 yards)

PASSING

400 Yards Passing, Individual
BY PACKERS — Aaron Rodgers, Oct. 26, 2014, at New Orleans (418 yards)
BY OPPONENT — Philip Rivers, Oct. 18, 2015, vs. San Diego (503 yards)

300 Yards Passing, Individual
BY PACKERS — Aaron Rodgers, Sept. 24, 2017, vs. Cincinnati (313 yards)
BY OPPONENT — Ben Roethlisberger, Nov. 26, 2017, at Pittsburgh (351 yards)

Six Touchdown Passes, Individual

BY PACKERS — Aaron Rodgers, Nov. 9, 2014, vs. Chicago (1, 4, 73, 40, 56, 18

yards)
BY OPPONENT — Tommy Kramer, Sept. 28, 1986, at Minnesota (23, 13, 36, 2, 17, 7 yards)

Five Touchdown Passes, Individual

BY PACKERS — Aaron Rodgers, Sept. 28, 2015, vs. Kansas City (8, 3, 27, 4, 4,

BY OPPONENT — Matthew Stafford, Jan. 1, 2012, vs. Detroit (8, 13, 2, 5, 12 vards)

Four Touchdown Passes, Individual
BY PACKERS — Aaron Rodgers, Sept. 28, 2017, vs. Chicago (5, 2, 4, 8 yards)
BY OPPONENT — Ben Roethlisberger, Nov. 26, 2017, at Pittsburgh (1, 17, 1, 33 yards)

Three Touchdown Passes, Individual
BY PACKERS — Brett Hundley, Dec. 10, 2017, at Cleveland (30, 1, 25 yards)
BY OPPONENT — DeShone Kizer, Dec. 10, 2017, at Cleveland (18, 7, 2 yards)

Six Interceptions Thrown, Individual
BY PACKERS — Tom O'Malley, Sept. 17, 1950, vs. Detroit
BY OPPONENT — Don Horn, Sept. 26, 1971, vs. Denver at Milw.

Five Interceptions Thrown, Individual

BY PACKERS — Brett Favre, Oct. 30, 2005, at Cincinnati BY OPPONENT — Russell Wilson, Dec. 11, 2016, vs. Seattle

Four Interceptions Thrown, Individual
BY PACKERS — Brett Favre, Dec. 25, 2005, vs. Chicago
BY OPPONENT — Russell Wilson, Dec. 11, 2016, vs. Seattle

RECEIVING

10 or More Receptions, Individual

BY PACKERS — Davante Adams, Dec. 10, 2017, at Cleveland (10 receptions) BY OPPONENT — Le'Veon Bell (12 receptions) and Antonio Brown (10 receptions), Nov. 26, 2017, at Pittsburgh

200 Yards Receiving, Individual
BY PACKERS — Jordy Nelson, Sept. 14, 2014, vs. N.Y. Jets (209 yards)
BY OPPONENT — Adam Thielen, Dec. 24, 2016, vs. Minnesota (202 yards)

<u>100 Yards Receiving, Individual</u>

BY PACKERS — Davante Adams, Nov. 19, 2017, vs. Baltimore (126 yards) BY OPPONENT — Antonio Brown, Nov. 26, 2017, at Pittsburgh (169 yards)

100 Yards Receiving, One Half, Individual

BY PACKERS — Geronimo Allison, Sept. 24, 2017, vs. Cincinnati (112 yards in second half and OT)

BY OPPONENT — Adam Thielen, Dec. 24, 2016, vs. Minnesota (142 yards in first half)

Two 100-Yard Receivers
BY PACKERS — Davante Adams (156 yards) and Jordy Nelson (126 yards), Nov. 13, 2016, at Tennessee

BY OPPONENT — Golden Tate (113 yards) and Marvin Jones (107 yards), Nov. 6, 2017, vs. Detroit

Four Touchdown Receptions, Individual
BY PACKERS — Sterling Sharpe, Nov. 24, 1994, at Dallas (1, 36, 30, 5 yards)
BY OPPONENT — Never

<u>Three Touchdown Receptions, Individual</u>
BY PACKERS — Randall Cobb, Sept. 28, 2015, vs. Kansas City (3, 4, 4 yards) BY OPPONENT — Vincent Jackson, Nov. 6, 2011, at San Diego (23, 5, 29 yards)

Two Touchdown Receptions, Individual
BY PACKERS — Davante Adams, Dec. 10, 2017, at Cleveland (1, 25 yards)
BY OPPONENT — Cameron Brate, Dec. 3, 2017, vs. Tampa Bay (28, 11 yards)

INTERCEPTIONS

Four Interceptions, Individual
BY PACKERS — Willie Buchanon, Sept. 24, 1978, at San Diego BY OPPONENT — Never

Three Interceptions, Individual

BY PACKERS — Tom Flynn, Oct. 28, 1984, vs. Detroit BY OPPONENT — Vencie Glenn, Dec. 27, 1992, at Minnesota

Two Interceptions, Individual

BY PACKERS — Ha Ha Clinton-Dix, Dec. 18, 2016, at Chicago BY OPPONENT — Janoris Jenkins, Oct. 9, 2016, vs. N.Y. Giants

Interception Returned for Touchdown
BY PACKERS — Damarious Randall, Oct. 8, 2017, at Dallas (21 yards)
BY OPPONENT — William Jackson, Sept. 24, 2017, vs. Cincinnati (75 yards)

TOUCHDOWNS

Five Touchdowns, Individual
BY PACKERS — Paul Hornung, Dec. 12, 1965, at Baltimore (2-, 9-, 3-yard runs; 50-, 65-yard receptions)

BY OPPONENT — Never

Four Touchdowns, Individual

BY PACKERS — Dorsey Levens, Jan. 2, 2000, vs. Arizona (8-, 1-, 5-, 1-yard runs)

BY OPPONENT — DeAngelo Williams, Nov. 30, 2008, vs. Carolina (1-, 1-, 1-, 1-yard runs)

Three Touchdowns, Individual
BY PACKERS — Randall Cobb, Sept. 28, 2015, vs. Kansas City (3-, 4-, 4-yard receptions)

BY OPPONENT — Robert Kelley, Nov. 20, 2016, at Washington (10-, 1-, 4-yard runs)

THE LAST TIME

FIELD GOALS/PATs

Five Field Goals Made, Individual
BY PACKERS — Mason Crosby, Nov. 22, 2015, at Minnesota (42, 47, 40, 42, 52) yards)

BY OPPONENT — Dan Bailey, Dec. 15, 2013, at Dallas (47, 23, 43, 50, 50 yards)

Four Field Goals Made, Individual

BY PACKERS — Mason Crosby, Nov. 22, 2015, at Minnesota (42, 47, 40, 42, 52 yards)

BY OPPONENT — Dan Carpenter, Dec. 14, 2014, at Buffalo (27, 51, 35, 48 yards)

60-Yard Field GoalBY PACKERS — Never
BY OPPONENT — David Akers, Sept. 9, 2012, vs. San Francisco (63 yards)

<u>50-Yard Field Goal</u>
BY PACKERS — Mason Crosby, Nov. 12, 2017, at Chicago (50 yards)
BY OPPONENT — Chris Boswell, Nov. 26, 2017, at Pittsburgh (53 yards)

BY PACKERS — Datone Jones, Oct. 11, 2015, vs. St. Louis (50-yard Greg

Zuerlein attempt)
BY OPPONENT — A'Shawn Robinson, Nov. 6, 2017, vs. Detroit (38-yard Mason Crosby attempt)

Two-Point Conversion
BY PACKERS — Aaron Rodgers, Oct. 30, 2016, at Atlanta
BY OPPONENT — Antonio Brown, Nov. 26, 2017, at Pittsburgh (pass from Ben Roethlisberger)

Point After Touchdown Missed

BY PACKERS — Mason Crosby, Oct. 8, 2017, at Dallas (second attempt, wide left) BY OPPONENT — Chris Boswell, Nov. 26, 2017, at Pittsburgh (first attempt, wide

Blocked Point After Touchdown
BY PACKERS — Kenny Clark, Oct. 22, 2017, vs. New Orleans (Wil Lutz, second attempt)

BY OPPONENT — Ra'Shede Hageman, Dec. 8, 2014, vs. Atlanta (Mason Crosby, fifth attempt)

PUNTING

70-Yard Punt
BY PACKERS — Tim Masthay, Dec. 18, 2011, at Kansas City (71 yards)
BY OPPONENT — Jon Ryan, Sept. 24, 2012, at Seattle (73 yards)

BY PACKERS — Justin Vogel, Oct. 22, 2017, vs. New Orleans (60 yards) BY OPPONENT — Pat McAfee, Nov. 6, 2016, vs. Indianapolis (67 yards)

BY PACKERS — Jamari Lattimore, Nov. 4, 2013, vs. Chicago (Adam Podlesh, punter)

BY OPPONENT — Bryan Braman, Nov. 16, 2014, vs. Philadelphia (Tim Masthay, punter)

10 Punts, Individual
BY PACKERS — Jon Ryan, Nov. 19, 2006, vs. New England (10 punts; 459 yards)
BY OPPONENT — Chris Kluwe, Dec. 21, 2006, vs. Minnesota (10 punts; 434 yards)

No Punts
BY PACKERS — Oct. 26, 2014, at New Orleans
BY OPPONENT — Nov. 6, 2017, vs. Detroit

OTHER SPECIAL TEAMS

Kickoff Returned for Touchdown
BY PACKERS — Randall Cobb, Sept. 8, 2011, vs. New Orleans (108 yards) BY OPPONENT — Jordan Todman, Nov. 6, 2016, vs. Indianapolis (99 yards)

Punt Returned for Touchdown
BY PACKERS — Micah Hyde, Dec. 28, 2014, vs. Detroit (55 yards)
BY OPPONENT — Marcus Thigpen, Dec. 14, 2014, at Buffalo (75 yards)

Blocked (Opponent) Field Goal Returned for Touchdown
BY PACKERS — Willie Buchanon, Dec. 17, 1972, at New Orleans (57 yards)
BY OPPONENT — Shawn Springs, Nov. 1, 1999, vs. Seattle (61 yards)

BIocked Punt Returned for Touchdown
BY PACKERS — Dezman Moses, Oct. 28, 2012, vs. Jacksonville (0 yards; Bryan Anger, punter)
BY OPPONENT — DeVier Posey, Oct. 14, 2012, at Houston (0 yards; Tim

Masthay, punter)

Recovered Own Onside Kick Attempt

BY PACKERS — Damarious Randall, Nov. 15, 2015, vs. Detroit (Mason Crosby,

BY OPPONENT — Jayron Kearse, Dec. 24, 2016, vs. Minnesota (Kai Forbath, kicker)

OTHER DEFENSE

Shutout Posted
BY PACKERS — Oct. 31, 2010, at N.Y. Jets (9-0)
BY OPPONENT — Nov. 19, 2017, vs. Baltimore (23-0)

Fumble Returned for Touchdown
BY PACKERS — Dean Lowry, Dec. 3, 2017, vs. Tampa Bay (62 yards)
BY OPPONENT — Desmond Trufant, Sept. 17, 2017, at Atlanta (15 yards)

<u>Safety Scored</u> BY PACKERS — Team, Dec. 28, 2014, vs. Detroit (Matthew Stafford penalized

for intentional grounding in end zone)
BY OPPONENT — Malik Jackson, Nov. 1, 2015, at Denver (Richard Rodgers tackled in end zone)

Five Sacks, Individual

BY PACKERS — Vonnie Holliday, Dec. 22, 2002, vs. Buffalo BY OPPONENT — Antwan Odom, Sept. 20, 2009, vs. Cincinnati

Four Sacks, Individual
BY PACKERS — Kabeer Gbaja-Biamila, Jan. 2, 2005, at Chicago
BY OPPONENT — Chris Clemons, Sept. 24, 2012, at Seattle

Three Sacks, Individual

BY PACKERS — Nick Perry, Nov. 12, 2017, at Chicago BY OPPONENT — Dwight Freeney, Dec. 27, 2015, at Arizona

MISCELLANEOUS

No Penalties
BY PACKERS — Nov. 4, 2013, vs. Chicago
BY OPPONENT — Dec. 14, 1997, at Carolina

Game Without TouchdownBY PACKERS — Nov. 19, 2017, vs. Baltimore
BY OPPONENT — Sept. 10, 2017, vs. Seattle

50 Points, Game

BY PACKERS — 53, Nov. 16, 2014, vs. Philadelphia BY OPPONENT — 51, Nov. 24, 2008, at New Orleans

40 Points, Game
BY PACKERS — 43, Dec. 8, 2014, vs. Atlanta
BY OPPONENT — 42, Nov. 20, 2016, at Washington

500 Yards Total OffenseBY PACKERS — 502, Dec. 8, 2014, vs. Atlanta
BY OPPONENT — 515, Nov. 20, 2016, at Washington

Tie Game

Green Bay 26, Minnesota 26, Nov. 24, 2013

GREEN BAY, Wis. (AP) — Mike Daniels can be a man of few words. The defensive lineman's play on the football field speaks volumes as to how important he has become to the Green Bay Packers.

Daniels' strip-sack of Plassell Wilson deep in Seattle territory in the third quarter set up Ty Montgomery's 6-yard touchdown run on the next play to spark the Packers' 17-9 win on Sunday over the Seahawks.

A marquee season opener between two NFC heavyweights turned into a defensive slugfest, with Daniels landing the momentum-swinging punch.

No talk about double moves or stunts. Daniels said he just flact-out beat guard Luke Joeckel to wreak havoc in the backfield.

Packers GB Aaron Rodgers was 28 of 42 for 311 yards and added a 32-yard douchdown pass to Jondy Nelson to make it an eight-point game late in the third quarter. Rodgers went deep to his favorite receiver on a free play that was extended after Seattle was flagged for having too many

men on the field

But the Green Bay defense fueled the victory.

Seattle managed just three field goals. Wilson was held to 14 of 27 for 158 yards. The Packers held decisive edges in total yardage (370-225) sand first downs (26-12). Green Bay held the ball for 39 minutes.

Rodgers' regular-season streak of passes without an interception ended at a career-high 251. The Seahawks' defense, reinforced by the return of safety Earl Thomas, bottled up receivers from making many big plays and put plenty of pressure on Rodgers.

But the Packers started denting Seattle with runs or quick passes to Nelson, Randall Cobb and Montgomery in the second half, chewing up

The Packers again found a way to contain the Seahawks' dual-threat quarterback at Lambeau Field. He was 14 of 27 for 158 yards, and ran for 40 yards on two carries. Wilson was sacked three times, and was under pressure on many other plays.

In December on the same field, Wilson threw five interceptions — three of which deflected off the hands of receivers — in a 38-10 loss.

Seattle cornerback Jeremy Lane was ejected after referee John Parry said he threw a punch during a scrum with Packers receiver Davante

The tussle occurred around the Packers 30 during a play in which Nazair Jones intercepted Rodgers at 9:26 of the first quarter. It was Rodgers' first interception since Nov. 13, 2016, at Tennessee.

OFFICIALS — Referee: John Parry (132); Umpire: Mark Pellis (131); Down Judge: Michael Spanier (90); Line Judge: Jeff Seeman (45); Field Judge: David Meslow (118); Side Judge: Keith Washington (7); Back Judge: Perry Paganelli (46); Replay Official: James Oldham STARTING LINEUPS

Out Time Play Description (Extra Point) (Drive Info) Visitor Home 2 0:00 B.Walsh 33 yd. Field Goal (8-74, 0:55) 3 0 3 10:33 T.Montgomery 6 yd. run (M.Crosby kick) 3 7 3 4:20 B.Walsh 21 yd. Field Goal (11-71, 6:13) 6 7 3 0:17 J.Nelson 32 yd. pass from A.Rodgers (M.Crosby kick) (9-75, 4:03) 6 14 4 8:01 M.Crosby 40 yd. Field Goal (12-53, 5:37) 6 17 4 8:01 B.Walsh 41 yd. Field Goal (7-52, 1:44) 9 17		### FIELD GOALS (made (.) & missed) M. Crochy (40)	GREEN BAY SUBSTITUTIONS — K 2 M.Crosby, P 8 J.Vogel, WR 11 T.Davis, CB 20 K.King, FB 22 A.Ripkowski, CB 24 Q.Rollins, S 25 M.Krans, S 27 J.Jones, S 29 K.Brice, RB 30 J.Williams, RB 32 D.Mays, CB 36 L.Gunter, LB 48 J.Thomas, LB 51 K.Fackrell, LB 55 A.Brooks, LS 61 B.Goode, G 64 J.McCray, T 78 J.Spriggs, TE 82 R.Rodgers, WR 83 J.Janis, TE 84 L.Kendricks, LB 98 C.Odom, DT 99 R.Jean Francois. DID NOT. PLAY — QB 7 B.Hundley, INACTIVES — CB 28 J.Hawkins, RB 33 A.Jones, CB 41 L.Pipkins, G 62 L.Patrick, T 75 B.Bulaga, DT 90 M.Adams, DT 91 Q.Dial.	E.Thomas	RCB 20 J.Lane WR 17 D.Adams RCB 23	P.Richardson LCB 25 R.Sherman WR 18 R.Cobb LCB 31 D.House	MLB 54 B.Wagner RT 68 K.Murphy ILB 50	vinski OLB 52 T.Garvin RG 73 J.Evans ILB 47	L.Joeckel RDT 91 S.Richardson LG 65 L.Taylor DT 76 M.Daniels J.Britt RDE 56 C.Avril C 63 C.Linslev LOLB 52 C.Matthews	bo LDT 90 J.Reed LT 69 D.Bakhtiari NT 97	Iwin LDE 72 M.Bennett WR 87 J.Nelson DE (Defense Offens	Seattle Seahawks Green Bay Packers Green Bay Packers	Judge: David Meslow (118); Side Judge: Keith Washington (7); Back Judge: Perry Paganelli (46); Replay Official: James Oldham
By Rushing 3 8 By Passing 3 18 By Passing 8 16 By Penalty 1 2 THIRD-DOWN EFFICIENCY 3-12-25% 9-16-56% FOURTH-DOWN EFFICIENCY 0-0-0% 0-0-0% TOTAL NET YARDS 225 370	Visitor Home Seahawks Packers TOTAL FIRST DOWNS 12	Total 1 1 0 0 0 0 0 0 0 0 0	FUMBLES FumLost Rec Yds TD FF Rec Yds TDBds R.Wilson 1 1 0 0 0 0 0 0 0 0	Own Onn Out			30.3	RETURNS NO YDS AVG FC LG TD	Returns 1 7 7.0 4 7 0	7 7.0 4 7 0	EC IO		599	NO YDS AVG NET TB IN20 LG
Net Punting Aven TOTAL RETURN No. and Yards P No. and Yards K No. and Yards K No. and Yards K No. and Yards I PENALTIES Num	FGs - PATs had	Total				Returns	(t'back)	KICK BETURNS	(downed) Returns	T.Davis	PIINT RETIIRNS		J.Vogel Total	PUNTING NO

M.Daniels
Q.Rollins
D.Randall
N.Perry
M.Burnett
B.Martinez
H.Clinton-Dix

LTI Sck OBH FE 91.5-12 2 1 91.5-12 2 1 7 0-0 0 0 7 0-0 0 0 7 1.5-11 4 0 5 0-0 0 0 1 4 0-0 0 0 0 4 0-0 1 0

0000000

___O

C.Matthews D.House J.Ryan K.King K.Fackrell

0 F

Sck 0-0 0-0 0-0 0-0

00000 **1**0-00-B

59

GREEN BAY DEFENSIVE STATISTICS (official)

Activity of purpose of the plant influence of the plant o	B.warunez C.Matthews J.Ryan K.Brice M.Burnett N.Perry Q.Dial D.House	Packers H.Clinton-C	Falcons Falcons Falcons Packers Falcons Falcons Falcons	Team Falcons Packers Falcons	VISITOR: HOME:	M.Crosby	J.Jones, CI J.Jones, CI WR 81 G.A A.Pankey, I 90 M.Adam	WR 18 WR 17 QB 12 RB 88		WR 8.	OFFIC	On the for what a The Pa	Rodgers a 36-yard ga the 36. Ryan h	The Pa for Rodge Packers lo Atlanta	Jones involves involves in the only sconding the only sconding the following the follo	In the t roof was c They w	ATLAN the way to and a touc quarterbac Back ir a 44-21 bl
RISHING Color Bay Backers Color Colo	υ τι τι 4 4 ω ω ω 0 0 0 0 0 0 0 0 0	UI 55 1	3:21 0:19 14:04 9:33 4:19 12:42	Time 9:51 3:43 11:10	Green Bay Pao Atlanta Falcon		IAY SUBSTITUTION 3 28 J.Hawkins, RB 30. 3 18 J.Hawkins, RB 30. Illison, TE 82 R.Rodgers LB 98 C.Odom. INACT IS.	R.Cobb R 7 D.Adams C 2 A.Rodgers S 3 T.Montgomery F	C.Linsley J.Evans J.McCray M.Bennett	ffens J.Ne K.M	ALS — Referee: Walt Judge: John Jenkins Green Bay Pa	second play of the secc ppeared an incomplete ckers finally showed a	nd the Packers near the lin – pushed Green Bay it Mohamed Sanu with	ckers (1-1) responded s and his offense, which is a steveral more players led 17-7 after Freeman	lved in the offense. Fre cored a defensive touch copening possession, R wo passes for 53 yard:	irst regular-season NFL pen – the Falcons put of ere ahead 24-7 at half	TA (AP) — Matt Ryan a 34-23 victory Sunday a 34-23 victory Sunday hdown, Devonta Freem k Aaron Rodgers that van Aaron Rodgers that van January at the Georgi January at the Packers.
RISHING Color Bay Backers Color Colo	515-15.5 1 0 0 0 0 0 0 0 0 0 0 0 0 0 0 0 0 0 0	GREEN BA TI Sck QBH FF 6 0-0 0 0	Bryant 51 yd. Field Go Coleman 3 yd. pass fro Trufant 15 yd. fumble i Crosby 28 yd. Field Go Crosby 3 yd. Field Go Bryant 53 yd. Field Go Adams 33 yd. pass fro	lay Description (Exi Freeman 1 yd. run (M.I Montgomery 1 yd. run Freeman 2 yd. run (M.I	s S	(28) FIE	S — K 2 M.Crosby, P. J.Williams, RB 33 A.Jo , WR 83 J.Janis, TE 84 IVES — RB 32 D.May	CB 23 D.Randall B 24 Q.Rollins S 29 K.Brice 21 H.Clinton-D	31 50 31	97 76	Anderson (66); Umpire (117); Side Judge: Lai ckers	nd halt, Hodgers was h pass. But Trufant wise bit of life with a couple	end of the first half. I back to its own 3 bef a 21-yard pass, setting	with a 75-yard drive on the was missing both on the game. The year of the game of the year of the game.	eman rushed for 84 ya Idown, he came up wit yan guided a nine-play, s and the Falcons didn	game at \$1.5 billion Non quite a show to man time and 31-7 less that	nd the Atlanta Falcons I night. The rematch of an had a couple of sco vas ruled a fumble. a Dome, Atlanta earned
RISHING Color Bay Backers Color Colo	000-000	Y DEFENSIVE SI FR Int PD O 0-0 0 0.R	al (7-58, 3:53) al (7-58, 3:53) m M.Ryan (M.Bryant kick) veturn (M.Bryant kick) val (11-65, 4:31) al (10-40, 5:14) m A.Rodgers (pass failing A.Rodgers (M.C.)	tra Point) (Drive Info Bryant kick) (9-86, 5:09 (M.Crosby kick) (11-75 Bryant kick) (10-87, 4:1		LD GOALS (made (8 J.Vogel, WR 11 T.Daves, LB 47 J.Ryan, LB 4 L.Kendricks, DT 91 Q.s, CB 41 L.Pipkins, LB 4	×			: Carl Paganelli (124); [rd Hayes (125); Back Ju STARTING LIN	It by 2016 sack leader \ y scooped it up and sc of fourth-quarter touc	'hree penatties in four ore Rodgers lofted a p Jup a 3-yard scoring p	of their own, capped by fits starting tackles and 2 yards out and Matt	rds, and Tevin Colemar h a crucial interception 86-yard drive that was t get to third down unt	ercedes-Benz Stadium k the occasion n a minute into the thi	picked up where they last season's NFC char last season's NFC char ring runs, and Desmor a trip to the Super Bo
RISHING Color Bay Backers Color Colo	all 2 2 2 2 2 8 8 8 8 8 8 8 8 8 8 8 8 8 8	TATISTICS (official Line of the control of the cont	ick) (4-36, 0:28) d) (13-75, 6:37)	ك <u>ا</u> (6:08) (2)) & missed) M.Brvant	vis, CB 20 K.King, FB 22 18 J.Thomas, LB 51 K.F. Dial, DE 94 D.Lowry. DI 35 A.Brooks, T 69 D.Bak	WR 12 M.Sa. QB 2 M.Ry. RB 24 D.Fre WR 18 T.Gab	81 73 81	11 67	Down Judge: Jerod Philli dge: Gregory Wilson (11 EUPS	Vic Beasley Jr. attemptir ooted into the end zone ndowns, including Rodg	plays – one a disputed ass down the right side ass to Coleman with 24	y Ty Montgomery's 1-y d lost receiver Jordy No Bryant's 51-yard field	n chipped in with 42 on near the end of the first reminiscent of the leag il they were at the Gree	 and the first sporting rd quarter. Ryan threw 	eft off against the Green mpionship game was es id Trufant darted to the wl by racing to a 31-0 e
RISHING Color Bay Backers Color Colo	1 3 0-0 0 3 0-0 0 3 0-0 0 3 0-0 1 2 0.5-5.5 1 0-0 0 1 0-0 8 60 3-29	IFL II Sck				(51) (5	A.Ripkowski, S 25 M.E. ackrell, LS 61 B.Goode, D. NOT PLAY — QB 7 chtiari, T 75 B.Bulaga, T	nu CB an CB eman S	tzer ler		ps (6); Line Judge: Byro 19); Replay Official: Billy Atlanta Falcons	g to throw, the ball wob of for what was ruled a 1 gers' 300th career scori	offensive pass interfered in that was picked off seconds remaining.	ard TD run. But it was elson early on with a qu goal. Then, the game to	the ground plus a touch t half. ue's highest-scoring tea n Bay 1. Freeman powe	event in which the facili for 201 yards in the fir	Bay Packers, building a sentially a repeat: Ryan end zone off an attemp adge early in the third q
Carrier Bay Packers Carrier	• • • • • • • • • • • • • • • • • • •	EE ER Int		_	00	3)	vans, S 27 G 62 L.Patrick, 7 B.Hundley, G 77 78 J.Spriggs, DT	23 R.Alford 21 D.Trufant 37 R.Allen 22 K.Neal	99 A.Clayborn 44 V.Beasley 45 D.Jones 59 D.Campbell	92 32 6	n Boston (18); Field Smith	bling out of his hand 5-yard touchdown. ng pass.					
LG TD PUSHING ATT CMP PUS SKVD TO LG LG LG LG LG LG LG LG	Times thrown - y Gross yards pass PASS ATT-COMF Average gain per KICKOFFS Number a Had Blocked	NET YARDS RUS Total Rushing Pla Average gain per Tackles for a loss	THIRD-DOWN EFFOURTH-DOWN FOURTH-DOWN TOTAL NET YAR Total Offensive P Average gain per	By Rushing By Passing By Penalty	TOTAL FIRST DO		Ø		TURNS	ETURNS		INTERCEPTIONS Total	J.Williams A.Ripkowski Total	R.Cobb M.Bennett G.Allison R.Rodgers	≤		RUSHING T.Montgomery R.Cobb A.Rodgers J.Williams
LG TD PUSHING ATT CMP PUS SKVD TO LG LG LG LG LG LG LG LG	ards lost att. to pass. ingINT pass play pars play and Average	SHING	EFFICIENCY DS		OWNS		Own Lost Rec Yds 1 0 0	0 0	YDS	YDS	YDS AVG 119 39.7 119 39.7		33 343		33 33 343 343	CMP YDS	Green Bay Packe ATT YDS 10 35 1 10 2 8 2 6
RUSHING	3-35 343 343 5.8 5.4-3 3-39.7		5.4 5.4 5.4		177		Opp FF Rec Yds 1 0 0 0	0 0	-Ö (.	T TB	_			2 33 2 33 AVG 12.4	ب و او	2 .000 2 .00
Atlanta Falcons ATT YDS AVG ATT YDS SK/YD TD LG 19 42 70 35 1 80 80 8 27 141 5.2 35 27 141 5.2 35 27 141 5.2 35 27 141 5.2 35 27 141 5.2 35 27 141 5.2 35 27 141 5.2 36 27 141 5.2 36 34 19 252 3/29 1 34 4 165 413 413 0 12 4 165 413 413 0 0 0 YDS AVG 4 165 413 413 0 0 0 YDS AVG 4 165 413 413 0 0 0 YDS AVG 4 165 413 413 0 0 0 YDS AVG 4 165 413 413 0 0 0 YDS AVG 4 165 413 413 0 0 0 YDS AVG 4 165 413 413 0 0 0 YDS AVG 4 165 413 413 0 0 0 YDS AVG 4 165 413 413 0 0 0 YDS AVG 4 165 413 413 0 0 0 O O O O O O 0 O O O O O O 0 O O O O	3-29 252 19-0 7.2 7-7-7 7-41.3	141 27 5.2 3-4	.45% 0-0% 364 58 6.3	7 12 0	cons	_	Bds 0						2000 1	0000-			
Atlanta Falcons ATT YDS AVG ATT YDS SK/YD TD LG 19 42 70 35 1 80 80 8 27 141 5.2 35 27 141 5.2 35 27 141 5.2 35 27 141 5.2 35 27 141 5.2 35 27 141 5.2 35 27 141 5.2 36 27 141 5.2 36 34 19 252 3/29 1 34 4 165 413 413 0 12 4 165 413 413 0 0 0 YDS AVG 4 165 413 413 0 0 0 YDS AVG 4 165 413 413 0 0 0 YDS AVG 4 165 413 413 0 0 0 YDS AVG 4 165 413 413 0 0 0 YDS AVG 4 165 413 413 0 0 0 YDS AVG 4 165 413 413 0 0 0 YDS AVG 4 165 413 413 0 0 0 YDS AVG 4 165 413 413 0 0 0 YDS AVG 4 165 413 413 0 0 0 O O O O O O 0 O O O O O O 0 O O O O	Passing M FIELD GOA RED-ZONE GOAL-TO-G SAFETIES . FINAL SCOI TIME OF PC	Rushing Passing Fumbles EXTRA POINTS Kirking Made-	No. and Yards No. and Yards PENALTIES Nu FUMBLES Num TOUCHDOWNS	Net Punting Av TOTAL RETURI No. and Yards	FGs - PATs had		Ø	tback) Returns	CICK RETURNS	UNT RETURNS L.Roberts downed)		NTERCEPTIONS 1.Trufant otal	.Hardy otal	n.sanu D.Freeman .Gabriel Hooper Coleman	CEIVI		RUSHING I.Freeman Coleman M.Ryan M.Ryan Gabriel
AVG LG 216 PC LG 00 0 0 0 0 0 0 0 0 0 0 0 0 0 0 0 0 0	RE: SS			_ Z &		1	000	N2 (+2 N	. 8		Š ₄₄	U)			۵ 28 28 م	Ė	
3 3 3 E	ade-Attempts LS Made-Attempts EFFICIENCY O EFFICIENCY RE RE	Made-Attempts	Kickoff Returns nterception Return mber and Yards ber and Lost	YARDS (not inc	blocked		Own .ost Rec Yds 0 0 0 0 0 0			YDS					19 252 19 252 NO	CMP YDS	Atlanta Fall ATT YD 19 8 6 4 1
· · · · · · · · · · · · · · · · · · ·				1 YARDS (not inc. kickoffs) 2 unt Returns			Own Rec Yds TD FF 0 0 1 0 0 0 0 0 0 0 1	15.5	AVG	YDS AVG	AVG NET T 41.3 41.3 41.3 41.3	YDS A	19 252	37 ¹ 465	NO YDS AVG 5 108 27.6 5 108 27.6 5 108 27.6	CMP YDS SK/YD TD	

RUSHING J.Mixon G.Bernard J.Hill A.Dalton Total

AVG 3.4 9.0 3.3 -1.0 3.7

20 25 25 25

Total

17

64

₽

RUSHING T.Montgomery A.Rodgers J.Williams

Green Bay Packers

ATT YDS AV

12 35 2

4 23 5

1 6 6

35 23 6

AVG 2.9 5.8 6.0

_{രയ്}

. ...**j**

PASSING A.Dalton Total

ATT 27 27 27

7 CMP

YDS SKYD 212 3/21 212 3/21

224

22**5**

oo**z PT** 124.1 124.1 124.1

PASSING A.Rodgers Total

F 42,42

6/33 6/33

ಀಀೣ

72 72

--**E**

PASS RECEIVING

GREEN BAY, Wis. (AP) — Aaron Rodgers burned another defense deep with a free play. The Cincinnati Bengals found their offense and a new

Mason Crosby kicked a 27-yard field goal with 6:26 left in overtime set up by Rodgers' 72-yard pass to Geronimo Allison, and the Green Bay Packers railled to beat Cincinnati, 27-24, on Sunday, Crosby's kick completed the Packers conneback from a 21-7 halftime deficit.

On third-and-10 from the Packers 21, Rodgers took advantage of yet another free play after defensive end Michael Johnson was whistled for offside. Officials let the play continue and the two-time NFL MVP found Allison on about a 40-yard pass before the receiver beat a couple defenders

for more yards. Crosby, a veteran kicker, finished it off for the Packers (2-1).

The winless Bengals (0-3) won the toss in overtime but went three-and-out on their opening drive. It was so loud at Lambeau Field that they

had to call timeout before their first overtime snap. Rodgers thrived under the pressure.

He connected with Jordy Nelson for a 3-yard touchdown pass with 17 seconds left in regulation to tie the game at 24. Bengals cornerback Dre Kilpatrick narrowly missed batting away the bullet thrown by the quarterback into the front right corner of the end zone.

Rodgers finished 28 of 42 for 313 yards with three touchdowns and one interception. Allison had six catches for 122 yards.

The Packers flipped the script after the Bengals controlled the first halt.

A.J. Green caught a 10-yard scoring pass on the game's opening drive for Cincinnati's first touchdown after two frustrating weeks for the offense. Bill Lazor made his debut as offensive coordinator for the fired Ken Zampese.

Andy Dalton was 21 of 27 for 212 yards and two scores. The Bengals were desperate to avoid their first 0-3 start since 2008. But they couldn't finish the Packers off in the second half.

Green Bay's defense generated a little more pressure on Dalton in the second half, and rookie safety Josh Jones gave the injury-laden defense

A.Green
J.Mixon
T.Kroft
G.Bernard
T.Boyd
J.Hill
B.LaFell
Total

2---2335**8**

20 21 21 21 21 21 21 21 21

2000-00-1

PASS RECEIVING
T. Montgomery
G. Allison
J. Nelson
D. Adams
M. Bennett
L. Kendricks

N ⇔ ⇔ ⊕ ⊕ ⊗ O

122 122 52 52 52

20.3 20.3 20.0 20.0 20.0 26.0

م م م م م

-00200**ð**

a boost with two sacks and 12 tackles

Rodgers shook off his early struggles to guide the Packers to another win. He was sacked six times, mostly against just the Bengals' four-man rush, though the protection shored up after halftime.

down for a 21-7 lead early in the second quarter. Rodgers threw just his second career pick-six — and his first at home — when William Jackson returned an interception 75 yards for a touch-

INTERCEPTIONS
W.Jackson
Total

__ N

75 75

75t 75t

__ **T**

INTERCEPTIONS

o 28

YDS

AVG

P

0.0

0.0 LG 72

0

313

Total

Total

PUNTING K.Huber Total

იი**0**

296 296

AVG 49.3 49.3

37.7 37.7

оо**д**

____ ____20

55 **5**

PUNTING J.Vogel Total

იი**ბ**

296 296 296

44.2 44.2

00**B**

1**N20** 2 2

ಪಪ**್ಲ**

ვ**ნ**

60

33

0

STARTING LINEUPS	Judge: Mike Weatherford (116); Side Judge: Adrian Hill (29); Back Judge: Dino Paganelli (105); Replay Official: Paul Weidner	OFFICIALS — Referee: Gene Steratore (114); Umpire: Roy Ellison (81); Down Judge: David Oliver (24); Line Judge: Gary Arthur (108); Field
------------------	--	--

Martinez	Cincinnati Be Green Bay Pa Otr Time P 1 9:40 A 1 7:46 A 2 10:20 G 2 10:20 V 2 10:20 V 3 9:54 J 4 14:43 N 4 14:43 N 4 0:74 J 5 6:22 N	GREEN BAY SUBSTITUTIONS — K 2 M.Crosby J.Williams, BB 32 D.Mays, RB 33 A.Jones, CB 41 L.F 81 G.Allison, TE 82 R.Rodgers, WR 83 J.Janis, DT 90 B.Hundley, G/T 77 A.Pankey, INACTIVES — WR 18 M.Daniels.	NLB 59	Cincinnati Bengals Offense Defer 18 A.Green LDE 96 70 C.Ogbuehi NT 92 65 C.Boling DT 97 64 B.Bolding DE 96
GREEN BAY DEFENSIVE STATISTICS (official) ick QBH FF Rh Int PD O-0 0 0 0-0 0 M.Burnett 2 1 1 3 0-0 0 0 0-0 0-0 0-0 0-0 0-0 0-0 0-0 0	28) 56 9.51 0 0 14 N 0 15 1 1 1 1 1 1 1 1 1 1 1 1 1 1 1 1 1	PB J.Vogel, WR 11 T.Davis, FB 22 A.Ripkowski, CB 24 Q.Rollins, CB 26 (pikins, LB 48 J.Thomas, LB 51 K.Fackrell, ES 61 B.Goode, G 62 L.Patrick, M.Adams, DT 91 Q.Diai, LB 98 C.Odom, DT 99 R.Jean Francois. DID NO 18 R.Cobb, S 29 K.Brice, CB 31 D.House, LB 47 J.Ryan, LB 53 N.Perry, T 69 FIELD GOALS (made () & missed) (28) (2)	Ref	Green Bay Packers De De De De De De De D
Total Rushing Plays Average gain per ru Tackles for a loss-ru Times thrown - yar Gross yards passin PASS ATT-COMP-I Average gain per pa KICKOFFS Numbe PUNT'S Number an	By Rushing By Passing By Passing By Penalty FIHIRD-DOWN EFF FOURTH-DOWN EFF FOURTH-DOWN EFF FOURTH-BOWN EFF FOURTH-	FUMBLES Fum1 W.Jackson 1 Total 1	A.Eriokson (back) Returns	A.Erickson W.Jackson (out of bounds) Returns
Total Rushing Plays Total Rushing Plays Average gain per rushing play Tackles for a loss-number and yards NET YARDS PASSING Times thrown - yards lost att. to pas Gross yards passing PASS ATT-COMP-INT Average gain per pass play KICKOFFS Number-In EZ-Touchl PUNTS Number and Average		BLES FumLost	on 1 20 1 20 1 20 0 0 0 0 0 0 0 0 0 0 0 0 0 0 0 0 0 0	RETURNS NO YDS A on 4 31 on 1 0 ounds) 1 0 ounds) 5 31
Net YARDS HUSHING	NC Y	BLES FumLost Rec Yds TD FF	RETURNS NO on 1 5 1	RETURNS NO YE on 4 on 1 ounds) 5
10 3.7	Visitor Bengals 21 6 13 13 13 13 12 22 4412-33% NCY 0-0-0% NCY 0-00% 060 060 060 050	BLES FumLost Rec Yds TD FF Rec Yds 1	ON 1 20 20.0 1 20 20.0 1 20 20.0 1 20 20.0 Own	RETURNS NO YDS A on 4 31 on 1 0 ounds) 1 0 ounds) 5 31
Net YAHDS HUSHING	NC Y	BLES FumLost RecYds TD FF Rec Yds TD	On 1 20 20.0 0 1 20 20.0 0 0 1 20 20.0 0 0 0 0 0 0 0 0 0 0 0 0 0 0 0 0	RETURNS NO YDS A on 4 31 on 1 0 ounds) 1 0 ounds) 5 31
170 64 64 64 65-5 FIN	Visitor Home Bengals Packers 2 2 2 2 3 1 1 1 1 1 1 1 1 1 1 1 1 1 1 1	BLES FumLost Rec Yds TD FF Rec Yds 1	Own Opp Out	PRETURNS NO YDS AVG FC LG TD on 4 31 7.8 0 20 0 0 0 0 0 0 0 0 0 0 0 0 0 0 0 0 0
170 64 64 64 65-5 FIN	Visitor Home Bengals Packers 2 2 2 2 3 1 1 1 1 1 1 1 1 1 1 1 1 1 1 1	BLES FumLost Rec Vds TDBds FUMBLES FumLos:	Own Opp Out KICK RETURNS NO TOS AVG FC LG TD (Out of bounds) 1 20 20.0 0 20 0 (tback) 4	Description of the control of the co
170 64 64 64 65-5 FIN	Visitor Home Bengals Packers 2 2 2 2 3 1 1 1 1 1 1 1 1 1 1 1 1 1 1 1	BLES FumLost Rec Yds TD FF Rec Yds TDBds FUMBLES FumLost Rec Yds TD Bds FUMBLES FumLost 0 0 0 0 0 0 0 0 0 0 0 0 0 0 0 0 0 0 0	Own Opp Out	PRETURNS NO YDS AVG FC LG TD on 4 31 7.8 0 20 0 0 0 0 0 0 0 0 0 0 0 0 0 0 0 0 0
All All	Visitor Home Bengals Packers 2 2 2 2 3 1 1 1 1 1 1 1 1 1 1 1 1 1 1 1	BLES FumLost Rec Vds TDBds FUMBLES FumLos:	Own Opp Out KICK RETURNS NO TOS AVG FC LG TD (Out of bounds) 1 20 20.0 0 20 0 (tback) 4	DIT TO THE TURNS NO YDS AVG FC LG TD PUNT RETURNS NO 10 1 7.8 0 20 0 T.Davis 5 1 0 0.0 0 0 0 0 0 0 0 0 0 0 0 0 0 0 0 0
110 64 30 17 31 3.8 1ay. 3.7 3.8 1-2 31 1-2 280 191 280 191 280 191 6-33 11t. to pass. 3-21 212 313 11t. to pass. 212 313 11t. to pass. 5-4 4 6-5-5 1age 6-49,3 6-49,3	Visitor Home Bengals Packers 2 2 2 3 1 1 1 1 1 1 1 1 1 1 1 1 1 1 1 1	BLES FumLost Rec Yds TD FF Rec Yds TDBds FUMBLES FumLost Rec Yds TD FF Rec Yds TDBds FUMBLES FumLost Rec Yds TD FF Rec Yds TDBds FUMBLES FumLost Rec Yds TD FF Rec Yds TDBds FUMBLES FumLost Rec Yds TD FF Rec Yds TDBds FUMBLES FumLost Rec Yds TD FF Rec Yds TDBds FUMBLES FumLost Rec Yds TD FF Rec Yds TDBds FUMBLES FumLost Rec Yds TD FF Rec Yds TDBds FUMBLES FumLost Rec Yds TD FF Rec Yds TDBds FUMBLES FumLost Rec Yds TD FF Rec Yds TDBds FUMBLES FumLost Rec Yds TD FF Rec Yds TDBds FUMBLES FumLost Rec Yds TD FF Rec Yds TDBds FUMBLES FumLost Rec Yds TD FF Rec Yds TDBds FUMBLES FumLost Rec Yds TD FF Rec Yds TDBds FUMBLES FumLost Rec Yds TD FF Rec Yds TDBds FUMBLES FumLost Rec Yds TD FF Rec Yds TD FF Rec Yds TDBds FF Rec Yds TD FF Rec Yds TD FF Rec Yds TDBds FF Rec	Own Opp Out KICK RETURNS NO YDS AVG FC LG TD (out of bounds) 1 0 0 0 0 0 0 0 0 0 0 0 0 0 0 0 0 0 0	### PRETURNS NO YDS AVG FC LG TD ON 1 7.8 0 20 0 T.Davis 5 70 0 0 0 0 0 0 0 0 0 0 0 0 0 0 0 0 0

44.2 70 5-70 0-0 0-0 4-33

Home

00

Out TDBds

。 。 •

。。。**昔**

Had Blocked

0

3-5-60% 3-4-75%

2-2 2-3 3-3 3-3 3-3

S

																FIELD GOALS (made () & missed)				
0	0	1 2	0	0	0	О	Total	0	0	0	0	0	2		lotal	UJOHN, G/T // A.Pankey. INACTIVES — CB 31 D.HOUSE, RB 32 D.Mays, CB 41 L.Ppkins, 1 09 D.Bakman, 1 /5 B.Bulaga, D1 /6 M.Damels, D1 90 M.Adams.	CIIVES — CB 31 D.	ıms.	90 M.Adams	
000	000		000	000	000	000	J.Ryan	•	, ,	•	,				1	Trictaris, of Addies, of Coldinations, and Addies, in Social Ministry, Education, and Francois. DID NOT PLAY —174	82 R.Rodgers, WR 80	WR 81 G.Allison, TE	T.Pepper,	
0	00	• 0	0	0		00	C.Matthews	_			0	0 0	2 2 0 0		M.Glennon	GREEN BAY SUBSTITUTIONS — K 2 M.Crosby, OB 7 B.Hundley, P 8 J.Vogel, WR 11 T.Davis, FB 22 A.Ripkowski, CB 24 Q.Rollins, S 25	IONS — K 2 M.Crosb	BAY SUBSTITUTI	GREEN	
Out	Yds TD	F Opp	T E	vn ∍c Yds	Own ost Rec	FumLost	FUMBLES		Out Yds TD Bds	: Opp Yec	당 뀨	wn ec Yds	าLost R		FUMBLES	Iller RB 88 T.Montgomery FS 21 H.Clinton-Dix	CB 23 K.Fuller	24 Jo.Howard	BB S	
0	0	0	0.0	0	_	0	Returns	_	27	0	26.0	52	2		Returns	WR 17 D.Adams RCB 20	3 39			
								00	0 5	00	0.0	0 22	4	ngnam	(t'back)	WR 18 R.Cobb LCB 23	38		₩.	
٥,	0	0	0.0		~ 0	ة د	(t'back)	_	27	000	27.0	22	· ē)SON	D.Thompson	RT 64 J.McCray ILB	OLB 94 L.Floyd	71 J.Sitton 79 G.Lenn		
Ħ	<u>.</u>	5	ล์				KICK BETHBUS	-	็อ	T C	ล์	DS A	5	KICK BETTIBNS	K D K	han RG 73 J.Evans ILB 47	59	65 C.Whitehair		
0	5	2	5.0	5		_	Returns						N		Keturns	C 63 C.Linsley LOLB	ILB 52 C.Jones	75 K.Long	RG 7	
								00	00	00	000	100	· N -	ounds)	(out of bounds)	an LT 65 L.Taylor NT 97	91			
0	Sī	2	5.0		ر ت	_	T.Davis 1) (J)		12	-	T.Cohen	WR 87 J.Nelson DE	DE 96 A.Hicks	13 K.Wright		
7	LG	FC	۵ ک			NS NO	PUNT RETUR					DS A	NO YD	PUNT RETURNS NO	PUNT F	Offense Defense	Defense	Offense		
ſ			ç		0				ı	•				,	0.00			Chiopo		
60 S		00	46.2 46.2	47.6 47.6	238	ບາ ບ	Total	500	N N	00	47.3 47.3	49.0 49.0	3 147	all S	Total	oudge. onning buditairain (ob), olde oudge. Arien bayires (ob), bakk oudge. Keitri reiguson (or), neplay ontotat. Mike Willingt STABTING LINEIUPS	olalali (oo), olac aaag	oudge, oillilly but		
្ចិត	IN20		NE	AVG	YDS		PUNTING		N20		NET			_	PUNTING	OFFICIALS — Referee: John Hussey (35); Umpire: Tony Michalek (115); Down Judge: Ed Walker (123); Line Judge: Ron Marinucci (107); Field Judge: Jimmy Buchanan (86); Side, Judge: Allen Baynes (56); Back Judge: Ed Walker (123); Line Judge: Ron Marinucci (107); Field	John Hussey (35); Ump	Inde: Jimmy Rur. Jimmy Rur.	OFFIC	
0	±,	7.0	40	_	2		Total	0	0	.0	0.0	_	0		Total	He was the only active running back left on the roster with Montgomery and backup Jamaal Williams (knee) both knocked out of the game.	g back left on the roste	ne only active running	He was th	
00	ယ =	ω- Ο C	ــ س	–			H.Clinton-Dix	_							_	Packers rookie Aaron Jones, a fifth-round draft pick, had a team-high 49 yards on 13 carries and a 2-yard touchdown run in the second quarter	es, a fifth-round draft p	ers rookie Aaron Jone	Packer	
₽	ะด	6	- S	ξğ	N N	SNC	INTERCEPTIONS	ᇴ	LG		S AVG) YDS	NO	INTERCEPTIONS	INTERC	on Glennon in the first quarter was the 75th of his career, breaking the franchise record (since 1982) held by Kabeer Gbaja-Biamila.	was the 75th of his c	on in the first quarter	on Glenno	
1	Ö	4		=	-		TOTAL	_	2	¥		1	ŗ		Total	Both the Packers and Bears were coming off overtime wins Sunday, Glennon finished 21 of 33 for 216 yards and one touchdown.	s were coming off ove	the Packers and Bear	Both t	
۰٥،	л 00 О	0.0	000	17.	<u>.</u>		L.Kendricks		တို့ ထ			3	٠ <u>.</u>	•	D.Sims	foctiver, who gave a months the signal as he was wheter of the heid. The rathers said Adams was conscious and daten to a histitation evaluation for possible head and neck injuries, and that he had feeling in all of his extremities.	uries, and that he had	ble head and neck inji	for possib	
00	N (2.0					J.Williams	0	7			_ -	N) *	тd	Jo.Howard	ine injuly to Addins cast a ball late in tilli qualette. His garlie was delayed tot about tive illillutes white induced personnent teitided un designed to the control of t	a pan late iii tile tiiitt	who gave a thumber	racaivar	
o -	ာ ထ	5 G			- 2		D.Adams A Rinkowski	-	26 26			4 3	v (··	~	J.Bellamy 7 Miller	The injury of Adams and the in the third quarter. The came way deleved for the packers played without starting tackles David Bakhteri and Bryan Bulaga, and their three backup tackles are already on injured reserve. The injury of Adams and the in the third quarter. The came way deleved for the packers played without starting tackles are already on injured reserve.	without starting tackles	The Packers played v	Sive line.	
<u>~</u> r	26	1.0		4.	4		R.Cobb	0-	lωi			22	4.		T.Cohen	Rodgers was 18 of 26 for 179 yards. He picked apart the Bears (1-3) on short, quick passes, a game plan in part necessitated by a patchwork offen	179 yards. He picked ar	ers was 18 of 26 for 1	Rodge	
00	5 26 8 6	20.5 20.5		39 75	0.4		M.Bennett		35		1000		ב ביי	on	D.Thompson K.Wright	Glennon threw his second interception with 2:54 left in the third quarter. Six plays later, receiver Jordy Nelson caught his second touchdown pass 8-varder from Rodgers, to make it a 28-point lead.	Glennon threw his second interception with 2:54 i an 8-varder from Rodgers, to make it a 28-point leac	ion threw his second i ler from Rodgers, to i	an 8-yardı	
₹	ြ			ΥDς	O	NG	PASS RECEI	_					N O	PASS RECEIVING	PASS F		:	:	mounting.	
27.9	00	4 58		179 2	19 -	27	Total	67.5	2 6	29	13 1	218 1,	3 21	33	Total	Glennon fumbled on his next series, too, but the Packers couldn't score on that drive. It was only a matter of time because the mistakes kept	ext series, too, but th	on fumbled on his n	Glenn	
128.0	0	585	2/10	179 2	. # F	26	A.Rodgers	67.5	2 6	29	1/13 1	218 1,	3 21	on 33	M.Glennon	But the Packers capitalized on an awful start by Glennon, who accounted for four turnovers. He fumbled on his first snap on a strip sack by Clay Matthews. Bodners hit Cobb for a 2-vard touchdown pass three plays later for a 7-0 lead	d on an awful start by i	ne Packers capitalized s. Rodgers hit Cohb fo	But the	
P	Ē	-	Š	0.00		2	DACCING			5	3	VDC CK	CMB		DACCIN	Trevathan in the third quarter. Running back Ty Montgomery was knocked out in the first quarter with a chest injury.	Running back Ty Mor	n in the third quarter.	Trevathan	
<u> </u>	₫.	3.8		9	24		Total	_	16	4	3 3.4) 103	30		Total	o injuries. Adams left the field on a stretcher after getting hit in the head during a tackle by Dann	more key players to	ain tell at Lambeau Field. The Packers (3-1) lost two	rain tell at	
00	44	4.0	- 4	٠			A.Ripkowski	0	0				_	on	M.Glennon	delayed 45 minutes by lightning between the first two quarters. The Packers overpowered the Bears down the stretch to slog out a win as intermittent	ng between the first tw	5 minutes by lightnin	delayed 4	
00	4	N 5 8 6		<u> - </u>	U 4		J.Williams	00	7			26	ഗ	ignam	T.Cohen	andall Ookh on short toughdown nossas to halp huild a 21.0 load in the second quadra of a gam	ursday night.	over the Chicago Bears on Thursday night.	over the C	
, _ i	:=;	100		49	, 13		A.Jones		16		2.9		35	. 6.	Jo.Howard	Aaron Rodgers threw four touchdown passes, and the injury-riddled Packers converted three turnovers into scores in an eventful 35-14 victory	touchdown passes, a	Rodgers threw four	Aaron	
Ħ	LG	۵ G	CKers	YDS A	Green I	G	RUSHING		โด			садо Bears Г YDS	ATI C	ดิ	RUSHING	GREEN BAY, WIS. — THE GREEN BAY PACKERS KEEP HINDING WAYS TO WIN DESPITE MORE KEY INJURIES. THE CRICAGO BEARS NEVER RECOVERED TROM A BETADE START BY QUARTERBACK MIKE GLENNON.	Green Bay Packers k Mike Glennon.	ים האברע אמץ, wis. — The Green Bay Pac miserable start by quarterback Mike Glennon.	miserable	
								-					2		-	loop finding upon to use doopie many low initials. The Obicons Doop service was to the	Cross Boy Dooks k	N DAY Wis The		

By Rushing By Passing. By Penalty. THIRD-DOWN EFFICIENCY FOURTH-DOWN EFFICIENCY TOTAL NET YARDS Total Offensive Plays	Home 14 21 21 221 28 35	Visitor 0 0 7 7 7 14		\(\)\(\)\(\)\(\)\(\)\(\)\(\)\(\)\(\)\(\	5, 5:11) 45) 1:33) 3, 7:43)	Pointh (Drive Info) Visitor Rodgers (M.Crosby kick) (10-75, 5:11) 0 odgers (M.Crosby kick) (3-3, 0.45) 0 y kick) (2-80, 0.40) 0 1 Glemon (C.Barth kick) (7-72, 1:33) 0 Rodgers (M.Crosby kick) (6-42, 2:51) 7 Rodgers (M.Crosby kick) (6-42, 2:51) 7 n kick) (15-75, 8:53) 7	Description (Extra Point). In 5 yd, pass from A Rodgers by 2 yd, pass from A Rodgers y 2 yd, pass from A Rodgers (5 s 2 yd, run (M.Crossby kick) (5 s 2 yd, run (M.Crossby kick) (5 n 4 yd, pass from M.Glernor in 4 yd, pass from A.Rodgers in 8 yd, pass from A.Rodgers in 8 yd, pass from A.Rodgers yd, pass from A.Rodger	Otr Time 1 9:49 1 8:56 2 4:48 2 0:08 3 4:09 4 14:54 4 6:01	Team Packers Packers Packers Packers Bears Packers Packers Packers
TOTAL FIRST DOWNS	Total 14 35	200	7714	√0 ω	~~ IN	1 0 1	ars Packers	Chicago Bears Green Bay Packers	VISITOR:
					<u>a</u>	nade () & miss	47WR		C.Barth

EFFICIENCY

5-12-42% 7-14-50% 2-2-100% 1-1-100%

PENALTIES Number and Yards8-62

No. and Yards Kickoff Returns2-52

No. and Yards Interception Returns0-0 No. and Yards Punt Returns TOTAL RETURN YARDS (not inc. kickoffs)...

Net Punting Average

...47.3 Bears

FGs - PATs had blocked

Bears Visitor

20

Packers 17 5 Home

	0	Had Blocked 0	_								0	0-0	0	0	0-0 1	
•••	5-47.6	PUNTS Number and Average	2-14 8	N N	7 1	73 1-13	5 73	6	57	Totals	_	1-1	0	0	0-0	
TIME OF POSSESSION	6-5-4	KICKOFFS Number-In EZ-Touchbacks 3-3-3	0-0 1	0	0 0	0-0	0	0	0	J.Thomas	_	0-0	_	0	0-0 1	
FINAL SCORE	0 0.00		0-0 0	0	1 0	0-0	0			D.Lowry	_	0-0	0	0	0-0	
UATE IEU	0-61-72		0-0 0	0	0 0			1 0	0	R.Jean Francois	0	0-0	0	0	0-0	
SAFETIES CONTRACTOR	27 10 0	- :	0-0 0	0	0 0		0			K.Fackrell	0	0-0	0	0		
GOAL-TO-GO EEEICIENCY	170	Groce yarde passing		0	0 0					A.Brooks	ω	0-0	0	0	0-0 0	
RED-ZONE EFFICIENCY	2-10	Times thrown - vards lost att. to pass		0	0 0					K.King	0	0-0	_	0	0-0	
FIELD GOALS Made-Attempts		NET YARDS PASSING		0	1 0	0-0				K.Clark	_	4	0	0		
Kicking Made-Attempts	0-0	Tackles for a loss-number and yards4-8	0-0	0	2 1		ا د	0	ω	C.Matthews	0	9	0	0	0-0 1	
EXTRA POINTS Made-Attempts	3.8	Average gain per rushing play3.4		3	BH FF	Sck C	尸口	Þ ∐	5		В	<u>In</u>	丑	五平	Sck QBH	
Passing	24	Total Rushing Plays						ial)	(official	DEFENSIVE STATISTICS	VISIN	EFE		NBA	GREEN	
Rushing	91	NET YARDS RUSHING 103											•)	
TOUCHDOWNS	4.9	Average gain per offensive play4.8														
FUMBLES Number and Lost	53	Total Offensive Plays64	ć							a o ya. lan (o.baith mon) (10 fo, o.bo)	-	non,	2.00	1	ai a o y a.	~ ~
PENALTIES Number and Yards	260	TOTAL NET YARDS	3,6	14	-	14	-	-	51)	rosby kick) (6-42, 2:	S (M.C	odge	Bart A.F	ss fro	n 8 yd. pa	20

..... 1-1-100%

4-4-100% 5-5-100%

0

2-2-100%

B.Martinez J.Hawkins J.Jones D.Randall Q.Dial J.Ryan K.Brice

00-000---

M.Burnett H.Clinton-Dix

ъĦ

LLAS 31

VISITOR: HOME: Team Cowboys Packers Cowboys Packers Cowboys Packers Lavan M.Burnett C.Matthews M.Daniels M.Clark C.Rollins K.Clark D.House J.Jones	M.Crosbv	EEN BAY Vans, S 27 Hundley, T dams, LB	RG 73 J.I RT 75 B. TE 80 M. WR 18 R.	65 87 9	OFFICIALS ال	He was 25 Hayes as the o DE David Ir last year's 30-1	the fourth quarter Aaron Jones L Aaron Jones L Carries for 125 ya Elliott ended a Rodgers was 1 Adams working ay Prescott looke build a 21-6 lead.	remaining to case But another rookie season	Hodgers threw a 12- the Packers over Dallas Adams had been in t in a suspension for Chic Dak Prescott, who I	DALLAS (AP) ago.
Green Bay Packet Dallas Cowboys Ott Time Play 1 437 D.Ada 2 13.37 C.Be 2 15.37 D.Ba 4 11.45 D.Ba 4 11.45 D.Ba 4 11.35 D.Ba 6 D.		If DAUGHTS FOR A RADGERS SS SA AJONES FS SS TAJONES, CB 28 J.Haw WR 81 G.Allison, TE 82 R. WR 81 G.Allison, INACTIVE, LB 98 C.Odom.	7	or ray	— Referee: dge: Michae Green B :	He was 25 of 36 for 251 yards and three first-half touchdt- layes as the only Dallas receivers with at least 70 TD grabs. DE David Irving returned from a four-game suspension for ast year's 30-16 win in Green Bay during the regular season.	Tourth quarter, Green Bay rallied from 15 points down in the Aaron Jones became the first Green Bay running back with Aaron Jones became the first Green Bay running back with less for 125 yards and a buchdown. He replaced 17 Montgo Elliott ended a three-game drought without 100 yards, mat Rodgers was 19 of 29 for 221 yards and three touchdowns ms working against rookle Jourdan Lewis, Rodgers went the Prescott looked the part of Rodgers, scrambling to set up to a 21-5 lead.	ap a 17-play drividefensive letdovi when Prescott au	threw a 12-yard to over Dallas 35-31 of ad been in the concision for Chicago lin scott, who had tout	1 1
Packers wboys Play Description CBeasley 2 yd, pass C.Beasley 5 yd, pass C.Beasley 43 yd, Field D.Bailey 43 yd, Field D.Fandall 21 yd, run (k C.Beasley 2 yd, Field D.Fandall 21 yd, run (k C.Beasley 2 yd, pass C.Beasley 43 yd, Field D.Fandall 21 yd, pass C.Beasley 43 yd, Field D.Fandall 21 yd, pass C.Beasley 6 yd, pass C.Beasley 5 yd, pass C.Beasley 2 yd, pass C.Beasley 5 yd, pass C.Be	(22)	NS 42 M.C FS 21 H.C NS — K 2 M.Cr Hawkins, S 29 K 2 R.Rodgers, WF	ILB 47 J.Ryan ILB 50 B.Marti IROLB 52 C.Mattr LCB 31 D.Hous	94 97 97	erry McAulay (77); l anks (72); Side Juc	rds and three fi ers with at least om a four-game day during the re	allied from 15 pot lilied from 15 pot st Green Bay ru schdown. He repli rought without 12 yards and thr 12 yards and thr lourdan Lewis, I Rodgers, scram	e that lasted alm n, just like a yea Id running back	Jichdown pass to on Sunday in and ussion protocol backer Danny T chdown passes	gers had more
Authors 7 vid. pass from D. Prescott (D. Balley Kick) (12-75, 6-36). C. Beasley 2 vid. pass from D. Prescott (D. Balley Kick) (12-75, 6-36). C. Beasley 5 vid. pass from D. Prescott (D. Balley Kick) (12-75, 6-36). C. Beasley 5 vid. pass from D. Prescott (D. Balley Kick) (14-75, 5-24). C. Beasley 5 vid. pass from D. Prescott (D. Balley Kick) (14-75, 5-24). C. Beasley 5 vid. pass from D. Prescott (D. Balley Kick) (14-75, 5-24). C. Beasley 5 vid. pass from D. Prescott (D. Balley Kick) (14-75, 5-24). C. Beasley 5 vid. pass from D. Prescott (D. Balley Kick) (14-75, 5-24). C. Beasley 5 vid. pass from D. Prescott (D. Balley Kick) (14-88, 7-43). C. Beasley 5 vid. pass from D. Prescott (D. Balley Kick) (14-88, 7-43). C. Beasley 4 vid. field Goal (8-70, 3:09). C. Beasley 4 vid. field Goal (8-50, 3:09). C. Beasley 4 vid. field Goal (8-50, 3:09). C. Beasley 4 vid. field Goal (8-77, 3:51). C. Beasley 4 vid. field Goal (8-77, 3:51). C. Beasley 4 vid. field Goal (8-50, 3:09). C. Beasley 5 vid. field Goal (8-70, 3:09).	FIELD GOA	, s, s, s, c, ^	J.Ryan J.Ryan B.Martinez C.Matthews D.House	nse D.Lowry K.Clark M.Daniels	Terry McAulay (77); Umpire: Steven Woods (54); Down Judge: Jerry Bergman (91); Line Judge: Carl Johnson (101); Field I Banks (72); Side Judge: Jonah Monroe (120); Back Judge: Rich Martinez (39); Replay Official: Earnie Frantz STARTING LINEUPS Dallas Cowhovs	. 9 5	the burth quarter. Green Bay railled from 15 points down in the first half after letting a 21-3 lead get a way in last season's playoff win. Aaron Jones became the first Green Bay running back with 100 yards in his first start as a rookie since Samkon Gado in 2005. He had zaries for 125 yards and a touchdown. He replaced Ty Montgomery, out after an injury to his ribs in the win over the Bears. Elliott ended a three-game drought without 100 yards, matching the hongest from his rookie season, finishing with 116 yards on 29 carrie Rodgers was 19 of 29 for 221 yards and three touchdowns, and set up the winning score with an 16-yard scramble. After an incompletion darms working against rookie Jourdan Lewis, Rodgers went there again. Adams made the grab as Lewis turned too late. Prescott looked the part of Rodgers, scrambling to set up big completions and running 21 yards himself on one play to help the Cowbo	remaining to cap a 17-play drive that lasted almost nine minutes. But another defensive letdown, just like a year ago in the postason, left Dallas (2-3) already with the same number of losses from the magical cookie season when Prescott and running back Ezekiel flight led the Cowboys to the No. 1 seed in the NFC. The Dackers (J41) had once a head earlier on Proporties Bandell's 24 word intercontion pattern for a tourbeform that this had observed in	Rodgers threw a 12-yard touchdown pass to Dawante Adams with 11 seconds remaining. Rodgers capped a 75-yard drive in just 1:02, litting Packers over Dallas 35-31 on Sunday in another thriller nine months after their divisional playoff win on the same field. Adams had been in the concussion protocol but was active 10 days after leaving the field on a stretcher on a helmet-to-helmet hit that resulted is ususpension for Chicago linebacker Danny Trevathan. He had seven catches for 66 yards and two touchdowns. Dak Prescott, who had touchdown passes on Dallas' first three drives, put the Cowboys in front on an 11-yard touchdown run with 1:13	Aaron Rodgers had more magic in store for the Dallas Cowboys, who can't seem to find the mojo that carried them a year
h.(Drive Info) 16 6 7 7 7 7 19 ers (kick raised, hru) 10 ers (kick raised, hru) 10 ers (kick raised, hru) 10 ers (blasiley kick) 13-55, 5:-16) 25-10 25-11 2	FIELD GOALS (made () & missed)	Vogel, WR 11 T.Davis, 0 J.Williams, RB 32 D , TE 84 L.Kendricks, D LB 48 J.Thomas, T 69			ven Woods (54); Down Judg Monroe (120); Back Judge: R STARTING LINEUPS	ns, two to Cole allas with two sa	first half after letting a 21-3 at 100 yards in his first start a nery out after an injury to hing the longest from his roo ind set up the winning score re again. Adams made the g g completions and running	eason, left Dalla the Cowboys to	with 11 second months after th days after leavi seven catches the rree drives, put	r the Dallas Cow
Initio) 1 2 6 6 8 9 9 9 9 9 9 9 9 9 9 9 9 9 9 9 9 9	k missed) D.Bailev	QB 4 I QB 21 E RB 21 E FB 22 A.Ripkow Mays, LB 51 K.F T 91 Q.Dial, DT 9 D.Bakhtiari, G/J		77 64 77	Judge: Jerry Bei lge: Rich Martine JPS	Beasley and on acks. He had a s	tting a 21-3 lead tting a 21-3 lead first start as a n injury to his ri from his rookie inning score with made the grab and running 21.	s (2-3) already v the No. 1 seed	s remaining. Roi eir divisional pla eir divisional pla ng the field on a for 66 yards and the Cowboys in	boys, who can't
### 15		D.Prescott E.Elliott E.Elliott A.Fackrell, LB 55 A. Fackrell, LB 55 A. 77 7 A.Pankey, R	Z.Martin L.Collins J.Witten K.Smith	Offense D.Bryant T.Smith J.Cooper	gman (91); Line z (39); Replay 01	owns, two to Cole Beasley and one to Dez Bryant, who joined Dallas with two sacks. He had a sack and three forced fumbles	Typar unexception return for a cociniown, are time or half affer letting a 21-3 lead get away in last season's grads in his first start as a rookle since Samkon Gado out affer an injury to his ribs in the win over the Bears he longest from his rookle season, finishing with 116 yet up the winning score with an 16-yard scramble. After ain. Adams made the grab as Lewis turned too late, mpletions and running 21 yards himself on one play to	vith the same nui in the NFC.	seconds remaining. Hodgers capped a 75-yard dri after their divisional playoff win on the same field be rleaving the field on a stretcher on a helmet-to-hy atches for 66 yards and two touchdowns. es, put the Cowboys in front on an 11-yard toucl	seem to find th
⊢	(43)	A D.Prescott OB 4 D.Prescott OB 5 A D.Prescott OB 6 A D.Prescott OB 7 S A B.Jones A D.Prescott OB 7 S A B. Jones OB 7 S	WLB 59 / MLB 54 / CB 30 / CB 32 (8 3 8 8 5)); Line Judge: Carl John eplay Official: Earnie Fran Dallas Cowbovs	, who joined Hall orced fumbles with	y : #6ads'c	mber of losses fr	'5-yard drive in j same field. slmet-to-helmet l is. yard touchdowr	e mojo that carri
OI Total 0 35 0 35 0 37 0 35 0 37 0 37 0 37 0 37 0 37 0 37 0 37 0 37		J.Lewis J.Heath B.Jones ollins, S 25 '.Pepper, G 62 '.LAY — QB nery, DT 90	A.Hitchens J.Smith A.Brown O.Scandrick	Defense 30 D.Lawrence 36 M.Collins 35 D.Irving	son (101); Field tz	joined Hall of Famer Bob umbles with a recovery in	n Jayoff win. playoff win. o in 2005. He had 19 rs. yards on 29 carries. er an incompletion to to help the Cowboys	om the magical	ust 1:02, lifting nit that resulted n run with 1:13	ed them a year
By Rushin By Rushin By Rushin By Passing By Penalty THIRD-DOW FOURTH-DI TOTAL NET TOTAL NET TOTAL NET TOTAL NET TOTAL RUSH Average garanders through Gross yard Average for Gross yard PASS ATT-Average Gross Yard PASS ATT-Average Rushing		FUMBLES N.Perry Q.Rollins	KICK RETUR J.Janis (t'back) Returns	PUNT RETUR (downed) Returns	PUNTING J.Vogel Total	INTERCEPTION D.Randall Total	5 G G S G S G S G S	PASSING A.Rodgers Total	A.Jones A.Rodgers A.Ripkowski J.Williams Total	RUSHING
By Rushing		UMBLES Fum Lost Petry 1 1 1 Rollins 0 0	ETURNS NO	ETURNS NO	N 220	ERCEPTIONS ndall	ECEIVING	PASSING ATT CMP A.Rodgers 29 19 Total 29 19	A Jores A Rodgers A Ripkowski J Williams Total 2	
By Rushing By Passing By Penally By Passing By Passing By Passing By Passing Fourth-Down Efficiency FOURTH-BOWN Efficiency Fourth-Bown Fourt		Own UMBLES FumLost Rec Yds Perry 1 1 0 0 Rollins 0 0 0 0 Ital 1 1 0 0	ETURNS NO YDS A	ETURNS NO YDS	NO YDS AVG 2 97 48.5 2 97 48.5	INTERCEPTIONS NO YDS D.Randall 1 21 Total 1 21	ECEIVING NO Y	ATT CMP 1 29 19 29 19	A Audores 19 123 A Rodgers 4 22 A Ripkowski 1 2 J.Williams 1 1 1 Total 25 160	Green ATT
IENCY 1. ICIENCY 1. ICIENCY 1. Ing play. Ing play. Ing play. Ing obstatt to pass. G lost att to pass. Figure play. In EZ-Touchbacks Average		Own Opp UMBLES FumLost Rec Vds TD FF Rec Perry 1 1 0 0 1 1 Rollins 0 0 0 0 0 0 1 2 Ital 1 1 0 0 0 0 1 2	ETURNS NO YE	ETURNS NO	NO YDS 2 97 2 97	NO YDS AVG 1 21 21.0 1 21 21.0	ECEIVING NO YDS A 7 66 4 29 8 1 24 8 1 16 9 77	ATT CMP \ 29 19 29 19	25 1 1 4 9	Green Bay Packer
IS Presented to page 148 Presented to page 141 Presented to page 1		Own Opp UMBLES FumLost Rec Yds TD FF Rec Yds TD Perry 1 1 0 0 0 1 1 1 0 Rollins 0 0 0 0 0 1 2 1 0	1 17 17.0 0 17 5 0 0.0 0 17 1 17 17.0 0 17 1 17 17.0 0 17	ETURNS NO YDS AVG FC LG 1 0 0.0 0 0 0 0.0 0 0	NO YDS AVG NET TB IN20 2 97 48.5 49.0 0 1 2 97 48.5 49.0 0 1	NO YDS AVG LG 1 21 21.0 21t 1 21 21.0 21t	ECEIVING NO YDS AVG LG 7 66 9.4 7 29 7.3 13 8 3 53 17.7 33 8 2 24 12.0 14 8 1 16.0 16 1 9 9.0 9	ATT CMP YDS SKYYD TD LG IN 29 19 221 4/39 3 33 0 29 19 221 4/39 3 33 0	19 125 6.6 22 4 32 8.0 18 1 2 2.0 2 1 1 1.0 1 25 160 6.4 22	Green Bay Packers
Visitor Home Packers Cowboys 15 25 26 26 27 28 31 13 15 13 15 15 16 17 18IENCY 3-7-43% 7-12-58% 17 18IENCY 1-1-100% 3-3-100% 1819 160 182 25 183 184 4.7 184 160 185 25 185 25 185 25 185 25 186 4 4.7 187 25 187 25 188 245 189 25 189 25 189 25 189 25 189 1-6 180 182 25 180 182 25 180 18		Own Opp Out UMBLES FumLost Rec Yds TD FF Rec Yds TDBds Perry 1 1 0 0 0 1 1 1 0 0 0 0 1 0 0 0 0 0 0	1 17 17.0 0 17 0 17 0 17 17.0 0 17 0 17	ETURNS NO YDS AVG FC LG TD 1 0 0.0 0 0 0 0 0 0.0 0 0 0	NO YDS AVG NET TB IN20 LG 2 97 48.5 49.0 0 1 59 2 97 48.5 49.0 0 1 59	NO VDS AVG LG TD 1 21 21.0 211 1 1 1 21 21.0 211 1	ECEIVING NO YDS AVG LG TD 4 29 7.3 13 0 5 3 53 17.7 33 0 1 24 12.0 14 1 8 1 24 24.0 24 0 1 9 90 9 0	ATT CMP YDS SK/YD TD LG IN RT 29 19 221 4/39 3 33 0 122.9 29 19 221 4/39 3 33 0 122.9	1 1 1 0 1 0 1 0 0 0 0 0 0 0 0 0 0 0 0 0	Green Bay Packers
Visitor Home Packers Cowboys 15 25 26 26 27 28 31 31 31 31 31 31 31 31 31 31 31 31 31		Own Opp Out UMBLES FumLost Rec Yds TD FF Rec Yds TDBds FUMBLES	TETURNS NO YDS AVG FC LG TD KICK RETURNS 1 17 17.0 0 17 0 R.Switzer 1 17 17.0 0 17 0 Rtback) 1 17 17.0 0 17 0 Returns	ETURNS NO YDS AVG FC LG TD 1 0 0.0 0 0 0 0 0 0.0 0 0 0	NO YDS AVG NET TB IN20 LG CJones 2 97 48.5 49.0 0 1 59 CJones Total	NO VDS AVG LG TD 1 21 21.0 211 1 1 1 21 21.0 211 1	ECEIVING NO YDS AVG LG TD 4 29 7.3 13 0 5 3 53 17.7 33 0 1 24 12.0 14 1 8 1 24 24.0 24 0 1 9 90 9 0	ATT CMP YDS SK/YD TD LG IN RT 29 19 221 4/39 3 33 0 122.9 D.Prescott 29 19 221 4/39 3 33 0 122.9 Total	19 125 6.5 22 0 4 32 80 18 0 1 2 2.0 2 0 1 1 1.0 1 0 25 160 6.4 22 1	Green Bay Packers
Visitor Home Packers Cowboys 15 25 26 26 27 28 31 31 31 31 31 31 31 31 31 31 31 31 31		Own Opp Out Own Own <td>1 17 17.0 0 17 0 17 0 17 17.0 0 17 0 17</td> <td>ETURNS NO YDS AVG FC LG 1 0 0.0 0 0 0 0.0 0 0</td> <td>NO VDS AVG NET TB IN20 LG PUNTING NO VDS 2 97 48.5 49.0 0 1 59 C.Jones 1 38 C.Jones 1 38</td> <td>NO VDS AVG LG TD 1 21 21.0 211 1 1 1 21 21.0 211 1</td> <td>ECEIVING NO YDS AVG LG TD JASS RECEIVING NO 8 8 9.4 14 29 7.3 13 0 D.Bryant 5 1 24 12.0 14 1 B.Butler 2 1 1.0 16 16 0 K.Smith 1 9 9.0 9 0 R.Smith 1 1 9 9.0 9 0 R.Smith 1 1 1 1 1 1 1 1 1 1 1 1 1 1 1 1 1 1 1</td> <td>ATT CMP YDS SK/YD TD LG IN RT PASSING ATT CMP 29 19 221 4/39 3 33 0 122.9 D.Prescott 36 25 26 19 221 4/39 3 33 0 122.9 Total 36 25</td> <td>19 125 6.0 22 1 Exiliott 29 4 32 8.0 18 0 D.Pressont 4 1 2 2.0 2 0 A.Morris 2 25 160 6.4 22 1 Total 35</td> <td>Green Bay Packers ATT YDS AVG LG TD RUSHING</td>	1 17 17.0 0 17 0 17 0 17 17.0 0 17 0 17	ETURNS NO YDS AVG FC LG 1 0 0.0 0 0 0 0.0 0 0	NO VDS AVG NET TB IN20 LG PUNTING NO VDS 2 97 48.5 49.0 0 1 59 C.Jones 1 38 C.Jones 1 38	NO VDS AVG LG TD 1 21 21.0 211 1 1 1 21 21.0 211 1	ECEIVING NO YDS AVG LG TD JASS RECEIVING NO 8 8 9.4 14 29 7.3 13 0 D.Bryant 5 1 24 12.0 14 1 B.Butler 2 1 1.0 16 16 0 K.Smith 1 9 9.0 9 0 R.Smith 1 1 9 9.0 9 0 R.Smith 1 1 1 1 1 1 1 1 1 1 1 1 1 1 1 1 1 1 1	ATT CMP YDS SK/YD TD LG IN RT PASSING ATT CMP 29 19 221 4/39 3 33 0 122.9 D.Prescott 36 25 26 19 221 4/39 3 33 0 122.9 Total 36 25	19 125 6.0 22 1 Exiliott 29 4 32 8.0 18 0 D.Pressont 4 1 2 2.0 2 0 A.Morris 2 25 160 6.4 22 1 Total 35	Green Bay Packers ATT YDS AVG LG TD RUSHING
IS Packers Cowboys IS 26 PATS had blocked 9 10 Net Punting Average 13 15 No. and Yards Fund Returns 16 17-17-09% 33-100% No. and Yards Fund Returns 16 100% No. and Yards Fund Returns No. and Yards Fund Returns 16 11-100% 33-100% No. and Yards bund Returns No. and Yards Interception Returns PENALTIES Number and Yards Penalties Number and Yards 16 16 163 PASSing 16 163 Passing Passing 19 16 4.7 Interceptions Passing Made-Attempts 10 182 245 Kicking Made-Attempts Passing Made-Attempts 10 18 Passing Made-Attempts Passing Made-Attempts Passing Made-Attempts 17 29-19-0 36-25-1 RED-ZONE EFFICIENCY SAFETIES 18 2-48.5 1-38.0 FINAL SCORE SAFETIES Average 2-48.5 1-38.0		Own Opp Out Own Own UMBLES FumLost Rec Yds TD FF Rec Yds TDBds FUMBLES FumLost Rec Yds TD PF Rec Yds TDBds FumLost Rec Yds TD DD PERCORD 1 1 0 0 0 0 0 0 0 0 0 0 0 0 0 0 0 0 0 0	TETURNS NO YDS AVG FC LG TD KICK RETURNS NO 1 17 17.0 0 17 0 R.Switzer 1 5 0 0.0 0 0 0 (t'back) 6 1 17 17.0 0 17 0 Returns 1	ETURNS NO YDS AVG FC LG TD PUNT RETURNS NO 1 0 0.0 0 0 0 0 0 0 0 0 0 0 0 0 0 0 0 0	NO VDS AVG NET TB IN20 LG PUNTING NO VDS AVG 2 97 48.5 49.0 0 1 59 C.Jones 1 38 38.0 2 97 48.5 49.0 0 1 59 Total 1 38 38.0	NO YDS AVG LG TD INTERCEPTIONS NO YDS A 1 21 21.0 21t 1 Total 0 0	ECEIVING NO YDS AVG LG TD PASS RECEIVING NO YDS 6 9.4 14 2 J.Witten 8 61 4 29 7.3 13 0 D.Bryant 5 52 3 53 17.7 33 0 D.Bryant 4 23 2 24 12.0 14 1 B.Butler 2 57 14 16 16.0 16 0 R.Smith 1 9 9.0 9 0 R.Smith 1 1 8 16 16 R.Smith 1 1 18 16 16 16 R.Smith 1 1 18 16 16 16 16 R.Smith 1 1 18 16 16 16 16 16 R.Smith 1 1 18 16 16 16 16 16 16 16 16 16 16 16 16 16	ATT CMP YDS SKYD TD LG IN RT 29 19 221 4/39 3 33 0122.9 D.Prescott 36 25 251 1/6 29 19 221 4/39 3 33 0122.9 Total 36 25 251 1/6	19 125 6.0 22 1 Elifott 29 116 4 32 8.0 18 0 D.Pressott 4 37 1 2 2.0 2 0 A.Morris 2 10 1 1 1.0 1 0 Total 35 163	Green Bay Packers ATT YDS AVG LG TD RUSHING ATT YDS ATT YDS AVG LG TD RUSHING ATT YDS
Visitor Home Packers Cowboys 15 16 17 18 18 19 10 10 18 19 10 10 10 10 10 10 10 10 10		Own Opp Out Own Own <td>TETURNS NO YDS AVG FC LG TD KICK RETURNS NO YDS 1 17 17.0 0 17 0 R.Switzer 1 25 1 17 17.0 0 17 0 Returns 1 25 1 25 1 25 1 25 1 25 1 25 1 25 1 2</td> <td>ETURNS NO YDS AVG FC LG TD PUNT RETURNS NO YDS 1 0 0.0 0 0 R.Switzer 1 -1 0 0.0 0 0 0 Returns 1 -1</td> <td>NO VDS AVG NET TB IN20 LG PUNTING NO VDS 2 97 48.5 49.0 0 1 59 C.Jones 1 38 C.Jones 1 38</td> <td>NO YDS AVG LG TD INTERCEPTIONS NO YDS AVG I 1 21 21.0 21t 1 Total 0 0 0.0</td> <td>ECEIVING NO YDS AVG LG TD JASS RECEIVING NO 8 8 9.4 14 29 7.3 13 0 D.Bryant 5 1 24 12.0 14 1 B.Butler 2 1 1.0 16 16 0 K.Smith 1 9 9.0 9 0 R.Smith 1 1 9 9.0 9 0 R.Smith 1 1 1 1 1 1 1 1 1 1 1 1 1 1 1 1 1 1 1</td> <td>ATT CMP YDS SKYD TD LG IN RT PASSING ATT CMP YDS 29 19 221 4/39 3 33 0 122.9 D.Prescott 36 25 251 29 19 221 4/39 3 33 0 122.9 Total 36 25 251</td> <td>19 125 6.0 22 1 Exiliott 29 4 32 8.0 18 0 D.Pressont 4 1 2 2.0 2 0 A.Morris 2 25 160 6.4 22 1 Total 35</td> <td>Green Bay Packers ATT YDS AVG LG TD RUSHING ATT YDS AVG</td>	TETURNS NO YDS AVG FC LG TD KICK RETURNS NO YDS 1 17 17.0 0 17 0 R.Switzer 1 25 1 17 17.0 0 17 0 Returns 1 25 1 25 1 25 1 25 1 25 1 25 1 25 1 2	ETURNS NO YDS AVG FC LG TD PUNT RETURNS NO YDS 1 0 0.0 0 0 R.Switzer 1 -1 0 0.0 0 0 0 Returns 1 -1	NO VDS AVG NET TB IN20 LG PUNTING NO VDS 2 97 48.5 49.0 0 1 59 C.Jones 1 38 C.Jones 1 38	NO YDS AVG LG TD INTERCEPTIONS NO YDS AVG I 1 21 21.0 21t 1 Total 0 0 0.0	ECEIVING NO YDS AVG LG TD JASS RECEIVING NO 8 8 9.4 14 29 7.3 13 0 D.Bryant 5 1 24 12.0 14 1 B.Butler 2 1 1.0 16 16 0 K.Smith 1 9 9.0 9 0 R.Smith 1 1 9 9.0 9 0 R.Smith 1 1 1 1 1 1 1 1 1 1 1 1 1 1 1 1 1 1 1	ATT CMP YDS SKYD TD LG IN RT PASSING ATT CMP YDS 29 19 221 4/39 3 33 0 122.9 D.Prescott 36 25 251 29 19 221 4/39 3 33 0 122.9 Total 36 25 251	19 125 6.0 22 1 Exiliott 29 4 32 8.0 18 0 D.Pressont 4 1 2 2.0 2 0 A.Morris 2 25 160 6.4 22 1 Total 35	Green Bay Packers ATT YDS AVG LG TD RUSHING ATT YDS AVG



B.Martinez 12 2 14 0-0 0 0 0 0 0 0 0 0	Green Bay Packers Minnesola Vikings Ott Time Play Description (Extra Point) (Drive Info) 2 14:53 2 10:40 2 14:53 3	### FIELD GOALS (made () & missed) M.Crosby (26) ### (76) (34) (53) K.Forbath (36) (34) (53)	88 T.Montgomery FS 21 H.Clinton-Dix RB 25 L.Murray FS 22 EEN BAY SUBSTITUTIONS — K 2 M.Crosby, OB 7 B.Hundley, P 8 J.Vogel, WR 11 T.Davis, FB 22 A.Ripkowski, CB 24 Q.R. A.R. A.R. A.R. A.R. A.R. A.R. A.R.	J.Hyan HG 61 J.Berger J.Hyan RT 74 M.Remmers B.Martinez TE 82 K.Rudolph C.Matthews TE 82 K.Rudolph D.Fandall WR 18 M.Floyd J.Hawkins QB 7 C.Keenum K.Brice TE 89 D.Mogran	Offense Defense Offense De 87 J.Nelson DE 94 D.Lowry WR 19 A.Thielen LE 99 69 D.Bakhtiari NT 97 K.Clark LT 71 R.Reiff DT 92 65 L.Taylor DT 76 M.Daniels LG 75 J.Sirles NT 98 63 C.Linsley LOLB 53 N.Perry C 65 P.Efflein RE 97	Field Judge: Aaron Santi (50); Side Judge: Scott Edwards (3); Back Judge: Greg Yette (38); Replay Official: Bill Spyksma STARTING LINEUPS Green Bay Packers Minnesota Vikings	tackle bryan blulaga was removed because of a concussion, and left tackle baylo bakintar's hamstring flared up again after he missed i previous four games with the injury. Left guard Lane Taylor also departed with injuries to his ankle and knee.	on 10 carries. Anon Jones glained 41 yack at anisate after insuring the previous gaine because or broken this, but the was littlied to 40 yatus on 10 carries. Anon Jones gained 41 yacks on 13 afternots. Montgomery made a juggling catch at the goal line that was ultimately ruled incomplete by replay-review reversal, forcing a short field goal instead and keeping the Vikings in front 14-10 right before halftime. For the first time in six games this season, the Packers had their entire starting offensive line intact. That lasted about half the game. Right	who's been waylaic gs, who was out wii s.s. n House and Kevin nd didn't return. the was limited to	In e Packets Said Modgets could be done for the season after he fell on his throwing shoulder after being taken down by Anthony Barn during an incompletion on the second drive for the Packets. Backup Brett Hundley, who completed 18 of 33 passes for 157 yards and his first career touchdown to Davante Adams, threw three interceptions. Barr, who later left with a concussion, was not penalized for the hit on Rodgers. Smith had 1½ sacks on safety biltzes, a diving interception and two pass breakups, helping the Vikings (42) limit the injury-depleted Packets to a season-low 257 vards. The Barbors had fine first downs and 100 vards over the first three nurstater.	MINNEAPOLIS (AP) — Aaron Rodgers and the Green Bay Packers arrived at the Super Bowl site for this season, with a realistic goal of returning to Minnesota in four months for a crack at another championship. Their chance of returning in February took an awfully big hit when Rodgers broke his collarbone. Harrison Smith led Minnesota's defense in a win over the Packers after Rodgers left the field on a cart, taking a big piece of Green Bay's title aspirations with him and paving the way for a 23-10 victory by the Vikings on Sunday at U.S. Bank Stadium that transformed the trajectory of the NFC North race.
NET YARDS RUSHING	VISITO Home Packers VIKINGS VIKINGS		FUMBLES FumLost Rec Vds TD FF Rec Vds TDBds B.Hundley 1 0 1 0 0 0 0 1 AThielen K.Clark 0 0 0 0 0 1 AThielen K.Clark 0 0 0 0 0 1 0 0 0 0 1 AThielen J.Hawkins 0 0 0 0 1 0 0 0 0 0 0 0 0 0 0 0 0 0 0	AVG FC LG 29 11.0 0 11 0 0 0 0 29 22.0 0 29	PUNT RETURNS NO	HOUTING NO YDS AVG NET TB IN20 LG PUNTING J.Vogel 6 263 43.8 44.7 0 4 56 R.Quigley Total 6 263 43.8 44.7 0 4 56 Total	the INTERCEPTIONS NO YDS AVG LG TD INTERCEPTIONS 1 14 14.0 14 0 H.Smith Total 1 14 14.0 14 0 Total Total 1 14 14.0 14 0 Total	A.Jones 1 1 1.0 1 0 A.Ripkowski 1 0 0.0 0 0 Total 20 175 8.8 26 1	PASS RECEIVING NO YDS AVG L. J.Nelson 6 60 10.0 2 D.Adams 5 4 10.8 1 R.Cobb 3 28 9.3 1 R.Cobb 2 22 11.0 1 G.Allison 1 7 7.0 T.Montgomery 1 3 3.0	Barry ATSING ATT CMP VDS SKV/D TID LG IN RT first B.Hundley 33 18 157 4/20 1 26 39.6 ers. A.Rodgers 4 2 18 00 0 10 0 0.2.5 eted Total 37 20 175 4/20 1 26 3 42.1	Automotion
Rushing 0 1 Passing 1-1 Passing 1-1 EXTRA POINTS Made-Attempts 1-1 Kicking Made-Attempts 1-1 FIELD GOALS Made-Attempts 1-3-33% RED-ZONE EFFICIENCY 1-3-33% GOAL-TO-GO EFFICIENCY 1-3-33% SAFETIES 0-1-0% SAFETIES 0-1-0% FINAL SCORE 10 23 TIME OF POSSESSION 2.27:51 32:09	Visitor Home Packers Vikings FGs - PATs had blocked		FumLost Rec Yds TD FF Rec Yds TDBds 1 1 0 0 0 0 0 0 1 0 0 0 0 0 0 0 0 0 0	NO YDS AVG FC LG 1 19 190 0 19 2 10 0.0 19 1 19 190 0 19	TURNS NO YDS AVG FC LG TD 15.50 4 -5 0 0 0 0 0 0 0 0 0 0 0 0 0 0 0 0 0 0	NO YDS AVG NET TB IN20 LG 4 155 38.8 36.8 0 3 54 4 155 38.8 36.8 0 3 54	PTIONS NO YDS AVG LG TD 1 19 19.0 19 0 1 2 2.0 2 0 3 24 8.0 19 0	24 239 10.0	DEIVING NO YDS AVG LG TD 9 96 10.7 23 0 5 47 16 0 5 30 6.0 271 1 1 10 10.0 10 1 5 5.0 5 0	ATT CMP YDS SK/YD TD LG IN RT 38 24 239 0/0 1 271 1 78.7 38 24 239 0/0 1 271 1 78.7	Minnesota Vikings ATT YDS AVG LG TD 15 69 4.6 20 1 15 28 1.9 10 0 2 15 7.5 16 0 32 112 3.5 20 1

RLEANS 26, GREEN BAY 17

GREEN BAY, Wis. -- Drew Brees threw for a touchdown and ran for another, Mark Ingram rushed for a score and the New Orleans Saints overcame several mistakes to beat the Green Bay Packers 26-17 on Sunday.

Wil Lutz kicked two second-laid field goals, including a 44-yarder to put New Orleans up for good 19-17 with 10:26 left in the game. Brees' 1-yard sneak gave the Saints a two-score lead with 4:55 left.

The sloppy Saints were fortunate to get their fourth straight victory. The Packers lost their first game with Brett Hundley starting at quarterback

for injured star Aaron Rodgers.

New Orleans' detense gave up a 46-yard touchdown run to rookie Aaron Jones on the opening drive. Brees was picked off twice in the first quarter. Lutz had a blocked extra point and New Orleans (4-2) was penalized seven times for 80 yards.

But the Saints pulled away late at overcast Lambeau Field, scoring on all four of their second-half drives.

After holding the Packers (4-3) to a three-and-out inside the 20, New Orleans drove 55 yards in eight plays to seal the game with Brees' sneak

over the goal line.

₫₽**₽**

T.P.A.S.P.

Brees finished 27 of 38 for 331 yards with a touchdown. Ingram ran for 105 yards on 22 carries.

Tailing late, the Packers couldn't muster big plays late without Rodgers. He's out indefinitely with a broken right collarbone.

Instead. Mike McCarthy furned to a running game that initially threw off the Saints.

Jones had 131 yards on 17 carries. Hundley showed toughness in running for a 14-yard score to give Green Bay a 14-7 lead with 8:37 left in the

second quarter.

But the Packers managed just a 46-yard field goal from Mason Crosby in the second half, which gave them a brief 17-16 lead.

The Saints took over from there, and the Packers couldn't keep up through the air.

Hundley finished 12 of 25 for 87 yards. He was intercepted by safety Kenny Vaccaro on a deep ball down the middle of the field with 4:20 left, Hundley finished 12 of 25 for 87 yards. He was intercepted by safety Kenny Vaccaro on a deep ball down the middle of the field with 4:20 left,

ending the Packers' comeback bid.

Besides Brees' two picks, the Saints' rough first quarter also included a punt fumbled by Ted Ginn Jr. at his 20. But New Orleans got a break and retained possession when the Packers' Josh Jones was whistled for fair-catch interference.

For the Saints, Ginn had 141 yards on seven catches, while fellow receiver Michael Thomas finished with 82 yards on seven receptions.

For the Packers, their playmakers at receiver were shut down with Hundley running the offense. Tight end Martellus Bennett was the leading receiver with 17 yards on two catches.

OFFICIALS — Referee: Jerome Boger (23); Umpire: Richard Hall (49); Down Judge: Ed Camp (134); Line Judge: Mike Carr (63); Field Judge: Eugene Hall (103); Side Judge: Walt Coleman IV (87); Back Judge: Tony Steratore (112); Replay Official: John McGrath

∑₹ Tot C.E.C.

STARTING LINEUPS

Offens 13 M.T 72 T.Ar 75 A.Pe	New Orleans Saints be Defense homas RDE 57 A Okafor mstead RDT 95 T.Davison aut LDT 98 S.Rankins	Green Bay Packers Offense WR 87 J.Nelson LT 69 D.Bakhtlari LG 64 J.McCray LG 65 C.Lienter LG 62 C.Lienter LG 62 C.Lienter LG 63 C.Lienter LG 64 J.McCray LG 65 C.Mcthous	PUNT RETURNS NO YDS AVG FC LG T.Ginm 1 7 7.0 2 7 (downed) 2 0 0.0 0 0 Returns 1 7 7.0 2 7	TD PUNT RETURNS NO YDS 1. Lawis 0 0 0 (downed) 1 0 0 Returns 0 0
	ord czyk nanawanui	ILB 47 ILB 50 ILB 53 ICB 31	KICK RETURNS NO YDS AVG FC LG T.Lewis 2 57 28.5 0 39 (*back) 2 0 0.0 0 0 Returns 2 57 28.5 0 39	TD KICK RETURNS NO YDS 1 T.Davis 2 52 0 (f'back) 4 0 Returns 2 52
RB 22 M.Ingram FB 42 Z.Line	ram S 48 V.Bell LCB 20 K.Crawley	OB 7 B.Hundley SS 29 K.Brice RB 3 A.Jones SS 21 H.Clinton-Dix	Own Opp CES Fum Lost Rec Yds TD FF Rec Yds 1	Out Own TD Bds FUMBLES Fum Lost Rec Yo
GREEN BAY SUBSTITUTION J.Jones, CB 28 J.Hawkins, RB 30 J.Jones, CB 28 J.Hawkins, RB 30 G.Allison, TE 82 R.Rodgers, WR 36 G.MOT PLAY — 08 6 J.Callahan, G/T 77 A.Pankey, OT 90 M.Adams	BSTITUTIONS — K 2 M.Crosby, P 8 J.Vogel, WR 1 Mwkins, RB 30 J.Williams, S 35 J.Whitehead, CB 41 L.Yodgers, WR 83 J.Janis, TE 84 L.Kendricks, RB 88 T.N 6 J.Callahan, T 74 U.John, INACTIVES — RB 32 D T 90 M.Adams.	GREEN BAY SUBSTITUTIONS — K 2 M.Crosby, P 8 J.Vogel, WR 11 T.Davis, FB 22 A.Ripkowski, CB 23 D.Randall, S 25 M.Evans, S 27 J.Jones, CB 28 J.Hawkins, RB 30 J.Williams, S 35 J.Whitehead, CB 41 L.Pipkins, LB 51 K.Fackrell, LS 59 T.Papper, G 62 L.Patrick, WR 81 G.Allone, CB 28 R.Rodgers, WR 83 J.Janis, TE 84 L.Kendricks, RB 88 T.Montgomery, DT 91 Q.Dial, LB 98 C.Odom, DT 99 R.Jean Francois. DID NOT PLAY — QB 6 J.Callahan, T 74 U.John. INACTIVES — RB 32 D.Mays, S 42 M.Burnett, LB 48 J.Thomas, LB 55 A.Brooks, G 65 L.Taylor, G/T 77 A.Pankey, DT 90 M.Adams.		R.Cobb 1 0 B.Hundley 1 0 J.Evans 0 0 J.McCray 0 0
W.Lutz	(28) (44)	FIELD GOALS (made () & missed) M.Crosby 59SH (46)		. _
VISITOR: HOME:	New Orleans Saints Green Bay Packers	2 3 4 OI 7 9 10 0 0 3 0	VISITOR Saints P VNS	Packers 16 FGs - PATs had blocked
Team Qt Packers 1 Saints 2 Packers 2 Packers 3 Saints 3 Saints 4 Saints 4 4 Saints 4	Time Play Descriptio Tigo Alones 46 yd. rur Tigo Alones 46 yd. rur Tigo Mingram 12 yd. rur Tigo Mingra	M. (Extra Point) (Drive Info) Visitor Home 1 (M.Crosby kick) (5-75, 2:00) 1 (M.Crosby kick) (7-75, 2:00) 2 (1 (m. (W.Lutz kick) (7-53, 3:13) 2 (7 (1 (m. (M.Crosby kick) (8-75, 3:54) 2 (7 (1 (m. (M.Crosby kick) (8-75, 3:54) 3 (1 (1 (1 (1 (1 (1 (1 (1 (1 (1 (1 (1 (1	By Rushing / / / / / / / / / / / / / / / / / / /	Net Punting Average TOTAL RETURN YARDS (not inc No. and Yards Punt Returns No. and Yards Kickoff Returns O-0-0% No. and Yards Kickoff Returns No. and Yards Kickoff Returns PENALTIES Number and Yards
8	GREEN BAY DEFENSIVE STATI	TISTICS (official)	Average gain per offensive play	5.2 TOUCHDOWNS
B.Martinez K.Brice D.House H.Clinton-Dix	A ITAIT Sck QBH FF FR Int P 2 0 15 0-0 0 0 0-0 1 0 8 0-0 0 0 0 1-0 1 0 8 0-0 0 0 0 1-0 3 1 8 0-0 0 0 0 0-0	Sck QBH FF F 0-0 0 0 1-7 0 0 0-0 0 0	Average gain per rushing play	7.5 EXTRA POINTS Made-Attempts 3-6 Kicking Made-Attempts 79 FIELD GOALS Made-Attempts 1-8 RED-ZONE EFFICIENCY
K.Clark C.Matthews K.King J.Jones M.Daniels	2 6 0 8 0-0 2 0 0 0-0 0 0 0 0 0 0 0 0 0 0 0 0 0	1	PARS ATTCOMP-INT	25-12-1 SAFETIES

	UMBLES .Ginn .Okafor .Rankins	CICK RETURNS Lewis 'back) eturns	UNT RETURNS Ginn lowned) eturns	TERCEPTIONS Vaccaro otal UNTING Morstead otal	ASS RECEIVING Ginn .Thomas .Kamara .Ingram Coleman .Fleener	ASSING .Brees otal	USHING Lingram Kamara Brees otal
	Own Fum Lost Rec 1 0 1 0 0 0 0 0 0 1 0 1	z	12 NO	N N N N N	IN G	ATT 38	
	Lost 0			NO 1 70S 78		CMP 27 27	New Oi ATT 22 5 36
	Own	YDS 57 0 57	YDS 7 0 7	ωω≱	5 7 7 7 7 7 7 7 7 7 7 7 7 7 7 7 7 7 7 7	YDS 331 331	Orles 55
	9 7 8 7 9 9 9 9 9 9 9 9 9 9 9 9 9 9 9 9	AVG 28.5 0.0 28.5	AVG 7.0 0.0 7.0	YDS 0 0 AVG 39.0 39.0	YDS 141 82 50 51 31 22	3KYD	New Orleans Saints ATT YDS A 22 105 9 -1 5 161 36 161
		8.5.0.5. 6	Ω 0000	AV 0 0 0 0 0 0 0 0 0 0 0 0 0 0 0 0 0 0 0	>		aints A'
	F Rec 0 0 1 0 1 0 2 0	, T	202 5	AVG 0.0 0.0 ET TB 9.0 9.0	AVG 20.1 11.7 10.0 1.3 15.5 11.0	∃	4.8 6.3 -0.2 4.5
	ď	-	_		LG 47 21 24 24 221 17	47 47	23 19 23 23
	5 000	³⁰ မှာ	ု 0 7	0 0 1 N20 2	7 7444	222	ω ₊ ωω ν
	Out	000 T	6°°°	و مال مال مال مال مال مال مال	- 0-0000 T	RT 84.4 84.4	2 1 0 1 T
1	755 B B B	æ∃ ⊼	æ≘⊣ ग				
	FUMBLES R.Cobb B.Hundley J.Evans J.McCray Total	KICK RETURI T.Davis (t'back) Returns	PUNT RETUR T.Davis (downed) Returns	INTERCEPTIC D.Randall D.House Total PUNTING J.Vogel Total	PASS RECEN A.Jones M.Bennett R.Cobb D.Adams G.Alison J.Nelson T.Montgomery	PASSING B.Hundley Total	RUSHING A.Jones B.Hundley T.Montgomery Total
	y ey LES	RETURNS	ETURNS	REPTIONS	PASS RECEIVING A.Jones M.Bennett R.Cobb D.Adams G.Allison J.Nelson T.Montgomery		RUSHING L.Jones J.Hundley J.Montgomery
	LES Fum	CICK RETURNS NO Davis 2 ('back) 4 (eturns 2	ETURNS NO	NG NO Y	ASS RECEIVING N. Jones Libennett Licobb Adams Adams Adison Nelson Montgomery	ATT CI 25 25 25	
	LES FumLos 1 ey 1 0 y 0	RETURNS	ETURNS NO	CEPTIONS NO 1 1 1 1 1 1 1 1 1 1 1 1 1 1 1 1 1 1	ASS RECEIVING NO Library 3 Library 2 Library 2 Library 2 Library 1	ATT CMP 1 25 12 25 12	
	LES Fum	RETURNS NO YDS 2 52 4 0 2 52	ETURNS NO YDS 0 0 1 0 0 0	CEPTIONS NO 1 1 1 2 2 2 2 3 4 4 5 2 3 8 4 4	S RECEIVING NO YI ares 3 amoett 2 ams 2 ams 1 amson 1 among 1 amgomery 12	ATT CMP YDS 25 12 87 25 12 87 25 12 87	
	Own ES FumLost Rec Yds TD 1 0 0 0 1 0 0 0 ey 1 0 0 1 y 0 0 1 0 0 y 2 0 2 0 0	RETURNS NO	ETURNS NO	CEPTIONS NO YDS 1 0 1 0 0 0 0 0 0 0 0 0 0 0 0 0 0 0 0	SRECEIVING NO YDS Thes 3 7 The 3 7 The 2 17 The 4 17 The 5 17 The 5 17 The 6 17 The 7 17 The	ATT CMP YDS SK/YD 25 12 87 1/8 25 12 87 1/8	Green Bay Packe ATT YDS 17 131 3 44 4 6 24 181
	Own ES FumLost Rec Yds TD FF 1 0 0 0 0 By 1 0 0 1 0 0 Y 2 0 2 0 0	PETURNS NO YDS AVG 2 52 26.0 4 0 0.0 2 52 26.0 2 52 26.0	ETURNS NO YDS AYG 0 0.0 1 0 0.0 0 0.0	CEPTIONS NO YDS AVG all 1 0 0.0 all 1 0 0.0 v 2 0 0.0 NG VDS AVG NET 5 238 47.6 46.2 5 238 47.6 46.2	S RECEIVING NO YI ares 3 amoett 2 ams 2 ams 1 amson 1 among 1 amgomery 12	ATT CMP YDS SK/Y 25 12 87 1/8 25 12 87 1/8	Green Bay ATT 17 17 3 4 24
	Own Opp ES FumLost Rec Yds TD FF Rec 1 0 0 0 0 0 by 1 0 0 0 0 0 y 0 0 1 0 0 0 y 2 0 2 0 0 0 0	PETURNS NO YDS AVG FC 2 52 26.0 0 0 2 52 26.0 0 0 0 0 0 0 0 0 0 0 0 0 0 0 0 0 0 0	ETURNS NO YDS AVG FC 0 0.0 1 1 0 0.0 0 0 0.0 1 0 0.0 1	CEPTIONS NO YDS AVG all 1 0 0.0 all 1 0 0.0 b 2 0 0.0 NG VDS AVG NET TB 5 238 47.6 46.2 0 5 238 47.6 46.2 0	SRECEIVING NO YDS AVG I nes 7 2.3 7 2.3 7 2.3 8.5 8.5 8.5 8.5 8.5 8.5 8.5 8.5 8.5 8.5	ATT CMP YDS SK/YD 25 12 87 1/8 25 12 87 1/8	Green Bay Packers ATT VDS AVG 17 131 7.7 3 44 14.7 4 6 1.5 24 181 7.5
	Own ES FumLost Rec Yds TD FF 1 0 0 0 0 By 1 0 0 1 0 0 Y 2 0 2 0 0	PETURNS NO YDS AVG 2 52 26.0 4 0 0.0 2 52 26.0 2 52 26.0	ETURNS NO YDS AYG 0 0.0 1 0 0.0 0 0.0	CEPTIONS NO YDS AVG all 1 0 0.0 all 1 0 0.0 v 2 0 0.0 NG VDS AVG NET 5 238 47.6 46.2 5 238 47.6 46.2	SRECEIVING NO YDS Thes 3 7 The 3 7 The 2 17 The 4 17 The 5 17 The 5 17 The 6 17 The 7 17 The	ATT CMP YDS SK/YD TD 25 12 87 1/8 0 25 12 87 1/8 0	Green Bay Packe ATT YDS 17 131 3 44 4 6 24 181

Visitor	Home	Visitor	Home
Saints	Packers	Saints	Packers
TOTAL FIRST DOWNS	16	: FGs - PATs had blocked	0-0
By Rushing	8	Net Punting Average	46.2
By Passing	4	TOTAL RETURN YARDS (not inc. kickoffs)7	0
By Penalty	4	No. and Yards Punt Returns	0-0
THIRD-DOWN EFFICIENCY 8-15-53%	4-11-36%	No. and Yards Kickoff Returns	2-52
FOURTH-DOWN EFFICIENCY 1-1-100%	0-0-0%	No. and Yards Interception Returns	2-0
TOTAL NET YARDS485	260	PENALTIES Number and Yards7-80	8-54
	50	FUMBLES Number and Lost1-0	2-0
Average gain per offensive play6.5	5.2	TOUCHDOWNS 3	2
NET YARDS RUSHING 161	181	Rushing	2
Total Rushing Plays	24	: Passing	0
Average gain per rushing play4.5	7.5	EXTRA POINTS Made-Attempts 2-3	2-2
Tackles for a loss-number and yards 2-5	3-6	Kicking Made-Attempts2-3	2-2
NET YARDS PASSING 324	79	: FIELD GOALS Made-Attempts2-2	1-2
Times thrown - yards lost att. to pass	1-8	RED-ZONE EFFICIENCY 2-3-67% 1	1-1-100%
Gross yards passing	87	: GOAL-TO-GO EFFICIENCY1-1-100%	0-0-0%
PASS ATT-COMP-INT	25-12-1	SAFETIES	0
Average gain per pass play 8.3	3.0	FINAL SCORE 26	17
KICKOFFS Number-In EZ-Touchbacks 6-6-4	4-3-2	TIME OF POSSESSION	23:04
PUNTS Number and Average 2-39.0	5-47.6	•••	

Had Blocked

0

A.Abdullah A.Abdullah T.Riddick J.Agnew D.Washington M.Stafford

2.3 2.3 4.0 0.2

a±±4

- 0000-**ដ**

RUSHING
T.Montgomery
B.Hundley
A.Jones
T.Davis
R.Cobb
J.Williams
Total

AVG 5.5 2.4 9.0 1.0 4.6

12 12 12 12

2100010

1.9

GREEN BAY – Matthew Stafford passed for 361 yards and two touchdowns to Marvin Jones, and the Lions snapped a three-game losing streak with a 30-17 win on Monday night over the Green Bay Packers. Stafford was 26 of 33, including 12 of 14 in the first half with a 25-yard touchdown pass to Jones. Amere Abdullah added a 4-yard touchdown run for Detroit (4-4). Green Bay (4-4) finally got in the end zone on Brett Hundley's 1-yard quarterback sneak with 9:52 left.

The Lions answered with Stafford's 11-yard touchdown pass to Jones with 8:06 remaining, putting the game out of reach with a 17-point lead. Jones had seven catches for 107 yards.

The Packers have lost three straight games. Their once-potent offense has struggled since Aaron Rodgers broke his right collarbone on Oct. 15 at Minnesota. Hundley finished 26 of 38 for 245 yards. Cornerback Darius Slay blanketed Jordy Nelson when the Packers did try to throw long while the name was set life normetries.

the game was still competitive.

Abdullah fumbled the ball away in the third quarter, but the Packers went three-and-out on the ensuing drive. Familiar problems in the red zone

B.Martinez H. L.T. Sck QBH FF FR Int PD UT A TFL T Sck QBH FF FR Int PD UT A TFL T Sck QBH FF FR Int PD UT A TFL T Sck QBH FF FR Int PD D.House 0 1 2 0-0 0 1 0 0-0 0 0.00 0.00 0.00 0.00 0.0	Team Ott Time Play Description (Extra Point) (Drive Info) Visitor Home Lions 1 :45 M.Jones 25 yd, bass from M.Statford (M.Prater Kick) (9-71, 4:59) 7 0 Lions 2 :47 A. Abdullah 4 ydr. run (M.Prater kick) (13-91, 6:50) 14 3 Packers 2 :00 M. Crosby 35 yd. Field Goal (12-88, 2:47) 14 3 Lions 3 :00 M. Prater 44 yd. Field Goal (12-88, 2:34) 17 3 Lions 4 :23 M.Prater 19 yd. Field Goal (12-83, 6:52) 20 3 Packers 4 :52 B.Hundley 1 yd. run (M. Crosby kick) (478, 2:39) 20 3 Lions 4 :42 M.Prater 3 yd. Field Goal (10-33, 4:21) 27 10 Lions 4 :42 M.Prater 3 yd. Field Goal (10-33, 4:21) 30 17	Detroit Lions Green Bay Packers	FIELD GOALS (made () & missed) 888 388	EIEN BAY SUBSTITUTIONS — K 2 M.Crosby, P 8. LVogel, WR 11 T.Davis, FB 22 A.Ripkowski, S 25 M.Evans, CB 88 J.Haw Illiams, S 35 J.Whitehead, CB 41 L.Pipkins, LB 45 V.Biegel, LB 47 J.Ryan, LB 51 K.Fackrell, LS 54 D.Hart, G 62 L.Patrick, G 64 J.Aillson, TE 82 R.Rodgers, WR 83 J.Janis, RB 88 T.Montgomery, DT 90 M.Adams, DE 94 D.Lowry, LB 98 C.Odom, DID NOT I Callahan, RB 32 D.Mays, INACTIVES — CB 44 D.Brown, LB 48 J.Thomas, LB 55 A.Brooks, T 74 U.John, GT 77 A.Pankey, TE 31 (D.Dial.	Intermet MLB 40 J.Davis RT 75 B.Bulaga ROLB 53 CB 28 O.Diggs TE 84 L.Kendricks LCB 31 S CB 23 D.Salay WR 18 R.Cobb RGB 20 CB 24 N.Lawson WR 17 D.Adams CB 23 SS 27 Milson WR 17 D.Adams CB 23 SS 27 G.Dulion RB 33 A.lones FS 21	15 G.Tate DE 69 A.Zettel WR 87 J.Nelson NT 97 K.Clark 72 B.Mihalik DT 91 A.Robinson LT 69 D.Bakhtiari DT 76 M.Daniels 60 G.Glasgow DT 97 A.Spence LG 65 L.Taylor LOLB 52 C.Matthews 64 T.Swanson DE 94 E.Ansah C 63 C.Linsley ILB 50 B.Martinez 76 T.Lann OLB 59 T.Whitehead RG 73 J.Fvans ILB 42 M.Burnett	STARTING LINEUPS Green Bay Packers ffense Offense De	Kenzie (8		Addition in the line but away in the time quarter, but the Fackers went intree-ancount on the ensuing drive. Familiar problems in the ed zone popped up for the Lions when they were stopped on three plays at the Packers 1, forceing them to settle for a field goal for a 17-point lead with 12:25 left. But without Rodgers, the Packers couldn't keep up with the accurate, rocket-armed Stafford.
Total Rushing Plays.	19 13 1 1 1 1 1 1 1 1 1 1 1 1 1 1 1 1 1	Visitor Home Lions Packers TOTAL FIRST DOWNS		Yds TD FF Rec Yds TD 0 0 0 0 0 0 0 0 0 0	KICK RETURNS NO YDS AVG FC LG TD KICK RETURNS 1 12 12.0 0 12 0 1.Davis (t'back) 1 12 12.0 0 12 0 Returns 1 12 12.0 0 12 0 Returns	PUNT RETURNS NO YDS AVG FC LG TD PUNT RETURNS NO J.Agnew 2 9 4.5 1 9 0 Returns 0 Returns 0	PUNTING NO YDS AVG NET TB IN20 LG J.Vogel Total 0 0 0 0 0 0 0	ERCEPTIONS NO YDS AVG LG TD	PASS RECEIVING NO YDS AVG LG TD PASS RECEIVING G. Tate 7 113 16.1 23 0 D. Adams M.Jones 7 107 15.3 251 2 R.Cobb I. Riddick 4 62 15.5 63 0 J.Nelson E.Ebron 3 35 11.5 17 0 J.Nelson I. Jones 2 29 14.5 17 0 J.Williams D.Fells 1 10 10.0 10 0 A.Jones A.Abdullah 1 9 9.0 9 0 A.Rodgers T.Davis 1 4 -4.0 4 A.Rodgers Total 26 361 13.9 63 2 Total	PASSING ATT CMP VDS SK/YD TD LG IN RT PASSING M.Stafford 33 26 361 1/8 2 63 0 132.4 B.Hundley Total 33 26 361 1/8 2 63 0 132.4 Total
Passing 2 Passing 3 Passin	No. and Yards Kickoff Returns .0-0 No. and Yards Fund Returns .2-9 No. and Yards Kickoff Returns .1-12 No. and Yards Kickoff Returns .0-0 No. and Yards Kickoff Returns .0-0 Penaltries .2-19 PENALTIES Number and Yards .2-19 PENALTIES Number and Lost .2-1 POLOCHDOWNIS .3	Visitor Home Lions Packers 1-0 1-0		Fum Lost Rec Yds TD FF 0 0 0 0 1 0 0 0 0 0 0 0 0 0 0 0 0 0 0 0	URNS NO YDS AVG FC LG 7 140 20.0 0 28 7 140 20.0 0 28 Own Opp	TURNS NO YDS AVG FC LG	NO YDS AVG NET TB IN20 3 128 42.7 39.7 0 1 3 128 42.7 39.7 0 1	NO YDS AVG 0 0 0.0	NO VDS AVG LG 7 53 7.6 9 5 58 11.6 46 4 35 8.8 12 2 32 16.0 21 2 31 15.5 18 2 1 -0.5 2 1 9 9.0 9 1 5 5.0 5 26 245 9.4 46	ATT CMP YDS SK/YD TD LG IN RT 38 26 245 3/12 0 46 0 86.0 38 26 245 3/12 0 46 0 86.0

D.House N.Perry M.Daniels J.Jones J.Ryan C.Natthews H.Clinton-Dix D.Randall B.Martinez K.Clark	Team Packers Bears Packers Bears Packers Bears Packers Packers Packers Bears	M.Crosby VISITOR:	GREEN E J.Hawkins, G 62 L.Pati J.Callahan,	RT 64 TE 84 WR 18			OFFICIALS	the first half. Green Ba The Bears Mason Crost The Pears The Bears Benny Cu at the time tt Replay of at the 20. Th	Barr in a land More Ty More Without the final two controls of two controls of the final two controls of tw	Hundley c straight at Sol against the Be for 160 yards	CHICA 23-16, on Hundle to play, ar
S 5 0 0 5 0 0 0 0 0 0 0 0 0 0 0 0 0 0 0	Oth Time 1 7:20	(4) Green B	B 7 B.Hundley S 27 J.Jones FB 24 M.Burton B 23 K.Fullet B 33 A.Jones FS 21 H.Clinton-Dix WR 15 J.Bellamy NB 22 C.L.EBla RB 33 A.Jones FS 21 H.Clinton-Dix WR 15 J.Bellamy NB 22 C.L.EBla RB 33 A.Jones FS 21 H.Clinton-Dix WR 11 T.Davis, CB 20 K.King, FB 22 A.Ripkowski, S 25 M.Evans, CB 28 L. A.J. A. L. E. E. C. A. L. E.			0	ALS — Referee	the first half. The Bears you down the Bears' run game, holding Chicago to 55 yards rushing, Jordan Howard ran for 54 on 15 attempts. The Bears had a replay challenge backfire in a big way as they were threatening to score in the second quarter. And the offense stalled after The Bears had a replay challenge backfire in a big way as they were threatening to score in the second quarter after Montgomery went untouched through the line for his big TD run. The Bears were then driving deep in Green Bay territory when their replay challenge near the goal line backfired in a huge way. Benny Cunningham was ruled out at the 2 after turning a short pass into a 23-yard gain. The Bears kere for the spot, with Fox thinking at the time that it was a touchdown. Worst-case scenario: He figured they would have first-and-goal. He did not envision this. Replay officials ruled Cunningham didn't have control when he hit the pylon, and with the ball landing out of bounds, Green Bay took over at the 20. The Bears didn't lose a timeout, since the call was overturned, though that's a loss they would have gladly taken.	I lie will was cried bey stirst since a hardow victory at belies to loct. A week later, hougers gut driven to the fur by the wikings Antoniy Barr in a loss at Minnesota and the Packers haven't been the same since. Ty Montgomery ran for a 37-yard fouchdown in the second quarter, but sat out the second half because of a rib injury. That left the Packers without their top two running backs after Aaron Jones burt his knee in the first quarter. Jamaal Williams stepped up with 67 yards over the final two quarters, and the run game allowed Green Bay to control the clock for 27.26 in the second half after the Packers had it for 12.48 in	Hundley completed 18 of 25 passes — even though his hamstring tightened during the game — to help the Packers win their eighth straight at Soldier Field counting the playoffs. He also became the first Green Bay starting quarterback other than Bret Favre or Rodgers to win against the Bears since Don Majkowski on Dec. 17, 1989. It helped that the Packers were also able to move the ball on the ground, rushing for 160 yards.	CHICAGO (AP) — Brett Hundley threw for 212 yards and a touchdown, Nick Perry had three sacks and t 23-16, on Sunday to snap a three-game losing streak. Hundley, starting his third game for an injured Aaron Rodgers, threw a 17-yard touchdown to Davante to play, and the Packers (5-4) hung on to beat the Bears (3-6) for the eighth time in nine games.
1 0 5 5 5 5 5 5 5 5 5 5 5 5 5 5 5 5 5 5	Play M.Gro C.Bart T.Mor C.Bart T.Mor C.Bart T.Mor C.Bart T.Mor C.Bart C.Bart C.Bart C.Bart C.Bart	(40) (24) (50) 35WR Green Bay Packers	FS FS J.V s, S 35 J.V v, WR 81 G	ROLB ROLB	DE NT DE	Horton (82); Si	Referee: Tonv Corrente	the Bears' challenge challenge 5-yard fiel 5-yard fiel fiel secon riving deep riving deep as ruled ou uchdown. those a time the second control of the seco	a and the I a and the I ra 37-yard ning backs run game	of 25 paunting the on Majkow	t Hundley a three-ga hird game 5-4) hung
₩ . W	Descripti sby 40 yd. sby 40 yd. Fi th 45 yd. Fi th 44 yd. Fi sby 24 yd. Fi sby 24 yd. sby 50 yd. sby 50 yd. sby 46 yd. Fi th 49 yd. Fi	0) 35WR 8	27 J.J 21 H.C 22 M.Cr – K 2 M.Cr – K 2 M.Cr Vnitehead,	53 23 31	94 97 76 52	Side Judg	rente (99):	run game, backfire in d with jus d with jus nd quarter in Green t at the 2 Worst-cas m didn't hi	ce a narro Packers ha I touchdov after Aaro allowed i	sses — e playoffs. H /ski on De	threw for 2 ame losing for an inju
BH FF FR	on (Extra Field Goal (8 eld Goal (8 7 yd. run (Field Goal (1 Field Goal Field Goal Field Goal (8	Ē	J.Jones J.Jones H.Clinton-Dix 1.Crosby, P 8. ad, CB 41 L.Pi , TE 82 R.Rod - RB 32 D.Ma - FIEL	J.Ryan N.Perry D.Randall D.House	D.Lowry D.Lowry K.Clark M.Daniels C.Matthews	e: Ryan Di	(99): Umpire: A	holding C n a big way t over a m after Mon Bay territ Bay territ after turni se scenaric ave contro	w victory a iven't beer in in the s in Jones h	ven thoug He also be c. 17, 198	212 yards I streak. Ired Aaror the Bears
DEFEN	Point) ((11-70, 4) -(11-70, 4) -53, 5:05) M.Crosby 10-39, 1:3 (10-40, 4) (10-26, 4)		J.Vogel, W pkins, LB . gers, WR /s, S 42 M			ckson (25) START	lan Eck (76	hicago to hicago to y as they v inute left, integrated in the left, in the left when the left was overt	t Dallas of the same econd qua nurt his kr	h his ham came the f	and a touc n Rodgers, (3-6) for
	Drive Info 37)	i III auc I	R 11 T.Dav 45 V.Biegel 83 J.Janis, .Burnett, C			STARTING LINEUPS	i): Down Ju	55 yards i vere threat giving Chi went unto their replay pass into ed they we hit the py urned, tho	n Oct. 8. A since. rter, but same nee in the	string tightirst Green that the	chdown, Ni threw a 1 the eighth
ESTATISTICS K.King K.Fackrell M.Adams M.Evans J.Whitehead V.Biegel D.Lowry A.Brooks Totals	Plas Description (Extra Point) (Drive Info) M.Crosby 40 yd. Field Goal (11-70, 4:37). C.Barth 45 yd. Field Goal (8-53, 5:05). I.Montgomery 37 yd. run (M.Crosby (6:6); (3-79, 1:43)). C.Barth 44 yd. Field Goal (10-39, 1:37). M.Crosby 24 yd. Field Goal (10-40, 4:44). M.Crosby 50 yd. Field Goal (10-40, 4:44). J.Bellamy 46 yd. pass from M.Trubisky (C.Barth kick) (4-70, 2:39). D.Adams 19 yd. Field Goal (8-49, 2:10). M.Crosby kick) (8-75, 5:1).	C.Barth 1 3 3	Into Hold Hold Hold Hold Hold Hold Hold Hol	EBB LG	TE RG RG	je: Todd Pr EUPS	idae: Patric	ushing. Joening to seening to seening to see cago one fuched through challenge a 23-yard ould have toon, and wugh that's	week later at out the s first quarte for 21:05	ntened dur Bay startir Packers w	ick Perry h 7-yard tou time in nii
CS (official) UT A 2 0 1 1 1 0 1 0 1 0 0 1 0 0 0 1 0 0 43 13	5, 5:10)	ა ~ ს ე	46 M.B 15 J.Be K.King, FB 2 Thomas, LB Thomas, LB Tontgomery wm, T 75 B.		17 D.Ir 87 A.S 70 B.W	Buddy Horion (82); Side Judge: Ryan Dickson, (25); Back Judge: Todd Prukop (30); Replay Official: Terri Valenti STARTING LINEUPS reeen Bay Packers Chicago Bears	Alan Eck (76): Down Judge: Patrick Turner (13): Line Judge:	ordan How core in the inal chance ugh the lin near the (gain. The l grain. The l irst-and-go th the ball a loss they	econd half r. Jamaal in the secc	 even though his hamstring tightened during the game ts. He also became the first Green Bay starting quarterback Dec. 17, 1989. I helped that the Packers were also about 	Brett Hundley threw for 212 yards and a touchdown, Nick Perry had three sacks snap a three-game losing streak. his third game for an injured Aaron Rodgers, threw a 17-yard touchdown to Dar ers (5-4) hung on to beat the Bears (3-6) for the eighth time in nine games.
8 00 00 00 H	c	⊃ယ ယ	M.Burton J.Bellamy FB 22 A.Ripko FB 25 K.Fack , LB 51 K.Fack nery, DT 90 M 5 B.Bulaga, D	J.Sitton C.Leno M.Trubisky Jo.Howard	D.Inman A.Shaheen B.Massie C.Whitehair	Replay Offi	3): Line Ju	ard ran fol second qu second qu e for his t e for his t goal line b goal line b Bears cha oal. He did landing o	got driven because of Williams of bind half at	me — to lack other ble to mo	acks and the Davante
III Sck 2 0-0 2 0-0 1 0-0 1 0-0 1 0-0 1 0-0 1 0-0 0 0-0 56 5-29		(45) (4 10 10	Bellamy NB Bellamy NB 3 22 A Ripkowski, S 25 M.E- B 51 K.Fackrell, LS 54 D.Ha ry, DT 90 M.Adams. DID N B.Bulaga, DT 91 Q.Dial, LB	S S S S S S S		Official: Terri Valer Chicago Bears	dae: Bart I	r 54 on 15 larter. And lig TD run ackfired ir ackfired th llenged th llenged th llonged th llenged th	o the turn of a rib inj stepped ulter the Pa	to help the ler than Brett move the bal	he Packers Adams to
OBH FF 0 0 1 0 1 0 1 0 0 0 0 0 0 0 0 0 0 0 0 0		44) (49)	23 K 22 C M.Evans, D.Hart, LE ID NOT F I, LB 98 C.	38 38 39 39	98 98 5	/alenti	Bart Longson (2): Field Judge:	attempts. I the offen I a huge w e spot, with sion this. ids, Green taken.	ury. That I with 67 ckers had	the Packers win their eighth Brett Favre or Rodgers to win ball on the ground, rushing	and the Packers beat the Chicago Bears, vante Adams to make it 23-13 with 5:29
FR Int 0 0-0 0-0 0 0-0 0 0-0 0 0-0 0 0-0 0 0-0 0 0-0 0 0-0 0 0-0 0 0-0 0 0-0 0-0 0-0 0 0-0 0 0-0 0 0-0 0 0-0 0 0-0 0 0-0 0 0-0 0 0-0 0 0-0 0 0-0 0-0 0	_	[]	. I Bro	L.Floyd P.Amkamara A.Amos E.Jackson	Derense 36 A.Hicks 31 E.Goldman 38 M.Unrein 33 S.Acho	.,): Field Ju	se stalled se stalled ay. th Fox thir	eft the Pacy yards ove it for 12:	in their e Rodgers to round, rus	Chicago B 3-13 with
220000000000000000000000000000000000000	11110000000000000000000000000000000000	Total 23	00ks, QB 6	ಷ			dae:	after nking	ckers fr the	ighth o win shing	ears, 5:29
77 7 7 7				TO -1 =	70 - I	⊣⊆ π					
Total Ri Average Tackles Tackles Times t Times t Gross y ASS AT Average Average	By Rusl By Pass By Pena THIRD-D FOURTH TOTAL N Total On Average	TOTAL F	FUMBLES M.Evans Total	KICK RET T.Davis (t'back) Returns	T.Davis (downed) Returns	PUNTING J.Vogel Total	INTERCEP Total	D.Adam R.Cobb J.Nelso J.Nelso T.Mont A.Ripko A.Ripko L.Kendl R.Roddg J.Willia A.Jones Total	PASSI B.Hund Total		RUSHING J.Williams T.Montgome
Total Rushing Play Average gain per r Tackles for a loss- NET YARDS PASs Times thrown - ya Gross yards passi Gross yards passi KICKOFFS Numbe PUNTS Number a Had Blocked	By Rushing By Penally THIRD-DOWN EFFOURTH-DOWN EFFOURT-DOWN EFFOURTH-DOWN EFFOURTH-DOWN EFFOURTH-DOWN EFFOURTH-DOWN EF	TOTAL FIRST DO	IBLES Fun ans (ETURNS	RETURNS	PUNTING NO J.Vogel 4 Total 4	INTERCEPTIONS Total	7258525555	PASSING ATT B.Hundley 25 Total 25		RUSHING J.Williams T.Montgomery
Average gain per rushing play Average gain per rushing play Todal Rushing Plays Average gain per rushing play Tackles for a loss-number ar Times thrown - yards lost at Gross yards passing Average gain per pass play. Average gain per pass play VICKOFFS Number-in EZ- VUNTS Number and Avera Had Blocked	By Rushing By Passing By Penally THIRD-DOWN EFFICIENCY FOURTH-DOWN EFFICIENCY TOTAL NET YARDS Total Offensive Plays Average gain per offensive p	N N	IBLES FumLost ans 0 0	ETURNS NO	0 4 4 4	ITING NO YDS Jel 4 160 4 160 4 160	INTERCEPTIONS NO Total 0	D.Adam R.Cobb J.Nelso J.Nelso T.Mont A.Ripko A.Ripko L.Kendl R.Roddg J.Willia A.Jones Total	PASSING ATT CMP B.Hundley 25 18 Total 25 18	A.Jones R.Cobb A.Ripkowski Total	
Total Rushing Plays Total Rushing Plays Average gain per rushing play Tackles for a loss-number and yards. Times thrown - yards lost att. to pass. Gross yards passing Gross yards passing PASS ATT-COMP-INT Average gain per pass play KICKOFFS Number-In EZ-Touchbau PUNTS Number and Average Had Blocked	By Passing. By Penally. HIRD-DOWN EFFICIENCY. TOTAL NET YARDS. Total Offensive Plays Average gain per offensive play.	N N	Own BLES FumLost Rec Yds ans 0 0 0 0 0	ETURNS NO YDS 2 51 2 0 2 51 2 51	NO YDS 4 42 1 0 4 42	ITING NO YDS AVG Jel 4 160 40.0 4 160 40.0		D.Adams R.Cobb J.Nelson T.Montgomery A.Ripkowski L.Kendricks R.Rodgers J.Williams A.Jones	PASSING ATT CMP YDS B.Hundley 25 18 212 Total 25 18 212		
Net YARDS RUSHING Total Rushing Plays. Average gain per rushing play. Tackles for a loss-number and yards. NET YARDS PASSING Times thrown - yards lost att. to pass. Gross yards passing. 3 Gross yards passing. 25-1 Average gain per pass play. Average gain per pass play. KICKOFFS Number-in EZ-Touchbacks. 6-PUNTS Number and Average. 4-4- Had Blocked.	1, 7,	WNS	Own BLES FumLost Rec Yds TD FF ans 0 0 0 0 0 1 0 0 0 0 0 1	ETURNS NO	0 4 4 4	PITING NO YDS AVG NET 4 160 40.0 38.0 4 160 40.0 38.0	0 0	D.Adams 5 9 5 9 5 9 5 9 9 9 9 9 9 9 9 9 9 9 9	PASSING ATT CMP YDS SK/YD TD B.Hundley 25 18 212 3/30 1 Total 25 18 212 3/30 1 Total 25 18 212 3/30 1	A.Jones 3 1 R.Cobb 4 4 A.Ripkowski 2 Total 37 16	Green Bay Packe ATT YDS 20 67 6 54
160 2.2 182 212 212 212 212 6.5 6.3-0 6.3-0	7-16-44% 1-1-100% 342 5-3	Visitor Packers 18	Own Opp BLES FumLost Rec Yds TD FF Rec Yds 0 0 0 0 1 0 0 ans 0 0 0 0 1 0 0	ETURNS NO YDS AVG 2 51 25.5 2 0 0.0 2 51 25.5 2 51 25.5	NO YDS AVG F 4 42 10.5 1 0 0.0 4 42 10.5	ITING NO YDS AVG Jel 4 160 40.0 4 160 40.0	NO YDS	D.Adams 5 9 5 9 5 9 5 9 9 9 9 9 9 9 9 9 9 9 9	PASSING ATT CMP YDS SKYD TD LG IN B.Hundley 25 18 212 3/30 1 42 C Total Total 25 18 212 3/30 1 42 C	A.Jones 3 12 R.Cobb 4 8 A.Ripkowski 2 3 Total 37 160	Green Bay Packers ATT YDS AVG 20 67 3.4 6 54 9.0
Total Rushing Plays.	7-16-44% 4-14-29 11-100% 0-1-1 1342 3 1453 1453 1453 1453	WNS	Own Opp BLES FumLost Rec Yds TD FF Rec ans 0 0 0 0 1 0 0 0 0 0 1 0	ETURNS NO YDS AVG FC LG TD 2 51 25.5 0 34 0 2 0 0.0 0 0 2 51 25.5 0 34 0 2 51 25.5 0 34 0	NO YDS AVG FC LG TD 4 42 10.5 0 15 0 1 0 0.0 0 0 4 42 10.5 0 15 0	TING NO YDS AVG NET TB 4 160 40.0 38.0 0 4 160 40.0 38.0 0	NO YDS AVG 0 0 0.0	Adams Avg Av	PASSING ATT CMP YDS SKYD TD LG IN R B.Hundley 25 18 212 330 1 42 0110. Total 25 18 212 330 1 42 0110.	Automosy Adones 3 12 40 6 0 R.Cobb 4 8 2.0 6 0 A.Ripkowski 2 3 1.5 2 0 Total 37 160 4.3 37 1	Green Bay Packers ATT YDS AVG LG TD 20 67 3.4 7 0 6 54 9.0 37! 1
55 17 3.2 5-9 5-29 297 297 35-21-0 6.7 4-2-2 5-48.2	10 17 18 18 18 18 18 18 18 18 18 18 18 18 18	Visitor Home : Packers Bears : 18 14 1	Own Opp Out BLES FumLost Rec Yds TD FF Rec Yds TDBds ans 0 0 0 0 0 1 0 0 0 0 0 0 0 0 1 0 0 0 0	ETURNS NO YDS AVG FC LG TD 2 51 25.5 0 34 0 2 0 0.0 0 0 2 51 25.5 0 34 0 2 51 25.5 0 34 0	NO YDS AVG FC LG TD 4 42 10.5 0 15 0 1 0 0.0 0 0 4 42 10.5 0 15 0	TING NO YDS AVG NET TB IN20 LG 4 160 40.0 38.0 0 1 53 4 160 40.0 38.0 0 1 53	NO YDS AVG LG TD	D. Adams 5 90 180 42 1 1	PASSING ATT CMP VDS SK/VD TD LG IN RT B.Hundley 25 18 212 3/30 1 42 0110.8 Total Tot	Automosy Adones 3 12 40 6 0 R.Cobb 4 8 2.0 6 0 A.Ripkowski 2 3 1.5 2 0 Total 37 160 4.3 37 1	Green Bay Packers ATT YDS AVG LG TD 20 67 3.4 7 0 6 54 9.0 37! 1
55 17 3.2 5-9 5-29 297 297 35-21-0 6.7 4-2-2 5-48.2	10 17 18 18 18 18 18 18 18 18 18 18 18 18 18	Visitor Home : Packers Bears : 18 14 1	Own Opp Out FUMBLES BLES FumLost Rec Yds TD FF Rec Yds TDBds BCunningham 0 0 0 0 0 1 0 0 0 0 Total	ETURNS NO YDS AVG FC LG TD KICK RETURNS 2 51 25.5 0 34 0 T.Cohen 2 0 0.0 0 0 B.Cunningham 2 51 25.5 0 34 0 Returns	NO YDS AVG FC LG TD 4 42 10.5 0 15 0 1 0 0.0 0 0 4 42 10.5 0 15 0	TING NO YDS AVG NET TB IN20 LG PUNTING 161 4 160 40.0 38.0 0 1 53 P.O'Donnell 161 4 160 40.0 38.0 0 1 53 P.O'Donnell 161 161 161 161 161 161 161 161 161 1	NO YDS AVG LG	D. Adams 5 90 180 42 1 1	PASSING	Automosy Adones 3 12 40 6 0 R.Cobb 4 8 2.0 6 0 A.Ripkowski 2 3 1.5 2 0 Total 37 160 4.3 37 1	Green Bay Packers ATT YDS AVG LG T 20 67 3.4 7 20 54 9.0 371
55 17 3.2 5-9 5-29 297 297 35-21-0 6.7 4-2-2 5-48.2	10 17 18 18 18 18 18 18 18 18 18 18 18 18 18	Visitor Home : Packers Bears : 18 14 1	Own Opp Out FUMBLES BLES FumLost Rec Yds TD FF Rec Yds TDBds BCunningham 0 0 0 0 0 1 0 0 0 0 Total	LETURNS NO YDS AVG FC LG TD KICK RETURNS NO 2 51 25.5 0 34 0 T.Cohen 4 2 0 0.0 0 0 B.Cumingham 2 2 51 25.5 0 34 0 Returns 6	NO YDS AVG FC LG TD PUNT RETURNS NO 1.05 0 15 0 1.0	TING NO YDS AVG NET TB IN20 LG 4 160 40.0 38.0 0 1 53 4 160 40.0 38.0 0 1 53	NO YDS AVG LG TD INTERCEPTIONS 0 0 0.0 0 Total	DAMAINS AVG LG LG LG LG LG LG LG	PASSING ATT CMP YDS SKY/D TD LG IN RT BLHundley PASSING 25 18 212 3/30 1 42 0110.8 M.Trubisky ATT CMP 35 21 3/30 1 42 0110.8 M.Trubisky Total 25 18 212 3/30 1 42 0110.8 Total 35 21 010.8 Total	Adones 3 12 4.0 6 0 Decimination of the Color of the Colo	Green Bay Packers ATT YDS AVG LG TD RUSHING 20 67 3.4 7 0 Jo.Howard 6 54 9.0 3.7 1 1 Cohen 7 15 1 1 Cohen
55 17 3.2 5-9 5-29 297 297 35-21-0 6.7 4-2-2 5-48.2	10 17 18 18 18 18 18 18 18 18 18 18 18 18 18	Visitor Home : Packers Bears : 18 14 1	Own Opp Out Own Opp Out Own BLES FumLost Rec Yds TD FF Rec Yds TDBds O 0 0 0 1 0 0 0 0 0 BCunningham 1 1 0 0 O 0 0 0 1 0 0 0 0 Total 1 1 0 0	LETURNS NO YDS AVG FC LG TD KICK RETURNS NO YDS 2 51 25.5 0 34 0 T. Cohen 4 95 2 0 0.0 0 0 B. Curmingham 2 33 2 51 25.5 0 34 0 Returns 6 128	NO YDS AVG FC LG TD PUNT RETURNS NO YDS 4 42 10.5 0 15 0 T.Cohen 1 8 1 0 0.0 0 0 (out of bounds) 1 0 Atturns 1 8	Tring NO YDS AVG NET TB IN20 LG PUNTING NO P.0 Domeil 5 Total	NO YDS AVG LG TD INTERCEPTIONS NO 10 10 10 10 10 10 10 10 10 10 10 10 10	DASS RECEIVING	PASSING	A.Jones 3 12 4.0 6 0 D.Jones 1	Green Bay Packers ATT YDS AVG LG TD RUSHING 20 67 3.4 7 0 Jo.Howard 6 54 9.0 3.7 1 1 Cohen 7 15 1 1 Cohen
17 Passing	Net Puniting Average No. and Yards Punit Returns	Visitor Home : Packers Bears : 18 14 FGs - PATs had blocked	Own Opp Out Own BLES FumLost Rec Yds TD FF Rec Yds TDBds FUMBLES FumLost Rec Yds TD FF Rec Yds TDBds BCunningham 1 1 0 0 0 0 0 0 0 0 1 0 0 0 0 0 0 0 0	ETURNS NO YDS AVG FC LG TD KICK RETURNS NO YDS AVG 2 51 25.5 0 34 0 T.Ohen 4 95 23.8 2 51 25.5 0 34 0 Returns 6 128 21.3	NO YDS AVG FC LG TD PUNT RETURNS NO YDS AVG 4 42 10.5 0 15 0 T.Cohen 1 8 8.0 1 0 0.0 0 (out of bounds) 1 0 0.0 1 8 8.0	TING NO YDS AVG NET TB IN20 LG PUNTING NO YDS 160 4 160 40.0 38.0 0 1 53 P.O'Donnell 5 241 5 241	NO YDS AVG LG TD INTERCEPTIONS 0 0 0.0 0 Total	DAdams	PASSING	A.Jones 3 12 4.0 6 0 A.Jones A.Jones 3 12 4.0 6 0 A.Jones 1	Green Bay Packers ATT YDS AVG LG TD RUSHING ATT YDS 20 67 3.4 7 0 Jo.Howard 15 54 6 54 9.0 371 1 T.Cohen 1 1
Rusning	Net Puriting Average No. and Yards Purit Returns 10	Visitor Home : Packers Bears : 18 14 1	Own Opp Out Own Own Opp Out Ow	LETURNS NO YDS AVG FC LG TD KICK RETURNS NO YDS AVG FC 2 51 25.5 0 34 0 T.Cohen 4 95 23.8 0 2 0 0.0 0 0 B.Cunningham 2 33 16.5 0 2 51 25.5 0 34 0 Returns 6 128 21.3 0	NO YDS AVG FC LG TD PUNT RETURNS NO YDS AVG FC LG TD I.Cohen 1 8 80 2 Out of bounds) 1 0 0 0 Returns 1 8 8.0 2	TING NO YDS AVG NET TB IN20 LG PUNTING NO YDS AVG NET TB 181 No No YDS AVG NET TB 181 No No YDS AVG NET TB No No YDS AVG NET TB No	NO YDS AVG LG TD INTERCEPTIONS NO YDS 1010	PASS RECEIVING	PASSING ATT CMP YDS SKYD TD LG IN RT BHUNDLEY 25 18 212 330 1 42 0110.8 M.Trubisky 35 21 297 5/29 1 461 Total 25 18 212 330 1 42 0110.8 Total 25 18 212 330 1 42 0110.8 Total 25 18 212 330 1 42 0110.8 Total 25 18 212 330 1 461 Total 25 18 212 330 1 47	A.Jones 3 12 4.0 6 0 A.Jones A.Jones 3 12 4.0 6 0 A.Jones 12 4.0 A.Jones 12 4.0 6 0 A.Jones 12 4.0 6 A.Jones 12 4.0 A.Jones 12 4.0 6 A.Jones 12 4.0 A.Jo	Green Bay Packers ATT YDS AVG LG TD RUSHING 20 67 3.4 7 0 Jo.Howard 6 54 9.0 3.7 1 1 Cohen 7 15 1 1 Cohen
17 Passing	Net Puriting Average 38.0	Visitor Home : Vis Packers Bears : PATs had blocked WNS 18 14 FGs - PATs had blocked	Own Opp Out Own Opp BLES FumLost Rec Yds TD FF Rec ans 0 0 0 0 0 1 0 0 0 0 0 0 0 0 0 0 0 0 0	ETURNS NO YDS AVG FC LG TD KICK RETURNS NO YDS AVG 2 51 25.5 0 34 0 T.Ohen 4 95 23.8 2 51 25.5 0 34 0 Returns 6 128 21.3	NO YDS AVG FC LG TD PUNT RETURNS NO YDS AVG 4 42 10.5 0 15 0 T.Cohen 1 8 8.0 1 0 0.0 0 (out of bounds) 1 0 0.0 1 8 8.0	TING NO YDS AVG NET TB IN20 LG PUNTING NO YDS AVG NET 18 IN20 LG PUNTING NO YDS AVG NO YDS	NO YDS AVG LG TD INTERCEPTIONS NO YDS AVG 1010 1010 1010 1010 1010 1010 1010 10	DAMAINS AVG	PASSING ATT CMP YDS SK/YD TD LG IN RT PASSING ATT CMP YDS SK/YD TD LG IN RT B.Hundley 25 18 212 3/30 1 42 0 110.8 M/Tubisky 35 21 297 5/29 1 461 0 97 10 10 10 10 10 10 10 10 10 10 10 10 10	Adones 3 12 4.0 6 0 Commingham 1 0 0.0 0 Commingham	Green Bay Packers ATT YDS AVG LG TD RUSHING ATT YDS AVG 20 67 3.4 7 0 Jo.Howard 15 54 3.6 3 15 90 37 1 1 1.00hen 1 1 1.0

GREEN BAY, Wis. (AP) — The Baltimore Ravens' defense forced five turnovers. The offense finished off a shutout of the Green Bay Packers with

10 fourth-quarter points.

10 fourth-quarter points.

Baltimore (5-5) got its third shutout of the season in blanking the Packers 23-0 on Sunday. The Ravens last accomplished the feat when the Ray Lewis-led defense had four shutouts for the Super Bowl-winning team in 2000; the last NFL team to have three was New England in 2003.

Terrell Suggs, Matthew Judon and Willie Henry each had two sacks apiece against Green Bay.

The Packers' streak of eight straight postseason appearances looks to be in jeopardy with the offense struggling without injured quarterback.

A.Collins A.Collins J.Allen D.Woodhead J.Flacco Total

Baltimore Ravens
ATT YDS AV
20 49
3 89
1 2 -1
26 58

2.5 2.7 2.0 2.0 2.2

90259**C**

000**_**

AUSHING
J.Williams
B.Hundley
R.Cobb
D.Mays
Total

AVG 3.2 0.0 3.0 3.0

12 12 12 12 12

9 1

PASSING J.Flacco

YDS SK/YD 183 3/22 183 3/22

۰∽₫ ಜಜ**ದ**

90.9 90.9

PASSING B.Hundley Total

36 36

21 21

239 239 239 6/49 6/49

00**7**

ಜಜ5 ωω₹

Aaron Rodgers.

back Devante Mays fumbled on his first carry of the season.

The Packers (5-5) have lost four of their past five games.

The Packers were shut out for the first time since Nov. 19, 2006, when then-starter Brett Favre left with an injury in the first half of a 35-0 loss to Backup Brett Hundley was 21 of 36 for 239 yards. But he threw interceptions on the Packers' first two series. On the third drive, backup running

	Team Otr Time Play Description (Extra Point) (Drive Info) Visit Ravens 2 14:56 J.Tucker 32 yrf. Fleid Goal (10-47, 4:51) State 1	VISITOR: Baltimore Ravens 0 HOME: Green Bay Packers 0 0	J.Tucker (32) (39) (23) FIELD GOALS (made (,) & missed)	GREEN BAY SUBSTITUTIONS — K 2 M.Crosby, P 8 J.Vogel, WR 11 T.Davis, FB 22 A.Ripkowski, S 25 M.Evans, CB 28 J.Hawkins, RB 32 D.Mays, S 35 J.Whitehead, FB 40 J.Kerridge, CB 41 L.Pipkins, LB 45 V.Biegel, LB 48 J.Thomas, LB 51 K.Fackreli, LB 55 A.Brooks, LS 51 B.Goode Ge 2 L.Patrick, T 78 J.Spriggs, WR 81 G.Allison, TE 82 R.Rodgers, WR 83 J.Janis, DT 91 O.Dial DID NOT PLAY — OB 6 J.Callahan, CB 44 D.Brown, T 74 U.John. INACTIVES — CB 20 K.King, RB 33 A.Jones, S 42 M.Burnett, G/T 77 A.Pankey, RB 88 T.Montgomery, DT 90 M.Adams, LB 98 C.Odom.	A.Collins RCB 22 J.Smith	7/ A.HOWARD CB 26 M.Canady IE 86 N.Boyle LCB 24 B.Carr WR 87 M.Williams SS 23 T.Jefferson WR	66 R.Jensen WLB 48 68 M.Skura SLB 90	llace DT 98 B.Williams WR liin DT 69 W.Henry LT st RUSH 55 T.Suggs LG vanko MLB 57 C.Mosley C	Baltimore Ravens Offense Defense	OFFICIALS — Referee: Jeff Triplette (42); Umpire: Ruben Fowler (71); Down Judge: Jeff Bergman (32); Line Judge: Danny Short (113); Field Judge: Bradley Rogers (126); Side Judge: Terry Brown (43); Back Judge: Steve Freeman (133); Replay Official: Michael Chase		The Packers were shut out for the first time since Mov. 19, 2006, when then-starter Brett Favre left with an injury in the first half of a 35-0 loss to The Packers were shut out for the first time since Mov. 19, 2006, when then-starter Brett Favre left with an injury in the first half of a 35-0 loss to New England. Rodgers, then in his second year in the league, finished off that loss in relief. Davante Adams was one of the Packers' tew bright spots after torching the Ravens strong secondary for 126 yards on eight catches. The Packers actually outgained the Ravens, 265-219, But turnovers sapped any momentum. Ravens quarterback Joe Flacco will cherish the memories of winning a game at venerable Lambeau Field. He threw for 183 yards, going 22 of 28 with an interception, and a pretty 21-yard touchdown pass to Mike Wallace in the third quarter. Packers linebacker Clay Matthews suffered a groin injury midway through the first quarter. He returned for one play on the next defensive series, then watched the rest of the first half from the sideline. Matthews did have a sack before getting burt, his first sack since Week 4, to give him 3½ for the season. Another starter, defensive lineman Kenny Clark, was carted off the field in the fourth quarter with an ankle injury.
	On Home 0 0 0 0 0 0 0 0 0 0 0 0 0 0 0 0 0 0 0	2 3 4 <u>OT Total</u> 6 7 10 0 23 0 0 0 0 0	¬	ode,	B.Hundley SS 27 J.Jones J.Williams FS 21 H.Clinton-Dix	L.Kendricks RULB 52 C.Matthews R.Cobb LCB 31 D.House D.Adams RCB 23 D.Bandall	J.Evans ILB 47 J.Ryan J.McCray ILB 50 B.Martinez	J.Nelson DE 94 D.Lowry D.Bakhthari NT 97 K.Clark L.Taylor DT 76 M.Daniels C.Linsley LOLB 53 N.Perry	Green Bay Packers M. Offense Defense		M.M. E.V. To	rst half of a 35-0 loss to ht catches. The Packers 3 yards, going 22 of 28 e next defensive series, ek 4, to give him 3½ for
TOTAL NET VARDS	By Rushing By Passing By Penalty THIRD-DOWN EFFICIENC	TOTAL FIRST DOWNS	Total 1 0	A.Collins 0 0 C.Mosley 0 0 M.Judon 0 0 T.Suggs 0 0 P.Onwuasor 0 0	ES FumLos	Returns 1	KICK RETURNS NO YI C.Moore 1	Returns 1	PUNT RETURNS NO YDS M.Campanaro 1 28	PUNTING NO YDS S.Koch 7 290 Total 7 290	INTERCEPTIONS NO M.Humphrey 1 E. Weddle 1 J.Smith 1 Total 3	PASS RECEIVING 5 D. Woodhead 5 M. Wallace 4 A. Collins 4 M. Williams 2 M. Williams 2 D. B. Watson 1 J. Allen 1 N. Boyle 2 Total 2 22
210	4 7 3 NCY 3-14-21% 1-1-100%	<u>Ravens</u>	1 -14 0 3 2		Opp Yds TD FF Rec	35 35.0 0	YDS AVG FC 35 35.0 0	28 28.0 4	28 28.0 FC	AVG NET TB 41.4 37.3 1 41.4 37.3 1	YDS AVG 15 15.0 3 3.0 0 0.0 18 6.0	YDS AVG 21 4.2 56 14.0 34 8.5 22 5.5 6 33.0 9 9.0 183 8.3
	4		`I.									_
285	5 11 0 -13-31% 1-4-25%	Packers 16			Out Yds TDBds	35 0	LG TD 35 0	28 0	LG TD 28 0	5 53 5 53	15 O	LG TD 7 0 1 1 1 1 1 1 1 1 1 1 1 1 1 1 1 1 1 1
 R		FGs -			Out TDBds FUMBLES Fum		TD KICK RETURNS T.Davis (*hack)	0	٥,	IN20		-
 R			0 0	000000	Out Out	0	TD KICK RETURNS NO YE 1 T.Davis 2 (*hack) 2	0	TD PUNT RETURNS NO 1 T.Davis 1 G.Allison	N20 LG PUNTING NO YDS 1.1/Y0ge 5 202 1.1/Y0ge 5 202	TD INTERCEPTIONS NO 0 H.Clinton-Dix 1 0 Total 1	TD PASS RECEIVING
 R	5 Net Punting Average	FGs -	0 0 Total 4 2 1 0 0 0	O G.Allison 1 0 0 0 0 0 0 0 0 0 0 0 0 0 0 0 0 0 0	Out TDBds FUMBLES FumLost	0 Returns 2 48 24.0	TD KICK RETURNS NO YE 1 T.Davis 2 (*hack) 3	(downed) 1 (out of bounds) 1 (t'back) 1 Returns 2	TD PUNT RETURNS NO YDS AVG 0 T.Davis 1 9 9.0 G.Allison 1 0 0.0	N20	o	TD PASS RECEIVING NO. 1 D. Adams D. Adams D. Adams D. Adams D. Adams D. Albillams D. Kendricks D. Kendricks D. Kendricks D. Albillams D. J. Kendricks D. J. Kend

Out TDBds 0 1 0 0 0 0

0

o a 4 OT Total	Visitor Home	Visitor	Home
6 7 10 0 10tal	Ravens Packers	Ravens Pa	Packers
0 0 0		: FGs - PATs had blocked	0-0
Visitor Home	By Rushing	Net Punting Average37.3	34.8
	By Passing 7 11	TOTAL RETURN YARDS (not inc. kickoffs) 46	9
130	By Penalty	No. and Yards Punt Returns	2-9
16 0	THIRD-DOWN EFFICIENCY 3-14-21% 4-13-31%	No. and Yards Kickoff Returns	2-48
23 0	FOURTH-DOWN EFFICIENCY 1-1-100% 1-4-25%	No. and Yards Interception Returns	1-0
	TOTAL NET YARDS219 265	PENALTIES Number and Yards	5-53
	Total Offensive Plays	FUMBLES Number and Lost1-0	4-2
		: TOUCHDOWNS	0
	NET YARDS RUSHING	Rushing1	0
(official)		Passing	0
UT A TELTT Sck QBH EF ER Int PD	2.2	EXTRA POINTS Made-Attempts	0-0
2 1 1 3 0-0 0 0 0-0 0	Tackles for a loss-number and yards 4-11 1-4	Kicking Made-Attempts2-2	0-0
2 1 1 3 0.5-3 0 0 0 0-0 0	NET YARDS PASSING 161 190	FIELD GOALS Made-Attempts	0-0
	Times thrown - yards lost att. to pass 6-49	1-3-33%	0-1-0%
	Gross yards passing		0-1-0%
1 0 1 1 1-8 1 0 0 0-0 0	36	SAFETIES	0
0 1 0 1 0-0 5 0 0 0-0 0	Average gain per pass play	FINAL SCORE	0
0 1 0 1 0-0 0 0 0 0-0 0	acks5-3-3	TIME OF POSSESSION	29:57
49 21 9 70 3-22 9 0 0 1-0 3	PUNTS Number and Average 7-41.4 5-40.4		
	Had Blocked		

B.Martinez
J.Jones
J.Ryan
K.Fackrell
H.Clinton-Dix
M.Daniels
Q.Dial
D.Randall
D.Randall

0000-0-1

Sck QBH FF 9 0-0 0 0 8 0-0 0 0 8 0-0 0 0 7 1-8 0 0 5 0-0 0 0 6 0-0 0 0

. 0-0-1-0-0-0-1**in** 0000200-0

A.Brooks
K.Clark
D.House
M.Evans
C.Matthews

N.Perry J.Whitehead

ا≒ٰی

GREEN BAY DEFENSIVE STATISTICS (off

J. Williams B. Hundley A. Ripkowski T. Davis Total

3.1 6.0 4.0 3.3

12 4 4 12 12

-000-**ដ**

Total

24

121

RUSHING L.Bell B.Roethlisberger M.Bryant

4.8 8.3 1.0 5.0

ล_ันน

o ooo**i**

PITTSBURGH (AP) — Brett Hundley wanted this one for his teammates.

The embattled Green Bay quarterback, filling in for the injured Aaron Rodgers, enjoyed a breakout performance in the national spotlight, but Pittsburgh Steelers quarterback Ben Roethlisberger and wide receiver Antonio Brown ruined Hundley's moment.

Roethlisberger and Brown guided the Steelers to a four-play, 35-yard drive in 17 seconds, leading to Chris Boswell's 53-yard field goal as time expired that gave the Steelers a 31-28 victory over the Packers on Sunday night.

Hundley ended 17 of 26 for 245 yards with three touchdown passes and zero interceptions. A week earlier, Hundley threw three interceptions without a touchdown in a 23-0 loss against Baltimore, the Packers' first home shutout defeat in 11 years.

Sunday's start showed growth as Hundley tossed two TDs in the first quarter alone. He had two touchdown passes and seven interceptions.

M.Daniels T. T. Sek QBH FE FR Int PD M. Fackrell T. Sek QBH FE FR Int PD M.Daniels T. T. Sek QBH FE FR Int PD M.Daniels T. T. T. Sek QBH FE FR Int PD M.Daniels T. T. T. Sek QBH FE FR Int PD M.Daniels T. T. Sek QBH FE FR Int PD M.Daniels T. T. Sek QBH FE FR Int PD M.Daniels T. T. T. Sek QBH FE FR Int PD M.Daniels T. T. T. Sek QBH FE FR Int PD M.Daniels T. T. T. Sek QBH FE FR Int PD M.Daniels T. T. T. T. Sek QBH FE FR Int PD M.Daniels T. T. T. T. T. T. T. T	VisiTuR: Green Bay Packers 14.0 0 28	y 57WL FIELD GOALS (made () & missed) (53) (53)	7 B.Hundley FS 21 H.Clinton-Dix WR 10 M.Bryant RCB 25 A.Burns EEN BAY SUBSTITUTIONS — K 2 M.Crosby, P 8 J.Yogel, WR 11 T.Davis, CB 20 K.Hing. FB 22 A.Ripkowski, S 25 M.Evans, S 27 J.Jones, P 28 J.Hawkins, S 35 J.Whitehead, FB 40 J.Kerridge, CB 41 L.Fipkins, LB 45 V.Biegel, LB 48 J.Thomas, LB 55 A.Brooks, LS 61 B.Goode, T 74 J.Hawkins, CB 20 K.J. A. Law 12 R. Rodgers, WR 83 J.Janis, DT 90 M.Adams, DID NOT PLAY — 08 6 J.Zalahan, RB 32 D. Mays, G 644 J.McCray, B8 C.Odom, INACTIVES — RB 33 A.Jones, CB 44 D.Brown, LB 52 C.Matthews, G 62 L.Patrick, G/T 77 A.Pankey, RB 88 T.Montgomery, DT Clark.	J.Evans ILB 47 J.Ryan RG 66 D.BeCastro RILB 98 V.Williams J.McCray ILB 50 B.Martinez RT 74 C.Hubbard ROLB 90 T.Watt L.Kendricks ROLB 51 K.Fackrell TE 81 J.James LCB 24 C.Sensabaugh R.Cobb LCB 31 D.House RB 26 L.Bell DB 31 M.Hilton D.Adams RCB 23 D.Randall FB 45 R.Nix FS 23 M.Mitchell J.Williams SS 42 M.Burnett 0B 7 B.Roethlisberger SS 28 S.Davis	Offense Defense Defense Defense 87 J.Nelson DE 94 D.Lowry WR 84 A.Brown LDE 97 C.Heyward 69 D.Bakhtiari NT 91 Q.Dial LT 78 A.Villanueva RDE 91 S.Tuitt 65 L.Taylor DT 76 M.Daniels LG 73 R.Foster LOLB 48 B.Dupree 63 C.Linisley LOLB 53 N.Perrry C 53 M.Pouncey LILB 50 R.Shazier	OFFICIALS — Referee: Ed Hochuli (85); Umpire: Shawn Smith (14); Down Judge: Greg Bradley (98); Line Judge: Rusty Baynes (59); Field Judge: Dale Shaw (104); Side Judge: Alex Kemp (55); Back Judge: Scott Helverson (93); Replay Official: Tom Sifferman STARTING LINEUPS Pittsburgh Steelers T	Hundley and the Packers are taced with a similar situation this season, now at 5-6 overall. Pittsburgh (9-2) won its sixth straight with Reethilsberger who threw for 351 yards with four touchdowns and two interceptions. Brown finished with 10 receptions for 169 yards and two touchdowns. Le Veon Bell ran for 95 yards and added another 88 yards receiving but also had a fumble that stalled a drive early in the fourth quarter. The Steelers outgained Green Bay, 462-307, and had the ball for nearly 34 minutes.	x from the Pittsburgh 12, which led to Williams' 39 yards in the last three weeks and six scores e last two. The Packers, who defeated Pittsburgh reeling off eight straight wins to reach the NFC	
Total Rushing Plays	15 6 8 8 10 10 10 10 10 10 10 10 10 10	- 1	Own Ope Out FUMBLES FumLost Rec Yds TD FF Rec Yds TDBds M.Burnett 0 0 0 1 0 0 0 B.Martinez 0 0 0 0 1 0 0 0 Total 0 0 0 0 1 1 0 0 0	23 23 23	PUNT RETURNS NO YDS AVG FC LG TD T.Davis 0 0 0 2 0 0 (downed) 1 0 0 0 0 0 0 Returns 0 0 0 0 2 0 0	NO YDS AVG NET TB IN20 I 5 241 48.2 46.4 0 0 5 241 48.2 46.4 0 0	RCEPTIONS NO YDS AVG LG T	PASS RECEIVING NO YDS AVG LG TD D.Adams 5 82 16.4 51 1 J. Milliams 4 69 17.3 54 1 J. Williams 4 58 14.5 39t 1 J. Nelson 1 25 25 0 R. Robbin 1 25 25 0	PASSING ATT CMP VDS SKYD TD LG IN RT B.Hundley 26 17 245 4/18 3 55t 0 134.3 Total 26 17 245 4/18 3 55t 0 134.3
Hushing	##\$)3 3-59 2-3	Visitor Home	Own Opp Out FUMBLES FumLost Rec Yds TD FF Rec Yds TDBds LBell 1 1 0 0 0 0 0 0 0 0 Total 1 1 0 0 0 0 0 0 0 0	AVG FC LG 29.0 0 38 29.0 0 38 29.0 0 38	PUNT RETURNS NO ADS AVG ABrown AVG 2 FC 4 LG 7 TD 0 Returns 3 9 3.0 2 7 0	Punting NO YDS AVG NET TB IN20 LG JBerry 3 97 32.3 32.3 0 3 36 Total 3 97 32.3 32.3 0 3 36	NO YDS AVG	PASS RECEIVING NO VDS AVG LG TD LBell 12 88 7.3 1.5 0.0 ABrown 4 40 10.0 171 0.1 LBell 12 88 7.3 1.5 0.0 2.0 M.Bryant 4 40 10.0 171 1.1 LJannes 3 22 10.7 17 0.1 K.Gogers 3 21 7.0 11 0.1 K.Golfmible 3 3 351 10.6 39 4 1 1.0 11 1	PASSING ATT CMP YDS SK/YD TD LG IN RT B.Roethlisberger 45 33 351 1/10 4 39 2 106.8 Total 45 33 351 1/10 4 39 2 106.8

GREEN BAY, Wis. (AP) — Dean Lowry estimates that he could run a 40-yard dash in 4.8 seconds. Watching him rumble down the field on a 62-yard fumble return for a touchdown might have felt like an eternity to fans at Lambeau Field.

Lowry's score highlighted a solid effort for the Packers' defense, and Green Bay's offense relied on the running game to beat the Tampa Bay Buccaneers, 26-20, in overtime on Sunday. The game ended on the opening possession of overtime with Aaron Jones' 20-yard scoring run on his only carry.

was making a Lambeau leap. Lowry snatched the ball out of the air following a strip-sack of Jameis Winston by Kenny Clark. Seconds later, the 6-foot-6, 296-pound lineman

couple weeks.

Green Bay spoiled the return of Winston to the Buccaneers (4-8), whose playoff hopes are just about done. The Packers (6-6) got seven sacks along with a deflected punt by Kyler Fackrell and kept their playoff hopes alive. They still trail NFC North-leading Minnesota by four games, but there is renewed optimism with the possibility of quarterback Aaron Rodgers returning from a collarbone injury in a

The Packers had just 84 yards passing but wore down the Buccaneers on the ground. Rodgers' replacement, Brett Hundley, had runs of 18 and 7 yards on the game-winning drive in overtime. If Green Bay can keep running the ball effectively, it may be able to stay in the playoff race until Rodgers returns to spice up the offense.

Hundley finished 13 of 22 for 84 yards, adding seven carries for 66 yards. Jamaal Williams ran for 113 yards and a touchdown on 21 carries. Winston finished 21 of 32 for 270 yards and two touchdowns, including an 11-yard scoring pass to tight end Cameron Brate for a 20-17 lead with 6:02 left. But Winston had detenders in his face all day, Peyton Bather rushed for 102 yards on 23 carries.

The Buccaneers had one last shot in regulation after Mason Crosby kicked a 22-yard field goal to tie the game at 20 with 2:01 left. But Winston's

20-yard pass to Charles Sims was negated by an Illegal-block penalty on Evan Smith that pushed the offense back to first-and-20 from its own 10. Tampa puntled three plays later and never got the ball back.

The Packers believe they need to win their last four games to have a shot at the postseason. They face the winless Cleveland Browns next week, and with a win, Rodgers could return to a 7-6 team the following week at Carolina. Rodgers returned to practice on Saturday for the first time since

getting hurt on Oct. 15 at Minnesota.

OFFICIALS — Referee: Terry McAulay (77); Umpire: Steven Woods (54); Down Judge: Jerry Bergman (91); Line Judge: Tom Stephan (68); Field Judge: Michael Banks (72); Side Judge: Jonah Monroe (120); Back Judge: Rich Martinez (39); Replay Official: Earnie Frantz

STARTING LINEUPS

Green

Bay Packers

Tampa Bay Buccaneers

O YDS AVG FC LG 3 12 4.0 0 10 1 0 0.0 0 10 3 12 4.0 0 10 1 0 0.0 0 10 1 20 20.0 0 20 1 20 20.0 0 20 1 20 20.0 0 20 1 20 20.0 0 20 1 20 20.0 0 20 1 20 20.0 0 20 1 20 20.0 0 20 1 20 20.0 0 20 1 20 20.0 0 0 10 1 2 -7 0 0 0 0	FUMBLES Fum Lost Rec Yds KClark 0 0 0 0 D.Lowny 0 0 0 0 FGs - PATs had blocked Net Punting Average TOTAL RETURN YARDS (not inc. No. and Yards Punt Returns No. and Yards linterception Returns No. and Yards Interception Returns No. and Yards Interception Returns FUMBLES Number and Yards FUMBLES Number and Lost TOUCHDOWNS Rushing Passing Passing Passing FIRID GOALS Made-Attempts Kicking Made-Attempts FIELD GOALS Made-Attempts FIELD GOALTO-GO EFFICIENCY SAFETIES FINAL SCORE TIME OF POSSESSION	Home Packers Packers 16 10 5-12-42% 0-0-0% 276 53 52 199 29 69 29 69 29 77 77 2-7 84 22-13-1 32 5-5-3	010100000000000000000000000000000000000	Bucc:	INS ING	Rushing Penasing Rath-Down Rather I Bushing Plate Rather Arabs Rather sale gain per large S Number		OI IX OI IX OI OI OI OI OI OI OI OI OI OI O	(37) (22) 4 10 3 3 Vis 10 10 10 10 10 10 10 10 10 10 10 10 10	39 M.Clark, DT 9 10 10 10 10 10 10 10 10 10 1	siby 2 2. 5:08) 7:02) 3. 14 5:08) 7:02) 3. 17 2. 17 4. 10 10 10 10 10 10 10 10 10 10	FIELD GOALS (made () & missed)	FIELD GOALS (made () & miss (36) (30) M.C.	pition (Extra 	(36) (30) (36) (30) (36) (30) Bluccaneers Play Descrip Control Bay VI. M. Charles 28 yv. I. M. Charles 28 yv. I. M. Charles 29 yv. I. M. Charles 20 yv. II. M. Charles 20 yv.	(36) (30) Tampa Bay Buccaneers Green Bay Packers I Time Play Desi 9:52 C. Brate 2:3 2:30 L. Williams 4:17 D.Lowry 6:3 2:01 M.Crosby 5 5:59 A.Jones 20 6:6 6 12 0 6:6 4 0 10 0 9:7 1 1 0 11 6:6 4 0 10 0 9:7 1 1 0 11 6:6 4 0 10 0 9:7 1 1 0 11 6:7 1 80 6:7	P. Murray P. Murray VISITOR: HOME: Team Subscaneers Packers Packers Buccaneers Buccaneers Buccaneers Buccaneers Buccaneers Buccaneers Buccaneers 4 Packers Packers Packers Packers Packers Packers Packers Packers Packers Buccaneers 4 Buccaneers 4 Buccaneers 5 Buccaneers 5 Buccaneers 5 Buccaneers 7 Buccaneers 8 Buccaneers 9 Buccaneers 9 Buccaneers 9 Light Packers
Defense Offense Offense Defense Pofense Pofense <t< th=""><th>FUMBLES K.Clark</th><th>0 0</th><th></th><th></th><th>0 0 -</th><th>On .</th><th></th><th>brooks, LS 6 QB 6 J.Callal , LB 98 C.Od</th><th>I, LB 55 A.B PLAY — (0 M.Adams</th><th>LB 51 K.Fackrel Dial. DID NOT 39 M.Clark, DT 9</th><th>J.Thomas, ks, DT 91 Q ankey, WR 8</th><th>5 V.Biegel, LB 48 TE 84 L.Kendricl trick, G/T 77 A.Pa</th><th>L.Pipkins, LB 4! WR 83 J.Janis, own, G 62 L.Pat</th><th>idge, CB 41 R.Rodgers, 1 CB 44 D.Bro</th><th>⁻B 40 J.Kern ison, TE 82 3 20 K.King,</th><th>ead, F G.All — CE</th><th>35 J.Whiteh ohn, WR 81 ACTIVES</th></t<>	FUMBLES K.Clark	0 0			0 0 -	On .		brooks, LS 6 QB 6 J.Callal , LB 98 C.Od	I, LB 55 A.B PLAY — (0 M.Adams	LB 51 K.Fackrel Dial. DID NOT 39 M.Clark, DT 9	J.Thomas, ks, DT 91 Q ankey, WR 8	5 V.Biegel, LB 48 TE 84 L.Kendricl trick, G/T 77 A.Pa	L.Pipkins, LB 4! WR 83 J.Janis, own, G 62 L.Pat	idge, CB 41 R.Rodgers, 1 CB 44 D.Bro	⁻ B 40 J.Kern ison, TE 82 3 20 K.King,	ead, F G.All — CE	35 J.Whiteh ohn, WR 81 ACTIVES
Composition Defense Offense Defense Power Offense Power Offense Power Offense Offense Defense Offense		₫			ost Rec Yd		/s,	RB 32 D.Ma	J.Hawkins,	7 J.Jones, CB 28	Evans, S 27	T.Davis, S 25 M.	J.Vogel, WR 11	Crosby, P 8	— K 2 M.	BSTITUTIONS	13
Flance Defense Offense Offense Defense Offense Polense Offense Polense Offense Polense Offense Polense Offense Offense <th< th=""><th>Total</th><th></th><th>용</th><th>0</th><th>Own</th><th></th><th></th><th></th><th></th><th>Iliams pkowski</th><th></th><th>FB RB</th><th></th><th>.Conte .Evans</th><th>21</th><th>Š</th><th></th></th<>	Total		용	0	Own					Iliams pkowski		FB RB		.Conte .Evans	21	Š	
Februse Defense Offense Defense Polense Polense <t< td=""><th>(t'back) Returns</th><td>00</td><td>200</td><td>20.0</td><td>200</td><td>rns 1</td><td>(t'bac Retur</td><td></td><td></td><td></td><td></td><td>S B WR</td><td></td><td>Smith Grimes</td><td>29 24</td><td></td><td></td></t<>	(t'back) Returns	00	200	20.0	200	rns 1	(t'bac Retur					S B WR		Smith Grimes	29 24		
Februse Defense Offense Defense Pown	KICK RETURNS T Davis	رو د د	26 26	AVG FC	~		_		55 S			N _B R⊺		.David	в 5 2 5 3 6		
Offense Defense Defense Defense Image: Control of the control of	Demilie	c		5					47 47	V		RG C		.Alexander	58 58	nile	
Offense Defense Defense Defense Offense Defense Offense Offens	J.Whitehead	000		0.00		1)				ylor		.e.		.Baker	98	:	
Defense Offense Defense	PUNT RETURNS	∍ ∄	_	AVG FC	≾	URNS	P P C N	D.Lowry K.Clark		llson khtiari	87 J.Ne	Į ₩R		.Russell	o 95	_	11 D.Jac
	-	1	•				0.00	efense		ense	0#	i		, 6 6	Defer		Offense

Home	" I	Visitor	Bu						Home	, l	Visitor	Bucc					
1 0	62 1	0 7 7	000	000	0 0 0 0 0 0 0	0 0		K.Clark D.Lowry	0	0	0	0 0	-9	0	1 0		E.Smith
Out		Opp		Š.	et Own	<u> </u>			0	0	0	0 0	-7	2	2		J.Winston
									₽	Yds 1	FF Rec	T T		t Rec	FumLost Rec Yds		FUMBLES Bds
0 0	0 0	0 0	0	2 -16	1 2	ω		Total			Opp			Own			0
6 000	ಜ ್ಣ	000 6	AVG 30.3 0.0 30.3		YDS 121 0 121	8 4 4 4 4	TURNS	KICK RETURNS T.Davis (t'back) Returns	000 T	20 20 20 20	000 7	م 6666	AVG 20.0 0.0 20.0	YDS 20 0 20 20	N 0-4-	URNS	KICK RETURNS J.Rodgers (t'back) Returns
ooo d	င်ရ 2	ωοω π	AVG 2.0 0.0 1.0		YDS 2 0 2	244 0	ETURNS	PUNT RETURNS T.Davis J.Whitehead Returns	5 000	10 1 ៤	0000		AVG 4.0 0.0 4.0	YDS 12 0 12	ω_ω δ	SNAO.	PUNT RETURNS NO A.Humphries 3 (downed) 1 Returns 3
၂ 57 57	0 0 0	3 3 T	NET 42.3 42.3	AVG 45.3 45.3	7 DS	8 0 4 4		PUNTING J.Vogel Total	52 52	IN20 2 2	0 0 0	34.8 34.8	AVG 35.2 35.2	YDS A 176 3 176 3	55 N	7	PUNTING B.Anger Total
0	0	0.0		0	0			Total	0	15	.0	15.0	15	_			Total
4	LG	AVG		YDS	NO	==	EPTIONS	INTERCEPTIONS	6	15 ៤	୍ଦ ଦ	AVG 15.0	YDS	¬0		SNOITe	INTERCEPTIONS J.Evans
0	14	6.5		84	13			Total	N0000	311177	00000	1111111	24 17 13 11 270	211121			C.Godwin O.Howard A.Cross A.Auclair Total
6 00000	12 12 12 12 12	3.4 10.5 5.0 11.0 4.0		YDS 17 42 10 11 44	0 0 0 0 0 0	D	S	J.Nelson J.Nelson D.Adams J.Williams L.Kendricks R.Rodgers	0000000	34 12 28t 28t 17	ວິດ ເກີດເລີດ ເລື່ອ	AVG 10.3 19.5 17.5 12.0	YDS 41 33 35 35	S 440000		» EIVING	PASS RECEIVING P.Barber A.Humphries C.Brate C.Siras III M.Evans D.Jackson
RT 48.3 48.3	Ξ	10 LG 0 14 0 14	SK/YD 1 2/7 2/7	YDS SK 84 84	CMP YE	ATT CI 22 22		PASSING B.Hundley Total	IN 0 112.8 0 112.8		3 282	22 3	S SKYD	WP YDS 21 270 21 270	ATT CMP 32 21 32 21 32 21	Þ.	PASSING J.Winston Total
2	25	6.9		199	29			Total	000	19	7.00	244	165	35 - 0			B.Wilson Total
-0- T	25 18 20t	AVG 5.4 9.4 20.0	οσω σ	YDS 113 66 20	21 7		Ω	RUSHING J.Williams B.Hundley A.Jones	.T	。 វិ វិ	2 4.4.8.3.8.2.6.3.6.3.6.3.6.3.4.4	AVG 4.4 3.6 3.6	102 102 18	35 S S S S S S S S S S S S S S S S S S S	Þ		RUSHING P.Barber J.Rodgers J.Winston
			ckers	av Pa	Green Bav Packers	อ					,,	aneers	Bucc	lampa Bav Buccaneers	Tamp		

Visitor	Home	Visitor	Home
Buccaneers	Packers	Buccaneers	Packers
DTAL FIRST DOWNS	16	: FGs - PATs had blocked	0-0
By Rushing	10	Net Punting Average34.8	42.3
By Passing	5	TOTAL RETURN YARDS (not inc. kickoffs)27	2
By Penalty	_	No. and Yards Punt Returns	2-2
HIRD-DOWN EFFICIENCY 9-16-56%	5-12-42%	No. and Yards Kickoff Returns	4-121
DURTH-DOWN EFFICIENCY0-0-0%	0-0-0%	No. and Yards Interception Returns	0-0
DTAL NET YARDS	276	PENALTIES Number and Yards 8-74	7-47
Total Offensive Plays74		FUMBLES Number and Lost	0-0
play		TOUCHDOWNS 2	ω
ET YARDS RUSHING	199	Rushing0	2
Total Rushing Plays	29	: Passing 2	0
g play		Fumbles0	_
Tackles for a loss-number and yards 0-0		EXTRA POINTS Made-Attempts	2-2
ET YARDS PASSING		: Kicking Made-Attempts2-2	2-2
Times thrown - yards lost att. to pass		FIELD GOALS Made-Attempts2-2	2-2
Gross yards passing 270	84	: RED-ZONE EFFICIENCY 1-3-33%	1-3-33%
	2	GOAL-TO-GO EFFICIENCY1-2-50% 1-1-100%	1-1-100%
Average gain per pass play	3.2	SAFETIES	0
CKOFFS Number-In EZ-Touchbacks 6-2-2		: FINAL SCORE 20	26
JNTS Number and Average5-35.2	4-45.3	TIME OF POSSESSION	26:44
Had Rincked 0	0	•	

CLEVELAND (AP) — Brett Hundley threw a 25-yard touchdown pass to Davante Adams in overtime as the Packers (7-6) rallied from a two-touchdown deficit in the fourth quarter for a 27-21 win on Sunday over the winless and luckless Geveland Browns.

Hundley pulled out his third win — and second straight in OT — since replacing Aaron Hodgers after breaking his collarbone in October.

On third-and-6 in overtime, Hundley threw a short pass to Adams, who spun out of Myles Garrett's arms and went in untouched with 5:05
left as the Packers set the stage for Rodgers' return. He returned to practice this week, and as long as he's cleared by Green Bay's medical ff, Rodgers will be back on the field next Sunday when the Packers play Carolina. It was another devastating loss for the Browns (0-13), who made several critical mistakes late in regulation before DeShone Kizer's poor

decision on his final throw.

Kizer was rolling to his left and tried to throw across his body to Rashard Higgins when his arm was hit by linebacker Clay Matthews.

Down 21-14 heading into the fourth quarter, the Packers, who beat Tampa Bay last week in overtime, rallied on Hundley's 1-yard TD pass to Adams with 17 seconds left in regulation.

their opening possession.

OFFICIALS — Referee: Bill Vinovich (52); Umpire: Bruce Stritesky (102); Down Judge: Sarah Thomas (53); Line Judge: Mark Perlman (78); Field Judge: Jon Lucivansky (89); Side Judge: Gary Cavaletto (60); Back Judge: Greg Meyer (78); Replay Official: Louis Nazzaro

K	1	7
ŀ	_	ã
b	h	ċ
	-	_
ŀ		Ų
Ŀ	-	١
С		
ŀ	9	
15	G)
c		
Ŀ		
ŀ		,
Ŀ	_	
Ŀ	L	u
٩		
ľ	τ	3
k	ì	ñ
•	•	•

	Green Bay Packers	/ Packers	s				Clevel	Cieveland Browns	ns		וטומו
	Offense		Defense	ense			Offense		Ď	Defense	
₩R	87 J.Nelson	문	94	94 D.Lowry	₩R	12	J.Gordon	묘	95	95 M.Garrett	PUNT RI
5	69 D.Bakhtiari	N	97	K.Clark	5	66	S.Drango	믜	93	T.Coley	T.Davis
LG	65 L.Taylor	DT	76	M.Daniels	LG	75	J.Bitonio	믜	65	L.0gunjobi	(downed)
C	63 C.Linsley	LOLB	55	A.Brooks	C	62	J.Tretter	묘	94	C.Nassib	netulis
RG	73 J.Evans	Ш	47	J.Ryan	RG	70	K.Zeitler	WILL	58	`	
꼭	78 J.Spriggs	LB	50	B.Martinez	RT	72	S.Coleman	<u>≤</u>	53	_	KICK R
귬	84 L.Kendricks	ROLB	52	C.Matthews	류	86	R.Telfer	SAM	52	J.Burgess Jr.	(+'hack)
₩R	18 R.Cobb	LCB	23	D.Randall	₩R	19	C.Coleman	CB	30	J.McCourty	Returns
₩R	17 D.Adams	RCB	<u> </u>	D.House	QB	7	D.Kizer	СВ	2	J.Taylor	
QB	7 B.Hundley	SS	42	M.Burnett	RB	34	I.Crowell	S	43	K.Nacua	
æ	30 J.Williams	FS	21	21 H.Clinton-Dix	В	40	D.Vitale	S	26	D.Kindred	
GREI J.Haw K.Fack	EN BAY SUBSTITUT kins, RB 33 A.Jones, S. krell, LS 61 B.Goode, G.I. LCallahan, G.62 L.Patric	IONS — 35 J.White 64 J.McCr	K2 ehead ay, V	GREEN BAY SUBSTITUTIONS — K 2 M.Crosby, P 8 J.Vogel, WR 11 T.Davis, FB 22 A.Ripkowski, S 25 M.Evans, S 27 J.Jones, CB 28 J.Hawkins, RB 33 A.Jones, S 35 J.Whitehead, FB 40 J.Kerridge, CB 41 L.Ppkins, CB 44 D.Brown, LB 45 V.Begel, LB 48 J.Thomas, LB 51 J.Hawkins, RB 33 A.Jones, S 35 J.Whitehead, FB 40 J.Kerridge, CB 41 L.Ppkins, CB 34 D.Borove, LB 45 V.Begel, LB 48 J.Thomas, LB 51 L.Ppkins, CB 45 J.Ppkins, CB 45 J.Ppkins, CB 46 J.Tpkins, CB 47 J.Ppkins, CB 48 J.Tpkins, CB 47 J.Ppkins, CB 48 J.Tpkins, CB	s, FB 22 A.I 3B 44 D.Br 3 83 J.Jani n I B 53 N	Repri	wski, S 25 M.Eva LB 45 V.Biegel, L 190 M.Adams, DT V. T 74 II.John	ns, S 27 J., B 48 J.Tho 91 Q.Dial. 77 77 A Par	Jone mas, DID	s, CB 28 , LB 51 , NOT PLAY — WR 89 M Clark	Total
R6 81	LB 98 C.Udom.										

FIELD GOALS (made () & missed)

M.Daniels M.Daniels B.Martinez J.Ryan M.Burnett K.Clark D.Lowry C.Matthews K.Fackrell		Team Packers Browns Browns Browns Browns Packers Packers	VISITOR: HOME:
744468000		Ott Time 1 8:50 1 4:45 2 5:12 2 5:29 4 12:50 4 0:17 5 5:05	Green Bay Packers Cleveland Browns
-202330		O 100	Bay
0-00000	₽Ē	J.W. J.Go D.Jo C.Co J.W. D.Ao D.Ao	oacke rown
ννο4444	√ Hi	Play Descr J.Williams 30 J.Gordon 18 J.Gordon J. D.Johnson J. C.Coleman 2 J.Williams 1 D.Adams 1 y D.Adams 25	SZ
1-0-0-0-0-0-0-0-0-0-0-0-0-0-0-0-0-0-0-0	GR GR	< a< > . < O=.	
0 \omega 0 0 0 0 0 - 0		yd. padd. padd. padd. padd. ruid. pasd. pa	
00000000	> ∏ B	ass frass from the strong terms of the strong	
00000000	∍⊞ 【	tra I	
22222222	量量	aription (Extra Point) (Drive 30 yd. pass from B.Hundley (M.1 8 yd. pass from D. Kizer (Z.Gorz.) 11. 7 yd. pass from D. Kizer (Z.Gorz.) 2 yd. pass from D. Kizer (Z.Gorz.) 1 yd. run (M. Crosby kick) (13-7; yd. pass from B.Hundley (M. Cro 5 yd. pass from B.Hundley (6-44)	
00001000	. <u>P</u>	(Z.G. (Z.G. (Z.G. (Z.G. (Z.G. (Z.G. (Z.G. (Z.G. (M. (M.	
J. Handali V. Biegel J. Hawkins D. House M. Adams A. Brooks J. Jones J. Whitehead Totals	STICS	Info) Crosby kick) (11-72 Crosby kick) (7-84, 4: allez kick) (7-85, 4: alez kick) (9-88, 4: 5, 4:59)	771
45 2 2 2 2 2	Official	1, 6:10) 05) 0, 6:58) 31)	7012
1 0 0 0 0 0 1 4	≟ A		
	- Þ		70 3
59 2 2 2 3			
2-5	SC K		14 0
00000004	Ş BH BBH BBH BHBH BHBH BHBH BHBH BHBH B	Visitor 7 7 7 7 7 7 7 7 14 4 21 27 27 27	4 140
• 0 0 0 0 0 0 0	> ₩	Visitor 7 7 7 7 7 7 7 7 7 7 7 7 7 7 7 7 7 7 7	1-
• 0000000	· H	isitor 7 7 7 14 21 27	00
2-2-2-1-0		Home 0 14 21 21 21 21 21	Ħ
7000000	B	7 0 14 7 7 14 21 21 21 21 21 21 21 21 21 21 21 21 21)tal 27 21
7	7		_
Tac NET Tin Gra Gra PASS Av KICK	NET To	TOT JE BY	707

00	00	00	00	0 0	<u> </u>	Total	0	0	0 0	0 0	0 0	0	Total
Out		FF Rec	4	Own	FumLo	FUMBLES	Out TD Bds	Yds	Opp FF Rec	Yds TD	Own FumLost Rec	FumL	FUMBLES
ਰ	160 160 160	0000 F	AVG 12.0 0.0 12.0	YDS 24 0 24 24	NS NO	KICK RETURNS M.Dayes (t'back) Returns	TD	LG 26 26 26	000 0	AVG 25.0 0.0 25.0 25.0	YDS 75 0 75 75	%S NO	KICK RETURNS T.Davis (t'back) Returns
0000 TD	ა ი ი ა ნ	-0-C	AVG 2.5 0.0 2.5	YDS	NS NO 2 1 2 2 1 2 1 2 1 2 1 2 1 2 1 2 1 2 1 2	PUNT RETURNS D.Johnson Jr. (t'back) Returns	E000	65 65	, , , , , , , , , , , , , , , , , , ,	AVG 31.5 0.0 31.5	YDS 63 63	RNS NO	PUNT RETURNS T.Davis (downed) Returns
56 56	Ν20 ω ω	5.5 TB	AVG NET 52.3 36.5 52.3 36.5	YDS A 209 5	8 0 4 4	PUNTING B.Colquitt Total	555 6	N20	NET TB 41.5 1 41.5 1	AVG N 47.8 4 47.8 4	YDS A	N 0 4 4	PUNTING J.Vogel Total
0 T D	0 د ه	AVG	0 YDS /	o 8	SNS	INTERCEPTIONS Total	J	وم م	AVG 2.0 0.0 1.0	YDS 2 0 2	2110	SNO	INTERCEPTIONS H.Clinton-Dix J.Jones Total
ωοσ	38-0	1.0	214	20		D.Vitale Total	ω	30t	7.6	265	35		Total
,,,,,,,,,,,,,,,,,,,,,,,,,,,,,,,,,,,,,,	20 18 38 17 7	12.4 23.0 23.0 12.0	YDS / 62 / 10 69 12 12 12 12 12 12 12 12 12 12 12 12 12	N 0024∞00-1	'ING	C.Coleman D.Johnson Jr. J.Gordon I.Crowell S.DeValve R. Nieffer	000-02 T	25t 16 30t 12 9	8.4 4.9 9.9 5.3	YDS 84 39 69 33 29	0 0 0 0 0 0 0 0 0 0 0 0 0 0 0 0 0 0 0	VING	PASS RECEIVING D.Adams R.Cobb J.Williams J.Nelson G.Allison L.Kendricks
RT 99.4 99.4	222	3 38 38 38	SK.YD 2/5 2/5	CMP YDS 20 214 20 214	ATT C	PASSING D.Kizer Total	111.2 111.2	00 Z	3 30t 3 30t	SK/YD	CMP YDS 35 265 35 265	ATT 0	PASSING B.Hundley Total
0	37	5.0	136	27		Total		19	3.1.5 3.1.5	85 -2	27		Total
000 T	LG 37 6	8 AVG 6.4 1.3 3.5	Cleveland Browns ATT YDS # 19 121 6 8 2 7	Heveland ATT 19 6 6 2	0	RUSHING I.Crowell D.Johnson Jr. D.Kizer	T	12 19 19	AVG 4.4 7.0	ke		0	RUSHING J.Williams B.Hundley J.Whitehead

	Visitor	Home	Visitor	itor	Home
P .	Packers	Browns	Packers		Browns
TOTAL FIRST DOWNS	24	17	FGs - PATs had blocked	0-0	0-0
By Rushing	7	ر ت	Net Punting Average	.41.5	36.5
By Passing	14	12	TOTAL RETURN YARDS (not inc. kickoffs)65	.65	σı
By Penalty	: : ω	0	No. and Yards Punt Returns	63	2-5
THIRD-DOWN EFFICIENCY 8-	. 8-16-50%	7-13-54%	No. and Yards Kickoff Returns	3-75	2-24
FOURTH-DOWN EFFICIENCY	2-3-67%	0-0-0%	No. and Yards Interception Returns	.2-2	0-0
TOTAL NET YARDS	341	345	PENALTIES Number and Yards 3-20	3-20	6-45
Total Offensive Plays	74	57	FUMBLES Number and Lost0-0	0-0	1-0
Average gain per offensive play	4.6	6.1	TOUCHDOWNS	: 4	ω
NET YARDS RUSHING	. 85	136	Rushing	:	0
Total Rushing Plays	27	27	Passing	: თ	ω
Average gain per rushing play	3.1	5.0	「S Made-Attempts	: -3-3	<u>ဒ</u> -
Tackles for a loss-number and yards	3-5	2-4	Kicking Made-Attempts	: :3-:3	<u>ဒ</u> ဒ
NET YARDS PASSING	256	209 :	FIELD GOALS Made-Attempts	.0-0	0-0
Times thrown - yards lost att. to pass	1-9	2-5	RED-ZONE EFFICIENCY 2-3-6	37% 3-	. 2-3-67% 3-3-100%
Gross yards passing 265	265	214 :	GOAL-TO-GO EFFICIENCY2-2-100% 2-2-100%	0% 2-	2-100%
PASS ATT-COMP-INT	. 46-35-0	28-20-2	SAFETIES		0
Average gain per pass play	5.4	7.0	FINAL SCORE	27	21
KICKOFFS Number-In EZ-Touchbacks5-3-3	. 5-3-3	4-2-1	TIME OF POSSESSION	3:17	28:38
PUNTS Number and Average 4-47.8	. 4-47.8	4-52.3			
Had Blocked	0	0			



17 Davante Adams, WR, 4th Year, Fresno State

- Posted career highs for receptions (75), receiving yards (997) and receiving TDs (12) last season, finishing tied for No. 2 in the NFL in TD catches behind teammate Jordy Nelson (14).
- Registered at least one TD catch in nine games last season, tied for No. 2 in the league behind Nelson (11), and recorded a career-high four 100-yard receiving games and a career-best 10 catches of 25-plus yards.
- Had 13 catches in Week 7 vs. Chicago and 12 receptions in Week 8 at Atlanta last season, becoming the first player in team history to register 12-plus catches in back-to-back games.
- Posted 163 receptions from 2014-16, the fourth most in franchise history by a player in his first three NFL seasons behind WRs Sterling Sharpe (212), Greg Jennings (178) and James Lofton (171).
- **2017 SEASON:** Has started all 13 games and leads the team with 69 catches for a team-high 828 yards (12.0 avg.) and nine TDs...Is tied for No. 2 in the league in TD catches and tied for No. 7 in the NFL in red-zone TD catches with five...Has posted seven-plus receptions five times this season, a team high and a career best...Joins Steelers WR Antonio Brown as the only players in the league with 65-plus catches and nine-plus receiving TDs both of the last two seasons.
- ▶Vs. Seattle (Sept. 10): Started and played 67 snaps, finishing with three receptions for 47 yards (15.7 avg.), with all three of his receptions picking up first downs...Late in the second quarter, came across the field to make a 21-yard reception near the sideline in front of S Kam Chancellor at the Seattle 46 to convert a third-and-17.
- ▶At Atlanta (Sept. 17): Started and played 71 of 76 snaps, pacing the team with eight catches for a team-high 99 yards (12.4 avg.) and a TD... Five of his eight receptions went for first downs...Early in the fourth quarter, beat CB Robert Alford down the left sideline for a 33-yard TD grab on fourth-and-7, clipping the pylon with his left foot as he kept both feet in bounds for the score...Later in the quarter, beat CB C.J. Goodwin on a slant for a 17-yard pickup to the Atlanta 1, setting up Rodgers' 1-yard TD pass to RB Ty Montgomery on the next play.
- ►Vs. Cincinnati (Sept. 24): Started and played 67 of 70 snaps, finishing with three receptions for 60 yards (20.0 avg.)...Early in the second quarter, got past CB William Jackson to make a catch near the sideline on a flea-flicker, eluding a tackle attempt by Jackson as he took it down the field for a 41-yard gain to the Cincinnati 34.
- ▶Vs. Chicago (Sept. 28): Started and played 40 snaps, catching two passes for 13 yards (6.5 avg.) and a TD before sustaining a concussion on a third-quarter reception when he took a helmet-to-helmet hit from LB Danny Trevathan, one that resulted in a one-game suspension for Trevathan...On the opening drive of the game, caught a quick pass from Rodgers and barreled through a tackle attempt by DB Marcus Cooper Sr. near the goal line for a 5-yard TD.
- ▶At Dallas (Oct. 8): Started and played 56 of 60 snaps, leading the team with seven receptions for 66 yards (9.4 avg.) and two TDs...Matched his career high with the two TD catches, his fourth game with two receiving TDs since 2016...Five of his seven catches on the afternoon picked up first downs...On Green Bay's opening drive, beat CB Anthony Brown with an inside fake before taking him up top to make a 10-yard TD grab in the corner of the end zone...On the final drive of the game, got the series started with a 14-yard back-shoulder catch against CB Jourdan Lewis near the sideline to the Green Bay 39...Capped the drive off with a game-winning 12-yard TD grab over Lewis on a back-shoulder throw from Rodgers with 11 seconds remaining.
- ▶ At Minnesota (Oct. 15): Started and played 65 of 66 snaps, posting five receptions for 54 yards (10.8 avg.) and a TD...It marked the first time in his career that he had caught a TD pass in three straight games...Early in the second quarter, made an inside move on LB Eric Kendricks and then found an opening behind LB Anthony Barr, getting open at the Minnesota 5 as QB Brett Hundley stepped up in the pocket to find him for the 14-yard TD, the first TD pass of Hundley's career.
- ►Vs. New Orleans (Oct. 22): Started and appeared on 48 of 55 plays, finishing with two catches for 12 yards (6.0 avg.).
- ▶Vs. Detroit (Nov. 6): Started and played 56 of 59 snaps, leading the

team with seven receptions for 53 yards (7.6 avg.).

- ►At Chicago (Nov. 12): Started and played 54 of 66 snaps, pacing the team with 90 receiving yards on five receptions (18.0 avg.)...With Green Bay holding a 16-13 lead midway through the fourth quarter, made a back-shoulder catch in the front of the end zone near the pylon for a 19-yard TD with CB Kyle Fuller covering him...After Chicago kicked a field goal to make it a one-score game, beat Fuller deep down the sideline to make a one-handed catch on a third-and-10 at the Chicago 23 for a 42-yard gain with just over two minutes remaining.
- ▶Vs. Baltimore (Nov. 19): Started and appeared on 64 of 67 snaps, leading the team with a season-high 126 yards on eight receptions (15.8 avg.)...Six of his receptions went for first downs, the second-best singlegame total of his career behind only eight first downs vs. Chicago in Week 7 last season...On Green Bay's third play from scrimmage, beat CB Brandon Carr down the right sideline and made a leaping catch at the Baltimore 10 for a 33-yard gain...Midway through the fourth quarter, made an outside move to free himself from CB Jimmy Smith and make a 25-yard grab near the sideline...It marked his fourth game on the season with seven-plus receptions, a career high.
- ►At Pittsburgh (Nov. 26): Started and played 48 of 55 snaps, leading the team with five receptions for 82 yards (16.4 avg.) and a TD...On the opening drive of the second half, ran a stutter-and-go route to beat CB Coty Sensabaugh down the sideline before eluding a tackle attempt in the middle of the field from S Mike Mitchell on his way to the end zone for a 55-yard TD...With the Packers trailing 28-21 late in the fourth quarter, made an 8-yard grab to the Pittsburgh 4 on fourth-and-6 that set up RB Jamaal Williams' 4-yard TD run on the next play to tie the game.
- ►Vs. Tampa Bay (Dec. 3): Started and appeared on 49 of 55 plays, leading the team with 42 receiving yards on four receptions (10.5 avg.)... It marked his fifth consecutive game with four-plus catches, the longest streak of his career and the longest by a Packer this season.
- ▶At Cleveland (Dec. 10): Started and played 64 of 76 snaps, pacing the team with a season-high 10 receptions for 84 yards (8.4 avg.) and two TDs...All of his receptions came in the second half/OT, the most by an NFL player in a game this season and the most by a Packer since STATS began recording it in 1991...It was his fourth career game with 10-plus catches, tied with Don Hutson for the third most in team history behind only Sterling Sharpe and Donald Driver (seven each)...It also marked his third consecutive season with at least one 10-catch game, one of only seven WRs in the league to do so from 2015-17...With the Packers trailing, 21-14, with 17 seconds remaining, made a back-shoulder 1-yard TD catch against CB Jason McCourty to send the game into overtime...On Green Bay's first possession in OT, made a catch over the middle on third-and-6, spinning away from Cleveland defenders to take it in for the 25-yard TD as the Packers won back-to-back OT games for the first time in team history... Posted his seventh consecutive road game with a TD reception, tied for the longest streak (Donald Driver, 2006-07) in franchise history and the longest in the NFL since Patriots WR Randy Moss in 2007 (eight games).

90 Montravius Adams, DT, Rookie, Auburn

- Earned first-team All-Southeastern Conference honors from *The Associated Press* as a senior in 2016 after recording 44 tackles (26 solo), 8½ tackles for a loss, 4½ sacks, a forced fumble, two fumble recoveries (one for a TD) and an interception.
- Was named second-team All-America by AP, the American Football Coaches Association and CBS Sports in 2016. Also was a semifinalist for the Rotary Lombardi Award.
- Earned third-team All-SEC honors from *AP* as a junior in 2015 after posting 44 tackles (16 solo), three tackles for a loss, two sacks and two forced fumbles.
- **2017 SEASON:** Has played in five games, seeing limited action on defense, and has posted four tackles (one solo) and a QB hit.
- ►Vs. Seattle (Sept. 10): Inactive (foot).
- ►At Atlanta (Sept. 17): Inactive (foot).
- ►Vs. Cincinnati (Sept. 24): Made his NFL debut, appearing on four plays on defense.

- ▶Vs. Chicago (Sept. 28): Inactive (healthy scratch).
- ►At Dallas (Oct. 8): Inactive (healthy scratch).
- ▶At Minnesota (Oct. 15): Inactive (healthy scratch).
- ▶Vs. New Orleans (Oct. 22): Inactive (healthy scratch).
- ►Vs. Detroit (Nov. 6): Played 18 snaps on defense and seven on special teams
- ►At Chicago (Nov. 12): Appeared on seven defensive plays and 10 on special teams...Registered two tackles (both assisted) and a QB hit.
- ▶Vs. Baltimore (Nov. 19): Inactive (healthy scratch).
- ►At Pittsburgh (Nov. 26): Played 15 snaps on defense and four on special teams and registered an assisted tackle on defense.
- ▶Vs. Tampa Bay (Dec. 3): Inactive (healthy scratch).
- ►At Cleveland (Dec. 10): Played three snaps on defense and posted a solo tackle.

81 Geronimo Allison, WR, 2nd Year, Illinois

- Played in 10 games with two starts as a rookie in 2016, posting 12 catches for 202 yards (16.8 avg.) and two TDs.
- Started as the third WR in Weeks 16-17 last season and registered eight receptions for 157 yards (19.6 avg.) and a TD in those two games, with all eight of his catches going for first downs.
- Of his 23 career receptions, 19 have picked up first downs (82.6 percent). **2017 SEASON:** Has played in 12 games, seeing time on offense and special teams, and has 15 receptions for 196 yards (13.1 avg.).
- ▶Vs. Seattle (Sept. 10): Was on reserve/suspended.
- ►At Atlanta (Sept. 17): Saw significant time in his season debut, appearing on 61 of 76 plays and posting three catches for 24 yards (8.0 avg.)...All three of his receptions went for first downs, giving him 11 consecutive catches resulting in first downs dating back to last season.
- ▶Vs. Cincinnati (Sept. 24): Led the team with a career-high 122 receiving yards on six catches (20.3 avg.), highlighted by his career-long 72-yard grab in overtime that set up K Mason Crosby's game-winning 27-yard FG...On Green Bay's opening drive of OT, got past CB Adam Jones down the sideline on third down, making the catch from QB Aaron Rodgers near the Cincinnati 45 and then making S George Iloka miss on a tackle attempt as he zig-zagged down the sideline to elude Jones for a 72-yard gain to the Cincinnati 7.
- ►Vs. Chicago (Sept. 28): Played 16 snaps, but did not have any receptions.
- ►At Dallas (Oct. 8): Appeared on 13 plays on offense and seven on special teams.
- ►At Minnesota (Oct. 15): Played seven snaps on offense and 11 on special teams...Registered a 7-yard reception.
- ▶Vs. New Orleans (Oct. 22): Appeared on five plays on offense and eight on special teams...Made a 14-yard reception over the middle late in the first half to convert a third-and-4.
- ►Vs. Detroit (Nov. 6): Played 17 snaps on offense and nine on special teams.
- ►At Chicago (Nov. 12): Appeared on 12 plays on offense and 15 on special teams.
- ►Vs. Baltimore (Nov. 19): Played eight snaps on offense and 13 on special teams.
- At Pittsburgh (Nov. 26): Appeared on eight plays on offense and 10 on special teams.
- ►Vs. Tampa Bay (Dec. 3): Played nine snaps on offense and 16 on special teams.
- ►At Cleveland (Dec. 10): Appeared on 19 plays and caught four passes for 29 yards (7.3 avg.).

69 David Bakhtiari, T, 5th Year, Colorado

- Was selected to his first career Pro Bowl in 2016, having initially been named a first alternate before being selected as an injury replacement for Eagles T Jason Peters.
- Earned second-team All-Pro honors from *The Associated Press* last season, the first Green Bay tackle to receive All-Pro recognition from *AP* since Forrest Gregg (first-team selection) in 1967.
- Started all 62 games he played in at left tackle for the Packers in his first four seasons in the league, the most on Green Bay's offensive line over

- that span (2013-16).
- In 2013, became the first rookie to start every game at LT for Green Bay since the league went to a 16-game schedule in 1978.
- **2017 SEASON:** Has started at LT in all nine games he has appeared in this season...Has helped the offense rank No. 3 in red-zone scoring (64.9 percent), tied for No. 5 in rushing TDs (13), tied for No. 6 in fewest give-aways (15) and tied for No. 6 in 10-play drives (25)...Part of an offense that has posted four 160-yard rushing games, tied for No. 6 in the NFL.
- ▶Vs. Seattle (Sept. 10): Started at LT and played all 82 snaps, helping the offense rack up 26 first downs, the top mark by the Packers in a season opener since 2002 (29 vs. Atlanta), and a 39:13 time of possession, the best mark by Green Bay since Week 7 last season vs. Chicago (39:36)... Helped protect QB Aaron Rodgers as he threw for 311 yards and a TD on 28-of-42 passing.
- ►At Atlanta (Sept. 17): Inactive due to a hamstring injury he sustained in the fourth quarter vs. Seattle in Week 1.
- ▶Vs. Cincinnati (Sept. 24): Inactive (hamstring).
- ▶Vs. Chicago (Sept. 28): Inactive (hamstring).
- ►At Dallas (Oct. 8): Inactive (hamstring).
- ►At Minnesota (Oct. 15): Returned to the starting lineup, playing 34 snaps at LT before departing the game (hamstring).
- ▶Vs. New Orleans (Oct. 22): Started at LT and played all 55 snaps, helping the offense register a season-high 181 rushing yards and a season-best two rushing TDs on 24 carries (7.5 avg.), highlighted by RB Aaron Jones' season-best 131 yards and a TD on 17 attempts (7.7 avg.).
- ▶Vs. Detroit (Nov. 6): Started at LT and played all 59 snaps, helping to protect QB Brett Hundley as he completed 26 of 38 passes for 245 yards.
- ▶At Chicago (Nov. 12): Started at LT and played all 66 snaps, helping the offense rush for 160 yards on 37 carries (4.3 avg.), the most rushing yards allowed by the Bears on the season...Blocked for Hundley as he completed 18 of 25 passes for 212 yards and a TD for a 110.8 passer rating.
- ►Vs. Baltimore (Nov. 19): Started at LT and played all 67 snaps.
- ▶ At Pittsburgh (Nov. 26): Started at LT and played all 55 snaps, helping to protect Hundley as he posted a career-high 134.3 passer rating by connecting on 17 of 26 passes for 245 yards and three TDs with no INTs.
- ▶Vs. Tampa Bay (Dec. 3): Started at LT and played all 55 snaps, helping the offense register a season-high 199 rushing yards and two TDs on 29 carries (6.9 avg.)...Blocked for rookie RB Jamaal Williams, who registered a career-high 113 yards and a TD on the ground on 21 attempts (5.4 avg.)...Also helped Hundley rush for a career-high 66 yards, the first time in franchise history (since 1933) that the Packers had a 100-yard rusher and a QB rush for 65-plus yards in the same game...Helped clear holes for the Packers to rush for 128 yards on 16 attempts (8.0 avg.) on first down.
- ►At Cleveland (Dec. 10): Started at LT and played all 76 snaps, helping protect Hundley as he was only sacked once on the afternoon and completed a career-high 35 of 46 passes (76.1 percent) for 265 yards and three TDs with no INTs for a 111.2 rating...Part of an offense that converted 8 of 10 third downs in the second half/overtime.

45 Vince Biegel, LB, Rookie, Wisconsin

- Matched a school record by playing in 54 games (40 starts) at Wisconsin, finishing No. 7 in school history with 21.5 career sacks and No. 10 with 39.5 tackles for a loss.
- Earned All-Big Ten honors from the coaches, media or both in each of his final three seasons.
- Was a part of the winningest senior class in school history, one that posted a 41-13 mark (.759), including a 26-7 record (.788) in Big Ten play and three consecutive bowl victories.
- **2017 SEASON:** Has played in six games, recording 10 tackles (six solo), including a tackle for a loss, a QB pressure and a QB hit on defense and four tackles on special teams...Was activated from reserve/physically unable to perform (foot) on Nov. 3.
- ▶Vs. Detroit (Nov. 6): Appeared on 19 plays on defense and 11 on special teams in his NFL debut...Posted three tackles (one solo) on defense and added a tackle on special teams.
- ►At Chicago (Nov. 12): Played six snaps on defense and 13 on special teams...Recorded a career-high two tackles on special teams.
- ▶Vs. Baltimore (Nov. 19): Appeared on 16 plays on defense and 11

on special teams...Posted a pair of solo tackles, including stop of RB Alex Collins for a 2-yard loss on a run near the sideline late in the fourth quarter.

- ►At Pittsburgh (Nov. 26): Played 22 snaps on defense and 12 on special teams...Recorded a solo tackle, a QB pressure and a QB hit.
- ▶Vs. Tampa Bay (Dec. 3): Appeared on 15 plays on special teams. ▶At Cleveland (Dec. 10): Played 15 snaps on defense and 16 on special teams...Registered two solo tackles on defense and a tackle on special teams.

29 Kentrell Brice, S, 2nd Year, Louisiana Tech

- Was one of five rookie free agents to make Green Bay's Week 1 roster and joined S Marwin Evans as the only rookie free agents to play in all 16 regular-season games and three postseason contests for the Packers in 2016.
- Appeared in all 16 games with one start in 2016, recording 15 tackles (all solo), a pass defensed and a fumble recovery.
- Ranked No. 4 on the team with eight special teams tackles during the regular season and No. 3 on the team with three tackles on special teams in the playoffs.
- **2017 SEASON:** Played in six games with three starts and registered 24 tackles (21 solo), an interception, four passes defensed and two QB pressures...Also posted two tackles on special teams...Was placed on injured reserve on Nov. 3.
- ►Vs. Seattle (Sept. 10): Appeared on 47 of 49 plays on defense, posting two tackles (both solo), a pass defensed and a QB pressure...Helped limit QB Russell Wilson to a 69.7 passer rating as he completed just 14 of 27 passes for 158 yards with no TDs...Also played 15 snaps on special teams and posted a tackle.
- ►At Atlanta (Sept. 17): Started at SS with S Morgan Burnett opening the game at ILB, but was limited to just 21 snaps after sustaining a groin injury in the second quarter...Posted four tackles (all solo).
- ▶Vs. Cincinnati (Sept. 24): Inactive (groin).
- ▶Vs. Chicago (Sept. 28): Appeared on 45 defensive plays and registered four tackles (three solo) and his first career interception...Late in the third quarter, picked off a QB Mike Glennon pass that sailed over the head of WR Deonte Thompson, making the INT at the Green Bay 47 and returning it 11 yards.
- ►At Dallas (Oct. 8): Played 28 snaps on defense and posted two tackles (both solo) and a pass defensed...Early in the fourth quarter, ran down the seam with TE Jason Witten and got his right hand in to break up a pass from QB Dak Prescott on third-and-8, forcing Dallas to settle for a field goal...Also posted a tackle on special teams, bringing down WR Ryan Switzer at the Green Bay 31 on a fourth-quarter kickoff return.
- ►At Minnesota (Oct. 15): Started at SS in place of an injured Burnett (hamstring), appearing on 75 of 77 plays and recording four tackles (three solo), a QB pressure and a pass defensed...Broke up a QB Case Keenum pass near the sideline that was intended for TE Kyle Rudolph in the first quarter.
- ▶Vs. New Orleans (Oct. 22): Started at SS for the second straight game in place of an injured Burnett, appearing on 73 of 76 plays... Registered a career-high eight tackles (seven solo).

55 Ahmad Brooks, LB, 11th Year, Virginia

- Was one of only five players in the NFL to register five-plus sacks each of the last eight seasons (2009-16). Was selected to the Pro Bowl in 2013 and was twice named second-team All-Pro by *The Associated Press* (2012-13).
- Registered 51.5 sacks as a member of the 49ers (2008-16), the second most by a linebacker in franchise history behind only Charles Haley (66.5).
- Played in 133 regular-season games with 99 starts from 2006-16, registering 493 tackles (345 solo), 53.5 sacks, 12 forced fumbles, three fumble recoveries, 30 passes defensed and three interceptions, one of which he returned for a touchdown.
- Originally entered the NFL with Cincinnati after being selected in the third round of the 2006 NFL Supplemental Draft by the Bengals.
- **2017 SEASON:** Has played in nine games with three starts and has registered 10 tackles (eight solo), 1.5 sacks, three tackles for a loss, two passes defensed, eight QB pressures and four QB hits.

- ►Vs. Seattle (Sept. 10): Appeared on six snaps on defense and one on special teams before sustaining a concussion in the second quarter that would sideline him for the remainder of the game.
- ►At Atlanta (Sept. 17): Inactive (concussion).
- ▶Vs. Cincinnati (Sept. 24): Started at LOLB with LB Nick Perry sidelined (hand)...Midway through the third quarter, blew by T Jake Fisher to bring down QB Andy Dalton for a 7-yard loss on third down, his first sack in a Green Bay uniform...Early in the fourth quarter, chased down Dalton and forced an intentional-grounding penalty on third down...Finished with two tackles (both solo), two QB pressures and two QB hits.
- ►Vs. Chicago (Sept. 28): Started at ROLB and played 37 snaps, finishing with a solo tackle and two QB pressures...Midway through the first quarter, shed a block from TE Adam Shaheen to wrap up RB Jordan Howard for a 4-yard loss on a run to the left.
- ►At Dallas (Oct. 8): Appeared on 23 plays on defense and posted two tackles (one solo), two QB pressures and a QB hit.
- ►At Minnesota (Oct. 15): Inactive (back).
- ▶Vs. New Orleans (Oct. 22): Inactive (back).
- ▶Vs. Detroit (Nov. 6): Inactive (back).
- ►At Chicago (Nov. 12): Returned to action after missing three games, appearing on 27 plays on defense and recording a pass defensed...Got a piece of QB Mitchell Trubisky's pass intended for WR Kendall Wright with less than a minute remaining in the game.
- ►Vs. Baltimore (Nov. 19): Played 26 snaps and registered three tackles (two solo), including two tackles for a loss...Early in the third quarter, came across the field to drill RB Alex Collins for a 3-yard loss on a run to the right side... Late in the third quarter, drove back LT James Hurst to get to QB Joe Flacco for a shared 6-yard sack with DE Dean Lowry.
- ►At Pittsburgh (Nov. 26): Appeared on 48 plays and recorded a solo tackle and a pass defensed...Midway through the third quarter, deflected a QB Ben Roethlisberger pass at the line with his left hand, a tip that went into the arms of a sliding LB Blake Martinez at the Pittsburgh 48.
- ►Vs. Tampa Bay (Dec. 3): Played 29 snaps and registered two QB pressures and a QB hit.
- ►At Cleveland (Dec. 10): Started at LOLB with Perry sidelined (shoulder), appearing on 33 snaps and recording one solo tackle.

44 Donatello Brown, CB, Rookie, Valdosta State

- Was originally signed by the Packers as an undrafted free agent on May 5.
- Earned first-team All-Gulf South Conference recognition as a senior in 2016 after recording a career-best two interceptions and six passes defensed.
- **2017 SEASON:** Has played in one game, seeing limited action on special teams...Dressed, but did not play in one contest and has been inactive for four games...Was signed by Green Bay to the active roster from the practice squad on Nov. 3...Spent the first eight weeks of the season on Green Bay's practice squad.
- ▶Vs. Detroit (Nov. 6): Inactive (healthy scratch).
- ▶At Chicago (Nov. 12): Inactive (healthy scratch).
- ►Vs. Baltimore (Nov. 19): Was on the 46-man gameday roster, but did not seen any action.
- ►At Pittsburgh (Nov. 26): Inactive (healthy scratch).
- ▶Vs. Tampa Bay (Dec. 3): Inactive (healthy scratch).
- ►At Cleveland (Dec. 10): Made his NFL debut, appearing on three plays on special teams.

75 Bryan Bulaga, T, 8th Year, Iowa

- Started a career-high 16 games at RT last season and helped the offense rank in the top 10 in the NFL in several categories, including points per game (No. 4, 27.0), yards per game (No. 8, 368.8) and first downs (No. 7, 349).
- Opened all 12 games he appeared in at RT in 2015, blocking for RBs Eddie Lacy (758) and James Starks (601), the first Green Bay duo since 1985 to both rush for 600-plus yards in the same season.
- Started 15 contests in 2014, helping the offense rank No. 1 in the league in scoring (30.4 ppg) and No. 9 in the NFL in sacks allowed with 30, the fewest given up by Green Bay in a season since '07.
- Opened the final 12 games of 2010 and the entire postseason at RT

after taking over for injured veteran Mark Tauscher (shoulder), the most regular-season starts by a Packers rookie tackle since Tauscher's 14 in 2000, and was named to the *Pro Football Weekly*/PFWA All-Rookie team. **2017 SEASON:** Started at RT in all five games he appeared in this season...Was placed on injured reserve (knee) on Nov. 18.

▶Vs. Seattle (Sept. 10): Inactive (ankle).

►At Atlanta (Sept. 17): Inactive (ankle).

▶Vs. Cincinnati (Sept. 24): Started and played 47 snaps before reinjuring his ankle and leaving the game in the fourth quarter...Protected QB Aaron Rodgers as he posted his franchise-record fifth consecutive 300-yard passing game with 313 yards and three TDs with one INT on 28-of-42 passing for a 102.6 passer rating.

▶Vs. Chicago (Sept. 28): Inactive (ankle).

►At Dallas (Oct. 8): Returned to the starting lineup and played all 60 snaps...Helped the offense rack up a season-high 160 rushing yards on 25 carries (6.4 avg.), highlighted by a 125-yard effort from rookie RB Aaron Jones on 19 attempts (6.6 avg.)...lt marked just the second time in the past 14 seasons (Week 15 at Chicago in 2016) that the Packers rushed for 160-plus yards on 25 or fewer carries...Also helped protect Rodgers as he threw three TD passes, his third straight game with three-plus TD passes. ►At Minnesota (Oct. 15): Started and played 28 snaps, but was side-

►At Minnesota (Oct. 15): Started and played 28 snaps, but was sidelined in the second half due to a concussion.

►Vs. New Orleans (Oct. 22): Started at RT and played all 55 snaps, helping the offense register a season-high 181 rushing yards and a season-best two rushing TDs on 24 carries (7.5 avg.), highlighted by Jones' season-best 131 yards and a TD on 17 attempts (7.7 avg.).

▶Vs. Detroit (Nov. 6): Started at RT and played 42 snaps before leaving the game early in the fourth quarter due to a knee injury...Helped to protect QB Brett Hundley as he completed 26 of 38 passes for 245 yards.

►At Chicago (Nov. 12): Inactive (knee).

42 Morgan Burnett, S, 8th Year, Georgia Tech

- Has started 106 games (including playoffs) since the start of 2011.
- Has recorded 90-plus tackles in five of the past six seasons, falling short
 of that mark in 2015 when he missed five games due to a calf injury.
- Set a career high with three sacks in 2016 (No. 2 in the NFL among safeties, Giants S Landon Collins, four). Ranks No. 3 among Green Bay safeties (since 1982) in career sacks (7.5), according to STATS, trailing LeRoy Butler (20.5) and Mark Murphy (11.0).
- Recorded his fourth straight 100-tackle season in 2014 with a team-high 125 tackles (99 solo). Was the only Packer to surpass 100 tackles each season from 2011-14.

2017 SEASON: Has started all nine games he has appeared in, opening six at SS, two at inside LB and one at slot corner, and has posted 52 tackles (44 solo), five tackles for a loss, a forced fumble and seven passes defensed.

▶Vs. Seattle (Sept. 10): Started at SS and played all 49 snaps, seeing significant time at ILB, and recorded five tackles (three solo) and three passes defensed, matching his career high (four previous times)...With the Packers leading, 17-6, in the fourth quarter, got his right hand in to deflect QB Russell Wilson's pass over the middle intended for TE Jimmy Graham on third down, forcing Seattle to settle for a FG...Helped limit Wilson to a 69.7 passer rating as he completed just 14 of 27 passes for 158 yards with no TDs.

►At Atlanta (Sept. 17): Started at ILB with the defense opening in its "Nitro" package, and was one of two players (S Ha Ha Clinton-Dix) to play all 58 snaps...Registered four tackles (all solo) and a pass defensed...Late in the first half, got his right hand in to break up a QB Matt Ryan pass intended for WR Julio Jones near the marker on third-and-9, forcing the Falcons to punt.

▶Vs. Cincinnati (Sept. 24): Started as the slot CB and played all 61 snaps, finishing with three tackles (two solo), including a tackle for a loss... On a third-and-1 late in the fourth quarter with the Bengals leading, 21-17, tackled QB Andy Dalton for a 1-yard loss after RB Joe Mixon slipped in the backfield, forcing the Bengals to settle for a FG and keep the Packers within one score.

▶Vs. Chicago (Sept. 28): Started at SS and was the lone defensive player to appear on all 65 snaps...Led the team with 10 tackles (nine solo) and added a QB hit...Late in the second quarter, came up to bring down RB

Jordan Howard for a 2-yard loss on a run to the left.

►At Dallas (Oct. 8): Started at SS and played 47 of 74 snaps, leaving the game early in the fourth quarter due to a hamstring injury...Registered six tackles (five solo) and pass defensed before exiting the game.

►At Minnesota (Oct. 15): Inactive (hamstring).

▶Vs. New Orleans (Oct. 22): Inactive (hamstring).

▶Vs. Detroit (Nov. 6): Started at ILB and appeared on 43 plays before leaving the game midway through the third quarter due to a groin injury... Registered five tackles (all solo), including two tackles for a loss...On Detroit's second play from scrimmage, came up to bring down RB Theo Riddick for a 2-yard loss on a swing pass...Early in the second quarter, stopped Riddick again for a 2-yard loss on a screen pass.

►At Chicago (Nov. 12): Inactive (groin).

▶Vs. Baltimore (Nov. 19): Inactive (groin).

▶At Pittsburgh (Nov. 26): Started at SS and played all 74 snaps, finishing with eight tackles (seven solo), a tackle for a loss and a forced fumble...Early in the fourth quarter, forced a fumble by RB Le'Veon Bell at the Green Bay 35, one that was recovered by LB Blake Martinez at the Green Bay 34...Later in the fourth quarter, tackled Bell for a 2-yard loss on a swing pass.

▶Vs. Tampa Bay (Dec. 3): Started at SS and played all 76 snaps, posting seven tackles (five solo) and a pass defensed...Late in the first quarter, got a hand on a QB Jameis Winston pass intended for WR Mike Evans on third down to force a punt...Part of a secondary that limited Evans and WR DeSean Jackson to a combined four receptions for 57 yards.

►At Cleveland (Dec. 10): Started at SS and played all 58 snaps, recording four tackles (all solo) and a pass defensed.

6 Joe Callahan, QB, 2nd Year, Wesley

- Was inactive as the third QB for five games (Weeks 1-3, 5, 16-17) and all three playoff contests for the Packers as a rookie last season.
- Spent time on the active rosters of the New Orleans Saints and Cleveland Browns last season.
- Originally signed by Green Bay as an undrafted free agent on May 6, 2016

2017 SEASON: Has served as the No. 2 QB for six games this season... Was signed to the active roster from the practice squad on Oct. 16...Spent the first six games on Green Bay's practice squad.

►Vs. New Orleans (Oct. 22) – At Cleveland (Dec. 10): Was the No. 2 QB, but did not see any action.

97 Kenny Clark, DT, 2nd Year, UCLA

- Played in all 16 games with two starts as a rookie in 2016 and registered 33 tackles (14 solo), two tackles for a loss, four QB pressures, three QB hits, two fumble recoveries and two passes defensed.
- Became the youngest player to appear in a season opener for the Packers since Arnie Herber (20 years old) in 1930.
- Appeared in all three postseason contests and recorded nine tackles (five solo), including a tackle for a loss, a team-high five QB pressures and a QB hit.

2017 SEASON: Has started all 12 games he has appeared in and has posted 60 tackles (27 solo), five tackles for a loss, two sacks, two forced fumbles, eight QB hits, 10 QB pressures and a pass defensed...Ranks No. 2 on the defensive line in tackles.

►Vs. Seattle (Sept. 10): Started and played 37 snaps, recording four tackles (one solo), a QB hit and a pass defensed...On Seattle's second series, got his left hand up to bat down a QB Russell Wilson pass on third down to force a three-and-out.

►At Atlanta (Sept. 17): Started and played 47 of 58 snaps, finishing with three tackles (two solo) and a QB pressure.

►Vs. Cincinnati (Sept. 24): Started and appeared on 43 of 61 snaps, finishing with six tackles (three solo), including two tackles for a loss... Early in the third quarter, fought off a block from T Cedric Ogbuehi to bring down RB Joe Mixon for a 1-yard loss on a run.

►Vs. Chicago (Sept. 28): Started and played 46 of 65 snaps, recording three tackles (one solo) a QB pressure and a QB hit.

►At Dallas (Oct. 8): Started and appeared on 51 plays, finishing with four tackles (two solo).

►At Minnesota (Oct. 15): Started and played 55 snaps, registering a

career-high 10 tackles (five solo), a tackle for a loss, a forced fumble, a QB pressure and a QB hit...Early in the second quarter, fought off a double-team from C Pat Elfein and G Jeremiah Sirles as he went low to punch the ball out from RB Jerick McKinnon, the first forced fumble of his career... The fumble was scooped up by LB Clay Matthews at the Green Bay 19 and returned down the sideline 63 yards to the Minnesota 18, helping to set up a TD pass from QB Brett Hundley to WR Davante Adams three plays later... Early in the third quarter, blew by Sirles to get into the backfield and tackle RB Latavius Murray for a 1-yard loss.

- ►Vs. New Orleans (Oct. 22): Started and played a season-high 65 snaps, posting eight tackles (two solo), two QB pressures and two QB hits...Blocked a K Wil Lutz extra point early in the third quarter, the first blocked extra point by the Packers since Sept. 22, 2013 at Cincinnati (DE Datone Jones).
- ▶Vs. Detroit (Nov. 6): Started and appeared on 51 plays, finishing with five tackles (two solo)...Helped limit the Lions to just 64 rushing yards on 33 carries (1.9 avg.), just the fourth time since the 1970 AFL-NFL merger that the Packers allowed 65 or fewer rushing yards on 30-plus attempts by an opponent.
- ►At Chicago (Nov. 12): Started and played 37 snaps, recording three tackles (one solo), a QB hit and a QB pressure...Helped limit the Bears to just 55 rushing yards on 17 attempts (3.2 avg.).
- ►Vs. Baltimore (Nov. 19): Started and played 37 snaps, posting three tackles (two solo), two QB pressures and a QB hit...Sustained an ankle injury early in the fourth quarter and did not return...Part of a run defense that limited Baltimore to just 58 yards rushing on 26 carries (2.2 avg.).
- ► At Pittsburgh (Nov. 26): Inactive (ankle), his first game missed due to injury in his career.
- ▶Vs. Tampa Bay (Dec. 3): Started and played 38 snaps, posting seven tackles (three solo), a career-high 1.5 sacks, a forced fumble, two QB pressures and one QB hit...Posted his first career sack late in the second quarter, forcing a fumble by QB Jameis Winston that was caught by DE Dean Lowry at the Green Bay 38 and returned 62 yards for a TD...Late in the fourth quarter, chased down Winston and wrapped him up low for a shared 3-yard sack with LB Clay Matthews.
- ► At Cleveland (Dec. 10): Started and appeared on 39 plays, recording four tackles (three solo).

89 Michael Clark, WR, Rookie, Marshall

- Was originally signed by the Packers as an undrafted free agent on May 5.
- Started all 12 games in his one season at Marshall, posting 37 receptions for a team-high 632 yards (17.1 avg.) and five TDs (tied for the team lead).
- Played basketball for one season (2014-15) at St. Francis (Pa.).
- **2017 SEASON:** Has been inactive for two games...Was signed to the active roster from the practice squad on Dec. 1...Spent the first 11 games of the season on Green Bay's practice squad.
- ▶Vs. Tampa Bay (Dec. 3): Inactive (healthy scratch).
- ▶ At Cleveland (Dec. 10): Inactive (healthy scratch).

21 Ha Ha Clinton-Dix, S, 4th Year, Alabama

- Was named to his first career Pro Bowl and earned second-team All-Pro
 recognition from *The Associated Press* and All-NFC honors from the PFWA
 in 2016 after leading the team with a career-high five interceptions (tied for
 No. 5 in the NFL and No. 2 among safeties).
- Has played in all 60 games since entering the NFL in 2014.
- Set a career high with a team-leading 117 tackles (97 solo) in 2015. Also recorded a career-best three sacks, the most by a Green Bay safety in a season since Mark Roman had 3½ in 2004.
- Played in all 16 games in 2014, starting the final 10 (nine at FS, one at SS). It was the most starts by a Green Bay rookie safety since Nick Collins opened all 16 in 2005.
- Ranked No. 2 on the team in tackles with 95 (73 solo) and was named to the PFWA's All-Rookie team.
- **2017 SEASON:** Has started all 13 games and has recorded 75 tackles (61 solo), three interceptions and eight passes defensed...Ranks No. 2 on the team in tackles.
- ▶Vs. Seattle (Sept. 10): Started at FS and played all 49 snaps, finishing with four tackles (all solo) and a pass defensed...Drilled WR Amara Darboh near the pylon to break up a pass from QB Russell Wilson midway

- through the fourth quarter...Helped limit Wilson to a 69.7 passer rating as he completed just 14 of 27 passes for 158 yards with no TDs.
- ►At Atlanta (Sept. 17): Started at FS and played all 58 snaps, joining S Morgan Burnett as the only players on Green Bay's defense to do so... Posted a team-high six tackles (five solo).
- ▶Vs. Cincinnati (Sept. 24): Started at FS and appeared on all 61 snaps, recording three tackles (all solo).
- ▶Vs. Chicago (Sept. 28): Started at FS and played 60 of 65 snaps, finishing with eight tackles (all solo), a tackle for a loss and an interception...In the second quarter, posted his first interception of the season when he picked off a QB Mike Glennon pass that sailed over the head of WR Markus Wheaton, making the INT at the Green Bay 37 and returning it 3 yards...On the opening play of the second half, fought off a block from WR Joshua Bellamy to get into the backfield and bring down RB Jordan Howard for a 1-yard loss.
- ►At Dallas (Oct. 8): Started at FS and played all 74 snaps, the lone defensive player to do so, and posted five tackles (four solo).
- ►At Minnesota (Oct. 15): Started at FS and appeared on all 77 plays, the only defensive player to do so, and registered four tackles (all solo) and two passes defensed...On Minnesota's opening drive of the second half, broke up a third-down pass over the middle intended for TE Kyle Rudolph, forcing the Vikings to settle for a field goal.
- ▶Vs. New Orleans (Oct. 22): Started at FS and appeared on all 76 plays, the lone Green Bay defender to do so, and recorded eight tackles (five solo), including a tackle for a loss, and a pass defensed...On the Saints' opening drive, came up to tackle RB Mark Ingram for a 3-yard loss on a swing pass.
- ►Vs. Detroit (Nov. 6): Started at FS and played all 68 snaps, one of four Green Bay players on defense to do so...Finished with four tackles (three solo).
- ►At Chicago (Nov. 12): Started at FS and played all 60 snaps, posting three tackles (all solo).
- ▶Vs. Baltimore (Nov. 19): Started at FS and was one of three defensive players to play all 59 snaps...Registered five tackles (all solo), an interception and two passes defensed...Midway through the second quarter, covered RB Danny Woodhead on a wheel route down the left sideline and intercepted the Joe Flacco pass at the Green Bay 2.
- ►At Pittsburgh (Nov. 26): Started at FS and played all 74 snaps, finishing with six tackles (four solo).
- ►Vs. Tampa Bay (Dec. 3): Started at FS and appeared on all 76 snaps, leading the team with 12 tackles (six solo) as he matched his career high... Part of a secondary that limited WRs Mike Evans and DeSean Jackson to a combined four receptions for 57 yards.
- ▶At Cleveland (Dec. 10): Started at FS and played all 58 snaps, tying for the team lead with seven tackles (all solo) and added an interception... Late in the first half, came over to pick off a QB DeShone Kizer pass intended for WR Corey Coleman at the Green Bay 19, returning the pick 2 yards to keep the Packers within one score at halftime (14-7).

18 Randall Cobb, WR, 7th Year, Kentucky

- Caught 230 passes for 2,726 yards (11.9 avg.) and 22 TDs over the past three seasons (2014-16), one of only seven players in the NFL with 225-plus receptions, 2,500-plus receiving yards and 22-plus TD catches since 2014.
- Ranks No. 9 in franchise history in receptions (417) and No. 13 in receiving yards (4,990) and TD catches (37).
- Started all 16 games in 2014 and posted career highs in catches (91), receiving yards (1,287) and receiving TDs (12) on the way to earning his first career Pro Bowl selection (injury replacement for WR Dez Bryant).
- Set a franchise single-season record with a league-high 2,342 combined net yards in 2012, topping the previous team mark of 2,250 yards by RB Ahman Green in 2003.
- With 954 receiving yards and 964 kickoff return yards in 2012, is the only player in NFL history to post 900-plus yards in each category in the same season
- 2017 SEASON: Has started all 12 games he has appeared in and has 51 receptions for 502 yards (9.8 avg.) and a TD...Also has seven carries for 19 yards (2.7 avg.).
- ▶Vs. Seattle (Sept. 10): Started and played 63 snaps, leading the

offense with nine receptions for 85 yards (9.4 avg.)...Posted a 29-yard reception in the first quarter on a third-and-2, coming out of the slot and across the field to make the short catch and take it to the Seattle 32.

- ►At Atlanta (Sept. 17): Started and played 54 snaps, departing the game in the fourth quarter due to a shoulder injury...Posted six receptions for 60 yards (10.0 avg.), including an 18-yard grab early in the third quarter when he caught a quick pass in the flat and made CB Brian Poole and LB Deion Jones miss as he picked up extra yardage...Added a 10-yard run on Green Bay's opening series, picking up a third-and-4 on an end-around to keep the TD drive alive.
- ▶Vs. Cincinnati (Sept. 24): Inactive (chest).
- ▶Vs. Chicago (Sept. 28): Started and played 33 snaps, recording four catches for 44 yards (11.0 avg.) and a TD...Following a Green Bay takeaway in the first quarter that gave the Packers the ball at the Chicago 3, made an outside move on DB Bryce Callahan to create separation as he went inside to catch a 2-yard TD pass from QB Aaron Rodgers...Late in the third quarter, made an out-and-up move and then made a leaping 26-yard reception down the sideline over Bears CB Kyle Fuller to the Chicago 12, setting up an 8-yard TD reception by WR Jordy Nelson three plays later.
- ►At Dallas (Oct. 8): Started and played 47 of 60 snaps, finishing with four receptions for 29 yards (7.3 avg.).
- ►At Minnesota (Oct. 15): Started and played 53 snaps, posting three catches for 28 yards (9.3 avg.).
- ►Vs. New Orleans (Oct. 22): Started and appeared on 37 plays, recording two receptions for 15 yards (7.5 avg.).
- ▶Vs. Detroit (Nov. 6): Started and played 49 snaps, leading the team with 58 yards receiving on five catches (11.6 avg.)...Posted a season-long 46-yard reception early in the fourth quarter, his longest catch of the season...Came out of the slot to make a catch over the middle and take it down the left sideline to the Detroit 21...Has registered at least one reception of 45-plus yards each of the past five seasons (2013-17), the lone Packer to do so over that span.
- ►At Chicago (Nov. 12): Started and played 37 snaps, finishing with three receptions for 52 yards (17.3 avg.)...Had a 38-yard catch over the middle on the opening drive of the game, the 400th reception of his career...Caught a quick pass from QB Brett Hundley on a slant, making CB Kyle Fuller miss near the 20-yard line, and then took it for 38 yards to the Chicago 49...Also carried the ball four times for 8 yards (2.0 avg.), with three of the attempts coming on direct snaps.
- ►Vs. Baltimore (Nov. 19): Started and appeared on 48 snaps, posting three receptions for 34 yards (11.3 avg.) and one carry for no gain...Late in the fourth quarter, came out of the slot to make an 18-yard catch over the middle
- ►At Pittsburgh (Nov. 26): Started and played 38 snaps, hauling in four passes for 58 yards (14.5 avg.) and a TD...With just under five minutes remaining in the first quarter, came out of the slot and made an out-and-up move down the left sideline as he found himself wide open to make the catch at the Pittsburgh 15 and take it the rest of the way for the 39-yard TD.
- ►Vs. Tampa Bay (Dec. 3): Started and appeared on 41 plays, but did not have any receptions.
- ►At Cleveland (Dec. 10): Started and played 57 snaps, hauling in a season-high eight catches for 39 yards (4.9 avg.).

2 Mason Crosby, K, 11th Year, Colorado

- With 1,336 career points, ranks No. 1 on the all-time franchise scoring list, having surpassed K Ryan Longwell (1,054) in 2015 in Week 2.
- Has registered a franchise-record 10 straight 100-point seasons, one of only three players in NFL history to register 100-plus points in 10 or more consecutive seasons (Jason Elam, 16, 1993-2008; Adam Vinatieri, 13, 1996-2008).
- Ranks No. 2 in NFL history for the most points by a player in his first 10 seasons (1,267, 2007-16), trailing only Patriots K Stephen Gostkowski (1,330, 2006-2015).
- Is the all-time franchise leader in field goals (275), 50-yard field goals (29) and extra points (508).
- Has kicked the seven longest field goals in franchise history (58-yarder in 2011, two 57-yarders in 2013, 56-yarders in 2010, 2011 and 2015, 55-yarder in 2014).
- Has not missed a game in his career, playing in 173 straight contests in

- the regular season, the third-longest streak in franchise history.
- Set a franchise record with 23 consecutive field goals made (2010-11), topping Chris Jacke's mark of 17 straight in 1993.
- **2017 SEASON:** Has made 13 of 17 field-goal attempts (76.5 percent) and 30 of 32 extra points (93.8 percent)...Has posted 34 touchbacks on 59 kickoffs (57.6 percent) and has added one tackle on special teams.
- ►Vs. Seattle (Sept. 10): Connected on his lone FG attempt of the day, a 40-yarder midway through the fourth quarter that gave the Packers a two-score lead (17-6).
- ►At Atlanta (Sept. 17): Drilled a 28-yard FG in the third quarter and made both of his extra-point attempts...Posted three touchbacks on five kickoffs.
- ►Vs. Cincinnati (Sept. 24): Connected on a game-winning 27-yard FG with 6:22 remaining in overtime, his second game-winning kick in his last six regular-season games (Week 15 at Chicago, 2016)...Also made a 28-yarder early in the fourth quarter and posted a season-high five touchbacks on kickoffs.
- ►Vs. Chicago (Sept. 28): Did not have any FG attempts, but made all five of his extra points and posted four touchbacks on six kickoffs.
- ►At Dallas (Oct. 8): Made his lone FG attempt of the game, a 22-yarder early in the second half, and recorded a season-high six touchbacks on seven kickoffs.
- ► At Minnesota (Oct. 15): Made his lone FG attempt of the afternoon, a 26-yarder late in the first half, and his only extra point...Posted two touchbacks on three kickoffs.
- ►Vs. New Orleans (Oct. 22): Connected on a 46-yard FG in the fourth quarter and made both of his extra points...Missed his first FG of the season, a 59-yard attempt at the end of the first half...Posted two touchbacks on four kickoffs.
- ►Vs. Detroit (Nov. 6): Made 1 of 2 field goals, connecting on a 35-yarder as time expired in the first half...Made both of his extra points, giving him 500 for his career...Played in his 168th consecutive regular-season game, moving past LS Rob Davis (167) for the third-longest streak in team history.
- ►At Chicago (Nov. 12): Connected on a season-high three FGs, including a 50-yarder early in the fourth quarter, his 29th career FG of 50-plus yards...Finished with a season-best 11 points on the afternoon.
- ►Vs. Baltimore (Nov. 19): Registered a tackle on special teams, bringing down WR Chris Moore on the opening kickoff of the second half at the Baltimore 41 to prevent a bigger gain.
- ►At Pittsburgh (Nov. 26): Connected on all four extra points and posted three touchbacks on five kickoffs...Missed his lone FG attempt of the evening, a 57-yarder in the third quarter that went wide left.
- ►Vs. Tampa Bay (Dec. 3): Made both of his FG attempts (37, 22 yards) and both extra points...Recorded four touchbacks on five kickoffs.
- ►At Cleveland (Dec. 10): Connected on all three extra points that he attempted and registered three touchbacks on five kickoffs.

76 Mike Daniels, DT, 6th Year, Iowa

- Named an alternate for the Pro Bowl for the second consecutive season in 2016. Led the defensive line with four sacks, finished No. 3 on the team with 14 QB hits and was tied for No. 2 on the team in both pressures (14) and tackles for a loss (nine).
- Has started every regular season and postseason game for Green Bay since the start of the 2014 season. Played the most defensive snaps among Packers defensive linemen in each of the past three seasons (2014-16).
- According to STATS, his 24.5 career sacks rank No. 3 (since 1982) among Green Bay defensive tackles (Cullen Jenkins, 29/Santana Dotson, 26).
- According to STATS, was one of four NFL defensive tackles (Gerald McCoy, Jurrell Casey, Ndamukong Suh) to register four-plus sacks in each of the last four seasons (2013-16).
- **2017 SEASON:** Has started all 11 games he has appeared in and has registered 63 tackles (38 solo), nine tackles for a loss, four sacks, a forced fumble, 14 QB hits and seven QB pressures...Is tied for the lead on the defensive line in tackles.
- ► Vs. Seattle (Sept. 10): Started and played 38 snaps, tying for the team lead with a season-best nine tackles (seven solo), three tackles for a loss, 1.5 sacks, a forced fumble, two QB pressures and two QB hits...Midway

through the second quarter, tossed aside C Justin Britt on third down to get to QB Russell Wilson as he put a hit on him and hurried his deep throw to WR Tyler Lockett that went incomplete as the Seahawks were forced to punt...Beat G Mark Glowinski on Seattle's opening play of the second half as he teamed with LB Nick Perry to sack Wilson for a 10-yard loss...Two plays later, shed a block from G Luke Joeckel and sacked Wilson again, punching the ball out with his left hand as LB Kyler Fackrell recovered the fumble at the Seattle 6, a turnover that resulted in a RB Ty Montgomery TD run on the next play...Midway through the third quarter, brought down RB Eddie Lacy for a 3-yard loss on a first-down run...On third-and-goal at the Green Bay 3 late in the third quarter, pressured Wilson to force an overthrow in the back of the end zone on a pass intended for TE Jimmy Graham, forcing Seattle to settle for a FG.

- ►At Atlanta (Sept. 17): Started, but sustained a hamstring injury on the opening drive that would sideline him for the remainder of the evening... Was limited to just seven snaps.
- ►Vs. Cincinnati (Sept. 24): Inactive (hip), the first game he had missed in his career due to injury, snapping a streak of 77 consecutive regular-season games played.
- ▶Vs. Chicago (Sept. 28): Inactive (hip).
- ► At Dallas (Oct. 8): Returned to the starting lineup, appearing on 51 plays...Led the defensive line with six tackles (three solo).
- ►At Minnesota (Oct. 15): Started and played 53 snaps, posting six tackles (two solo), a tackle for a loss and a team-high four QB hits... Brought down RB Jerick McKinnon for a 1-yard loss on a second-quarter run.
- ►Vs. New Orleans (Oct. 22): Started and appeared on 53 plays, recording three tackles (all solo), two QB pressures and a QB hit.
- ►Vs. Detroit (Nov. 6): Started and played 52 snaps, posting five tackles (two solo) and a QB hit...Helped limit the Lions to just 64 rushing yards on 33 carries (1.9 avg.), just the fourth time since the 1970 AFL-NFL merger that the Packers allowed 65 or fewer rushing yards on 30-plus attempts by an opponent.
- ▶At Chicago (Nov. 12): Started and appeared on 42 plays, finishing with five tackles (all solo), two tackles for a loss, a sack, two QB pressures and two QB hits...On Chicago's opening play, drove back C Hroniss Grasu to get to RB Jordan Howard and bring him down in the backfield for a 1-yard loss...Early in the second quarter, fought off blocks from G Josh Sitton and Grasu to sack QB Mitchell Trubisky for a 6-yard loss...Helped limit the Bears to just 55 rushing yards on 17 carries (3.2 avg.).
- ▶Vs. Baltimore (Nov. 19): Started and played 51 of 59 snaps, posting five tackles (one solo)...Part of a run defense that limited the Ravens to just 58 rushing yards on 26 carries (2.2 avg.).
- ►At Pittsburgh (Nov. 26): Started and played 53 of 74 snaps, tying his season high with nine tackles (eight solo)...Early in the fourth quarter, fought off a block from G Ramon Foster to sack QB Ben Roethlisberger for a 10-yard loss.
- ▶Vs. Tampa Bay (Dec. 3): Started and played 58 snaps, posting eight tackles (three solo), a half-sack, a QB pressure and three QB hits...Early in the second quarter, fought off blocks from C Evan Smith and G Kevin Pamphile to get to QB Jameis Winston for a shared 8-yard sack with LB Clay Matthews to force a Tampa Bay punt.
- ►At Cleveland (Dec. 10): Started and played 53 snaps, tying for the team lead with seven tackles (four solo) and adding a tackle for a loss and a QB hit...Midway through the second quarter, drove back T Shon Coleman to get to RB Duke Johnson Jr. and bring him down for a 2-yard loss.

11 Trevor Davis, WR, 2nd Year, California

- Played in 11 games as a rookie in 2016, seeing time on offense and special teams. Had three catches for 24 yards (8.0 avg.) and a TD, nine punt returns for 115 yards (12.8 avg.), and three kickoff returns for 64 yards (21.3 avg.).
- Caught three passes for 24 yards (8.0 avg.) and a TD and posted a 55-yard punt return last season at Atlanta in Week 8, the longest punt return by a Packer since DB Micah Hyde's 55-yarder for a TD vs. Detroit on Dec. 28, 2014.
- **2017 SEASON:** Has played in all 13 games, serving as the primary returner for both kickoffs and punts...Has returned 17 punts for 199 yards (11.7 avg.) with 17 fair catches and 25 kickoffs for 601 yards (24.0 avg.)...

- Ranks No. 5 in the NFL in both punt-return average and kickoff-return average...Has added four tackles on special teams...Also has two receptions for 14 yards (7.0 avg.) and two carries for 13 yards (6.5 avg.)
- ►Vs. Seattle (Sept. 10): Returned two punts for 0 yards with one fair catch and also saw limited action (six snaps) on offense.
- ►At Atlanta (Sept. 17): Posted a 9-yard catch and had three fair catches as the punt returner.
- ▶Vs. Cincinnati (Sept. 24): Returned five punts for 70 yards (14.0 avg.), including a 33-yard return in the first quarter out to the Green Bay 40
- ▶Vs. Chicago (Sept. 28): Had a 5-yard punt return and two fair catches.
- ►At Dallas (Oct. 8): Appeared on one play as the punt returner, but the punt was downed by the Cowboys.
- ► At Minnesota (Oct. 15): Had an 8-yard punt return and returned two kickoffs for 55 yards (27.5 avg.)...Posted a tackle on special teams, bringing down WR Stefon Coley at the Minnesota 16 for just a 19-yard kickoff return in the second quarter.
- ►Vs. New Orleans (Oct. 22): Returned two kickoffs for 52 yards (26.0 avg.).
- ▶Vs. Detroit (Nov. 6): Had a career-high seven kickoff returns for 140 yards (20.0 avg.), the most kickoff returns by a Packer since WR Jordy Nelson had seven vs. Detroit on Oct. 3, 2010...Added a 9-yard run, a 5-yard catch and a tackle on special teams.
- ►At Chicago (Nov. 12): Returned four punts for 42 yards (10.5 avg.) and added two kickoff returns for 51 yards (25.5 avg.), including a seasonlong 34-yarder out to the Chicago 46 on the opening kickoff of the second half.
- ►Vs. Baltimore (Nov. 19): Posted a 9-yard punt return and returned two kickoffs for 48 yards (24.0 avg.).
- ►At Pittsburgh (Nov. 26): Returned three kickoffs for 59 yards (19.7 avg.) and registered a tackle on special teams.
- ►Vs. Tampa Bay (Dec. 3): Posted a career-high (min. three returns) 30.3-yard average on four kickoff returns, the top mark by a Packer since WR Ty Montgomery's 35.3-yard average on three returns vs. Chicago on Sept. 13, 2015.
- ▶At Cleveland (Dec. 10): Returned two punts for 63 yards (31.5 avg.), highlighted by a career-long 65-yard return late in the fourth quarter that set up the game-tying score...With the Packers trailing, 21-14, fielded Britton Colquitt's punt at the Green Bay 10-yard line, initially taking it to the right before cutting it back to the left to avoid a host of defenders as he took it down the sideline for 65 yards to the Cleveland 25 with 2:37 remaining...Also returned three kickoffs for 75 yards (25.0 avg.) and added a tackle on special teams.

91 Quinton Dial, DT, 5th Year, Alabama

- Played in 46 games with 32 starts over four seasons with the San Francisco 49ers (2013-16), recording 175 tackles (108 solo), 4.5 sacks and four passes defensed.
- After appearing mostly in a reserve role in his first two seasons in the league, started 26 of 29 games played in 2015-16.
- **2017 SEASON:** Has played in 10 games with two starts and has posted 29 tackles (14 solo), including a tackle for a loss, two QB pressures and a pass defensed.
- ▶Vs. Seattle (Sept. 10): Inactive (healthy scratch).
- ►At Atlanta (Sept. 17): Made his Green Bay debut, appearing on 33 snaps and posting three tackles (all solo) and a QB pressure...Saw increased time with DT Mike Daniels (hamstring) exiting the game on the first series...Early in the second quarter, shed a block from G Wes Schweitzer on his way to bringing down RB Tevin Coleman for a 2-yard loss.
- ►Vs. Cincinnati (Sept. 24): Appeared on 18 plays on defense and posted three tackles (one solo)...Also saw 10 snaps on special teams.
- ►Vs. Chicago (Sept. 28): Made his first start in a Green Bay uniform, opening at DT in place of Daniels (hip), and played 33 snaps...Registered a season-high five tackles (four solo) and a pass defensed, getting a hand on a QB Mike Glennon pass early in the third quarter.
- ►At Dallas (Oct. 8): Played 27 snaps on defense and recorded an assisted tackle.

- ►At Minnesota (Oct. 15): Appeared on 21 plays on defense and posted three tackles (all assisted) and a QB pressure.
- ►Vs. New Orleans (Oct. 22): Played 31 snaps on defense and registered three tackles (two solo).
- ▶Vs. Detroit (Nov. 6): Inactive (chest).
- ►At Chicago (Nov. 12): Inactive (chest).
- ▶Vs. Baltimore (Nov. 19): Played 24 snaps and recorded four tackles (two solo)...Part of a run defense that limited the Ravens to just 58 rushing yards on 26 carries (2.2 avg.).
- ►At Pittsburgh (Nov. 26): Started in place of an injured Kenny Clark (ankle), appearing on 34 snaps and posting four tackles (one solo).
- ►Vs. Tampa Bay (Dec. 3): Appeared on 26 plays and registered three tackles (one solo).
- ►At Cleveland (Dec. 10): Played eight snaps on defense and six on special teams.

73 Jahri Evans, G, 12th Year, Bloomsburg

- Has been selected to six Pro Bowls (2009-14) and has been named first-team All-Pro by The Associated Press four times (2009-12) during his career. Is tied with Ravens G Marshal Yanda for the most Pro Bowl appearances by an NFL guard since '09.
- Has started all 182 games he has played in since entering the league in 2006, the most games played by an active NFL offensive lineman over that span.
- Helped the Saints finish in the top six in the league in total offense in all 11 of his seasons in New Orleans (2006-16), including six No. 1 rankings (2006, 2008-09, 2011, 2014, 2016).
- Has started all 16 contests in nine of his 11 seasons in the league, missing just seven career games due to injury.
- 2017 SEASON: Has started all 13 games at RG...Has helped the offense rank No. 3 in red-zone scoring (64.9 percent), tied for No. 5 in rushing TDs (13), tied for No. 6 in fewest giveaways (15) and tied for No. 6 in 10-play drives (25)...Part of an offense that has posted four 160-yard rushing games, tied for No. 6 in the NFL.
- ►Vs. Seattle (Sept. 10): Started at RG and played all 82 snaps, helping the offense rack up 26 first downs, the top mark by the Packers in a season opener since 2002 (29 vs. Atlanta), and a 39:13 time of possession, the best mark by Green Bay since Week 7 last season vs. Chicago (39:36)... Helped protect QB Aaron Rodgers as he threw for 311 yards and a TD on 28-of-42 passing.
- ► At Atlanta (Sept. 17): Started at RG and played all 76 snaps, helping to protect Rodgers as he threw for 343 yards and two TDs on 33-of-50 passing.
- ▶Vs. Cincinnati (Sept. 24): Started at RG and played all 70 snaps, helping to block for Rodgers as he posted his franchise-record fifth consecutive 300-yard passing game with 313 yards and three TDs with one INT on 28-of-42 passing for a 102.6 passer rating.
- ►Vs. Chicago (Sept. 28): Started at RG and played all 55 snaps, helping to block for Rodgers as he threw a season-high four TD passes on 18-of-26 passing for 179 yards.
- ▶At Dallas (Oct. 8): Started at RG and played all 60 snaps, helping the offense rack up a season-high 160 rushing yards on 25 carries (6.4 avg.), highlighted by a 125-yard effort from rookie RB Aaron Jones on 19 attempts (6.6 avg.)...It marked just the second time in the past 14 seasons (Week 15 at Chicago in 2016) that the Packers rushed for 160-plus yards on 25 or fewer carries...Also helped protect Rodgers as he threw three TD passes, his third straight game with three-plus TD passes.
- ▶At Minnesota (Oct. 15): Started at RG and played all 66 snaps, one of only two offensive linemen to appear on every play (C Corey Linsley).
- ►Vs. New Orleans (Oct. 22): Started at RG and played all 55 snaps, helping the offense register a season-high 181 rushing yards and a season-best two rushing TDs on 24 carries (7.5 avg.), highlighted by Jones' season-best 131 yards and a TD on 17 attempts (7.7 avg.).
- ►Vs. Detroit (Nov. 6): Started at RG and played all 59 snaps, helping to protect QB Brett Hundley as he completed 26 of 38 passes for 245 yards. ►At Chicago (Nov. 12): Started at RG and played all 66 snaps, helping the offense rush for 160 yards on 37 carries (4.3 avg.), the most rushing yards allowed by the Bears on the season...Blocked for Hundley as he com-

pleted 18 of 25 passes for 212 yards and a TD for a 110.8 passer rating.

▶Vs. Baltimore (Nov. 19): Started at RG and played all 67 snaps.

►At Pittsburgh (Nov. 26): Startd at RG and played all 55 snaps, helping to protect Hundley as he posted a career-high 134.3 passer rating by connecting on 17 of 26 passes for 245 yards and three TDs with no INTs.

►Vs. Tampa Bay (Dec. 3): Started at RG and played all 55 snaps, helping the offense register a season-high 199 rushing yards and two TDs on 29 carries (6.9 avg.)...Blocked for rookie RB Jamaal Williams, who registered a career-high 113 yards and a TD on the ground on 21 attempts (5.4 avg.)...Also helped Hundley rush for a career-high 66 yards, the first time in franchise history (since 1933) that the Packers had a 100-yard rusher and a QB rush for 65-plus yards in the same game...Helped clear holes for the Packers to rush for 128 yards on 16 attempts (8.0 avg.) on first down.

►At Cleveland (Dec. 10): Started at RG and played all 76 snaps, helping protect Hundley as he was only sacked once on the afternoon and completed a career-high 35 of 46 passes (76.1 percent) for 265 yards and three

25 Marwin Evans, S, 2nd Year, Utah State

10 third downs in the second half/overtime.

• One of five rookie free agents to make Green Bay's Week 1 roster in 2016.

TDs with no INTs for a 111.2 rating...Part of an offense that converted 8 of

- Joined S Kentrell Brice as the only 2016 rookie free agents to play in all 16 regular-season games and three postseason contests for the Packers.
- Saw time primarily on special teams as a rookie and was tied for No. 2 on the team with nine tackles during the regular season.
- **2017 SEASON:** Has played in all 13 games with one start, seeing time on defense and special teams...Has posted 13 tackles on defense (12 solo) and leads the team with 11 tackles on special teams.
- ►Vs. Seattle (Sept. 10): Played 19 snaps on special teams and recorded a tackle.
- ►At Atlanta (Sept. 17): Appeared on 19 plays on special teams, posting a tackle.
- ►Vs. Cincinnati (Sept. 24): Started his first career game, opening at SS with S Morgan Burnett starting as the slot corner...Registered a career-high five tackles (all solo) on defense and added a tackle on special teams.
- ►Vs. Chicago (Sept. 28): Appeared on eight plays on defense and 18 on special teams...Posted a tackle on special teams for the fourth straight game.
- ►At Dallas (Oct. 8): Played 17 snaps on special teams and three on defense.
- ►At Minnesota (Oct. 15): Appeared on 15 plays on defense and 19 on special teams...Registered a solo tackle on defense.
- ►Vs. New Orleans (Oct. 22): Played 13 snaps on defense and 16 on special teams...Posted two tackles (one solo) on defense and added a tackle on special teams.
- ►Vs. Detroit (Nov. 6): Appeared on 10 plays on defense and registered two tackles (both solo)...Added a tackle on special teams.
- ▶At Chicago (Nov. 12): Played 21 snaps on defense and 23 on special teams...Early in the second quarter, forced a fumble by RB Benny Cunningham at the Green Bay 2-yard line that went out of bounds in the end zone to give the Packers the ball at their own 20...Added a solo tackle and a pass defensed and led the team with a career-high three tackles on special teams.
- ►Vs. Baltimore (Nov. 19): Appeared on 15 plays on defense and 23 on special teams...Registered two tackles on defense (both solo) and a tackle on special teams.
- ►At Pittsburgh (Nov. 26): Played 23 snaps on special teams and one on defense.
- ►Vs. Tampa Bay (Dec. 3): Appeared on 23 plays on special teams, tied for the most on the team.
- ►At Cleveland (Dec. 10): Played 21 snaps on special teams and registered a tackle.

51 Kyler Fackrell, LB, 2nd Year, Utah State

- Played in 13 games as a rookie, seeing time on defense and special teams. Was tied for No. 2 on the team with nine tackles on special teams.
- Recorded nine tackles (all solo), two sacks, a forced fumble, six QB pressures, a QB hit and a pass defensed in the 2016 regular season.

 Posted sacks in back-to-back games in 2016, vs. Detroit and vs. the N.Y. Giants.

2017 SEASON: Has played in all 13 games with one start, seeing time on defense and special teams...Has posted 27 tackles (18 solo), four tackles for a loss, two sacks, a fumble recovery, seven QB hits and 15 QB pressures (No. 2 on the team)...Has added three tackles on special teams. ►Vs. Seattle (Sept. 10): Played 12 snaps on defense and 21 on special teams...Registered a QB pressure, a QB hit and the first fumble recovery of his career...On third down on Seattle's opening series of the second half, fought off a block from G Mark Glowinski to recover a QB Russell Wilson fumble after DT Mike Daniels stripped Wilson on the sack...The recovery at the Seattle 6 set up RB Ty Montgomery's TD run on the next play, giving the Packers a 7-3 lead they would never relinquish.

► At Atlanta (Sept. 17): Played a team-high 28 snaps on special teams and 19 on defense...Registered an assisted tackle, a QB hit and a pressure. ► Vs. Cincinnati (Sept. 24): Appeared on 41 plays on defense and posted two assisted tackles, a team-high five QB pressures and two QB hits...Also played a team-high 29 snaps on special teams.

►Vs. Chicago (Sept. 28): Played 24 snaps on defense and registered a solo tackle.

►At Dallas (Oct. 8): Appeared on 25 plays on defense and 22 on special teams...Posted a QB pressure.

► At Minnesota (Oct. 15): Played 31 snaps on defense and a team-high 24 on special teams...Early in the fourth quarter, fought off a block from T Mike Remmers to tackle RB Jerick McKinnon for a 2-yard loss...Added a QB pressure.

►Vs. New Orleans (Oct. 22): Posted three tackles (two solo) on 26 snaps of action on defense...Also appeared on a team-high 21 plays on special teams.

▶Vs. Detroit (Nov. 6): Played 27 snaps on defense and a team-high 18 on special teams...Registered two tackles (both solo), a QB pressure and a QB hit...Late in the fourth quarter, deflected a QB Matthew Stafford pass at the line, one that was caught by T Brian Mihalik before he was brought down by LB Chris Odom for a 4-yard loss.

►At Chicago (Nov. 12): Appeared on 18 plays on defense and 20 on special teams...Registered two tackles (one solo) and a QB pressure on defense and a season-high two tackles on special teams.

►Vs. Baltimore (Nov. 19): Played 34 snaps on defense and 23 on special teams...Recorded a career-high seven tackles (five solo) on defense, including a sack and two additional tackles for a loss...Early in the second quarter, stopped RB Danny Woodhead for just a 1-yard gain on a screen pass on third-and-16 to force a Baltimore punt...Later in the second quarter, beat RT Austin Howard with an inside move and sacked QB Joe Flacco for an 8-yard loss...Brought down RB Alex Collins for a 3-yard loss on a fourth-quarter run.

►At Pittsburgh (Nov. 26): Made his first career start, opening up at ROLB in place of an injured Clay Matthews (groin), and registered two tackles (both solo) and three QB pressures...Early in the second quarter, tackled QB Ben Roethlisberger for just a 3-yard gain on a scramble up the middle on third-and-5 to force a Pittsburgh punt.

►Vs. Tampa Bay (Dec. 3): Played 31 snaps on defense and recorded three tackles (two solo), a QB pressure and two QB hits...Also appeared on 23 plays on special teams, tied for the most on the team.

►At Cleveland (Dec. 10): Appeared on 30 plays on defense and 20 on special teams...Late in the first quarter, fought off a block from G Joel Bitonio to bring down QB DeShone Kizer for a zero-yard sack on third down as the Packers forced a Cleveland punt...Finished with three tackles (two solo) on defense and a tackle on special teams.

61 Brett Goode, LS, 10th Year, Arkansas

• Has appeared in 149 regular-season games and 14 playoff contests since joining the club in 2008, having recorded 12 coverage tackles and a fumble recovery in his nine seasons, including a career-best five tackles in 2010.

• Has snapped for all seven of the longest field goals in franchise history (all by K Mason Crosby).

2017 SEASON: Has played in seven games, handling snapping duties for all punts and placements in Weeks 1-3 and Weeks 11-14...Was placed on injured reserve (hamstring) on Sept. 25 and then was released by the

Packers from IR the next day...Re-signed with the team on Nov. 14.

►Vs. Seattle (Sept. 10): Snapped for Crosby's one FG and two extra points and P Justin Vogel's five punts.

►At Atlanta (Sept. 17): Snapped for Crosby's one FG and two extra points and Vogel's three punts.

▶Vs. Cincinnati (Sept. 24): Snapped for Crosby's two field goals, including his 27-yard game-winning kick in OT, and Vogel's five punts (44.2-yard net average).

▶Vs. Baltimore (Nov. 19): Snapped for Vogel's five punts.

►At Pittsburgh (Nov. 26): Handled snapping duties for all punts and placements.

▶Vs. Tampa Bay (Dec. 3): Snapped for Crosby's two field goals and two extra points and Vogel's four punts.

►At Cleveland (Dec. 10): Snapped for Crosby's three extra points and Vogel's four punts.

39 Demetri Goodson, CB, 4th Year, Baylor

- Saw action in six games with a career-high three starts in 2016, posting a career-best 14 tackles (11 solo) and two passes defensed. Missed the final five regular-season games and all three postseason contests after being placed on injured reserve on Dec. 3 (knee).
- Registered nine tackles on special teams in 2015, tied for No. 4 on the team
- Played basketball for three seasons at Gonzaga (2008-11) before transferring to play football at Baylor, where he earned honorable mention All-Big 12 recognition as a senior in 2013.

2017 SEASON: Was activated from reserve/physically unable to perform (knee) on Dec. 6...Was on reserve/PUP for the first 12 games of the season ►At Cleveland (Dec. 10): Inactive (hamstring).

28 Josh Hawkins, CB, 2nd Year, East Carolina

- Was one of four 2016 undrafted free agents to play 10-plus games for the Packers as rookies.
- Saw action in 11 games in 2016, posting a pass defensed on defense and four tackles on special teams.
- Appeared in all three postseason games and recorded a tackle on special teams.

2017 SEASON: Has played in 12 games with one start, seeing action on defense and special teams...Has registered 28 tackles (24 solo), a forced fumble and six passes defensed.

▶Vs. Seattle (Sept. 10): Inactive (healthy scratch).

►At Atlanta (Sept. 17): Appeared on four plays on special teams and one on defense.

►Vs. Cincinnati (Sept. 24): Played nine snaps on defense and 13 on special teams.

▶Vs. Chicago (Sept. 28): Appeared on a career-high 40 plays on defense, recording seven tackles (five solo) and a career-best three passes defensed...Broke up two passes on Chicago's opening drive of the second half, the first one a short pass from QB Mike Glennon to WR Markus Wheaton and the second a pass down the seam to WR Deonte Thompson on third down that forced the Bears to settle for a FG attempt that missed wide right by K Connor Barth...His third PD of the night came midway through the fourth quarter when he made a leaping breakup of a pass from Glennon intended for Thompson in the end zone.

►At Dallas (Oct. 8): Played 25 snaps on defense and nine on special teams...Got in front of WR Dez Bryant in the third quarter to break up a pass from QB Dak Prescott...Added two solo tackles.

►At Minnesota (Oct. 15): Made his first NFL start, opening the game at RCB with starting CBs Davon House (quadricep) and Kevin King (concussion) both sidelined...Led the secondary with a career-high nine tackles (eight solo) and added his first career forced fumble...Forced a fumble by WR Adam Thielen early in the third quarter after a short catch, a fumble that went out of bounds at the Minnesota 35.

►Vs. New Orleans (Oct. 22): Appeared on 17 plays on defense and three on special teams.

►Vs. Detroit (Nov. 6): Played two snaps on defense and one on special teams...Posted a solo tackle on defense.

► At Chicago (Nov. 12): Appeared on four plays on defense and eight on special teams.

- ►Vs. Baltimore (Nov. 19): Played 28 snaps on defense and 13 on special teams.
- ►At Pittsburgh (Nov. 26): Appeared on 36 plays on defense, recording four tackles (three solo), and 11 plays on special teams.
- ▶Vs. Tampa Bay (Dec. 3): Played 14 snaps on defense and 10 on special teams...Led the team with two passes defensed and added three tackles (all solo)...Early in the second quarter, broke up a QB Jameis Winston pass intended for WR Mike Evans, nearly intercepting the third-down pass to force a Tampa Bay punt...Early in the fourth quarter, got a hand in to break up Winston's pass intended for WR Chris Godwin in the end zone on second-and-goal from the 3.
- ►At Cleveland (Dec. 10): Appeared on 11 plays on defense and seven on special teams...Registered two solo tackles on defense.

31 Davon House, CB, 7th Year, New Mexico State

- Spent the 2015-16 seasons with the Jacksonville Jaguars, starting 19 of 32 games played. In his first season in Jacksonville, set a franchise single-season record with 23 passes defensed, ranking No. 3 in the NFL.
- In 2015, set career highs in starts (15), tackles (60), solo tackles (49), passes defensed (23) and interceptions (four).
- Despite missing three regular-season games with a shoulder injury in 2014, his 11 passes defensed tied for No. 4 on the Packers.
- After seeing action in two games as a rookie (2011), appeared in 25 games for Green Bay between 2012-13, starting five games in each season.
 2017 SEASON: Has started all 10 games he has appeared in (eight at LCB, two at RCB) and has registered 47 tackles (40 solo), three tackles for a loss, a sack, an interception and seven passes defensed.
- ▶Vs. Seattle (Sept. 10): Started at LCB and played all 49 snaps, finishing with two tackles (one solo) and a tackle for a loss...On Seattle's first possession, fought off a block from TE Jimmy Graham to come up and tackle WR Doug Baldwin for a 3-yard loss on a lateral...Helped limit QB Russell Wilson to a 69.7 passer rating as he completed just 14 of 27 passes for 158 yards with no TDs.
- ►At Atlanta (Sept. 17): Started at LCB and played 49 of 58 snaps, departing the game in the fourth quarter due to a quadricep injury...Posted three tackles (all solo).
- ▶Vs. Cincinnati (Sept. 24): Inactive (quadricep).
- ▶Vs. Chicago (Sept. 28): Inactive (quadricep).
- ►At Dallas (Oct. 8): Started at LCB and appeared on 58 of 74 plays, finishing with four tackles (two solo) and a pass defensed.
- ►At Minnesota (Oct. 15): Inactive (quadricep).
- ▶Vs. New Orleans (Oct. 22): Started at LCB, appearing on 67 of 76 plays, and posted eight tackles (seven solo), an interception and a season-best two passes defensed...Late in the first quarter, covered WR Michael Thomas down the sideline and picked off QB Drew Brees' pass intended for Thomas at the Green Bay 6...Early in the fourth quarter, got his right hand in to break up a Brees pass intended for WR Tommylee Lewis on third down to force the Saints to settle for a field goal.
- ►Vs. Detroit (Nov. 6): Started at LCB and played all 68 snaps, one of four Green Bay players on defense to do so...Finished with a career-high nine tackles (all solo), including two tackles for a loss...Late in the fourth quarter, came up to bring down RB Dwayne Washington for a 6-yard loss on a toss to the right.
- ►At Chicago (Nov. 12): Started at RCB and played all 60 snaps, matching his career high with a team-high nine tackles (eight solo)...Posted his first sack since 2013 when he came through untouched on a blitz early in the third quarter to sack QB Mitchell Trubisky for an 8-yard loss on third down and force a Chicago punt...Added a pass defensed.
- ►Vs. Baltimore (Nov. 19): Started at LCB and played 58 of 59 snaps, recording three tackles (two solo).
- ►At Pittsburgh (Nov. 26): Started at LCB and played 68 of 74 snaps, finishing with two tackles (both solo) and two passes defensed...On Pittsburgh's opening drive, broke up a pass from QB Ben Roethlisberger intended for WR Justin Hunter.
- ▶Vs. Tampa Bay (Dec. 3): Started at LCB and appeared on 74 of 76 plays, recording five tackles (four solo) and a pass defensed...On the Buccaneers' opening series, broke up a pass over the middle intended for WR Mike Evans...Part of a secondary that limited Evans and WR DeSean

Jackson to a combined four receptions for 57 yards.

►At Cleveland (Dec. 10): Started at RCB and played 30 snaps, posting two tackles (both solo)...Left the game early in the fourth quarter due to a back injury and did not return.

7 Brett Hundley, QB, 3rd Year, UCLA

- Played in four regular-season games last season, completing 2 of 10 passes for 17 yards, and served as the No. 2 QB for the other 12 contests. Also saw action in one playoff game.
- Served as the No. 3 QB behind Aaron Rodgers and Scott Tolzien as a rookie in 2015 and was inactive for all 16 regular-season games and both playoff contests.
- Ranked No. 2 in the NFL with 630 passing yards in the 2015 preseason, completing 45 of 65 passes (69.2 percent) for seven TDs with one INT for a 129.6 passer rating (No. 3 in the NFL).
- **2017 SEASON:** Has appeared in nine games with seven starts and has completed 161 of 252 passes (63.9 percent) for 1,534 yards and eight TDs with eight INTs for a 78.0 passer rating...Has rushed for 207 yards and two TDs on 28 carries (7.4 avg.), with 10 of the runs going for 10-plus yards and 18 of them (64.3 percent) picking up first downs...Among QBs with 25-plus rushing attempts, ranks No. 2 in the league in yards per carry.
- ▶Vs. Chicago (Sept. 28): Saw his first action of the season, taking over for QB Aaron Rodgers with just over six minutes remaining and the Packers holding a 35-14 lead...Played three snaps and completed one pass to TE Lance Kendricks for no gain.
- ▶ At Minnesota (Oct. 15): Saw the most significant action of his career to that point, coming in for an injured Rodgers (collarbone) on Green Bay's second series...Took 58 of 66 snaps, throwing for 157 yards and a TD with three INTs on 18-of-33 passing (54.5 percent)...Threw his first career TD pass, finding WR Davante Adams for a 14-yard TD on third down early in the second quarter...Stepped up in the pocket to avoid pressure and found a wide-open Adams near the Minnesota 5 before he took it in for the score...Late in the first half, connected with WR Jordy Nelson on a back-shoulder throw for 26 yards on third-and-6 to the Minnesota 8, setting up a Mason Crosby FG...Late in the fourth quarter, avoided pressure as he rolled to his left, finding Adams down the sideline for a 19-yard gain.
- ▶Vs. New Orleans (Oct. 22): Made his first NFL start, taking over for an injured Rodgers, and completed 12 of 25 passes (48.0 percent) for 87 yards with an INT for a 39.9 rating...Rushed for 44 yards and a TD on three carries (14.7 avg)...Midway through the second quarter, scrambled down the left sideline for a 14-yard TD, the first TD run of his career, breaking a tackle attempt by CB Ken Crawley near the pylon...Later in the second quarter, eluded pressure and took off for a 22-yard run down the middle of the field...Posted the highest rushing average by a Green Bay quarterback (min. three att.) since Bart Starr rushed for 48 yards on three carries (16.0 avg.) at Chicago on Oct. 31, 1965.
- ▶Vs. Detroit (Nov. 6): Started for the second straight game and threw for 245 yards on 26-of-38 passing (68.4 percent) for an 86.0 rating, all career highs...Completed passes to 10 different receivers on the evening and threw for a career-best 13 first downs...Posted a career-long 46-yard completion early in the fourth quarter, finding WR Randall Cobb over the middle as he took it down the sideline to the Detroit 21...The pass helped set up Hundley's 1-yard TD run four plays later as he became the first QB in team history to register a rushing TD in both of his first two career starts with the Packers...Finished with 22 yards rushing on four attempts (5.5 avg.).
- ▶At Chicago (Nov. 12): Posted a career-high 110.8 passer rating as he completed 18 of 25 passes (72.0 percent) for 212 yards and a TD with no INTs...Averaged 8.48 yards per attempt, the best mark of his career (min. 15 att.)...Completed passes to nine different receivers...Registered a perfect 158.3 rating in the fourth quarter as he connected on five of six passes for 89 yards and a TD...On Green Bay's opening drive of the game, found Cobb on a slant for a 38-yard pickup to the Chicago 49...With Green Bay leading 16-13 midway through the fourth quarter, led the offense on an eight-play, 75-yard drive that was capped off with his 19-yard TD pass to Adams...Two plays before the TD pass, scrambled to his left for a 17-yard gain to the Chicago 20 on third-and-2...On the score to Adams, rolled to his right and then found Adams on a back-shoulder throw in the

front of the end zone near the pylon for the TD...After Chicago kicked a FG to make it a one-score game, connected with Adams again, this time on a third-and-10 on a perfectly thrown deep pass down the sideline that Adams hauled in with one hand for a 42-yard gain to the Chicago 23 with just over two minutes remaining in the game.

►Vs. Baltimore (Nov. 19): Threw for 239 yards on 21-of-36 passing (58.3 percent) with three INTs for a 43.6 rating...Rushed for 19 yards on three carries (6.3 avg.).

▶At Pittsburgh (Nov. 26): Registered a career-high 134.3 passer rating, connecting on 17 of 26 passes (65.4 percent) for 245 yards and a career-best three TDs with no INTs...Threw TD passes of 39, 54 and 55 yards to become the first QB in the league to have three TD passes of 35-plus yards in a game this season... Became the first Packer to accomplish that feat since Rodgers did so vs. Chicago on Nov. 9, 2014, and became the first Green Bay QB to have two TD passes of 50-plus yards since Rodgers in that same Chicago game...Posted a career-best four completions of 25-plus yards...Registered a perfect 158.3 passer rating on third down, completing 6 of 7 passes for 120 yards and two TDs... Threw TD passes on the first two drives, finding a wide-open Cobb down the left sideline for a 39-yard TD on the first series and then connecting with RB Jamaal Williams on a screen pass for a 54-yard TD late in the first quarter...Connected with Adams for his third TD pass of the evening on the opening drive of the second half with a 55-yard scoring strike down the right sideline.

▶Vs. Tampa Bay (Dec. 3): Posted a career-high 66 rushing yards on seven attempts (9.4 avg.), the most by a Green Bay QB since Don Majkowski rushed for 88 yards on eight carries at Detroit on Sept. 30, 1990...Completed 13 of 22 passes for 84 yards with one INT for a 48.3 passer rating...Picked up 14 yards on a read-option run on Green Bay's game-tying drive late in the fourth quarter and posted an 18-yard run in overtime to the Tampa Bay 41 on the game-winning drive...Became just the fifth NFL QB this season to rush for 65-plus yards in a game (Cam Newton, Russell Wilson, Alex Smith, DeShaun Watson).

▶At Cleveland (Dec. 10): Threw for a career-high 265 yards and matched his career high with three TD passes on 35-of-46 passing for a 111.2 passer rating...Became just the second QB in team history (Rodgers, twice) to register a 110-plus passer rating in three-plus consecutive road starts...His 76.1 completion percentage was a career high and was the best single-game mark in team history among QBs with 35-plus completions...His 35 completions are tied for the third most in a game in franchise annals...Completed 27 of 33 passes (81.8 percent) for 185 yards and two TDs for a 110.2 rating in the second half/OT...On Green Bay's opening series of the game, rolled out to his right to avoid pressure from LB Christian Kirksey and found a wide-open Williams down the sideline for a 30-yard TD...With 17 seconds remaining and the Packers trailing, 21-14, found Adams on a back-shoulder throw for a 1-yard TD to tie the game and send it into overtime...Connected with Adams again on Green Bay's first possession in OT, finding him over the middle before Adams spun away from Cleveland defenders to take it in for a game-winning 25-yard TD...Helped the Packers post back-to-back wins in overtime for the first time in team history...Added 31 rushing yards on seven carries (4.4 avg.), highlighted by a 19-yard run early in the third quarter on a third-and-5.

83 Jeff Janis, WR, 4th Year, Saginaw Valley State

- Played in all 16 games for the second straight season in 2016 and was one of only two players on the team (FB Aaron Ripkowski) to register both a rushing TD and a receiving TD.
- Posted a career-high 11 receptions for a career-best 93 yards (8.5 avg.) and a TD in '16.
- Recorded 20 tackles on special teams over the past two seasons, including a career-high 15 stops in 2015.
- Has registered a 26.3-yard average on 20 career kickoff returns, the fifthbest mark by a Packer with 20-plus returns.

2017 SEASON: Has played in all 13 games, seeing time primarily on special teams...Has returned two kickoffs for 28 yards (14.0 avg.)...Has posted five tackles on special teams (tied for No. 2 on the team).

►Vs. Seattle (Sept. 10): Played 19 snaps on special teams and three on offense...Served as the kickoff returner, but did not have any returns...

Posted a tackle on special teams.

- ►At Atlanta (Sept. 17): Appeared on 19 plays on special teams and one on offense.
- ▶Vs. Cincinnati (Sept. 24): Posted a tackle on special teams.
- ►Vs. Chicago (Sept. 28): Served as the kickoff returner and played one snap on offense.
- ►At Dallas (Oct. 8): Posted his first kickoff return of the season, a 17-yarder in the fourth quarter...Early in the fourth quarter, tackled WR Ryan Switzer for a 1-yard loss at the Dallas 12 on Justin Vogel's 59-yard punt.
- ▶At Minnesota (Oct. 15): Had one kickoff return for 11 yards.
- ►Vs. New Orleans (Oct. 22): Appeared on 10 plays on special teams and recorded a tackle.
- ▶Vs. Detroit (Nov. 6): Played five snaps on special teams.
- ►At Chicago (Nov. 12): Appeared on one play on offense and 15 on special teams.
- ▶Vs. Baltimore (Nov. 19): Played nine snaps on special teams.
- ▶At Pittsburgh (Nov. 26): Appeared on 13 plays on special teams.
- ►Vs. Tampa Bay (Dec. 3): Played 14 snaps on special teams and registered a tackle...Also played one snap on offense.
- ▶At Cleveland (Dec. 10): Appeared on 14 plays on special teams.

74 Ulrick John, T, 4th Year, Georgia State

- Started three games at RT for the Arizona Cardinals in 2016 before suffering a season-ending shoulder injury. Was on Arizona's practice squad for the first three games this season before signing with Green Bay.
- Entered the league as a seventh-round draft choice (232nd overall) with the Indianapolis Colts in 2014. Was on injured reserve with the Colts as a rookie in 2014 and spent time on their practice squad in 2015 before signing with Miami in November, appearing in two games for the Dolphins that season

2017 SEASON: Has played in four games...Dressed, but did not play, in three others and was inactive for two contests...Was signed to Green Bay's 53-man roster from Arizona's practice squad on Sept. 26.

- ▶Vs. Chicago (Sept. 28): Dressed, but did not play.
- ▶At Dallas (Oct. 8): Dressed, but did not see any action.
- ►At Minnesota (Oct. 15): Played the final 32 snaps of the game at RT, taking over for an injured Bryan Bulaga (concussion) after Justin McCray moved over to LT for an injured David Bakhtiari (hamstring) in the fourth quarter.
- ▶Vs. New Orleans (Oct. 22): Dressed, but did not play.
- ▶Vs. Detroit (Nov. 6): Inactive (healthy scratch).
- ▶At Chicago (Nov. 12): Played six snaps on special teams.
- ▶Vs. Baltimore (Nov. 19): Dressed, but did not play.
- ►At Pittsburgh (Nov. 26): Appeared on three plays on offense as an extra lineman and played five snaps on special teams.
- ►Vs. Tampa Bay (Dec. 3): Played two snaps on offense as an extra lineman and also appeared on two plays on special teams.
- ▶At Cleveland (Dec. 10): Inactive (healthy scratch).

33 Aaron Jones, RB, Rookie, Texas-El Paso

- Finished his career at UTEP ranked No. 1 in rushing yards (4,114) and 100-yard rushing games (17), No. 2 in rushing touchdowns (33) and all-purpose yards (4,760), and No. 3 in rushing attempts (658) and points (240).
- Ranked No. 4 in the country with 1,773 rushing yards in 2016, a total that also set the single-season school record at Texas-El Paso, and ranked No. 3 in the nation in rushing yards per game (147.8).
- Averaged 7.7 yards on 229 carries last season, the best mark in the country among players with 150-plus rushing attempts in 2016.

2017 SEASON: Has played in 10 games with four starts...Has posted a team-high 388 rushing yards and four TDs on 75 carries (5.2 avg.)... Among RBs with 75-plus rushing attempts, ranks No. 3 in the NFL in rushing average...Has registered two 125-yard rushing games, tied for the most in franchise history by a Green Bay rookie (John Brockington, 1971; Eddie Lacy, 2013)...Is tied for No. 3 in the NFL this season in 125-yard rushing games...Has added eight receptions for 16 yards (2.0 avg.) and a tackle on special teams.

- ▶Vs. Seattle (Sept. 10): Inactive (healthy scratch).
- ►At Atlanta (Sept. 17): Made his NFL debut, appearing on eight plays on special teams.
- ▶Vs. Cincinnati (Sept. 24): Played 12 snaps on special teams.
- ▶Vs. Chicago (Sept. 28): Saw the most significant action of his career with injuries to RBs Ty Montgomery and Jamaal Williams, appearing on 30 plays and rushing for 49 yards and a TD on 13 carries (3.8 avg.)... Following a 58-yard completion from QB Aaron Rodgers to WR Jordy Nelson in the second quarter, took a handoff from Rodgers and scored on a 2-yard run up the middle, his first touchdown in the NFL...Also posted a tackle on special teams.
- ▶At Dallas (Oct. 8): With Montgomery (ribs) sidelined, made his first NFL start and rushed for 125 yards and a TD on 19 carries (6.6 avg.)... Became the first Green Bay rookie to record a 100-yard rushing game in his first career start since Samkon Gado (103 yards at Atlanta, Nov. 13, 2005)...Posted a career-high five carries of 10-plus yards and rushed for a career-best seven first downs...Late in the first half, made a diving reception near the sideline for a 9-yard gain to the Dallas 7 before taking it up the middle on the next play for a 7-yard TD run, his second straight game with a TD...Midway through the third quarter, had a career-long 22-yard run, first going left before cutting it back to the right as he took it down the middle of the field...On the Packers' game-winning drive, had a key 15-yard run to the Dallas 32, getting out of bounds to stop the clock with 39 seconds remaining.
- ► At Minnesota (Oct. 15): Led the team with 41 rushing yards on 13 attempts (3.2 avg.) in 43 snaps of action... Added a 1-yard reception.
- ▶Vs. New Orleans (Oct. 22): Started for the second time on the season and led the team with a career-high 131 rushing yards and a TD on 17 carries (7.7 avg.), his second 100-yard rushing effort in three games...His 17 carries were the fewest by a Green Bay rookie with 125-plus rushing yards in a game...Posted the longest run by a Packer this season with his 46-yard TD run on the opening drive of the game, the longest rushing TD for Green Bay since RB James Starks' 65-yard TD run vs. San Diego on Oct. 18, 2015...Racked up 70 rushing yards on four attempts (17.5 avg.) on Green Bay's first series, going up the middle untouched on the 46-yard score...Late in the third quarter, bounced a run out to the right and took it down the sideline for a 22-yard pickup.
- ►Vs. Detroit (Nov. 6): Started and played 20 snaps, finishing with 12 yards rushing on five attempts (2.4 avg.) and two receptions for -1 yards. ►At Chicago (Nov. 12): Started for the third straight game, but was limited to just three carries for 12 yards (4.0 avg.) before sustaining a knee injury on the opening drive that would sideline him for the remainder of the game.
- ▶Vs. Baltimore (Nov. 19): Inactive (knee).
- ►At Pittsburgh (Nov. 26): Inactive (knee).
- ▶Vs. Tampa Bay (Dec. 3): Made his return after missing two games due to a knee injury and posted a game-winning 20-yard TD run on the eighth offensive play of overtime, his lone carry of the game...Took the handoff from QB Brett Hundley and initially ran up the middle before bouncing it out to the left and outrunning a host of Tampa Bay defenders for the TD...It marked Green Bay's first walkoff win in OT on a TD run since RB James Hargrove scored from 7 yards out in a 16-10 overtime win vs. Phiadelphia on Oct. 18, 1987 (replacement game).
- ►At Cleveland (Dec. 10): Saw limited action on offense, carrying the ball four times for minus-2 yards (-0.5 avg.).

27 Josh Jones, S, Rookie, North Carolina State

- Started 32 of 38 games played in three seasons at North Carolina State, finishing each season in the top five on the team in tackles (No. 5 in 2014, No. 3 in 2015 and No. 1 in 2016).
- Named honorable mention All-ACC as a junior after ranking No. 9 in the ACC with a career-best 109 tackles (62 solo). Was the first Wolfpack player since 2013 to eclipse the 100-tackle mark.
- As a redshirt freshman in 2014, recorded a career-best four interceptions that he returned for a career-high 37 yards. Ranked No. 2 in the ACC in interceptions among all players and No. 4 nationally among freshmen.
- 2017 SEASON: Has played in all 13 games with four starts (three at SS, one at inside LB) and has posted 58 tackles (53 solo), five tackles for a

- loss, two sacks, three QB pressures, two QB hits, an interception and five passes defensed...Also has registered five tackles on special teams (tied for No. 2 on the team).
- ►Vs. Seattle (Sept. 10): Played 21 snaps on special teams, tied with LB Kyler Fackrell for the most on the team, and posted a tackle.
- ▶At Atlanta (Sept. 17): Saw the first action of his career on defense, appearing on 29 plays with S Kentrell Brice departing late in the second quarter due to a groin injury...Brought down RB Devonta Freeman for a 1-yard loss on a fourth-quarter run...Also played 25 snaps on special teams and registered a tackle.
- ►Vs. Cincinnati (Sept. 24): Made his first NFL start, opening at inside LB, and posted a career-high 11 tackles (10 solo), three tackles for a loss and two sacks...Became the first rookie defensive back in team history to record two sacks in a game...Midway through the first quarter, came unblocked off the left side to sack QB Andy Dalton for a 6-yard loss on third down to force a Cincinnati punt...In the second quarter, came up from his inside-LB spot to bring down RB Joe Mixon for a 1-yard loss on a run... Late in the third quarter, came off the right side and blew by TE Tyler Kroft to get to Dalton again on third down for an 8-yard sack, forcing the Bengals to settle for a FG attempt by K Randy Bullock that went wide right...On the opening drive of overtime, immediately brought down Kroft after he made a catch in the flat, stopping him for just a 1-yard gain on third-and-6 to force a Cincinnati punt.
- ▶Vs. Chicago (Sept. 28): Appeared on 51 of 65 defensive plays and posted five tackles (all solo).
- ►At Dallas (Oct. 8): Played 38 snaps on defense and registered three tackles (all solo).
- ►At Minnesota (Oct. 15): Appeared on 30 plays on defense and 19 on special teams...Posted a solo tackle, two QB pressures, two QB hits and a pass defensed...On the final play of the first half, broke up a Hail Mary pass in the end zone thrown by QB Case Keenum.
- ►Vs. New Orleans (Oct. 22): Played 52 snaps on defense, posting four tackles (all solo), and 20 snaps on special teams.
- ►Vs. Detroit (Nov. 6): Started at SS with Morgan Burnett opening the game at inside LB...Played all 68 snaps and registered eight tackles (all solo), including a tackle for a loss...Early in the second quarter, brought down RB Theo Riddick for a 4-yard loss on a run.
- ►At Chicago (Nov. 12): Started at SS in place of an injured Burnett (groin), appearing on all 60 snaps and posting five tackles (all solo) and a QB pressure.
- ►Vs. Baltimore (Nov. 19): Started for Burnett at SS for the third straight game and played all 59 snaps...Led the secondary with eight-tackles (all solo).
- ►At Pittsburgh (Nov. 26): Played 26 snaps on defense and posted four tackles (three solo)...Led the team with a career-high two tackles on special teams.
- ►Vs. Tampa Bay (Dec. 3): Appeared on 60 snaps and registered five tackles (three solo)...Part of a secondary that limited WRs Mike Evans and DeSean Jackson to a combined four receptions for 57 yards.
- ▶ At Cleveland (Dec. 10): Played 49 of 58 snaps on defense, recording a solo tackle, an interception and a career-high three passes defensed... Late in the first half, broke up a deep pass intended for WR Josh Gordon near the goal line...With just under three minutes remaining and the Packers trailing, 21-14, broke up QB DeShone Kizer's pass intended for TE David Njoku on third down, forcing a Cleveland punt that would get the ball back to Green Bay's offense...On the first possession of overtime, posted his first career interception, leaping to make the catch of a QB DeShone Kizer pass that had sailed high into the air after Kizer's arm was hit by LB Clay Matthews...Added a tackle on special teams.

84 Lance Kendricks, TE, 7th Year, Wisconsin

- Started a career-high 16 games for the Los Angeles Rams in 2016 and posted a career-best 50 receptions for 499 yards (10.0 avg.) and two TDs, becoming just the fifth tight end in franchise history to register 50-plus catches in a season.
- Registered a career-high seven catches in back-to-back games last season (Weeks 7, 9), the first tight end in Rams history to record seven-plus receptions in consecutive games.

- Posted 17 TD catches during his six seasons with the Rams, the second most by a TE in franchise history behind only Damone Johnson (18, 1986-92).
- Has played in 106 of a possible 109 games during his career, appearing in all 16 contests three times and in 15 games each of the other three seasons.
- **2017 SEASON:** Has played in all 13 games with six starts and has 13 receptions for 162 yards (12.5 avg.) and a TD...Has added three tackles on special teams, which is tied for No. 3 on the team.
- ►Vs. Seattle (Sept. 10): Appeared on 21 plays and caught two passes for 18 yards (9.0 avg.).
- ►At Atlanta (Sept. 17): Played 13 snaps on offense and seven on special teams.
- ▶Vs. Cincinnati (Sept. 24): Got his first start in a Green Bay uniform, opening the game as the Packers started two tight ends...Caught two passes for 52 yards (26.0 avg.) and a TD...On Green Bay's opening drive of the game, drew a 33-yard pass-interference penalty on CB Adam Jones that gave the Packers the ball at Cincinnati's 27...Capped the drive off with a 1-yard TD catch from QB Aaron Rodgers, his first TD as a Packer, freeing himself from DT Ryan Glasgow to make a wide-open catch in the end zone...On Green Bay's opening play of the second half, came back to make a catch from Rodgers at the Green Bay 43, spinning away from a tackle attempt by CB Dre Kirkpatrick and taking it down the middle of the field for a 51-yard gain to the Cincinnati 24, the second-longest catch of his career. ▶Vs. Chicago (Sept. 28): Appeared on 18 plays and had one catch for
- for a 2-yard loss on a second-quarter punt return.

 ►At Dallas (Oct. 8): Played 18 snaps on offense and had a 24-yard reception...On Green Bay's opening drive, found an opening down the seam to make a 24-yard grab to the Dallas 12, helping to set up Rodgers' 10-yard TD pass to WR Davante Adams two plays later.

no gain...Added a tackle on special teams, bringing down RB Tarik Cohen

- ► At Minnesota (Oct. 15): Appeared on six plays on offense and 12 on special teams...Brought down CB Marcus Sherels for a 5-yard loss at the Minnesota 18 on a second-quarter punt return.
- ►Vs. New Orleans (Oct. 22): Played 14 snaps on offense and 11 on special teams in his 100th career regular-season game...Posted a tackle on special teams.
- ►Vs. Detroit (Nov. 6): Started and played 29 snaps, posting two receptions for 32 yards (16.0 avg.)...Made a 21-yard grab down the middle of the field late in the fourth quarter.
- ►At Chicago (Nov. 12): Started and played 46 snaps, posting a 9-yard reception to convert a third-and-5 in the third quarter...Helped block for an offense that racked up 160 yards rushing on 37 attempts (4.3 avg.).
- ►Vs. Baltimore (Nov. 19): Started and appeared on 38 plays, posting a 5-yard reception.
- ► At Pittsburgh (Nov. 26): Started and played 29 snaps.
- ►Vs. Tampa Bay (Dec. 3): Appeared on 30 plays and had an 11-yard reception.
- ►At Cleveland (Dec. 10): Started and played a season-high 49 snaps, catching two passes for 11 yards (5.5 avg.).

40 Joe Kerridge, FB, 2nd Year, Michigan

- Played in eight games for the Packers as a rookie in 2016 and registered two tackles on special teams. Also played in one postseason contest.
- Spent the first five weeks on Green Bay's practice squad last season before being signed to the active roster on Nov. 5.
- Entered the NFL as an undrafted free agent with the Washington Redskins in May 2016 and had a brief stint on Washington's practice squad early last season.
- 2017 SEASON: Has played in four games and has one catch for 3 yards...Was signed to the active roster from the practice squad on Nov. 18...Was signed to Green Bay's practice squad on Oct. 30...Was placed on injured reserve by the Packers on Sept. 2 and then released from IR on Sept. 8.
- ▶Vs. Seattle (Sept. 10): Appeared on one play on special teams.
- ► At Atlanta (Sept. 17): Inactive due to a hamstring injury he sustained in Week 1 vs. Seattle.
- ▶Vs. Baltimore (Nov. 19): Played three snaps on ofense late in the

first quarter and posted the first reception of his NFL career, a 3-yard catch from QB Brett Hundley.

- ▶At Pittsburgh (Nov. 26): Appeared on eight plays on special teams.
- ▶Vs. Tampa Bay (Dec. 3): Played seven snaps on special teams.
- ▶At Cleveland (Dec. 10): Appeared on eight plays on special teams.

20 Kevin King, CB, Rookie, Washington

- Started all 14 games at cornerback as a senior in 2016, earning honorable mention All-Pacific-12 recognition as he helped the Huskies to their first conference title since 2000 and their first College Football Playoff berth.
- Led the team with a career-high 15 passes defensed in 2016, contributing to a defense that ranked No. 2 in the Pac-12 and No. 22 in the country in passing yards allowed per game (192.6).
- Earned honorable mention All-Pac-12 recognition as a junior in 2015, a season that saw him rank No. 2 on the team with a career-high three interceptions.
- **2017 SEASON:** Appeared in nine games with five starts and registered 31 tackles (23 solo), a tackle for a loss and eight passes defensed...Also posted a tackle on special teams...Was placed on injured reserve (shoulder) on Dec. 6.
- ►Vs. Seattle (Sept. 10): Appeared on six plays on defense and six on special teams...Recorded an assisted tackle and a pass defensed in his NFL debut.
- ►At Atlanta (Sept. 17): Saw his most significant action as a pro, appearing on 46 of 58 snaps on defense and recording three tackles (two solo) and two passes defensed...Late in the first half, broke up a QB Matt Ryan pass over the middle intended for WR Julio Jones...Late in the third quarter, came up to bring down RB Tevin Coleman for no gain on a pass in the flat.
- ►Vs. Cincinnati (Sept. 24): Started his first NFL game and played all 61 snaps, opening at RCB with CB Davon House (quadricep) sidelined and CB Damarious Randall starting in House's place at LCB...Registered a career-high seven tackles (six solo).
- ►Vs. Chicago (Sept. 28): Started at RCB and played 61 of 65 snaps, finishing with two tackles (both solo)...Added a tackle on special teams.
- ►At Dallas (Oct. 8): Started at RCB, but was forced to leave the game late in the first quarter after sustaining a concussion...On the Cowboys' opening play, came up to drill RB Ezekiel Elliott for a 4-yard loss on a swing pass...Finished with two tackles (both solo) in his limited action.
- ▶At Minnesota (Oct. 15): Inactive (concussion).
- ►Vs. New Orleans (Oct. 22): Started at RCB and played 50 snaps, posting six tackles (two solo).
- ▶Vs. Detroit (Nov. 6): Started at RCB and appeared on 63 of 68 plays, posting four tackles (three solo) and a team-best two passes defensed... Midway through the fourth quarter, broke up a slant pass from QB Matthew Stafford intended for WR Marvin Jones Jr.
- ►At Chicago (Nov. 12): Played 40 snaps and registered two tackles (both solo) and a team-high two passes defensed...Late in the first half, broke up a deep pass down the sideline from QB Mitchell Trubisky to WR Joshua Bellamy.
- ▶Vs. Baltimore (Nov. 19): Inactive (shoulder).
- ► At Pittsburgh (Nov. 26): Played 39 snaps and registered four tackles (all solo) and a pass defensed... Broke up a slant pass to WR Martavis Bryant on Pittsburgh's opening series.
- ▶Vs. Tampa Bay (Dec. 3): Inactive (shoulder).

63 Corey Linsley, C, 4th Year, Ohio State

- Started at center in all 38 contests he has played in during his first three seasons in the NFL (2014-16).
- Part of an offense that averaged 26.8 points per game from 2014-16, No. 2 in the league over that span behind only New England (28.6 ppg).
- Started every game in 2014, becoming the first rookie center to open every game for the Packers since the league went to a 16-game schedule in 1978.
- Was named to the PFWA's All-Rookie team in '14, the first Green Bay center to be honored since its inception in 1974.
- **2017 SEASON:** Has started all 13 games at C...Has helped the offense rank No. 3 in red-zone scoring (64.9 percent), tied for No. 5 in rushing TDs

- (13), tied for No. 6 in fewest giveaways (15) and tied for No. 6 in 10-play drives (25)...Part of an offense that has posted four 160-yard rushing games, tied for No. 6 in the NFL.
- ►Vs. Seattle (Sept. 10): Started at C and played all 82 snaps, helping the offense rack up 26 first downs, the top mark by the Packers in a season opener since 2002 (29 vs. Atlanta), and a 39:13 time of possession, the best mark by Green Bay since Week 7 last season vs. Chicago (39:36)... Helped protect QB Aaron Rodgers as he threw for 311 yards and a TD on 28-of-42 passing.
- ► At Atlanta (Sept. 17): Started at C and played all 76 snaps, helping to protect Rodgers as he threw for 343 yards and two TDs on 33-of-50 passing.
- ►Vs. Cincinnati (Sept. 24): Started at C and played all 70 snaps, helping to block for Rodgers as he posted his franchise-record fifth consecutive 300-yard passing game with 313 yards and three TDs with one INT on 28-of-42 passing for a 102.6 passer rating.
- ►Vs. Chicago (Sept. 28): Started at C and played all 55 snaps, helping to block for Rodgers as he threw a season-high four TD passes on 18-of-26 passing for 179 yards.
- ►At Dallas (Oct. 8): Started at C and played all 60 snaps, helping the offense rack up a season-high 160 rushing yards on 25 carries (6.4 avg.), highlighted by a 125-yard effort from rookie RB Aaron Jones on 19 attempts (6.6 avg.)...It marked just the second time in the past 14 seasons (Week 15 at Chicago in 2016) that the Packers rushed for 160-plus yards on 25 or fewer carries...Also helped protect Rodgers as he threw three TD passes, his third straight game with three-plus TD passes.
- ►At Minnesota (Oct. 15): Started at C and played all 66 snaps, one of only two offensive linemen to appear on every play (G Jahri Evans).
- ►Vs. New Orleans (Oct. 22): Started at C and played all 55 snaps, helping the offense register a season-high 181 rushing yards and a season-best two rushing TDs on 24 carries (7.5 avg.), highlighted by Jones' season-best 131 yards and a TD on 17 attempts (7.7 avg.).
- ►Vs. Detroit (Nov. 6): Started at C and played all 59 snaps, helping to protect QB Brett Hundley as he completed 26 of 38 passes for 245 yards.
- ►At Chicago (Nov. 12): Started at C and played all 66 snaps, helping the offense rush for 160 yards on 37 carries (4.3 avg.), the most rushing yards allowed by the Bears on the season...Blocked for Hundley as he completed 18 of 25 passes for 212 yards and a TD for a 110.8 passer rating.
- ▶Vs. Baltimore (Nov. 19): Started at C and played all 67 snaps.
- ►At Pittsburgh (Nov. 26): Started at C and played all 55 snaps, helping to protect Hundley as he posted a career-high 134.3 passer rating by connecting on 17 of 26 passes for 245 yards and three TDs with no INTs... Threw a block on LB Ryan Shazier to help spring RB Jamaal Williams for a 54-yard TD catch on a screen pass late in the first quarter.
- ▶Vs. Tampa Bay (Dec. 3): Started at C and played all 55 snaps, helping the offense register a season-high 199 rushing yards and two TDs on 29 carries (6.9 avg.)...Blocked for Williams, who registered a career-high 113 yards and a TD on the ground on 21 attempts (5.4 avg.)...Also helped Hundley rush for a career-high 66 yards, the first time in franchise history (since 1933) that the Packers had a 100-yard rusher and a QB rush for 65-plus yards in the same game...Helped clear holes for the Packers to rush for 128 yards on 16 attempts (8.0 avg.) on first down.
- ►At Cleveland (Dec. 10): Started at C and played all 76 snaps, helping protect Hundley as he was only sacked once on the afternoon and completed a career-high 35 of 46 passes (76.1 percent) for 265 yards and three TDs with no INTs for a 111.2 rating...Part of an offense that converted 8 of 10 third downs in the second half/overtime.

94 Dean Lowry, DE, 2nd Year, Northwestern

- Played in 15 games as a rookie and registered 14 tackles (eight solo), two sacks, three tackles for a loss, nine QB pressures and three QB hits.
- Posted sacks in back-to-back games, recording one in Week 13 vs.
 Houston and one in Week 14 vs. Seattle.
- Appeared in all three postseason contests and posted two tackles (one solo) and a QB pressure.
- **2017 SEASON:** Has played in all 13 games with 11 starts and has registered 27 tackles (17 solo), two sacks, six tackles for a loss, a fumble recovery for a TD, seven QB hits and three QB pressures.

- ▶Vs. Seattle (Sept. 10): Started and played 15 snaps on defense.
- ►At Atlanta (Sept. 17): Appeared on 34 plays on defense and posted three tackles (all assisted).
- ►Vs. Cincinnati (Sept. 24): Started and played 37 snaps, posting two tackles (both solo), including a tackle for a loss, and a pass defensed... Stopped RB Joe Mixon for a 1-yard loss on a run on Cincinnati's opening drive of the game.
- ►Vs. Chicago (Sept. 28): Started and played a season-high 47 snaps, recording an assisted tackle and a QB hit.
- ►At Dallas (Oct. 8): Started and played 29 snaps, posting two tackles (one solo)...Chased down RB Ezekiel Elliott and tackled him near the side-line for no gain on a third-and-1 in the second guarter.
- ►At Minnesota (Oct. 15): Started and appeared on 34 plays, recording two tackles (one solo), two QB pressures and two QB hits.
- ►Vs. New Orleans (Oct. 22): Started and played 27 snaps on defense, posting a solo tackle and a QB hit...On the first play from scrimmage in the second half, fought off a block from G Josh LeRibeus to bring down RB Mark Ingram for a 2-yard loss on a run to the right.
- ▶Vs. Detroit (Nov. 6): Played 29 snaps on defense and registered two tackles (both solo), two tackles for a loss and a half-sack...Early in the second quarter, blew past T Rick Wagner to get into the backfield and bring down RB Ameer Abdullah for a 2-yard loss...Early in the third quarter, bulled over TE Darren Fells to get to QB Matthew Stafford with LB Nick Perry for a shared 8-yard sack.
- ►At Chicago (Nov. 12): Started and played 18 snaps, posting an assisted tackle...Helped limit the Bears to just 55 rushing yards on 17 attempts (3.2 avg.).
- ►Vs. Baltimore (Nov. 19): Started and appeared on 29 plays, posting four tackles (three solo) and a sack...Late in the third quarter, drove back RT Austin Howard to get to QB Joe Flacco for a shared 6-yard sack with LB Ahmad Brooks.
- ►At Pittsburgh (Nov. 26): Started and played 33 snaps, finishing with two assisted tackles.
- ▶Vs. Tampa Bay (Dec. 3): Started and played 38 snaps, finishing with four tackles (all solo), a sack, a fumble recovery, a QB pressure and a QB hit...Posted his first career TD, catching a QB Jameis Winston fumble forced by DT Kenny Clark at the Green Bay 38 late in the second quarter, a fumble he returned 62 yards for a TD...It marked the longest fumble-return TD by the Packers since DE Keith McKenzie's 88-yard return for a score at Pittsburgh on Nov. 9, 1998, and was the first by the Packers since CB Casey Hayward's 49-yard TD return vs. Philadelphia on Nov. 16, 2014...Midway through the third quarter, came through untouched to sack Winston for a 14-yard loss on third down and force a Tampa Bay punt.... Became just the seventh Green Bay player (since 1982) to register a sack and a defensive TD in the same game...Earned NFC Defensive Player of the Week honors for his performance.
- ►At Cleveland (Dec. 10): Started and appeared on 27 plays, posting four tackles (three solo).

50 Blake Martinez, LB, 2nd Year, Stanford

- Played in 13 games with nine starts at ILB as a rookie last season and ranked No. 5 on the team with 62 tackles (46 solo), a sack, four tackles for a loss, two QB hits, two QB pressures, an interception and five passes defensed.
- Part of a run defense that ranked No. 8 in the league in rushing yards allowed per game (94.7) and No. 7 in runs of 10-plus yards allowed (37) in 2016.
- Appeared in all three postseason games with one start and recorded five tackles (four solo), including a tackle for a loss, and added a tackle on special teams.
- **2017 SEASON:** Has started all 13 games and has registered a teamhigh 130 tackles (88 solo), nine tackles for a loss (No. 2 on the team), a sack, a forced fumble, two fumble recoveries, an interception, three QB pressures, three QB hits and eight passes defensed...Has added a tackle on special teams.
- ►Vs. Seattle (Sept. 10): Started and played 42 of 47 snaps, finishing with five tackles (three solo), including a tackle for a loss...Stopped RB C.J. Prosise for a 1-yard loss on a run late in the second guarter.

- ▶At Atlanta (Sept. 17): Started and played 38 snaps, recording five tackles (all solo), a sack and two tackles for a loss...Late in the third quarter, came through untouched to bring down QB Matt Ryan for an 8-yard sack on third-and-4 to force the Falcons to settle for a FG...Late in the fourth quarter, came off the right side to bring down RB Devonta Freeman for a 1-yard loss on a run.
- ►Vs. Cincinnati (Sept. 24): Started and appeared on 47 of 61 snaps, leading the team with 12 tackles (six solo) and a tackle for a loss...On Cincinnati's opening play of overtime, came up to drill RB Joe Mixon for a 2-yard loss.
- ▶Vs. Chicago (Sept. 28): Started and played 45 snaps, recording eight tackles (five solo) and the first fumble recovery of his career...On Chicago's second drive of the game, recovered a fumble by QB Mike Glennon at the Green Bay 24.
- ►At Dallas (Oct. 8): Started and played 70 of 74 snaps, leading the team with 13 tackles (10 solo)...Added two QB pressures, two QB hits and a pass defensed...Late in the first quarter, fought off a block from FB Keith Smith to get to QB Dak Prescott and break up his pass intended for RB Ezekiel Elliott.
- ►At Minnesota (Oct. 15): Started and played 76 of 77 snaps, leading the team with 14 tackles (12 solo), including two for a loss, and a careerbest three passes defensed...Stopped RB Latavius Murray for a 1-yard loss on a first-quarter run...Late in the first quarter, came up to tackle RB Jerick McKinnon after he caught a swing pass on third-and-6, stopping him for no gain at the Green Bay 48 to force a Minnesota punt...With just over four minutes remaining in the second quarter, dropped back into coverage and deflected a QB Case Keenum pass that was intercepted by CB Damarious Randall at the Green Bay 48 and returned 10 yards to help set up a Mason Crosby FG...Early in the third quarter, came up the middle to trip up Murray for a 3-yard loss on a run.
- ►Vs. New Orleans (Oct. 22): Started and appeared on 75 of 76 snaps, pacing the team with 15 tackles (13 solo)...Added a tackle on special teams.
- ►Vs. Detroit (Nov. 6): Started and played all 68 snaps, leading the team in tackles for the fourth straight game with 12 stops (eight solo)... Recorded the first forced fumble of his career, punching the ball out from RB Ameer Abdullah on the first play of the fourth quarter on a run up the middle, a fumble that was recovered by Detroit...Helped limit the Lions to just 64 rushing yards on 33 carries (1.9 avg.), just the fourth time since the 1970 AFL-NFL merger that the Packers allowed 65 or fewer rushing yards on 30-plus attempts by an opponent.
- ►At Chicago (Nov. 12): Started and played all 60 snaps, recording three tackles (two solo), a tackle for a loss and a pass defensed...Broke up a QB Mitchell Trubisky pass intended for RB Tarik Cohen late in the first quarter, nearly making the interception.
- ►Vs. Baltimore (Nov. 19): Started and was one of three defensive players to appear on all 59 snaps...Led the team with nine tackles (four solo), including a stop of RB Alex Collins for a 6-yard loss on a short pass early in the second quarter...Helped limit the Ravens to just 58 rushing yards on 26 carries (2.2 avg.).
- ▶At Pittsburgh (Nov. 26): Started and played all 74 snaps, leading the team with a career-best 17 tackles (10 solo) along with a tackle for a loss, an interception, a fumble recovery and two passes defensed... Midway through the third quarter, made a sliding interception of a QB Ben Roethlisberger pass that had been deflected at the line by LB Ahmad Brooks, making the INT at the Pittsburgh 48 and returning it 3 yards to the 45...Was involved in another takeaway early in the fourth quarter when he recovered a RB Le'Veon Bell fumble that was forced by S Morgan Burnett at the Green Bay 34...On the next series, tripped up Bell for a 3-yard loss on a run to the right.
- ►Vs. Tampa Bay (Dec. 3): Started and appeared on all 76 snaps, posting 10 tackles (six solo), a pass defensed, a QB pressure and a QB hit... Late in the first quarter, broke up a QB Jameis Winston pass intended for TE Cameron Brate near the sideline.
- ►At Cleveland (Dec. 10): Started and played all 58 snaps, tying for the team lead with seven tackles (four solo)...Early in the second quarter, tackled RB Isaiah Crowell for a 1-yard loss on a pass in the flat.

52 Clay Matthews, LB, 9th Year, Southern California

- Has earned six Pro Bowl selections in his eight-year career, two more than any Packers linebacker and tied with DE Reggie White for the secondmost selections by a defensive player in team history, trailing only S Willie Wood (eight).
- Ranks No. 1 on the Packers' all-time list (since 1982) with 75.0 career sacks after surpassing DE Kabeer Gbaja-Biamila (74.5) in Week 4 this season. Is tied for No. 1 in franchise history (since 1982) with four 10-sack seasons (White and Gbaja-Biamila).
- Became the first player in franchise history to earn Pro Bowl recognition in each of his first four seasons in the league (2009-12).
- **2017 SEASON:** Has started all 11 games he has played in and has posted 45 tackles (30 solo), a team-best 11 tackles for a loss, a team-high 7.5 sacks, a fumble recovery, 11 QB hits (No. 3 on the team) and 17 QB pressures (No. 2 on the team).
- ▶Vs. Seattle (Sept. 10): Started at LOLB and played 43 of 49 snaps, posting two tackles (both solo) and a QB pressure.
- ▶At Atlanta (Sept. 17): Opened at LOLB and appeared on 52 of 58 plays, finishing with five tackles (all solo), 1.5 sacks, three tackles for a loss, three QB pressures and a QB hit...On Atlanta's second possession, came around on a stunt to get past T Ty Sambrailo on his way to a shared 11-yard sack of QB Matt Ryan with LB Joe Thomas...Early in the second quarter, blew past Sambrailo to team with DT Quinton Dial as they brought down RB Tevin Coleman for a 2-yard loss on a run...Later in the second quarter, shed a block from G Wes Schweitzer on his way to a 10-yard sack of Ryan on third down as the Falcons were forced to settle for a FG.
- ►Vs. Cincinnati (Sept. 24): Started at ROLB and played 49 of 61 snaps...Registered three tackles (all solo).
- ▶Vs. Chicago (Sept. 28): Started at LOLB and appeared on 45 plays, finishing with three tackles (all solo), a sack, a forced fumble, a QB pressure and two QB hits...Became the all-time franchise leader in sacks (since 1982) on the Bears' first offensive play when he beat TE Dion Sims to get to QB Mike Glennon, punching the ball out on the sack, a fumble that was recovered by LB Jake Ryan at the Chicago 3 to set up a Green Bay TD... The sack was the 75th of his career as he moved past Gbaja-Biamila (74.5).
- ▶At Dallas (Oct. 8): Started at ROLB and registered six tackles (five solo), a tackle for a loss and a pass defensed...On the Cowboys' opening drive, fought off a block from T Tyron Smith to bring down RB Ezekiel Elliott for a 4-yard loss on a first-down run...Early in the fourth quarter, drilled TE Jason Witten to break up a short pass over the middle from QB Dak Prescott.
- ►At Minnesota (Oct. 15): Started at ROLB and played 65 snaps, finishing with two tackles (both solo), including a tackle for a loss, a fumble recovery and two QB hits...Early in the second quarter, scooped up a RB Jerick McKinnon fumble at the Green Bay 19, one that was forced by DT Kenny Clark, and returned it down the sideline 63 yards to the Minnesota 18, setting up a 14-yard TD pass from QB Brett Hundley to WR Davante Adams three plays later.
- ▶Vs. New Orleans (Oct. 22): Started at LOLB and appeared on 57 snaps, posting six tackles (three solo), a tackle for a loss and a QB pressure...Early in the fourth quarter, blew by T Ryan Ramczyk to get into the backfield and tackle RB Mark Ingram for a 3-yard loss.
- ►Vs. Detroit (Nov. 6): Started at LOLB and played 42 snaps, recording four tackles (one solo), a QB hit and a QB pressure.
- ►At Chicago (Nov. 12): Started at LOLB and appeared on 52 of 60 defensive plays, registering four tackles (one solo), a tackle for a loss, a pass defensed, three QB pressures and a QB hit...Tripped up RB Jordan Howard for a 1-yard loss on a run in the second quarter despite being held by TE Adam Shaheen...Late in the first half, came across the field to get a piece of QB Mitchell Trubisky's pass intended for WR Kendall Wright... Helped limit the Bears to just 55 rushing yards on 17 attempts (3.2 avg.).
- ▶Vs. Baltimore (Nov. 19): Started at ROLB, but was limited to just 13 snaps before departing the game early in the second quarter due to a groin injury...On Baltimore's first possession, blew by LT James Hurst on the outside to sack QB Joe Flacco for an 8-yard loss on third down...Added a QB hit and a QB pressure.
- ►At Pittsburgh (Nov. 26): Inactive (groin).
- ▶Vs. Tampa Bay (Dec. 3): Started at LOLB and played 56 snaps,

finishing with five tackles (two solo), a season-high three sacks and a QB pressure...It marked his 14th career game with two-plus sacks, moving him into a tie with LB Tim Harris for the third-most games with two-plus sacks in team history (since 1982) behind DEs Reggie White (16) and Kabeer Gbaja-Biamila (15)...Early in the second quarter, drove back RT Caleb Benenoch to get to QB Jameis Winston for a shared 8-yard sack with DT Mike Daniels on third down to force a Tampa Bay punt...Late in the second quarter, fought off a block from Benenoch and chased down Winston for a zero-yard sack...Early in the third quarter, came off the right side untouched to sack Winston for a 6-yard loss...Late in the fourth quarter, posted a shared 3-yard sack with DT Kenny Clark, giving him three sacks on the afternoon for his fourth career three-sack game as he moved into a tie with DE Aaron Kampman for the second-most three-sack games in team history behind only Gbaja-Biamila (six).

▶At Cleveland (Dec. 10): Started at ROLB and played 49 of 58 snaps, posting four tackles (two solo), a sack, a team-high three QB pressures and a team-best three QB hits...Late in the first half, drove back T Shon Coleman to get to QB DeShone Kizer for a 5-yard sack...Registered a sack in his third straight game, giving him five sacks over a three-game span... On the first possession of overtime, chased down Kizer and hit his arm on a third-down throw, causing his pass over the middle to sail high into the air and be intercepted by S Josh Jones at the Cleveland 42.

32 Devante Mays, RB, Rookie, Utah State

- Rushed for 1,225 yards and 12 TDs on 202 carries (6.1 avg.) in two seasons at Utah State (2015-16), appearing in 19 games with eight starts.
- Was limited to just six games as a senior in 2016 due to knee and ankle injuries, but rushed for a career-high 208 yards on just 18 carries (11.6 avg.) and matched his career best with three rushing TDs in the season opener vs. Weber State.
- Led the Aggies in rushing yards (966), rushing attempts (165) and rushing TDs (nine) as a junior in 2015, ranking third in the conference in yards per carry (5.9 avg.).
- **2017 SEASON:** Has played in five games, seeing limited time on offense and special teams...Has three carries for -1 yard (-0.3 avg.)...Dressed, but did not play, in three games and has been inactive for five other contests.
- ►Vs. Seattle (Sept. 10): Appeared on one play on special teams in his NFL debut.
- ►At Atlanta (Sept. 17): Inactive (healthy scratch).
- ▶Vs. Cincinnati (Sept. 24): Played 11 snaps on special teams.
- ▶Vs. Chicago (Sept. 28): Inactive (healthy scratch).
- ▶At Dallas (Oct. 8): Appeared on eight plays on special teams.
- ▶At Minnesota (Oct. 15): Dressed, but did not play.
- ▶Vs. New Orleans (Oct. 22): Inactive (healthy scratch).
- ▶Vs. Detroit (Nov. 6): Dressed, but did not play.
- ▶At Chicago (Nov. 12): Inactive (healthy scratch).
- ►Vs. Baltimore (Nov. 19): Saw his first NFL action from scrimmage, carrying the ball three times for -1 yard.
- ▶At Pittsburgh (Nov. 26): Dressed, but did not play.
- ▶Vs. Tampa Bay (Dec. 3): Played five snaps on special teams.
- ►At Cleveland (Dec. 10): Inactive (healthy scratch).

64 Justin McCray, G, First Year, Central Florida

- Signed by Green Bay as a free agent on March 29, 2017. Entered the league as an undrafted free agent with the Tennessee Titans in 2014 and spent that season on Tennessee's practice squad.
- Played for the Orlando Predators of the Arena Football League in 2016.
- Appeared in 45 games with 32 starts in four seasons at Central Florida (2010-13), with 23 of the starts coming at RG.
- **2017 SEASON:** Has played in 11 games with six starts (four at RT, two at LG)...Has helped the offense rank No. 3 in red-zone scoring (64.9 percent), tied for No. 5 in rushing TDs (13), tied for No. 6 in fewest giveaways (15) and tied for No. 6 in 10-play drives (25)...Part of an offense that has posted four 160-yard rushing games, tied for No. 6 in the NFL.
- ►Vs. Seattle (Sept. 10): Played five snaps on special teams in his NFL debut.
- ► At Atlanta (Sept. 17): Made his first career NFL start, opening at RT in place of an injured Bryan Bulaga (ankle) with T Kyle Murphy starting at

- LT in place of David Bakhtiari (hamstring)...Played all 76 snaps, helping to protect QB Aaron Rodgers as he threw for 343 yards and two TDs on 33-of-50 passing.
- ▶Vs. Cincinnati (Sept. 24): Played 25 snaps on offense, appearing on two plays at LG in place of an injured Lane Taylor late in the first half and then the final 23 snaps of the game at RT in place of an injured Bulaga (ankle).
- ▶Vs. Chicago (Sept. 28): Started at RT in place of Bulaga (ankle) and played all 55 snaps, helping to block for Rodgers as he threw a season-high four TD passes on 18-of-26 passing for 179 yards.
- ►At Dallas (Oct. 8): Started at LG with Lane Taylor sliding over to start at LT in place of Bakhtiari (hamstring)...Played all 60 snaps and helped the offense rack up a season-high 160 rushing yards on 25 carries (6.4 avg.), highlighted by a 125-yard effort from rookie RB Aaron Jones on 19 attempts (6.6 avg.)...It marked just the second time in the past 14 seasons (Week 15 at Chicago in 2016) that the Packers rushed for 160-plus yards on 25 or fewer carries...Also helped protect Rodgers as he threw three TD passes, his third straight game with three-plus TD passes.
- ►At Minnesota (Oct. 15): Did not start, but played 51 of 66 snaps in reserve duty, appearing at three different positions on the offensive line... Took over at LG for an injured Taylor (knee/ankle) early in the second quarter (13 snaps) before kicking out to RT for an injured Bulaga (concussion) for the third quarter (six snaps)...Moved to LT for the fourth quarter in place of an injured David Bakhtiari (hamstring), appearing on 32 snaps.
- ►Vs. New Orleans (Oct. 22): Started at LG in place of an injured Taylor (ankle) and played all 55 snaps...Helped the offense register a season-high 181 rushing yards and a season-best two rushing TDs on 24 carries (7.5 avg.), highlighted by Jones' season-best 131 yards and a TD on 17 attempts (7.7 avg.).
- ►Vs. Detroit (Nov. 6): Played the final 17 snaps of the game at RT in place of an injured Bulaga (knee).
- ►At Chicago (Nov. 12): Started at RT in place of an injured Bulaga (knee) and played all 66 snaps, helping the offense rush for 160 yards on 37 carries (4.3 avg.), the most rushing yards allowed by the Bears on the season...Blocked for Hundley as he completed 18 of 25 passes for 212 yards and a TD for a 110.8 passer rating.
- ▶Vs. Baltimore (Nov. 19): Started at RT and played the first 45 snaps of the game before departing late in the third quarter due to a knee injury.
- ►At Pittsburgh (Nov. 26): Was active, but did not see any action.
- ▶Vs. Tampa Bay (Dec. 3): Dressed, but did not see any action.
- ►At Cleveland (Dec. 10): Appeared on nine plays on offense as an extra lineman and three plays on special teams.

88 Ty Montgomery, RB, 3rd Year, Stanford

- Made the transition from WR to RB last season, appearing in 15 games with six starts and leading the team with 457 rushing yards and three TDs on just 77 carries (5.9 avg.).
- Among NFL running backs with 75-plus carries, ranked No. 1 in the league in 2016 with an average of 5.94 yards per carry. That average also ranks No. 2 in franchise single-season history (min. 75 att.) behind only QB Tobin Rote's 6.88-yard average in 1951 (76-523).
- Was the only player in the NFL last season with 75-plus rushing attempts, 40-plus receptions and 15-plus kickoff returns, also becoming the first player in team history to eclipse each of those marks in a single season.
- Rushed for a career-high 162 yards and two TDs on just 16 carries (10.1 avg.) last season at Chicago in Week 15, the best yardage output by a Packer since RB Samkon Gado ran for 171 yards vs. Detroit on Dec. 11, 2005.
- **2017 SEASON:** Played in eight games with five starts and rushed for 273 yards and three TDs on 71 carries (3.8 avg.)...Also posted 23 receptions for 173 yards (7.5 avg.) and a TD...Was placed on injured reserve (wrist) on Dec. 1.
- ▶Vs. Seattle (Sept. 10): Started and posted a career-high 19 carries for 54 yards (2.8 avg.) and a TD...Scored on a 6-yard run early in the third quarter, giving Green Bay a 7-3 lead that it would not relinquish...Added four receptions for 39 yards (9.8 avg.), including a 20-yard reception early in the fourth quarter...Caught a swing pass from QB Aaron Rodgers, made CB Justin Coleman miss and then broke a tackle by S Earl Thomas to pick

up extra yardage to the Seattle 44.

- ▶At Atlanta (Sept. 17): Rushed for 35 yards and a TD on 10 carries (3.5 avg.), his second straight game with a rushing TD, and added 75 yards and a TD on six receptions (12.5 avg.)...It marked the first time in his career that he posted a rushing TD and a receiving TD in the same game, and he became the first Packer to do so since RB James Starks (vs. Dallas, Dec. 13, 2015)...Became the first Packer to record 75-plus yards receiving, a receiving TD and a rushing TD in the same game since RB Dorsey Levens (92 receiving yards, one receiving TD, two rushing TDs) at Indianapolis on Nov. 16, 1997...On Green Bay's opening drive, came out of the slot to catch a quick pass from Rodgers in the flat, taking it down the sideline for a 23-yard gain to the Atlanta 2... Two plays later, took it in for a 1-yard run off left end to even the game at 7...In the fourth quarter, caught a quick pass from Rodgers, made LB De'Vondre Campbell miss and then took it down the sideline for a 23-yard gain to the Green Bay 38...Would cap the drive off with a 1-yard TD catch on a shovel pass from Rodgers, the 300th career TD pass of Rodgers' career.
- ►Vs. Cincinnati (Sept. 24): Led the team with 35 rushing yards on 12 carries (2.9 avg.) and paced the team with eight receptions for 15 yards (1.9 avg.).
- ►Vs. Chicago (Sept. 28): Started and rushed for 28 yards on five carries (5.6 avg.) on the opening drive, but was forced to leave the game after just five snaps due to a rib injury and did not return.
- ►At Dallas (Oct. 8): Inactive (ribs).
- ► At Minnesota (Oct. 15): Returned to the starting lineup and rushed for 28 yards on 10 carries (2.8 avg.), adding a 3-yard reception.
- ►Vs. New Orleans (Oct. 22): Rushed for 6 yards on four carries (1.5 avg.) and posted a 9-yard reception.
- ►Vs. Detroit (Nov. 6): Led the offense with 33 rushing yards on five attempts (6.6 avg.) and added an 18-yard reception in 24 snaps of action... Late in the first half, picked up 18 yards on a screen pass to the Detroit 35 to help set up K Mason Crosby's 35-yard field goal as time expired in the first half
- ►At Chicago (Nov. 12): Recorded 54 rushing yards and a TD on just six carries (9.0 avg.), but was limited to just 14 snaps before leaving the game late in the first half due to injury (ribs)...Found a hole and took it up the middle to go untouched for a 37-yard TD early in the second quarter, the longest TD run of his career...It marked his fourth career run of 30-plus yards, with all four coming against the Bears.
- ►Vs. Baltimore (Nov. 19): Inactive (ribs).
- ►At Pittsburgh (Nov. 26): Inactive (ribs).

68 Kyle Murphy, T, 2nd Year, Stanford

- Played in three games as a rookie in 2016, seeing limited action at right guard and as an extra lineman.
- Dressed and did not play in one other game last season and was inactive for the other 12 contests (healthy scratch). Also was inactive for all three postseason games.
- **2017 SEASON:** Started the first three games of the season, opening two at LT and one at RT...Was placed on injured reserve (foot) on Sept. 26.
- ▶Vs. Seattle (Sept. 10): Made his first career start in the NFL, opening at RT in place of an injured Bryan Bulaga (ankle)...Played all 82 snaps, helping the offense rack up 26 first downs, the top mark by the Packers in a season opener since 2002 (29 vs. Atlanta), and a 39:13 time of possession, the best mark by Green Bay since Week 7 last season vs. Chicago (39:36)...Helped protect QB Aaron Rodgers as he threw for 311 yards and a TD on 28-of-42 passing.
- ►At Atlanta (Sept. 17): Started for the second straight week, making his first career start at LT as he opened in place of injured David Bakhtiari (hamstring)...Played all 76 snaps, helping to protect Rodgers as he threw for 343 yards and two TDs on 33-of-50 passing.
- ▶Vs. Cincinnati (Sept. 24): Started for the third straight game, opening at LT in place of an injured Bakhtiari (hamstring)...Helped to block for Rodgers as he posted his franchise-record fifth consecutive 300-yard passing game with 313 yards and three TDs with one INT on 28-of-42 passing for a 102.6 passer rating.

87 Jordy Nelson, WR, 10th Year, Kansas State

- Returned to action last season after missing the entire 2015 campaign (knee), catching 97 passes for 1,257 yards (13.0 avg.) and a league-leading 14 TDs on his way to winning the NFL Comeback Player of the Year from *The Associated Press*, the first Packer to earn the honor.
- Ranks No. 3 in franchise history in receptions (544), No. 5 in receiving yards (7,809), No. 2 in TD receptions (69) and No. 3 in 100-yard receiving games (25).
- Is one of only two players in franchise history (WR Sterling Sharpe, 1992-94) to register three straight seasons with 85-plus receptions (2013-14, 2016).
- Is the only player in team annals to record three seasons with 13-plus TD receptions (2011, 2014, 2016) and is the only active player in the league to do so.
- Has posted 1,250-plus receiving yards and 13-plus TD catches in the same season three times in his career (2011, 2014, 2016), the fourth most in NFL history behind only Jerry Rice (six), Randy Moss (five) and Terrell Owens (four).
- Is tied for No. 3 in the NFL with 63 TD receptions since 2011 despite missing the entire 2015 season due to injury.
- **2017 SEASON:** Has started all 13 games and has 47 receptions for 443 yards (9.4 avg.) and six TDs.
- ▶Vs. Seattle (Sept. 10): Started and played 76 of 82 snaps, posting seven receptions for 79 yards (11.3 avg.) and a TD...Late in the third quarter, came out of the slot and got past LB Bobby Wagner and S Earl Thomas to make a 32-yard TD grab down the middle of the field on a free play for the Packers (12 men on the field for Seattle)...Posted his 500th career reception (1-yard reception in the second quarter), becoming just the fourth player in franchise history (Donald Driver, Sharpe, James Lofton) to reach that mark...Registered six-plus catches in his seventh consecutive regular-season game, a career high and the longest by a Packer since Sharpe's 13-game streak in 1993-94.
- ►At Atlanta (Sept. 17): Started, but departed the game after just seven snaps due to a quadriceps injury, and did not return.
- ▶Vs. Cincinnati (Sept. 24): Started and played 67 of 70 snaps, posting six receptions for 52 yards (8.7 avg.) and two TDs...With the two TD grabs, moved past Sharpe (65) for No. 2 on the all-time franchise list for TD catches...His first TD grab came on the opening drive of the third quarter, a 1-yard catch from a scrambling Rodgers...His second TD came with 17 seconds remaining, a 3-yarder from Rodgers near the pylon as he made the diving catch with CB Dre Kirkpatrick in coverage.
- ▶Vs. Chicago (Sept. 28): Started and played 51 of 55 snaps, leading the team with 75 receiving yards and two TDs on four catches (18.8 avg.)... It marked his second straight game with two TD receptions, only the third time in his career that he had accomplished that feat (Weeks 10-11, 16-17 in 2011)...In the second quarter, beat DB Marcus Cooper Sr. down the seam to make a leaping 58-yard reception in the middle of the field, hauling the ball in at the Chicago 16 before taking it down the sideline to the 2-yard line to set up RB Aaron Jones' TD run on the next play...Late in the third quarter, caught a quick pass from Rodgers in the flat and took it in untouched for the 4-yard TD...On the first play of the fourth quarter, came out of the slot on third down to make a wide-open catch in the back corner of the end zone for an 8-yard TD.
- ►At Dallas (Oct. 8): Started and played 49 snaps, posting a TD catch for the third straight game...On the opening play of the fourth quarter, made a wide-open 10-yard catch in the middle of the end zone on a play-action pass from Rodgers.
- ►At Minnesota (Oct. 15): Started and played 61 of 66 snaps, finishing with a team-high six catches for a team-best 60 receiving yards (10.0 avg.)...Late in the first half, made a 26-yard grab near the sideline on a back-shoulder throw with CB Trae Waynes in coverage, helping to set up a Mason Crosby FG.
- ►Vs. New Orleans (Oct. 22): Started and appeared on 51 of 55 plays, posting a 13-yard reception.
- ▶Vs. Detroit (Nov. 6): Started and played 49 of 59 snaps, recording four receptions for 35 yards (8.8 avg.).
- ►At Chicago (Nov. 12): Started and played 64 of 66 snaps, hauling in three passes for 20 yards (6.7 avg.), with two of the catches picking up

first downs...Came down from the slot to seal DB Eddie Jackson on RB Ty Montgomery's 37-yard TD run in the second quarter.

- ▶Vs. Baltimore (Nov. 19): Started and appeared on 62 of 67 snaps, catching two passes for 24 yards (12.0 avg.)...Brought his career reception total to 532 as he moved past Lofton (530) for No. 3 in franchise history... On the first play from scrimmage, came across the field to make a 17-yard grab near the sideline to the Green Bay 49.
- ► At Pittsburgh (Nov. 26): Started and played 52 of 55 snaps, hauling in three passes for 11 yards (3.7 avg.).
- ►Vs. Tampa Bay (Dec. 3): Started and played 50 of 55 snaps, posting a team-high five receptions for 17 yards (3.4 avg.)...Had a key block down the field on CB Brent Grimes on RB Aaron Jones' 20-yard game winning TD run.
- ►At Cleveland (Dec. 10): Started and appeared on 70 of 76 plays, catching four passes for 33 yards (8.3 avg.).

98 Chris Odom, LB, Rookie, Arkansas State

- Was claimed off waivers from the Atlanta Falcons in September 2017.
 Was originally signed by Atlanta as an undrafted free agent in May 2017.
- Earned first-team All-Sun Belt recognition as a senior in 2016 after registering 53 tackles (28 solo), 12.5 sacks, 17.5 tackles for a loss and four forced fumbles.
- 2017 SEASON: Has played in six games, seeing time on defense and special teams...Has recorded eight tackles (three solo), a tackle for a loss, a QB hit and a QB pressure.
- ►Vs. Seattle (Sept. 10): Appeared on one play on special teams in his NFL debut.
- ▶At Atlanta (Sept. 17): Was active, but did not see any action.
- ►Vs. Cincinnati (Sept. 24): Saw the first defensive action of his NFL career, appearing on eight plays and posting two tackles (one solo) and a QB pressure.
- ►Vs. Chicago (Sept. 28): Appeared on eight plays on defense and five on special teams.
- ►At Dallas (Oct. 8): Inactive (healthy scratch).
- ▶At Minnesota (Oct. 15): Appeared on one play on defense.
- ►Vs. New Orleans (Oct. 22): Played a season-high 21 snaps on defense, posting a season-best three tackles (one solo).
- ►Vs. Detroit (Nov. 6): Appeared on 11 plays on defense and posted three tackles (one solo), including a tackle for a loss, and a QB hit...Late in the fourth quarter, tackled T Brian Mihalik for a 4-yard loss after Mihalik hauled in a QB Matthew Stafford pass that had been deflected near the line of scrimmage by LB Kyler Fackrell.
- ▶ At Chicago (Nov. 12): Inactive (healthy scratch).
- ▶Vs. Baltimore (Nov. 19): Inactive (healthy scratch).
- ▶At Pittsburgh (Nov. 26): Dressed, but did not play.
- ▶Vs. Tampa Bay (Dec. 3): Inactive (healthy scratch).
- ▶At Cleveland (Dec. 10): Inactive (healthy scratch).

77 Adam Pankey, G/T, Rookie, West Virginia

- Signed with the Packers as an undrafted free agent in May 2017 after playing in 45 games with 36 starts in four seasons at West Virginia.
- Earned second-team All-Big 12 honors as a senior in 2016, blocking for an offense that gained 6,312 yards, including 2,969 rushing yards on 574 attempts (5.2 avg.), and ranked No. 2 in the conference in sacks allowed.
- **2017 SEASON:** Has dressed, but did not see any action, in four games, and has been inactive for eight contests...Spent the first week of the season on the team's practice squad before being signed to the 53-man roster on Sept. 13.
- ►At Atlanta (Sept. 17): Dressed, but did not play.
- ▶Vs. Cincinnati (Sept. 24): Dressed, but did not see any action.
- ▶Vs. Chicago (Sept. 28): Was active, but did not see any action.
- ▶At Dallas (Oct. 8): Inactive (healthy scratch).
- ▶At Minnesota (Oct. 15): Inactive (healthy scratch).
- ▶Vs. New Orleans (Oct. 22): Inactive (healthy scratch).
- ▶Vs. Detroit (Nov. 6): Inactive (healthy scratch).
- ▶At Chicago (Nov. 12): Dressed, but did not see any action.
- ▶Vs. Baltimore (Nov. 19): Inactive (healthy scratch).
- ►At Pittsburgh (Nov. 26): Inactive (healthy scratch).

- ▶Vs. Tampa Bay (Dec. 3): Inactive (healthy scratch).
- ▶At Cleveland (Dec. 10): Inactive (healthy scratch).

62 Lucas Patrick, G, First Year, Duke

- Spent the entire 2016 on Green Bay's practice squad after originally signing with the team as an undrafted free agent in June 2016.
- Lettered four years at Duke, seeing action in 44 games with 26 starts. Finished out his career with 21 consecutive starts at LG.
- **2017 SEASON:** Has played in nine games with one start, seeing action on offense and special teams.
- ▶Vs. Seattle (Sept. 10): Inactive (healthy scratch).
- ▶At Atlanta (Sept. 17): Played seven snaps on special teams.
- ▶Vs. Cincinnati (Sept. 24): Appeared on five plays on special teams.
- ►Vs. Chicago (Sept. 28): Made his first NFL start, opening at LG with G Lane Taylor shifting to LT in place of an injured David Bakhtiari (hamstring)...Played all 55 snaps and helped to block for Rodgers as he threw a season-high four TD passes on 18-of-26 passing for 179 yards.
- ▶At Dallas (Oct. 8): Appeared on five plays on special teams.
- ►At Minnesota (Oct. 15): Played LG for the second half (38 snaps) in place of an injured Taylor (knee/ankle) and after Justin McCray moved to RT in place of an injured Bryan Bulaga (concussion).
- ▶Vs. New Orleans (Oct. 22): Appeared on four plays on special teams.
- ▶Vs. Detroit (Nov. 6): Played four snaps on special teams.
- ▶At Chicago (Nov. 12): Appeared on nine plays on special teams.
- ►Vs. Baltimore (Nov. 19): Played five snaps on special teams and saw defensive action for the first time in his NFL career, appearing on one snap at DT late in the fourth quarter.
- ►At Pittsburgh (Nov. 26): Inactive (hand).
- ▶Vs. Tampa Bay (Dec. 3): Inactive (hand).
- ▶At Cleveland (Dec. 10): Dressed, but did not play.

59 Taybor Pepper, LS, Rookie, Michigan State

- Was with the Packers during the offseason in 2017 and also spent time with the Baltimore Ravens during the 2017 preseason.
- Served as the long snapper at Michigan State for four seasons (2012-15), appearing in 54 career games with the Spartans.
- **2017 SEASON:** Played in four games...Was signed by Green Bay on Sept. 25...Was placed on injured reserve on Nov. 3 after sustaining a foot injury in practice on Nov. 2.
- ▶Vs. Chicago (Sept. 28): Made his NFL debut, snapping for Mason Crosby's five extra points and Justin Vogel's five punts.
- ►At Dallas (Oct. 8): Handled snapping duties for all punts and placements.
- ►At Minnesota (Oct. 15): Snapped for Crosby's 26-yard FG and for Vogel's six punts, including his career-high four inside the 20.
- ►Vs. New Orleans (Oct. 22): Snapped for Crosby's 46-yard FG and Vogel's five punts (46.2-yard net, 47.6-yard gross).

53 Nick Perry, LB, 6th Year, Southern California

- Appeared in 14 games with 12 starts in 2016 and led the team with a career-high 11 sacks, which was tied for No. 8 in the NFL. Also posted a career-best 60 tackles (43 solo), 15 QB hits (No. 2 on the team), four passes defensed and the first INT of his career.
- Has registered a two-sack game in each of the last four seasons (2013-2016), the only Packer to do so over that span.
- His seven career postseason sacks rank No. 3 in franchise history (since 1982) behind LB Clay Matthews (11) and DE Reggie White (eight). Since entering the league in 2012, Perry's seven postseason sacks are the most in the NFL over that span.
- Tied the franchise record for sacks in a single postseason (Matthews, 2010) with 3.5 in the 2015 playoffs.
- **2017 SEASON:** Has played in 11 games with 10 starts and has posted 44 tackles (28 solo), seven sacks (No. 2 on the team), eight tackles for a loss (No. 4 on the team), a forced fumble, a fumble recovery, a team-best 16 QB hits, a team-high 22 QB pressures and a pass defensed.
- ▶Vs. Seattle (Sept. 10): Started at ROLB and played 42 of 49 snaps, recording seven tackles (three solo), two tackles for a loss, 1.5 sacks, a pass defensed, six QB pressures and four QB hits...It marked his third

straight regular-season game with at least one sack and gave him 4.5 sacks over his past three games...On Seattle's third play from scrimmage, knocked back LT Rees Odhiambo to get to QB Russell Wilson as he brought him down for a 6-yard sack on third down...Beat Odhiambo on Seattle's opening play of the second half as he teamed with DT Mike Daniels to sack Wilson for a 10-yard loss.

- ►At Atlanta (Sept. 17): Started at ROLB and appeared on 53 of 58 snaps, finishing with four tackles (three solo), three QB hits and two QB pressures.
- ▶Vs. Cincinnati (Sept. 24): Inactive (hand).
- ►Vs. Chicago (Sept. 28): Saw 33 snaps of action, playing with a club on his injured hand, and posted four tackles (three solo), a QB hit and a QB pressure.
- ►At Dallas (Oct. 8): Started at LOLB and appeared on 48 plays, finishing with three tackles (two solo), a sack, a forced fumble, a fumble recovery, two QB pressures and a QB hit...On the final play of the first half, beat T Tyron Smith to sack QB Dak Prescott and force a fumble, one that was recovered by the Cowboys...Was credited with a fumble recovery on the final play of the game when he picked up a lateral thrown by TE Jason Witten.
- ► At Minnesota (Oct. 15): Started at LOLB, appearing on 57 snaps and posting three tackles (one solo).
- ►Vs. New Orleans (Oct. 22): Started at ROLB and registered three tackles (two solo) and a sack...Late in the first half, bowled over T Terron Armstead and drilled QB Drew Brees for a 7-yard sack.
- ►Vs. Detroit (Nov. 6): Opened at ROLB and played 38 snaps, recording three tackles (all solo), a tackle for a loss, and a half-sack...Early in the third quarter, made an inside move to beat T Rick Wagner as he got to QB Matthew Stafford with DE Dean Lowry for a shared 8-yard sack...Later in the third quarter, stopped RB Ameer Abdullah for a 1-yard loss on a run to the left
- ▶At Chicago (Nov. 12): Started at ROLB and registered a career-high three sacks, becoming the first Packer to post three-plus sacks in a game since LB A.J. Hawk had three at Baltimore on Oct. 13, 2013...In the second quarter, posted two of his sacks in a three-play span, bringing down QB Mitchell Trubisky for a 5-yard loss on first down and then again for a 2-yard loss on third down to force a Chicago punt...Posted his third sack of the afternoon when he chased down Trubisky for an 8-yard loss late in the third quarter...Finished with six tackles (all solo) and a QB pressure.
- ►Vs. Baltimore (Nov. 19): Started at LOLB and played 39 snaps, posting an assisted tackle, a team-best five QB hits and two QB pressures... Early in the second quarter, blew by LT James Hurst to hit QB Joe Flacco and force an incomplete pass.
- ►At Pittsburgh (Nov. 26): Started at LOLB and played 50 snaps, leading the team with four QB pressures along with two tackles (both assisted) and a QB hit.
- ►Vs. Tampa Bay (Dec. 3): Started at ROLB and appeared on 56 plays, posting a season-high eight tackles (five solo), a team-best three QB pressures and a QB hit.
- ►At Cleveland (Dec. 10): Inactive (shoulder).

41 Lenzy Pipkins, CB, Rookie, Oklahoma State

- Signed by Green Bay as an undrafted free agent in May 2017.
- Played in 47 games with 22 starts over four seasons at Oklahoma State (2016) and Louisiana-Monroe (2013-15).
- **2017 SEASON:** Has played in nine games, seeing time on defense and special teams...Has posted eight tackles (four solo), including a tackle for a loss, on defense and a tackle on special teams.
- ▶Vs. Seattle (Sept. 10): Inactive (healthy scratch).
- ►At Atlanta (Sept. 17): Inactive (healthy scratch).
- ►Vs. Cincinnati (Sept. 24): Made his NFL debut, appearing on 17 plays on special teams.
- ▶Vs. Chicago (Sept. 28): Inactive (healthy scratch).
- ►At Dallas (Oct. 8): Inactive (healthy scratch).
- ►At Minnesota (Oct. 15): Saw the most significant action of his career, appearing on 46 plays on defense with several injuries in the secondary... Registered eight tackles (four solo), including a tackle for a loss...Midway through the fourth quarter, came up to tackle RB Jerick McKinnon for a

- 6-yard loss at the Minnesota 10 on a swing pass from QB Case Keenum... Added a tackle on special teams.
- ►Vs. New Orleans (Oct. 22): Appeared on five plays on special teams. ►Vs. Detroit (Nov. 6): Played one snap on defense and three on special teams.
- ►At Chicago (Nov. 12): Appeared on 11 plays on special teams.
- ▶Vs. Baltimore (Nov. 19): Played eight snaps on special teams.
- ▶At Pittsburgh (Nov. 26): Appeared on eight plays on special teams.
- ▶Vs. Tampa Bay (Dec. 3): Played 10 snaps on special teams.
- ►At Cleveland (Dec. 10): Appeared on nine plays on special teams.

23 Damarious Randall, CB, 3rd Year, Arizona State

- Saw action in 10 games with nine starts in 2016 and was tied for No. 2 on the team with three interceptions. Ranked No. 11 in the league with 91 return yards on his INTs.
- Played in 15 games with nine starts (six at LCB, two at RCB, one in the slot) in 2015 and tied for the team lead and No. 2 among NFL rookies with three interceptions, including one he returned for a TD. Finished with a team-best 16 passes defensed.
- Named the NFL's Defensive Rookie of the Month for November 2015, joining CB Casey Hayward (October 2012) as the only Green Bay defensive backs to win the award.
- **2017 SEASON:** Has played in all 13 games with 11 starts (five at LCB, five at RCB, one as the third CB) and has posted 55 tackles (44 solo), four tackles for a loss, a career-high four interceptions, a fumble recovery and a team-high 12 passes defensed...Is tied for No. 6 in the NFL in interceptions...Has posted three-plus INTs in each of his first three seasons (2015-17), one of only six players in franchise history (since 1940) to do so and the first since CB Tim Lewis (1983-85).
- ▶Vs. Seattle (Sept. 10): Started at RCB and played 40 of 49 snaps, finishing with seven tackles (all solo) and a pass defensed...In the third quarter on second-and-goal at the Green Bay 3, broke up a QB Russell Wilson pass in the flat intended for WR Paul Richardson...Helped limit Wilson to a 69.7 passer rating as he completed just 14 of 27 passes for 158 yards with no TDs.
- ► At Atlanta (Sept. 17): Opened at RCB and appeared on 28 plays, posting three tackles (two solo).
- ▶Vs. Cincinnati (Sept. 24): Started at LCB and played 52 of 61 snaps, recording five tackles (four solo) with a tackle for a loss...Late in the first quarter, came up to bring down RB Joe Mixon for a 6-yard loss on a run.
- ▶Vs. Chicago (Sept. 28): Started at LCB and played 29 snaps, posting five tackles (all solo), including a tackle for a loss...Came up to knock RB Tarik Cohen out of bounds for a 1-yard loss on a run late in the first quarter.
- At Dallas (Oct. 8): Played 60 of 74 snaps, posting three tackles (one solo), an interception and two passes defensed...Early in the fourth quarter, intercepted a QB Dak Prescott pass that went off the hands of WR Terrance Williams at the Dallas 21, returning the pick 21 yards for the TD to give the Packers a 28-24 lead...It was the second INT return for a TD in his career and the first for Green Bay since his 43-yard return for a TD at Oakland on Dec. 20, 2015...On the Cowboys' next drive, broke up a deep pass down the sideline from Prescott intended for Williams.
- ▶At Minnesota (Oct. 15): Started at LCB and appeared on 59 plays, posting five tackles (four solo) and an interception...Registered an INT for the second straight game, the second time he has done so in his career (Weeks 8-9, 2015), as he picked off a QB Case Keenum pass late in the second quarter that had been deflected by LB Blake Martinez...Made the interception at the Green Bay 48 and returned it 10 yards to help set up a Mason Crosby FG.
- ▶Vs. New Orleans (Oct. 22): Played 48 snaps and registered two tackles (both solo) and an INT...On the Saints' opening drive, covered WR Brandon Coleman down the seam and came underneath him to intercept QB Drew Brees' pass intended for Coleman in the end zone, marking the third straight game Randall had posted an INT...Became the first Packer to register an INT in three consecutive games since CB Casey Hayward in 2012 (Weeks 5-7).
- ▶Vs. Detroit (Nov. 6): Started as the third CB and played 52 snaps, recording four tackles (all solo), two tackles for a loss, a fumble recovery

and a pass defensed...On Detroit's first play from scrimmage, came up from the slot to bring down RB Ameer Abdullah for a 2-yard loss on a run to the left...In the third quarter, posted his first career fumble recovery as he fell on Abdullah's fumble at the Green Bay 27 that was forced by LB Jake Ryan..It marked his fourth straight game with a takeaway.

- ►At Chicago (Nov. 12): Started at LCB and played 58 of 60 snaps, posting three tackles (all solo).
- ►Vs. Baltimore (Nov. 19): Started at RCB and played 45 snaps, finishing with four tackles (two solo).
- ►At Pittsburgh (Nov. 26): Started at RCB and appeared on 66 of 74 snaps, posting seven tackles (five solo), an interception and a career-high three passes defensed...Late in the first quarter, made a diving interception off a QB Ben Roethlisberger pass intended for WR Eli Rogers at the Green Bay 45...The INT was his career-high fourth on the season...Also broke up a deep pass intended for Rogers late in the fourth quarter.
- ▶Vs. Tampa Bay (Dec. 3): Started at RCB and played 52 snaps, recording four tackles (three solo) and a pass defensed...Late in the first half, got in front of TE Cameron Brate inside the 5-yard line to break up a pass from QB Jameis Winston as the Buccaneers were forced to settle for a FG two plays later...Part of a secondary that limited WRs Mike Evans and DeSean Jackson to a combined four receptions for 57 yards.
- ▶At Cleveland (Dec. 10): Started at LCB and played 57 of 58 snaps, posting three tackles (two solo), including a tackle for a loss, and two passes defensed...Late in the second quarter, tackled RB Duke Johnson Jr. for a 2-yard loss on a running play...On Cleveland's opening drive of the second half, broke up a deep pass intended for WR Josh Gordon on third down to force a punt.

22 Aaron Ripkowski, FB, 3rd Year, Oklahoma

- Appeared in all 16 contests with eight starts in 2016, rushing for 150 yards and two TDs on 34 carries (3.6 avg.) with nine receptions for 46 yards (5.1 avg.) and a TD.
- Was named a Pro Bowl alternate in 2016 and was one of only two Packers (WR Jeff Janis) to post a rushing TD and a receiving TD last season.
- Played in 15 games as a rookie in 2015, seeing action primarily on special teams, and posted nine tackles (tied for No. 4 on the team). Was tied with CB Damarious Randall (15) for the most games played by a Green Bay rookie in '15.
- **2017 SEASON:** Has played in all 13 games with one start, seeing time on offense and special teams...Has rushed for 13 yards on five carries (2.6 avg.) and has six receptions for 35 yards (5.8 avg.)...Also has registered four tackles on special teams (tied for No. 3 on the team).
- ►Vs. Seattle (Sept. 10): Played 22 snaps on offense and 13 on special teams.
- ►At Atlanta (Sept. 17): Appeared on eight plays on offense, posting a 2-yard reception, and 10 plays on special teams, recording a tackle.
- ►Vs. Cincinnati (Sept. 24): Played three snaps on offense and 11 on special teams.
- ►Vs. Chicago (Sept. 28): Appeared on 13 plays on offense and nine on special teams...Had a 4-yard carry and a 6-yard reception and also made a tackle on special teams.
- ►At Dallas (Oct. 8): Had a 2-yard carry in seven snaps of action on offense...Also appeared on 16 plays on special teams.
- ►At Minnesota (Oct. 15): Played 13 snaps on offense and 15 on special teams...Had one reception for no gain.
- ►Vs. New Orleans (Oct. 22): Appeared on 14 plays on offense and 11 on special teams.
- ►Vs. Detroit (Nov. 6): Played three snaps on offense and posted a 9-yard reception...Also appeared on 12 plays on special teams and registered a tackle.
- ►At Chicago (Nov. 12): Played 22 snaps on offense and 16 on special teams, carrying the ball twice for 3 yards (1.5 avg.) and adding a 12-yard reception to the Chicago 15 to convert a third-and-1 on the opening drive of the second half...Helped the offense rack up 160 yards rushing on 37 carries (4.3 avg.), coming up the middle to block DL Mitch Unrein on RB Ty Montgomery's 37-yard TD run in the second guarter.
- ►Vs. Baltimore (Nov. 19): Appeared on 10 plays on offense and 11 on special teams...Posted a 6-yard reception.

- ►At Pittsburgh (Nov. 26): Played 12 snaps on offense and 16 on special teams...Had a 4-yard run and posted a tackle on special teams.
- ►Vs. Tampa Bay (Dec. 3): Started for the first time on the season and played 12 snaps on offense...Also appeared on 12 plays on special teams. ►At Cleveland (Dec. 10): Appeared on 11 plays on offense and nine on special teams.

12 Aaron Rodgers, QB, 13th Year, California

- Ranks No. 1 in NFL history (min. 1,500 attempts) in career passer rating (104.1), interception percentage (1.55) and TD/INT ratio (4.13, 310/75).
- Has posted six seasons (2009, 2011-12, 2014-16) with 500-plus passing attempts and eight or fewer INTs, the most in NFL history ahead of Patriots QB Tom Brady (three) and nine QBs (one).
- Has been named the NFL's Most Valuable Player by *The Associated Press* twice in his career (2011, 2014), one of only eight players in league history to win the award multiple times.
- Is the only quarterback in league history to record a 100-plus passer rating in six consecutive seasons (2009-14), with no other QB doing so in more than four straight seasons. Has posted a 100-plus rating in seven seasons (2009-14, 2016), the most in NFL annals.
- Is one of only four QBs in NFL annals with 35,000-plus passing yards and 2,500-plus rushing yards (Fran Tarkenton, John Elway, Donovan McNabb).
- Is the lone QB in NFL history to throw 40-plus TD passes with seven or fewer INTs in a season, having done it twice in his career (45/6 in 2011, 40/7 in 2016).
- In 141 career regular-season starts (since 2008), has posted 52 games with 300-plus passing yards (No. 3 in the NFL over that span), 82 without an interception (No. 1, min. 15 attempts) and 78 with a 100-plus passer rating (No. 2).
- Has been selected to the Pro Bowl in six of the last eight seasons (2009, 2011-12, 2014-16).
- In the franchise record books, holds seven of the top eight single-season marks for passer rating (2009-14, 2016), four of the top six for passing TDs (2011-12, 2014, 2016), six of the top seven for completion percentage (2010-14, 2016) and four of the top six for passing yards (2009, 2011, 2014, 2016).
- 2017 SEASON: Started the first six games of the season and completed 128 of 193 passes (66.7 percent) for 1,385 yards and 13 TDs with three INTs for a 103.2 passer rating...Through Week 6, was tied for No. 2 in the league in TD passes and ranked No. 2 in TD percentage (6.7)...Posted a 120.4 passer rating in the second half/OT, connecting on 73 of 106 passes (68.9 percent) for nine TDs and no INTs...Added 83 rushing yards on 18 carries (4.6 avg.)...Was placed on injured reserve on Oct. 20 (collarbone). ▶Vs. Seattle (Sept. 10): Threw for 311 yards and a TD with one INT on 28-of-42 passing for an 86.5 rating...It marked his fifth 300-yard passing game in his last seven home openers...Dating back to last season, it also marked his third straight 300-yard passing effort, which is tied for the second-longest streak in team history behind his own streak of four games in 2011...Was his 50th career 300-yard passing game, second in franchise history to only Brett Favre (55)...Late in the third quarter, found WR Jordy

Nelson for a 32-yard TD pass down the middle of the field on a free play

for the Packers (12 men on the field for Seattle)...Completed 6 of 9 passes

on third down for 109 yards and a TD for a 145.1 passer rating...Added 21

rushing yards on seven carries (3.0 avg.)...Saw his streak of consecutive attempts without an INT end at 251, the second-longest streak in franchise

history behind only QB Bart Starr (294, 1964-65).

▶At Atlanta (Sept. 17): Connected on 33 of 50 passes for 343 yards and two TDs with one INT for a 90.7 passer rating...Threw his 300th career TD pass, a 1-yard left-handed shovel pass to RB Ty Montgomery in the fourth quarter, to become the fastest to 300 TD passes in league history by doing so on his 4,742nd career attempt (Peyton Manning, 5,306 attempts) and in his 144th career game (Manning and Dan Marino, 157 games)... Also set the NFL mark for the fewest career INTs at the time of his 300th TD pass with 74, easily besting the previous mark of 115 INTs by Brady... Became just the 11th QB in NFL history to throw 300-plus TD passes as he moved into a tie for No. 10 in league history with John Elway (300)...Dating back to last season, it marked his fourth straight game with 27-plus completions, tied with Favre (Weeks 2-5, 2007) for the longest streak in team

history...Earlier in the fourth quarter, found WR Davante Adams down the left sideline for a 33-yard TD on fourth-and-7...Registered his fourth straight 300-yard passing game, which tied the franchise mark he set in 2011...Posted his 11th multi-TD passing game in his last 13 contests.

▶Vs. Cincinnati (Sept. 24): Posted his fifth consecutive 300-yard passing game, a franchise record as he surpassed his own mark of four straight games in 2011...Connected on 28 of 42 passes for 313 yards and three TDs with one INT for a 102.6 rating... Has now posted 300-plus passing yards in each of the first three games of the season for the first time in his career...It marked his fifth straight game with 27-plus completions, a franchise record as he bested Favre's mark of four straight in 2007 (Weeks 2-5)...Posted a 122.5 passer rating in the second half/OT, completing 19 of 27 passes for 240 yards and two TDs with no INTs...Posted his first career win against the Bengals, giving him a victory against all 31 other teams in the league...His first TD pass came on the opening drive, a 1-yard throw to a wide-open TE Lance Kendricks off a play-action fake...Threw two TD passes to WR Jordy Nelson, with the second one capping off a 12-play, 75-yard drive that tied the game at 24 and sent it to overtime...Completed nine passes on the game-tying drive, rolling out to his right on the TD to Nelson as he completed the pass near the pylon just past the outstretched arms of CB Dre Kirkpatrick...On the offense's opening drive in overtime, drew DE Michael Johnson offside on third down, giving the Packers a free play as he found WR Geronimo Allison down the sideline near the Cincinnati 45 before Allison cut it back and took it down the field for a 72-yard gain to the 7-yard line to set up K Mason Crosby's game-winning 27-yard FG two plays later...Added 23 rushing yards on four attempts (5.8)

▶Vs. Chicago (Sept. 28): Threw four TD passes with no INTs on 18-of-26 passing for 179 yards and a 128.0 passer rating... It marked his fourth career game against the Bears with four-plus TD passes and zero INTs, one of two opponents he has done that against (Minnesota, four games)... According to the Elias Sports Bureau, he joined Brady (five games vs. Buffalo) as the only QBs in league history to have four or more games with four-plus TD passes/zero INTs vs. the same opponent...Joined QB Fran Tarkenton as the only QBs in NFL history to record four games with fourplus TD passes vs. Chicago...Threw two TD passes in the opening 6:04 of the game, the quickest he had thrown two TD passes in his career... Found Adams for a 5-yard score on the Packers' opening drive and then connected with WR Randall Cobb for a 2-yard TD less than a minute later after a Green Bay takeaway...His final two TD passes came to Nelson, a 4-yarder late in the third quarter and then an 8-yard TD early in the fourth. ▶At Dallas (Oct. 8): Threw for 221 yards and three TDs on 19-of-29 passing (65.5 percent), his third straight game with three-plus TD passes... Helped lead the Packers to a 35-31 victory after trailing 21-6 late in the first half, the second time in three games that the Packers overcame a deficit of 14-plus points (first time since 1989)...Capped off Green Bay's opening drive with a 10-yard TD pass to Adams in the back corner of the end zone, the fourth straight game the Packers have scored a TD on their opening possession...On the first play of the fourth quarter, ran a play-action fake and found a wide-open Nelson in the back of the end zone for a 10-yard TD...Led the offense on a nine-play, 75-yard game-winning drive in just 1:02...On third-and-8 from the Dallas 30, broke a tackle attempt by DE Benson Mayowa and then outran DE David Irving as he took it down the left sideline for an 18-yard run to the Dallas 12...Two plays later, found Adams for a 12-yard TD on a back-shoulder throw over CB Jourdan Lewis with 11 seconds remaining to give Green Bay the win...Earned NFC Offensive Player of the Week honors for his performance, the 16th time in his career that he has won the award and the eighth consecutive season that he has earned the honor at least one time.

▶At Minnesota (Oct. 15): Started and completed 2 of 4 passes for 18 yards, but sustained a broken right collarbone on the second series on a hit from LB Anthony Barr after he released the ball as he rolled out to his right.

82 Richard Rodgers, TE, 4th Year, California

- Is one of only two tight ends in franchise history (Bubba Franks) to register 20-plus catches in each of his first three seasons in the NFL.
- Has not missed a game in his NFL career, appearing in all 59 regularseason games and seven postseason contests since joining the Packers

n 2014.

- Had 58 receptions in 2015, becoming just the fourth TE in team history to record 55-plus receptions in a season (Paul Coffman, Jermichael Finley, Jackie Harris).
- Was one of only four TEs in the league in '15 to register 55-plus catches, 500-plus receiving yards and eight or more TD receptions (Rob Gronkowski, Jordan Reed, Gary Barnidge).
- **2017 SEASON:** Has played in all 13 games and has eight catches for 83 yards (10.4 avg.).
- ►Vs. Seattle (Sept. 10): Appeared on five plays on offense and three on special teams.
- ►At Atlanta (Sept. 17): Played 10 snaps on offense, recording two catches for 22 yards (11.0 avg.)...On Green Bay's opening possession, came out of the backfield and across the field to catch a short pass from QB Aaron Rodgers and pick up 14 yards on third-and-7.
- ►Vs. Cincinnati (Sept. 24): Appeared on 10 plays on offense and 11 on special teams.
- ►Vs. Chicago (Sept. 28): Played 10 snaps on offense and eight on special teams.
- ►At Dallas (Oct. 8): Played six snaps on offense and made a leaping 16-yard catch over CB Orlando Scandrick in the second quarter.
- ►At Minnesota (Oct. 15): Appeared on 11 plays on offense and seven on special teams.
- ►Vs. New Orleans (Oct. 22): Played six snaps on offense and seven on special teams.
- ►Vs. Detroit (Nov. 6): Appeared on 33 plays on offense and registered a 5-yard reception.
- ►At Chicago (Nov. 12): Played 32 snaps on offense and posted an 8-yard reception...Helped block for an offense that registered 160 rushing yards on 37 carries (4.3 avg.).
- ►Vs. Baltimore (Nov. 19): Appeared on 37 plays on offense and posted a 3-yard reception.
- ►At Pittsburgh (Nov. 26): Played 37 snaps and had a season-long 25-yard reception midway through the fourth quarter to start Green Bay's game-tying drive.
- ►Vs. Tampa Bay (Dec. 3): Appeared on 29 offensive plays and posted a 4-yard catch.
- ►At Cleveland (Dec. 10): Played 40 snaps on offense and seven on special teams.

24 Quinten Rollins, CB, 3rd Year, Miami (Ohio)

- Saw action in 13 games with a career-best 10 starts (four at LCB, six as the third CB) and posted 41 tackles (35 solo), an interception and 11 passes defensed in 2016.
- Played in 14 games with four starts (two at LCB, two at RCB) in 2015, and his two interceptions (one returned for a TD) were tied for No. 3 on the team and tied for No. 4 among NFL rookies.
- Recorded two interceptions vs. St. Louis in Week 5 (2015), becoming the first Green Bay rookie to do so since Casey Hayward had two at Houston on Oct. 14, 2012. Returned the first interception 45 yards for a TD, becoming the first Packers rookie to record a pick-six since S Marques Anderson in 2002 (vs. Detroit, Nov. 10).
- **2017 SEASON:** Played in the first six games with one start and registered 18 tackles (13 solo), a tackle for a loss, two QB hits, a fumble recovery and two passes defensed...Posted three tackles (tied for No. 2 on the team) and a fumble recovery on special teams...Was placed on injured reserve (Achilles) on Oct. 16.
- ▶Vs. Seattle (Sept. 10): Played 46 of 49 snaps on defense, tying for the team lead with a career-high nine tackles (six solo), including two tackles for a loss...Added a pass defensed...Midway through the second quarter, came up to bring down TE Jimmy Graham for a 1-yard loss on a third-down reception as the Seahawks were forced to punt...Late in the second quarter, made a leaping deflection of a pass intended for Graham in the end zone with four seconds remaining to force Seattle to settle for a FG... Helped limit QB Russell Wilson to a 69.7 passer rating as he completed just 14 of 27 passes for 158 yards with no TDs.
- ►At Atlanta (Sept. 17): Started as the third CB, appearing on 34 snaps, and recorded three tackles (all solo).

- ▶Vs. Cincinnati (Sept. 24): Led the team with two tackles and a fumble recovery on special teams...Late in the first half, blocked CB William Jackson into the returner, WR Alex Erickson, as Erickson muffed the catch and Rollins recovered the ball at the Cincinnati 33 as time expired in the half
- ►Vs. Chicago (Sept. 28): Played 14 snaps on special teams and one on defense and registered a tackle on special teams.
- ►At Dallas (Oct. 8): Appeared on 29 plays on defense and registered five tackles, a tackle for a loss, a fumble recovery and a QB hit...Midway through the third quarter, came up the middle to tackle RB Ezekiel Elliott for a 2-yard loss...On the next play, tripped up WR Terrance Williams on a bubble screen 2 yards shy of the first-down marker on third-and-12 to force a Dallas punt...Was credited with a fumble recovery on the final play of the game when he recovered a lateral thrown by Cowboys C Travis Frederick.
- ►At Minnesota (Oct. 15): Appeared on 22 plays on defense before sustaining an Achilles injury midway through the second quarter, one that would sideline him for the remainder of the game...Late in the first quarter, dove to break up a QB Case Keenum pass intended for WR Michael Floyd near the sideline...Added an assisted tackle and a QB hit.

47 Jake Ryan, LB, 3rd Year, Michigan

- Set career highs with 10 starts and 84 tackles (No. 2 on the team) in 2016.
- Started all three postseason games in 2016 and was tied for No. 2 on the team with 16 tackles (10 solo).
- Played in 14 games with five starts as a rookie, opening at BLB for the final five contests. Registered 47 tackles (32 solo) and a fumble recovery on defense and six tackles on special teams.
- **2017 SEASON:** Has played in 12 games with 10 starts and has registered 70 tackles (53 solo), three tackles for a loss, a forced fumble, a fumble recovery, a pass defensed, a QB pressure and two QB hits...Ranks No. 3 on the team in tackles...Has added a tackle on special teams.
- ►Vs. Seattle (Sept. 10): Started and played five snaps on defense, recording two tackles (one solo), including a tackle for a loss...Late in the first quarter, brought down RB Eddie Lacy for a 2-yard loss on a run...Also saw 19 plays on special teams.
- ►At Atlanta (Sept. 17): Played 17 snaps on defense and posted five tackles (all solo).
- ▶Vs. Cincinnati (Sept. 24): Inactive (hamstring/concussion).
- ►Vs. Chicago (Sept. 28): Started and played 42 snaps, recording five tackles (two solo), a fumble recovery, a pass defensed, a QB hit and a QB pressure...On Chicago's opening offensive play, recovered a QB Mike Glennon fumble at the Chicago 3 to set up a Green Bay TD, a fumble that was forced by LB Clay Matthews on a sack at the Chicago 14.
- ►At Dallas (Oct. 8): Started and played 37 snaps, ranking No. 2 on the team with a season-high nine tackles (seven solo).
- ►At Minnesota (Oct. 15): Started and appeared on 48 plays, finishing with nine tackles (five solo).
- ►Vs. New Orleans (Oct. 22): Started, but was limited to just 24 snaps as he left the game in the third quarter due to a migraine...Registered two tackles (one solo).
- ►Vs. Detroit (Nov. 6): Played 18 snaps on defense and registered two tackles (both solo) and a forced fumble, the first of his career...Ripped the ball out from RB Ameer Abdullah on a third-quarter run, forcing a fumble that was recovered by CB Damarious Randall at the Green Bay 27.
- ►At Chicago (Nov. 12): Started and played 29 snaps, finishing with five tackles (four solo) and helping limit the Bears to just 55 rushing yards on 17 attempts (3.2 avg.)...Added a tackle on special teams.
- ►Vs. Baltimore (Nov. 19): Started and appeared on 45 plays, recording eight tackles (all solo)...Late in the first quarter on a third-and-2 at the Green Bay 11, came up to bring down RB Alex Collins for a 3-yard loss on a run to the right as the Ravens were forced to settle for a field goal... Helped limit the Ravens to just 58 rushing yards on 26 carries (2.2 avg.).
- ►At Pittsburgh (Nov. 26): Started and played 52 snaps, recording seven tackles (five solo).
- ►Vs. Tampa Bay (Dec. 3): Started and played 43 snaps before leaving the game early in the fourth quarter due to a neck injury...Posted his first

- career sack, coming up to bring down QB Jameis Winston for a 1-yard loss late in the second quarter...Matched his career high with 10 tackles (nine solo) and added a QB hit.
- ►At Cleveland (Dec. 10): Started and appeared on 44 defensive plays, registering six tackles (four solo).

78 Jason Spriggs, T, 2nd Year, Indiana

- Played in all 16 games with two starts (at right guard) as a rookie in 2016.
 Also saw time at both tackle spots last season.
- Was the only Green Bay rookie on the offensive side of the ball to appear in all 16 regular-season contests last season.
- **2017 SEASON:** Has played in five games with three starts...Was placed on injured reserve on Sept. 21 and was activated from injured reserve; designated for return on Nov. 18.
- ▶Vs. Seattle (Sept. 10): Appeared on one play on special teams.
- ►At Atlanta (Sept. 17): Inactive due to a hamstring injury he sustained in Week 1 vs. Seattle.
- ►Vs. Baltimore (Nov. 19): Took over at RT late in the third quarter for an injured Justin McCray (knee) and played the final 22 snaps on offense.
- ►At Pittsburgh (Nov. 26): Started at RT for the first time in his career, playing all 55 snaps and helping to protect Hundley as he posted a career-high 134.3 passer rating by connecting on 17 of 26 passes for 245 yards and three TDs with no INTs.
- ▶Vs. Tampa Bay (Dec. 3): Started at RT and played all 55 snaps, helping the offense register a season-high 199 rushing yards and two TDs on 29 carries (6.9 avg.)...Blocked for rookie RB Jamaal Williams, who registered a career-high 113 yards and a TD on the ground on 21 attempts (5.4 avg.)...Also helped Hundley rush for a career-high 66 yards, the first time in franchise history (since 1933) that the Packers had a 100-yard rusher and a QB rush for 65-plus yards in the same game...Helped clear holes for the Packers to rush for 128 yards on 16 attempts (8.0 avg.) on first down.
- ►At Cleveland (Dec. 10): Started at RT and played all 76 snaps, helping protect Hundley as he was only sacked once on the afternoon and completed a career-high 35 of 46 passes (76.1 percent) for 265 yards and three TDs with no INTs for a 111.2 rating...Part of an offense that converted 8 of 10 third downs in the second half/overtime.

65 Lane Taylor, G, 5th Year, Oklahoma State

- Started a career-high 16 games at LG last season, one of three Green Bay linemen (David Bakhtiari, Bryan Bulaga) to open every game in 2016.
- Made his first career starts in 2015, opening at RG at Detroit in Week 13 in place of an injured T.J. Lang and at LG in Week 17 vs. Minnesota with Josh Sitton sliding to LT in place of an injured Bakhtiari.
- Played in all 16 contests in 2014, seeing limited action on offense at both guard spots and as an extra lineman, and on special teams.
- Was one of three rookie free agents to make Green Bay's opening-day roster in 2013.
- 2017 SEASON: Has started all 12 games he has appeared in, opening 10 at LG and two at LT...Has helped the offense rank No. 3 in red-zone scoring (64.9 percent), tied for No. 5 in rushing TDs (13), tied for No. 6 in fewest giveaways (15) and tied for No. 6 in 10-play drives (25)...Part of an offense that has posted four 160-yard rushing games, tied for No. 6 in the NFL.
- ▶Vs. Seattle (Sept. 10): Started at LG and played all 82 snaps, helping the offense rack up 26 first downs, the top mark by the Packers in a season opener since 2002 (29 vs. Atlanta), and a 39:13 time of possession, the best mark by Green Bay since Week 7 last season vs. Chicago (39:36)... Helped protect QB Aaron Rodgers as he threw for 311 yards and a TD on 28-of-42 passing.
- ►At Atlanta (Sept. 17): Started at LG and played all 76 snaps, helping to protect QB Aaron Rodgers as he threw for 343 yards and two TDs on 33-of-50 passing.
- ▶Vs. Cincinnati (Sept. 24): Started at LG and played 68 of 70 snaps, departing the game for two plays late in the first half due to injury...Helped to block for Rodgers as he posted his franchise-record fifth consecutive 300-yard passing game with 313 yards and three TDs with one INT on 28-of-42 passing for a 102.6 passer rating.
- ▶Vs. Chicago (Sept. 28): Started at LT for the first time in his career, opening in place of an injured David Bakhtiari (hamstring)...Played all 55

snaps, helping to block for Rodgers as he threw a season-high four TD passes on 18-of-26 passing for 179 yards.

▶At Dallas (Oct. 8): Started at LT for the second straight game and played all 60 snaps, helping the offense rack up a season-high 160 rushing yards on 25 carries (6.4 avg.), highlighted by a 125-yard effort from rookie RB Aaron Jones on 19 attempts (6.6 avg.)...It marked just the second time in the past 14 seasons (Week 15 at Chicago in 2016) that the Packers rushed for 160-plus yards on 25 or fewer carries...Also helped protect Rodgers as he threw three TD passes, his third straight game with three-plus TD passes.

►At Minnesota (Oct. 15): Started at LG, but was limited to just 15 snaps before sustaining a knee/ankle injury early in the second quarter that would sideline him for the remainder of the game.

▶Vs. New Orleans (Oct. 22): Inactive (ankle).

►Vs. Detroit (Nov. 6): Started at LG and played all 59 snaps, helping to protect QB Brett Hundley as he completed 26 of 38 passes for 245 yards. ►At Chicago (Nov. 12): Started at LG and played all 66 snaps, helping the offense rush for 160 yards on 37 carries (4.3 avg.), the most rushing yards allowed by the Bears on the season...Blocked LB Christian Jones to help spring RB Ty Montgomery on his 37-yard TD run early in the second quarter...Helped protect Hundley as he completed 18 of 25 passes for 212 yards and a TD for a 110.8 passer rating.

▶Vs. Baltimore (Nov. 19): Started at LG and played all 67 snaps.

►At Pittsburgh (Nov. 26): Started at LG and played all 55 snaps, helping to protect Hundley as he posted a career-high 134.3 passer rating by connecting on 17 of 26 passes for 245 yards and three TDs with no INTs. ▶Vs. Tampa Bay (Dec. 3): Started at LG and played all 55 snaps, helping the offense register a season-high 199 rushing yards and two TDs on 29 carries (6.9 avg.)...Blocked for rookie RB Jamaal Williams, who registered a career-high 113 yards and a TD on the ground on 21 attempts (5.4) avg.)...Also helped Hundley rush for a career-high 66 yards, the first time in franchise history (since 1933) that the Packers had a 100-yard rusher and a QB rush for 65-plus yards in the same game...Helped clear holes for the Packers to rush for 128 yards on 16 attempts (8.0 avg.) on first down. ▶At Cleveland (Dec. 10): Started at LG and played all 76 snaps, helping protect Hundley as he was only sacked once on the afternoon and completed a career-high 35 of 46 passes (76.1 percent) for 265 yards and three TDs with no INTs for a 111.2 rating...Part of an offense that converted 8 of 10 third downs in the second half/overtime.

48 Joe Thomas, LB, 3rd Year, South Carolina State

- In 2016, set career highs in games played (16), starts (seven), total tackles (77, No. 4 on the team), solo tackles (62) and passes defensed (eight), while also registering the first interception and fumble recovery of his career.
- Played in all three 2016 postseason contests with two starts, tying for No.
 4 on the team with 13 total tackles.
- Was with the Packers during the 2015 offseason and preseason before being waived on Sept. 5, 2015. Was signed to Green Bay's 53-man roster on Sept. 21, 2015, from the Dallas Cowboys' practice squad and played in 14 games and both postseason contests.
- Entered the league with the Packers as an undrafted free agent in May 2014. Was on Green Bay's practice squad for the final eight games of the 2014 regular season and both playoff contests.
- **2017 SEASON:** Has played in nine games, seeing time on defense and special teams...Has posted three tackles (all solo), a half-sack and a pass defensed...Has added a tackle on special teams.
- ►Vs. Seattle (Sept. 10): Appeared on five plays on defense and 19 on special teams.
- ►At Atlanta (Sept. 17): Played 14 snaps on defense and 19 on special teams...On Atlanta's second series, eluded a block from RB Tevin Coleman to get to QB Matt Ryan for a shared 11-yard sack with LB Clay Matthews on third down...Finished with two tackles (both solo).
- ▶Vs. Cincinnati (Sept. 24): Appeared on 14 plays on defense and posted a tackle on special teams.
- ▶Vs. Chicago (Sept. 28): Played five snaps on defense and eight on special teams before departing the game in the second quarter due to an ankle injury...On a third-and-17 early in the second quarter, ran down the seam to make a leaping breakup of a QB Mike Glennon pass intended for

WR Joshua Bellamy at the Green Bay 1-yard line, forcing a Chicago punt.

►At Dallas (Oct. 8): Inactive (ankle).

►At Minnesota (Oct. 15): Inactive (ankle).

▶Vs. New Orleans (Oct. 22): Inactive (ankle).

▶Vs. Detroit (Nov. 6): Inactive (ankle).

►At Chicago (Nov. 12): Returned to action after missing four games, appearing on 12 plays on special teams.

▶Vs. Baltimore (Nov. 19): Played 18 snaps on special teams.

▶At Pittsburgh (Nov. 26): Appeared on 18 plays on special teams.

▶Vs. Tampa Bay (Dec. 3): Played 10 snaps on defense and 19 on special teams...Registered a solo tackle on defense.

▶At Cleveland (Dec. 10): Appeared on 18 plays on special teams.

8 Justin Vogel, P, Rookie, Miami

- Signed by Green Bay as an undrafted free agent in May 2017.
- Appeared in 39 games over three seasons at Miami, posting a 43.0-yard gross average on 183 punts.
- Ranked No. 2 in the Atlantic Coast Conference as a senior in 2016 with a career-high 43.8-yard gross average.

2017 SEASON: Has played in all 13 games and has registered a 45.1-yard gross average and a 42.7-yard net average on 57 punts with 15 inside the 20...Ranks No. 4 in the league in net punting average and opponent punt-return average (5.1)...Has added a tackle on special teams.

▶Vs. Seattle (Sept. 10): Punted five times in his NFL debut, posting a 43.8-yard gross average with a 42.4-yard net average...Had a long punt of 57 yards in the second quarter and placed one punt inside the 20...On five punts, allowed only one return for 7 yards by WR Tyler Lockett...Became the first undrafted rookie to punt for the Packers in a regular-season game since Chris Hanson in 1999 (Week 1 vs. Oakland).

► At Atlanta (Sept. 17): Punted three times on the evening, recording a 39.7-vard average for gross and net with one inside the 20.

►Vs. Cincinnati (Sept. 24): Posted a 49.3-yard gross average and a 44.2-yard net average on six punts, including two punts inside the 20... Booted a 61-yarder in the second quarter...Added punts of 54, 53, 51 and 50 yards, giving him five punts of 50-plus yards in the game...Posted a tackle on punt coverage.

▶Vs. Chicago (Sept. 28): Registered a career-best (min. four punts) 46.2-yard net average (47.6-yard gross) on five punts, highlighted by a career-long 62-yard punt in the first quarter that was fair caught at the Chicago 15...His net average was tied for the sixth-best posted by a Green Bay punter in a game since 1976 (min. four punts)...Became the first Green Bay punter since Tim Masthay in 2013 to record a 60-yard punt in back-to-back games.

►At Dallas (Oct. 8): Recorded a 49.0-yard net average and a 48.5-yard gross average on two punts, highlighted by his 59-yard punt in the fourth quarter that was covered for a 1-yard loss by WR Jeff Janis at the Dallas 12, helping to set up CB Damarious Randall's 21-yard INT return for a touchdown two plays later.

►At Minnesota (Oct. 15): Posted a 44.7-yard net average on six punts with a career-high four inside the 20-yard line, the most by a Green Bay punter since Tim Masthay registered five inside the 20 vs. Minnesota on Oct. 2, 2014.

▶Vs. New Orleans (Oct. 22): Registered a 46.2-yard net average and a 47.6-yard gross average on five punts, his fifth straight game with a net average of 44-plus yards...Posted a 60-yard punt, his fifth straight game with at least one punt of 55-plus yards.

►Vs. Detroit (Nov. 6): Punted three times and posted a 42.7-yard gross average and a net average of 39.7 yards with one punt inside the 20.

►At Chicago (Nov. 12): Posted a 40.0-yard gross average and a 38.0-yard net average on four punts with one inside the 20.

►Vs. Baltimore (Nov. 19): Punted five times on the afternoon, posting a 40.4-yard gross average with a 34.8-yard net average.

►At Pittsburgh (Nov. 26): Registered a 48.2-yard gross average with a net average of 46.4 yards on five punts...His 46.4-yard net average was a career high (min. four punts) and the sixth-best mark posted by a Green Bay punter in a game since 1976.

►Vs. Tampa Bay (Dec. 3): Posted a 42.3-yard net average and a gross average of 45.3 yards on four punts.

▶At Cleveland (Dec. 10): Punted four times on the afternoon, record-

ing a 47.8-yard gross average and a net average of 41.5 yards with one punt inside the 20...Posted his first touchback of the season, snapping a streak of 56 consecutive punts without a touchback.

35 Jermaine Whitehead, S, 1st Year, Auburn

- Played in two games for Green Bay in 2016, seeing action on special teams.
- Was on the Packers' practice squad for the other 14 regular-season games and three playoff contests last season.
- Entered the league with the 49ers in May 2015 as an undrafted free agent. Spent most of his rookie campaign on San Francisco's practice squad before being signed to Baltimore's active roster in December 2015. Was inactive for the final two games of that season with the Ravens.
- **2017 SEASON:** Has played in seven games, seeing time on defense and special teams...Has registered five tackles (three solo) on defense and five tackles on special teams (tied for No. 2 on the team)...Was on Green Bay's practice squad for the first six games before being signed to the active roster on Oct. 21.
- ►Vs. New Orleans (Oct. 22): Appeared on one play on defense and 11 on special teams in his season debut.
- ▶Vs. Detroit (Nov. 6): Played 10 snaps on special teams.
- ►At Chicago (Nov. 12): Saw 12 snaps of action on defense and 14 on special teams...Posted a solo tackle on defense and a tackle on special teams.
- ►Vs. Baltimore (Nov. 19): Appeared on 11 plays on defense and 23 on special teams...Recorded an assisted tackle on defense.
- ►At Pittsburgh (Nov. 26): Played three snaps on defense and 20 on special teams...Posted a tackle on special teams.
- ▶Vs. Tampa Bay (Dec. 3): Appeared on a season-high 23 plays on defense and 22 on special teams...Registered two tackles (one solo) on defense and led the team with a career-high two tackles on special teams... In the second quarter, fielded a Bryan Anger punt at the Tampa Bay 45 that had been deflected by LB Kyler Fackrell, setting the offense up with field position that led to a RB Jamaal Williams 1-yard TD run.
- ▶ At Cleveland (Dec. 10): Played 15 snaps on defense and 18 on special teams...Kept Green Bay's opening drive alive by running for 7 yards on a fake punt to convert a fourth-and-2...Took the snap from LS Brett Goode and ran to the left, stiff-arming DB Darius Hillary on his way to a 7-yard gain to the Cleveland 47...Posted a solo tackle on defense and added a tackle on special teams.

30 Jamaal Williams, RB, Rookie, Brigham Young

- Finished his career at Brigham Young as the school's all-time leader in rushing yards (3,901), rushing attempts (726) and 100-yard rushing games (16).
- Is one of only four players in school history to register multiple 1,000-yard rushing seasons, posting 1,233 yards in 2013 and a career-best 1,375 yards in 2016.
- Ranked No. 5 in the nation in 2016 in rushing yards per game (137.5) and registered six 100-yard rushing games, including two with 200-plus yards. **2017 SEASON:** Has played in all 13 games with four starts, seeing time on offense and special teams...Has rushed for 386 yards and four TDs on 106 carries (3.6 avg.) and has made 22 receptions for 231 yards (10.5 avg.) and two TDs...Has posted 471 yards from scrimmage since Week 11, No. 3 among NFL running backs over that span behind only Steelers RB Le'Veon Bell (593) and Saints RB Alvin Kamara (477)...Has scored five TDs since Week 12, tied with Panthers RB Jonathan Stewart for the most in the league over that span...Has posted a rushing TD/receving TD in two games this season, joining Kamara as the only players in the league to accomplish that feat this season...Has also registered two tackles on special teams.
- ►Vs. Seattle (Sept. 10): Had two carries for 9 yards (4.5 avg.) in his NFL debut.
- ►At Atlanta (Sept. 17): Rushed for 6 yards on two carries (3.0 avg.) and posted a 5-yard reception in the fourth quarter, the first catch of his NFL career.
- ►Vs. Cincinnati (Sept. 24): Played five snaps on offense and posted a 6-yard run.
- ▶Vs. Chicago (Sept. 28): Rushed for 11 yards on four carries (2.8 avg.) with a 2-yard reception before leaving the game early in the second

quarter due to a knee injury and did not return.

- ▶At Dallas (Oct. 8): Had one carry for 1 yard.
- ▶At Minnesota (Oct. 15): Played nine snaps on special teams.
- ►Vs. New Orleans (Oct. 22): Appeared on 11 plays on special teams. ►Vs. Detroit (Nov. 6): Posted the first TD of his career, scoring on a 1-yard run up the middle on the final play of the game...Also had two receptions for 31 yards (15.5 avg.), including an 18-yard catch on a screen pass on the final drive.
- ▶At Chicago (Nov. 12): Saw the most significant action of his career with RBs Aaron Jones (knee) and Ty Montgomery (ribs) sustaining injuries in the first half...Led the team with a career-best 67 rushing yards on a career-high 20 carries (3.4 avg.), with all of his attempts coming in the second half...His 20 carries were the most by a Packer on the season and the most by a Packer in a half since RB Darick Holmes had 21 carries in the second half at the N.Y. Giants on Nov. 15, 1998...Picked up four first downs on the afternoon on the ground and added a 7-yard reception...Also posted a career-high two tackles on special teams.
- ▶Vs. Baltimore (Nov. 19): Made his first NFL start, opening the game with RBs Ty Montgomery (ribs) and Aaron Jones (knee) sidelined due to injuries...Led the team with 57 rushing yards on 18 carries (3.2 avg.) and added a career-high four receptions for 38 yards (9.5 avg.), including a 16-yard catch in the first quarter and a 14-yard grab in the third quarter... His 95 yards from scrimmge were a career high.
- ▶At Pittsburgh (Nov. 26): Started for the second straight week, posting 66 yards and a TD on 21 carries (3.1 avg.) with four catches for a career-high 69 yards (17.3 avg.) and a TD...Became only the second rookie in team history (RB Travis Williams, vs. Pittsburgh, Dec. 17, 1967) to have 65-plus rushing yards and a TD and 65-plus receiving yards and a TD in a game...His 135 yards from scrimmage were a career high and his five rushing first downs were a caerer best...Late in the first quarter, caught a screen pass from QB Brett Hundley and took it for a 54-yard TD, the longest TD catch by a Green Bay rookie RB since FB Jessie Clark scored on a 75-yard catch vs. Tampa Bay on Oct. 2, 1983...Late in the fourth quarter, scored on a 4-yard run up the middle that would tie the game at 28.
- ▶Vs. Tampa Bay (Dec. 3): Led the offense with a career-high 113 rushing yards and a TD on 21 carries (5.4 avg.) and added two catches for 10 yards (5.0 avg)...Became the first Green Bay rookie to register 120-plus yards from scrimmage in back-to-back games since RB John Brockington in 1971...Posted seven carries of 8-plus yards, highlighted by his careerlong 25-yard run in the second quarter when he bounced it out to the left and took it down the sideline, stiff-arming CB Ryan Smith toward the end of the run for extra yardage to the Tampa Bay 20...Four plays later, scored on a 1-yard TD run, giving him three TDs (two rushing, one receiving) in his last two games...On Green Bay's game-winning drive in OT, posted a 9-yard carry to the Tampa Bay 32 and then picked up 12 yards on a pass in the flat on the next play to help set up RB Aaron Jones' 20-yard TD run. ►At Cleveland (Dec. 10): Started for the fourth straight week, racking up 118 yards from scrimmage as he became the first Green Bay rookie since Billy Howton in 1952 to register 115-plus yards from scrimmage in three consecutive games...Led the team with 49 rushing yards and a TD on 15 carries (3.3 avg.) and caught a career-high seven passes for 69 yards (9.9 avg.) and a TD...The receiving-yardage total matched his career high... Became the first rookie in team history to register a rushing TD/receiving TD twice in a season...On Green Bay's opening series, was split out wide to the right against CB Jason McCourty, getting behind him down the sideline as the Browns blew a coverage and he hauled in a 30-vard TD...Early in the fourth quarter, scored from 1 yard out on third down, taking it around the right end untouched for the TD...The two TDs gave him five over the past three games, the most by a Green Bay rookie over a three-game span since RB Gerry Ellis registered five TDs in 1980 (Weeks 9-11).

National Football League Game Summary

NFL Copyright © 2017 by The National Football League. All rights reserved. This summary and play-by-play is for the express purpose of assisting media in their coverage of the game; any other use of this material is prohibited without the written permission of the National Football League. Updated: 12/11/2017

Start Time: 1:02 PM EST Date: Sunday, 12/10/2017 **Green Bay Packers at Cleveland Browns** at FirstEnergy Stadium, Cleveland, Ohio Game Day Weather -Temp: 29° F (-1.7° C) Humidity: 58%, Wind: SW 24 mph Game Weather: Cloudy Played Outdoor on Turf: Grass Outdoor Weather: Chance of Flurries, Wind Chill: 15 Referee: Vinovich, Bill (52) Umpire: Stritesky, Bruce (102) Down Judge: Oliver, David (24) Line Judge: Perlman, Mark (78) Field Judge: Lucivansky, Jon (89) Side Judge: Cavaletto, Gary (60) Back Judge: Meyer, Greg (78) Replay Official: Nazzaro, Louis (0) Lineups **Green Bay Packers Cleveland Browns** Offense Offense Defense Defense WR 87 J.Nelson 94 D.Lowry WR 12 J.Gordon DE 95 M.Garrett LT 69 D.Bakhtiari NT 97 K.Clark IT 66 S.Drango 93 T.Coley 65 L.Taylor 76 M.Daniels 75 J.Bitonio 65 L.Ogunjobi DT 64 J.Tretter С 63 C.Linsley I OI B 55 A.Brooks C DF 94 C.Nassib RG 73 J.Evans ILB 47 J.Ryan 70 K.Zeitler WILL 58 C.Kirksey 50 B.Martinez 72 S.Coleman MIKE 53 J.Schobert RT 78 J.Spriggs ILB RT 84 L.Kendricks ROI B 52 C.Matthews TF 86 R.Telfer SAM 52 J.Burgess Jr. WR 18 R.Cobb I CB 23 D.Randall WR 19 C.Coleman CB 30 J.McCourty WR 17 D.Adams RCB 31 D.House OB 7 D.Kizer CB 21 J.Taylor QB 7 B.Hundley SS 42 M.Burnett RB 34 I.Crowell S 43 K.Nacua 30 J.Williams FS 21 H.Clinton-Dix 40 D.Vitale 26 D.Kindred **Substitutions Substitutions** K 2 M.Crosby, P 8 J.Vogel, WR 11 T.Davis, FB 22 A.Ripkowski, S 25 M.Evans, S P 4 B.Colquitt, K 5 Z.Gonzalez, WR 10 S.Coates, RB 27 M.Dayes, DB 28 27 J.Jones, CB 28 J.Hawkins, RB 33 A.Jones, S 35 J.Whitehead, FB 40 D.Hillary, RB 29 D.Johnson Jr., DB 36 D.Smith, DB 41 M.Jordan, DL 44 J.Kerridge, CB 41 L.Pipkins, CB 44 D.Brown, LB 45 V.Biegel, LB 48 J.Thomas, N.Orchard, LS 47 C.Hughlett, LB 49 J.Keyes, LB 50 B.Bello, LB 56 D.King, OL 62 A.Reiter, OL 77 Z.Banner, WR 80 R.Louis, WR 81 R.Higgins, TE 85 D.Njoku, LB 51 K.Fackrell, LS 61 B.Goode, G 64 J.McCray, WR 81 G.Allison, TE 82 R.Rodgers, WR 83 J.Janis, DT 90 M.Adams, DT 91 Q.Dial TE 87 S.DeValve, DE 91 T.Holmes, DL 97 T.McGill, DL 99 C.Brantley Did Not Play -Did Not Play -QB 6 J.Callahan, G 62 L.Patrick QB 8 K.Hogan, S 39 J.Currie Not Active — Not Active -RB 32 D.Mays, DB 39 D.Goodson, LB 53 N.Perry, T 74 U.John, G/T 77 QB 6 C.Kessler, WR 11 B.Treggs, DB 20 B.Boddy-Calhoun, DB 22 J.Peppers, A.Pankey, WR 89 M.Clark, LB 98 C.Odom DL 55 D.Shelton, OL 63 M.Martin, TE 89 M.Lengel Field Goals (made () & missed) 3 OT 1 4 Total 7 O 0 14 VISITOR: Green Bay Packers 6 27 7 7 7 HOME: Cleveland Browns 0 0 21 **Scoring Plays** Visitor **Qtr** Time Play Description (Extra Point) (Drive Info) Home Team 8:50 J.Williams 30 yd. pass from B.Hundley (M.Crosby kick) (11-74, 6:10) 7 **Packers** 1 0 4:45 J.Gordon 18 yd. pass from D.Kizer (Z.Gonzalez kick) (7-84, 4:05) 7 7 Browns 1 2 5:12 D.Johnson Jr. 7 yd. pass from D.Kizer (Z.Gonzalez kick) (12-70, 6:58) 7 14 **Browns** 3 7 **Browns** 2:49 C.Coleman 2 yd. pass from D.Kizer (Z.Gonzalez kick) (9-88, 4:31) 21 4 12:50 J.Williams 1 yd. run (M.Crosby kick) (13-75, 4:59) 14 21 **Packers** 0:17 D.Adams 1 yd. pass from B.Hundley (M.Crosby kick) (7-25, 2:20) 21 21 **Packers** 5:05 D.Adams 25 yd. pass from B.Hundley (6-42, 3:23) (6-42, 3:23) **Packers** 5 27 21

Time: 3:19

Paid Attendance: 67,431

Final Individual Statistics

Green Bay Packers								Cleveland Browns									
RUSHING			ATT	YDS	AVG	LG	TD	RUSH	IING				ATT	YDS	AVG	LG	TD
J.Williams			15	49	3.3	12	1	I.Crov	vell				19	121	6.4	37	0
B.Hundley			7	31	4.4	19	0	D.Joh	nson J	lr.			6	8	1.3	6	0
J.Whitehead			1	7	7.0	7	0	D.Kize	er				2	7	3.5	8	0
A.Jones			4	-2	-0.5	1	0										
Total			27	85	3.1	19	1	Total					27	136	5.0	37	0
PASSING	ATT	СМР	YDS	SK/YD	TD L	.G IN	RT	PASS	ING		ATT	СМР	YDS	SK/YD	TD I	.G IN	RT
B.Hundley	46	35	265	1/9	3 3	30 0	111.2	D.Kize	er		28	20	214	2/5	3	38 2	99.4
Total	46	35	265	1/9	3	30 0	111.2	Total			28	20	214	2/5	3	38 2	99.4
PASS RECEIVING		TAR	REC	YDS	AVG	LG	TD	PASS	RECI	EIVING		TAR	REC	YDS	AVG	LG	TD
D.Adams		14	10	84	8.4	25	2	C.Cole	eman			6	5	62	12.4	20	1
R.Cobb		8	8	39	4.9	16	0	D.Joh	nson J	lr.		4	4	41	10.3	18	1
J.Williams		7	7	69	9.9	30	1	J.Gord	don			6	3	69	23.0	38	1
J.Nelson		5	4	33	8.3	12	0	I.Crov	vell			3	3	10	3.3	7	0
G.Allison		4	4	29	7.3	9	0	S.DeV	alve/			3	2	16	8.0	11	0
L.Kendricks		5	2	11	5.5	6	0	R.Telf	er			2	1	12	12.0	12	0
A.Ripkowski		1	0	0	0.0	0	0	D.Njo	ku			2	1	3	3.0	3	0
R.Rodgers		1	0	0	0.0	0	0	D.Vita	ıle			1	1	1	1.0	1	0
T.Davis		1	0	0	0.0	0	0	R.Hig	gins			1	0	0	0.0	0	0
Total		46	35	265	7.6	30	3	Total				28	20	214	10.7	38	3
INTERCEPTIONS			NO	YDS	AVG	LG	TD	INTE	RCEP	TIONS			NO	YDS	AVG	LG	TD
H.Clinton-Dix			1	2	2.0	2	0										
J.Jones			1	0	0.0	0	0										
Total			2	2	1.0	2	0	Total					0	0	0	0	0
PUNTING	NO	YDS	AVG	NET	ТВ	IN20	LG	PUNT	ING		NO	YDS	AVG	NET	ТВ	IN20	LG
J.Vogel	4	191	47.8	41.5	1	1	55	B.Colo	quitt		4	209	52.3	36.5	0	3	56
Total	4	191	47.8	41.5	1	1	55	Total			4	209	52.3	36.5	0	3	56
PUNT RETURNS		NO	YDS	AVG	FC	LG	TD	PUNT	RET	URNS		NO	YDS	AVG	FC	LG	TD
T.Davis		2	63	31.5	0	65	0	D.Joh	nson 3	lr.		2	5	2.5	1	5	0
[DOWNED]		2	0	0.0	0	0	0	[TOU	CHBAC	CK]		1	0	0.0	0	0	0
Total		2	63	31.5	0	65	0	Total				2	5	2.5	1	5	0
KICKOFF RETURNS		NO	YDS	AVG	FC	LG	TD	KICK	OFF F	RETURNS		NO	YDS	AVG	FC	LG	TD
T.Davis		3	75	25.0	0	26	0	M.Day				2	24	12.0	0	16	0
[TOUCHBACK]		1	0	0.0	0	0	0	[TOU	CHBAC	CK]		3	0	0.0	0	0	0
Total		3	75	25.0	0	26	0	Total				2	24	12.0	0	16	0
Green Bay Pa	ckers																
FUMBLES					LOS		WN-REC			FORCE		P-REC	YDS	TD	OUT-		
Total				0	(0	0	0	0		0	0	0	0		0	
Cleveland Bro FUMBLES	owns			FUM	LOS	т о	WN-REC	YDS	TD	FORCEI	D OPI	P-REC	YDS	TD	OUT-	BDS	
D.Johnson Jr.				1		0	1	0	0		0	0	0	0		0	
Total				1		0	1				0	0	0	0		0	
Total				1	,	U	1	J	U		J	U	J	U		J	

Final Team Statistics

	Visitor Packers	Home Browns
TOTAL FIRST DOWNS	24	17
By Rushing	7	5
By Passing	14	12
By Penalty	3	0
THIRD DOWN EFFICIENCY	8-16-50%	7-13-54%
FOURTH DOWN EFFICIENCY	2-3-67%	0-0-0%
TOTAL NET YARDS	341	345
Total Offensive Plays (inc. times thrown passing)	74	57
Average gain per offensive play	4.6	6.1
NET YARDS RUSHING	85	136
Total Rushing Plays	27	27
Average gain per rushing play	3.1	5.0
Tackles for a loss-number and yards	3-5	2-4
NET YARDS PASSING	256	209
Times thrown - yards lost attempting to pass	1-9	2-5
Gross yards passing	265	214
PASS ATTEMPTS-COMPLETIONS-HAD INTERCEPTED	46-35-0	28-20-2
Avg gain per pass play (inc.# thrown passing)	5.4	7.0
KICKOFFS Number-In End Zone-Touchbacks	5-3-3	4-2-1
PUNTS Number and Average	4-47.8	4-52.3
Had Blocked	0	0
FGs - PATs Had Blocked	0-0	0-0
Net Punting Average	41.5	36.5
TOTAL RETURN YARDAGE (Not Including Kickoffs)	65	5
No. and Yards Punt Returns	2-63	2-5
No. and Yards Kickoff Returns	3-75	2-24
No. and Yards Interception Returns	2-2	0-0
PENALTIES Number and Yards	3-20	6-45
FUMBLES Number and Lost	0-0	1-0
TOUCHDOWNS	4	3
Rushing	1	0
Passing	3	3
EXTRA POINTS Made-Attempts	3-3	3-3
Kicking Made-Attempts	3-3	3-3
FIELD GOALS Made-Attempts	0-0	0-0
RED ZONE EFFICIENCY	2-3-67%	3-3-100%
GOAL TO GO EFFICIENCY	2-2-100%	2-2-100%
SAFETIES	0	0
FINAL SCORE	27	21
TIME OF POSSESSION	36:17	28:38

Ball Possession And Drive Chart

Green Bay Packers

#	Time Recd	Time Lost		How Ball Obtained	Drive Began	# Play	Yds Gain	Yds Pen	Net Yds	1st Down	Last Scrm	How Given Up
1	15:00	8:50	6:10	Kickoff	GB 26	11	74	0	74	4	CLV 30	Touchdown
2	4:45	2:17		Kickoff	GB 24	3	4	0	4	0	GB 28	Punt
3	0:40	12:10		Punt	GB 8	6	-2	15	13	1	GB 21	Punt
4	5:12	2:08	3:04	Kickoff	GB 26	5	18	-5	13	1	GB 39	Punt
5	0:17	0:00	0:17	Interception	GB 21	1	-1	0	-1	0	GB 21	End of Half
6	13:25	7:20	6:05	Punt	GB 19	13	69	0	69	4	* CLV 10	Downs
7	2:49	12:50	4:59	Kickoff	GB 25	13	75	0	75	6	* CLV 1	Touchdown
8	9:23	5:22	4:01	Punt	GB 3	9	37	5	42	3	GB 45	Punt
9	2:37	0:17	2:20	Punt	CLV 25	7	25	0	25	3	* CLV 1	Touchdown
10	8:28	5:05		Interception	CLV 42	6	42	0	42	2	CLV 25	Touchdown

(285) Average GB 28

Cleveland Brov	w	'ns
----------------	---	-----

#	Time Recd	Time Lost		How Ball Obtained	Drive Began	# Play	Yds Gain	Yds Pen	Net Yds	1st Down	Last Scrm	How Given Up
1	8:50	4:45	4:05	Kickoff	CLV 16	7	84	0	84	4	* GB 18	Touchdown
2	2:17	0:40	1:37	Punt	CLV 32	3	4	0	4	0	CLV 36	Punt
3	12:10	5:12	6:58	Punt	CLV 30	12	80	-10	70	5	* GB 7	Touchdown
4	2:08	0:17	1:51	Punt	CLV 19	8	34	0	34	2	GB 47	Interception
5	15:00	13:25	1:35	Kickoff	CLV 25	3	7	0	7	0	CLV 32	Punt
6	7:20	2:49	4:31	Downs	CLV 12	9	88	0	88	4	* GB 2	Touchdown
7	12:50	9:23	3:27	Kickoff	CLV 20	6	24	0	24	1	CLV 44	Punt
8	5:22	2:37	2:45	Punt	CLV 20	5	17	0	17	1	CLV 37	Punt
9	0:17	0:00	0:17	Kickoff	CLV 25	1	-1	0	-1	0	CLV 25	End of Half
10	10:00	8:28	1:32	Kickoff	CLV 25	3	8	0	8	0	CLV 33	Interception

(224) Average CLV 22

^{*} inside opponent's 20

Time of	Possession by Quarter	1st	2nd	3rd	4th	OT	Total
Visitor	Green Bay Packers	9:18	6:11	8:54	8:31	3:23	36:17
Home	Cleveland Browns	5:42	8:49	6:06	6:29	1:32	28:38

Kickoff Drive No.-Start AveragePackers: 4 - GB 25
Browns: 5 - CLV 22

Final Defensive Statistics

Green Bay Packers			R	egular	Defens	ive Pl	ays					S	Special '	Team	ıs			Misc		
	TKL	AST	СОМВ	SK	/ YDS	TFL	Q	IN	PD	FF	FR	TKL	AST	FF	FR	BL	TKL	AST	FF	FR
B.Martinez	3	6	9	0	0	1	0	0	0	0	0	0	0	0	0	0	0	0	0	0
J.Ryan	4	3	7	0	0	0	0	0	0	0	0	0	0	0	0	0	0	0	0	0
H.Clinton-Dix	4	2	6	0	0	0	0	1	1	0	0	0	0	0	0	0	0	0	0	0
M.Daniels	4	1	5	0	0	1	1	0	0	0	0	0	0	0	0	0	0	0	0	0
M.Burnett	2	2	4	0	0	0	0	0	0	0	0	0	0	0	0	0	0	0	0	0
D.Lowry	1	3	4	0	0	0	0	0	0	0	0	0	0	0	0	0	0	0	0	0
K.Clark	2	1	3	0	0	0	0	0	0	0	0	0	0	0	0	0	0	0	0	0
C.Matthews	2	0	2	1	5	1	2	0	0	0	0	0	0	0	0	0	0	0	0	0
K.Fackrell	2	0	2	1	0	0	1	0	0	0	0	1	0	0	0	0	0	0	0	0
D.Randall	2	0	2	0	0	1	0	0	1	0	0	0	0	0	0	0	0	0	0	0
V.Biegel	2	0	2	0	0	0	0	0	0	0	0	1	0	0	0	0	0	0	0	0
D.House	2	0	2	0	0	0	0	0	0	0	0	0	0	0	0	0	0	0	0	0
J.Hawkins	1	1	2	0	0	0	0	0	0	0	0	0	0	0	0	0	0	0	0	0
J.Jones	1	0	1	0	0	0	0	1	3	0	0	0	0	0	0	0	0	0	0	0
J.Whitehead	1	0	1	0	0	0	0	0	0	0	0	1	0	0	0	0	0	0	0	0
M.Adams	1	0	1	0	0	0	0	0	0	0	0	0	0	0	0	0	0	0	0	0
A.Brooks	0	1	1	0	0	0	0	0	0	0	0	0	0	0	0	0	0	0	0	0
T.Davis	0	0	0	0	0	0	0	0	0	0	0	1	0	0	0	0	0	0	0	0
Total	34	20	54	2	5	4	4	2	5	0	0	4	0	0	0	0	0	0	0	0

TKL = Tackle AST = Assist COMB = Combined QH=QB Hit IN = Interception PD = Pass Defense FF = Forced Fumble FR = Fumble Recovery

Cleveland Browns			R	egular	Defens	ive Pla	ays					9	Special '	Team	ıs			Misc		
	TKL	AST	СОМВ	SK	/ YDS	TFL	QН	IN	PD	FF	FR	TKL	AST	FF	FR	BL	TKL	AST	FF	FR
J.McCourty	8	2	10	0	0	0	0	0	0	0	0	0	0	0	0	0	0	0	0	0
C.Kirksey	6	4	10	0	0	0	0	0	0	0	0	0	0	0	0	0	0	0	0	0
J.Burgess Jr.	5	4	9	0	0	0	0	0	0	0	0	0	0	0	0	0	0	0	0	0
J.Schobert	4	5	9	0	0	0	0	0	0	0	0	0	0	0	0	0	0	0	0	0
D.Kindred	5	1	6	0	0	1	1	0	0	0	0	0	1	0	0	0	0	0	0	0
K.Nacua	5	0	5	0	0	0	0	0	0	0	0	0	0	0	0	0	0	0	0	0
M.Jordan	4	0	4	0	0	0	0	0	1	0	0	0	0	0	0	0	0	0	0	0
J.Taylor	2	1	3	0	0	0	0	0	0	0	0	0	0	0	0	0	0	0	0	0
N.Orchard	1	2	3	1	9	1	1	0	0	0	0	0	0	0	0	0	0	0	0	0
M.Garrett	1	2	3	0	0	0	1	0	0	0	0	0	0	0	0	0	0	0	0	0
T.Coley	0	3	3	0	0	0	0	0	0	0	0	0	0	0	0	0	0	0	0	0
L.Ogunjobi	1	1	2	0	0	0	0	0	0	0	0	0	0	0	0	0	0	0	0	0
C.Nassib	0	2	2	0	0	0	1	0	1	0	0	0	0	0	0	0	0	0	0	0
C.Brantley	0	2	2	0	0	0	0	0	0	0	0	0	0	0	0	0	0	0	0	0
T.Holmes	0	1	1	0	0	0	0	0	0	0	0	0	0	0	0	0	0	0	0	0
B.Bello	0	0	0	0	0	0	0	0	0	0	0	1	0	0	0	0	0	0	0	0
J.Keyes	0	0	0	0	0	0	0	0	0	0	0	1	0	0	0	0	0	0	0	0
M.Dayes	0	0	0	0	0	0	0	0	0	0	0	1	0	0	0	0	0	0	0	0
D.Vitale	0	0	0	0	0	0	0	0	0	0	0	0	1	0	0	0	0	0	0	0
D.King	0	0	0	0	0	0	0	0	0	0	0	0	1	0	0	0	0	0	0	0
S.DeValve	0	0	0	0	0	0	0	0	0	0	0	0	1	0	0	0	0	0	0	0
D.Johnson Jr.	0	0	0	0	0	0	0	0	0	0	0	0	0	0	1	0	0	0	0	0
J.Bitonio	0	0	0	0	0	0	0	0	0	0	0	0	0	0	0	0	1	0	0	0
Total	42	30	72	1	9	2	4	0	2	0	0	3	4	0	1	0	1	0	0	0

First Half Summary

PERIOD SCORES

TIME OF POSSESSION

		Scoring Flays —	
		Scoring Plays —	
Browns	7 7 = 14	Browns	14:31
Packers	7 0 = 7	Packers	15:29

Team	Qtr	Time	Play Description (Extra Point) (Drive Info)	Visitor	Home
Packers	1	8:50	J.Williams 30 yd. pass from B.Hundley (M.Crosby kick) (11-74, 6:10)	7	0
Browns	1	4:45	J.Gordon 18 yd. pass from D.Kizer (Z.Gonzalez kick) (7-84, 4:05)	7	7
Browns	2	5:12	D.Johnson Jr. 7 yd. pass from D.Kizer (Z.Gonzalez kick) (12-70, 6:58)	7	14

	Green Bay Packers	Cleveland Browns
TOTAL FIRST DOWNS	6	11
First Downs Rushing-Passing-by Penalty	1 - 3 - 2	2 - 9 - 0
THIRD DOWN EFFICIENCY	0-6-0%	4-6-67%
TOTAL NET YARDS	93	202
Total Offensive Plays	26	30
NET YARDS RUSHING	22	33
NET YARDS PASSING	71	169
Gross Yards Passing	80	174
Times thrown-yards lost attempting to pass	1-9	2-5
Pass Attempts-Completions-Had Intercepted	13 - 8 - 0	18 - 15 - 1
Punts-Number and Average	3 - 45.3	1 - 56
Penalties-Number and Yards	3 - 20	5 - 40
Fumbles-Number and Lost	0 - 0	1 - 0
Red Zone Efficiency	0-0-0%	2-2-100%
Average Drive Start	GB 21	CLV 24

	Gr	een Ba	y Pack	ers						Cle	veland	Brown	าร				
RUSHING			ATT	YDS	AVG	ì	LG	TD	RUSHING			ATT	YDS	AVO	G	LG	TD
J.Williams			5	15	3.0)	6	0	I.Crowell			6	29	4.8	8	9	0
J.Whitehead			1	7	7.0)	7	0	D.Kizer			1	8	8.	0	8	0
B.Hundley			2	2	1.0)	3	0	D.Johnson Jr.			3	-4	-1.3	3	0	0
A.Jones			4	-2	-0.5	5	1	0									
Total			12	22	1.8	3	7	0	Total			10	33	3.	3	9	0
PASSING	ATT	СМР	YDS	SK/YD	TD	LG	IN	RT	PASSING	ATT	СМР	YDS	SK/YD	TD	LG	IN	RT
B.Hundley	13	8	80	1/9	1	30	0	104.6	D.Kizer	18	15	174	2/5	2	38	1	120.8
Total	13	8	80	1/9	1	30	0	104.6	Total	18	15	174	2/5	2	38	1	120.8
PASS RECEIVING		TAR	REC	YDS	AVG	ì	LG	TD	PASS RECEIVING		TAR	REC	YDS	AVO	G	LG	TD
R.Cobb		5	5	29	5.8	3	16	0	C.Coleman		5	4	60	15.	0	20	0
J.Williams		2	2	39	19.5	5	30	1	J.Gordon		4	3	69	23.	0	38	1
J.Nelson		1	1	12	12.0)	12	0	D.Johnson Jr.		3	3	26	8.	7	18	1
D.Adams		2	0	0	0.0)	0	0	I.Crowell		2	2	3	1.	5	4	0
L.Kendricks		1	0	0	0.0)	0	0	R.Telfer		1	1	12	12.	0	12	0
A.Ripkowski		1	0	0	0.0)	0	0	D.Njoku		1	1	3	3.	0	3	0
R.Rodgers		1	0	0	0.0)	0	0	D.Vitale		1	1	1	1.0	0	1	0
									R.Higgins		1	0	0	0.0	0	0	0
Total		13	8	80	10.0)	30	1	Total		18	15	174	11.	6	38	2

Green Bay Packers			Re	egular	Defens	ive Pl	ays					Spe	ecial Te	ams				Misc		
	TKL	AST	СОМВ	SK	/ YDS	TFL	Q	IN	PD	FF	FR	TKL	AST	FF	FR	BL	TKL	AST	FF	FR
H.Clinton-Dix	4	1	5	0	0	0	0	1	1	0	0	0	0	0	0	0	0	0	0	0
B.Martinez	2	3	5	0	0	1	0	0	0	0	0	0	0	0	0	0	0	0	0	0
D.Lowry	1	2	3	0	0	0	0	0	0	0	0	0	0	0	0	0	0	0	0	0
K.Fackrell	2	0	2	1	0	0	1	0	0	0	0	0	0	0	0	0	0	0	0	0
Total	9	6	15	1	0	1	1	1	1	0	0	0	0	0	0	0	0	0	0	0

First Half Summary

Cleveland Browns			R	egular	Defens	ive Pla	ays					S	pecial '	Team	ıs			Misc		
	TKL	AST	СОМВ	SK	/ YDS	TFL	QН	IN	PD	FF	FR	TKL	AST	FF	FR	BL	TKL	AST	FF	FR
C.Kirksey	3	2	5	0	0	0	0	0	0	0	0	0	0	0	0	0	0	0	0	0
J.Burgess Jr.	2	1	3	0	0	0	0	0	0	0	0	0	0	0	0	0	0	0	0	0
J.Schobert	2	1	3	0	0	0	0	0	0	0	0	0	0	0	0	0	0	0	0	0
D.Kindred	2	0	2	0	0	1	1	0	0	0	0	0	1	0	0	0	0	0	0	0
Total	9	4	13	0	0	1	1	0	0	0	0	0	1	0	0	0	0	0	0	0

Play By Play First Quarter 12/10/2017

CLV wins the coin toss and elects to defer. GB elects to Receive, and CLV elects to defend the east goal.

Z.Gonzalez kicks 63 yards from CLV 35 to GB 2. T.Davis to GB 26 for 24 yards (B.Bello).

Green Bay	v Packers at 15:0	00. (1st play from	n scrimmage 14:55)

1-10-GB 26	(14:55) (Shotgun) B.Hundley pass short right to J.Nelson to GB 38 for 12 yards (J.Burgess Jr.).	P1
<u>1-10-GB 38</u>	(14:22) J.Williams left guard to GB 38 for no gain (J.Schobert).	
2-10-GB 38	(13:48) (Shotgun) B.Hundley pass short left to R.Cobb to GB 42 for 4 yards (K.Nacua).	
3-6-GB 42	(12:58) (Shotgun) B.Hundley pass short right to R.Cobb to GB 46 for 4 yards (C.Kirksey).	
4-2-GB 46	(12:14) (Punt formation) J.Whitehead left end to CLV 47 for 7 yards (J.Taylor). Rush out of Punt Formation	R2
1-10-CLV 47	(11:45) J.Williams right guard to CLV 44 for 3 yards (C.Nassib; T.Coley).	
2-7-CLV 44	(11:05) J.Williams left guard to CLV 38 for 6 yards (C.Kirksey).	
3-1-CLV 38	(10:22) B.Hundley pass incomplete short right to A.Ripkowski.	
4-1-CLV 38	(10:15) B.Hundley pass short left to R.Cobb to CLV 30 for 8 yards (J.McCourty).	P3
1-10-CLV 30	(9:41) J.Williams right tackle to CLV 30 for no gain (J.Burgess Jr.; C.Kirksey).	
2-10-CLV 30	(8:57) (Shotgun) B.Hundley pass deep right to J.Williams for 30 yards, TOUCHDOWN.	P4
	M.Crosby extra point is GOOD, Center-B.Goode, Holder-J.Vogel.	

GB 7 CLV 0, 11 plays, 74 yards, 6:10 drive, 6:10 elapsed

M.Crosby kicks 57 yards from GB 35 to CLV 8. M.Dayes to CLV 16 for 8 yards (J.Whitehead).

Cleveland Browns at 8:50, (1st play from scrimmage 8:47)

1-10-CLV 16	(8:47) D.Kizer pass deep left to J.Gordon ran ob at GB 46 for 38 yards.	P1
<u>1-10-GB 46</u>	(8:21) I.Crowell right guard to GB 42 for 4 yards (H.Clinton-Dix; B.Martinez).	
2-6-GB 42	(7:37) I.Crowell right tackle to GB 41 for 1 yard (J.Ryan).	
3-5-GB 41	(6:55) (Shotgun) D.Kizer scrambles left end to GB 33 for 8 yards (J.Whitehead).	R2
<u>1-10-GB 33</u>	(6:11) D.Kizer pass short right to R.Telfer to GB 21 for 12 yards (H.Clinton-Dix).	Р3
<u>1-10-GB 21</u>	(5:31) I.Crowell left guard to GB 18 for 3 yards (D.Lowry; B.Martinez).	
2-7-GB 18	(4:50) D.Kizer pass deep right to J.Gordon for 18 yards, TOUCHDOWN.	P4
	Z.Gonzalez extra point is GOOD, Center-C.Hughlett, Holder-B.Colquitt.	

GB 7 CLV 7, 7 plays, 84 yards, 4:05 drive, 10:15 elapsed

Z.Gonzalez kicks 67 yards from CLV 35 to GB -2. T.Davis to GB 24 for 26 yards (D.Vitale; D.Kindred).

Green Bay Packers at 4:45, (1st play from scrimmage 4:39)

1-10-GB 24	(4:39) B.Hundley sacked at GB 15 for -9 yards (N.Orchard).
2-19-GB 15	(4:00) (Shotgun) B.Hundley pass short left to R.Cobb to GB 12 for -3 yards (T.Holmes; J.McCourty).
3-22-GB 12	(3:14) (Shotgun) B.Hundley pass short middle to R.Cobb to GB 28 for 16 yards (C.Kirksey).
4-6-GB 28	(2:25) (Punt formation) J.Vogel punts 40 yards to CLV 32, Center-B.Goode, fair catch by D.Johnson Jr

Cleveland Browns at 2:17

1-10-CLV 32	(2:17) (Shotgun) D.Kizer pass incomplete deep right to R.Higgins.
2-10-CLV 32	(2:11) (Shotgun) D.Kizer pass short left to C.Coleman to CLV 36 for 4 yards (D.House).
3-6-CLV 36	(1:37) (Shotgun) D.Kizer sacked at CLV 36 for 0 yards (K.Fackrell).
4-6-CLV 36	(:54) (Punt formation) B.Colquitt punts 56 yards to GB 8, Center-C.Hughlett, downed by CLV-S.Coates.

Green Bay Packers at 0:40

 $1\hbox{-}10\hbox{-}GB\ 8 \qquad \qquad \hbox{(:40) A.Jones right guard to GB 6 for -2 yards (C.Nassib; T.Coley)}.$

END OF QUARTER		F	irst D	owns		Efficiencies		
	Score	Poss	R	P	\mathbf{X}	T	3 Down	4 Down
Green Bay Packers	7	9:18	1	3	0	4	0/3	2/2
Cleveland Browns	7	5:42	1	3	0	4	1/2	0/0

	Green Bay Packers vs Cleveland Browns at FirstEnergy Stadium	
Play By Play	Second Quarter	2/10/2017
Green Bay Packers of	continued.	
2-12-GB 6	(15:00) (Shotgun) A.Jones right guard to GB 6 for no gain (J.Schobert).	
3-12-GB 6	(14:22) (Shotgun) B.Hundley pass incomplete deep right to D.Adams.	
	PENALTY on CLV-K.Nacua, Unnecessary Roughness, 15 yards, enforced at GB 6.	X5
<u>1-10-GB 21</u>	(14:16) A.Jones left guard to GB 22 for 1 yard (J.Schobert; M.Garrett).	
2-9-GB 22	(13:45) A.Jones left guard to GB 21 for -1 yards (D.Kindred).	
3-10-GB 21	(13:00) (Shotgun) PENALTY on CLV-M.Garrett, Neutral Zone Infraction, 5 yards, enforced at GB 21 - No Play.	
	Timeout #1 by GB at 12:32.	
3-5-GB 26	(12:32) (Shotgun) PENALTY on GB-J.Evans, False Start, 5 yards, enforced at GB 26 - No Play.	
3-10-GB 21	(12:32) (Shotgun) B.Hundley pass incomplete short right to R.Rodgers [C.Nassib].	
4-10-GB 21	(12:23) (Punt formation) J.Vogel punts 54 yards to CLV 25, Center-B.Goode. D.Johnson Jr. MUFFS catch, touched at CLV 25, and recovers at	t
Cleveland Browns	CLV 25. D.Johnson Jr. to CLV 30 for 5 yards (V.Biegel).	
1-10-CLV 30	(12:10) D.Kizer pass short right to I.Crowell to CLV 29 for -1 yards (B.Martinez).	
2-11-CLV 29	(11:29) (Shotgun) D.Kizer pass short right to D.Njoku to CLV 41 for 12 yards (D.Lowry).	
2 11 02 (2)	PENALTY on CLV-S. Coleman, Offensive Holding, 10 yards, enforced at CLV 32.	
2-18-CLV 22	(11:00) (Shotgun) D.Kizer pass deep middle to C.Coleman to CLV 42 for 20 yards (H.Clinton-Dix).	P5
1-10-CLV 42	(10:31) (No Huddle, Shotgun) I.Crowell left guard to CLV 45 for 3 yards (D.Lowry; J.Ryan).	13
2-7-CLV 45	(10:07) (No Huddle, Shotgun) I.Crowell left guard to GB 46 for 9 yards (M.Burnett).	R6
1-10-GB 46	(9:30) I.Crowell right guard to GB 37 for 9 yards (M.Adams).	Ro
2-1-GB 37	(8:48) D.Johnson Jr. left tackle to GB 37 for no gain (K.Clark; B.Martinez).	
3-1-GB 37	(8:01) D.Kizer pass short right to J.Gordon to GB 24 for 13 yards (D.Randall).	P7
1-10-GB 24	(7:21) (Shotgun) D.Johnson Jr. right tackle to GB 26 for -2 yards (M.Daniels).	1 /
1-10-GB 24	Timeout #1 by CLV at 06:37.	
2-12-GB 26	(6:37) D.Kizer pass short left to D.Vitale to GB 25 for 1 yard (K.Fackrell).	
3-11-GB 25	(5:57) (Shotgun) D.Kizer pass deep left to C.Coleman to GB 7 for 18 yards (H.Clinton-Dix).	P8
1-7-GB 7	(5:16) (Shotgun) D.Kizer pass short right to D.Johnson Jr. for 7 yards, TOUCHDOWN, Shuffle Pass	P9
<u>1-7-GB 7</u>	Z.Gonzalez extra point is GOOD, Center-C.Hughlett, Holder-B.Colquitt.	19
7 Conzelez kieks 64	GB 7 CLV 14, 12 plays, 70 yards, 6:58 drive, 9:48 elapsed yards from CLV 35 to GB 1. T.Davis to GB 26 for 25 yards (J.Keyes).	
	at 5:12, (1st play from scrimmage 5:05)	
1-10-GB 26	(5:05) B.Hundley scrambles up the middle to GB 29 for 3 yards (N.Orchard; C.Kirksey).	
2-7-GB 29	(4:27) J.Williams right guard to GB 35 for 6 yards (J.Burgess Jr.).	
3-1-GB 35		
3-1-GB 33	(3:41) (Shotgun) B.Hundley pass incomplete deep left to D.Adams.	X6
1 10 CP 40	PENALTY on CLV-M. Jordan, Illegal Use of Hands, 5 yards, enforced at GB 35 - No Play.	Au
1-10-GB 40 2-10-GB 40	(3:37) B. Hundley pass incomplete short left to D. Adams.	
3-10-GB 40	(3:32) B.Hundley pass incomplete short left to L.Kendricks [D.Kindred].	
3-10-GB 40	(3:27) (Shotgun) B.Hundley pass short middle to R.Rodgers to CLV 41 for 19 yards (B.Bello; J.Schobert).	
2 20 CB 20	PENALTY on GB-C.Linsley, Offensive Holding, 10 yards, enforced at GB 40 - No Play.	
3-20-GB 30	(3:01) (Shotgun) B.Hundley pass short left to J.Williams to GB 39 for 9 yards (D.Kindred).	
4-11-GB 39 Cleveland Browns	(2:17) J.Vogel punts 42 yards to CLV 19, Center-B.Goode. D.Johnson Jr. to CLV 19 for no gain (T.Davis).	
1-10-CLV 19	(2:08) D.Johnson Jr. left tackle to CLV 17 for -2 yards (D.Randall).	
Two-Minute Warnin		
2-12-CLV 17	(2:00) (Shotgun) D.Kizer pass short right to D.Johnson Jr. to CLV 18 for 1 yard (B.Martinez) [M.Daniels].	
2.11.67.77.10	Timeout #2 by GB at 01:53.	
3-11-CLV 18	(1:53) (Shotgun) D.Kizer pass incomplete short left to R.Higgins.	
2.6.0731.22	PENALTY on GB-A.Brooks, Defensive Offside, 5 yards, enforced at CLV 18 - No Play.	D40
3-6-CLV 23	(1:49) (Shotgun) D.Kizer pass short middle to D.Johnson Jr. to CLV 41 for 18 yards (H.Clinton-Dix).	P10
<u>1-10-CLV 41</u>	(1:23) (No Huddle, Shotgun) D.Kizer sacked at CLV 36 for -5 yards (C.Matthews).	

Timeout #2 by CLV at 01:18.

${\bf Green\ Bay\ Packers\ vs\ Cleveland\ Browns\ at\ First Energy\ Stadium}$

P11

2-15-CLV 36	(1:18) (Shotgun) D.Kizer pass short left to C.Coleman to GB 46 for 18 yards (D.House).
<u>1-10-GB 46</u>	(:56) (No Huddle, Shotgun) D.Kizer pass incomplete deep right to J.Gordon (J.Jones).
	Timeout #3 by GB at 00:50.
2-10-GB 46	(:50) (Shotgun) PENALTY on CLV-J.Gordon, False Start, 5 yards, enforced at GB 46 - No Play.
2-15-CLV 49	(:50) D.Kizer pass short right to I.Crowell to GB 47 for 4 yards (V.Biegel).
3-11-GB 47	(:22) (No Huddle, Shotgun) D.Kizer pass deep left intended for C.Coleman INTERCEPTED by H.Clinton-Dix at GB 19. H.Clinton-Dix ran ob at GB 21 for 2 yards.

Green Bay Packers at 0:17

1-10-GB 21 (:17) B.Hundley kneels to GB 20 for -1 yards.

END OF QUARTER		Time	F	irst D	owns		Efficiencies		
	Score	Poss	R	P	X	T	3 Down	4 Down	
Green Bay Packers	7	6:11	0	0	2	2	0/3	0/0	
Cleveland Browns	14	8:49	1	6	0	7	3/4	0/0	

Play By Play Third Quarter 12/10/2017

CLV elects to Receive, and GB elects to defend the West goal.

M.Crosby kicks 65 yards from GB 35 to end zone, Touchback.

	_		
Cleveland	Browns	at	15:00

1-10-CLV 25	(15:00) I.Crowell right tackle to CLV 28 for 3 yards (M.Burnett; B.Martinez).

 $2\text{--7-CLV }28 \hspace{1cm} (14\text{:}22) \text{ I.Crowell right guard to CLV } 32 \text{ for 4 yards (K.Clark)}.$

3-3-CLV 32 (13:42) (Shotgun) D.Kizer pass incomplete deep left to J.Gordon (D.Randall).

4-3-CLV 32 (13:37) B.Colquitt punts 47 yards to GB 21, Center-C.Hughlett. T.Davis to GB 19 for -2 yards (M.Dayes).

Green Bay Packers at 13:25

1-10-GB 19	(13:25) (Shotgun) B.Hundley pass short left to D.Adams to GB 25 for 6 yards (J.Schobert; J.McCourty).
------------	---

2-4-GB 25 (12:54) (Shotgun) B.Hundley pass incomplete deep left to L.Kendricks.

3-4-GB 25 (12:50) (Shotgun) B.Hundley pass short left to J.Nelson to GB 34 for 9 yards (M.Jordan).

<u>1-10-GB 34</u> (12:23) J.Williams left tackle to GB 46 for 12 yards (D.Kindred).

1-10-GB 46 (11:47) B.Hundley pass short left to J.Nelson to 50 for 4 yards (J.McCourty).

2-6-50 (11:20) (Shotgun) B.Hundley pass short left to J.Williams to CLV 43 for 7 yards (J.Taylor; J.Burgess Jr.).

P7

R8

P15

P11

P12

P13

1-10-CLV 43 (10:38) B.Hundley pass incomplete short right to L.Kendricks.

2-10-CLV 43 (10:33) B.Hundley pass short right to D.Adams to CLV 38 for 5 yards (J.McCourty).

3-5-CLV 38 (10:00) (Shotgun) B.Hundley scrambles left end to CLV 19 for 19 yards (K.Nacua). R10

1-10-CLV 19 (9:23) (Shotgun) J.Williams right guard to CLV 17 for 2 yards (C.Brantley; C.Kirksey).

2-8-CLV 17 (8:40) (Shotgun) B.Hundley pass short left to G.Allison to CLV 10 for 7 yards (M.Jordan).

3-1-CLV 10 (7:57) J.Williams left guard to CLV 10 for no gain (C.Kirksey; L.Ogunjobi). Official Measurment

4-1-CLV 10 (7:24) B.Hundley up the middle to CLV 12 for -2 yards (C.Brantley; J.Burgess Jr.).

Cleveland Browns at 7:20

R12

1-10-CLV 30 (6:42) I.Crowell left tackle to CLV 33 for 3 yards (B.Martinez).

Timeout #1 by CLV at 06:03.

2-7-CLV 33 (6:03) (Shotgun) D.Kizer pass short left to D.Johnson Jr. to CLV 48 for 15 yards (J.Hawkins; J.Ryan).

1-10-CLV 48 (5:30) (No Huddle, Shotgun) I.Crowell left guard to 50 for 2 yards (M.Daniels).

2-8-50 (4:43) I.Crowell right guard to GB 43 for 7 yards (J.Ryan).

3-1-GB 43 (4:15) (Shotgun) I.Crowell left guard to GB 6 for 37 yards (J.Hawkins).

1-6-GB 6 (3:36) (Shotgun) D.Johnson Jr. right guard to GB 2 for 4 yards (V.Biegel).

2-2-GB 2 (2:59) D.Kizer pass incomplete short right to R.Telfer.

3-2-GB 2 (2:59) (Shotgun) D.Kizer pass short middle to C.Coleman for 2 yards, TOUCHDOWN.

Z.Gonzalez extra point is GOOD, Center-C.Hughlett, Holder-B.Colquitt.

GB 7 CLV 21, 9 plays, 88 yards, 4:31 drive, 12:11 elapsed

Z.Gonzalez kicks 65 yards from CLV 35 to end zone, Touchback.

Green Bay Packers at 2:49

1-10-GB 25	(2:49) (Shotgun) B.Hundley pass short left to G.Allison to GB 34 for 9 yards (J.McCourty).
------------	--

2-1-GB 34 (2:20) (Shotgun) B.Hundley pass short left to R.Cobb ran ob at GB 39 for 5 yards.

Cleveland challenged the pass completion ruling, and the play was Upheld. The ruling on the field stands. (Timeout #2.)

1-10-GB 39 (2:06) (Shotgun) B.Hundley pass short right to G.Allison to GB 48 for 9 yards (J.McCourty).

2-1-GB 48 (1:40) (No Huddle, Shotgun) B.Hundley pass incomplete short right to J.Nelson (M.Jordan).

3-1-GB 48 (1:36) (Shotgun) B.Hundley pass short middle to L.Kendricks to CLV 47 for 5 yards (D.Kindred).

1-10-CLV 47 (1:14) (No Huddle, Shotgun) B.Hundley pass short right to L.Kendricks to CLV 41 for 6 yards (J.Burgess Jr.).

2-4-CLV 41 (:44) (No Huddle, Shotgun) B.Hundley pass short middle to D.Adams to CLV 26 for 15 yards (M.Jordan).

1-10-CLV 26 (:03) (No Huddle, Shotgun) B.Hundley pass short left to D.Adams to CLV 17 for 9 yards (K.Nacua).

END OF QUARTER		Time	First Downs				Efficiencies		
	Score	Poss	R	P	X	T	3 Down	4 Down	
Green Bay Packers	7	8:54	2	5	0	7	3/4	0/1	
Cleveland Browns	21	6.06	2	2	0	4	2/3	0/0	

Play By Play	Fourth Quarter	12/10/2017
Green Bay Packers	continued.	
2-1-CLV 17	(15:00) (Shotgun) B.Hundley pass short left to J.Williams to CLV 13 for 4 yards (K.Nacua).	P14
1-10-CLV 13	(14:25) J.Williams left guard to CLV 1 for 12 yards (D.Kindred; J.Schobert).	R15
<u>1-1-CLV 1</u>	(13:59) (Shotgun) J.Williams left guard to CLV 1 for no gain (N.Orchard; T.Coley).	
2-1-CLV 1	(13:30) J.Williams right guard to CLV 1 for no gain (J.Schobert).	
3-1-CLV 1	(12:54) J.Williams right end for 1 yard, TOUCHDOWN.	R16
	M.Crosby extra point is GOOD, Center-B.Goode, Holder-J.Vogel.	
	GB 14 CLV 21, 13 plays, 75 yards, 4:59 drive, 2:10 elapsed	
M.Crosby kicks 61	yards from GB 35 to CLV 4. M.Dayes to CLV 20 for 16 yards (K.Fackrell).	
Cleveland Browns	at 12:50, (1st play from scrimmage 12:43)	
1-10-CLV 20	(12:43) D.Kizer pass incomplete short left to J.Gordon. GB-D.House was injured during the play. He is Out.	
2-10-CLV 20	(12:37) (Shotgun) I.Crowell left guard to CLV 24 for 4 yards (K.Clark).	
3-6-CLV 24	(12:01) (Shotgun) D.Kizer pass short right to S.DeValve to CLV 35 for 11 yards (M.Burnett).	P16
1-10-CLV 35	(11:32) (No Huddle, Shotgun) D.Johnson Jr. left guard to CLV 41 for 6 yards (C.Matthews).	
2-4-CLV 41	(11:03) (Shotgun) D.Johnson Jr. left guard to CLV 43 for 2 yards (J.Ryan).	
	Timeout #1 by GB at 10:19.	
3-2-CLV 43	(10:19) I.Crowell left guard to CLV 44 for 1 yard (M.Daniels).	
4-1-CLV 44	(9:32) B.Colquitt punts 53 yards to GB 3, Center-C.Hughlett, downed by CLV-R.Louis.	
Green Bay Packers	s at 9:23	
1-10-GB 3	(9:23) (Shotgun) B.Hundley pass short right to G.Allison to GB 7 for 4 yards (M.Jordan).	
2-6-GB 7	(8:46) B.Hundley pass short middle to J.Williams to GB 16 for 9 yards (J.Schobert; J.Burgess Jr.).	P17
1-10-GB 16	(8:11) (No Huddle) B.Hundley pass short left to D.Adams to GB 24 for 8 yards (K.Nacua).	
2-2-GB 24	(7:35) B.Hundley pass short right to J.Nelson to GB 32 for 8 yards (J.McCourty).	P18
1-10-GB 32	(6:59) B.Hundley pass incomplete deep left to D.Adams.	
2-10-GB 32	(6:53) (Shotgun) B.Hundley pass incomplete short right to T.Davis [M.Garrett].	
3-10-GB 32	(6:49) (Shotgun) B.Hundley pass incomplete deep right to D.Adams [J.Burgess Jr.].	
	PENALTY on CLV-J.McCourty, Illegal Contact, 5 yards, enforced at GB 32 - No Play.	X19
1-10-GB 37	(6:42) (Shotgun) B.Hundley pass short left to R.Cobb to GB 39 for 2 yards (C.Kirksey).	
2-8-GB 39	(6:11) (No Huddle, Shotgun) B.Hundley pass short left to D.Adams to GB 45 for 6 yards (J.McCourty).	
3-2-GB 45	(5:33) (Shotgun) B.Hundley pass incomplete short middle to D.Adams (C.Nassib).	
4-2-GB 45	(5:28) (Punt formation) J.Vogel punts 55 yards to end zone, Center-B.Goode, Touchback.	
Cleveland Browns	at 5:22	
1-10-CLV 20	(5:22) I.Crowell right guard to CLV 29 for 9 yards (H.Clinton-Dix; M.Burnett).	
2-1-CLV 29	(4:38) I.Crowell right guard to CLV 31 for 2 yards (B.Martinez; D.Lowry).	R17
1-10-CLV 31	(3:54) I.Crowell left guard to CLV 32 for 1 yard (M.Daniels).	
	Timeout #2 by GB at 03:48.	
2-9-CLV 32	(3:48) D.Kizer pass short left to S.DeValve to CLV 37 for 5 yards (J.Jones).	
3-4-CLV 37 4-4-CLV 37	(2:59) (Shotgun) D.Kizer pass short right to D.Njoku to CLV 44 for 7 yards (J.Jones). Green Bay challenged the pass completion ruling, and the play was REVERSED. (Shotgun) D.Kizer pass incomplete short right to D.Njoku (J.Jones). (2:57) B.Colquitt punts 53 yards to GB 10, Center-C.Hughlett. T.Davis to CLV 25 for 65 yards (D.King; S.DeValve).	
Green Bay Packers		
1-10-CLV 25	(2:37) (Shotgun) B.Hundley scrambles left end to CLV 20 for 5 yards (J.Burgess Jr.).	
2-5-CLV 20	(2:03) (Shotgun) J.Williams right guard to CLV 16 for 4 yards (J.Schobert; M.Garrett).	
Two-Minute Warnin		
3-1-CLV 16	(1:57) B.Hundley up the middle to CLV 14 for 2 yards (M.Garrett).	R20
1-10-CLV 14	(1:20) B.Hundley pass short right to D.Adams to CLV 10 for 4 yards (J.Schobert).	
2-6-CLV 10	(:49) (Shotgun) B.Hundley pass short right to J.Williams to CLV 6 for 4 yards (D.Kindred).	
3-2-CLV 6	(:36) (Shotgun) B.Hundley up the middle for 6 yards, TOUCHDOWN. The Replay Official reviewed the runner broke the plane ruling, and the play was REVERSED.	R21
<u>1-1-CLV 1</u>	(Shotgun) B.Hundley up the middle to CLV 1 for 5 yards (C.Kirksey). (:17) B.Hundley pass short left to D.Adams for 1 yard, TOUCHDOWN.	P22

M.Crosby extra point is GOOD, Center-B.Goode, Holder-J.Vogel.

GB 21 CLV 21, 7 plays, 25 yards, 2:20 drive, 14:43 elapsed

M.Crosby kicks 65 yards from GB 35 to end zone, Touchback.

Cleveland Browns at 0:17, (1st play from scrimmage 0:16)

1-10-CLV 25 (:16) D.Kizer kneels to CLV 24 for -1 yards.

END OF QUARTER		Time	First Downs				Efficiencies		
	Score	Poss	R	P	\mathbf{X}	T	3 Down	4 Down	
Green Bay Packers	21	8:31	4	4	1	9	3/4	0/0	
Cleveland Browns	21	6:29	1	1	0	2	1/3	0/0	

Play By Play Overtime 12/10/2017

CLV wins toss, elects to Receive, and GB elects to defend the West goal.

Timeout #2 by GB at 05:12.

M.Crosby kicks 65 yards from GB 35 to end zone, Touchback.

Cleveland Browns at 10:00

1-10-CLV 25	(10:00) (Shotgun) I.Crowell left guard to CLV 26 for 1 yard (M.Daniels; A.Brooks).	
2-9-CLV 26	(9:30) D.Kizer pass short right to I.Crowell to CLV 33 for 7 yards (B.Martinez; J.Ryan).	
3-2-CLV 33	(8:43) (Shotgun) D.Kizer pass short middle intended for S.DeValve INTERCEPTED by J.Jones [C.Matthews] at CLV 42. J.Jones to CLV 42 for no gain (J.Bitonio).	
Green Bay Packers a	at 8:28	
1-10-CLV 42	(8:28) (Shotgun) B.Hundley pass short middle to J.Williams to CLV 36 for 6 yards (J.Burgess Jr.).	
2-4-CLV 36	(7:53) J.Williams right guard to CLV 34 for 2 yards (C.Kirksey).	
	Timeout #1 by GB at 07:12.	
3-2-CLV 34	(7:12) (Shotgun) B.Hundley pass short middle to D.Adams to CLV 29 for 5 yards (J.McCourty).	P23
1-10-CLV 29	(6:34) (Shotgun) J.Williams left guard to CLV 28 for 1 yard (L.Ogunjobi).	
2-9-CLV 28	(5:53) (Shotgun) B.Hundley pass short right to R.Cobb to CLV 25 for 3 yards (J.Taylor).	

P24

3-6-CLV 25 (5:12) B.Hundley pass short left to D.Adams for 25 yards, TOUCHDOWN.

		GB 27 CI	L V 21,	6 pla	ys, 42	yards,	3:23 drive,	9:55 elapsed
END OF QUARTER		Time	F	irst D	owns		Effici	encies
	Score	Poss	R	P	\mathbf{X}	T	3 Down	4 Down
Green Bay Packers	27	3:23	0	2	0	2	2/2	0/0
Cleveland Browns	21	1:32	0	0	0	0	0/1	0/0

Miscellaneous Statistics Report

Green Bay Packers vs Cleveland Browns 12/10/2017 at FirstEnergy Stadium

Ten Longest Plays for Green Bay Packers

Yards	Qtr	Play Start	Play Description
30	1	2-10-CLV 30	(8:57) (Shotgun) B.Hundley pass deep right to J.Williams for 30 yards, TOUCHDOWN.
25	5	3-6-CLV 25	(5:12) B.Hundley pass short left to D.Adams for 25 yards, TOUCHDOWN.
19	3	3-5-CLV 38	(10:00) (Shotgun) B.Hundley scrambles left end to CLV 19 for 19 yards (K.Nacua).
16	1	3-22-GB 12	(3:14) (Shotgun) B.Hundley pass short middle to R.Cobb to GB 28 for 16 yards (C.Kirksey).
15	2	3-12-GB 6	(14:22) (Shotgun) B.Hundley pass incomplete deep right to D.Adams. PENALTY on CLV-K.Nacua, Unnecessary Roughness, 15 yards, enforced at GB 6.
15	3	2-4-CLV 41	(:44) (No Huddle, Shotgun) B.Hundley pass short middle to D.Adams to CLV 26 for 15 yards (M.Jordan).
12	1	1-10-GB 26	(14:55) (Shotgun) B.Hundley pass short right to J.Nelson to GB 38 for 12 yards (J.Burgess Jr.).
12	3	1-10-GB 34	(12:23) J.Williams left tackle to GB 46 for 12 yards (D.Kindred).
12	4	1-10-CLV 13	(14:25) J.Williams left guard to CLV 1 for 12 yards (D.Kindred; J.Schobert).
9	2	3-20-GB 30	(3:01) (Shotgun) B.Hundley pass short left to J.Williams to GB 39 for 9 yards (D.Kindred).

Ten Longest Plays for Cleveland Browns

Yards	Qtr	Play Start	Play Description
38	1	1-10-CLV 16	(8:47) D.Kizer pass deep left to J.Gordon ran ob at GB 46 for 38 yards.
37	3	3-1-GB 43	(4:15) (Shotgun) I.Crowell left guard to GB 6 for 37 yards (J.Hawkins).
20	2	2-18-CLV 22	(11:00) (Shotgun) D.Kizer pass deep middle to C.Coleman to CLV 42 for 20 yards (H.Clinton-Dix).
18	1	2-7-GB 18	(4:50) D.Kizer pass deep right to J.Gordon for 18 yards, TOUCHDOWN.
18	2	3-11-GB 25	(5:57) (Shotgun) D.Kizer pass deep left to C.Coleman to GB 7 for 18 yards (H.Clinton-Dix).
18	2	3-6-CLV 23	(1:49) (Shotgun) D.Kizer pass short middle to D.Johnson Jr. to CLV 41 for 18 yards (H.Clinton-Dix).
18	2	2-15-CLV 36	(1:18) (Shotgun) D.Kizer pass short left to C.Coleman to GB 46 for 18 yards (D.House).
18	3	1-10-CLV 12	(7:20) I.Crowell right tackle to CLV 30 for 18 yards (J.Ryan).
15	3	2-7-CLV 33	(6:03) (Shotgun) D.Kizer pass short left to D.Johnson Jr. to CLV 48 for 15 yards (J.Hawkins; J.Ryan).
13	2	3-1-GB 37	(8:01) D.Kizer pass short right to J.Gordon to GB 24 for 13 yards (D.Randall).

Touchdown S	coring Information	Offense	Defense	Special Teams
VISITOR	Green Bay Packers	4	0	0
HOME	Cleveland Browns	3	0	0

Player Scoring Information

Club	Player	TD	Rush TD	Rec KO	OTD	Punt Int	t TD	Fum TD	Misc TD	FG	ХP	2Pt Rush	2Pt Rec	Sfty	Points
GB	J.Williams	0	1	1	0	0	0	0	0	0	0	0	0	0	12
GB	D.Adams	0	0	2	0	0	0	0	0	0	0	0	0	0	12
GB	M.Crosby	0	0	0	0	0	0	0	0	0	3	0	0	0	3
CLV	J.Gordon	0	0	1	0	0	0	0	0	0	0	0	0	0	6
CLV	D.Johnson Jr.	0	0	1	0	0	0	0	0	0	0	0	0	0	6
CLV	C.Coleman	0	0	1	0	0	0	0	0	0	0	0	0	0	6
CLV	Z.Gonzalez	0	0	0	0	0	0	0	0	0	3	0	0	0	3

Possession Detail	First H	alf	Second	Half	Game		
	Visitor	Home	Visitor	Home	Visitor	Home	
Largest Lead	7	7	6	14	7	14	
Drives Leading	0	1	0	4	0	5	
Time of Possession Leading	0:00	1:51	0:00	12:18	0:00	14:09	
Largest Deficit	-7	-7	-14	-6	-14	-7	
Drives Trailing	2	1	4	0	6	1	
Time of Possession Trailing	3:21	4:05	17:25	0:00	20:46	4:05	
Times Score Tied Up		1		1		2	
Lead Changes		2		1		3	

Playtime Percentage

Percent of playtime per player on offense, defense and special teams

Percent of playtime per player on offense, defense and special teams Green Bay Packers Cleveland Browns											
	Offense		Defense Special Teams				Cic	Offense	Defense	nse Special Teams	
		Deletise	•		1 Ditonio	6		Deletise	-		
J Evans	G	76 100%		3		J Bitonio	G	58 100%		3	12%
J Spriggs	T	76 100%		3		K Zeitler	G	58 100%		3	12%
L Taylor	G	76 100%		3		S Coleman	T	58 100%		3	12%
D Bakhtiari	T	76 100%		3	12%	S Drango	G	58 100%		3	12%
C Linsley	C	76 100%				J Tretter	С	58 100%			
B Hundley	QB	76 100%				D Kizer	QB	58 100%			
J Nelson	WR	70 92%				J Gordon	WR	53 91%			
D Adams	WR	64 84%				C Coleman	WR	39 67%			
R Cobb	WR	57 75%				I Crowell	RB	36 62%			
J Williams	RB	50 66%				D Njoku	TE	34 59%		7	29%
L Kendricks	TE	49 64%				R Telfer	TE	28 48%		3	12%
R Rodgers	TE	40 53%		7	29%	R Higgins	WR	28 48%			
G Allison	WR	19 25%		13	54%	S DeValve	TE	25 43%		8	33%
A Ripkowski	FB	11 14%		9	38%	D Johnson	RB	25 43%		5	21%
J McCray	G	9 12%		3	12%	D Vitale	FB	17 29%		13	54%
A Jones	RB	8 11%				R Louis	WR	4 7%		17	71%
T Davis	WR	3 4%		13	54%	A Reiter	С	1 2%		3	12%
B Martinez	LB		58 100%	5	21%	J Schobert	LB		76 100%	4	17%
H Clinton-Dix	FS		58 100%	3	12%	C Kirksey	LB		76 100%	4	17%
M Burnett	SS		58 100%			K Nacua	SS		75 99%	3	12%
D Randall	CB		57 98%	3	12%	J McCourty	СВ		75 99%	1	4%
M Daniels	DT		53 91%	3	12%	J Taylor	СВ		71 93%	8	33%
J Jones	SS		49 84%	5	21%	J Burgess	LB		71 93%	4	17%
C Matthews	LB		49 84%	1	4%	D Kindred	SS		70 92%	7	29%
J Ryan	LB		44 76%	13	54%	T Coley	DT		62 82%	4	17%
K Clark	NT		39 67%	3	12%	M Garrett	DE		60 79%	7	29%
A Brooks	LB		33 57%			C Nassib	DE		59 78%	, 7	29%
K Fackrell	LB		30 52%	20	83%	L Ogunjobi	DT		46 61%	4	17%
D House	CB		30 52%			M Jordan	СВ		36 47%	14	58%
D Lowry	DE		27 47%	6	25%						
J Whitehead	FS		15 26%	18	75%	N Orchard	DE		22 29%	3	12%
V Biegel	LB		15 26%	16	67%	C Brantley	DT		16 21%		
J Hawkins	CB		11 19%	7	29%	T McGill	NT		10 13%	-	00/
Q Dial	NT		8 14%	6	25%	T Holmes	DE		9 12%	2	8%
M Adams	DT		3 5%			B Bello	LB		2 3%	17	71%
M Evans	SS			21	88%	D King	LB			17	71%
J Thomas	LB			18	75%	J Keyes	LB			17	71%
J Janis	WR			14	58%	M Dayes	RB			17	71%
L Pipkins	CB			9	38%	D Smith	SS			13	54%
J Vogel	Р			8	33%	S Coates	WR			12	50%
M Crosby	K			8	33%	D Hillary	СВ			7	29%
B Goode	LS			8	33%	B Colquitt	Р			7	29%
J Kerridge	FB			8	33%	C Hughlett	LS			7	29%
D Brown	СВ			3	12%	Z Gonzalez	K			7	29%
						Z Banner	Т			3	12%