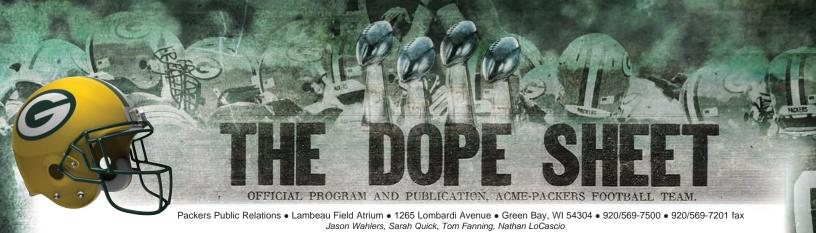
# **PACKERS**

WEEKLY MEDIA INFORMATION PACKET



## **GREEN BAY PACKERS VS DETROIT LIONS**

Sunday, December 31, 2017 @ 12:00 p.m. CST • Ford Field



VOL. XIX; NO. 23

GREEN BAY (7-8) AT DETROIT (8-7) Sunday, Dec. 31 ● Ford Field ● 12 p.m. CST

### PACKERS FINISH SEASON IN DETROIT

The Green Bay Packers travel to Detroit to play the Lions at Ford Field in the final regular-season game.

- ► The Packers and Lions have met in the final game of the regular season 14 times, with Green Bay holding a 7-6-1 record in those contests. The Packers have won each of the last five matchups between the two teams in the final game of the regular season (2016, 2014, 2011, 2008, 2007).
- ► Green Bay closes out the regular season at Detroit for the second consecutive year, marking the first time it has finished the regular season on the road against the same team in back-to-back seasons since 1991-92 (Minnesota).
- ►Since 2006, the Packers are 9-2 in the final game of the regular season. Green Bay's .818 winning percnetage in Week 17 is tied with San Francisco for **No. 2 in the NFL** over that span (Pittsburgh, 10-1, .909).
- ▶The Packers are also **tied for No. 2 in the NFL** since 2006 with an .800 winning percentage (4-1) on the road in final game of the regular season.
- ► The Packers are 8-3 at Detroit under Head Coach Mike McCarthy, including a 31-24 victory in Week 17 last season to win the NFC North.
- ► Green Bay has an 18-5 mark (.783) against the Lions under McCarthy.
- ► Of the 18 wins over Detroit, nine have been decided by 10 points or more, including four by more than 20 points.
- ► Four of the last five games between the two have a point differential of seven points or less, with Green Bay winning three of those contests.
- ► The rivalry actually kicked off in 1930 at City Stadium in Green Bay, a 47-13 Packers win. Two seasons later, the teams began a yearly series. Sunday marks meeting No. 177 in the all-time series (including playoffs).
- ►The Packers lead the regular-season series, 98-69-7 (.583), and have won both postseason contests the two have played.
- ► Green Bay's 98 regular-season wins over the Lions are the most the Packers have against any team.
- ► The Packers have won 19 of the last 24 against Detroit and 27 of the last 34 in the series.

### **GREEN BAY IN DECEMBER**

Dating back to 2014, Green Bay has won 12 of the 16 games it has played in December, including six of the last eight. Green Bay's 12 December wins since 2014 and .750 winning percentage both are **tied for No. 2 in the NFL** over that span behind the Pittsburgh Steelers (14-2, .875).

► The Packers are 6-2 in December dating back to 2016, a winning percentage of .750 that is **tied for No. 3 in the NFL** over that span.

### **REGULAR-SEASON WEEK 17**

- ► Under McCarthy, the Packers are 35-15 (.700) in the month of December, **No. 3 in the NFL** behind Pittsburgh, 36-15 (.706) and New England, 43-8 (.843) since 2006.
- ► Green Bay is 22-4 (.846) at home in the month of December under McCarthy, **No. 2 in the NFL** since 2006 (New England, 22-3, .880).
- ▶ Nine times in the first 11 seasons under McCarthy (2006-16), including each of the last six, Green Bay won three-plus games in the month of December. The Packers are 2-2 this season.

### WITH THE CALL

FOX Sports, now in its 24th season as an NFL network television partner, will broadcast the game.



- Play-by-play man Dick Stockton joins analyst Mark Schlereth and sideline reporter Shannon Spake.
- ▶ Milwaukee's WTMJ (620 AM), airing Green Bay games since November 1929, heads up the Packers Radio Network that is made up of 50 stations in five states. Wayne Larrivee (play-by-play) and two-time Packers Pro Bowler Larry McCarren (analyst) call the action. McCarren first joined the team's broadcasts in 1995 and enters his 23rd season calling Packers games. After originally being paired together in 1999, McCarren and Larrivee enter their 19th season of broadcasts together. On Sunday, they will tie Jim Irwin and Max McGee for the most regular-season and postseason games broadcast for the Packers.
- ▶ The broadcast is also available on Sirius Satellite Radio (WTMJ feed).
- ▶ DIRECTV subscribers can watch the game on Channel 712.

### **REGULAR SEASON** Time (CT) TV Date Opponent Sun., Sept. 10 Sun., Sept. 17 at Atlanta Falcons . . . . . . . . . L, 23-34 70,826 CINCINNATI BENGALS (Gold Pkg.) . . W, 27-24 (OT) 78,323 Sun., Sept. 24 Thu., Sept. 28 Sun., Oct. 8 Sun., Oct. 15 at Minnesota Vikings......L, 10-23 66,848 Sun., Oct. 22 NEW ORLEANS SAINTS . . . . . . . . . L, 17-26 78,380 Sun., Oct. 29 DETROIT LIONS (Gold Pkg.)........ L, 17-30 77,575 Mon., Nov. 6 Sun., Nov. 12 Sun., Nov. 19 BALTIMORE RAVENS . . . . . . . . . . L, 0-23 77,945 Sun., Nov. 26 at Pittsburgh Steelers . . . . . . . . L, 28-31 62,147 TAMPA BAY BUCCANEERS.... W, 26-20 (OT) 77,684 Sun., Dec. 3 Sun., Dec. 10 at Cleveland Browns . . . . . . . W, 27-21 (OT) 67,431 Sun., Dec. 17 at Carolina Panthers . . . . . . . . L, 24-31 74,447 Sat., Dec. 23 Sun., Dec. 31

\*—Start time and broadcast may shift due to NFL flexible scheduling





### ON THE ROAD

The Packers take to the road for the final time in the 2017 regular season, looking to improve on their 3-4 record away from Lambeau Field.

- ► Green Bay is 2-1 on the road this season with **Brett Hundley** as the starting quarterback.
- ► Hundley registered a passer rating of 110-plus in all three of his road starts this season (110.8 at Chicago, 134.3 at Pittsburgh, 111.2 at Cleveland). He is tied for the third-most road games with a 110.0 passer rating this season (KC Alex Smith, five / MIN Case Keenum, four).
- ► Hundley tied **Aaron Rodgers** (2009) for the second-most consecutive road starts with a passer rating of 110-plus (Rodgers, six in 2011) in franchise history.
- ► With a 4-4 road record during the 2016 regular season, Green Bay finished with at least a .500 record away from Lambeau Field for the ninth time in the first 11 seasons under Head Coach Mike McCarthy.

<u>Season</u>	Road Record	Pct.
2016	4-4	.500
2015	5-3	.625
2014	4-4	.500
2013	4-4	.500
2012	4-4	.500
2011	7-1	.500
2010	3-5	.375
2009	5-3	.625
2008	2-6	.250
2007	6-2	.750
2006	5-3	.625

► Green Bay is 52-43 in regular-season away games during the McCarthy era. Its .547 road winning percentage since 2006 is **No. 2 in the NFC** and **No. 4 in the NFL** over that span:

<u>Team</u>	Road Record (Since 2006)	Pct.	
1. New England	70-26	.729	
2. Dallas	56-39	.589	
3. Pittsburgh	54-42	.563	
4. Green Bay	52-43	.547	
5. Philadelphia	52-43-1	.546	
6. Indianapolis	51-45	.531	

- ► The Packers have scored 23-plus points in six of seven road games this season.
- ► Green Bay's five road games of 23-plus points is **tied for No. 2 in the NFL** this season:

Road Games With	
<u>Team</u>	23-Plus Points (2017)
1. Los Angeles Rams	7
2t. Green Bay	6
2t. New England	6
2t. Philadelphia	6
5t. Atlanta	5
5t. Detroit	5
5t. Jacksonville	5
5t. Kansas City	5

- ▶ WR **Davante Adams** has 14 receiving touchdowns in the past 15 road games. He has recorded at least one receiving touchdown in each of the past eight road contests, passing WR Donald Driver (seven games, 2006-07) for the most consecutive regular-season road games with a touchdown catch in franchise history (according to the Elias Sports Bureau).
- ► Adams ranks **No. 1 in the NFL** with 14 receiving touchdowns in regular-season away games since 2016 (three players with nine).
- ▶ Dating back to 2006, the Packers rank No. 3 in the NFL in points per game on the road:

Team Points Per Gan	ne On The Road (Since 2006)
1. New England	28.9
2. New Orleans	25.6
3. Green Bay	25.0
4. Philadelphia	24.7
5. Los Angeles Chargers	24.1

►Green Bay ranks **No. 8 in the NFL** this season in points per game on the road (24.3 avg.). In the first 11 seasons under McCarthy (2006-16), the Packers finished the season ranked in the top 10 in points per game as the away team eight times, including five finishes in the top five:

Season	Points Per Game On The Road	Rank
2016	26.3	6
2015	22.8	11t
2014	21.0	17
2013	26.8	5t
2012	25.0	8
2011	29.9	2
2010	18.0	22
2009	30.3	2
2008	25.1	5
2007	26.8	4
2006	23.4	9

► Green Bay has registered multiple takeaways in four of five road games this season, tied for No. 4 in the NFL:

	Road Games With	
<u>Team</u>	Multiple Takeaways (2017)	
1. Los Angeles Charge	ers 6	
2t. Jacksonville	5	
2t. Los Angeles Rams	5	
4t. Green Bay, four	others 4	

- ►The Packers defense has registered six interceptions in road games this season, tied for No. 9 in the NFL.
- ► The Packers defense ranks at the top of the NFL in interceptions on the road since 2006:

Player Inter	rceptions On The Road (Since 2006)
1. Green Bay	115
2t. Arizona	105
2t. New York Giants	s 105
4. Philadelphia	104
<ol><li>Baltimore</li></ol>	98
6. New England	97
7. Kansas City	96



### **GRINDING GROUND GAME**

Due to injuries, the Packers have used multiple backs in a ground attack that has improved as the season has gone on. Green Bay is one of eight teams to have multiple players with 440-plus yards rushing and multiple rushing touchdowns this season (**Aaron Jones**, 448 yards, four rushing TDs / **Jamaal Williams**, 474 yards, four rushing TDs).

►The Packers are the only team in the NFL to have two rookie running backs each gain 400-plus rushing yards this season. Williams and Jones rank No. 6-7 in rushing yards among rookie RBs in 2017:

Rookie Running Back	Rushing Yards	
1. Kareem Hunt, KC	1,292	
2. Leonard Fournette, JAX	971	
3. Alvin Kamara, NO	684	
4. Samaje Perine, WAS	600	
5. Joe Mixon, CIN	530	
6. Jamaal Williams, GB	474	
7. Aaron Jones, GB	448	

- ► For the first time since 1933 (Buckets Goldenberg and Bob Monnett), Green Bay has two rookie running backs with three-plus touchdowns each.
- ► This is the first time since 1985 that the Packers have had three different running backs (Williams, six / Jones, four / **Ty Montgomery**, four) with four-plus touchdowns in a season (Jessie Clark, Gerry Ellis, Eddie Lee Ivery).
- ▶Green Bay is **tied for No. 8 in the NFL** in rushing TDs this season:

<u>Team</u>	Rushing Touchdowns (2017)
1. New Orleans	22
2t. Dallas	18
2t. Jacksonville	18
2t. Tennessee	18
5. Los Angeles Rams	16
6t. Carolina	15
6t. New England	15
7t. Green Bay, six ot	hers 13

► Green Bay has four 160-yard rushing games this season, tied for No. 7 in the NFL:

	160-Plus Yard
<u>Team</u>	Rushing Games (2017)
1. Buffalo	6
2t. Dallas	5
2t. Jacksonville	5
2t. Kansas City	5
2t. Philadelphia	5
2t. Tennessee	5
7t. Green Bay, four other	ers 4

- ▶ Over the last 14 seasons (2004-17), the only season the Packers have had more 160-yard rushing games was in 2013 (six).
- ▶ Over the last six games (Weeks 11-16), Williams made the first six starts of his career and ranks **No. 10 among running backs** in yards from scrimmage over that span (559).
- ➤ Williams was the first Green Bay rookie to have three consecutive games with 115-plus yards from scrimmage (Weeks 12-14) since Billy Howton in 1952.

- ▶Williams recorded a rushing touchdown in three consecutive games (Weeks 12-14), the longest streak of rushing touchdowns by a Green Bay player since RB Eddie Lacy recorded a rushing touchdown in three straight games in 2014 (Weeks 14-16), according to pro-footballreference.com.
- ► Williams has five touchdowns (three rushing, two receiving) over the last five games, **tied for No. 4 among RBs** over that span:

Running Back	Touchdowns (Wks 12-16)
1. Todd Gurley II, LAR	8
2t. Le'Veon Bell, PIT	6
2t. Rex Burkhead, NE	6
4t. Jamaal Williams,	GB 5
4t. Alvin Kamara, NO	5
4t. Rod Smith, DAL	5
4t. Jonathan Stewart, CA	R 5
8t. Four players	4

- ► Williams is the first Packers rookie since Gerry Ellis in 1980 with fiveplus touchdowns over a three-game span (Weeks 12-14).
- ►Williams, Kansas City RB Kareem Hunt and New Orleans RB Alvin Kamara are the **only rookie running backs** to have two games with both a rushing and receiving touchdown this season. Williams is the **only rookie in franchise history** to have two games with both a rushing and receiving touchdown (according to the Elias Sports Bureau).
- ▶QB Brett Hundley became the first quarterback in team history (since 1940) to register a rushing touchdown in both of his first two career starts with the Packers (according to the Elias Sports Bureau).
- ►In Week 7, Jones reached 131 yards in 17 carries (7.7 avg.), the fewest number of carries needed by a Green Bay rookie in a 125-yard rushing game.
- ► Jones is **tied for No. 4 in the NFL** with two 125-yard rushing games this season:

<u>Player</u>	125-Yard Rushing Games (2017)
1. Jordan Howard, Cl	<del>1</del> 1 4
2t. Le'Veon Bell, PIT	3
2t. Kareem Hunt, KC	3
4t. Aaron Jones,	GB 2
4t. Ezekiel Elliott, DAI	_ 2
4t. Leonard Fournette	, JAX 2
4t. Mark Ingram, NO	2
4t. LeSean McCoy, B	JF 2
4t. Adrian Peterson, A	ARI 2
4t. Bilal Powell, NYJ	2

- ► Jones joined Lacy and John Brockington in a tie for the most 125-yard rushing games in a season by a Green Bay rookie.
- ►According to STATS, the Packers rank No. 2 in the NFL this season in percentage of rushes gaining 4-plus yards (174 of 359):

	Percentage of Rushes	
<u>Team</u>	Gaining 4-Plus Yards (2017)	
1. Dallas	49.6	
2. Green Bay	48.5	
3. New England	47.8	
4. Los Angeles Rams	46.0	
5. Baltimore	45.6	

### **ODDS AND ENDS**

- ► Green Bay has won three games in overtime (Weeks 3, 13 and 14) this season, the most by the Packers in a single season in franchise history.
- ►The Packers registered overtime wins in back-to-back games (Weeks 13-14) for the first time in team history.
- ► For the first time in team history, the Packers have recorded three comeback wins from 14-plus points down in a single season, according to the Elias Sports Bureau.
- ►K Mason Crosby converted an onside kick in Week 15 that was recovered by S Marwin Evans. Crosby has had six onside kicks recovered since 2010, the most in the NFL over that span (according to the Elias Sports Bureau).
- ▶QB Brett Hundley tied Matt Flynn (three) for the second-most games with a 100-plus passer rating by a quarterback in his first eight starts for Green Bay (Rodgers, five) among quarterbacks who made their first start for the Packers since 1960.
- ▶In the Week 14 victory at Cleveland, Hundley completed 35 of 46 passes for 265 yards, three touchdowns, zero interceptions and a passer rating of 111.2. His completion percentage of 76.1 was the best single-game mark in team history among quarterbacks with 35-plus completions.
- ► Hundley was the first NFL quarterback since Atlanta Falcons QB Matt Ryan vs. Carolina on Oct. 2, 2016, to have three touchdown passes of 35-plus yards in a game (Week 12 at Pittsburgh).
- ► Hundley ranks **No. 1 among NFL quarterbacks** in yards per carry (7.73) this season (min. 20 att.).
- ► According to STATS, Hundley ranks **No. 1 among Packer quarter-backs** in yards per carry in a single season since 1950 (min. 20 att.). Tobin Rote holds the highest mark with a 6.88 average in 1951.
- ► With 22 sacks in the last seven games, the Packers are **tied for No. 4 in the NFL** (New England) since Week 10 (Tennessee, 28 / Pittsburgh, 24 / Los Angeles Rams, 23).
- ► The Packers registered seven sacks in Week 13, the most by Green Bay since recording seven vs. Kansas City on Sept. 28, 2015.
- ► The Packers are **tied for No. 3 in the NFL** in opponent fumbles recovered (11) this season (Chicago, 14 / Tampa Bay, 12).
- ►WR **Trevor Davis** recorded a career-long 65-yard punt return to the Cleveland 25-yard line with under three minutes to play that set up a game-tying touchdown in Week 14.
- ▶ Davis posted a career-best (min. four returns) 30.3-yard average on four kickoff returns in Week 13. It was the highest average by a Packer (min. four returns) since DB Micah Hyde averaged 33.4 yards on five kick returns vs. Pittsburgh on Dec. 22, 2013.
- ▶DE Dean Lowry returned a fumble 62 yards for a touchdown in Week 13, marking the longest by a Packer since DE Keith McKenzie's 88-yard fumble return for a touchdown at Pittsburgh on Nov. 9, 1998.
- ▶ CB Damarious Randall recorded an interception in three consecutive games (Weeks 5-7), the first Packer to do so since CB Casey Hayward in 2012 (Weeks 5-7). A fumble recovery vs. Detroit marked his fourth consecutive game with a turnover.
- ▶ Randall has four interceptions on the season, surpassing his career high set in 2015 and 2016. Randall joins Ace Loomis (1951-53), Bobby Dillon (1952-54), Val Joe Walker (1953-55), Ken Ellis (1970-72) and Tim Lewis (1983-85) as the only Packers (since 1940) with three-plus INTs in each of their first three seasons in the NFL.
- ▶ Randall is **tied for No. 10 in the NFL** with four interceptions.

### STATS OF THE WEEK

- ▶DT Kenny Clark has 4.5 sacks in the last four games, No. 3 in the NFL since Week 13 (LAR DT Aaron Donald / LAR DE Robert Quinn, five).
- ►With two sacks vs. Minnesota in Week 16, Clark became the first Packers defensive tackle to register two sacks in a single regularseason game since DT Mike Daniels recorded two Oct. 27, 2013 at Minnesota (according to STATS).
- ► According to STATS, Clark's 4.5 sacks are the most by a Packer defensive tackle in the month of December in a single season (since 1982).
- ► Clark currently ranks **No. 9 among Packers** for the most sacks in a single December (since 1982). Ezra Johnson recorded six sacks in December 1983, the most by a Green Bay player.
- ► For the season, Clark ranks **No. 3 on the Packers** and No. 1 among Green Bay defensive linemen in sacks (4.5).
- ►LB Blake Martinez has registered 10-plus tackles in eight games this season (12 vs. Cincinnati, 13 at Dallas, 14 at Minnesota, 15 vs. New Orleans, 12 vs. Detroit, career-high 17 at Pittsburgh, 10 vs. Tampa Bay, 11 vs. Minnesota). Martinez also recorded an interception and recovered a fumble in Week 12 against the Steelers.
- ► The Packers held their opponent to less than 65 yards rushing in three straight games (Weeks 9-11). It marked just the sixth time since the 1970 AFL-NFL merger that Green Bay limited its opponent to less than 65 rushing yards in at least three consecutive games.
- ▶In Week 9, Green Bay held Detroit to 64 yards on 33 carries (1.9 avg.), marking just the fourth time since the merger that the Packers allowed 65 or fewer rushing yards on 30-plus attempts by an opponent: 11/5/78, at Philadelphia, 30-51 (1.7 avg.) / 10/22/78, at Minnesota, 32-60 (1.9 avg.) / 10/5/09, at Minnesota, 30-63 (2.1 avg.).
- ► The Packers have scored touchdowns 11 times on 10-play drives this season, tied for No. 3 in the NFL:

Team 1. Denver	TDs On 10-Play Drives
2. Dallas  3t. Green Bay	13 <b>11</b>
3t. Carolina 3t. San Francisco	11 11

► In the previous nine seasons (2008-16), the Packers ranked in the top 10 in touchdowns on 10-play drives six times:

	TDs On	
<u>Year</u>	10-Play Drives	<u>Rank</u>
2016	15	3t
2015	13	6t
2014	11	13t
2013	10	16t
2012	14	5t
2011	15	2t
2010	10	7t
2009	7	16t
2008	14	5t





### **DIVISIONAL DRIVE**

The Packers have a 50-20-1 (.711) overall regular-season record against NFC North opponents under Head Coach **Mike McCarthy**, a divisional mark that ranks **No. 2 in the NFL** since 2006:

<u>Team</u>	Div. W-L Record	Pct.
1. New England	55-16-0	.775
2. Green Bay	50-20-1	.711
3. Pittsburgh	49-22-0	.690
4. Indianapolis	48-23-0	.676
<ol><li>Seattle</li></ol>	43-27-1	.613
6. Baltimore	43-28-0	.606

- ►Under McCarthy, Green Bay has had four winning streaks of six-plus games against NFC North opponents (six games: 2006-07, 2014-15 and 2016-17 / 12 games from 2010-12).
- ► The Packers are plus-3 in their first five divisional games this season, tied for No. 9 in the NFL.
- ▶ Dating back to 2016, Green Bay is plus-10 in turnover margin in division games, tied for No. 3 in the NFL:

<u>Team</u>	Turnover Margin (Since 2016)		
1. Kansas City	plus-14		
2. Philadelphia	plus-12		
3. Green Bay	plus-10		
4. Three teams	plus-9		

►In the Packers' 71 divisional games under McCarthy, they have registered a plus-46 turnover differential (No. 2 in the NFL since 2006).

<u>Team</u>	Turnover Margin (Since 2006)
1. New England	plus-57
2. Green Bay	plus-46
3t. Indianapolis	plus-26
3t. Kansas City	plus-26
3t. Philadelphia	plus-26
3t. Baltimore	plus-26

▶ Green Bay ranks No. 4 in the NFL in point differential against division opponents since 2014:

<u>Team</u>	Point Differential (Since 2014)
1. Kansas City	plus-192
2. New England	plus-190
3. Seattle	plus-154
4. Green Bay	plus-140
5. Pittsburgh	plus-117

► The Packers are **No. 2 in the NFL** since 2006 in point differential against division opponents:

<u>Team</u>	Point Differential (Since 2006)
1. New England	plus-728
2. Green Bay	plus-454
3. Seattle	plus-434
4. Pittsburgh	plus-385
5. New Orleans	plus-292

▶ Dating back to 2014, Green Bay ranks **No. 3 in the NFL** in points per game versus division foes:

<u>Team</u>	Points Per Game (Since 2014)
1. Philadelphia	27.5
2. New England	26.8
3. Atlanta	26.4
4. New Orleans	26.2
5. Kansas City	26.0
6. Green Bay	25.4

▶ Green Bay has scored 30-plus points against NFC North teams five times since the start of the 2016 season, which is No. 5 in the NFL over that span:

Team 30-Point G	iames vs. Division (Since 2016)
1. New Orleans	7
2t. Atlanta	6
2t. Kansas City	6
2t. New England	6
5. Green Bay	5

► Green Bay has scored 30-plus points in 27 divisional games since 2006, ranking No. 3 in the NFL:

Team 3	0-Point Games	vs. Division	(Since 2006)
1. New Engla	nd	32	
2. New Orlea	ns	30	
3. Green B	ay	27	
4. Philadelph	ia	25	
5. Dallas		22	
<ol><li>Indianapol</li></ol>	is	21	
7t. Carolina		20	
7t. N.Y. Giant	:S	20	

► Below are the Packers' records at home and on the road against division opponents since 2006:

Home Div. Record	Pct.
30-5-0	.857
27-8-0	.771
26-9-0	.743
26-9-1	.736
25-10-0	.714
25-10-0	.714
	30-5-0 27-8-0 26-9-0 <b>26-9-1</b> 25-10-0

<u>Team</u>	Road Div. Record	Pct.
1. New England	25-11-0	.694
2. Green Bay	24-11-0	.686
3. Philadelphia	24-12-0	.667
4. Pittsburgh	23-13-0	.639
5. Dallas	22-13-0	.629
6t. Denver	21-15-0	.583
6t. Indianapolis	21-15-0	.583



### IN THE CONFERENCE

The Packers have established themselves as one of the best teams in the NFC.

- ►In Week 13, Green Bay won its 200th regular-season game against the NFC since 1992, the most in the league over that time span (Philadelphia, 177 / Dallas, 176).
- ► Green Bay's 29 regular season wins against NFC opponents since 2014 are **tied for No. 2 in the NFL** (Seattle, 30).
- ► Under Head Coach **Mike McCarthy**, Green Bay tallied a winning record against NFC opponents in 10 of his first 11 seasons (2006-16):

<u>Season</u>	Record Against NFC Teams
2017	5-6
2016	8-4
2015	7-5
2014	9-3
2013	6-5-1
2012	8-4
2011	12-0
2010	8-4
2009	9-3
2008	5-7
2007	9-3
2006	7-5

▶ Dating back to 2006, Green Bay ranks **No. 1 in the NFC** in winning percentage in intra-conference games:

Team	NFC vs. NFC Winning Pct.
1. Green Bay	.654 (93-49-1)
2. New Orleans	.601 (86-57)
3. Seattle	.577 (82-60-1)
4. Dallas	.559 (80-63)
5t. Atlanta	.552 (79-64)
5t. Philadelphia	.552 (79-64)
7. Carolina	.538 (77-66)

► The Packers rank **No. 1** in the **NFC** in point differential in intra-conference games since 2006 (according to pro-football-reference.com):

	Point Differential
<u>Team</u>	vs. NFC Teams (Since 2006)
1. Green Bay	plus-722
2. New Orleans	plus-614
<ol><li>Seattle</li></ol>	plus-474
4. Philadelphia	plus-451
5. Dallas	plus-228

► Green Bay ranks **No. 2 in the NFC** and **No. 3 in the NFL** in points per game against NFC opponents since 2006:

<u>Team</u>	Points Per Game Vs. NFC
1. New England	29.9
2. New Orleans	27.6
3. Green Bay	26.2
4. Los Angeles Chargers	25.9
5. Indianapolis	25.7

- ► The Packers have scored 20-plus points in six games against NFC opponents this season, winning four of those contests.
- ▶ Dating back to 2008 when he entered the NFL, WR **Jordy Nelson** (51) ranks **No. 2 among active players** in touchdown receptions against NFC opponents:

<u>Player</u>	TD Receptions Against NFC Teams (Since 2008)
1. Larry Fitzgerald, ARI	58
2. Jordy Nelson, GB	51
3. Dez Bryant, DAL	49
4. Jimmy Graham, NO/SEA	46
5. Vernon Davis, SF/DEN/W	AS 41

▶ Dating back to 1970, Nelson ranks **No. 2 among Packers** in touchdown receptions against NFC teams:

Packers Player	TD Receptions Against NFC Teams (Since 1970)
1. Sterling Sharpe, 1988-94	53
2. Jordy Nelson, 2008-14, 2	2016-pres. 51
3. Donald Driver, 1999-2012	42
4. Greg Jennings, 2006-12	41
5. Antonio Freeman, 1995-2001	, 2003 37

► Nelson ranks in the top five among Green Bay players in receptions and receiving yards against NFC opponents since 1970:

	Receptions Against	
Packers Player	NFC Teams (Since 1970)	
1. Donald Driver, 1999-2012	556	
2. Sterling Sharpe, 1988-94	479	
3. Jordy Nelson, 2008-14, 2016-pres. 405		
4. James Lofton, 1978-86	404	
5. Greg Jennings, 2006-12	333	

	Receiving Yards Against	
Packers Player	NFC Teams (Since 1970)	
1. Donald Driver, 1999-2012	7,380	
2. James Lofton, 1978-86	7,211	
3. Sterling Sharpe, 1988-94	6,614	
4. Jordy Nelson, 2008-14, 2016-pres. 5,849		
5. Greg Jennings, 2006-12	5,058	

- ► While LB Clay Matthews not only passed DE Kabeer Gbaja-Biamila for the franchise sack record this season, his 59 career sacks against NFC teams eclipsed Gbaja-Biamila (56.5) for the most by a Green Bay player since 1982.
- ► WR Davante Adams is tied for No. 4 in the NFL with seven receiving touchdowns against NFC teams this season.
- ► CB Damarious Randall is tied for No. 5 in the league with three interceptions against NFC teams this season.
- ▶DT Kenny Clark has two forced fumbles this season against NFC teams, tied for No. 5 in the NFL.

# THE DOPE SHEET (1919)

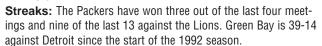
# THE DOPE ON THIS WEEK'S OPPONENT:

Packers vs. Lions:

All-time, Regular season: 98-69-7

All-time, Postseason: 2-0

All-time, at Ford Field: 10-5



Last meeting, regular season:

Nov. 6, 2017; Lions won, 30-17, Lambeau Field

### **COACHES CAPSULES**

Mike McCarthy: 131-77-1, .629 (incl. 10-8 postseason); 12th NFL season Jim Caldwell: 63-54-0, .544 (incl. 2-4 postseason); 7th NFL season

Head to Head: McCarthy 4-3

vs. Opponent: McCarthy 18-5 vs. Lions; Caldwell 3-4 vs. Packers

**MIKE McCarthy**...Is in his 12th year as the Packers' 14th head coach.

- ▶ Led the Packers to their eighth consecutive playoff appearance last season, tied for the fourth-longest streak in NFL history. Has also led the team to nine playoff appearances in the last 10 years (2007, 2009-16).
- ► Ranks second in franchise history in total victories, trailing only Curly Lambeau.
- ► Guided the Packers to top-10 finishes in scoring in eight straight seasons (2007-14), joining the Patriots as the only other team to accomplish the feat over that time; Packers finished first overall in scoring in 2014.
- ► Reached the 100-win plateau faster than any active NFL head coach, needing just 155 games.
- ► Joined Vince Lombardi and Mike Holmgren as the only coaches to guide the Packers to a Super Bowl title with a win over Pittsburgh in Super Bowl XLV.

JIM CALDWELL...Is in his fourth year as the Lions' 23rd head coach.

- ► Had 23 wins in his first three seasons as the Lions' head coach, the most in any head coach's first three seasons in Detroit history.
- ▶ Joined Buddy Parker and Bobby Ross as the third coach in Lions history to lead their teams to two playoff appearances in their first three years.
- ▶ Became the first coach in franchise history to win 11 games in his first year since 1931 when the team was the Portsmouth Spartans.
- ► Coached Indianapolis to 14 wins and an appearance in Super Bowl XLIV in his first season as head coach (2009).
- ► As Baltimore's offensive coordinator, coached Ravens QB Joe Flacco to become the second QB in NFL history to throw 11 TDs and 0 INTs en route to a Super Bowl title in a postseason (Montana, 1989).

### THE PACKERS-LIONS SERIES

- ▶ Last season's Week 17 matchup gave the Packers franchise their 100th win (including playoffs) against the Lions franchise. Green Bay's 100 victories against Detroit are the club's most against any one opponent.
- ► Green Bay won 29 of the first 38 matchups in the series before the Lions' 11 straight wins over a six-year span (1949-54).
- ► The teams have met twice in the postseason, with the first playoff matchup in the Wild Card round of the 1993 season. That game saw QB Brett Favre find WR Sterling Sharpe for a game-winning 40-yard score with less than a minute to go, marking the first playoff win for the Packers in more than 10 years.

### **NOTABLE CONNECTIONS**

Packers LB Nick Perry is from Detroit...Green Bay WR Jeff Janis played at Saginaw Valley State and grew up in Tawas City, Mich. ... Green Bay S Josh Jones attended Walled Lake Western High School in Walled Lake, Mich. ... Green Bay LB Jake Ryan played at Michigan from 2011-14...Lions G T.J. Lang originally entered the NFL as a fourth-round pick of the Packers in 2009 and spent eight seasons in Green Bay...Lang was a member of Green Bay's Super Bowl XLV-winning squad...Detroit head coach Jim Caldwell was inducted into the Beloit (Wis.) Memorial High School Hall of Fame in 2011...Caldwell was also inducted into the Wisconsin Football Coaches Hall of Fame in 2013...Detroit T Rick Wagner is from West Allis, Wis., and was a team captain while starting 37 games during his college career at Wisconsin...Lions LB Nick Bellore is a Whitefish Bay, Wis., native... Packers defensive front assistant Jerry Montgomery (2011-12) coached for the University of Michigan...Green Bay defensive line coach Mike Trgovac played and was a graduate assistant at Michigan...Green Bay running backs coach Ben Sirmans coached from 2005-06 at Michigan State...Packers wide receivers coach Luke Getsy coached at Western Michigan in 2013... Packers secondary-safeties coach Darren Perry (2003-06) worked with Detroit assistant defensive line coach Matt Raich in Pittsburgh...Detroit defensive coordinator Teryl Austin coached in Seattle from 2003-04 when Packers executive vice president, general manager & director of football operations Ted Thompson was the Seahawks' vice president of football operations...Lions defensive backs/cornerbacks coach Tony Oden (2004-05) and special teams coordinator Joe Marciano (2002-05) coached in Houston when Packers defensive coordinator Dom Capers was the Texans' head coach...Capers and Marciano coached in New Orleans from 1986-91... Packers LB Ahmad Brooks, DT Quinton Dial and Bellore teamed together in San Francisco for two seasons with the 49ers...Green Bay tight ends coach Brian Angelichio worked in Tampa Bay with Oden (2013) and Lions linebackers coach Bill Sheridan (2012-13)...Angelichio coached in Cleveland with Lions offensive line - quality control coach Michael McCarthy in 2015...Lions running backs coach David Walker coached at Pittsburgh with Angelichio (2006-10) and Getsy (2010)...Packers special teams coordinator Ron Zook coached Detroit LB Akeem Spence at Illinois while Zook was the Illini's head coach...Packers WR Jordy Nelson was coached at Kansas State by Lions assistant head coach/offensive line Ron Prince (2006-07) and assistant special teams coach Devin Fitzsimmons (2007)...Detroit WRs coach Robert Prince was Colorado's passing game coordinator in 2010 when he coached Green Bay T David Bakhtiari...Lions quarterbacks coach Brian Callahan coached Bakhtiari at Junipero Serra High (San Mateo. Calif.) in 2008...Lions offensive assistant – special projects George Godsev coached at Central Florida while Packers G Justin McCray played for the Knights...Packers P Justin Vogel played at Miami when Lions TEs coach Al Golden was the Hurricanes' head coach...Golden was also Brooks' defensive coordinator during his collegiate career at Virginia...Notable college teammates include: Packers WR Davante Adams and Lions S Charles Washington (Fresno State), Detroit DT A'Shawn Robinson and Green Bay S Ha Ha Clinton-Dix (Alabama), Packers RB Jamaal Williams and Lions DE Ezekiel Ansah (Brigham Young), Packers TE Richard Rodgers and Lions WR Marvin Jones Jr. (California), Ryan and Lions C Graham Glasgow (Michigan), Detroit T Taylor Decker and Green Bay C Corey Linsley (Ohio State), and Lions CB Nevin Lawson, Packers S Marwin Evans and LB Kyler Fackrell (Utah State).

### LAST MEETING, REGULAR SEASON

Nov. 6, 2017; Lions won, 30-17, Lambeau Field

- ► Lions QB Matthew Stafford threw for 361 yards and two touchdowns, both to WR Marvin Jones. Stafford's first touchdown pass was the 200th of his career.
- ▶ QB Brett Hundley completed passes to 10 different Packers receivers on the night, totaling 245 yards on 26 passes.
- ►WR Randall Cobb hauled in a 46-yard reception in the fourth quarter, setting up Hundley's touchdown run four plays later.
- ► The Green Bay running game added two touchdowns on 78 yards.



### AT THE HELM

Having led Green Bay to the playoffs in nine of his first 12 seasons as head coach, **Mike McCarthy** is joined by Vince Lombardi and Mike Holmgren as the only coaches to guide the Packers to a Super Bowl win with a victory over Pittsburgh in Super Bowl XLV.

- ► McCarthy guided the Packers to a franchise-record fourth consecutive division title in 2014. In his 11 seasons, he has won six division titles, tying Lombardi for the second most in franchise history.
- ►With a win at Tampa Bay in Week 16 of the 2014 season, McCarthy passed Lombardi for the No. 2 spot in team history as far as overall victories:

Coach 1. Curly Lambeau, 1921-49 2. Mike McCarthy, 2006-17 3. Vince Lombardi, 1959-67	Overall Wins 212 131 98
4. Mike Holmgren, 1992-98	84

- ►The 131 overall wins are the most in the NFC and the second most in the NFL since 2006 (New England, 163).
- ▶ In Week 6, McCarthy recorded his 200th career game as a head coach (including the postseason), Having compiled 128 victories, he tied Bud Grant and Chuck Noll for the **sixth-most wins by a head coach** through 200 games: Don Shula, 149 / Joe Gibbs, 138 / George Halas, 134 / Tony Dungy, 130 / Curly Lambeau, 130.
- ► McCarthy reached 100 career wins (including playoffs) in just his 155th game. He was the fastest to reach 100 wins in the NFL since George Seifert in 1996 (132 games).
- ► McCarthy's 114 regular-season wins in his first 11 years as a head coach (2006-16) are **tied for No. 3 in NFL history**:

<u>Coach</u>	Wins In Fi	rst 11 Regular	Seasons
1. Don Shula	, BAL/MIA	117	
2. Joe Gibbs	, WAS	115	
3t. Mike Mo	cCarthy, GB	114	
3t. Tony Dun	gy, TB/IND	114	
3t. George S	eifert, SF/CAR	114	

- ► McCarthy recorded his third regular season with 12-plus wins in 2014 (2007, 2011), passing Lambeau (1929, 1931), Lombardi (1962, 1966), Holmgren (1996-97) and Mike Sherman (2001-02) for the most by a coach in franchise history.
- ► McCarthy has guided the Packers to five seasons with 11-plus wins (2007, 2009, 2011-12, 2014), passing Lombardi (1961-63, 1966) and Holmgren (1995-98) for the most by a coach in franchise history.
- ► McCarthy's eight regular seasons with 10-plus wins are a **franchise record** (since 1921). Among current NFL head coaches, only Bill Belichick (17) and Andy Reid (11) have more 10-plus-win seasons.
- ►McCarthy is the only coach in franchise history to post three or more consecutive 10-win seasons twice in his career (2009-12, 2014-16).
- ► McCarthy joined Pittsburgh's Bill Cowher (2005) as the only Super Bowlwinning coaches to lead their respective teams to three road wins as the No. 6 seed in the postseason en route to a world title.
- ►Including playoffs, McCarthy has a 131-77-1 record since taking over as head coach in 2006, a .629 winning percentage that ranks No. 3 among current NFL head coaches (minimum 100 games):

Coach	Winning Pct.
1. Bill Belichick, CLE/NE	.685 (276-127)
2. Mike Tomlin, PIT	.651 (123-66)
3. Mike McCarthy, GB	.629 (131-77-1)

►McCarthy has coached in 209 games (including playoffs), No. 2 in team history behind Lambeau (339 from 1921-49).

▶In the Week 6 victory over the San Diego Chargers in 2015, McCarthy earned the 100th regular-season win of his career in just his 150th game, making him the seventh-fastest coach in NFL history and the fastest current NFL coach to reach the 100-win plateau:

Coach (Current)	Games Needed For
Coach (Current)  1. Mike McCarthy, GB	100 Regular-Season Wins 150
2. Andy Reid, PHI/KC	164
3. Bill Belichick, CLE/NE	177
4. John Fox, CAR/DEN	182

► Since McCarthy took over in 2006, the Packers rank No. 3 in the NFL in regular-season winning percentage:

<u>Team</u>	Winning Pct.
1. New England	.785 (150-41)
2. Pittsburgh	.644 (123-68)
3. Green Bay	.636 (121-69-1)

► Green Bay's seven 10-win regular seasons since 2009 are No. 2 in the NFL:

<u>Team</u>	10-Win Regular Seasons (Since 2009)
1. New England	9
2. Green Bay	7
3. Pittsburgh	6

### WINNING WAYS

- ▶ The Packers were the only NFC team and one of two teams in the league (New England) to make the playoffs each season from 2009-16. Those eight appearances were more than the rest of the NFC North Division combined during that span (Minnesota-three / Detroit-three / Chicagoone).
- ► McCarthy became just the **fourth head coach in NFL history** to lead a single franchise to eight-plus consecutive playoff appearances:

<u>Coach</u>	<u>Years</u>
Tom Landry, DAL	1966-73 and 1975-83
Chuck Noll, PIT	1972-79
Mike McCarthy, GB	2009-16
Bill Belichick, NE	2009-17

- ►There were seven teams in the NFL with five-plus playoff appearances from 2009-16, with only two in the NFC (New England, nine / Green Bay, eight / Cincinnati and Seattle, six / Baltimore, Denver, Indianapolis, five).
- ► With the victory over Dallas in the 2016 playoffs, McCarthy has led the Packers to 10 wins in the postseason, passing Vince Lombardi and Mike Holmgren for the **most in team history**:

Coach	Postseason Wins
1. Mike McCarthy, 2006-16	10
2t. Vince Lombardi, 1959-67	9
2t. Mike Holmgren, 1992-98	9

► The 10 postseason wins since 2007 are **tied for No. 2 in the NFL** with Baltimore and Seattle (New England, 13). The rest of the NFC North has combined for two postseason wins over the last 10 seasons (Minnesota and Chicago).



### **GROUP EFFORT**

The Packers have a history of relying on many receivers over the years and that has continued.

- ► So far this season, 15 different players have recorded a reception, including seven players with 20-plus receptions and 200-plus yards.
- ► Green Bay is one of seven teams to have three or more players with 53-plus receptions and is the only team where at least three of the players are wide receivers (**Davante Adams** 74, **Randall Cobb** 62, **Jordy Nelson**, 53).
- ► In Week 12, Green Bay had three players record a touchdown reception over 35 yards (Adams, 55 / RB **Jamaal Williams**, 54 / WR **Randall Cobb**, 39).
- ▶ Adams leads the Packers with 74 receptions, 885 receiving yards (12.0 avg.) and 10 receiving touchdowns, marking his second consecutive season with 10-plus receiving touchdowns (12 in 2016). He joins Jordy Nelson (2014, 2016), Antonio Freeman (1997-98), Sterling Sharpe (1992-94) and Don Hutson (1941-43) as the only players in franchise history to register 10-plus TD catches in consecutive seasons.
- ►Adams is the **only player in the NFL** to have registered 70-plus receptions and 10-plus receiving touchdowns last season and this season.
- ► For the first time in his career, Adams registered a receiving touchdown in three consecutive regular-season games (Games 4-6). Adams totaled five receiving touchdowns over that span.
- ▶ Adams is tied for No. 2 in the NFL in receiving TDs this season:

<u>Player</u>	Receiving TDs (2017)
1. DeAndre Hopkins, HOU	13
2t. Davante Adams, GB	10
2t. Jimmy Graham, SEA	10

► Adams and Nelson both rank at the top of the NFL in receiving touchdowns since 2016:

<u>Player</u>	Receiving TDs (Since 2016)	
1. Davante Adams, GB	22	
2. Antonio Brown, PIT	21	
3. Jordy Nelson, GB	20	

- ►Adams recorded the fourth 10-plus reception game of his career in Week 14 at Cleveland (10 rec. for 84 yards and two TDs).
- ▶Adams is **tied for No. 3** in franchise history in 10-catch games:

Packers Player	Games With  10-Plus Receptions
1t. Donald Driver, 1999-2012	7
1t. Sterling Sharpe, 1988-94	7
3t. Davante Adams, 2014-pr	esent 4
3t. Don Hutson, 1935-45	4

- ►Adams recorded a season-high 126 yards (third highest of his career) on eight receptions (15.8 avg.) in Week 11.
- ►Adams leads the team and is **tied for No. 9 in the NFL** with five games of seven-plus receptions this season, a career high.
- ▶ Nelson registered two touchdowns in both Weeks 3-4, marking the the third time in his career (Weeks 10-11, 16-17 in 2011) that he posted back-to-back games with two-plus TD receptions.
- ►Adams and Nelson (two) are both **tied for No. 2 in the NFL** this season in games with multiple receiving touchdowns, trailing Houston WR Will Fuller V (three).

►Adams and Nelson both have five multiple-receiving-touchdown games since 2016, tied for No. 1 in the NFL:

<u>Player</u>	Games With Two-Plus Receiving TDs (Since 2016)
1t. Davante Adams, GB	5
1t. Jordy Nelson, GB	5
1t. Antonio Brown, PIT	5
4. Odell Beckham Jr. NYG	4

► Since Week 11, Williams ranks in the top 10 among running backs in receiving touchdowns (two, t-No. 3) and receiving yards (186, No. 8).

### **NELSON MAKES HISTORY**

► WR Jordy Nelson ranks in the top five in franchise history in receptions, receiving yards and receiving touchdowns:

Packers Player	Receptions
1. Donald Driver, 1999-2012	743
2. Sterling Sharpe, 1988-94	595
3. Jordy Nelson, 2008-14, 2016-preser	nt 550

<u>Packers Player</u>	Receiving Yards
1. Donald Driver, 1999-2012	10,137
2. James Lofton, 1978-86	9,656
3. Sterling Sharpe, 1988-94	8,134
4. Don Hutson, 1935-45	7,991
5. Jordy Nelson, 2008-14, 2016-pres	sent 7,848

Packers Player Rec	eiving TDs
1. Don Hutson, 1935-45	99
2. Jordy Nelson, 2008-14, 2016-present	69

- ▶ For the second straight season, Nelson had five TD catches through the first four games (2016-17). He joined Don Hutson (1944-45) as the only players in franchise history to have five-plus TD catches in the first four games in back-to-back seasons.
- ► QB Aaron Rodgers and Nelson have connected for 65 touchdowns, the most by a duo in team history (Brett Favre and Antonio Freeman, 57).
- ► In 2016, Nelson joined WR Sterling Sharpe as the **only players in team history** to record two seasons with 95-plus catches.
- ► In 2016, Nelson registered the fourth 1,200-yard (1,257) receiving season of his career, tying James Lofton for the best mark in team history.
- ▶ In 2016 Nelson recorded 10-plus receiving TDs (14) for the third time (15 in 2011 and 13 in 2014). He joined Sharpe (four) and Hutson (three) as the only players in franchise history to post 10-plus TD catches in three or more seasons.
- ▶ Nelson is the first player in franchise history to record 13-plus receiving touchowns in three different seasons (2011, 2014, 2016). His three seasons of 13-plus TD receptions tie Pro Football Hall of Famers Lance Alworth, Cris Carter and Marvin Harrison for the fourth most in NFL history. Only Pro Football Hall of Famer Jerry Rice (eight), Terrell Owens (seven) and Randy Moss (six) have more such seasons in NFL history.
- ► With at least one touchdown reception in 11 games last season, Nelson tied Sharpe (1992 and 1994) for the most games with at least one TD catch in a single season in franchise history.
- ► Nelson has 25 100-yard receiving games in his career, **passing Hutson (24) for No. 3 in team history**. He trails Sharpe (29) for the second most.



### IN THE RED ZONE

► Green Bay ranks **No. 5 in the NFL** in red-zone percentage this season (25 TDs on 41 drives):

<u>Team</u>	Red-Zone Percentage (2017)
1. Philadelphia	65.5
2. Jacksonville	65.3
3. Chicago	64.5
4. Oakland	62.5
5. Green Bay	61.0

- ► From 2008-16, the Packers finished in the top 10 in red-zone percentage seven of nine seasons.
- ►WR Davante Adams is tied for No. 4 in the NFL in red-zone touchdown receptions this season:

<u>Player</u>	Red-Zone Rec. TDs (2017)	
1. Jimmy Graham, SEA	10	
2t. Zach Ertz, PHI	8	
2t. Jarvis Landry, MIA	8	
4t. Davante Adams, GB, four others 7		

►Adams is tied for No. 1 in the NFL in red-zone receptions this season:

Player	Red-Zone Receptions (2017)
1t. Davante Adams,	GB 15
1t. Jimmy Graham, SEA	15
1t. Jarvis Landry, MIA	15
4. Kyle Rudolph, MIN	14
5. Nelson Agholor, PHI	13
6. Cooper Kupp, LAR	12

► Nelson **leads the NFL** and Adams ranks **No. 2** in receiving touchdowns in the red zone since the start of the 2016 regular season:

ı	<u>Player</u>	Red-Ze	one Rec. TDs (Sir	nce 2016)
ı	1. Jordy Nelson, (	GB	16	
ı	2. Davante Adams	s, GB	14	
ı	3t. Cameron Brate, T	В	13	
ı	3t. Jimmy Graham, S	EΑ	13	
ı	5t. Kyle Rudolph, MII	V	12	
ı	5t. Michael Thomas,	NO	12	
	i e			

- ► Nelson's 11 red-zone touchdown receptions in 2016 were a career high and tied for the top mark by a Packer since STATS began recording in 1991 (James Jones, 2012; Sterling Sharpe, 1994).
- ► According to STATS, Green Bay ranks **No. 6 in the NFL** this season in goal-to-goal touchdown efficiency:

<u>Team</u>	Goal-To-Go TD Efficiency (2017)
1. Oakland	88.9
2. Jacksonville	85.7
3t. Los Angeles Rams	83.3
3t. Philadelphia	83.3
5. New England	79.4
6. Green Bay	78.3

### **RIGHT FROM THE START**

▶ The Packers rank No. 1 in the NFL in points on opening drives:

<u>Team</u> P	oints On Opening Possession (2017)
1. Green Bay	54
2. Los Angeles Ra	ams 53
3t. New England	47
3t. Washington	47
5. New Orleans	46

►The Packers have finished in the top 10 in points scored on opening possessions in each season dating back to 2013:

<u>Season</u>	Points On Opening Poss.	<u>Rank</u>
2016	58	4
2015	37	9t
2014	48	2
2013	36	8t

- ► Green Bay is **tied for No. 3 in the NFL** this season in scoring efficiency (60.0 pct.) on first offensive possessions (nine of 15).
- ► Since 2016, the Packers have scored touchdowns on its first drive in 14 of 31 games (45.2 percent).
- ► Green Bay is the only team with seven touchdowns on opening drives this season.

<u>Team</u>	TDs On First Possession (2017)
1. Green Bay	7
2t. New England	6
2t. Philadelphia	6
4t. Los Angeles Ra	ıms 5
4t. Washington	5

► Since 2013, the Packers rank at the top of the league in a few first-possession statistics:

<u>Team</u>	Points On	First Possession (Since 2013)
1. Green	Bay	233
2. New Eng	land	217
3. Atlanta		213
4. Cincinna	ti	198
5. Philadelp	ohia	193

Team TD Pct. On Fire	st Possession (Since 2013)
1t. Green Bay	34.2
1t. New England	34.2
3. Los Angeles Chargers	32.8
4. Los Angeles Rams	32.3
5t. Atlanta/Cinncinnati	30.4

Team F	Passing Touchdowns On irst Possessions (Since 2013)
1. Green Bay	20
2. Denver	18
3. New England	17
4. Los Angeles Char	gers 16
5. Cincinnati	13



### **CLAY FINDS HIS WAY TO THE BALL**

- LB Clay Matthews continues to make an impact on opposing offenses.
- ▶ Matthews recorded a sack in three consecutive games that he appeared in (Weeks 11, 13-14), marking the eighth time he has recorded a sack in at least three straight games that he has played in during the same regular season. Even though he missed two games due to injury, his five sacks since Week 11 are **tied for No. 7 in the NFL** over that span.
- ► For the seventh time in his career, Matthews has registered at least six sacks (team-high 7.5) and forced a fumble this season, which is **tied for the second-most seasons** with six-plus sacks and one or more forced fumbles since 2009 (Julius Peppers, nine).
- ► In Week 4, he registered a sack/forced fumble of Bears QB Mike Glennon to move past DE Kabeer Gbaja-Biamila to set the team record:

Career Sacks
80.0
74.5
68.5
55.0
54.0

►He is tied for the second-most six-plus-sack seasons among active players in the NFL since 2009:

<u>Player</u>	Six-Plus-Sack	Seasons	(Since 2009)
1. Julius Peppers,	CAR/CHI/GB	9	
2t. Clay Matthe	ws, GB	8	
2t. Calais Campbe	II, ARI/JAX	8	
2t. Cameron Wake	e, MIA	8	
5t. Ahmad Broo	oks, SF/GB	7	
5t. Carlos Dunlap,	CIN	7	
5t. Tamba Hali, K0	3	7	
5t. Ryan Kerrigan,	, WAS	7	
5t. Brian Orakpo, V	WAS/TEN	7	

▶ Matthews ranks in the top five in sacks since 2009 among active players:

<u>Player</u>	Sacks (Since 2009)
1. Cameron Wake, MIA	90.5
2. Julius Peppers, CAR/CHI/GB	84.0
3. Von Miller, DEN	83.5
4. Clay Matthews, GB	80.0
5. Elvis Dumervil, DEN/BAL/SF	78.5

Matthews is tied for No. 1 in team history in 10-sack seasons, tied for No. 2 in three-sack games and tied for No. 3 in two-sack games:

Player 10-Sac	k Seasons
1t. Clay Matthews, 2009-10, 2012, 2014	4
1t. Reggie White, 1993, 1995, 1997-98	4
1t. Kabeer Gbaja-Biamila, 2001-04	4

Player	Three-Sack Games
1. Kabeer Gbaja-Biamila, 2000-08	6
2t. Clay Matthews, 2009-present	: 4
2t. Aaron Kampman, 2002-09	4

<u>Player</u>	Two-Sack Games
1. Reggie White, 1993-98	16
2. Kabeer Gbaja-Biamila, 2000-08	15
3t. Clay Matthews, 2009-present	14
3t. Tim Harris, 1986-90	14

### PERRY ON THE RUSH

Packers LB **Nick Perry** is a big part of a pass rush that has recorded a sack in 14 of 15 games this season.

- ▶Perry ranks No. 2 on the team with seven sacks this season despite missing three games due to injury.
- ▶ Perry registered a career-high three sacks against the Chicago Bears in Week 10. It was the first time a Packers player had three-plus sacks in one game since LB A.J. Hawk (three) on Oct. 13, 2013, at Baltimore.
- ▶ Perry has recorded at least one two-sack game in each season since 2013, the lone Packer to accomplish that feat over that span.
- ▶ Despite missing two games, Perry registered a team-high 11 sacks, **tied for No. 8 in the NFL**, in 2016. He became the 11th player in team history (since 1982) to register a double-digit sack total in a season.
- ► According to STATS, Perry ranks No. 5 among Green Bay line-backers in sacks (since 1982):

Packers Linebacker Sacks	(Since 1982)
1. Clay Matthews, 2009-present	80.0
2. Tim Harris, 1986-90	55.0
3. Tony Bennett, 1990-93	36.0
4. Bryce Paup, 1990-94	32.5
5. Nick Perry, 2012-present	30.5

### **BURNETT BRINGS IT**

Packers S **Morgan Burnett** has been a steady force on the Packers defense for years, starting 107 games (including playoffs) since 2011.

- ▶From 2011-14, he was the only Packer to surpass 100 tackles each season, and despite missing five games in 2015, he tied for the team lead in solo tackles (54) and led the team with 14 total tackles in the postseason. In 2016, he was **No. 1 on the team** in tackles (92) despite missing a game.
- With a forced fumble in Week 12 at Pittsburgh, Burnett has eight forced fumbles since 2011, tied for the fifth most among active NFL safeties over that span (according to STATS).
- ▶ Burnett has registered at least one forced fumble in five of the past seven seasons (2011-17), **tied for No. 5 among NFL safeties** over that span (according to pro-football-reference.com).
- ►He set a single-season career high with three sacks in 2016, No. 2 among safeties according to STATS.
- ▶ Burnett recorded two interceptions in 2016, tied for the second most of his career (two in 2012 / three in 2011).
- ►Burnett has 7.5 sacks since 2011, tied for No. 4 among active safeties over that time span:

<u>Player</u>	Sacks (Since 2011)
1. Harrison Smith, MIN	9.0
2t. Reshad Jones, MIA	8.5
2t. T.J. Ward, CLE/DEN/TB	8.5
4t. Morgan Burnett, GB	7.5
4t. Tony Jefferson, BAL	7.5
4t. Kenny Vaccaro, NO	7.5

►He ranks No. 3 among Green Bay safeties (since 1982) in career sacks, according to STATS:

Packers Safety	Career Sacks
1. LeRoy Butler, 1990-2001	20.5
2. Mark Murphy, 1980-85, 87-91	11.0
3. Morgan Burnett, 2010-present	7.5



### ON THE RISE

S **Ha Ha Clinton-Dix** has been a presence on the Packers defense since his rookie season and earned his first trip to the Pro Bowl and second-team All-Pro recognition from *The Associated Press* in 2016.

- ► After starting 10 of 16 games and both postseason contests as a rookie, he has started every game since 2015.
- ► Clinton-Dix is **tied for No. 2 on the team** with three INTs this season and he is **tied for No. 2 among safeties** since 2016 with eight interceptions during the regular season:

<u>Safety</u>	Interceptions (Since 2016)
1. Eric Weddle, BAL	10
2t. Ha Ha Clinton-Dix, G	BB 8
2t. Micah Hyde, GB/BUF	8
4t. Landon Collins, NYG	7
4t. D.J. Swearinger, ARI/WA	AS 7

► Clinton-Dix is **tied for No. 4 among safeties** in INTs since 2014 (including the postseason):

<u>Safety</u>	Interceptions (Since 2014)
1. Reggie Nelson, CIN/OAK	18
2t. Kurt Coleman, KC/CAR	16
2t. Glover Quin, DET	16
4t. Ha Ha Clinton-Dix, (	GB 14
4t. Mike Adams, IND	14
4t. Micah Hyde, GB/BUF	14
7. Tashaun Gipson, CLE/JA	X 13

- ► His three career postseason interceptions rank **No. 1 among safeties** since he entered the league in 2014, according to STATS.
- ► His career-best five interceptions were **tied for No. 5 in the NFL** in 2016 and **tied for No. 2 among safeties**. It was the most interceptions by a Packers safety in a single season since Charles Woodson (seven) and Charlie Peprah (five) in 2011.
- ►In 2016, Clinton-Dix posted a career-high two interceptions in both Week 9 and Week 15, becoming the first Packer to have multiple two-INT games in a season since Woodson in 2011.
- ▶In Week 9 of 2016, he joined CB Al Harris (vs. New Orleans, Oct. 9, 2005) as the only players to post two INTs in a first quarter for the Packers since 1993.

### **PROLIFIC PUNT TEAM**

Packers P **Justin Vogel** ranks **No. 6 in the NFL** this season in net punting average:

<u>Team</u>	Net Punting Avg.
1. Brett Kern, TEN	45.0
2. Johnny Hekker, LAR	44.3
<ol><li>Marquette King, OAK</li></ol>	42.6
4. Rigoberto Sanchez, IND	42.3
<ol><li>Michael Palardy, CAR</li></ol>	42.2
6. Justin Vogel, GB	42.0

- ► Green Bay ranks **No. 5 this season** in opponent punt return average (5.1).
- ► Under special teams coordinator **Ron Zook** (since 2015), the Packers rank **No. 1** in the **NFL** in opponent punt return average (5.5).

### CONTINUAL IMPACT

In his career, DT **Mike Daniels** has seen his playing time steadily increase as well as his production, earning him a role as a standout on the defense.

- ▶ He ranks No. 4 on the team with four sacks this season.
- ▶Daniels has recorded at least 3.5 sacks in each season since 2013, which is tied for No. 1 in the NFL among defensive tackles (according to pro-football-reference.com):

	Seasons With 3.5-Plus
<b>Defensive Tackles</b>	Sacks (Since 2013)
1t. Mike Daniels, GB	5
1t. Jurrell Casey, TEN	5
1t. Gerald McCoy, TB	5
1t. Ndamukong Suh, DET/MIA	5
5t. Geno Atkins, CIN	4
5t. Aaron Donald, LAR	4
5t. Clinton McDonald, SEA/TB	4
5t. Kawann Short, CAR	4

▶ Daniels is **tied for No. 2 among Packers defensive tackles** in sacks (since 1982), according to STATS LLC:

Packers Defensive Tackles	Sacks (Since 1982)
1. Cullen Jenkins, 2004-10	29.0
2t. Mike Daniels, 2012-present	26.0
2t. Santana Dotson, 1996-2001	26.0
4t. Cletidus Hunt, 1999-2004	17.0
4t. Corey Williams, 2004-07	17.0
6. Matt Brock, 1989-94	12.5

- ▶ Daniels is third on the Packers with 24.0 sacks since the start of the 2013 season. He is **tied for No. 10 among NFL defensive tack-les** over that span, according to STATS LLC.
- ► He has started all but two regular-season and postseason games for Green Bay and has played the most defensive snaps among Packers defensive linemen since the start of the 2014 season.

### **RACKING UP POINTS**

K Mason Crosby is moving his way up the record books.

- ▶ Crosby has played in 175 straight games for the Packers, the third-most all-time behind only QB Brett Favre (255) and T Forrest Gregg (187).
- ► Crosby passed Ryan Longwell in Week 2 of the 2015 season to become the franchise career points leader:

<u>Player</u>	<b>Career Points</b>
1. Mason Crosby, 2007-17	1,341
2. Ryan Longwell, 1997-2004	1,054
3. Don Hutson, 1935-45	823

- ► Crosby's 1,272 points from 2007-16 were the **second most by an**NFL player in his first 10 seasons (NE Stephen Gostkowski, 1,330 from 2006-15).
- ► Crosby (1,471) passed Longwell (1,119) for the most points scored in the regular and postseason combined in franchise history.
- ▶ Crosby recorded 122 points during the 2016 season, giving him the 10th 100-point season of his career and **extending his franchise record**. Crosby's 10 seasons with 100-plus points are the **most in the NFL since 2007**. The only other kickers to have 10 or more consecutive seasons of 100-plus points are Jason Elam (16, 1993-2008) and Adam Vinatieri (13, 1996-2008).

# THE DOPE SHEET TO THE

### PACKERS AT LIONS - WEEK 17

### ON THE ROAD AGAIN

Green Bay went 7-1 away from Lambeau Field in 2011, with the seven road wins setting a single-season franchise record.

- ►The Packers have been able to stay above the .500 mark on the road during Head Coach **Mike McCarthy's** tenure, a notable achievement in the National Football League.
- ► Since 2006, McCarthy's first season as the head coach in Green Bay, only seven of 32 NFL teams have regular-season road records above .500.

<u>Team</u>	W-L Record	Pct.
1. New England	70-26-0	.729
2. Dallas	56-39-0	.589
3. Pittsburgh	54-42-0	.563
4. Green Bay	52-43-0	.547
<ol><li>Philadelphia</li></ol>	52-43-1	.546
6. Indianapolis	51-45-0	.531
7. New Orleans	50-45-0	.526
8t. Denver	48-48-0	.500
8t. N.Y. Giants	48-48-0	.500

### **334 AND COUNTING**

Another packed house at Lambeau Field against the Minnesota Vikings in Week 16 brought the stadium's consecutive-sellouts streak to 334 regular-season games (not including replacement games).

- ▶The league's longest-tenured stadium, Lambeau Field hosted its 61st season of football in 2017. For the victory over Dallas in the Divisional round of the 2014 playoffs, Packers fans set a new Lambeau Field paid-attendance record (79,704).
- ► Across American professional sports, only Boston's Fenway Park (1912) and Chicago's Wrigley Field (1914) have longer tenures.

### THE LAMBEAU ADVANTAGE

The crown jewel of the National Football League, Lambeau Field has long been known as one of the tougher venues to play in, particularly during the harsh Wisconsin winter.

- ▶ Re-establishing home-field advantage after a 4-4 mark in 2008 was one of the goals of 2009, and with the Packers finishing 6-2 at home, they accomplished that goal. Green Bay followed that up with a 7-1 mark at Lambeau Field in 2010, a perfect 8-0 record in 2011, the first undefeated home mark since 2002, and a 7-1 mark in 2012. The Packers were one of two teams to finish undefeated at home during the 2014 regular season (Denver).
- ► Head Coach **Mike McCarthy** stated consistently upon his arrival in Green Bay that one of the team's goals would be to reclaim the mystique of playing at Lambeau Field. Mission accomplished. The team is 69-26-1 (.724) at home in the regular season since 2006, **No. 4** in the NFL.
- ► Since Ron Wolf and Mike Holmgren began the revitalization of the franchise in 1992, Green Bay owns the best home record in the NFL. A look at the top regular-season home W-L records since the '92 season:

<u>Team</u> 1. Green Bay	W-L Record 156-51-1	<u>Pct.</u> .752
2. New England	150-57-0	.725
3. Pittsburgh	149-57-1	.722

### **HOT AT HOME**

Since the start of 2009, the Packers have been one of the best teams in the league at home during the regular season:

<u>Team</u>	W-L Record	<u>Pct.</u>
1. New England	62-9-0	.873
<b>2. Green Bay</b>	<b>55-16-1</b>	<b>.771</b>
3. Baltimore	53-18-0	.746
4t. Pittsburgh	51-20-0	.718
4t. Seattle	51-20-0	.718

### IN THE FREE-AGENCY ERA

Talk of unrestricted free agency in the early '90s led many to forecast tough times for the small-town Green Bay Packers.

- ► However, Green Bay has remained among the most successful teams since the advent of free agency in 1993. The Packers have won 10 or more games 15 times since '93 and captured 10 division crowns.
- ► A look at the most successful teams in the free-agency era:

<u>Team</u>	W-L Since '93	Pct.	Playoff Berths
1. New England	272-127-0	.682	19
2. Pittsburgh	253-145-1	.635	17
3. Green Bay	252-146-1	.633	18
4. Denver	238-161-0	.596	13
5. Indianapolis	228-171-0	.571	16

# IN THE LEAGUE RANKINGS 2017 REGULAR SEASON







			-
GREEN BAY (Team)		DETROIT (Team)	
<u>Category</u> <u>NFC</u>	<u>NFL</u>	<u>Category</u> <u>NFC</u>	<u>NFL</u>
Turnover Margin (+1)8t	16t	Turnover Margin (+6) 3t	8t
Points Scored (20.4) 11	19	Points Scored (25.0) 4	8
Points Allowed (23.3) 11	21	Points Allowed (24.3) 13	25
Total Offense (309.0) 15	25	Total Offense (336.5) 8	13
Rushing (108.1)9	18	Rushing (78.0) 16	32
Passing (200.9) 13	23	Passing (258.5) 3	6
Total Defense (348.4) 12	22	Total Defense (362.4) 14	27
vs. Rush (116.1)11	20	vs. Rush (113.1)9	17
vs. Pass (232.3)12	22	vs. Pass (249.3)14	28
Third-Down Offense (40.1%)8	12	Third-Down Offense (39.1%) 9	15
Third-Down Defense (43.4%). 13	28	Third-Down Defense (38.9%)9	18
Red-Zone Offense (78.3%)3	5	Red-Zone Offense (57.1%)5	8
Red-Zone Defense (66.7%) 16	31	Red-Zone Defense (61.1%)14t	28t
GREEN BAY (Individual)		DETROIT (Individual)	
<u>Category</u> <u>NFC</u>	<u>NFL</u>	<u>Category</u> <u>NFC</u>	<u>NFL</u>
Passing: Hundley (71.5) 16	30	Passing: Stafford (97.1) 7	9
Rushing: J.Williams (474)18	36	Rushing: Abdullah (534)16	33
Receptions: D.Adams (74) 8	17	Receptions: Tate (85) 3t	7t
Rec. Yds.: D.Adams (885) 10	22	Rec. Yds.: M.Jones (1,020) 5	12
INTs: Randall (4) 5t	10t	INTs: Slay (7.0)1	1
Sacks: Matthews (7.5) 17t	31t	Sacks: Ansah (9.0)	20t



### 2017 SCHEDULE NOTES

2017 OPPO	NENTS	NFL Ra	ınk (2017
	Reco	ord Offense	-
	Seattle Seahawks(9-6	) 16	13
	at Atlanta Falcons(9-6	) 9	10
	Cincinnati Bengals(6-9	) 32	20
	Chicago Bears(5-1	0) 30	8
	at Dallas Cowboys(8-7)	) 14	11
	Minnesota Vikings(12-	3) 10	1
	New Orleans Saints(11-	4) 2	15
	Detroit Lions(8-7	) 13	27
	Baltimore Ravens(9-6	) 26	9
	at Pittsburgh Steelers(12-	3) 3	4
	Tampa Bay Buccaneers (4-1	1) 11	31
	at Cleveland Browns(0-1	5) 27t	12
	at Carolina Panthers (11-	4) 17	7

### A LOOK AT THE SCHEDULE

The Green Bay Packers' 97th NFL regular-season schedule – highlighted by five prime-time contests (subject to flexible scheduling) – was released April 20 by the National Football League.

- ▶ It will be the first regular season that has the Packers playing home games on a Saturday, Thursday and Monday.
- ► Green Bay's schedule includes six games against 2016 playoff teams. Two of those contests (Detroit, Seattle) are at Lambeau Field, while four (Atlanta, Dallas, Detroit, Pittsburgh) will come on the road. The Packers will play two teams (Atlanta, Dallas) that it played during the 2016 regular and postseason.
- ► For the first time since 2012, the Packers opened the season at home, and will play three of their first four games at Lambeau Field.
- ► In Week 1, Green Bay hosted the Seattle Seahawks, marking the third consecutive regular season that the Packers have played the Seahawks at home. Green Bay improved to 11-3 against the Seahawks at home during the regular and postseason, including eight straight wins.
- ► For the second straight season, the Packers played a prime-time game on the road in Week 2, traveling to Atlanta for an NFC Championship rematch with the Falcons.
- ► Week 3 saw the Cincinnati Bengals play in Green Bay for just the sixth time, and Week 4 had the Packers hosting the Chicago Bears on a Thursday night for the third consecutive season (12th straight year in primetime). The division rivals squared off in a prime-time contest for the 12th straight season.
- ► Green Bay begins October with back-to-back road games. The Packers first traveled to play the Dallas Cowboys, marking the fourth matchup between the two clubs since 2015 (including postseason), and then faced the Vikings in Minnesota in Week 6.
- ►In Week 7, the New Orleans Saints visited Lambeau, it was their latest trip by date to Wisconsin since playing the Packers in Milwaukee on Nov. 17, 1985.
- ► The Packers had a Week 8 bye, the latest bye week for Green Bay since 2014 (Week 9).
- ▶ Green Bay hosted the Detroit Lions on *Monday Night Football* in Week 9, marking the third time the two teams have met on *MNF* and the first since 1972. Green Bay swept the regular-season series with the Lions last season for the first time since 2012 and for the seventh time under McCarthy.
- ►In Week 10, Green Bay faced the Bears in Chicago, recording a win in the regular season at Soldier Field for the seventh consecutive year.
- ►After welcoming the Baltimore Ravens to Lambeau Field in Week 11 for just the fourth time, the Packers traveled to Pittsburgh to play the Steelers in a Sunday night matchup in Week 12.
- ►After stopping back in Green Bay in Week 13 to play Tampa Bay, the Buccaneers' first December trip to Lambeau since 2000, the Packers began a stretch of three road games in four weeks with a trip to Cleveland in Week 14. It is the first time since 2009 that Green Bay will finish the regular season with three of the final four games taking place on the road.
- ►The Packers finished their slate against the NFC South in Week 15 at Carolina
- ► For the second consecutive season, Green Bay hosted the Vikings on a Saturday in Week 16.
- ►Green Bay will close out the regular season at Detroit for the second consecutive year, marking the first time it has finished the regular season on the road against the same team in back-to-back seasons since 1991-92 (Minnesota).



### **BREAKING DOWN THE ROSTER**

The Packers currently have a 53-man roster that is composed of 25 offensive players, 25 defensive players and three specialists.

- ▶ Of the 53 players on Green Bay's roster, 31 of them (58.5 percent) were draft picks of the Packers. Dating back to 2007, Green Bay has at least one member of each draft class still on the roster.
- ► Green Bay has 17 players on the roster that began their careers as undrafted free agents, with 12 of those originally signed by Green Bay.
- ► Over a third (41.5 percent) of the players (22 of 53) on Green Bay's roster entered the league as a sixth-round or seventh-round pick or as an undrafted player.
- The Packers have four players on the roster that played in the NFL prior to the 2009 season. Three of the four players were draft picks of the Packers (K Mason Crosby, WR Jordy Nelson and LB Clay Matthews) and three have made at least one Pro Bowl.
- ▶ Of the 53 players on the roster, 43 began their pro careers with the Packers (81.1 percent).
- ▶ Only 16 of the 53 players on the roster (30.2 percent) were selected in the first three rounds of the draft, with 14 being drafted by the Packers.

GREEN BAY'S ROSTER	
BY AGE (as of Dec. 31) 21-24 25-28 29-32 33-plus	23 players 23 players 3 players 4 players
BY EXPERIENCE R-1 2-3 4-5 6-9 10-plus	17 players 15 players 9 players 7 players 5 players
BY DRAFT ROUND 1st 2nd/3rd 4th/5th 6th/7th Undrafted	5 players 11 players 15 players 5 players 17 players

### 2017 HONOR ROLL

**WR Davante Adams** 

Castrol Edge Clutch Performer of the Week (Week 14, at Cleveland). voted by fans

**WR Trevor Davis** 

NFC Special Teams Player of the Week – Week 15 (at Carolina) -First Packer return specialist to win a Player of the Week Award since

DB Micah Hyde in 2014 (Week 17)

**RB Aaron Jones** 

Pepsi NFL Rookie of the Week (Week 5, at Dallas), voted by fans Pepsi NFL Rookie of the Week (Week 7, vs. New Orleans), voted by fans FedEx Ground Player of the Week (Week 7, vs. New Orleans), voted by

Castrol Edge Clutch Performer of the Week (Week 13, vs. Tampa Bay) voted by fans

**QB Aaron Rodgers** 

NFC Offensive Player of the Week – Week 5 (at Dallas)
-Ranks first in franchise history with 16 Player of the Week Awards, passing Brett Favre (12)

Leads the league with the most Player of the Week Awards since 2010 (16)

-Named Player of the Week at least once for the eighth consecutive season.

Castrol Edge Clutch Performer of the Week (Week 5, at Dallas), voted by fans

RB Jamaal Williams

FedEx Ground Player of the Week (Week 13, vs. Tampa Bay), voted by

Pepsi NFL Rookie of the Week (Week 14, at Cleveland), voted by fans

### PACKERS IN WEEKLY 2017 TEAM RANKINGS

Packers in 2003

Packers in 2002

Packers in 2001

Packers in 2000

Packers in 1999

Packers in 1998

Packers in 1997

Packers in 1996

Packers in 1995

Packers in 1994

Packers in 1993

Packers in 1992



### PACKERS STARTERS - OFFENSE

WR Jordy Nelson, 10th Year, Kansas State, D2a-08

Became the fourth player in franchise history to reach 500 receptions.

► Has 69 career receiving TDs, No. 2 in Packers history behind Don Hutson (99).

▶ Became the first player in franchise history to record 13-plus receiving touchowns in three different seasons (2011, 2014, 2016). His three seasons of 13-plus TD receptions tie Pro Football Hall of Famers Lance Alworth, Cris Carter and Marvin Harrison for the fourth most in NFL his-

► Missed all of the 2015 season due to a knee injury.

Finished the 2014 regular season ranked fourth in the NFL in receiving yards (1,519), seventh in receptions (98) and tied for second in receiving touchdowns (13). Earned first selection to the Pro Bowl.

Led the team in 2013 with 85 catches for 1,314 yards and eight TDs.

Ranked No. 10 in the NFL that season in receiving yards.

With 15 TD catches in 2011, became only the third player in franchise history to catch 15 or more TDs in a season, joining WRs Sterling Sharpe (18 in 1994) and Don Hutson (17 in 1942).

# LT David Bakhtiari, 5th Year, Colorado, D4a-13 Named to first career Pro Bowl in 2016.

► Has started all but six games at LT since the start of the 2013 regular season. Missed Weeks 2-5 this season and the final two games of the 2015 regular season due to injury.

► Started all 16 games at left tackle in 2013, the only rookie in the NFL to do so in 2013 and the first Packer rookie to do so since the league went to a 16-game schedule in 1978.

▶ Became just the fourth Green Bay rookie to start at LT in the season opener since the 1970 AFL-NFL merger and the first since 1985.

LG Lane Taylor, 5th Year, Oklahoma State, FA-13

► Has played in 61 regular-season games for Green Bay, with all but two of his 32 starts (LT in Week 4-5 this season) taking place at LG.

- ► Made the first starts of his career in 2015, opening at RG at Detroit in Week 13 in place of an injured T.J. Lang and at LG in Week 17 vs. Minnesota with Josh Sitton sliding to LT in place of an injured David Bakhtiari.
- ► A four-year letterman at OSU, starting 47 of 50 games played at right guard. Unanimous first-team All-Big 12 selection by the conference's coaches as a senior.

C Corey Linsley, 4th Year, Ohio State, D5a-14

- ► Has started every game at C since Week 9 of 2016. Is the only Packers offensive lineman to start every game this season. Was on reserve/ physically unable to perform for the entire preseason and the first seven regular-season games last season.
- ► Started 29 games and four postseason contests in his first two seasons.
- First rookie center to start for Green Bay in Week 1 since the merger. ► Was the first rookie center to start every game for the Packers since the
- league went to a 16-game schedule in 1978. ▶Named to PFWA's All-Rookie team, the first Green Bay center to be
- honored since its inception in 1974.

RG Jahri Evans, 12th Year, Bloomsburg, UFA (NO)-17

► Selected to six Pro Bowls (2009-14) and has been named first-team All-Pro by The Associated Press four times (2009-12).

► Has started all 183 games he has played in since entering the league in 2006, the most games played by an active NFL offensive lineman over

Started all 16 games in nine of his 11 seasons in New Orleans (2006-16), missing just seven contests due to injury

- ► Helped the Saints finish in the top six in the NFL in total offense in all 11 of his seasons in New Orleans (2006-16), including six No. 1 rankings (2006, 2008-09, 2011, 2014, 2016).
- Entered the NFL with New Orleans in 2006 as a fourth-round pick (No. 108 overall) out of Bloomsburg (Pa.) University, where he was a finalist for the Gene Upshaw Player of the Year Award in both of his final two

RT Jason Spriggs, 2nd Year, Indiana, D2-16

Has played in seven games this season and started at right tackle (his first starts at the position) in Weeks 12-16. After playing in Week 1, was sidelined with a hamstring injury through Week 10.

▶ Played in all 16 games as a rookie in 2016, making two starts at right guard

- Was the only Green Bay rookie on offense to appear in all 16 regularseason gamés last season.
- ► Named first-team All-America buy the Football Writers Association of America (FWAA) and Phil Steele's College Football as a senior.

▶ Was the first Outland Trophy semifinalist in school history.

### TE Lance Kendricks, 7th Year, Wisconsin, FA-17

► Has started eight of 15 games played this season.

Scored on a 1-yard reception in the first quarter of the Week 3 win over Cincinnati, his first TD catch as a Packer. He also recorded a 51-yard reception against the Bengals, the second-longest catch of his career (80 yards at Tampa Bay, Dec. 23, 2012).

In 2016, set career highs in starts (16) and receptions (50).

Originally drafted by the Rams in the second round, and in six seasons posted 17 touchdown receptions, the second most by a tight end in franchise history behind only Damone Johnson (18, 1986-92)

▶ Played at the University of Wisconsin, starting 20 games and registering

78 receptions for 1,160 yards (14.9 avg.) and eight touchdowns. ► A native of Milwaukee, Wis., he attended Rufus King High School in Milwaukee and earned all-state honors as a senior in 2005.

WR Randall Cobb, 6th Year, Kentucky, D2-11

▶Despite missing a game, is No. 2 on the team with 62 receptions this season. It is the fourth consecutive season he has registered 60-plus receptions.

►Led the team with a 13.5-yard punt-return average in 2016

► Posted the 12th 100-yard receiving game of his career in Week 4 (108 on nine receptions) and tied his single-game high for receptions (11 for 95 yards and a TD) in Week 7 last season.

►Led the team in receptions (79), was No. 2 in receiving yards (829) and was No. 3 in touchdown receptions (six) in 2015.

- ►Set a new single-season career high with five 100-yard receiving games during the 2014 season (three-2012). Earned first trip to the Pro Bowl.
- ►His career-best 91 receptions in 2014 are the eighth most in team history.
- ► Finished the regular season tied for fourth in the NFL with 12 touchdown receptions in 2014.
- ▶ Set a franchise single-season record with a league-high 2,342 combined net yards in 2012, topping the previous team mark of 2,250 yards by RB Ahman Green in 2003.

### QB Brett Hundley, 3rd Year, UCLA, D5-15

Made first career start in Week 7 vs. New Orleans.

► With a 110-plus passer rating in all three road starts, tied Aaron Rodgers (2009) for the second-most consecutive road starts with a passer rating of 110-plus (Rodgers, six in 2011) in franchise history.

►Tied Matt Flynn (three) for the second-most games with a 100-plus passer rating by a quarterback in his first seven starts for Green Bay (Rodgers, five) among quarterbacks who made their first start for the Packers since 1960.

► Served as the No. 3 quarterback in 2015 and the No. 2 quarterback in 2016.

- ► Ranked No. 2 in the NFL with 630 passing yards in the 2015 preseason, completing 45 of 65 passes (69.2 percent) for seven TDs with one INT for a passer rating of 129.6 (No. 3 in the NFL).
- Finished career at UCLA ranked No. 1 in school history in passing TDs (75), total offense (11,713 yards) and completions (837) despite playing just three seasons for the Bruins.

RB Jamaal Williams, Rookie, Brigham Young, D4b-17

- ▶Over the last six games (Weeks 11-16), has made the first six starts of his career and ranks No. 9 among NFL running backs in yards from scrimmage over that span (559)
- ▶ Became the first Green Bay rookie to have three consecutive games with 115-plus yards from scrimmage (Weeks 12-14) since Billy Howton in 1952.
- Finished his career at BYU as the school's all-time leader in rushing
- yards (3,901), rushing attempts (726) and 100-yard rushing games (16). Is one of only four players in school history to register multiple 1,000yard rushing seasons, posting 1,233 yards in 2013 and a career-best 1,375 yards in 2016.

### FB Aaron Ripkowski, 2nd Year, Oklahoma, D6a-15

Has played in 46 career games with nine starts.

- Scored his first career rushing touchdown in Week 12 (2016) and followed it up with one in Week 13.
- ► Led the team and set career highs in Week 17 (2016) at Detroit with 61 rushing yards on nine carries (6.8 avg.)
- ► Played in 15 games as a rookie, seeing action primarily on special teams. Was tied for No. 4 on the team with nine special teams tackles.
- ► Began collegiate career as a walk-on and went on to play in 47 games with 17 starts.



### PACKERS STARTERS - DEFENSE

### DE Dean Lowry, 2nd Year, Northwestern, D4b-16

► Made first career start in the season-opening win over Seattle. Has started 11 of 15 games this season.

► Saw action in 15 games as a rookie (2016) and registered 14 tackles (eight solo), two sacks, three tackles for a loss, nine QB pressures and three QB hits. Also appeared in all three postseason contests and posted two tackles (one solo) and a QB pressure.

▶ Posted sacks in back-to-back games in 2016, recording one in Week 13

s. Houston and one in Week 14 vs. Seattle.

▶ Played in 48 games with 33 starts for Northwestern and registered 134 tackles (83 solo), 31½ tackles for a loss, 12½ sacks, three interceptions (one returned for a TD), 21 passes defensed, three fumble recoveries and three forced fumbles.

► Earned second-team All-Big Ten honors as a senior in 2015 after posting 46 tackles (27 solo), 13½ tackles for a loss (second on the team), three sacks, an interception, a fumble recovery and seven passes defensed.

NT Kenny Clark, 2nd Year, UCLA, D1-16

Despite missing Week 12 due to injury, has set career highs in tackles (74, No. 4 on the team) and sacks (4.5, No. 3 on the team).

Finished the 2016 regular season ranked No. 3 on the GB defensive line in tackles (33)

▶ Became the youngest player to appear in a season opener for the Packers since Arnie Herber (20 years old) in 1930.

Earned third-team All-America honors from The Associated Press and first-team All-Pacific-12 recognition from the coaches and media as a junior in 2015.

### DT Mike Daniels, 6th Year, Iowa, D4a-12

Ranks No. 4 on the team with four sacks this season.

▶ Leads Packers defensive linemen with 24.0 sacks since the start of the

2013 regular season.

► Has recorded at least 3.5 sacks in each season since 2013, which is tied for No. 1 in the NFL among defensive tackles (according to pro-footballreference.com).

Led the defensive line in both tackles and sacks in 2014 and 2015.

► Starred as an interior pass rusher at lowa, posting a team-high 24.5 tackles for a loss and 13 sacks from 2010-11.

LOLB Clay Matthews, 9th Year, Southern California, D1b-09

► With 80.0 career sacks, passed Kabeer Gbaja-Biamila (74.5) for the most sacks in Packers history. Leads the team with 7.5 sacks this season despite missing two games.

▶ Despite injuries forcing him to miss four games and limiting him in six

others, finished No. 3 on the team with five sacks in 2016.

▶ For the first time in his career, recorded at least one sack in each of the

first three regular-season games he played in (2016).

Selected to his sixth Pro Bowl and first as an inside linebacker in 2015 after recording 6.5 sacks (second on the team), 15 QB hits (No. 1 on the team) and a career-high 85 tackles (No. 2 on the team).

With a team-high 11.0 sacks in 2014, is tied for the most 10-plus sack

seasons in franchise history (four).

ls the only player in franchise history to score a defensive TD (interception or fumble return) in each of his first three seasons in the NFL (2009-11).

### ILB Jake Ryan, 3rd Year, Michigan, D4-15

► Ranks No. 3 on the team with 81 tackles this season.

- Finished No. 2 on the team with 84 tackles during the 2016 regular season.
- ► Started the final five games of the regular season and both playoff contests in 2015.

► Recorded a team-best nine tackles (eight solo) and one fumble recovery in Week 13 (2015) at Detroit in his first pro start.

- ► Served as a team captain for his final two seasons at Michigan and was a three-time winner (2012-14) of the Roger Zatkoff Award, given to the Wolverines' top linebacker. He was the only player to win the award (est. 1991) three times.
- ► Startéd 41 of 46 games played in college, appearing at inside linebacker as a senior after spending his first three seasons at outside linebacker and defensive end.

### ILB Blake Martinez, 2nd Year, Stanford, D4a-16

- ▶ Ranks No. 1 on the Packers with 150 total tackles (101 solo) this season. Dating back to 1975, it is the 14th time and first time since A.J. Hawk (153) in 2013 that a Green Bay player has reached 150 tackles in a season.
- ► Has registered 10-plus tackles in seven games this season (12 vs. Cincinnati, 13 at Dallas, 14 at Minnesota, 15 vs. New Orleans, 12 vs. Detroit, 17 at Pittsburgh, 10 vs. Tampa bay).

- ► Started nine of 13 games he played in 2016 during the regular season, missing Weeks 12-14 due to injury. Became the first rookie to start on defense for Green Bay in Week 1 since LB Nick Perry in 2012.
- ► Started all 27 games played in his final two seasons, leading the team in tackles as a junior (102) and senior (141).

### ROLB Nick Perry, 6th Year, Southern California, D1-12

Ranks second on the team with seven sacks this season. Registered a career-high three sacks against the Chicago Bears in Week 10. It was the first time a Packers player had three-plus sacks in a game since LB A.J. Hawk (three) on Oct. 13, 2013, at Baltimore.

Led the team with a career-high 11.0 sacks in 2016.

▶ Registered mulitple sacks in each of his first five seasons in the NFL and has posted a two-sack game in each of the last four seasons (2013-16).

▶ Has totaled seven sacks in eight playoff games, including 3.5 in the 2015 postseason, which tied Clay Matthews (2010) for the franchise record in a single posteason.

► His seven postseason sacks rank No. 3 in franchise history (since 1982) behind Matthews (11) and Reggie White (eight).

LCB Davon House, 7th Year, New Mexico State, FA-17

▶ Registered the third sack of his career in Week 10 at Chicago. Also recorded a career-high nine tackles (eight solo) for the second straight week (Week 9 vs. Detroit).

▶ Rejoined the Packers after spending the 2015-16 seasons with the Jacksonville Jaguars, starting 19 of 32 games played.

► In 2015, his first season in Jacksonville, set career highs in starts (15), tackles (60), solo tackles (49), passes defensed (23, franchise singleseason record) and interceptions (four).

Despite missing three regular-season games with a shoulder injury in 2014, his 11 passes defensed tied for No. 4 on the Packers.

► After seeing action in two games as a rookie (2011), appeared in 25 games for Green Bay between 2012-13, starting five games in each season.

### RCB Damarious Randall, 3rd Year, Arizona State, D1-15

Leads the team and is tied for No. 10 in the NFL with a career-best four interceptions this season.

▶ Tied for No. 4 in the NFL with two interceptions returned for touchdowns since 2015.

► Was second on the team with three interceptions in 2016 despite missing six games due to injury.

▶ Played in 15 games with nine starts (six at LCB, two at RCB, one in the slot) in 2015 and tied for the team lead and No. 2 among NFL rookies with three interceptions, including one he returned for a TD. Finished with a team-best 16 passes defensed.

Named the NFL's Defensive Rookie of the Month for November 2015, joining CB Casey Hayward (October 2012) as the only Green Bay defen-

sive backs to win the award

►Earned first-team All-Pacific-12 honors at safety as a senior in 2014 after he led the Sun Devils in tackles (106) and passes defensed (12) and tied for the team lead with three interceptions.

### <u>SS Morgan Burnett, 8th Year, Georgia Tech, D3-10</u>

►With a forced fumble in Week 12 at Pittsburgh, has eight forced fumbles since 2011, tied for the fifth most among active NFL safeties over that span (according to STATS).

►Tied for No. 1 among NFL safeties with a career-best three sacks last

season. Finished No. 1 on the team in tackles (92).

►Missed five games due to injury in 2015, but finished No. 4 on the team with 54 solo tackles.

►Totaled a team-high 125 tackles in 2014, the second most of his career 137 in 2012). Ranked No. 2 on the team with 106 tackles (77 solo) in 2013, despité missing the first three games due to injury. Recovered three fumbles, including one for a TD, and added nine passes defensed.

Participated in all 1,088 plays for Green Bay's defense in 2012, one of only four non-OL in the NFL to appear in 100 percent of his team's snaps.

FS Ha Ha Clinton-Dix, 4th Year, Alabama, D1-14
► Ranks No. 2 on the team with 84 tackles and three INTs this season.

Named to his first career Pro Bowl in 2016. His career-best five interceptions tied for No. 5 in the NFL last season and tied for No. 1 among safeties. It was the most interceptions by a Packers safety in a single season since Charles Woodson (seven) and Charlie Peprah (five) in 2011.

►In 2016, posted a career-high two interceptions in both Week 9 and Week 14, becoming the first Packer to have two two-INT games in a season since Woodson in 2011

Led the team in tackles in 2015 with 117 (97 solo) and was tied for fourth on the team in interceptions (two).

# 2017 REGULA

	Packers C	pponents
TOTAL FIRST DOWNS	290	313
Rushing	95	91
Passing	166	199
Penalty	29	23
3rd Down: Made/Att	79/197	85/196
3rd Down Pct	40.1	43.4
4th Down: Made/Att	14/26	8/10
4th Down Pct	53.8	80.0
POSSESSION AVG	28:35	31:25
TOTAL NET YARDS	4635	5226
Avg. Per Game	309.0	348.4
Total Plays	936	960
Avg. Per Play	5.0	5.4
NET YARDS RUSHING	1621	1742
Avg. Per Game	108.1	116.1
Total Rushes	359	441
NET YARDS PASSING	3014	3484
Avg. Per Game	200.9	232.3
Sacked/Yards Lost	47/325	35/234
Gross Yards	3339	3718
Att./Completions	530/332	484/328
Completion Pct	62.6	67.8
HAD INTERCEPTED	16	11
PUNTS/AVERAGE	65/44.4	61/42.9
Net Punting Avg	65/42.0	61/38.6
PENALTIES/YARDS	88/721	89/770
FUMBLES/BALL LOST	12/5	19/11
TOUCHDOWNS	39	38
Rushing	13	9
Passing	24	27
Returns	2	2

SCORE BY PERIODS PACKERS OPPONENTS		(	<b>21</b> 75 68	<b>Q2</b> 61 113	<b>Q3</b> 47 66	<b>Q4</b> 111 102	<b>OT</b> 15 0	<b>PTS</b> 309 349
SCORING Mason Crosby Davante Adams Jordy Nelson Jamaal Williams Aaron Jones Ty Montgomery Randall Cobb Brett Hundley Lance Kendricks Dean Lowry Damarious Randall Richard Rodgers PACKERS OPPONENTS 2-Pt Conversions: Packers	0 10 6 6 4 4 3 2 1 1 1 1 3 <b>9</b> 38	0 0 0 4 4 3 0 2 0 0 0 0 13 9	-Pa 0 10 6 2 0 1 3 0 1 0 0 1 2 <b>2</b> 0 1 0 1 0 1 0 1 0 1 0 0 1 0 0 1 0	0 0 0 0 0 0 0 0 0 0 0 0 0 0 0 0 0 0 0	K-PAT 33/35 33/35 33/35 35/37	FG 14/18 14/18 28/31	\$ 0 0 0 0 0 0 0 0 0 0 0 0 0 0 0 0 0 0 0	PTS 75 60 36 36 24 24 18 12 6 6 6 309 349

SACKS: Clay Matthews 7.5, Nick Perry 7, Kenny Clark 4.5, Mike Daniels 4, Kyler Fackrell 3, Josh Jones 2, Dean Lowry 2, Ahmad Brooks 1.5, Davon House 1, Blake Martinez 1, Jake Ryan 1, Joe Thomas 0.5, PACKERS 35, OPPONENTS 47

AR-SEASON STATI	ST	ICS					
RUSHING			No	Yds	Avg	Long	TD
Jamaal Williams			131	474	3.6	25	4
Aaron Jones			81	448	5.5	46t	4
Ty Montgomery			71	273	3.8	37t	3
Brett Hundley			33	255	7.7	24	2
Aaron Rodgers			24	126	5.3	18	0
Randall Cobb			8 2	13 13	1.6 6.5	10 9	0
Aaron Ripkowski			5	13	2.6	4	0
Jermaine Whitehead			1	7	7.0	7	0
Devante Mays			3	-1	-0.3	2	0
PACKERS			359	1621	4.5	46t	13
OPPONENTS			441	1742	4.0	37	9
RECEIVING			No	Yds	Avg	Long	TD
Davante Adams			74	885	12.0	55t	10
Randall Cobb			62	608	9.8	46	3
Jordy Nelson			53	482	9.1	58	6
Martellus Bennett			24 23	233 173	9.7 7.5	33 23	0 1
Ty Montgomery			23 22	231	10.5	∠3 54t	2
Geronimo Allison			21	238	11.3	72	0
Lance Kendricks			18	203	11.3	51	1
Richard Rodgers			12	160	13.3	36	1
Aaron Jones			9	22	2.4	9	0
Aaron Ripkowski			7	39	5.6	12	0
Michael Clark			3	36	12.0	19	0
Trevor Davis			2 1	14 12	7.0 12.0	9 12	0
Jeff Janis			1	3	3.0	3	0
PACKERS		•	332	3339	10.1	72	24
OPPONENTS			328	3718	11.3	63	27
INTERCEPTIONS			No	Yds	Avg	Long	TD
Damarious Randall			4	35	8.8	21t	1
Ha Ha Clinton-Dix			3	5	1.7	3	0
Kentrell Brice			1	11	11.0	11	0
Blake Martinez			1	3	3.0	3	0
Davon House			1 1	0 0	0.0 0.0	0 0	0
PACKERS			11	54	4.9	21t	1
OPPONENTS			16	183	11.4	75t	1
	No	Yds	Avg	Net	TB I	n 20 LG	Blk
Justin Vogel	65	2886	44.4		1	18 62	0
	65	2886	44.4	42.0	1	18 62	0
OPPONENTS	61	2618	42.9	38.6	1	34 59	0
PUNT RETURNS		D . 1		V I.			
Trevor Davis		Ret 22	<b>FC</b> 20	<b>Yds</b> 243	<b>Avg</b> 11.0	Long 65	<b>TD</b> 0
Geronimo Allison		1	0	243	0.0	0	0
Jermaine Whitehead		i	0	0	0.0	0	0
PACKERS		24	20	243	10.1	65	0
OPPONENTS		26	23	133	5.1	28	0
NICAULE DELIIDMG			Na	Val-	A	Lace	TD
KICKOFF RETURNS Trevor Davis			<b>No</b> 28	<b>Yds</b> 671	<b>Avg</b> 24.0	Long 34	<b>TD</b>
Jeff Janis			3	43	14.3	34 17	0
Kyler Fackrell			1	11	11.0	11	0
PACKERS			32	725	22.7	34	Ö
OPPONENTS			28	639	22.8	43	0
FIELD GOALS	•	1-19	20-2		0-39	40-49	50+
Mason Crosby		0/0		3/8	2/4	3/3	1/3
PACKERS		0/0	2	/8	2/4	3/3	1/3
OPPONENTS		1/1		/5	9/9	9/11	4/5

Crosby: (40G) (28G) (28G, 27G) () (22G) (26G) (59N, 46G) (38B, 35G) (40G, 24G, 50G, 35N)

5/5

9/9

4/5

1/1

PASSING	Att	Cmp	Yds	Cmp%	Yds/Att	TD	TD%	Int	Int%	Long	Sack/Lost	Rating
Brett Hundley	292	178	1664	61.0	5.70	8	2.7	10	3.4	55t	25/157	71.5
Aaron Rodgers	238	154	1675	64.7	7.04	16	6.7	6	2.5	72	22/168	97.2
PACKERS	530	332	3339	62.6	6.30	24	4.5	16	3.0	72	47/325	83.1
OPPONENTS	484	328	3718	67.8	7.68	27	5.6	11	2.3	63	35/234	99.7

OPPONENTS.....



### **2017** REGULAR-SEASON DEFENSIVE STATISTICS

Official totals – based on coaches' film review, through Week 16 vs. Minnesota (press-box totals for Minnesota game)

	Total			Sacks/	Int/	Fum	For	Pass
<u>Player</u>	<u>Tackles</u>	Solo	<u>Asst</u>	<u>Yards</u>	<b>Yards</b>	Rec	<u>Fum</u>	Def
Blake Martinez	150	101	49	1.0/8.0	1/3	2	1	9
Ha Ha Clinton-Dix	84	69	15	0.0/0.0	3/5	0	0	9
Jake Ryan	81	63	18	1.0/1.0	0/0	1	1	1
Kenny Clark	74	36	38	4.5/26.5	0/0	0	2	1
Josh Jones		61	8	2.0/14.0	1/0	0	0	5
Mike Daniels	67	39	28	4.0/32.0	0/0	0	1	0
Morgan Burnett	60	51	9	0.0/0.0	0/0	0	1	7
Damarious Randall	60	48	12	0.0/0.0	4/35	1	0	13
Clay Matthews	51	32	19	7.5/53.0	0/0	1	1	2
Davon House		41	7	1.0/8.0	1/0	0	0	8
Nick Perry	44	28	16	7.0/43.0	0/0	1	1	1
Josh Hawkins		30	11	0.0/0.0	0/0	0	1	7
Kevin King	31	23	8	0.0/0.0	0/0	0	0	8
Dean Lowry		20	11	2.0/21.0	0/0	1	0	3
Quinton Dial	31	16	15	0.0/0.0	0/0	0	0	1
Kyler Fackrell	30	21	9	3.0/12.0	0/0	1	0	0
Kentrell Brice	24	21	3	0.0/0.0	1/11	0	0	4
Quinten Rollins	18	13	5	0.0/0.0	0/0	1	0	2
Ahmad Brooks	17	13	4	1.5/10.0	0/0	0	0	2
Marwin Evans	14	13	1	0.0/0.0	0/0	0	1	1
Joe Thomas	14	9	5	0.5/5.5	0/0	0	0	1
Vince Biegel		7	4	0.0/0.0	0/0	0	0	0
Lenzy Pipkins		6	5	0.0/0.0	0/0	0	0	0
Chris Odom		4	5	0.0/0.0	0/0	0	0	0
Jermaine Whitehead	6	3	3	0.0/0.0	0/0	0	0	1
Montravius Adams	4	1	3	0.0/0.0	0/0	0	0	0
Ricky Jean Francois	3	1	2	0.0/0.0	0/0	0	0	0
Totals	1,083	770	313	35.0/234.0	11/54	9	10	86

### **DEFENSIVE SCORING**

		Int	Fum	
<u>Player</u>	<u>TD</u>	Ret	Ret	<u>Safeties</u>
Dean Lowry	1	0	1	0
Damarious Randall	1	1	0	0
Totals	2	1	1	0

<u>Defensive touchdowns (2):</u> Randall — 21-yard INT return at Dallas (10/8) Lowry — 62-yard fumble return vs. Tampa Bay (12/3)

### **MISCELLANEOUS**

<u>Player</u>	<b>Tackles</b>
Geronimo Allison	. 2
Jahri Evans	
Lance Kendricks	. 2
Corey Linsley	. 2
Jordy Nelson	
Randall Cobb	
Richard Rodgers	. 1
Jamaal Williams	
Totals	. 13

<u>Player</u>	FR
Jahri Evans	1
Brett Hundley	1
Justin McCray	
Aaron Rodgers	
Jason Spriggs	1
Totals	5

### **SPECIAL TEAMS**

Player	TT	FR	FF
Marwin Evans	12	0	0
Vince Biegel	6	0	0
Jeff Janis	6	0	0
Jermaine Whitehead	6	0	0
Josh Jones	5	0	0
Trevor Davis		0	0
Aaron Ripkowski	4	0	0
Kyler Fackrell		0	0
Lance Kendricks	3	0	0
Quinten Rollins		1	0
Geronimo Allison	2	0	0
Kentrell Brice		0	0
Blake Martinez		0	0
Joe Thomas	2	0	0
Jamaal Williams	2	0	0
Mason Crosby		0	0
Derek Hart		0	0
Aaron Jones	1	0	0
Kevin King	1	0	0
Lenzy Pipkins	1	0	0
Jake Ryan	1	0	0
Justin Vogel	1	0	0
Totals	69	1	0

### **BLOCKED KICKS**

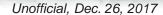
<u>Player</u>	PAT	FG	<u>P</u>
Kenny Clark	1	0	0
Totals	1	0	0



NAME OF STREET	ALDUADETICAL DOOR	TED THE	CONTRACTOR OF THE PARTY OF THE	Annual Contraction of the Contra	CHARLES SON	NFL	A STATE OF THE PARTY OF THE PAR	Control of Street
No	ALPHABETICAL ROS		Ht	Wt	Birthdate	Exp	College France Chata	High School Hometown
<u>17</u> 90	Adams, Davante		6-1 6-4	215 304	12/24/92 7/24/95	4 R	Fresno State Auburn	Palo Alto, Calif. Vienna, Ga.
81	Allison, Geronimo		6-3	202	1/18/94	2	Illinois	Riverview, Fla.
69	Bakhtiari, David		6-4	310	9/30/91	5	Colorado	San Mateo, Calif.
45	Biegel, Vince		6-3	246	7/2/93	R	Wisconsin	Wisconsin Rapids, Wis.
55	Brooks, Ahmad		6-3	259	3/14/84	11	Virginia	Fairfax, Va.
44	Brown, Donatello	CB	6-0	190	5/15/91	R	Valdosta State	Kennesaw, Ga.
42	Burnett, Morgan		6-1	209	1/13/89	8	Georgia Tech	College Park, Ga.
6	Callahan, Joe		6-1	216	6/4/93	2	Wesley	Absecon, N.J.
97	Clark, Kenny	DT	6-3	314	10/4/95	2	UCLA	Rialto, Calif.
89	Clark, Michael		6-6	217	10/26/95	R	Marshall	St. Petersburg, Fla.
21	Clinton-Dix, Ha Ha		6-1	208	12/21/92	4	Alabama	Orlando, Fla.
18	Cobb, Randall		5-10	192	8/22/90	7	Kentucky	Alcoa, Tenn.
<u>2</u> 76	Crosby, Mason		6-1 6-0	207	9/3/84	<u>11</u> 6	Colorado	Georgetown, Texas
11	Daniels, Mike		6-1	310 188	5/5/89 7/4/93	2	<u>Iowa</u> California	Blackwood, N.J. Martinez, Calif.
54	Day, Dillon		6-4	296	10/17/91	1	Mississippi State	West Monroe, La.
91	Dial, Quinton		6-5	318	6/21/90	5	Alabama	Pinson, Ala.
73	Evans, Jahri		6-4	318	8/22/83	12	Bloomsburg	Philadelphia, Pa.
25	Evans, Marwin		5-11	211	4/10/93	2	Utah State	Oak Creek, Wis.
51	Fackrell, Kyler		6-5	245	11/25/91	2	Utah State	Mesa, Ariz.
93	Gilbert, Reggie		6-3	261	4/1/93	1	Arizona	Laveen, Ariz.
61	Goode, Brett		6-1	255	11/2/84	10	Arkansas	Fort Smith, Ark.
28	Hawkins, Josh	CB	5-10	189	1/23/93	2	East Carolina	Kernersville, N.C.
31	House, Davon	CB	6-0	195	7/10/89	7	New Mexico State	Palmdale, Calif.
7	Hundley, Brett	QB	6-3	226	6/15/93	3	UCLA	Chandler, Ariz.
83	Janis, Jeff		6-3	219	6/24/91	4	Saginaw Valley State	Tawas City, Mich.
74	John, Ulrick		6-6	309	5/20/92	4	Georgia State	Hinesville, Ga.
33	Jones, Aaron		5-9	208	12/2/94	R	Texas-El Paso	El Paso, Texas
27	Jones, Josh		6-2	220	9/20/94	R	North Carolina State	Walled Lake, Mich.
84	Kendricks, Lance	TE	6-3	250	1/30/88	7	Wisconsin	Milwaukee, Wis.
63	Linsley, Corey		6-3	301	7/27/91	4	Ohio State	Boardman, Ohio
94	Lowry, Dean		6-6	296	6/9/94	2	Northwestern	Rockford, III.
50	Martinez, Blake		6-2	237	1/9/94	2	Stanford California	Oro Valley, Ariz.
52	Matthews, Clay.		6-3	255	5/14/86	9	Southern California	Ag <mark>ou</mark> ra Hills, Calif.
32	Mays, Devante		5-10	230	5/26/94	<u>R</u> 1	Utah State	Livingston, Texas
<u>64</u> 87	McCray, Justi <mark>n</mark>		6-3 6-3	317 217	5/31/92 5/31/85	10	Central Florida Kansas State	Miami, Fla. Riley, Kan.
98	Odom, Chris		6-4	262	9/16/94	R	Arkansas State	Arlington, Texas
77	Pankey, Adam		6-5	313	2/2/94	R	West Virginia	Hamilton, Ohio
62	Patrick, Lucas.		6-3	313	7/30/93	1	Duke	Brentwood, Tenn.
53	Perry, Nick	I B	6-3	265	4/12/90	6	Southern California	Detroit, Mich.
41	Pipkins, Lenzy		6-0	196	11/7/93	R	Oklahoma State	Mansfield, Texas
23	Randall, Damarious		5-11	196	8/29/92	3	Arizona State	Pensacola, Fla.
22	Ripkowski, Aaron		6-1	246	12/20/92	3	Oklahoma	Dayton, Texas
82	Rodgers, Richard	TE	6-4	257	1/22/92	4	California	Shrewsbury, Mass.
47	Ryan, Jake	LB	6-2	240	2/27/92	3	Michigan	Cleveland, Ohio
78	Spriggs, Jason	T	6-6	301	5/17/94	2	Indiana	Elkhart, Ind.
65	Taylor, Lane	G	6-3	324	11/22/89	5	Oklahoma State	Arlington, Texas
48	Thomas, Joe		6-1	227	5/6/91	3	South Carolina State	Blackville, S.C.
8	Vogel, Justin	P	6-4	219	10/14/93	R	Miami	Tampa, Fla.
35	Whitehead, Jermaine	<u>S</u>	5-11	195	3/12/93	1	Auburn	Greenwood, Miss.
30	Williams, Jamaal	RB	6-0	213	4/3/95	R	Brigham Young	Fontana, Calif.
DD 4 0T	"AF AALLAD							
	ICE SQUAD	0	0.0	004	7/00/04	Б	O a salla El a si da	Davidas Orașinas Or
<u>79</u>	Amichia, Kofi		6-3	304	7/29/94	R	South Florida	Powder Springs, Ga.
86	Kerridge, Joe		6-2	240	12/9/94	R	Marshall Michigan	Albany, Ga.
40 71	Lunsford, Izaah		6-0 6-3	245 310	9/17/92 10/21/93	2 R	Michigan  Bowling Green State	Traverse City, Mich. Cincinnati, Ohio
13	Pearson, Colby		6-0	194	1/19/95	R	Brigham Young	Blackfoot, Idaho
46	Pringle, Raysean		6-0	191	8/31/93	R	Southern Utah	Haywayrd, Calif.
56	Thomas, Ahmad		6-0	220	12/15/94	R	Oklahoma	Miami, Fla.
80	Tonyan, Robert.		6-5	237	4/30/94	R	Indiana State	McHenry, III.
10	Yancey, DeAngelo		6-1	220	11/18/94	R	Purdue	Atlanta, Ga.
	VE/INJURED				.,,,,,,,,,,,,,,,,,,,,,,,,,,,,,,,,,,,,,,			
29	Brice, Kentrell	S	5-11	200	8/11/94	2	Louisiana Tech	Ruston, La.
75	Bulaga, Bryan		6-5	314	3/21/89	8	lowa	Woodstock, III.
39	Goodson, Demetri		5-11	197	6/11/89	4	Baylor	Spring, Texas
20	King, Kevin		6-3	200	5/5/95	R	Washington	Oakland, Calif.
88	Montgomery, Ty		6-0	216	1/22/93	3	Stanford	Dallas, Texas
68	Murphy, Kyle		6-6	305	12/11/93	2	Stanford	San Clemente, Calif.
59	Pepper, Taybor		6-4	245	5/28/94	R	Michigan State	Saline, Mich.
12	Rodgers, Aaron		6-2	225	12/2/83	13	California	Chico, Calif.
24	Rollins, Quinten	CB	5-11	195	7/15/92	3	Miami (Ohio)	Wilmington, Ohio
10	Schum, Jacob		5-10	211	1/21/89	2	Buffalo	Hamburg, N.Y.
57	Talley, David		6-1	236	11/9/94	R	Grand Valley State	Orchard Lake, Mich.
26	Waters, Herb	CB	6-0	188	11/10/92	11	Miami	Homestead, Fla.

# THE DOPE SHEET SO OFFICE PROPERTY AND PROPERTY OF THE TAX

	Control of the contro					NE	OFFICIAL I	ROGRAM AND PUBLICATION, ACMEP	The state of the s
No	NUMERICAL ROSTER	Pos	Ht	Wt	Age	NFL	College	How Acquired	Reg. season GP/GS/DNP/IA
2	Mason Crosby		6-1	207	33	11	Colorado	D6c-07	15/0/0/0
6	Joe Callahan		6-1	216	24	2	Weslev	FA-17	0/0/8/0
<del>0</del> 7			6-3	226	24	3	UCLA	D5-15	10/8/5/0
8	Brett Hundley		6-4	219	24	 R	Miami	FA-17	15/0/0/0
11	Trevor Davis		6-1	188	24	2	California	D5-16	15/0/0/0
17			6-1	215	25	4	Fresno State	D2-14	14/14/0/1
18	Davante Adams		5-10	192	25 27	<del>4</del>		D2-14 D2-11	
21	Randall Cobb		6-1	208	25	4	Kentucky Alabama	D1-14	14/13/0/1 15/15/0/0
							Oklahoma		
22	Aaron Ripkowski		6-1	246	25	3		D6a-15	15/1/0/0
23	Damarious Randall		5-11	196	25	3	Arizona State	D1-15	14/12/0/1
<u>25</u>	Marwin Evans		5-11	211	24	2	Utah State	FA-16	15/1/0/0
27	Josh Jones		6-2	220	23	<u>R</u>	North Carolina State	D2b-17	15/6/0/0
28	Josh Hawkins		5-10	189	24	2	East Carolina	FA-16	14/4/0/1
30	Jamaal Williams		6-0	213	22	<u>R</u>	Brigham Young	D4b-17	15/6/0/0
31	Davon House		6-0	195	28	7	New Mexico State	FA-17	11/11/0/4
32	Devante Mays		5-10	230	23	<u>R</u>	Utah State	D7a-17	6/0/4/5
33	Aaron Jones		5-9	208	23	R	Texas-El Paso	D5b-17	12/4/0/3
35	Jermaine Whitehead		5-11	195	24	1	Auburn	FA-16	9/0/0/0
41	Lenzy Pipkins		6-0	196	24	R	Oklahoma State	FA-17	11/0/0/4
42	Morgan Burnett		6-1	209	28	8	Georgia Tech	D3-10	11/11/0/4
44	Donatello Brown		6-0	190	26	R	Valdosta State	FA-17	3/0/1/4
45	Vince Biegel		6-3	246	24	R	Wisconsin	D4a-17	8/0/0/0
47	Jake Ryan		6-2	240	25	3	Michigan	D4-15	14/11/0/1
48	Joe Thomas		6-1	227	26	3	South Carolina State	FA-15 (PS-Dal.)	11/1/0/4
50	Blake Martinez		6-2	237	23	2	Stanford	D4a-16	15/15/0/0
51	Kyler Fackrell		6-5	245	26	2	Utah State	D3-16	15/2/0/0
52	Clay Matthews	LB	6-3	255	31	9	Southern California	D1b-09	13/13/0/2
53	Nick Perry	LB	6-3	265	27	6	Southern California	D1-12	12/11/0/3
54	Dillon Day	C	6-4	296	26	1	Mississippi State	FA-17 (PS-Den.)	0/0/0/1
55	Ahmad Brooks		6-3	259	33	11	Virginia	FA-17	11/4/0/4
61	Brett Goode	LS	6-1	255	33	10	Arkansas	FA-08	9/0/0/0
62	Lucas Patrick	G	6-3	313	24	1	Duke	FA-16	11/1/1/3
63	Corey Linsley	C	6-3	301	26	4	Ohio State	D5a-14	15/15/0/0
64	Justin McCray	G	6-3	317	25	1	Central Florida	FA-17	12/7/3/0
65	Lane Taylor	G	6-3	324	28	5	Oklahoma State	FA-13	14/15/0/1
69	David Bakhtia <mark>ri</mark>		6-4	310	26	5	Colorado	D4a-13	11/11/0/4
73	Jahri Evans	G	6-4	318	34	12	Bloomsburg	UFA (NO)-17	14/14/0/1
74	Ulrick John		6-6	309	25	4	Georgia State	FA-17 (PS-Ari.)	4/0/5/3
76	Mike Daniels		6-0	310	28	6	Iowa	D4a-12	13/13/0/2
77	Adam Pankey		6-5	313	23	R	West Virginia	FA-17	0/0/5/10
78	Jason Spriggs		6-6	301	23	2	Indiana	D2-16	7/5/0/1
81	Geronimo Allison		6-3	202	23	2	Illinois	FA-16	14/1/0/0
82	Richard Rodgers		6-4	257	25	4	California	D3b-14	15/1/0/0
83	Jeff Janis		6-3	219	26	4	Saginaw Valley State	D7-14	15/0/0/0
84	Lance Kendricks		6-3	250	29	7	Wisconsin	FA-17	15/7/0/0
87	Jordy Nelson		6-3	217	32	10	Kansas State	D2a-08	15/15/0/0
89	Michael Clark		6-6	217	22	R	Marshall	FA-17	1/0/0/3
90	Montravius Adams		6-4	304	22	R	Auburn	D3-17	6/0/0/9
91	Quinton Dial		6-5	318	27	5	Alabama	FA-17	12/2/0/3
93	Reggie Gilbert		6-3	261	24	1	Arizona	FA-17	1/0/0/0
94	Dean Lowry		6-6	296	23	2	Northwestern	D4b-16	15/11/0/0
97	Kenny Clark		6-3	314	22	2	UCLA	D1-16	14/14/0/1
98	Chris Odom		6-4	262	23	 R	Arkansas State	W-17 (Atl.)	7/0/2/6
			<u> </u>				7 imanous state		., 0, 2, 0
PRACTI	CE SQUAD								
10	DeAngelo Yancey	WR	6-1	220	23	R	Purdue	FA-17	0/0/0/0
13	Colby Pearson		6-0	194	22	R	Brigham Young	FA-17	0/0/0/0
40	Joe Kerridge		6-0	245	25	2	Michigan	FA-17	4/0/1/0
46	Raysean Pringle		6-0	191	24	R	Southern Utah	FA-17	0/0/0/0
56	Ahmad Thomas		6-0	220	22	R	Oklahoma	FA-17	0/0/0/0
71	Izaah Lunsford		6-3	310	24	R	Bowling Green State	FA-17	0/0/0/0
79	Kofi Amichia		6-3	304	23	R	South Florida	FA-17	0/0/0/0
80	Robert Tonyan		6-5	237	23	R	Indiana State	FA-17	0/0/0/0
86	Emanuel Byrd		6-2	240	22	R	Marshall	FA-17	0/0/0/0
00	Lilialidei Dyld		0-2	240			Maishan	1A-11	0/0/0/0
RESERVI	E/INJURED								
10	Jacob Schum	P	5-10	211	28	2	Buffalo	W-16 (T.B.)	0/0/0/0
12	Aaron Rodgers		6-2	225	34	13	California	D1-05	7/7/0/0
20	Kevin King	CB	6-3	200	22	R	Washington	D2a-17	9/5/0/3
24	Quinten Rollins		5-11	195	25	3	Miami (Ohio)	D2-15	6/1/0/0
26	Herb Waters		6-0	188	25	1	Miami	FA-16	0/0/0/0
29	Kentrell Brice		5-11	200	23	2	Louisiana Tech	FA-16	6/3/0/1
39	Demetri Goodson		5-11	197	28	4	Baylor	D6-14	0/0/0/2
57	David Talley		6-1	236	22	R	Grand Valley State	FA-17	0/0/0/0
59	Taybor Pepper		6-4	245	23	R	Michigan State	FA-17	4/0/0/0
68	Kyle Murphy		6-6	305	24	2	Stanford	D6-16	3/3/0/0
75	Bryan Bulaga		6-5	314	28	8	lowa	D1-10	5/5/0/4
88	Ty Montgomery		6-0	216	24	3	Stanford	D3-15	8/5/0/3
	. ,								





				OFFENSE		
WR:	87	Jordy Nelson	17	Davante Adams	83	Jeff Janis
LT:	69	David Bakhtiari	74	Ulrick John	<u>77</u>	Adam Pankey
LG:	65	Lane Taylor	62	Lucas Patrick		
C:	63	Corey Linsley	64	Justin McCray	62	Lucas Patrick
RG:	73	Jahri Evans	64	Justin McCray	54	Dillon Day
RT:	78	Jason Spriggs	74	Ulrick John	<u>77</u>	Adam Pankey
TE:	84	Lance Kendricks	82	Richard Rodgers		
WR:	18	Randall Cobb	81	Geronimo Allison	11	Trevor Davis
					<u>89</u>	Michael Clark
QB:	7	Brett Hundley	6	Joe Callahan		
RB:	<u>30</u>	Jamaal Williams	<u>33</u>	<u>Aaron Jones</u>	<u>32</u>	Devante Mays
FB:	22	Aaron Ripkowski				
				DEFENSE		
DE:	94	Dean Lowry	91	Quinton Dial		
NT:	97	Kenny Clark	91	Quinton Dial		
DT:	76	Mike Daniels	<u>90</u>	Montravius Adams		
LOLB:	52	Clay Matthews	55	Ahmad Brooks	<u>45</u>	Vince Biegel
					93	Reggie Gilbert
ILB:	47	Jake Ryan	48	Joe Thomas		
ILB:	50	Blake Martinez	48	Joe Thomas		
ROLB:	53	Nick Perry	51	Kyler Fackrell	<u>98</u>	Chris Odom
LCB:	31	Davon House	28	Josh Hawkins	<u>41</u>	<u>Lenzy Pipkins</u>
RCB:	23	Damarious Randall	<u>41</u>	Lenzy Pipkins	44	Donatello Brown
SS:	42	Morgan Burnett	<u>27</u>	Josh Jones		
FS:	21	Ha Ha Clinton-Dix	35	Jermaine Whitehead	25	Marwin Evans
			S	PECIAL TEAMS		
K:	2	Mason Crosby				
P:	<u>8</u>	Justin Vogel				
H:	8	Justin Vogel	18	Randall Cobb		
PR:	11	Trevor Davis	18	Randall Cobb		
KR:	11	Trevor Davis	83	Jeff Janis	<u>33</u>	Aaron Jones
LS:	61	Brett Goode				

**OFFENSE** 

## Rookies are underlined ##

### **COACH LOCATIONS**

- ► Coaches' Box: Edgar Bennett (offensive coordinator), Jeff Blasko (assistant offensive line), Dom Capers (defensive coordinator), Scott McCurley (assistant linebackers), Tim McGarigle (defensive quality control), Omar Young (coaching administrator).
- ➤ Sideline: Brian Angelichio (tight ends), James Campen (offensive line), Luke Getsy (wide receivers), Jerry Montgomery (defensive front assistant), Winston Moss (associate head coach/linebackers), Darren Perry (secondary safeties), David Raih (offensive perimeter), Jason Simmons (assistant special teams), Ben Sirmans (running backs), Mike Trgovac (defensive line), Alex Van Pelt (quarterbacks), Joe Whitt Jr. (secondary cornerbacks), Ron Zook (special teams coordinator).

### ROSTER BY POSITION

### **QUARTERBACK (2)**

Joe Callahan Brett Hundley

### **FULLBACK (1)**

Aaron Ripkowski

### **RUNNING BACK (3)**

Aaron Jones

Devante Mays

Jamaal Williams

### **WIDE RECEIVER (7)**

Davante Adams
Geronimo Allison
Michael Clark
Randall Cobb
Trevor Davis
Jeff Janis
Jordy Nelson

### TIGHT END (2)

Lance Kendricks Richard Rodgers

### **OFFENSIVE LINE (10)**

David Bakhtiari
Dillon Day
Jahri Evans
Ulrick John
Corey Linsley
Justin McCray
Adam Pankey
Lucas Patrick
Jason Spriggs
Lane Taylor

### **DEFENSIVE LINE (5)**

Montravius Adams Kenny Clark Mike Daniels Quinton Dial Dean Lowry

Rookies are underlined

### LINEBACKER (10)

Vince Biegel
Ahmad Brooks
Kyler Fackrell
Reggie Gilbert
Blake Martinez
Clay Matthews
Chris Odom
Nick Perry
Jake Ryan
Joe Thomas

### **CORNERBACK (5)**

Donatello Brown
Josh Hawkins
Davon House
Lenzy Pipkins
Damarious Randall

### SAFETY (5)

Morgan Burnett
Ha Ha Clinton-Dix
Marwin Evans
Josh Jones
Jermaine Whitehead

### SPECIALIST (3)

Mason Crosby Brett Goode Justin Vogel

### PRONUNCIATION GUIDE **PLAYERS** Montravius Adams ......mon-TRAY-vee-us Izaah Lunsford ......i-ZAY-uh Kofi Amichia......KOE-fee uh-MEE-chee-uh Taybor Pepper ......TAY-burr David Bakhtiari ..... bock-tee-R-ee Damarious Randall ......duh-MAIR-ee-us Kentrell Brice .......ken-TRELL **COACHES** Ahmad Brooks ......uh-MAHD Brian Angelichio.....an-juh-LEEK-o Bryan Bulaga . . . . . buh-LAH-guh James Campen ......KAMP-en Jahri Evans . . . . . jah-REE Mark Lovat ......luh-VOTT Jerod Evans ...... juh-ROD Tim McGarigle.....mac-GARGLE Kyler Fackrell .......FACK-rull David Raih ...... RYE Mike Trgovac..... TER-guh-vac Joe Kerridge......KAIR-idge



## HOW THE PACKERS WERE BUILT

Year	Record	Draft (29)	Waivers (1)	Free Agents (23)
2007	13-3	K Mason Crosby D6c		
2008	6-10	WR Jordy Nelson D2a		LS Brett Goode
2009	11-5	LB Clay Matthews D1b		
2010	10-6	S Morgan Burnett D3		
2011	15-1	WR Randall Cobb D2		
2012	11-5	LB Nick Perry D1		
		DT Mike Daniels D4a		
2013	8-7-1	T David Bakhtiari D4a		G Lane Taylor
2014	12-4	S Ha Ha Clinton-Dix D1		
		WR Davante Adams D2		
		TE Richard Rodgers D3b		
		C Corey Linsley D5a		
		WR Jeff Janis D7		
2015	10-6	CB Damarious Randall D1		LB Joe Thomas (PS-Dal.)
		LB Jake Ryan D4		
		QB Brett Hundley D5		
		FB Aaron Ripkowski D6a		
2016	10-6	DT Kenny Clark D1		WR Geronimo Allison
		T Jason Spriggs D2		QB Joe Callahan
		LB Kyler Fackrell D3		S Marwin Evans
		LB Blake Martinez D4a		LB Reggie Gilbert
		DE Dean Lowry D4b		CB Josh Hawkins
		WR Trevor Davis D5		G Lucas Patrick
				S Jermaine Whitehead
2017	7-8	S Josh Jones D2b	LB Chris Odom (ATL)	LB Ahmad Brooks
		DT Montravius Adams D3		CB Donatello Brown
		LB Vince Biegel D4a		WR Michael Clark
		RB Jamaal Williams D4b		C Dillon Day
		RB Aaron Jones D5b		DT Quinton Dial
		RB Devante Mays D7a		G Jahri Evans (UFA-NO)
				CB Davon House (D4-11)
				T Ulrick John (PS-Ari.)
				TE Lance Kendricks
				G Justin McCray
				G/T Adam Pankey
				CB Lenzy Pipkins
				P Justin Vogel

# TEAM STATISTICS/STARTERS

OFF	EI	NSI	Ε					Fi	rst D	own	s	Third	Fourth	To	tal Off	ense	Net	Rushi	ng	Net	Pas	sing			QB	Punts	Punts	Pen	Fumbles	2-pt	
Date/0	Эрр		_ 1	2	3	4	ОТ	Tot	Ru	Pa	Pe	Downs	Downs	PI	Yds	Avg	Att	Yds	TD	Att	-Con	n-Int	Yds	TD:	Sacked	No/Avg	NetAvg	No/Yds	No-Lost	Conv	Poss
9/10		Sea	0	0	14	3	0	26	8	16	2	9-16	0-0	74	370	5.0	28	84	1	42	28	1	286	1	4	5/43.8	42.4	8/70	1-0	0-0	10
9/17	at	Atl	7	0	3	13	0	24	4	18	2	5-12	3-3	68	367	5.4	15	59	1	50	33	1	308	2	3	3/39.7	39.7	10/70	1-1	0-1	11
9/24		Cin	7	0	7	10	3	22	2 4	15	3	7-15	0-0	65	344	5.3	17	64	0	42	28	1	280	3	6	6/49.3	44.2	4/33	0-0	0-0	12
9/28		Chi	14	7	7	7	0	17	7 5	9	3	7-14	1-1	53	260	4.9	24	91	1	27	19	0	169	4	2	5/47.6	46.2	7/55	0-0	0-0	11
10/8	at	Dal	6	6	3	20	0	25	9	13	3	3-7	1-1	58	342	5.9	25	160	1	29	19	0	182	3	4	2/48.5	49.0	6/38	1-1	0-1	7
10/15	at	Min	0	10	0	0	0	14	2	11	- 1	4-17	2-3	65	227	3.5	24	72	0	37	20	3	155	1	4	6/43.8	44.7	8/92	2-0	0-0	12
10/22		NO	7	7	0	3	0	16	8	4	4	4-11	0-0	50	260	5.2	24	181	2	25	12	1	79	0	1	5/47.6	46.2	8/54	2-0	0-0	10
11/6		Det	0	3	0	14	0	21	7	13	- 1	2-9	0-2	58	311	5.4	17	78	2	38	26	0	233	0	3	3/42.7	39.7	2/20	0-0	0-0	9
11/12	at	Chi	3	7	3	10	0	18	3 6	10	2	7-16	1-1	65	342	5.3	37	160	1	25	18	0	182	1	3	4/40.0	38.0	5/35	0-0	0-0	11
11/19		Bal	0	0	0	0	0	16	5	11	0	4-13	1-4	67	265	4.0	25	75	0	36	21	3	190	0	6	5/40.4	34.8	5/53	4-2	0-0	13
11/26	at	Pit	14	0	7	7	0	15	6	8	- 1	6-13	1-1	54	307	5.7	24	80	1	26	17	0	227	3	4	5/48.2	46.4	3/27	0-0	0-0	11
12/3		TB	3	14	0	3	6	16	10	5	- 1	5-12	0-0	53	276	5.2	29	199	2	22	13	1	77	0	2	4/45.3	42.3	7/47	0-0	0-0	11
12/10	at	Cle	7	0	0	14	6	24	7	14	3	8-16	2-3	74	341	4.6	27	85	1	46	35	0	256	3	1	4/47.8	41.5	3/20	0-0	0-0	10
12/17	at	Car	7	7	3	7	0	24	. 9	13	2	4-11	2-3	67	384	5.7	19	120	0	45	26	3	264	3	3	2/41.0	38.5	6/28	1-1	0-0	11
12/23		Min	0	0	0	0	0	12	2 5	6	- 1	4-15	0-4	65	239	3.7	24	113	0	40	17	2	126	0	1	6/38.5	36.7	6/79	0-0	0-0	12
12/31	at	Det																													
SEAS	ON		75	61	47	111	15	290	95	166	29	79-197	14-26	936	4635	5.0	359	1621	13	530	332	16	3014	24	47	65/44.4	42.0	88/721	12-5	0-2	161

DE	E	NSE	Ε					Fi	rst D	own	s	Third	Fourth	Tota	ıl Offe	nse	Net	Rushi	ng	Net	Pas	sing			QB	Punts	Punts	Pen	Fumbles	2-pt	
Date/	Орр		1	2	3	4	ОТ	Tot	Ru	Pa	Pe	Downs	Downs	PI	Yds	Avg	Att	Yds	TD	Att	-Con	n-Int	Yds	TD S	Sacked	No/Avg	NetAvg	No/Yds	No-Lost	Conv	Poss
9/10		Sea	0	3	3	3	0	12	3	8	1	3-12	0-0	48	225	4.7	18	90	0	27	14	0	135	0	3	6/45.8	45.8	8/50	1-1	0-0	10
9/17	at	Atl	7	17	10	0	0	19	7	12	0	5-11	0-0	58	364	6.3	27	141	2	28	19	0	223	1	3	4/41.3	41.3	6/34	0-0	0-0	9
9/24		Cin	7	14	0	3	0	21	6	13	2	4-12	0-0	60	301	5.0	30	110	0	27	21	0	191	2	3	6/49.3	37.7	7/68	1-1	0-0	11
9/28		Chi	0	7	0	7	0	20	7	11	2	5-12	2-2	64	308	4.8	30	103	1	33	21	2	205	1	1	3/49.0	47.3	8/62	2-2	0-0	11
10/8	at	Dal	7	14	0	10	0	26	10	15	1	7-12	3-3	72	408	5.7	35	163	1	35	25	1	245	3	1	1/38.0	38.0	7/70	3-2	0-0	9
10/15	at	Min	0	14	3	6	0	24	7	13	4	4-12	0-1	70	351	4.9	32	112	1	38	24	1	239	1	0	4/38.8	36.8	7/65	2-1	0-0	13
10/22		NO	0	7	9	10	0	25	7	16	2	8-15	1-1	75	485	6.5	36	161	2	38	27	2	324	1	1	2/39.0	39.0	7/80	1-0	0-0	11
11/6		Det	7	7	3	13	0	24	4	19	1	8-13	0-0	67	417	6.2	33	64	1	33	26	0	353	2	1	0/0.0	0.0	2/19	2-1	0-0	8
11/12	at	Chi	3	3	0	10	0	14	1	12	1	4-14	0-1	57	323	5.7	17	55	0	35	21	0	268	1	5	5/48.2	39.8	8/78	1-1	0-0	11
11/19		Bal	0	6	7	10	0	14	4	7	3	3-14	1-1	57	219	3.8	26	58	1	28	22	1	161	1	3	7/41.4	37.3	3/30	1-0	0-0	14
11/26	at	Pit	6	8	7	10	0	28	6	21	1	8-13	1-1	70	462	6.6	24	121	0	45	33	2	341	4	1	3/32.3	32.3	5/45	1-1	1-1	11
12/3		TB	7	3	0	10	0	25	8	16	1	9-16	0-0	74	395	5.3	35	165	0	32	21	0	230	2	7	5/35.2	34.8	8/74	3-1	0-0	10
12/10	at	Cle	7	7	7	0	0	17	5	12	0	7-13	0-0	57	345	6.1	27	136	0	28	20	2	209	3	2	4/52.3	36.5	6/45	1-0	0-0	10
12/17	at	Car	7	3	14	7	0	29	11	15	3	6-12	0-0	70	387	5.5	38	151	0	31	20	0	236	4	1	4/43.5	39.8	5/40	0-0	0-0	11
12/23		Min	10	0	3	3	0	15	5	9	1	4-15	0-0	61	236	3.9	33	112	0	25	14	0	124	1	3	7/39.6	35.4	2/10	0/0	0/0	12
12/31	at	Det																													
SEAS	SON		68	113	661	102	0	313	91	199	23	85-196	8-10	960	5226	5.4	441	1742	9	484	328	311	3484	27	35	61/42.9	38.6	89/770	19-11	1-1	161

Victor   V	(	FFE	NSI	VE STA	RTERS														
11/16	9 9 9	/10 /17 /24 /28 0/8 0/15	at	Sea Atl Cin Chi Dal Min	WR J.Nelson J.Nelson J.Nelson J.Nelson J.Nelson J.Nelson	R.Cobb R.Cobb D.Adams R.Cobb R.Cobb R.Cobb	M.Bennett M.Bennett M.Bennett M.Bennett M.Bennett M.Bennett	D.Bakhtiari K.Murphy K.Murphy L.Taylor L.Taylor D.Bakhtiari	L.Taylor L.Taylor L.Taylor L.Patrick J.McCray L.Taylor	C.Linsley C.Linsley C.Linsley C.Linsley C.Linsley C.Linsley	J.Evans J.Evans J.Evans J.Evans J.Evans J.Evans	K.Murphy J.McCray B.Bulaga J.McCray B.Bulaga B.Bulaga		D.Ada D.Ada S D.Ada D.Ada D.Ada	ms ms ms ms ms	A.Rodgers A.Rodgers A.Rodgers A.Rodgers A.Rodgers A.Rodgers	T.M T.M T.M T.M A.Jo	ontgomery ontgomery ontgomery ontgomery ones ontgomery	FB
12/23 Min J.Nelson R.Cobb L.Kendricks D.Bakhtiari L.Taylor C.Linsley J.McCray J.Spriggs G.Allison B.Hundley J.Williams    DEFENSIVE STATERS	1 1 1 1	1/6 1/12 1/19 1/26 2/3 2/10	at at	Det Chi Bal Pit TB Cle	J.Nelson J.Nelson J.Nelson J.Nelson J.Nelson J.Nelson	R.Cobb R.Cobb R.Cobb R.Cobb R.Cobb R.Cobb	L.Kendricks L.Kendricks L.Kendricks L.Kendricks	D.Bakhtiari D.Bakhtiari D.Bakhtiari D.Bakhtiari D.Bakhtiari D.Bakhtiari	L.Taylor L.Taylor L.Taylor L.Taylor L.Taylor L.Taylor	C.Linsley C.Linsley C.Linsley C.Linsley C.Linsley C.Linsley	J.Evans J.Evans J.Evans J.Evans J.Evans J.Evans	B.Bulaga J.McCray J.McCray J.Spriggs J.Spriggs J.Spriggs		D.Ada D.Ada D.Ada D.Ada D.Ada D.Ada	ms ms ms ms ms ms	B.Hundley B.Hundley B.Hundley B.Hundley B.Hundley B.Hundley	A.Jo J.W J.W J.W J.W	ones ones illiams illiams illiams illiams	A.Ripkowski
9/10 Sea D.Lowry 9/17 at Atl 9/17 at Atl 9/17 at Atl 9/17 at Atl 9/18 A.Brooks 9/24 Cin D.Lowry 9/28 Chi D.Lowry 9/28 Chi D.Lowry 10/24 Cin D.Lowry 10/24 Cin D.Lowry 10/24 Cin D.Lowry 10/25 Chatthews 10/25	1	2/23 2/31	at	Min Det	J.Nelson	R.Cobb	L.Kendricks	D.Bakhtiari	L.Taylor	C.Linsley	J.McCray	J.Spriggs		G.Allis	son	B.Hundley		illiams	
12/10 at Cle D.Lowry M.Daniels K.Clark A.Brooks J.Ryan B.Martinez C.Matthews D.Randall D.House M.Burnett H.Clinton-Dix 12/17 at Car M.Daniels K.Clark C.Matthews J.Thomas B.Martinez N.Perry D.Randall J.Hawkins M.Burnett H.Clinton-Dix J.Jones (S) 12/23 Min M.Daniels K.Clark A.Brooks J.Ryan B.Martinez K.Fackrell J.Hawkins D.House M.Burnett H.Clinton-Dix J.Jones (S)	9 9 9 1 1 1 1 1 1 1	/17 /24 /28 0/8 0/15 0/22 1/6 1/12	at at	Atl Cin Chi Dal Min NO Det Chi	D.Lowry D.Lowry D.Lowry D.Lowry D.Lowry D.Lowry D.Lowry	M.Daniels M.Daniels Q.Dial M.Daniels M.Daniels M.Daniels M.Daniels M.Daniels	K.Clark K.Clark K.Clark K.Clark K.Clark K.Clark K.Clark K.Clark K.Clark	C.Matthews C.Matthews A.Brooks C.Matthews N.Perry N.Perry C.Matthews C.Matthews C.Matthews	J.Ryan M.Burnett B.Martinez J.Ryan J.Ryan J.Ryan J.Ryan B.Martinez B.Martinez	B.Martinez J.Jones B.Martinez B.Martinez B.Martinez B.Martinez M.Burnett J.Ryan	N.Perry N.Perry C.Matth A.Brook C.Matth C.Matth N.Perry N.Perry N.Perry C.Matth	D.Ho D.Ho D.Ra S. D.Ra ews D.Ho D.Ra D.Ho D.Ra D.Ho D.Ra D.Ho D.Ho D.Ra D.Ho D.Ho D.Ho D.Ra	nuse D.F. ndall K.K ndall K.K ndall J.H nuse K.K nuse K.K ndall J.H nuse K.K ndall D.F nuse D.F	andall	M.Burnet K.Brice M.Evans M.Burnet M.Burnet K.Brice K.Brice J.Jones J.Jones	t H.Clint H.Clint H.Clint t H.Clint t H.Clint t H.Clint H.Clint H.Clint H.Clint H.Clint H.Clint	on-Dix on-Dix on-Dix on-Dix on-Dix on-Dix on-Dix on-Dix on-Dix	Q.Rollins M.Burnett	
	1	1/26	at	Pit	,		Q.Dial	N.Perry		B.Martinez			use D.F						

RUSHING	T.Montgomery	A.Rodgers J	.Williams : R	.Cobb : A.Jones	: A.Ripkowski
	No Yds Avg Lg	TD: No Yds Avg Lg TD: N	<u>o Yds Avg Lg TD:N</u>	Yds Avg Lg TD: No Yds	Avg Lg TD: No Yds Avg Lg TD
9/10 Sea	19 54 2.8 8	1 7 21 3.0 13 0	2 9 4.5 6 0	) 0 0 : (Ir	nactive) : 0 0 0
9/17 at Atl	10 35 3.5 7	1; 2 8 4.0 9 0;	2 6 3.0 4 0;	1 10 10.0 10 0 0	0: 0 0 0
9/24 Cin	12 35 2.9 8	0: 4 23 5.8 13 0:	1 6 6.0 6 0:	(Inactive)	:
9/28 Chi	5 28 5.6 11	0 1 -1 -1.0 -1 0	4 11 2.8 4 0	0 0 : 13 49	3.8 11 1; 1 4 4.0 4 0
10/8 at Dal	(Inactive)	: 4 32 8.0 18 0:	1 1 1.0 1 0:	0 0: 19 125	6.6 22 1: 1 2 2.0 2 0
10/15 at Min	10 28 2.8 7	0: 0 0 0:	0 0 0;	0 0 : 13 41	3.2 9 0: 0 0 0
10/22 NO	4 6 1.5 5	0 : (Injured Reserve) :	0 0 0:	0 0: 17 131	7.7 46t 1: 0 0 0
11/6 Det	5 33 6.6 9	0 : (Injured Reserve)	1 1 1.0 1t 1	1 1 1.0 1 0 5 12	2.4 4 0: 0 0 0
11/12 at Chi	6 54 9.0 37t	1 : (Injured Reserve) : 2	0 67 3.4 7 0;	4 8 2.0 6 0 3 12	3.0 6 0; 2 3 1.5 2 0
11/19 Bal	(Inactive)	: (Injured Reserve) : 1	8 57 3.2 8 0:	1 0 0.0 0 0: (Ir	nactive) : 0 0 0
11/26 at Pit	(Inactive)	(Injured Reserve) 2	1 66 3.1 12 1	0 0 (Ir	nactive) 1 4 4.0 4 0
12/3 TB	(Injured Reserve)	: (Injured Reserve) : 2	1 113 5.4 25 1:	0 0; 1 20	20.0 20t 1: 0 0 0
12/10 at Cle	(Injured Reserve)	: (Injured Reserve) : 1	5 49 3.3 12 1	0 0: 4 -2	-0.5 1 0: 0 0 0
12/17 at Car	(Injured Reserve)	6 43 7.2 12 0 1	0 30 3.0 9 0:	0 0 : 3 47	15.7 23 0: 0 0 0
12/23 Min	(Injured Reserve)	: (Injured Reserve) : 1	5 58 3.9 9 0:	1 -6 -6.0 -6 0 : 3 13	4.3 6 0: 0 0 0
12/31 at Det		<u> </u>	<u> </u>		<u> </u>
SEASON	71 273 3.8 37t	3 24 126 5.3 18 0 13	1 474 3.6 25 4	8 13 1.6 10 0 81 448	5.5 46t 4: 5 13 2.6 4 0
CAREER	151 744 4.9 61	6 :525 2670 5.1 35 25 13	1 474 3.6 25 4 5	8 348 6.0 67 0 81 448	5.5 46t 4 39 163 4.2 15 2

RUS	HII	NG	B.H No	undle Vds	ey Avg	Ια	TD
9/10		Sea			Did No		
9/17	at	Atl			Did No		
9/24		Cin			Did No		
9/28		Chi	0	0`			0
10/8	at	Dal		(	Did No	t Pla	y) :
10/15	at	Min	1	3	3.0	3	0 1
10/22		NO	3	44	14.7	22	1 :
11/6		Det	4	22	5.5	12	1 :
11/12	at	Chi	2	16	8.0	17	0 :
11/19		Bal	3	19	6.3	12	0 :
11/26	at	Pit	1	6	6.0	6	0
12/3		TB	7	66	9.4	18	0
12/10	at	Cle	7	31	4.4	19	0 :
12/17	at	Car		(	Did No	t Pla	y) :
12/23		Min	5	48	9.6	24	0 :
12/31	at	Det					:
SEAS	ON		33	255	7.7	24	2
CARE	ER		36	253	7.0	24	2

**ADDITIONAL REGULAR-SEASON RUSHING:** T.Davis 2-13, J.Whitehead 1-7, D.Mays 3--1.

<b>PASSING</b>	A.R	odgers								B.Hu	undley							
	<u>Att</u>	Com	Pct	Yds	Sk/Yd	TD	Lg	<u>Int</u>	Rtng	Att	Com	Pct	Yds	Sk/Yd	TD	Lg	<u>Int</u>	Rtng
9/10 Sea	42	28	66.7	311	4/25	1	32t	1	86.5	1			([	oid Not Play)				
9/17 at Atl	50	33	66.0	343	3/35	2	33t	1	90.7	1			([	oid Not Play)				
9/24 Cin	42	28	66.7	313	6/33	3	72	1	102.6	1			([	oid Not Play)				
9/28 Chi	26	18	69.2	179	2/10	4	58	0	128.0	1	1	100.0	0	0/0	0	0	0	79.2
10/8 at Dal	29	19	65.5	221	4/39	3	33	0	122.9	1			([	oid Not Play)				
10/15 at Min	4	2	50.0	18	0/0	0	10	0	62.5	33	18	54.5	157	4/20	1	26	3	39.6
10/22 NO				(1	njured Rese	rve)				25	12	48.0	87	1/8	0	14	1	39.9
11/6 Det				(1)	njured Rese	rve)				38	26	68.4	245	3/12	0	46	0	86.0
11/12 at Chi				(l	njured Rese	rve)				25	18	72.0	212	3/30	1	42	0	110.8
11/19 Bal				(1	njured Rese	rve)				36	21	58.3	239	6/49	0	33	3	43.6
11/26 at Pit				(1)	njured Rese	rve)				26	17	65.4	245	4/18	3	55t	0	134.3
12/3 TB				(l	njured Rese	rve)				22	13	59.1	84	2/7	0	14	1	48.3
12/10 at Cle				(1	njured Rese	rve)				46	35	76.1	265	1/9	3	30t	0	111.2
12/17 at Car	45	26	57.8	290	3/26	3	36	3	71.5	1			([	oid Not Play)				
12/23 Min				(1	njured Rese	rve)				40	17	42.5	130	1/4	0	19	2	30.2
12/31 at Det				•		•				1								
SEASON	238	154	64.7	1675	22/168	16	72	6	97.2	292	178	61.0	1664	25/157	8	55t	10	71.5
CAREER	4895	3188	65.1	38502	363/2331	313	93t	78	103.8	302	180	59.6	1681	25/157	8	55t	11	68.6

<b>RECEIV</b>									n			D./	Adam	s		:	T.N	/lontg	ome	ry		: M.E	Benne	ett		:	L.K	endr	icks		
		No	Yds	Avg	Lg	TD:	No	<u>Yds</u>	Avg	Lg	TD :	No	Yds	Avg	Lg	<u>TD</u> :	<u>No</u>	Yds	Avg	Ĺg	<u>TD</u>	: <u>No</u>	Yds	Avg	Lg	TD:	<u>No</u>	<u>Yds</u>	Avg	Lg :	<u>TD</u>
9/10	Sea	9	85	9.4	29	0 :	7	79	11.3	32t	1	3	47	15.7	21	0:	4	39	9.8	20	0	3	43	14.3	26	0:	2	18	9.0	9	0
9/17 at	Atl	6	60	10.0	23	0:	0	0			0	8	99	12.4	33t	1:	6	75	12.5	23	1	: 5	47	9.4	18	0:	0	0			0
9/24	Cin		(	Inactive	9)	:	6	52	8.7	23	2	3	60	20.0	41	0 :	8	15	1.9	5	0	: 3	12	4.0	6	0:	2	52	26.0	51	1
9/28	Chi	4	44	11.0	26	1:	4	75	18.8	58	2	2	13	6.5	8	1:	0	0			0	: 6	39	6.5	26	0:	1	0	0.0	0	0
10/8 at	Dal	4	29	7.3	13	0 :	2	24	12.0	14	1	7	66	9.4	14	2:		(	Inactiv	e)		: 3	53	17.7	33	0:	1	24	24.0	24	0
10/15 at	Min	3	28	9.3	14	0 :	6	60	10.0	26	0	5	54	10.8	19	1:	1	3	3.0	3	0	: 2	22	11.0	14	0:	0	0			0
10/22	NO	2	15	7.5	14	0 :	1	13	13.0	13	0	2	12	6.0	8	0:	1	9	9.0	9	0	: 2	17	8.5	12	0:	0	0			0
11/6	Det	5	58	11.6	46	0 :	4	35	8.8	12	0	7	53	7.6	9	0 :	1	18	18.0	18	0	:	(	Inactive	:)	:	2	32	16.0	21	0
11/12 at	Chi	3	52	17.3	38	0:	3	20	6.7	14	0 :	5	90	18.0	42	1:	2	14	7.0	7	0	: (	Not Wi	th Team	1)	:	1	9	9.0	9	0
11/19	Bal	3	34	11.3	18	0 :	2	24	12.0	17	0	8	126	15.8	33	0:		(	Inactiv	e)		: (	Not Wi	th Team	1)	:	1	5	5.0	5	0
11/26 at	Pit	4	58	14.5	39t	1 :	3	11	3.7	7	0	5	82	16.4	55t	1:		į (	Inactiv	e)		: (	Not Wi	th Team	ı)		0	0			0
12/3	TB	0	0			0 :	5	17	3.4	6	0	4	42	10.5	14	0:	(	Injured	Reser	ve)		: (	Not Wi	th Team	1)	:	1	11	11.0	11	0
12/10 at	Cle	8	39	4.9	16	0 :	4	33	8.3	12	0	10	84	8.4	25t	2:	(	Injured	Reser	ve)		: (	Not Wi	th Team	ı)	:	2	11	5.5	6	0
12/17 at	Car	7	84	12.0	33t	1:	3	28	9.3	17	0 :	5	57	11.4	13t	1:	(	Injured	Reser	ve)		: (	Not Wi	th Team	ı)	:	1	5	5.0	5	0
12/23	Min	4	22	5.5	10	0 :	3	11	3.7	5	0		(	Inactiv	e)	:	(	Injured	Reser	ve)		: (	Not Wi	th Team	ı)	:	4	36	9.0	19	0
12/31 at	Det					:										:						:				:					
SEASON		62	608	9.8	46	3:	53	482	9.1	58	6	74	885	12.0	55t	10:	23	173	7.5	23	1	: 24	233	9.7	33	0:	18	203	11.3	51	1
CAREER		428	5096	11.9	70t	38	550	7848	14.3	93t	69	237	2811	11.9	66t	25	82	657	8.0	31t	3	427	4520	10.6	58	30:	222	2335	10.5	80t	18

RECEIV	<b>ING</b>	G.	Allisc	n		:	R.R	odge	ers			T.D	avis			:	J.W	/illiar	ns			A.R	ipkov	wski		:	A.J	ones			
		No	Yds	Avg	Lg				Avg	Lg	TD	<u>No</u>	<u>Yds</u>	Avg	Lg	TD:	No	Yds	Avg	Lg	TD	<u>No</u>	Yds	Avg	Lg	TD:	No	Yds	Avg	Lg ?	TD
9/10	Sea	(1	Reserv	e/Susp	ended	1) :	0	0			0	0	0			0 :	0	0			0	0	0			0:		(1	nactiv	e)	
9/17 at	Atl	3	24	8.0	13	0:	2	22	11.0	14	0	1	9	9.0	9	0:	1	5	5.0	5	0	1	2	2.0	2	0:	0	0			0
9/24	Cin	6	122	20.3	72	0 :	0	0			0	0	0			0:	0	0			0	0	0			0:	0	0			0
9/28	Chi	0	0			0:	0	0			0	: 0	0			0:	1	2	2.0	2	0	: 1	6	6.0	6	0:	0	0			0
10/8 at	Dal	0	0			0 :	1	16	16.0	16	0	. 0	0			0 :	0	0			0	0	0			0:	1	9	9.0	9	0
10/15 at	Min	1	7	7.0	7	0 :	0	0			0	0	0			0:	0	0			0	: 1	0	0.0	0	0:	1	1	1.0	1	0
10/22	NO	1	14	14.0	14	0:	0	0			0	. 0	0			0:	0	0			0	. 0	0			0:	3	7	2.3	4	0
11/6	Det	0	0			0 :	1	5	5.0	5	0	1	5	5.0	5	0 :	2	31	15.5	18	0	1	9	9.0	9	0:	2	-1	-0.5	2	0
11/12 at	Chi	0	0			0:	1	8	8.0	8	0	: 0	0			0:	1	7	7.0	7	0	1	12	12.0	12	0:	1	0	0.0	0	0
11/19	Bal	0	0			0 :	1	3	3.0	3	0	0	0			0:	4	38	9.5	16	0	1	6	6.0	6	0:		(1	nactive	e)	
11/26 at	Pit	0	0			0:	1	25	25.0	25	0	: 0	0			0:	4	69	17.3	54t	1	0	0			0:		l)	nactive	e)	
12/3	TB	0	0			0:	1	4	4.0	4	0	. 0	0			0:	2	10	5.0	12	0	. 0	0			0:	0	0			0
12/10 at	Cle	4	29	7.3	9	0 :	0	0			0	. 0	0			0:	7	69	9.9	30t	1	: 0	0			0:	0	0			0
12/17 at	Car	5	33	6.6	10	0:	4	77	19.3	36	1	0	0			0:	0	0			0	0	0			0:	1	6	6.0	6	0
12/23	Min	1	9	9.0	9	0:	0	0			0	. 0	0			0:	0	0			0	1	4	4.0	4	0:	0	0			0
12/31 at	Det					:						:				:						:				:					
SEASON		21	238	11.3	72	0 :	12	160	13.3	36	1	2	14	7.0	9	0 :	22	231	10.5	54t	2	7	39	5.6	12	0:	9	22	2.4	9	0
CAREER		33	440	13.3	72	2	120 1	1166	9.7	61t	13	5	38	7.6	9t	1:	22	231	10.5	54t	2	17	103	6.1	18	1:	9	22	2.4	9	0

**ADDITIONAL REGULAR-SEASON RECEIVING:** M.Clark 3-36, J.Janis 1-12, J.Kerridge 1-3.

<u>RUSHII</u>	NG		T.M	lonto	jome	ery							Α.	Rodg	ers							:	J.V	Villia	ms						
			Firs	st Ha	lf		Se	econ	d Ha	If/OT	•		Fir	st Ha	alf		S	ecoi	nd Ha	alf/O	Т		Fire	st Ha	alf		Se	con	d Ha	If/OT	•
		No	Yds	Avg	Lg	<u>TD</u>	No	Yds	Avg	Lg	TD	No	Yds	Avg	Lg	TD	No	Yds	Avg	Lg	TD	<u>No</u>	Yds	Avg	Lg	TD	No 1	Yds	Avg	Lg	<u>TD</u>
9/10	Sea	8	16	2.0	3	0	11	38	3.5	8	1	1	5	5.0	5	0	6	16	2.7	13	0	: 1	3	3.0	3	0	1	6	6.0	6	0
9/17 at	Atl	6	14	2.3	7	1	4	21	5.3	7	0	1	-1	-1.0	-1	0	1	9	9.0	9	0	1	2	2.0	2	0	1	4	4.0	4	0
9/24	Cin	4	10	2.5	7	0	8	25	3.1	8	0	1	9	9.0	9	0	3	14	4.6	13	0	: 1	6	6.0	6	0	0	0			0
9/28	Chi	5	28	5.6	11	0	0	0			0	1	-1	-1.0	-1	0	0	0			0	: 4	11	2.8	4	0	0	0			0
10/8 at	Dal				(1	nactiv	e)					0	0			0	4	32	8.0	18	0	. 0	0			0	1	1	1.0	1	0
10/15 at	Min	6	13	2.2	7	0	4	15	3.8	6	0	0	0			0	0	0			0	: 0	0			0	0	0			0
10/22	NO	3	6	2.0	5	0	1	0	0.0	0	0				(I	njured	Rese	erve)				: 0	0			0	0	0			0
11/6	Det	2	17	8.5	9	0	3	16	5.3	8	0				(1	njured	Rese	erve)				: 0	0			0	1	1	1.0	1t	1
11/12 at	Chi	6	54	9.0	37t	1	0	0			0				(1	njured	Rese	erve)				: 0	0			0	20	67	3.4	7	0
11/19	Bal				(1	Inactiv	e)								(I	njured	Rese	erve)				: 9	34	3.8	8	0	9	23	2.6	7	0
11/26 at	Pit				(1	nactiv	e)								(1	njured	Rese	erve)				: 9	31	3.4	12	0	12	35	2.9	9	1
12/3	TB				(1	Injured	l Res	erve)							(I	njured	Rese	erve)				: 11	66	6.0	25	1	10	47	4.7	9	0
12/10 at	Cle				(1	Injured	l Res	erve)							(I	njured	Rese	erve)				: 5	15	3.0	6	0	10	34	3.4	12	1
12/17 at	Car				(1	Injured	l Res	erve)				3	16	5.3	8	0	3	27	9.0	12	0	: 6	19	3.3	9	0	4	11	2.8	8	0
12/23	Min				(1	Injured	l Res	erve)			:				(I	njured	Rese	erve)				. 7	29	4.1	9	0	8	29	3.6	9	0
12/31 at	Det																					:									
SEASON		40	158	3.8	37t	2	31	115	3.7	8	1	7	28	4.0	9	0	17	98	5.8	18	0	54	216	4.0	25	1	77	258	3.4	12	3

<b>RUSHING</b>		R.C	obb									Α.	Jone	s								A.F	Ripko	wsk	i					
		Firs	st Hal	lf		Se	cond	d Hal	f/OT	T :		Fir	st Ha	alf		S	ecoi	nd Ha	alf/O	Т		Fire	st Ha	lf		Se	con	d Ha	If/OT	•
	No	<u>Yds</u>	Avg	Lg	<u>TD</u>	No	Yds	Avg	Lg	TD	No	Yds	Avg	Lg	<u>TD</u>	No	Yds	Avg	Lg	TD	<u>No</u>	<u>Yds</u>	Avg	Lg	<u>TD</u>	No Y	/ds	Avg	Lg :	<u>TD</u>
9/10 Sea	0	0			0	0	0			0			_	_(I	nactiv	e)		_	_		0	0			0	0	0			0
9/17 at Atl	1	10	10.0	10	0	0	0			0	0	0			0	0	0			0	0	0			0	0	0			0
9/24 Cin				(1	nactiv	e)					0	0			0	0	0			0	0	0			0	0	0			0
9/28 Chi	0	0			0	0	0			0	4	12	3.0	6	1	9	37	4.1	11	0	. 0	0			0	1	4	4.0	4	0
10/8 at Dal	0	0			0	0	0			0	7	33	4.7	13	1	12	92	7.7	22	0	1	2	2.0	2	0	0	0			0
10/15 at Min	0	0			0	0	0			0 :	6	17	2.8	5	0	7	24	3.4	9	0	: 0	0			0	0	0			0
10/22 NO	0	0			0	0	0			0	10	97	9.7	46t	1	7	34	4.9	21	0	. 0	0			0	0	0			0
11/6 Det	1	1	1.0	1	0	0	0			0	4	9	2.3	4	0	1	3	3.0	3	0	: 0	0			0	0	0			0
11/12 at Chi	1	-1	-1.0	-1	0	3	9	3.0	6	0	3	12	4.0	6	0	0	0			0	. 0	0			0	2	3	1.5	2	0
11/19 Bal	1	0	0.0	0	0	0	0			0				(1	nactiv	e)					. 0	0			0	0	0			0
11/26 at Pit	0	0			0	0	0			0 :				(1	nactiv	e)					: 1	4	4.0	4	0	0	0			0
12/3 TB	0	0			0	0	0			0	0	0			0	1	20	20.0	20t	1	. 0	0			0	0	0			0
12/10 at Cle	0	0			0	0	0			0 :	4	-2	-0.5	1	0	0	0			0	: 0	0			0	0	0			0
12/17 at Car	0	0			0	0	0			0	2	43	21.5	23	0	1	4	4.0	4	0	. 0	0			0	0	0			0
12/23 Min	1	-6	-6.0	-6	0	0	0			0	3	13	4.3	6	0	0	0			0	. 0	0			0	0	0			0
12/31 at Det																					:									
SEASON	5	4	8.0	10	0	3	9	3.0	6	0	43	234	5.4	46t	3	38	214	5.6	22	1	2	6	3.0	2	0	3	7	2.3	4	0

RUS	HII	NG		B.F	lund	ley						:
				Fire	st Ha	lf		Se	con	d Ha	If/OT	• :
			No	Yds	Avg	Lg	TD	No	Yds	Avg	Lg	TD:
9/10		Sea				])	Did No	t Pla	/)			:
9/17	at	Atl				])	Did No	t Play	/)			:
9/24		Cin				1)	Did No	t Pla	/)			:
9/28		Chi	0	0			0	0	0			0:
10/8	at	Dal				])	Did No	t Play	/)			:
10/15	at	Min	- 1	3	3.0	3	0	0	0			0 :
10/22		NO	2	36	18.0	22	1	1	8	8.0	8	0:
11/6		Det	3	21	7.0	12	0	1	1	1.0	1	0 :
11/12	at	Chi	0	0			0	2	16	8.0	17	0:
11/19		Bal	2	7	3.5	4	0	1	12	12.0	12	0 :
11/26	at	Pit	- 1	6	6.0	6	0	0	0			0:
12/3		TB	4	27	6.8	14	0	3	39	13.0	18	0:
12/10	at	Cle	2	2	1.0	3	0	5	29	5.8	19	0 :
12/17	at	Car				1)	Did No	t Pla	/)			:
12/23		Min	3	25	8.3	24	0	2	23	11.5	22	0 :
12/31	at	Det										:
SEAS	ON		18	127	7.1	24	1	15	128	8.5	22	0

<b>PASSING</b>	A.	Rodg	ers																
	Fir	rst Ha	alf								Se	econd	Half/C	T					
	Att	Com	Pct	Yds	Sk/Yd	<u>TD</u>	Lg	<u>Int</u>	Rtng	A	tt	Com	Pct	Yds	Sk/Yd	TD	Lg	<u>Int</u>	Rtng
9/10 Sea	22	14	63.6	153	4/25	0	29	1	65.2	2	20	14	70.0	158	0/0	1	32t	0	110.0
9/17 at Atl	18	10	55.5	85	1/8	0	23	1	44.9		32	23	71.9	258	2/27	2	33t	0	116.4
9/24 Cin	15	9	60.0	73	5/20	1	41	1	66.8	2	27	19	70.4	240	1/13	2	72	0	122.5
9/28 Chi	15	9	60.0	119	2/10	2	58	0	124.7	1 1	1	9	81.8	60	0/0	2	26	0	129.0
10/8 at Dal	13	11	84.6	107	3/23	1	24	0	126.6	1	6	8	50.0	114	1/16	2	33	0	113.0
10/15 at Min	4	2	50.0	18	0/0	0	10	0	62.5		0	0		0		0		0	
10/22 NO					Injured R									11)	njured Rese	rve)			
11/6 Det				(1	Injured R	eserve	)							11)	njured Rese	rve)			
11/12 at Chi				(1	Injured R	eserve	)							11)	njured Rese	rve)			
11/19 Bal				(1	Injured R	eserve	)							11)	njured Rese	rve)			
11/26 at Pit				(1	Injured R	eserve	)							11)	njured Rese	rve)			
12/3 TB				(1	Injured R	eserve	)							11)	njured Rese	rve)			
12/10 at Cle				(1	Injured R	eserve	)							11)	njured Rese	rve)			
12/17 at Car	17	10	58.8	128	0/0	2	33t	1	97.2	28	8	16	57.1	162	3/26	1	36	2	56.0
12/23 Min				(1	Injured R	eserve	)			1				11)	njured Rese	rve)			
12/31 at Det																			
SEASON	104	65	62.5	683	15/86	6	58	4	84.7	13	4	89	66.4	992	7/82	10	72	2	106.9

<u>PAS</u>	SII	<u>NG</u>	Е	3.Hund	dley																
			F	irst H	alf								Second	Half/G	TC						
			Att	Com	Pct	<u>Yds</u>	Sk/Yd	TD	Lg	<u>Int</u>	Rtng	Att	Com	Pct	Yds	Sk/Yd	TD	Lg	<u>Int</u>	Rtng	
9/10		Sea				(	Did Not P	lay)							1)	Did Not Play	)				
9/17	at	Atl				(1	Did Not P	lay)							1)	Did Not Play)	)				
9/24		Cin				(1	Did Not P	lay)							1)	Did Not Play)	)				
9/28		Chi	0	0		0		0		0		1	1	100.0	0	0/0	0	0	0	79.2	
10/8	at	Dal				(1	Did Not P	lay)							1)	Did Not Play	)				
10/15	at	Min	8	4	50.0	43	2/13	1	26	1	66.1	25	14	56.0	114	2/7	0	19	2	34.4	
10/22		NO	15	7	46.7	56	0/0	0	14	0	56.5	10	5	50.0	31	1/8	0	13	1	17.1	
11/6		Det	18	13	72.2	80	2/4	0	18	0	80.0	20	13	65.0	165	1/8	0	46	0	90.6	
11/12	at	Chi	12	8	66.7	86	2/22	0	38	0	87.5	13	10	76.9	126	1/8	1	42	0	132.2	
11/19		Bal	16	9	56.3	115	2/25	0	33	2	39.3	20	12	60.0	124	4/24	0	25	1	57.1	
11/26	at	Pit	9	7	77.8	108	0/0	2	54t	0	156.2	17	10	58.8	137	4/18	1	55t	0	104.3	
12/3		TB	9	6	66.7	48	0/0	0	13	1	40.3	13	7	53.8	36	2/7	0	14	0	59.5	
12/10	at	Cle	13	8	61.5	80	1/9	1	30t	0	104.6	33	27	81.8	185	0/0	2	25t	0	110.2	
12/17	at	Car				(	Did Not P	lay)							(	Did Not Play	()				
12/23		Min	16	10	62.5	49	0/0	0	10	1	40.9	24	7	29.2	81	1/4	0	19	1	23.8	
12/31	at	Det																			
SEAS	ON		116	72	62.1	665	9/73	4	54t	5	71.2	176	106	60.2	999	16/84	4	55t	5	71.7	

<b>RECEI</b>	VIN	<u>3</u> R.	Cob	b								: D.	Ada	ms								J.	Nels	on							
		Fir	st H	alf			Se	con	d Hal	f/OT		Fi	rst l	lalf			Se	con	ıd Ha	If/OT		Fi	rst H	alf			Se	ecor	id Ha	alf/O1	Г
		No	Yds	Avq	Lq	TD	No	Yds	Avq	Lq	TD	: No	Yds	Avq	Lg	TD	No	Yds	Avq	Lq	TD	: <u>No</u>	Yds	Avq	Lg	TD	No	Yds	Avq	Lq	TD
9/10	Sea	5	56	11.2	29	0	4	29	7.3	10	0	: 3	47	15.7	21	0	0	0			0	: 3	24	8.0	13	0	4	55	13.8	32t	1
9/17 at	Atl	2	22	11.0	17	0	4	38	9.5	18	0	: 3	18	6.0	9	0	5	81	16.2	33t	1	: 0	0			0	0	0			0
9/24	Cin				(	Inactiv	/e)					: 2	51	25.5	41	0	1	9	9.0	9	0	: 1	9	9.0	9	0	5	43	8.6	23	2
9/28	Chi	3	18	6.0	12`	1	´1	26	26.0	26	0	: 1	5	5.0	5t	1	1	8	8.0	8	0	: 1	58	58.0	58	0	3	17	5.7	8t	2
10/8 at	Dal	4	29	7.3	13	0	0	0			0	: 4	29	7.3	10	1	3	37	12.3	14	1	: 0	0			0	2	24	12.0	14	1
10/15 at	Min	0	0			0	3	28	9.3	14	0	: 1	14	14.0	14t	1	4	40	10.0	19	0	: 3	36	12.0	26	0	3	24	8.0	11	0
10/22	NO	1	14	14.0	14	0	1	1	1.0	1	0	: 0	0			0	2	12	6.0	8	0	: 0	0			0	1	13	13.0	13	0
11/6	Det	1	-3	-3.0	-3	0	4	61	15.3	46	0	: 4	29	7.3	9	0	3	24	8.0	9	0	: 3	23	7.7	8	0	1	12	12.0	12	0
11/12 at	Chi	2	46	23.0	38	0	1	6	6.0	6	0	: 1	8	8.0	8	0	4	82	20.5	42	1	: 2	18	9.0	14	0	1	2	2.0	2	0
11/19	Bal	0	0			0	3	34	11.3	18	0	: 4	64	16.0	33	0	4	62	15.5	25	0	: 2	24	12.0	17	0	0	0			0
11/26 at	Pit	2	40	20.0	39t	1	2	18	9.0	12	0	: 2	7	3.5	5	0	3	75	25.0	55t	1	: 1	2	2.0	2	0	2	9	4.5	7	0
12/3	TB	0	0			0	0	0			0	: 3	28	9.3	13	0	1	14	14.0	14	0	: 1	5	5.0	5	0	4	12	3.0	6	0
12/10 at	Cle	5	29	5.8	16	0	3	10	3.3	5	0	: 0	0			0	10	84	8.4	25t	2	: 1	12	12.0	12	0	3	21	7.0	9	0
12/17 at	Car	3	57	19.0	33t	1	4	27	6.8	12	0	: 5	57	11.4	13	1	0	0			0	: 0	0			0	3	28	9.3	17	0
12/23	Min	4	22	5.5	10	0	0	0			0	:		(1	njured	Rese	rve)					: 3	11	3.7	5	0	0	0			0
12/31 at	Det											:			•		,					:									
SEASON		32	330	10.3	39t	3	30	278	9.3	46	0	: 33	357	10.8	41	4	41	528	12.9	55t	6	21	222	10.6	58	0	32 2	260	8.1	32t	6

RECE	VINC	<u>а</u> м.	Ben	nett								L.	Ken	drick	s							т.	Mor	itgon	nery						
		Fir	st H	alf			Se	con	d Hal	f/OT		: Fi	irst	Half			Se	cor	nd Ha	If/OT		: Fi	rst l	lalf			Se	con	d Ha	If/O1	Γ
		No	<u>Yds</u>	Avg	Lg	TD	No	<u>Yds</u>	Avg	Lg	TD	: <u>No</u>	Yd	s Avg	<u>Lg</u>	TD	No	Yds	Avg	Lg	TD	: <u>No</u>	Yds	Avg	<u>Lg</u>	TD	No Y	Yds	Avg	Lg	<u>TD</u>
9/10	Sea	1	12	12.0	12	0	2	31	15.5	26	0	: 1	9	9.0	9	0	1	9	9.0	9	0	: 1	5	5.0	5	0	3	34 1	11.3	20	0
9/17 at	Atl	0	0			0	5	47	9.4	18	0	: 0	0			0	0	0			0	: 2	21	10.5	23	0	4	54 1	13.5	23	1
9/24	Cin	1	1	1.0	1	0	2	11	5.5	6	0	: 1	1	1.0	1t	1	1	51	51.0	51	0	: 3	1	0.3	4	0	5	14	2.8	5	0
9/28	Chi	2	30	15.0	26	0	4	9	2.3	7	0	; 0	0			0	1	0	0.0	0	0	: 0	0			0	0	0			0
10/8 at	Dal	0	0			0	3	53	17.7	33	0	: 1	24	24.0	24	0	0	0			0	:			(I	nactiv	e)				
10/15 at	Min	1	8	8.0	8	0	1	14	14.0	14	0	: 0	0			0	0	0			0	: 1	3	3.0	3	0	0	0			0
10/22	NO	1	12	12.0	12	0	1	5	5.0	5	0	: 0	0			0	0	0			0	: 1	9	9.0	9	0	0	0			0
11/6	Det				(1	Inactiv	re)					: 0	0			0	2	32	16.0	21	0	: 1	18	18.0	18	0	0	0			0
11/12 at	Chi			1)	Not W	ith Te	am)					: 0	0			0	1	9	9.0	9	0	: 2	14	7.0	7	0	0	0			0
11/19	Bal			1)	Not W	ith Te	am)					: 0	0			0	1	5	5.0	5	0	:			(1	nactiv	e)				
11/26 at	Pit			1)	Not W	ith Te	am)					: 0	0			0	0	0			0	:			(I	nactiv	e)				
12/3	TB					ith Te						: 1	11	11.0	11	0	0	0			0	:			Injured						
12/10 at	Cle			1)	Not W	ith Te	am)					: 0	0			0	2	11	5.5	6	0	:			Injured						
12/17 at	Car			1)	Not W	ith Te	am)					: 0	0			0	1	5	5.0	5	0	:		(	Injured	Rese	rve)				
12/23	Min			1)	Not W	ith Te	am)					: 2	12	6.0	8	0	2	24	12.0	19	0	:		(	Injured	Rese	rve)				
12/31 at	Det											:										:									
SEASON		6	63	10.5	26	0	18	170	9.4	33	0	. 6	57	9.5	24	1	12	146	12.2	51	0	11	71	6.5	23	0	12 1	02	8.5	23	1

RECEI	VINC	<u>3</u> R.	Rod	gers								G.	Allis	on								Α.	Ripk	ows	ki						
		Fir	st H	alf			Se	con	d Hal	f/OT		Fi	rst F	lalf			Se	con	d Ha	lf/OT		: Fi	rst H	lalf			Se	eco	nd Ha	If/OT	Γ
		No	Yds	Avq	Lq	TD	No	Yds	Avq	Lq	TD	: <u>No</u>	Yds	Avq	Lq	TD	No	Yds	Avq	Lq	TD	: <u>No</u>	Yds	Avq	Lq	TD	No	Yds	Avq	Lg	TD
9/10	Sea	0	0			0	0	0			0	:		(F	Reserve	Sus/	pende	ed)	_	_		: 0	0			0	0	0			0
9/17 at	Atl	1	14	14.0	14	0	1	8	8.0	8	0	: 1	8	8.0	8	0	2	16	8.0	13	0	: 1	2	2.0	2	0	0	0			0
9/24	Cin	0	0			0	0	0			0	: 1	10	10.0	10	0	5	112	22.4	72	0	: 0	0			0	0	0			0
9/28	Chi	0	0			0	0	0			0	: 0	0			0	0	0			0	: 1	6	6.0	6	0	0	0			0
10/8 at	Dal	1	16	16.0	16	0	0	0			0	: 0	0			0	0	0			0	: 0	0			0	0	0			0
10/15 at	Min	0	0			0	0	0			0	: 0	0			0	1	7	7.0	7	0	: 0	0			0	1	0	0.0	0	0
10/22	NO	0	0			0	0	0			0	: 1	14	14.0	14	0	0	0			0	: 0	0			0	0	0			0
11/6	Det	0	0			0	1	5	5.0	5	0	: 0	0			0	0	0			0	: 1	9	9.0	9	0	0	0			0
11/12 at	Chi	0	0			0	1	8	8.0	8	0	: 0	0			0	0	0			0	: 0	0			0	1	12	12.0	12	0
11/19	Bal	0	0			0	1	3	3.0	3	0	: 0	0			0	0	0			0	: 1	6	6.0	6	0	0	0			0
11/26 at	Pit	0	0			0	1	25	25.0	25	0	: 0	0			0	0	0			0	: 0	0			0	0	0			0
12/3	TB	1	4	4.0	4	0	0	0			0	: 0	0			0	0	0			0	: 0	0			0	0	0			0
12/10 at	Cle	0	0			0	0	0			0	: 0	0			0	4	29	7.3	9	0	: 0	0			0	0	0			0
12/17 at	Car	1	9	9.0	9	0	3	68	22.7	36	1	: 1	5	5.0	5	0	4	28	7.0	10	0	: 0	0			0	0	0			0
12/23	Min	0	0			0	0	0			0	. 0	0			0	1	9	9.0	9	0	: 1	4	4.0	4	0	0	0			0
12/31 at	Det											:										:									
SEASON		4	43	10.8	16	0	8	117	14.6	36	1	: 4	37	9.3	14	0	17	201	11.8	72	0	<u>.</u> 5	27	5.4	9	0	2	12	6.0	12	0

RECEIVING J.Williams	T.Davis	A.Jones	
First Half	Second Half/OT First Half	Second Half/OT First Half	Second Half/OT
<u>No Yds Avg Lg TD</u>	No Yds Avg Lg TD No Yds Avg L	Lg TD No Yds Avg Lg TD : No Yds Avg Lg TD	
9/10 Sea 0 0 0	0 0 0 0 0		Inactive)
9/17 at Atl 0 0 0	1 5 5.0 5 0 : 0 0	0 1 9 9.0 9 0:0 0 0	0 0 0
9/24 Cin 0 0 0	0 0 0 : 0 0	0 0 0 0 0 0 0 0	0 0 0
9/28 Chi 1 2 2.0 2 0	0 0 0:0 0	0 0 0 0:0 0 0	0 0 0
10/8 at Dal 0 0 0	0 0 0 : 0 0	0 0 0 0 1 9 9.0 9 0	0 0 0
10/15 at Min 0 0 0	0 0 0 : 0 0	0 0 0 0 0 0 0 0	1 1 1.0 1 0
10/22 NO 0 0 0	0 0 0 : 0 0	0 0 0 0 3 7 2.3 4 0	0 0 0
11/6 Det 0 0 0	2 31 15.5 18 0 1 5 5.0	5 0 0 0 0 2 -1 -0.5 2 0	0 0 0
11/12 at Chi 0 0 0	1 7 7.0 7 0 : 0 0	0 0 0 0 : 1 0 0.0 0 0	0 0 0
11/19 Bal 2 21 10.5 16 0	2 17 8.5 14 0 0 0	0 0 0 0 i	Inactive)
11/26 at Pit 2 59 29.5 54t 1	2 10 5.0 7 0:0 0	0 0 0 0 : (Ir	Inactive)
12/3 TB 0 0 0	2 10 5.0 12 0 0 0	0 0 0 0 0 0 0	0 0 0
12/10 at Cle 2 39 19.5 30t 1	5 30 6.0 9 0 : 0 0	0 0 0 0:0 0 0	0 0 0
12/17 at Car 0 0 0	0 0 0 : 0 0	0 0 0 0 0 0 0	1 6 6.0 6 0
12/23 Min 0 0 0	0 0 0:0 0	0 0 0 0:0 0 0	0 0 0
12/31 at Det	:	:	
SEASON 7 121 17.3 54t 2	15 110 7.3 18 0 1 5 5.0	5 0 1 9 9.0 9 0 7 15 2.1 9 0	2 7 3.5 6 0

			M.A	ldan	ns			: K.I	Brice	Э		:	A.E	Broo	oks		:	M.E	Buri	nett		:	K.C	lark			:	H.C	lint	on-Dix	(	
9/10		Sea	<u>UT</u>	<u>A</u> ,,,	Sk nactive)		<u>PD</u>	<u>UŢ</u>	<u>A</u>	<u>Sk</u> 0-0	<u>Int</u> 0	PD:	<u>UT</u>	A	<u>Sk</u> 0-0	<u>Int</u> 0	<u>PD</u>	<u>UT</u>	A	<u>Sk</u> 0-0	<u>Int</u> 0	PD :	<u>UT</u>	<u><b>A</b></u> 3	<u>Sk</u> 0-0	Int	PD:	<u>UT</u>	<u><b>A</b></u>	<u>Sk</u> 0-0	<u>Int</u>	PD <sub>1</sub>
				,	,			: 4	0		-	١:	U	υ,		-	٠:	4	2		0	٠,٠		4		0	:	7	4		0	0
9/17	at	Atl	_	(11	nactive)		•	: 4	U	0-0	0	0:	_	(	Inactive	) _	. :	4	U	0-0	U	1 :		ı	0-0	U	U:	0	ı	0-0	U	U
9/24		Cin	U	U	0-0	0	U	:	(1	Inactive)		:	2	U	1-/	U	0 :	2	1	0-0	U	0	3	3	0-0	U	0 :	3	U	0-0	U	U
9/28		Chi		(lı	nactive)	)		: 3	1	0-0	1	1:	1	0	0-0	0	0 :	9	1	0-0	0	0 :	: 1	2	0-0	0	0:	8	0	0-0	1	1
10/8	at	Dal		(1)	nactive)	)		: 2	0	0-0	0	1:	- 1	1	0-0	0	0 :	5	1	0-0	0	- 1 :	2	2	0-0	0	0:	4	1	0-0	0	0
10/15	at	Min		(lı	nactive)	)		: 3	1	0-0	0	1:		(	Inactive	)	:		(	Inactive)			5	5	0-0	0	0:	4	0	0-0	0	2
10/22		NO		,	nactive)			: 7	1	0-0	0	0:		,	Inactive	,	:		,	Inactive)		:	2	6	0-0	0	0:	5	3	0-0	0	1
11/6		Det	0	0	0-0	0	0	:	(Init	ired Res	erve)			,	Inactive	,	:	5	0`	0-0	0	0	2	3	0-0	0	0:	3	1	0-0	0	0
11/12	at	Chi	Ō	2	0-0	Ō	Ō	:		ired Res		:	0	o`	0-0	o (	1:	-	(	Inactive)			1	2	0-0	Ō	0:	3	Ó	0-0	Ō	Ō
11/19		Bal	•	-(1)	nactive)	١	Ū	:		ired Res		:	2	1	0.5-3	ñ	'n		,	Inactive)			,	1	0-0	ñ	n:	5	ñ	0-0	1	2
11/26	at	Pit	Λ	1 '''	0-0	'n	Λ	:		ired Res		:	1	'n	0-0	n	1	7	1	0-0	Λ	n	-	. //	nactive	١ .	•	1	2	0-0	'n	n
12/3	aı		U	, I		, 0	U	:				:	1	0	0-0	0	΄:	,	1	0-0	0	4 :				, ,	٥:	6	6	0-0	0	0
		TB		(11	nactive)		_	:		ired Res		:	Ū	U		U	Ŭ:	5	2		U	_	3	4 1	.5-9.5	U	Ŭ:	b	b		U	U
12/10	at	Cle	1	U	0-0	0	0	:	, ,	ired Res	,	:	1	U	0-0	U	0 :	4	U	0-0	U	1 :	3	1	0-0	U	0:	1	U	0-0	- 1	1
12/17	at	Car		(lı	nactive)	)		:	(Inju	ired Res	erve)	:	4	1	0-0	0	0 :	5	0	0-0	0	0 :	7	2	1-6	0	0 :	4	1	0-0	0	0
12/23		Min	0	0	0-0	0	0	:	(Inju	ired Res	erve)	:	- 1	1	0-0	0	0 :	2	1	0-0	0	0 :	2	3	2-11	0	0:	4	0	0-0	0	1
12/31	at	Det						:				:					:										:					
SEAS	ON		1	3	0-0	0	0	: 21	3	0-0	1	4:	13	4	1.5-10	0	2	51	9	0-0	0	7	36	38 4	.5-26.5	0	1	69	15	0-0	3	9
CARE	ER		1	3	0-0	0	0	32	3	0-0	1	5 :	358	152	55-348	5 3	32	552	162	7.5-67	9	69	48	56 4	.5-26.5	0	3 :	311	69	4.5-17	11	33

			M.E	Dani	els			: 0	Q.D	ial		:	M.E	var	ıs		:	K.F	ack	rell			L.	Gun	ter				J.H	awki	ns		
			UT	Α	Sk	Int	PD	: u	Т	A Sk	Int	PD:	UT	Α	Sk	<u>Int</u>	PD:	<u>UT</u>	Α	<u>Sk</u> 0-0	Int	PD	UT	. /	١		Int	PD	UT	Α	Sk	Int I	PD
9/10		Sea		<u><b>A</b></u> 2	1.5-12	0	0	; -		A Sk (Inactive)	_	_:	0	<u>A</u>	0-0	0	0:	0	0	0-0	0	0	0	. <u>F</u>	Ō	0-0	0	0:	_	_(lı	nactive)		_
9/17	at	Atl	0	0	0-0	0	0	:	3	0 0-0	0	0 :	0	0	0-0	0	0 :	0	1	0-0	0	0		(Not )	With	Team	1)		0	0	0-0	0	0
9/24		Cin		(1	nactive)	)		:	1	2 0-0	0	0:	5	0	0-0	0	0 :	0	2	0-0	0	0	:	(Not )	With	Team	1)	:	0	0	0-0	0	0
9/28		Chi		(1	nactive)	)		:	4	1 0-0	0	0:	0	0	0-0	0	0 :	1	0	0-0	0	0		(Not )	With	Team	1)		5	2	0-0	0	3
10/8	at	Dal	3	3	0-0	0	0	:	0	1 0-0	0	0:	0	0	0-0	0	0 :	0	0	0-0	0	0		(Not )	With	Team	1)		2	0	0-0	0	1
10/15	at	Min	2	4	0-0	0	0	:	0	3 0-0	0	0:	1	0	0-0	0	0 :	1	0	0-0	0	0		(Not	With	Team	ı)		8	1	0-0	0	0
10/22		NO	3	0	0-0	0	0	:	2	1 0-0	0	0 :	1	1	0-0	0	0 :	2	1	0-0	0	0		(Not \	With	Team	ı)	:	0	0	0-0	0	0
11/6		Det	2	3	0-0	0	0	:		(Inactive)		:	2	0	0-0	0	0 :	2	0	0-0	0	0		(Not \	With	Team	ı)		1	0	0-0	0	0
11/12	at	Chi	5	0	1-6	0	0	:		(Inactive)		:	1	0	0-0	0	1 :	1	1	0-0	0	0		(Not )	With	Team	ı)	:	0	0	0-0	0	0
11/19		Bal	1	4	0-0	0	0	:	2	2 0-0	0	0:	2	0	0-0	0	0 :	5	2	1-8	0	0		(Not \	With	Team	ı)		0	0	0-0	0	0
11/26	at	Pit	8	1	1-10	0	0	:	1	3 0-0	0	0:	0	0	0-0	0	0 :	2	0	0-0	0	0		(Not \	With	Team	ı)		3	1	0-0	0	0
12/3		TB	3	5	0.5-4	0	0	:	1	2 0-0	0	0:	0	0	0-0	0	0:	2	1	0-0	0	0	:	(Not )	With	Team	ı)	:	3	0	0-0	0	2
12/10	at	Cle	4	3	0-0	0	0	:	0	0 0-0	0	0:	0	0	0-0	0	0 :	2	1	1-0	0	0		(Not )	With	Team	ı)		2	0	0-0	0	0
12/17	at	Car	1	3	0-0	0	0	:	1	0 0-0	0	0:	1	0	0-0	0	0 :	0	0	0-0	0	0		Not ۱()	With	Team	ı)	;	4	4	0-0	0	1
12/23		Min	0	0	0-0	0	0	:	1	0 0-0	0	0:	0	0	0-0	0	0 :	3	0	1-4	0	0		(Not )	With	Team	ı)		2	3	0-0	0	0
12/31	at	Det						:				:					:										,	:					
SEAS	ON		39	28	4-32	0	0	: 1	6	15 0-0	0	0	13	1	0-0	0	1	21	9	3-12	0	0	(	) (	)	0-0	0	0	30	11	0-0	0	7
CARE	ER		183	119	26-194.	5 1	4	12	20	82 4.5-21.5	0	4:	13	1	0-0	0	1 :	30	9	5-27	0	1	49	9 9	)	0-0	0	15	30	11	0-0	0	8

			D.H	lous	е			: R.	Jean	Franc	cois	:	J.Jo	one	s		:	K.k	(ing			:	D.L	owr	y		:	B.M	lartir	nez		
0/10		Caa	<u>UT</u>	A	<u>Sk</u> 0-0	<u>Int</u>	PD	UŢ	A	<u>Sk</u> 0-0		PD:	<u>UT</u>	<u>A</u>	<u>Sk</u> 0-0	<u>Int</u>	PD:	<u>UT</u>	A	<u>Sk</u> 0-0	Int 1	PD:	<u>UT</u>	A	Sk	<u>Int</u>	PD:	<u>UT</u>	A	<u>Sk</u>	<u>Int</u> 0	PD 0
9/10		Sea	ı	ı		U	U	: "	Ü		0	0:	U	U		U	Ü:	U	- 1		U	١:	U	U	0-0	U	0:	3	2	0-0	U	U
9/17	at	Atl	3	0	0-0	0	0	:	(Not	With Te	eam)	:	2	1	0-0	0	0 :	2	1	0-0	0	2:	0	3	0-0	0	0:	5	0	1-8	0	0
9/24		Cin		(lı	nactive)			: 0	0	0-0	0	0:	10	1	2-14	0	0 :	6	1	0-0	0	0 :	2	0	0-0	0	1 :	6	6	0-0	0	0
9/28		Chi		(lı	nactive)			: 0	1	0-0	0	0:	5	0	0-0	0	0 :	2	0	0-0	0	0 :	0	1	0-0	0	0:	5	3	0-0	0	0
10/8	at	Dal	2	2	0-0	0	1	: 0	1	0-0	0	0:	3	0	0-0	0	0 :	2	0	0-0	0	0:	1	1	0-0	0	0:	10	3	0-0	0	1
10/15	at	Min		(lı	nactive)			: 1	0	0-0	0	0:	1	0	0-0	0	1 :		(1	nactive)		:	1	1	0-0	0	0:	12	2	0-0	0	3
10/22		NO	7	1	0-0	1	2	: 0	0	0-0	0	0:	4	0	0-0	0	0 :	2	4	0-0	0	0 :	1	0	0-0	0	0 :	13	2	0-0	0	0
11/6		Det	9	0	0-0	0	0	:	(Not	With Te	eam)	:	8	0	0-0	0	0 :	3	1	0-0	0	2 :	2	0	0.5-4	0	0:	8	4	0-0	0	0
11/12	at	Chi	8	1	1-8	0	1	:	(Not	With Te	eam)	:	5	0	0-0	0	0 :	2	0	0-0	0	2 :	0	1	0-0	0	0:	2	1	0-0	0	1
11/19		Bal	2	1	0-0	0	0	:	(Not	With Te	eam)	:	8	0	0-0	0	1		(1	nactive)		:	3	0	0.5-3	0	0:	4	5	0-0	0	0
11/26	at	Pit	2	0	0-0	0	2	:	(Not	With Te	eam)	:	3	1	0-0	0	0 :	4	0	0-0	0	1 :	0	2	0-0	0	0:	10	7	0-0	1	2
12/3		TB	4	1	0-0	0	1	:		With Te		:	3	2	0-0	0	0 :		(1	nactive)		:	4	0	1-14	0	0:	6	4	0-0	0	1
12/10	at	Cle	2	0	0-0	0	0	:	(Not	With Te	eam)	:	1	0	0-0	1	3 :	(		d Reser	ve)	:	3	1	0-0	0	0:	4	3	0-0	0	0
12/17	at	Car		(1)	nactive)			:		With Te		:	3	2	0-0	0	0 :			d Reser		:	1	1	0-0	0	1:	7	2	0-0	0	1
12/23		Min	1	0	0-0	0	1	:		With Te		:	5	1	0-0	Ō	0 :			d Reser		:	2	0	0-0	Ō	1:	6	5	0-0	Ō	0
12/31	at	Det	•		- 0	•	·	:	,			:	·	•	- 0	•		(	, 0		/		_	Ū	3 0	ŭ				- 0	•	-
SEAS	ON		41	7	1-8	1	8	: 1	2	0-0	0	0:	61	8	2-14	1	5 :	23	8	0-0	0	8	20	11	2-21	0	3:	101	49	1-8	1	9
CARE	ER		163	36	3-17	7	68	129	110	12-74.5	5 0	9:	61	8	2-14	1	5 :	23	8	0-0	0	8	28	17	4-40	0	4 :	147	65	2-13	2	14

			C.N	/latt	hews			: C	Odo	om		:	N.P	err	У		:	L.F	Pipk	ins			D.R	anda	all		:	Q.R	ollir	าร		
		_	UT	A	Sk	<u>Int</u>	PD	: <u>U</u>	<u> </u>			<u>PD</u> :	UT	Α	Sk	<u>Int</u>	PD:	<u>UT</u>	Α		Int !	<u>PD</u>	<u>UT</u>	<u><b>A</b></u>	Sk	<u>Int</u>	PD:	UT	A	Sk		PD
9/10		Sea	2	0	0-0	0	0	: '	) (	0-0	0	0:	3	4		0	1 :			(Inactive)			: 7	0	0-0	0	1:	6	3	0-0	0	1
9/17	at	Atl	5	0	1.5-15.5	0	0	:	(D	id Not Play	/)	:	3	1	0-0	0	0 :			(Inactive)			: 2	1	0-0	0	0:	3	0	0-0	0	0
9/24		Cin	3	0	0-0	0	0	:	1 1	0-0	0	0 :		(	Inactive)	)	:	0	0	0-0	0	0	: 4	1	0-0	0	0 :	0	0	0-0	0	0
9/28		Chi	3	0	1-13	0	0	:	) (	0-0	0	0:	3	1	0-0	0	0 :			(Inactive)			5	0	0-0	0	0:	0	0	0-0	0	0
10/8	at	Dal	5	1	0-0	0	1	:		(Inactive)		:	2	1	1-6	0	0 :			(Inactive)			1	2	0-0	1	2:	4	1	0-0	0	0
10/15	at	Min	2	0	0-0	0	0	: 1	) (	0-0	0	0:	1	2	0-0	0	0 :	4	4	0-0	0	0	: 4	1	0-0	1	1:	0	1	0-0	0	1
10/22		NO	3	3	0-0	0	0	: '	1 2	0-0	0	0 :	2	1	1-7	0	0 :	0	0	0-0	0	0	2	0	0-0	1	1 :		(1	njured l	Reserv	/e)
11/6		Det	1	3	0-0	0	0	:	1 2	0-0	0	0:	3	0	0.5-4	0	0 :	0	0	0-0	0	0	: 4	0	0-0	0	1:		l)	njured I	Reserv	/e)
11/12	at	Chi	1	3	0-0	0	1	:		(Inactive)		:	6	0	3-15	0	0 :	0	0	0-0	0	0	3	0	0-0	0	0:		(Ì	njured I	Reserv	∕e)
11/19		Bal	1	0	1-8	0	0	:		(Inactive)			0	1	0-0	0	0 :	0	0	0-0	0	0	2	2	0-0	0	0:		(l	njured I	Reserv	√e)
11/26	at	Pit		(lı	nactive)			:	(D	id Not Pláv	/)	:	0	2	0-0	0	0 :	0	0	0-0	0	0	: 5	2	0-0	1	3:		(Ì	njured I	Reserv	∕e)
12/3		TB	2	à	3-11.5	0	0	:	,	(Inactive)	,	:	5	3	0-0	0	0 :	0	0	0-0	0	0	: 3	1	0-0	0	1:		(l	njured I	Reserv	√e)
12/10	at	Cle	2	2	1-5	0	0	:		(Inactive)		:		(	Inactive	)		0	0	0-0	0	0	. 2	1	0-0	0	2:			njured I		
12/17	at	Car	2	4	0-0	0	1	:		(Inactive)		:	0	0`	0-0	0	0 :	1	0	0-0	0	0	4	1	0-0	Ō	1:			njured l		
12/23		Min		(lı	nactive)			:	1 0	0-0	0	0:		(	Inactive'	١	•	1	1	0-0	0	0	:	. (1	nactive	:)	•			njured l		
12/31	at	Det		(	,			:			٠	:		(		'	:			0 0	•	Ū		(.		',			(.	,		, ,
SEAS			32	19	7.5-53	0	3	: '	1 5	0-0	0	0:	28	16	7-43	0	1:	5	5	0-0	0	0	: 48	12	0-0	4	13	13	5	0-0	0	2
CARE	ER		381	167	80-496	6	41	: '	1 5	0-0	0	0:	155	79	30.5-21	9 1	9 :	5	5	0-0	0	0	130	26	0-0	10	38 :	73	21	1-11	3	13

			J.F	lyan			:	J.T	hon	nas		:	V.B	ieg	jel		:	J.W	hite	ehead		:
			UT	Α	Sk	<u>Int</u>	PD :	UT	Α	Sk	<u>Int</u>	<u>PD</u> :	UT	<u>A</u>	Sk	<u>Int</u>	<u>PD</u> :	UT	Α	Sk		<u>PD</u> :
9/10		Sea	1	1	0-0	0	0	0	0	0-0	0	0:			Reserve		:			Practice		
-,	at	Atl	5	0	0-0	0	0	2	0	0.5-5.5	0	0:			Reserve		:			Practice		
9/24		Cin		(Ir	nactive)			0	0	0-0	0	0:		(	Reserve	/PUP)	:		(F	Practice	Squa	d) :
9/28		Chi	2	3	0-0	0	1 :	0	0	0-0	0	1:		(	Reserve	/PUP)	:		(F	Practice	Squa	d) :
10/8 a	at	Dal	7	2	0-0	0	0		(	Inactive)		:		(	Reserve	/PUP)	:		(F	Practice	Squa	: (b
10/15 a	at	Min	5	4	0-0	0	0 :		(	Inactive)		:		(	Reserve	/PUP)	:		(F	Practice	Squa	d) :
10/22		NO	1	1	0-0	0	0		į	Inactive)		:		(	Reserve	/PUP)	:	0	0	0-0	0	0 :
11/6		Det	2	0	0-0	0	0		(	Inactive)		:	1	2	0-0	0	0 :	0	0	0-0	0	0 :
11/12 a	at	Chi	4	1	0-0	0	0	0	0	0-0	0	0:	0	1	0-0	0	0 :	1	0	0-0	0	0 :
11/19		Bal	8	0	0-0	0	0	0	0	0-0	0	0:	2	1	0-0	0	0 :	0	1	0-0	0	0 :
11/26 a	at	Pit	5	2	0-0	0	0	0	0	0-0	0	0:	1	0	0-0	0	0	0	0	0-0	0	0 :
12/3		TB	9	1	1-1	0	0	1	0	0-0	0	0:	0	0	0-0	0	0 :	1	1	0-0	0	0:
12/10 a	at	Cle	4	2	0-0	0	0	0	0	0-0	0	0:	2	0	0-0	0	0	1	0	0-0	0	0 :
12/17 a	at	Car	0	0	0-0	0	0	6	5	0-0	0	0:	1	0	0-0	0	0 :	0	1	0-0	0	0:
12/23		Min	10	1	0-0	0	0	0	0	0-0	0	0:	0	0	0-0	0	0	0	0	0-0	0	1:
12/31 a	at	Det										:										:
SEASON	N		63	18	1-1	0	1	9	5	0.5-5.5	0	1	7	4	0-0	0	0	3	3	0-0	0	1 :
CAREER	R	1	153	59	1-1	0	4	87	28	1.5-7.5	1	1	7	4	0-0	0	0	3	3	0-0	0	1 :

### **DEFENSIVE FUMBLE STATISTICS**

FORCED FUMBLES (10)
K.Clark - (2) at Minnesota, Oct. 15 (J.McKinnon); vs. Tampa Bay, Dec. 3 (J.Winston)

M.Daniels - (1) vs. Seattle, Sept. 10 (R.Wilson) C.Matthews - (1) vs. Chicago, Sept. 28 (M.Glennon) N.Perry - (1) at Dallas, Oct. 8 (D.Prescott) J.Hawkins - (1) at Minnesota, Oct. 15 (A.Thielen)

J.Ryan - (1) vs. Detroit, Nov. 6 (A.Abdullah) B.Martinez - (1) vs. Detroit, Nov. 6 (A.Abdullah) M.Evans - (1) at Chicago, Nov. 12 (B.Cunningham) M.Burnett - (1) at Pittsburgh, Nov. 26 (L.Bell)

### **FUMBLE RECOVERIES (9)**

B.Martinez - (2) vs. Chicago, Sept. 28 (M.Glennon); at Pittsburgh, Nov. 26 (L.Bell)

K.Fackrell - (1) vs. Seattle, Sept. 10 (R.Wilson) J.Ryan - (1) vs. Chicago, Sept. 28 (M.Glennon) N.Perry - (1) at Dallas, Oct. 8 (J.Witten) Q.Rollins - (1) at Dallas, Oct. 8 (T.Frederick) C.Matthews - (1) at Minnesota, Oct. 15 (J.McKinnon) D.Randall - (1) vs. Detroit, Nov. 6 (A.Abdullah) D.Lowry - (1) vs. Tampa Bay, Dec. 3 (J.Winston)

### **QUARTERBACK SACKS (35-234)**

```
M. Daniels 1.5-12, N. Perry 1.5-11.
9/10
                       Seattle:
                                  (3-23)
9/17
                       Atlanta:
                                  (3-29)
                                             C.Matthews 1.5-15.5, B.Martinez 1-8, J.Thomas 0.5-5.5.
9/24
                    Cincinnati:
                                 (3-21)
                                             J.Jones 2-14, A.Brooks 1-7.
                                 (1-13)
9/28
                     Chicago:
                                             C.Matthews 1-13.
                                             N.Perry 1-6.
10/8
        at
                       Dallas:
                                   (1-6)
10/15
        at
                   Minnesota:
                                   (0-0)
                                             None.
10/22
                 New Orleans:
                                   (1-7)
                                             N.Perry 1-7.
                                             D.Lowry 0.5-4, N.Perry 0.5-4.
                       Detroit:
                                   (1-8)
11/6
11/12
                                  (5-29)
                                             N.Perry 3-15, M.Daniels 1-6, D.House 1-8.
                     Chicago:
        at
                                  (3-22)
                                             K.Fackrell 1-8, C.Matthews 1-8, A.Brooks 0.5-3, D.Lowry 0.5-3.
11/19
                    Baltimore:
11/26
                   Pittsburgh:
                                  (1-10)
                                             M.Daniels 1-10.
                   Tampa Bay:
                                  (7-40)
                                             C.Matthews 3-11.5, K.Clark 1.5-9.5, D.Lowry 1-14, J.Ryan 1-1, M.Daniels 0.5-4.
12/3
12/10
                    Cleveland:
                                   (2-5)
                                             K.Fackrell 1-0, C.Matthews 1-5.
        at
12/17
                     Carolina:
                                   (1-6)
                                             K.Clark 1-6.
        at
                                 (3-15)
12/23
                   Minnesota:
                                             K.Clark 2-11, K.Fackrell 1-4.
12/31
                       Detroit:
```

<u>SEASON TOTALS</u>: (35-234): C.Matthews 7.5-53, N.Perry 7-43, K.Clark 4.5-26.5, M.Daniels 4-32, K.Fackrell 3-12, J.Jones 2-14, D.Lowry 2-21, A.Brooks 1.5-10, D.House 1-8, B.Martinez 1-8, J.Ryan 1-1, J.Thomas 0.5-5.5.

### **QUARTERBACK HITS (90)**

```
N.Perry 4, M.Daniels 2, K.Clark 1, K.Fackrell 1.
N.Perry 3, K.Fackrell 1, C.Matthews 1.
9/10
                           Seattle:
                                           (8)
(5)
9/17
                           Atlanta:
         at
9/24
                                           (4)
                       Cincinnati:
                                                    A.Brooks 2, K.Fackrell 2.
                                           (7)
(5)
9/28
                         Chicago:
                                                    C.Matthews 2, M.Burnett 1, K.Clark 1, D.Lowry 1, N.Perry 1, J.Ryan 1.
                                                    B.Martinez 2, K.Brice 1, N.Perry 1, Q.Rollins 1.
M.Daniels 4, J.Jones 2, D.Lowry 2, C.Matthews 2, K.Clark 1, Q.Rollins 1.
10/8
         at
                           Dallas:
10/15
                      Minnesota:
                                          (12)
         at
                                                    K.Clark 2, M.Daniels 1, D.Lowry 1.
                                           (4)
(4)
10/22
                    New Orleans:
11/6
                           Detroit:
                                                    M.Daniels 1, K.Fackrell 1, C.Matthews 1, C.Odom 1.
11/12
                                           (5)
                                                    M.Daniels 2, M.Adams 1, K.Clark 1, C.Matthews 1.
                         Chicago:
                                           (9)
(2)
11/19
                       Baltimore:
                                                    N.Perry 5, D.Lowry 2, K.Clark 1, C.Matthews 1.
11/26
                                                    V.Biegel 1, N.Perry 1.
                      Pittsburgh:
         at
                                                    M.Daniels 3, K.Fackrell 2, A.Brooks 1, K.Clark 1, D.Lowry 1, B.Martinez 1, N.Perry 1, J.Ryan 1.
12/3
                     Tampa Bay:
                                          (11)
                                                    C.Matthews 3, M.Daniels 1.
A.Brooks 2, K.Clark 1, C.Matthews 1
12/10
                       Cleveland:
         at
                                           (4)
12/17
                                           (4)
                         Carolina:
         at
                                                    K.Clark 2, R.Gilbert 2, K.Fackrell 1, D.Lowry 1.
12/23
                      Minnesota:
                                           (6)
12/31
                           Detroit:
```

SEASON TOTALS: (90): N.Perry 16, M.Daniels 14, C.Matthews 12, K.Clark 11, K.Fackrell 8, D.Lowry 8, A.Brooks 5, B.Martinez 3, R.Gilbert 2, J.Jones 2, Q.Rollins 2, J.Ryan 2, M.Adams 1, V.Biegel 1, K.Brice 1, M.Burnett 1, C.Odom 1.

### **PASSES DEFENSED (86)**

```
9/10
                        Seattle:
                                               M.Burnett 3, K.Brice 1, K.Clark 1, H.Clinton-Dix 1, K.King 1, N.Perry 1, D.Randall 1, Q.Rollins 1.
                                     (10)
9/17
                        Atlanta:
                                       (3)
                                               K.King 2. M.Burnett 1.
        at
9/24
                     Cincinnati:
                                               D.Lowry 1
9/28
                      Chicago:
                                       (8)
                                               J.Hawkins 3, K.Brice 1, H.Clinton-Dix 1, Q.Dial 1, J.Ryan 1, J.Thomas 1.
10/8
                         Dallas:
                                       (8)
                                               D.Randall 2, K.Brice 1, M.Burnett 1, J.Hawkins 1, D.House 1, B.Martinez 1, C.Matthews 1.
                                       (9)
(4)
10/15
                    Minnesota:
                                               B.Martinez 3, H.Clinton-Dix 2, K.Brice 1, J.Jones 1, D.Randall 1, Q.Rollins 1.
        at
                                               D.House 2, H.Clinton-Dix 1, D.Randall 1.
10/22
                  New Orleans:
                                               K.King 2, D.Randall 1.
K.King 2, A.Brooks 1, M.Evans 1, D.House 1, B.Martinez 1, C.Matthews 1.
                                       (3)
11/6
                        Detroit:
                                       (7)
(3)
11/12
                       Chicago:
11/19
                                               H.Clinton-Dix 2, J.Jones 1.
                     Baltimore:
11/26
                    Pittsburgh:
                                       (9)
                                               D.Randall 3, D.House 2, B.Martinez 2, A.Brooks 1, K.King 1.
        at
                                               J.Hawkins 2, M.Burnett 1, D.House 1, B.Martinez 1, D.Randall 1.
                   Tampa Bay:
                                       (6)
12/3
                                               J.Jones 3, D.Randall 2, M.Burnett 1, H.Clinton-Dix 1.
12/10
        at
                     Cleveland:
                                       (7)
12/17
                      Carolina:
                                       (4)
                                               J.Hawkins 1, D.Lowry 1, B.Martinez 1, D.Randall 1.
12/23
                    Minnesota:
                                               H.Clinton-Dix 1, D.House 1, D.Lowry 1, J.Whitehead 1.
12/31
                        Detroit:
```

SEASON TOTALS: (86): D.Randall 13, H.Clinton-Dix 9, B.Martinez 9, D.House 8, K.King 8, M.Burnett 7, J.Hawkins 7, J.Jones 5, K.Brice 4, D.Lowry 3, A.Brooks 2, C.Matthews 2, Q.Rollins 2, K.Clark 1, Q.Dial 1, M.Evans 1, N.Perry 1, J.Ryan 1, J.Thomas 1, J.Whitehead 1.

## **INDIVIDUAL STATISTICS, SPECIAL TEAMS**

PUN	<u>ITI</u>	<u>NG</u>	J.V	ogel /						
			No	Yds	Avg	TB	<u>In20</u>	Lg	Bk	Net
9/10		Sea	5	219	43.8	0	1	57	0	42.4
9/17	at	Atl	3	119	39.7	0	1	47	0	39.7
9/24		Cin	6	296	49.3	0	2	61	0	44.2
9/28		Chi	5	238	47.6	0	1	62	0	46.2
10/8	at	Dal	2	97	48.5	0	1	59	0	49.0
10/15	at	Min	6	263	43.8	0	4	56	0	44.7
10/22		NO	5	238	47.6	0	1	60	0	46.2
11/6		Det	3	128	42.7	0	1	48	0	39.7
11/12	at	Chi	4	160	40.0	0	1	53	0	38.0
11/19		Bal	5	202	40.4	0	1	47	0	34.8
11/26	at	Pit	5	241	48.2	0	0	53	0	46.4
12/3		TB	4	181	45.3	0	0	57	0	42.3
12/10	at	Cle	4	191	47.8	1	1	55	0	41.5
12/17	at	Car	2	82	41.0	0	2	50	0	38.5
12/23		Min	6	231	38.5	0	1	51	0	36.7
12/31	at	Det								
SEAS	ON		65	2886	44.4	1	18	62	0	42.0
CARE	ER		65	2886	44.4	1	18	62	0	42.0

											11/12	at	Chi	
11/19		Bal	5	202	40.4	0	1	47	0	34.8	11/19		Bal	0 0
11/26	at	Pit	5	241	48.2	0	0	53	0	46.4	11/26	at	Pit	0
12/3		TB	4	181	45.3	0	0	57	0	42.3	12/3	αι	TB	0
12/10	at	Cle	4	191	47.8	1	1	55	0	41.5	12/3	at	Cle	0
12/17	at	Car	2	82	41.0	0	2	50	0	38.5	12/10	at	Car	0
12/23		Min	6	231	38.5	0	1	51	0	36.7	12/17	aı	Min	1
12/31	at	Det									12/23	at	Det	
SEAS	ON		65	2886	44.4	1	18	62	0	42.0			Det	3
CARE	ER		65	2886	44.4	1	18	62	0	42.0	CARE	_		23
KIC		NG.		2886 Crosb		1	K	62 (icko	ffs	42.0	CARE	ER	IAL K	
		<u>VG</u>	М.	Crosb	y	1	K No.	(icko	ffs TB		CARE	ER	IAL K	23
		NG Sea			y . <u>T</u> <u>P</u> 1	1 5	K		ffs	<u>OB</u>	CARE	ER	IAL K	23
KIC			M.	Crosb PA	y . <u>T</u> <u>P</u> 1		K No. <u>Ret</u>	licko <u>TB</u>	ffs TB Pct	<u>ОВ</u> 0	CARE	ER	IAL K	23
<b>KIC</b> 9/10	KII	Sea	<b>M.</b> 6	Crosb PA 2/	y . <u>T</u> <u>P</u> 1 2 { 2 {	5	No. Ret 4	(icko <u>TB</u> 1	ffs TB Pct 25.0	<u>ОВ</u> 0 0	CARE	ER	IAL K	23

							KICKO		
						No.		TB	
			FG	PAT	<u>Pts</u>	Ret	<u>TB</u>	<u>Pct</u>	OB
9/10		Sea	1/1	2/2	5	4	1	25.0	0
9/17	at	Atl	1/1	2/2	5	2	3	60.0	0
9/24		Cin	2/2	3/3	9	1	5	83.3	0
9/28		Chi	0/0	5/5	5	1	4	80.0	0
10/8	at	Dal	1/1	2/4	5	1	6	85.7	0
10/15	at	Min	1/1	1/1	4	1	2	66.7	0
10/22		NO	1/2	2/2	5	2	2	50.0	0
11/6		Det	1/2	2/2	5	1	1	50.0	0
11/12	at	Chi	3/4	2/2	11	6	0	0.0	0
11/19		Bal	0/0	0/0	0	1	0	0.0	0
11/26	at	Pit	0/1	4/4	4	2	3	60.0	0
12/3		TB	2/2	2/2	8	1	4	80.0	0
12/10	at	Cle	0/0	3/3	3	2	3	60.0	0
12/17	at	Car	1/1	3/3	6	2	2	50.0	0
12/23		Min	0/0	0/0	0	1	0	0.0	0
12/31	at	Det							
SEAS	ON	1	4/18	33/35	75	28	36	56.3	0
CARE	ER	27	6/344	514/523	1342	610	308	33.1	16

**ADDITIONAL KICKOFFS:** 

## ONSIDE KICK RECOVERIES

OWN KICKS (1/1) Success - M.Evans at Car (Dec. 17).

**OPPONENT KICKS (0/0)** 

KICK			J.Ja	nis				T.Davis					
<b>RETURNS</b>			No	Yds	Avg	Lg	TD	<u>No</u>	Yds	Avg	Lg	TD	
9/10		Sea	0	0			0	. 0	0			0	
9/17	at	Atl	0	0			0	: 0	0			0	
9/24		Cin	0	0			0	0	0			0	
9/28		Chi	0	0			0	: 0	0			0	
10/8	at	Dal	1	17	17.0	17	0	: 0	0			0	
10/15	at	Min	1	11	11.0	11	0	2	55	27.5	29	0	
10/22		NO	0	0			0	: 2	52	26.0	27	0	
11/6		Det	0	0			0	7	140	20.0	28	0	
11/12	at	Chi	0	0			0	: 2	51	25.5	34	0	
11/19		Bal	0	0			0	: 2	48	24.0	30	0	
11/26	at	Pit	0	0			0	3	59	19.7	23	0	
12/3		TB	0	0			0	4	121	30.3	33	0	
12/10	at	Cle	0	0			0	3	75	25.0	26	0	
12/17	at	Car	0	0			0	: 0	0			0	
12/23		Min	1	15	15.0	15	0	: 3	70	23.3	34	0	
12/31	at	Det						:					
SEASON			3	43	14.3	17	0	28	671	24.0	34	0	
CAREER			23	568	24.7	17	0	31	735	23.7	34	0	

ADDITIONAL KICKOFF RETURNS: K.Fackrell 1-11.

PUNT	T.Davis										
<u>RETURNS</u>	No	Yds	Avg	FC	Lg	TD	: <u>No</u>	<u>Yds</u>	Avg	FC	Lg TD
9/10 Sea	2	0	0.0	1	Ō	0	:		_		_
9/17 at Atl	0	0		3		0	:				
9/24 Cin	5	70	14.0	1	33	0	:				
9/28 Chi	1	5	5.0	2	5	0	:				
10/8 at Dal	0	0		0		0	:				
10/15 at Min	1	8	8.0	2	8	0	:				
10/22 NO	0	0		1		0	:				
11/6 Det	0	0		0		0	;				
11/12 at Chi	4	42	10.5	0	15	0	:				
11/19 Bal	1	9	9.0	2	9	0	:				
11/26 at Pit	0	0		2		0	:				
12/3 TB	1	2	2.0	3	2	0	:				
12/10 at Cle	2	63	31.5	0	65	0	:				
12/17 at Car	2	15	7.5	0	13	0	:				
12/23 Min	3	29	9.7	3	12	0	:				
12/31 at Det							:				
SEASON	22	243	11.0	20	65	0	:				
CAREER	31	358	11.5	31	65	0	:				
ADDITIONAL PUNT RETURNS: G.Allison 1-9, J.Whitehead 1-0.											

### **SPECIAL TEAMS FUMBLE STATISTICS**

FORCED FUMBLES (0)

**FUMBLE RECOVERIES (1)** 

Q.Rollins - (1) vs. Cincinnati, Sept. 24 (W.Jackson)

### **BLOCKED KICKS**

PACKERS (1)

**BLOCKED PUNTS** 

**BLOCKED FIELD GOALS** 

**BLOCKED PATs** 

K.Clark - (1) vs. New Orleans, Oct. 22 (W.Lutz)

**OPPONENTS (1)** 

A.Robinson - (1) vs. Detroit, Nov. 6 (M.Crosby)

## **DRIVE STATISTICS**

## PACKERS SCORING DRIVES (game-by-game)

Data	Onnonont	Dlave	Yards	Time	Decult	Qtr	Cooring Dlov	Ougstashaak
9/10	Opponent Seattle		6	0:06	Result TD	3	Scoring Play	Quarterback A.Rodgers
9/10	Seattle	1 9	75	4:03	TD	ა 3	T.Montgomery 6 run A.Rodgers 32 pass to J.Nelson	A.Rodgers
		12	53			ა 4		
9/10	Seattle at Atlanta			5:37	<u>FG</u> TD	1	M.Crosby 40 field goal	A.Rodgers
9/17	at Atlanta	11	75 65	6:08	FG		T.Montgomery 1 run	A.Rodgers
9/17	at Atlanta	11	65	4:31		3	M.Crosby 28 field goal	A.Rodgers
9/17	at Atlanta	13	75	6:37	TD	4	A.Rodgers 33 pass to D.Adams	A.Rodgers
9/17	at Atlanta	8	85	3:44	TD	<u>4</u> 1	A.Rodgers 1 pass to T.Montgomery	
9/24	Cincinnati	6	60	1:54	TD		A.Rodgers 1 pass to L.Kendricks	A.Rodgers
9/24	Cincinnati	8	75	5:06	TD	3	A.Rodgers 1 pass to J.Nelson	A.Rodgers
9/24	Cincinnati	8	52	2:58	FG	4	M.Crosby 28 field goal	A.Rodgers
9/24	Cincinnati	12	75	3:29	TD	4	A.Rodgers 3 pass to J.Nelson	A.Rodgers
9/24	Cincinnati	5	70	1:17	FG TR	OT_	M.Crosby 27 field goal	A.Rodgers
9/28	Chicago	10	75	5:11	TD	1	A.Rodgers 5 pass to D.Adams	A.Rodgers
9/28	Chicago	3	3	0:45	TD	1	A.Rodgers 2 pass to R.Cobb	A.Rodgers
9/28	Chicago	2	60	0:40	TD	2	A.Jones 2 run	A.Rodgers
9/28	Chicago	13	63	7:43	TD	3	A.Rodgers 4 pass to J.Nelson	A.Rodgers
9/28	Chicago	6	42	2:51	TD	4	A.Rodgers 8 pass to J.Nelson	A.Rodgers
10/8	at Dallas	8	75	4:23	TD	1	A.Rodgers 10 pass to D.Adams	A.Rodgers
10/8	at Dallas	13	75	5:16	TD	2	A.Jones 7 run	A.Rodgers
10/8	at Dallas	9	71	3:51	FG	3	M.Crosby 22 field goal	A.Rodgers
10/8	at Dallas	14	88	7:43	TD	4	A.Rodgers 10 pass to J.Nelson	A.Rodgers
10/8	at Dallas	9	75	1:02	TD	4	A.Rodgers 12 pass to D.Adams	A.Rodgers
10/15	at Minnesota	3	18	1:24	TD	2	B.Hundley 14 pass to D.Adams	B.Hundley
10/15	at Minnesota	7	30	2:11	FG	2	M.Crosby 26 field goal	B.Hundley
10/22	vs. New Orleans	5	75	2:00	TD	1	A.Jones 46 run	B.Hundley
10/22	vs. New Orleans	8	75	3:54	TD	2	B.Hundley 14 run	B.Hundley
10/22	vs. New Orleans	10	53	4:18	FG	4	M.Crosby 46 field goal	B.Hundley
11/6	vs. Detroit	12	68	2:47	FG	2	M.Crosby 35 field goal	B.Hundley
11/6	vs. Detroit	7	78	2:39	TD	4	B.Hundley 1 run	B.Hundley
11/6	vs. Detroit	6	75	1:42	TD	4	J.Williams 1 run	B.Hundley
11/12	at Chicago	11	70	4:37	FG	1	M.Crosby 40 field goal	B.Hundley
11/12	at Chicago	3	79	1:43	TD	2	T.Montgomery 37 run	B.Hundley
11/12	at Chicago	10	40	4:44	FG	3	M.Crosby 24 field goal	B.Hundley
11/12	at Chicago	10	26	4:20	FG	4	M.Crosby 50 field goal	B.Hundley
11/12	at Chicago	8	75	5:10	TD	4	B.Hundley 19 pass to D.Adams	B.Hundley
11/26	at Pittsburgh	6	60	3:29	TD	1	B.Hundley 39 pass to R.Cobb	B.Hundley
11/26	at Pittsburgh	3	55	0:50	TD	1	B.Hundley 54 pass to J.Williams	B.Hundley
11/26	at Pittsburgh	6	76	2:54	TD	3	B.Hundley 55 pass to D.Adams	B.Hundley
11/26	at Pittsburgh	12	77	6:40	TD	4	J.Williams 4 run	B.Hundley
12/3	vs. Tampa Bay	14	61	7:22	FG	1	M.Crosby 37 field goal	B.Hundley
12/3	vs. Tampa Bay	5	45	2:32	TD	2	J.Williams 1 run	B.Hundley
12/3	vs. Tampa Bay	10	70	4:01	FG	4	M.Crosby 22 field goal	B.Hundlev
12/3	vs. Tampa Bay	8	72	4:01	TD	OT	A.Jones 20 run	B.Hundley
12/10	at Cleveland	11	74	6:10	TD	1	B.Hundley 30 pass to J.Williams	B.Hundley
12/10	at Cleveland	13	75	4:59	TD	4	J.Williams 1 run	B.Hundley
12/10	at Cleveland	7	25	2:20	TD	4	B.Hundley 1 pass to D.Adams	B.Hundley
12/10	at Cleveland	6	42	3:23	TD	0T	B.Hundley 25 pass to D.Adams	B.Hundley
12/17	at Carolina	11	75	5:57	TD	1	A.Rodgers 13 pass to D.Adams	A.Rodgers
12/17	at Carolina	4	58	1:29	TD	2	A.Rodgers 33 pass to R.Cobb	A.Rodgers
12/17	at Carolina	12	47	3:51	FG	3	M.Crosby 28 field goal	A.Rodgers
12/17	at Carolina	6	76	1:11	TD	4	A.Rodgers 24 pass to R.Rodgers	A.Rodgers
, .,		•				•		,

# Scoring-Drive Length, Regular Season

	Fac	Keis	Opponent			
Length	TD	FG	TD	FG		
(minus)	0	0	0	0		
0—9	2	0	1	3		
10-19	1	0	0	0		
20-29	1	1	0	1		
30-39	0	1	1	4		
40-49	3	2	1	3		
50-59	2	3	7	8		
60-69	4	3	4	6		
70—79	22	4	15	3		
80-89	2	0	6	0		
90-99	0	0	1	0		
SEASON	37	14	36	28		

#### Possessions at a glance

		Avg.	*3-Plays	Snaps/
Reg. Season	No.	Snaps	& Out	TD
Packers	161	62	37	25.3
Opponent	161	64	32	26.7
*_less if turnove	er no fi	ret downs or so	re	

#### **Game-Opening Drives**

			P	acke	rs	Op	pone	ent
Game	9		Pts Pts	FD	<u>Yds</u>	Pts	FD	Yds
9/10		Sea	0	4	51	0	0	-9
9/17	at	Atl	7	5	75	7	4	86
9/24		Cin	7	4	60	7	5	79
9/28		Chi	7	5	75	0	0	-13
10/8	at	Dal	6	4	75	7	5	75
10/15	at	Min	0	0	8	0	2	30
10/22		NO	7	3	75	0	3	55
11/6		Det	0	5	58	7	4	71
11/12	at	Chi	3	3	70	0	1	15
11/19		Bal	0	2	63	0	3	25
11/26	at	Pit	7	3	60	6	5	59
12/3		TB	3	4	61	7	4	75
12/10	at	Cle	7	4	74	7	4	84
12/17	at	Car	0	1	15	7	6	85
12/23		Min	0	1	17	3	2	39
12/31	at	Det						
SEAS	ON		54	48	837	58	48	756

#### **Second-Half Opening Drives**

					_			
			Pa	acke	rs	10	pone	ent
Gam	e		<u>Pts</u>	FD	Yds	<u>Pts</u>	FD	Yds
9/10		Sea	0	1	10	0	0	-15
9/17	at	Atl	0	0	-10	3	3	40
9/24		Cin	7	5	75	0	1	12
9/28		Chi	7	6	63	0	2	43
10/8	at	Dal	3	3	71	0	1	20
10/15	at	Min	0	1	16	3	4	57
10/22		NO	0	1	17	6	3	59
11/6		Det	0	1	17	3	3	50
11/12	at	Chi	3	2	40	0	0	-2
11/19		Bal	0	2	26	7	2	59
11/26	at	Pit	7	2	76	0	2	24
12/3		TB	0	0	6	0	3	28
12/10	at	Cle	0	4	69	0	0	7
12/17	at	Car	0	0	1	7	4	73
12/23		Min	0	3	49	0	1	30
12/31	at	Det						
SEAS	ON		27	31	526	29	29	482

## **DRIVE STATISTICS**

# YARDS-GAINED ANALYSIS, REGULAR SEASON

	1st	Down .		2nd	Down.		3rd E	own		4th D	own		Seas	on		By Q	uarter			Ву Н	alf	
	Att	<u>Yds</u>	Avg	<u>Att</u>	<u>Yds</u>	Avg	1st	2nd	3rd	<u>4th</u>	1st	2nd	OT									
Packers	403	2087	5.2	310	1434	4.6	197	1025	5.2	26	89	3.4	936	4635	5.0	1086	892	1091	1382	1978	2473	184
Opponents	427	2249	5.3	327	1841	5.6	196	1101	5.6	10	35	3.5	960	5226	5.4	1206	1556	1216	1235	2762	2451	13

## **DRIVE ENGINEERING, REGULAR SEASON**

	Drives	Drives 6	ended by								Points
<u>QB</u>	Started	<u>TD</u>	FG	MFG	<u>PUNT</u>	BLK	DOWN	TO	SAF	CLK	<u>Yielded</u>
A.Rodgers	63	20	6	0	24	0	1	8	0	4	154
B.Hundley	98	17	8	4	41	0	10	12	0	6	141
Packers	161	37	14	4	65	0	1	20	0	10	295
Opponents	161	36	28	3	61	0	2	20	0	11	335

## **RED-ZONE EFFICIENCY**

	ar Season Opponent
Times Penetrated Opponent 20	42
Total Scores	42
Touchdowns25	28
Field Goals-Attempts	13-13
Touchdown Percentage	.667
Scoring Percentage	1.000
Turnovers	0
Downs	0
Missed Field Goals	0
Time Ran Out	0
Ended Not Trying To Score	0
Scores From Outside The 20	22
Touchdowns12	8
Field Goals	14

## **AVERAGE FIELD POSITION**

	Regular	
	<u>Packers</u>	
Drives Started	161	161
Average Field Position	. GB27	OPP30
Drives Started in Plus Territory	12	16
Scores	8	8
Touchdowns	6	4
Field Goals	2	4
Missed Field Goals	1	1
Blocked Field Goals	0	0
Punts	0	3
Turnovers	0	2
Turnover on Downs	1	0
Ran Out Clock	1	1
Did Not Attempt to Score	0	0
Drives Started Inside Own 20	44	27

## **GOAL-TO-GO SITUATIONS. REGULAR SEASON**

	Summary										
	Total	TD	Pct	FG	MFG	TO	CLK	DOWN	Plays	<u>TD</u>	<u>Pct</u>
Packers	23	18	.783	4	0	1	0	0	50	18	.360
Onnonents	24	19	792	5	0	0	0	Ω	63	19	302

#### **2017 SUPERLATIVES**

## **LONGEST REGULAR-SEASON RETURNS**

Packers			
Type	<u>Yards</u>	Opp, Date	Player
Punt	65	at Cle, Dec. 10	T.Davis
Fumble	63	at Min, Oct. 15	C.Matthews
Fumble	62t	vs. TB, Dec. 3	D.Lowry
Kickoff	34	at Chi, Nov. 12	T.Davis
Kickoff	34	vs. Min, Dec. 23	T.Davis
Punt	33	vs. Cin, Sept. 24	T.Davis
Kickoff	33	vs. TB, Dec. 3	T.Davis
Kickoff	32	vs. TB, Dec. 3	T.Davis
Kickoff	30	vs. Bal, Nov. 19	T.Davis
Kickoff	29	at Min, Oct. 15	T.Davis
Kickoff	29	vs. TB, Dec. 3	T.Davis
Kickoff	28	vs. Det, Nov. 6	T.Davis
Kickoff	27	vs. NO, Oct. 22	T.Davis
Kickoff	27	vs. TB, Dec. 3	T.Davis
Kickoff	26	at Min, Oct. 15	T.Davis
Kickoff	26	at Cle, Dec. 10	T.Davis
Kickoff	25	vs. NO, Oct. 22	T.Davis
Kickoff	25	vs. Det, Nov. 6	T.Davis
Kickoff	25	at Cle, Dec. 10	T.Davis

No. of returns 20-plus yards in length: 25 No. of returns 40-plus yards in length: 3

#### Opponent

Type	<b>Yards</b>	Opp, Date	<u>Player</u>
Interception	75t	vs. Cin, Sept. 24	W.Jackson
Kickoff <sup>*</sup>	43	vs. Sea, Sept. 10	T.Lockett
Kickoff	39	vs. NO, Oct. 22	T.Lewis
Kickoff	38	at Pit, Nov. 26	M.Bryant
Kickoff	35	vs. Bál, Nov. 19	C.Moore
Kickoff	34	at Chi, Nov. 12	T.Cohen
Punt	28	vs. Bal, Nov. 19	M.Campanaro
Kickoff	27	vs. Chi, Sept. 28	D.Thompson
Kickoff	25	vs. Chi, Sept. 28	B.Cunningham
Kickoff	25	at Dal, Oct. 8	R.Switzer
Kickoff	25	at Car, Dec. 17	D.Byrd
Interception	24	vs. Sea, Sept. 10	N.Jónes
Kickoff <sup>'</sup>	24	at Chi, Nov. 12	T.Cohen
Interception	24	vs. Sea, Sept. 10	N.Jones

No. of returns 20-plus yards in length: 20 No. of returns 40-plus yards in length: 2

## **LONGEST REGULAR-SEASON PLAYS FROM SCRIMMAGE**

:	Packe			Opponen		
:	<u>Yards</u>		<u>Play</u>	<u>Yards</u>	Opp.	<u>Play</u>
:	72	vs. Cin	A.Rodgers to G.Allison	63	vs. Det	M.Stafford to T.Riddick
:	58	vs. Chi	A.Rodgers to J.Nelson	49	at Dal	D.Prescott to B.Butler
:	55t	at Pit	B.Hundley to D.Adams	47	vs. NO	D.Brees to T.Ginn
:	54t	at Pit	B.Hundley to J.Williams	46t	at Chi	M.Trubisky to J.Bellamy
:	51	vs. Cin	A.Rodgers to L.Kendricks	40	vs. NO	D.Brees to T.Ginn
:	46t	vs. NO	A.Jones run	39	at Pit	B.Roethlisberger to A.Brown
:	46	vs. Det	B.Hundley to R.Cobb	38	at Cle	D.Kizer to J.Gordon
:	42	at Chi	B.Hundley to D.Adams	37	at Cle	I.Crowell run
:	41	vs. Cin	A.Rodgers to D.Adams	35	at Atl	T.Coleman run
:	39t	at Pit	B.Hundley to R.Cobb	34	vs. Sea	R.Wilson to D.Baldwin
:	38	at Chi	B.Hundley to R.Cobb	34	at Atl	M.Ryan to J.Jones
:	37t		T.Montgomery run	34	vs. TB	J.Winston to P.Barber
:	36	at Car	A.Rodgers to R.Rodgers	33	vs. Bal	J.Flacco to B.Watson
:	33t	at Atl	A.Rodgers to D.Adams	33t	at Pit	B.Roethlisberger to A.Brown
:	33	at Dal	A.Rodgers to M.Bennett	31	at Chi	M.Trubisky to A.Shaheen
:	33	vs. Bal	B.Hundley to D.Adams	30	vs. Sea	C.Carson run
:	33t	at Car	A.Rodgers to R.Cobb	30t	at Car	C.Newton to G.Olsen
:	32t	vs. Sea	A.Rodgers to J.Nelson	29	vs. Sea	R.Wilson run
:	30t	at Cle	B.Hundley to J.Williams	29	vs. Chi	M.Glennon to Z.Miller
:	29	vs. Sea	A.Rodgers to R.Cobb	28	vs. Sea	R.Wilson to P.Richardson
:				28t	vs. TB	J.Winston to C.Brate
:				27	at Atl	M.Ryan to J.Jones
:				27t	at Min	C.Keenum to J.McKinnon
:						
:	Long r 46t		A.Jones	Long run:	at Cle	I.Crowell
:	37t		T.Montgomery	35	at Atl	T.Coleman
:	25		J.Williams	30	vs. Sea	C.Carson
:	23 24		B.Hundley	29	vs. Sea vs. Sea	R.Wilson
:	23		A.Jones	25	vs. Gin	G.Bernard
:	22		A.Jones	25	at Dal	E.Elliott
:	22			25	at Chi	J.Howard
:	22		B.Hundley	23		
:	22	vs. IVIIII	B.Hundley	23	vs. NO	M.Ingram
:	No. play	/s 20-plu	s yards: 45	No. plays 20	)-plus yards:	61
:			s yards: 9		)-plus yards:	
	)		- 3			-

### **MISCELLANEOUS**

## **WEEKLY INACTIVES**

9/10		Seattle:	M.Adams, B.Bulaga, Q.Dial, J.Hawkins, A.Jones, L.Patrick, L.Pipkins
9/17	at	Atlanta:	M.Adams, D.Bakhtiari, A.Brooks, B.Bulaga, D.Mays, L.Pipkins, J.Spriggs
9/24		Cincinnati:	D.Bakhtiari, K.Brice, R.Cobb, M.Daniels, D.House, N.Perry, J.Ryan
9/28		Chicago:	M.Adams, D.Bakhtiari, B.Bulaga, M.Daniels, D.House, D.Mays, L.Pipkins
10/8	at	Dallas:	M.Adams, D.Bakhtiari, T.Montgomery, C.Odom, A.Pankey, L.Pipkins, J.Thomas
10/15	at	Minnesota:	M.Adams, A.Brooks, M.Burnett, D.House, K.King, A.Pankey, J.Thomas
10/22		New Orleans:	M.Adams, A.Brooks, M.Burnett, D.Mays, A.Pankey, L.Taylor, J.Thomas
11/6		Detroit:	M.Bennett, A.Brooks, D.Brown, Q.Dial, U.John, A.Pankey, J.Thomas
11/12	at	Chicago:	D.Brown, B.Bulaga, M.Burnett, Q.Dial, D.Mays, C.Odom
11/19		Baltimore:	M.Adams, M.Burnett, A.Jones, K.King, T.Montgomery, C.Odom, A.Pankey
11/26	at	Pittsburgh:	D.Brown, K.Clark, A.Jones, C.Matthews, T.Montgomery, A.Pankey, L.Patrick
12/3		Tampa Bay:	M.Adams, D.Brown, M.Clark, K.King, C.Odom, A.Pankey, L.Patrick.
12/10	at	Cleveland:	M.Clark, D.Goodson, U.John, D.Mays, C.Odom, A.Pankey, N.Perry.
12/17	at	Carolina:	M.Adams, M.Clark, D.Goodson, D.House, U.John, C.Odom, A.Pankey.
12/23		Minnesota:	D.Adams, D.Day, J.Evans, C.Matthews, A.Pankey, N.Perry, D.Randall.
12/31	at	Detroit:	

SEASON TOTALS: A.Pankey (10), M.Adams (9), C.Odom (6), D.Mays (5), D.Bakhtiari (4), B.Bulaga (4), M.Burnett (4), A.Brooks (4), D.House (4), L.Pipkins (4), J.Thomas (4), D.Brown (3), M.Clark (3), Q.Dial (3), U.John (3), A.Jones (3), K.King (3), T.Montgomery (3), L.Patrick (3), N.Perry (3), M.Daniels (2), D.Goodson (2), C.Matthews (2), D.Adams (1), M.Bennett (1), K.Brice (1), K.Clark (1), R.Cobb (1), D.Day (1), J.Evans (1), J.Hawkins (1), D.Randall (1), J.Ryan (1), J.Spriggs (1), L.Taylor (1).

## **NON-OFFENSIVE SCORES**

REGULAR SEASON

Packers (2): D.Randall 21-yard interception return at Dal, Oct. 8; D.Lowry 62-yard fumble return vs. TB, Dec. 3.

Opponent (2): D.Trufant 15-yard fumble return at Atl, Sept. 17; W.Jackson 75-yard interception return vs. Cin, Sept. 24.

## TIME SPENT IN THE LEAD

_	<u> </u>		
	F	Packers	<b>Packers</b>
ner	<u>ıt</u> <u> </u>	n Lead	Trailing
	Sea	25:33	4:27
at	Atl	0:00	54:09
	Cin	0:00	41:17
	Chi	50:11	0:00
at	Dal	12:03	24:54
at	Min	0:00	20:59
	NO	6:49	29:06
	Det	0:00	51:56
at	Chi	25:18	0:00
	Bal	0:00	44:56
at	Pit	17:39	10:09
	TB	25:54	16:43
at	Cle	4:05	20:46
at	Car	3:52	24:35
	Min	0:00	53:28
at	Det		
ON	l	2:51:24	6:37:25
ON	AVG	.11:25	26:29
	at at at at at at at at at	Sea	Cin

## **TWO-POINT CONVERSIONS**

REGULAR SEASON Packers (0-2):

Opponent (1-1): B.Roethlisberger-A.Brown pass at Pit (Nov. 26)

#### PENALTIES AND REPLAY CHALLENGES

## **PENALTY STATISTICS**

Regular	r Season
Packers Packers	<b>Opponent</b>

Times Penalized after Offensive Gain	8	14
Gains Wiped Out, Offensive Penalties.	69	186
Touchdowns Cost	2	1
Field Goals Cost	0	0
First Downs Lost	2	7
Intentional-Grounding Penalties	1	1
Defensive Pass Interference, Times Flagged.	5	10
Yards Given Up	92	119
Defensive 3rd/4th Down Flags (kept drive alive	/e)11	13
Kick/Punt Return Penalties	8	7
Return Yards Wiped Out	170	66

Touchdowns nullified — GREEN BAY (2): A.Rodgers 3-yard pass to R.Cobb at Atl (Sept. 17), A.Rodgers 6-yard pass to D.Adams vs. Chi (Sept. 28)

OPPONENTS (1): J.Winston 6-yard pass to D.Jackson vs. TB (Dec. 3)

## **2017 REGULAR-SEASON REPLAY CHALLENGES**

#### PACKERS (2/3)

Date, Opp.	Initial Ruling	Ruling
9/28, vs. Chi	Downed punt by J.Janis, no fumble	Upheld
10/8, at Dal	C.Beasley first-down reception	Reversed
12/10, at Cle	D.Kizer competed pass to D.Njoku	Reversed

#### **OPPONENTS (3/7)**

Date, Opp.	Initial Ruling	Ruling
9/28, vs. Chi	M.Bennett first-down reception	Reversed
10/8, at Dal	E.Elliott stopped short of the line to gain	Reversed
11/12, at Chi	B.Cunningham out of bounds	Reversed
11/19, vs. Bal	S.Koch punt touchback	Upheld
12/10, at Cle	B.Hundley completed pass to R.Cobb	Upheld
12/17, at Car	C.Newton incomplete pass to D.Byrd, no touchdown	Reversed
12/23, vs. Min	B.Hundley completed pass to J.Nelson	Reversed

#### **REPLAY ASSISTANT (4/11)**

#### Last two minutes of the half, overtime, turnovers and scoring plays

Date, Opp.	Initial Ruling	Ruling
9/17 at Atl	A.Rodgers fumbles, recovered by D.Trufant	Upheld
9/24 vs. Cin	D.Adams fumbles, recovered by D.Kirkpatrick	Reversed
10/8 at Dal	A.Rodgers completed pass to A.Jones	Upheld
10/15 at Min	J.McKinnon touchdown	Upheld
10/15 at Min	B.Hundley completed touchdown pass to T.Montgomery	Reversed
11/19, vs. Bal	B.Hundley completed pass to J.Williams, fumble	Reversed
11/26, at Pit	D.Randall interception, not down by contact	Reversed
11/26, at Pit	L.Bell fumble	Upheld
11/26, at Pit	B.Roethlisberger to A.Brown, completed pass	Confirmed
12/10, at Cle	B.Hundley broke the plane of the goal line	Reversed
12/17, at Car	A.Rodgers completed pass to G.Allison, fumble	Upheld

## 2017 REGULAR-SEASON PENALTIES ACCEPTED (88)

OFFENSE (29)

**Delay of Game (3)** — A.Rodgers vs. Sea (Sept. 10), A.Rodgers vs. Cin (Sept. 24), B.Hundley at Chi (Nov. 12)

False Start (10) — J.McCray at Atl (Sept. 17), R.Cobb at Atl (Sept. 17), L.Kendricks at Atl (Sept. 17), K.Murphy at Atl (Sept. 17), M.Bennett vs. Chi (Sept. 28), J.McCray at Dal (Oct. 8), B.Bulaga vs. NO (Oct. 22), B.Hundley vs. Bal (Nov. 19), J.Evans at Cle (Dec. 10), R.Rodgers at Car (Dec. 17)

Holding (8) — J.Evans vs. Sea (Sept. 10), J.Evans vs Sea (Sept. 10), C.Linsley at Atl (Sept. 17), J.McCray vs. Chi (Sept. 28), C.Linsley at Min (Oct. 15), D.Bakhtiari vs. TB (Dec. 3), C.Linsley at Cle (Dec. 10), D.Bakhtiari vs. Min (Dec. 23)

**Illegal Motion (1)** — A.Rodgers at Atl (Sept. 17)

**Intentional Grounding (1)** — B.Hundley vs. Bal (Nov. 19)

Pass Interference (3) — M.Bennett at Atl (Sept. 17), G.Allison at Atl (Sept. 17), R.Rodgers vs. NO (Oct. 22)

Taunting (1) — R.Cobb vs. Sea (Sept. 10)

**Tripping (1)** — L.Kendricks vs. TB (Dec. 3)

Unnecessary Roughness (1) — M.Bennett vs. Sea (Sept. 10)

DEFENSE (38)

12 men on-field (2) — Team vs. Min (Dec. 23), J.Jones vs. Min (Dec. 23)

Encroachment (3) — D.Lowry vs. Chi (Sept. 28), D.Lowry vs. TB (Dec. 3), M.Daniels vs. TB (Dec. 3)

Facemask (1) — M.Evans vs. Cin (Sept. 24)

Holding (3) — C.Matthews vs. Chi (Sept. 28), B.Martinez at Min. (Oct. 15), K.Clark at Chi (Nov. 12)

**Horse-Collar Tackle (1)** — K.Brice vs. NO (Oct. 22)

**Illegal Contact (1)** — J.Jones at Min. (Oct. 15)

Neutral-Zone Infraction (7) — Q.Rollins at Min. (Oct. 15), R.Jean Francois at Min. (Oct. 15), D.Lowry vs. NO (Oct. 22), M.Daniels vs. TB (Dec. 3), K.Clark at Car (Dec. 17), M.Daniels at Car (Dec. 17), V.Biegel at Car (Dec. 17)

Offside (7) — N.Perry vs. Sea (Sept. 10), N.Perry at Dal (Oct. 8), C.Matthews vs. Det (Nov. 6), A.Brooks at Chi (Nov. 12), A.Brooks at Cle (Dec. 10), C.Matthews at Car (Dec. 17), A.Brooks vs. Min (Dec. 23)

Pass Interference (5) — K.King vs. Cin (Sept. 24), J.Hawkins at Min. (Oct. 15), D.House at Pit (Nov. 26), J.Whitehead at Car (Dec. 17), J.Hawkins vs. Min (Dec. 23)

Roughing the Passer (1) — D.Lowry vs. Bal (Nov. 19)

Taunting (1) — D.Randall at Dal (Oct. 8)

**Tripping (1)** — B.Martinez vs. Bal (Nov. 19)

Unnecessary Roughness (5) — H.Clinton-Dix vs. Chi (Sept. 28), B.Martinez at Dal (Oct. 8), J.Ryan at Min (Oct. 15), M.Daniels vs. Det (Nov. 7), H.Clinton-Dix vs. Bal (Nov. 19)

**SPECIAL TEAMS (20)** 

Holding (3) — J.Williams vs. NO (Oct. 22), A.Ripkowski at Pit (Nov. 26), V.Biegel vs. TB (Dec. 3)

Illegal Block above the Waist (2) — J.Thomas at Chi (Nov. 12), L.Pipkins at Chi (Nov. 12)

Illegal Block in the Back (4) — J.Janis at Atl (Sept. 17), K.Fackrell vs. Cin (Sept. 24), J.Hawkins vs. Chi (Sept. 28), M.Evans at Min. (Oct. 15)

**Illegal Formation (2)** — Team vs. Chi (Sept. 28), K.Clark at Dal (Oct. 8)

Illegal Motion (1) — J.Jones vs. NO (Oct. 22)

Facemask (1) — J.Jones at Pit (Nov. 26)

Fair-Catch Interference (1) — J.Jones vs. NO (Oct. 22)

False Start (2) — M.Evans vs. Sea (Sept. 10), J.Jones vs. NO (Oct. 22)

Offsides (3) — J.Jones vs. Sea (Sept. 10), K.Brice at Dal (Oct. 8), D.Lowry vs. TB (Dec. 3)

Unsportsmanline Conduct (1) — M.McCarthy at Atl (Sept. 17)

#### **TEAM (1)**

Unsportsmanlike Conduct (1) — Team vs. Min (Dec. 23)

## WEEKLY INDIVIDUAL STATISTICAL LEADERS

## **REGULAR-SEASON PACKERS WEEKLY LEADERS**

								Rush				Receivir	ıg				
			Scoring	Passing	l	Carries		Yards		Reception	ıs:	Yards	:	Tackles (S	olo)	Sacks	
9/10		Seattle:	2 tied 6	: A.Rodgers	311	: T.Montgomery	19	: T.Montgomery	54	R.Cobb	9:	R.Cobb	85 :	2 tied	9	: 2 tied with	1.5
9/17	at	Atlanta:	T.Montgomery 12	: A.Rodgers	343	: T.Montgomery	10	. T.Montgomery	35	D.Adams	8	D.Adams	99	H.Clinton-Dix	6 (5)	Matthews	1.5
9/24		Cincinnati:	J.Nelson 12	: A.Rodgers	313	: T.Montgomery	12	: T.Montgomery	35	T.Montgomery	8:	G.Allison	122 :	J.Jones	12 (11)	J.Jones	2.0
9/28		Chicago:	J.Nelson 12				13	: A.Jones	49	M.Bennett		J.Nelson	75 :	M.Burnett	10 (9)	: C.Matthews	1.0
10/8	at	Dallas:	D.Adams 12	: A.Rodgers	221	: A.Jones	19	: A.Jones	125	D.Adams	7:	D.Adams	66	B.Martinez	13 (10)	N.Perry	1.0
10/15	at	Minnesota:	D.Adams 6	: B.Hundley	157	: A.Jones	13	: A.Jones	41	: J.Nelson	6:	J.Nelson	60 :	B.Martinez	14 (2)	: None	
10/22		New Orleans:		B.Hundley			17	: A.Jones	131	A.Jones		M.Bennett			15 (13)	N.Perry	1.0
11/6		Detroit:	2 tied 6	: B.Hundley	245	2 tied	5	: T.Montgomery	33	D.Adams	7:	R.Cobb	58 :	B.Martinez	12 (8)	2 tied	0.5
11/12	at	Chicago:	M.Crosby 11	: B.Hundley	212	J.Williams	20	J.Williams	67	D.Adams	5:	D.Adams	90 :	D.House	9 (8)	N.Perry	3.0
11/19		Baltimore:				: J.Williams			57	D.Adams	8:	D.Adams	126	B.Martinez	9 (4)	3 tied	1.0
11/26	at	Pittsburgh:	J.Williams 12	: B.Hundley	245	: J.Williams	21	J.Williams	66	D.Adams	5:	D.Adams	82 :	B.Martinez	17 (10)	: M.Daniels	1.0
12/3		Tampa Bay:	M.Crosby 8	B.Hundley	84	J.Williams	21	J.Williams	113	J.Nelson	5:	D.Adams	42	H.Clinton-Dix	12 (6)	C.Matthews	2.5
12/10	at	Cleveland:	2 tied 12	: B.Hundley	265	: J.Williams	15	: J.Williams	49	D.Adams	10:	D.Adams	84:	3 tied	7	: 2 tied	1.0
12/17	at	Carolina:	4 tied 6	: A.Rodgers	290	J.Williams	10	: A.Jones	47	R.Cobb	7:	R.Cobb	84	J.Thomas	11 (6)	K.Clark	1.0
12/23		Minnesota:	None	B.Hundley	130	J.Williams	15	J.Williams	58	2 tied	4:	2 tied	36	2 tied	11	: K.Clark	2.0
12/31	at	Detroit:						•								•	

## **REGULAR-SEASON OPPONENTS WEEKLY LEADERS**

									Rush				Receivin	g				
			Scoring	:	<b>Passing</b>	:	Carries	:	Yards	:	Reception	าร	Yards	:	Tackles (S	Solo)	Sacks	
9/10		Seattle:	B.Walsh	9:	R.Wilson	158:	C.Carson	6:	R.Wilson	40:	2 tied with	4	D.Baldwin	63 :	E.Thomas	11 (7)	: M.Bennett	1.5
9/17	at	Atlanta:	D.Freeman			252 :	D.Freeman	19 :	D.Freeman	84 :	2 tied with	5	J.Jones	108	R.Alford	8 (7)	3 tied with	1.0
9/24		Cincinnati:							J.Mixon		A.Green		A.Green		D.Dennard	10 (7)	: C.Lawson	2.5
9/28		Chicago:	2 tied with	6:	M.Glennon	218:	J.Howard	18 :	J.Howard	53 :	D.Thompson	5	K.Wright	51 :	D.Trevathan	13 (6)	2 tied with	1.0
10/8	at	Dallas:									J.Witten		J.Witten		J.Lewis	7 (5)	D.Irving	2.0
10/15	at	Minnesota:					J.McKinnon			69 :	A.Thielen	9	A.Thielen	96 :	E.Kendricks	11 (6)	: H.Smith	1.5
10/22		New Orleans:	W.Lutz	8 :	D.Brees	331 :	M.Ingram	22 :	M.Ingram	105 :	2 tied	7	T.Ginn Jr.	141 :	A.Klein	6 (6)	: A.Okafor	1.0
11/6		Detroit:					A.Abdullah				2 tied		G.Tate		J.Davis	8 (7)	: 3 tied	1.0
11/12	at	Chicago:						15 :	J.Howard		D.Inman		D.Inman	88	N.Kwiatkoski	10 (9)	2 tied	1.0
11/19		Baltimore:	J.Tucker <sup>-</sup>	11 :	J.Flacco	183 :	A.Collins	20:	A.Collins	49 :	D.Woodhead	5	: M.Wallace		P.Onwuasor	10 (8)	: 3 tied	2.0
11/26	at	Pittsburgh:	A.Brown						L.Bell		L.Bell		A.Brown	169 :	R.Shazier	8 (7)	: C.Heyward	2.0
12/3		Tampa Bay:						23 :	P.Barber		2 tied		P.Barber	41 :	L.David	7 (5)	: W.Clarke	2.0
12/10	at	Cleveland:	3 tied	6:	D.Kizer	214:	I.Crowell		I.Crowell		C.Coleman	5	J.Gordon	69 :	J.McCourty	10 (8)	: N.Orchard	1.0
12/17	at	Carolina:			C.Newton				C.McCaffrey	/ 63 :	G.Olsen		G.Olsen		K.Coleman	10 (6)	: W.Horton	1.0
12/23		Minnesota:	K.Forbath	10:	C.Keenum	139	L.Murray	21:	L.Murray	69:	S.Diggs	5	: S.Diggs	60:	2 tied	8	: T.Waynes	1.0
12/31	at	Detroit:		:		:		:		:				:			:	
				:		:		:		:				:			:	

### **TURNOVER STATISTICS AND NOTES**

#### **TURNOVER ANALYSIS Packers Packers** Take Give NFC NFL Aways Aways Diff Cum Int Fum Tot Int Fum Tot Rank Rank SEA 0 0 0 0 5t 9t -2 **-2** Atl O 0 -2 14 25t 0 1 CIN Ō 0 22t 12t 1 1 0 CHI 2 2 4 0 0 0 +4 +2 3t 8t Dal 3 0 +2 +4 2t 5t +3 Min 1 2 2 3 0 3 -1 5 8t NO 0 0 3t 1 +1 +4 6t BYE +4 4t 8t 0 DET 0 0 0 +1 +5 3t 6t

5 -4

0 +3 +5

4 -4

-2

21 +1

16 **HOME GAMES UPPERCASED IN BOLD** 

0 0 0 +1 +6

3

0 0 0 +2

3 2

3 0

22

0

0 0 0 +5

0

Chi 0

BAL

Pit TB

Cle

MIN 0 0 0

Det Total 11 0

0

0

0

Regular-Season Takeaway Breakdon	<u>wn</u>
<u>Packers</u>	Opponent
Total 22	21
Interceptions	15
Fumble Rec	5
Points off Turnovers 64	51
Touchdowns 9	6
Field Goals 1	3
Didn't attempt score 11	11

REGULAR-SEASON TOUCHDOWN RETURNS Packers (2): D.Randall 21-yard interception return;

D.Lowry 62-yard fumble return.

Opponent (2): D.Trufant 15-yard fumble return;
W.Jackson 75-yard interception return.

<u>ZU1/ KŁCUKU</u>	WHEN	<u></u>
When	Record	Postseason
+4 turnover margin	1-0	0-0
+3 turnover margin	0-1	0-0
+2 turnover margin	2-0	0-0
+1 turnover margin		0-0
even turnover margin		0-0
-1 turnover margin	0-1	0-0
-2 turnover margin	0-2	0-0
-3 turnover margin		0-0
-4 turnover margin	0-2	0-0
recording 0 takeaways	0-3	0-0
recording 1 takeaway	4-2	0-0
recording 2 takeaways	1-2	0-0
recording 3 takeaways	1-1	0-0
recording 4 takeaways	1-0	0-0
recording 5 takeaways	0-0	0-0
recording 0 giveaways	3-2	0-0
recording 1 giveaway	4-1	0-0
recording 2 giveaways	0-2	0-0
recording 3 giveaways	0-1	0-0
recording 4 giveaways	0-1	0-0
recording 5 giveaways	0-1	0-0
recording 0 interceptions .	4-4	0-0
recording 1 interception	1-2	0-0
recording 2 interceptions .	2-2	0-0
recording 3 interceptions .	0-0	0-0
recording 4 interceptions.	0-0	0-0
surrendering 0 interception	ns4-2	0-0
surrendering 1 interception	n3-2	0-0
surrendering 2 interception	ns 0-1	0-0
surrendering 3 interception	ns 0-3	0-0
recovering 0 fumbles	2-5	0-0
recovering 1 fumble	3-3	0-0
recovering 2 fumbles	2-0	0-0
recovering 3 fumbles	0-0	0-0
losing 0 fumbles	6-5	0-0
losing 1 fumble	1-2	0-0
losing 2 fumbles		0-0
losing 3 fumbles	0-0	0-0

2047 DECODE WHEN

## TAKEAWAY SUMMARY (22)

9/10		Seattle:	K.Fackrell (fumble recovery).
9/17	at	Atlanta:	None
9/24		Cincinnati:	Q.Rollins (fumble recovery).
9/28		Chicago:	J.Ryan (fumble recovery), B.Martinez (fumble recovery), H.Clinton-Dix (interception), K.Brice (interception).
10/8	at	Dallas:	D.Randall (interception), N.Perry (fumble recovery), Q.Rollins (fumble recovery).
10/15	at	Minnesota:	C.Matthews (fumble recovery), D.Randall (interception).
10/22		New Orleans:	D.House (interception), D.Randall (interception).
11/6		Detroit:	D.Randall (fumble recovery).
11/12	at	Chicago:	Fumble out of bounds in end zone.
11/19		Baltimore:	H.Clinton-Dix (interception).
11/26	at	Pittsburgh:	D.Randall (interception), B.Martinez (interception), B.Martinez (fumble recovery).
12/3		Tampa Bay:	D.Lowry (fumble recovery).
12/10	at	Cleveland:	H.Clinton-Dix (interception), J.Jones (interception).
12/17	at	Carolina:	None.
12/23		Minnesota:	None.
12/31	at	Detroit:	

3t

6t

3t

6t

13t

9t

11

6t

13t

16t

SEASON TOTALS: D.Randall 5 (four interceptions, fumble recovery), H.Clinton-Dix 3 (three interceptions), B.Martinez 3 (two fumble recoveries, interception), Q.Rollins 2 (two fumble recoveries), K.Brice 1 (interception), K.Fackrell 1 (fumble recovery), D.House 1 (interception), J.Jones 1 (interception), D.Lowry 1 (fumble recovery), C.Matthews 1 (fumble recovery), N.Perry 1 (fumble recovery), J.Ryan 1

Note: Only fumbles lost are credited. Fumbles in which the team maintained possession are not included.

## TAKEAWAY POINTS

Packers Regular Season (64)

<b>Date</b>	Opp.	<u>Turnover</u>	Result	<b>Points</b>
9/10	vs. Sea	Fumble	TD	7
9/28	vs. Chi	Fumble	TD	7
9/28	vs. Chi	Fumble	TD	7
9/28	vs. Chi	Interception	TD	7
10/8	at Dal	Interception	TD	6
10/15	at Min	Fumble	TD	7
10/15	at Min	Interception	FG	3
11/26	at Pit	Interception	TD	7
12/3	vs. TB	Fumble	TD	7
12/10	at Cle	Interception	TD	6

## **GIVEAWAY SUMMARY (21)**

9/10		Seattle:	A.Rodgers (interception).
9/17	at	Atlanta:	A.Rodgers (interception), A.Rodgers (fumble).
9/24		Cincinnati:	A.Rodgers (interception).
9/28		Chicago:	None
10/8	at	Dallas:	N.Perry (fumble).
10/15	at	Minnesota:	B.Hundley 3 (three interceptions).
10/22		New Orleans:	B.Hundley (interception).
11/6		Detroit:	None
11/12	at	Chicago:	None
11/19		Baltimore:	B.Hundley 4 (three interceptions, fumble), D.Mays (fumble).
11/26	at	Pittsburgh:	None
12/3		Tampa Bay:	B.Hundley (interception).
12/10	at	Cleveland:	None
12/17	at	Carolina:	A.Rodgers 3 (three interceptions), G.Allison (fumble).
12/23		Minnesota:	B.Hundley 2 (two interceptions).
12/31	at	Detroit:	, , , ,

SEASON TOTALS: B.Hundley 11 (10 interceptions, fumble), A.Rodgers 7 (six interceptions, fumble), G.Allison 1 (fumble), D.Mays 1 (fumble), N.Perry 1 (fumble).

Opponent Regular Season (51)

Date	Opp.	Turnover	Result	<b>Points</b>
9/17	at Atl	Interception	TD	7
9/17	at Atl	Fumble	TD	7
9/24	vs. Cin	Interception	TD	7
10/15	at Min	Interception	TD	7
10/15	at Min	Interception	FG	3
11/19	vs. Bal	Interception	FG	3
11/19	vs. Bal	Fumble	FG	3
11/19	vs. Bal	Interception	TD	7
12/17	at Car	Interception	TD	7

## **REGULAR-SEASON PLAYER PARTICIPATION**

NFL WEEK	1	2	3	4	5	6	7	9	10	11	12	13	14	15	16	17	— Season Totals —
<u>Player</u>	<u>SEA</u>	at ATL	CIN	<u>CHI</u>	at DAL	at MIN	NO	DET	at CHI	BAL	at PIT	TB	at CLE	at CAR	MIN	at DET	GP GS DNP INA
Adams, Davante	3WR	3WR	WR	3WR	3WR	3WR	3WR	3WR	3WR	3WR	3WR	3WR	3WR	WR	INA		14 14 0 1
Adams, Montravius Allison, Geronimo	INA SUS	INA SUB	SUB SUB	INA SUB	INA SUB	INA SUB	INA SUB	SUB SUB	SUB	INA SUB	SUB SUB	INA SUB	SUB	INA SUB	SUB 3WR		6 0 0 9 14 1 0 0
Amichia, Kofi	PS	PS	PS	PS	PS	PS	PS	PS	PS		0 0 0 0						
Bakhtiari, David	LT	INA	INA	INA	INA	LT	LT	LT	LT	LT	LT	LT	LT	LT	LT		11 11 0 4
Barclay, Don Bennett, Martellus	IR <b>TE</b>	IR <b>TE</b>	IR <b>TE</b>	IR TE	IR TE	IR <b>TE</b>	IR <b>TE</b>	- INA	-	-	-	-	-	-	-		$ \begin{array}{cccccccccccccccccccccccccccccccccccc$
Biegel, Vince	PUP	SUB	SUB	SUB	SUB	SUB	SUB	SUB	SUB		8 0 0 0						
Brice, Kentrell	SUB	SS	INA	SUB	SUB	SS	SS	IR	IR	IR	IR	IR	IR	IR	IR		6 3 0 1
Brooks, Ahmad	SUB	INA	LOLB	ROLB	SUB	INA	INA	INA	SUB	SUB	SUB	SUB	LOLB	SUB	LOLB		11 4 0 4
Brown, Donatello Bulaga, Bryan	PS INA	PS INA	PS RT	PS INA	PS RT	PS RT	PS RT	INA RT	INA INA	DNP IR	INA IR	INA IR	SUB	SUB IR	SUB IR		3 0 1 4 5 5 0 4
Burnett, Morgan	SS	ILB	3CB	SS	SS	INA	INA	ILB	INA	INA	SS	SS	SS	SS	SS		11 11 0 4
Byrd, Emanuel	-	-	-	-	-	-	- DND	PS	PS	PS	PS	PS	PS	PS	PS		0 0 0 0
Callahan, Joe Clark, Kenny	PS <b>NT</b>	PS <b>NT</b>	PS <b>NT</b>	PS <b>NT</b>	PS <b>NT</b>	PS NT	DNP <b>NT</b>	DNP <b>NT</b>	DNP <b>NT</b>	DNP <b>NT</b>	DNP INA	DNP <b>NT</b>	DNP <b>NT</b>	- NT	DNP <b>NT</b>		0 0 8 0 14 14 0 1
Clark, Michael	PS	PS	PS	PS	PS	INA	INA	INA	SUB		1 0 0 3						
Clinton-Dix, Ha Ha	FS	FS	FS	FS	FS	FS	FS	FS	FS		15 15 0 0						
Cobb, Randall	WR SUB	WR SUB	INA SUB	WR SUB	WR SUB	WR SUB	WR SUB	WR SUB	WR SUB	WR SUB	WR SUB	WR SUB	WR SUB	SUB SUB	WR SUB		14 13 0 1 15 0 0 0
Crosby, Mason Daniels, Mike	DT	DT	INA	INA	DT	<b>DT</b>	DT	DT	DT	DT	DT	DT	DT	DT	DT		13 13 0 2
Davis, Trevor	SUB	SUB	SUB	SUB	SUB	SUB	SUB	SUB	SUB		15 0 0 0						
Day, Dillon	-	-	-	-	-	-	-	-	-	-	-	-	-	-	INA		0 0 0 1
Dial, Quinton Evans, Jahri	INA RG	SUB RG	SUB RG	DT RG	SUB RG	SUB RG	SUB RG	INA RG	INA RG	SUB RG	NT RG	SUB RG	SUB <b>RG</b>	SUB RG	SUB INA		13 2 0 2 14 14 0 1
Evans, Jerod	-	-	-	-	-	-	PS	PS	PS	PS	PS	PS	PS	PS	-		0 0 0 0
Evans, Marwin	SUB	SUB	SS	SUB	SUB	SUB	SUB	SUB	SUB	SUB	SUB	SUB	SUB	SUB	SUB		15 1 0 0
Fackrell, Kyler Gilbert, Reggie	SUB PS	SUB PS	SUB	SUB PS	ROLB PS	SUB PS	SUB	SUB PS	ROLB SUB		15 2 0 0 1 0 0 0						
Goode, Brett	SUB	SUB	SUB	IR	-	-	-	-	-	SUB	SUB	SUB	SUB	SUB	SUB		9 0 0 0
Goodson, Demetri	PUP	PUP	PUP	PUP	PUP	PUP	INA	INA	IR		0 0 0 2						
Greene, Darrell	-	PS	PS	PS	PS -	PS	PS	PS -	PS -	PS -	PS	PS	PS	PS -	PS		0 0 0 0
Gunter, LaDarius Hart, Derek	SUB -	-	-	-	_	-	-	SUB	SUB	-	-	-	_	-	-		1 0 0 0 0 2 0 0 0
Hawkins, Josh	INA	SUB	SUB	SUB	SUB	RCB	SUB	SUB	SUB	SUB	SUB	SUB	SUB	RCB	LCB		14 3 0 1
House, Davon	LCB	LCB	INA	INA	LCB	INA	LCB	LCB	RCB	LCB	LCB	LCB	RCB	INA	RCB		11 11 0 4
Hundley, Brett Janis, Jeff	DNP SUB	DNP SUB	DNP SUB	SUB SUB	DNP SUB	SUB SUB	QB SUB	QB SUB	QB SUB	QB SUB	QB SUB	QB SUB	QB SUB	DNP SUB	QB SUB		10 8 5 0 15 0 0 0
Jean Francois, Ricky		-	SUB	SUB	SUB	SUB	SUB	-	-	-	-	-	-	-	-		6 0 0 0
John, Ulrick	-	-	-	DNP	DNP	SUB	DNP	INA	SUB	DNP	SUB	SUB	INA	INA	DNP		4 0 5 3
Jones, Aaron Jones, Josh	INA SUB	SUB SUB	SUB ILB	SUB SUB	RB SUB	SUB SUB	RB SUB	RB SS	RB SS	INA SS	INA SUB	SUB SUB	SUB	SUB S	SUB S		12 4 0 3 15 6 0 0
Kallon, Francis	-	-	-	-	-	-	-	-	-	-	PS	-	-	-	-		0 0 0 0
Kendricks, Lance	SUB	SUB	2TE	SUB	SUB	SUB	SUB	TE	TE	TE	TE	SUB	TE	TE	TE		15 8 0 0
Kerridge, Joe King, Kevin	SUB	SUB	RCB	RCB	RCB	- INA	RCB	RCB	SUB	SUB INA	SUB SUB	SUB INA	SUB	DNP IR	PS IR		4 0 1 0 9 5 0 3
Linsley, Corey	C	C	C	C	C	C	C	C	C	C	C	C	C	C	C		15 15 0 0
Lowry, Dean	DE	SUB	DE	DE	DE	DE	DE	SUB	DE	DE	DE	DE	DE	SUB	SUB		15 11 0 0
Lunsford, Izaah Martinez, Blake	PS ILB	PS ILB	PS ILB	PS ILB	PS ILB	PS ILB	PS ILB	PS ILB	PS ILB		0 0 0 0 15 15 0 0						
Mathews, Derrick	PS	PS	-	PS	PS	-	ILB	-	-		0 0 0 0						
Matthews, Clay	LOLB	LOLB	ROLB	LOLB	ROLB	ROLB	LOLB	LOLB	LOLB	ROLB	INA	LOLB	ROLB	LOLB	INA		13 13 0 2
Mays, Devante McCaffrey, Max	SUB -	INA -	SUB	INA -	SUB	DNP	INA	DNP PS	INA PS	SUB PS	DNP PS	SUB PS	INA PS	SUB PS	SUB		7 0 3 5 0 0 0 0
McCray, Justin	SUB	RT	SUB	RT	LG	SUB	LG	SUB	RT	RT	DNP	DNP	SUB	DNP	RG		12 7 3 0
Montgomery, Ty	RB	RB	RB	RB	INA	RB	SUB	SUB	SUB	INA	INA	IR	IR	IR	IR		8 5 0 3
Murphy, Kyle	RT	LT WR	LT	IR <b>WR</b>	IR <b>WR</b>	IR <b>WR</b>	IR <b>WR</b>	IR WB	IR <b>WR</b>	IR <b>WR</b>	IR <b>WR</b>	IR <b>WR</b>	IR <b>WR</b>	IR <b>WR</b>	IR <b>WR</b>		3 3 0 0 15 15 0 0
Nelson, Jordy Odom, Chris	WR SUB	DNP	WR SUB	SUB	INA	SUB	SUB	WR SUB	INA	INA	DNP	INA	INA	INA	SUB		7 0 2 6
Pankey, Adam	PS	DNP	DNP	DNP	INA	INA	INA	INA	DNP	INA	INA	INA	INA	INA	INA		0 0 4 10
Patrick, Lucas	INA	SUB	SUB	LG	SUB	SUB	SUB	SUB	SUB	SUB -	INA -	INA -	DNP -	SUB	SUB PS		11 2 1 3 0 0 0 0
Pearson, Colby Pepper, Taybor	-	-	-	SUB	SUB	SUB	SUB	IR	IR	IR	IR	IR	IR	PS IR	IR		$ \begin{array}{cccccccccccccccccccccccccccccccccccc$
Perry, Nick	ROLB	ROLB	INA	SUB	LOLB	LOLB	ROLB	ROLB	ROLB	LOLB	LOLB	ROLB	INA	ROLB	INA		12 11 0 3
Pipkins, Lenzy	INA	INA	SUB	INA	INA	SUB	SUB	SUB	SUB	SUB	SUB	SUB	SUB	SUB	SUB		11 0 0 4
Pringle, Raysean Randall, Damarious	RCB	RCB	LCB	LCB	- SUB	LCB	SUB	3CB	LCB	RCB	RCB	PS RCB	PS LCB	PS LCB	PS INA		0 0 0 0 14 12 0 1
Ripkowski, Aaron	SUB	SUB	SUB	SUB	SUB	FB	SUB	SUB	SUB		15 1 0 0						
Rodgers, Aaron	QB	QB	QB	QB	QB	QB	IR	IR	IR	IR	IR	IR	IR	QB	IR		7 7 0 0
Rodgers, Richard Rollins, Quinten	SUB SUB	SUB 3CB	SUB SUB	SUB SUB	SUB SUB	SUB SUB	SUB IR	SUB IR	SUB	SUB IR	SUB IR	SUB IR	SUB	2TE IR	SUB IR		15 1 0 0 6 1 0 0
Ryan, Jake	ILB	SUB	INA	ILB	ILB	ILB	ILB	SUB	ILB	ILB	ILB	ILB	ILB	SUB	ILB		14 11 0 1
Spriggs, Jason	SUB	INA	IR	IR	IR	IR	IR	IR	IR	SUB	RT	RT	RT	RT	RT		7 5 0 1
Taylor, Lane Talley, David	<b>LG</b> IR	<b>LG</b> IR	<b>LG</b> IR	<b>LT</b> IR	LT IR	<b>LG</b> IR	INA IR	<b>LG</b> IR	LG IR	<b>LG</b> IR	<b>LG</b> IR	<b>LG</b> IR	LG IR	<b>LG</b> IR	<b>LG</b> IR		14 14 0 1 0 0 0 0
Thomas, Ahmad	- -	IK -	- -	- -	IK   -	IK -	- -	- -	IK   -	- -	- IK	PS	PS	PS	PS		0 0 0 0
Thomas, Joe	SUB	SUB	SUB	SUB	INA	INA	INA	INA	SUB	SUB	SUB	SUB	SUB	ILB	SUB		11 1 0 4
Tonyan, Robert	- CLID	- CLID	- CLID	- CLID	-	- CLID	- CLID	-	-	- CLID	- CLID	- CLID	PS	PS	PS		0 0 0 0
Vogel, Justin Waters, Herb	SUB IR	SUB IR	SUB	SUB IR	SUB IR	SUB IR	SUB IR	SUB IR	SUB IR		15 0 0 0 0 0 0 0						
Whitehead, Jermaine		PS	PS	PS	PS	PS	SUB	SUB	SUB	SUB	SUB	SUB	SUB	SUB	SUB		9 0 0 0
Williams, Jamaal	SUB	SUB	SUB	RB	RB	RB	RB	RB	RB		15 6 0 0						
Yancey, DeAngelo	PS	PS	PS	PS	PS	PS	PS	PS	PS		0 0 0 0						

## SEASON-HIGHS/W-L BREAKDOWN

#### **INDIVIDUAL**

Longest Scoring Run — 46, A.Jones, Oct. 22 vs. New Orleans Longest Non-Scoring Run — 25, J.Williams, Dec. 3 vs. Tampa Bay

Longest Scoring Pass — 55, B.Hundley to D.Adams, Nov. 26 at Pittsburgh Longest Non-Scoring Pass — 72, A.Rodgers to G.Allison, Sept. 24 vs. Cincinnati

Longest Kickoff Return — 34, T.Davis, two times, most recently Dec. 23 vs. Minnesota Longest Punt Return — 65, T.Davis, Dec. 10 at Cleveland Longest Interception Return — 21t, D.Randall, Oct. 8 at Dallas Longest Fumble Return — 63, C.Matthews, Oct. 15 at Minnesota

Longest Punt - 62, J. Vogel, Sept. 28 vs. Chicago

Longest Field Goal — 50, M.Crosby, Nov. 12 at Chicago Most Field Goals Attempted — 4, M.Crosby, Nov. 12 at Chicago Most Field Goals Made — 3, M.Crosby, Nov. 12 at Chicago

Most Touchdowns — 2, five times, most recently J.Williams, Nov. 26 at Pittsburgh Most Rushing Attempts — 21, J.Williams twice, most recently Dec. 3 vs. Tampa Bay Most Rushing Yards — 131, A.Jones, Oct. 22 vs. New Orleans

Most Passing Attempts — 50, A.Rodgers, Sept. 17 at Atlanta Most Completions — 35, B.Hundley, Dec. 10 at Cleveland Most Passing Yards — 343, A.Rodgers, Sept. 17 at Atlanta Most Touchdown Passes — 4, A.Rodgers, Sept. 28 vs. Chicago

Most Receptions - 10, D.Adams, Dec. 10 at Cleveland Most Receiving Yards — 126, D.Adams, Nov. 19 vs. Baltimore

Most Total Yards from Scrimmage — 138, A.Jones, Oct. 22 vs. New Orleans

Most Defensive Interceptions — 1, 11 times, most recently H.Clinton-Dix and J.Jones, Dec. 10 at Cleveland Most Tackles — 17. B.Martinez, Nov. 26 at Pittsburgh Most Solo Tackles — 13, B.Martinez, Oct. 22 vs. New Orleans Most Sacks — 3.0, N.Perry, Nov. 12 at Chicago

Most Passes Defensed — 3, five times, most recently J.Jones, Dec. 10 at Cleveland

#### <u>TEAM</u>

Offensive Most..

First Downs - 26, Sept. 10 vs. Seattle Rushing Attempts — 37, Nov. 12 at Chicago Rushing Yards — 199, Dec. 3 vs. Tampa Bay Pass Attempts — 50, Sept. 17 at Atlanta Completions - 35, Dec. 10 at Cleveland TDs Thrown — 4, Sept. 28 vs. Chicago Ints. Thrown — 3, three times, most recently Dec. 17 at Carolina

Net Passing Yards — 308, Sept. 17 at Atlanta

Offensive Plays — 74, two times, most recently Dec. 10 at Cleveland

Total Offense — 384, Dec. 17 at Carolina Time of Possession - 39:13, Sept. 10 vs. Seattle Turnovers — 5, Nov. 19 vs. Baltimore Fumbles - 4, Nov. 19 vs. Baltimore Fumbles Lost — 2, Nov. 19 vs. Baltimore

Longest Scoring Drives

Plays — 14, two times, most recently Dec. 3 vs. Tampa Bay Yards — 88, Oct. 8 at Dallas Time — 7:43, two times, most recently Oct. 8 at Dallas Shortest Scoring Drives

Plays — 1, Sept. 10 vs. Seattle Yards — 3, Sept. 28 vs. Chicago Time - 0:06, Sept. 10 vs. Seattle

Defensive Fewest...

First Downs Allowed — 12, Sept. 10 vs. Seattle Rushing Att. Allowed — 17, Nov. 12 at Chicago Rushing Yards Allowed — 55, Nov. 12 at Chicago Pass Att. Allowed — 25, Dec. 23 vs. Minnesota Pass Comp. Allowed — 14, two times, most recently Dec. 23 vs. Minnesota Net Passing Yards Allowed — 135, Sept. 10 vs. Seattle Total Plays Allowed — 48, Sept. 10 vs. Seattle Total Yards Allowed — 225, Sept. 10 vs. Seattle

Defensive Most..

Takeaways — 4, Sept. 28 vs. Chicago Interceptions - 2, four times, most recently Dec. 10 at Cleveland Fumbles Forced — 2, two times, most recently Nov. 6 vs. Detroit

Fumbles Recovered - 2, two times, most recently Oct. 8 at Dallas Passes Defensed — 9, two times, most recently Nov. 26 at Pittsburgh

Sacks — 7, Dec. 3 vs. Tampa Bay

	2017 regular season		2016	2016 regular season				egular sea	son	1992-present			
	<u>Home</u>	Road	Overall:	<u>Home</u>	Road	<u>Overall</u>	:	<u>Home</u>	Road	<b>Overall</b>	Home	Road	<u>Overall</u>
Overall	4-4	3-4	7-8	6-2	4-4	10-6	:	5-3	5-3	10-6	156-51-1	105-102	261-153-1
On Grass	4-4	2-2	6-6	6-2	3-2	9-4	:	5-3	4-3	9-6	:156-51-1	60-41	216-92-1
On Artificial Surfaces	0-0	1-2	1-2	0-0	1-2	1-2	:	0-0	1-0	1-0	: 0-0	45-63	45-63
In Open-Air Stadiums	4-4	2-3	6-7	6-2	3-2	9-4	:	5-3	4-2	9-5	:156-51-1	68-64	224-115-1
In Indoor Stadiums	0-0	1-1	1-1	0-0	1-2	1-2	:	0-0	1-1	1-1	: 0-0	37-38	37-38
vs. Division Opponents	1-2	1-1	2-3	3-0	2-1	5-1	-:	0-3	3-0	3-3	: 68-19-1	49-38	117-57-1
vs. NFC	3-3	2-3	5-6	5-1	3-3	8-4	:	3-3	4-2	7-5	120-35-1	80-75	200-110-1
vs. AFC	1-1	1-1	1-2	1-1	1-1	2-2	÷	2-0	1-1	3-1	36-16	25-27	61-44
When scoring first	1-1	2-0	3-1	6-0	4-1	10-1	:	5-2	3-0	8-2	111-20-1	65-36	176-56-1
When Opponent scored first	3-3	1-4	4-7	0-2	0-3	0-5	÷	0-1	2-3	2-4	44-31	40-66	84-97
In overtime	2-0	1-0	3-0	0-0	0-0	0-0	:	0-0	0-0	0-0	7-3-1	2-5	9-8-1
When leading after first quarter	1-1	0-1	1-2	5-0	1-1	6-1	:	5-2	3-1	8-3	95-15-1	54-25	149-40-1
When leading at halftime	2-1	1-1	3-2	6-0	2-1	8-1	:	5-0	3-0	8-0	123-10	80-28	203-38
When leading after third quarter	3-0	1-0	4-0	5-0	4-0	9-0	:	4-0	4-0	8-0	129-5	93-22	222-27
When trailing after first quarter	1-2	1-0	2-2	0-2	0-3	0-5	:	0-0	1-2	1-2	27-26	19-47	46-73
When trailing at halftime	2-3	2-2	3-5	0-2	1-3	1-5	:	0-2	2-3	2-5	24-35-1	21-63	45-98-1
When trailing after third quarter	1-4	2-3	3-7	0-2	0-4	0-6	:	1-3	1-3	2-6	: 17-43-1	9-78	26-121-1
When tied at halftime	0-0	0-1	0-1	0-0	1-0	1-0	:	0-1	0-0	0-1	9-6	4-10	13-16
On Thursday	1-0	0-0	1-0	1-0	0-0	1-0	:	0-1	1-0	1-1	6-1	5-7	11-8
On Friday	0-0	0-0	0-0	0-0	0-0	0-0	÷	0-0	0-0	0-0	: 0-0	1-0	1-0
On Saturday	0-1	0-0	0-1	1-0	0-0	1-0	:	0-0	0-0	0-0	2-1	2-0	4-1
On Sunday/Early Games	1-2	2-2	3-4	2-0	2-1	4-1	:	1-1	1-1	2-2	93-27-1	49-49	142-76-1
On Sunday/Late Afternoon Games	2-0	1-0	3-0	1-2	0-1	1-3	:	2-0	3-1	5-1	30-13	24-22	54-35
On Sunday/Night Games	0-0	0-2	0-2	1-0	1-2	2-2	:	1-1	0-1	1-2	13-3	11-9	24-12
On Monday	0-1	0-0	0-1	0-0	1-0	1-0	:	1-0	0-0	1-0	: 12-7	12-13	24-20
When Packers had 100-yard rusher	1-1	1-0	2-1	1-0	1-0	2-0	:	2-1	1-0	3-1	: 40-11-1	31-9	71-20-1
When Packers had 100-yard receiver	1-1	0-0	1-1	6-0	2-2	8-2	:	2-1	2-0	4-1	: 76-17	45-34	121-51
When Packers had 300-yard passer	2-0	0-1	2-1	2-0	2-2	4-2	:	1-1	0-1	1-2	· 40-13	33-23	73-36
When Opponent had 100-yard rusher	1-1	2-0	3-1	0-1	0-2	0-3	:	2-0	1-1	3-1	: 26-22-1	22-30	48-52-1
When Opponent had 100-yard receiver	1-2	0-3	1-4	2-0	1-3	3-3	:	2-0	2-2	4-2	49-18	29-40	78-58
When Opponent had 300-yard passer	0-2	0-1	0-3	2-0	3-1	5-1	:	1-0	0-1	1-1	25-9	18-21	43-30

## TRANSACTIONS BY DATE

1/24	Signed C Jacob Flores, LB Reggie	5/19	Signed S Josh Jones.	9/5	Signed DT Quinton Dial; Released DT	11/14	Signed LS Brett Goode; Released LS
	Gilbert, WR Antwan Goodley, LB Derrick Mathews, G Lucas Patrick, DT Brian Price, TE Book Sandland	8/5 8/5	Signed TE Emanuel Byrd. Placed CB Herb Waters on injured	9/12	Christian Ringo. Released CB LaDarius Gunter; Activated WR Geronimo Allison from	11/18	Derek Hart. Signed FB Joe Kerridge to the active
1/27 2/7 2/8	DT Brian Price, TE Beau Sandland and S Jermaine Whitehead. Signed LS Taybor Pepper. Released RB James Starks. Released CB Sam Shields.	8/8 8/12 8/13	reserve. Released DT Letroy Guion. Signed LS Brett Goode. Placed TE Beau Sandland on injured reserve.	9/13	exempt status.  Signed G/T Adam Pankey to the active roster from the practice squad; Released DT Ricky Jean Francois; Signed G Darrell Greene to the prac-	11/22	roster from the practice squad; Activated T Jason Spriggs from injured reserve; Placed T Bryan Bulaga on injured reserve. Signed T Francis Kallon to the practice
2/7 2/8 3/8 3/9 3/10	Re-signed P Jacob Schum. Re-signed LB Nick Perry. Re-signed T/G Don Barclay; Signed TE Martellus Bennett.	8/15 8/28	Claimed DE Shaneil Jenkins off waivers from the Seattle Seahawks. Released DE Shaneil Jenkins. Released LS Derek Hart, WR Colby	9/21	signed G Darrell Greene to the practice squad. Signed DT Ricky Jean Francois; Placed T Jason Spriggs on injured reserve.	11/28	squad. Released T Francis Kallon and LB Derrick Matthews from the practice squad.
3/11 3/14	Signed TE Lance Kendricks. Re-signed LB Jayrone Elliott.	9/2	Pearson and RB William Stanback. Released G Kofi Amichia, CB Donatello	9/25	Signed LS Taybor Pepper; Placed LS Brett Goode on injured reserve.	11/29	Signed LB Ahmad Thomas to the prac- tice squad.
3/15	Re-signed RB Joe Kerridge and LB Jordan Tripp; Signed CB Davon	0,2	Drawn TF Emanual Dwd OD Ica	9/26	Signed T Ulrick John from Arizona's	11/30	Signed CB Raysean Pringle to the
3/20 3/23 3/24 3/29 3/31 4/5 4/11	House. Re-signed LB Joe Thomas. Re-signed RB Christine Michael.		Gallahan, LB Johnathan Calvin, WR Michael Clark, WR Montay Crockett, WR Malachi Dupre, G Thomas Evans, LB Reggie Gilbert, G Geoff Gray, LB Cody Heiman, DT Calvin Hertelou, QB Taysom Hill, CB Daquan Holmes, T Robert Leff, LB Josh Letuligasenoa, DT Jarab Luprérat LB Dorady.	10/16	practice squad; Placed T Kyle Murphy on injured reserve. Signed QB Joe Callahan to the active roster; Placed CB Quentin Rollins on injured reserve.	12/1	practice squad. Signed WR Michael Clark to the active roster from the practice squad; Placed RB Ty Montgomery on injured
3/29 3/31	Signed DT Ricky Jean Francois. Signed G Justin McCray. Signed LS Derek Hart. Re-signed RB Don Jackson.		Taysom Hill, CB Daquan Holmes, T	10/17	Signed QB Jerod Evans to the practice squad	12/5	reserve. Signed TE Robert Tonyan to the practice squad.
4/5 4/11	Released CB Makinton Dorleant.		Mathews, WR Max McCaffrey, G/T	10/20	Placed QB Aaron Rodgers on injured reserve.	12/6	Activated CB Demetri Goodson from reserve/physically unable to perform;
4/13 4/14	Re-signed DT Christian Ringo. Re-signed WR Geronimo Allison.		Adam Pankey, TE Aaron Peck, RB Kalif Phillips, DT Brian Price, CB	10/21	Signed S Jermaine Whitehead to the active roster from the practice squad.	10110	Placed CB Kevin King on injured reserve.
4/26 5/1	Signed G Jahri Evans. Released RB Don Jackson and RB		Raysean Pringle, S Aaron Taylor, LB Jordan Tripp, S Jermaine Whitehead	10/24	Signed WR Max McCaffrey to the prac- tice squad; Released G/T Don Barclay	12/13	Signed WR Colby Pearson to the prac- tice squad.
5/5	Christine Michael. Signed G Kofi Amichia, WR Malachi Dupre, RB Aaron Jones, RB Devante		and WR DeAngelo Yancey; Placed LB Vince Biegel and CB Demetri Goodson on reserve/physically	10/30	from injured reserve. Signed FB Joe Kerridge to the practice squad; Released G Darrell Greene	12/16	Activated QB Aaron Rodgers from injured reserve; Released QB Joe Callahan.
5/5	Mays and WR DeAngelo Yancey. Signed CB Donatello Brown, LB Johnathan Calvin, WR Michael Clark, WR Montay Crockett, G Thomas		unable to perform; placed FB Joe Kerridge and LB David Talley on injured reserve; Placed WR Geronimo Allison on the reserve/suspended list.	11/1 11/3	from the practice squad. Released DT Ricky Jean Francois. Activated LB Vince Biegel from reserve/ physically unable to perform; Signed	12/19	Signed QB Joe Callahan; Placed QB Aaron Rodgers on injured reserve; Released FB Joe Kerridge from the active roster; Released QB Jerod
	Evans, G Geoff Gray, LB Cody Heiman, QB Taysom Hill, DT Izaah Lunsford, G/T Adam Pankey, TE Aaron Peck, RB Kalif Phillips, CB	9/3	Signed LB Ahmad Brooks; Claimed LB Chris Odom off waivers from the Atlanta Falcons; Placed G/T Don Barclay on injured reserve; Traded LB		LS Derek Hart; Signed CB Donatello Brown to the active roster from the practice squad; Signed TE Emanuel Byrd to the practice squad; Placed S	12/20 12/21	Evans from the practice squad. Signed C Dillon Day. Signed FB Joe Kerridge to practice squad.
5/8	Lenzy Pipkins, CB David Rivers and P Justin Vogel. Signed LB Josh Letuligasenoa,	9/3	Jayrone Elliott to the Dallas Cowboys. Signed G Kofi Amichia, CB Donatello Brown, QB Joe Callahan, WR Michael	11/8	Kentrell Brice and LS Taybor Pepper on injured reserve. Waived TE Martellus Bennett.	12/22	Signed LB Reggie Gilbert to the active roster; Placed CB Demetri Goodson on injured reserve.
5,0	CB Raysean Pringle, RB William Stanback, LB David Talley and S Aaron Taylor; Released WR Antwan		Clark, LB Reggie Gilbert, DT Izaah Lunsford, LB Derrick Mathews, G/T Adam Pankey, S Jermaine Whitehead	11/11 11/13	Released LB Derrick Mathews from the practice squad. Signed LB Derick Mathews to the prac-		5g 04 1000110.
5/11	Goodley and LS Taybor Pepper. Signed CB Kevin King.		and WR DeAngelo Yancey to the practice squad.	11/10	tice squad.		

## TRANSACTIONS BY PLAYER

	Evans, Thomas - G 5/5/17 Signed Flores, Jacob - C 1/24/17 Signed Gilbert, Reggie - LB 1/24/17 Signed 9/2/17 Released 9/3/17 Signed to practice squad 1/22/2/17 Signed to active roster Goode, Brett - LS 8/12/17 Signed to active roster Goode, Brett - LS 8/12/17 Placed on injured reserve 11/14/17 Signed 9/21/17 Placed on injured reserve 11/14/17 Signed Goodson, Demetri - CB 12/6/17 Activated from reserve/PUP 12/22/17 Placed on injured reserve Godley, Antwan - WR 1/24/17 Signed 1/24/17 Signed Guion, Letroy - DT 8/8/17 Released Gunter, LaDarius - CB 9/12/17 Released Gray, Geoff - G 5/5/17 Signed 9/2/17 Released Gray, Geoff - G 9/13/17 Signed 10/30/17 Released Greene, Darrell - G 9/13/17 Signed 11/3/17 Signed 11/3/17 Signed 11/3/17 Signed 11/3/17 Signed 11/3/17 Signed 11/14/17 Released Heiman, Cody - LB 5/5/17 Signed 9/2/17 Released Huit, Taysom - OB 3/15/17 Signed 9/2/17 Released Huit, Paysom - OB 3/15/17 Signed 9/2/17 Released House, Davon - CB 3/15/17 Signed 9/2/17 Released Jackson, Don - RB 4/5/17 Re-signed 5/1/17 Released Jean Francois, Ricky - DT 3/24/17 Released Jean Francois, Ricky - DT 3/24/17 Released Jenkins, Shaneil - DE 8/13/17 Signed 11/1/17 Released Jenkins, Shaneil - DE 8/13/17 Signed from Arizona's practice squad Jenkins, Shaneil - DE 8/13/17 Signed from Arizona's practice squad Jenkins, Shaneil - DE 8/13/17 Signed from Arizona's practice squad		
Allison, Geronimo - WR	Evans, Thomas - G	Kendricks, Lance - TE	Pipkins, Lenzy - CB
4/14/17 Re-signed	5/5/17 Signed	3/11/17 Signed	5/5/17 Signed
9/2/17 Placed on reserve/suspended list	Flores, Jacob - C	Kerridge, Joe - FB	Price, Brian - DT
9/12/17 Activated from exempt status	1/24/17 Signed	3/15/17 Re-signed	1/24/17 Signed
Alliicilla, Kuli - u 5/5/17 Signed	1/24/17 Signed	10/20/17 Placed oil illured reserve	9/2/17 Releaseu Pringle Raycean - CR
9/2/17 Released	9/2/17 Released	11/18/17 Signed to practice squad	5/8/17 Signed
9/3/17 Signed to practice squad	9/3/17 Signed to practice squad	12/19/17 Beleased	11/30/17 Signed to practice squad
Barclay, Don - T/G	12/22/17 Signed to active roster	12/21/17 Signed to practice squad	Ringo. Christian - DT
3/10/17 Re-signed	Goode, Brett - LS	King, Kevin - CB	4/13/17 Re-signed
9/3/17 Placed on injured reserve	8/12/17 Signed	5/11/17 Signed	9/5/17 Released
10/24/17 Released from injured reserve	9/21/17 Placed on injured reserve	12/6/17 Placed on injured reserve	Rivers, David - CB
Bennett, Martellus - IE	11/14/17 Signed	Letuligasenoa, Josh - LB	5/5/17 Signed
3/10/17 Signed	10/6/17 Activated from records (DLD)	5/8/17 Signed	Hoogers, Aaron - UB
Rignal Vinca - I R	12/0/17 Activated from reserve	Juneford Izaah - NT	12/16/17 Activated from injured reserve
11/3/17 Activated from reserve/PHP	Goodley, Antwan - WR	5/5/17 Signed	12/19/17 Placed on injured reserve
Brice, Kentrell - S	1/24/17 Signed	9/2/17 Released	Rollins, Quinten - CB
11/3/17 Placed on injured reserve	5/8/17 Released	9/3/17 Signed to practice squad	10/16/17 Placed on injured reserve
Brown, Donatello - CB	Guion, Letroy - DT	Mathews, Derrick - LB	Sandland, Beau - TE
5/5/17 Signed	8/8/17 Released	1/24/17 Signed	1/24/17 Re-signed
9/2/17 Released	Gunter, LaDarius - CB	9/2/17 Released	8/13/17 Placed on injured reserve
9/3/17 Signed to practice squad	9/12/17 Heleased	9/3/17 Signed to practice squad	Schum, Jacob - P
Rulana Rryan - T	5/5/17 Signed	11/11/17 Released Holli practice squad	Shielde Sam - CR
11/18/17 Placed on injured reserve	9/2/17 Released	11/28/17 Released from practice squad	2/8/17 Released
Byrd. Emanuel - TE	Greene. Darrell - G	Mays. Devante - RB	Springs, Jason - T
8/5/17 Signed	9/13/17 Signed to practice squad	5/5/17 Signed	9/21/17 Placed on injured reserve
9/2/17 Released	10/30/17 Released from practice squad	McCray, Justin - G	11/18/17 Activated from injured reserve
11/3/17 Signed to practice squad	Hart, Derek - LS	3/29/17 Signed	Stanback, William - RB
Callahan, Joe - QB	3/31/17 Signed	McCaffrey, Max - WR	5/8/17 Signed
9/3/17 Signed to practice squad	8/28/17 Released	9/2/17 Released	8/28/17 Heleased
10/16/17 Delegged	11/3/17 Deleased	Michael Christine - RR	2/7/17 Pologod
12/19/17 Signed to active roster	Heiman Cody - I R	3/23/17 Re-signed	Talley David - I R
Calvin. Johnathan - LB	5/5/17 Signed	5/1/17 Released	5/8/17 Signed
5/5/17 Signed	9/2/17 Released	Montgomery, Ty - RB	9/2/17 Placed on injured reserve
9/2/17 Released	Hill, Taysom - QB	12/1/17 Placed on injured reserve	Taylor, Aaron - S
Clark, Michael - WR	5/5/17 Signed	Murphy, Kyle - T	5/8/17 Signed
5/5/17 Signed	9/2/17 Released	9/26/17 Placed on injured reserve	9/2/17 Released
9/2/17 Keleased	HOUSE, DAVON - UB	Pankey, Adam - G/I	11/20/17 Signed to practice equal
12/1/17 Signed to active roster	Jackson Don - RR	0/0/17 Signed 0/2/17 Released	Thomas Inc. IR
Crockett Montay - WR	4/5/17 Re-signed	9/3/17 Signed to practice squad	3/20/17 Re-signed
5/5/17 Signed	5/1/17 Released	9/13/17 Signed to active roster	Tonvan, Robert - TE
9/2/17 Released	Jean Francois, Ricky - DT	Patrick, Lucas - Ğ	12/5/17 Signed to practice squad
Day, Dillon - C	3/24/17 Signed	1/24/17 Signed	Tripp, Jordan - LB
12/20/17 Signed	9/13/17 Released	Pearson, Colby - WR	3/15/17 Re-signed
Dorleant, Makinton - CB	9/21/17 Signed	8/28/17 Released	9/2/1/ Released
4/11/17 Released	I I / I / I / Heleased	Pack Agran - TE	Vogel, Justin - P
9/5/17 Signed	8/13/17 Claimed off waivers from SEA	5/5/17 Signed	Waters Herh - CR
Dupre. Malachi - WR	5/5/17 Released	9/2/17 Released	8/5/17 Placed on injured reserve
5/5/17 Signed	John, Ulrick - T	Pepper, Taybor - LS	Whitehead, Jermaine - S
9/2/17 Released	9/26/17 Signed from Arizona's practice squad	1/27/17 Signed	1/24/17 Signed
Elliott, Jayrone - LB	Jones, Aaron - RB	5/8/17 Released	9/2/17 Released
3/14/17 Re-signed	5/5/17 Signed	9/21/17 Signed	9/3/17 Signed to practice squad
9/3/1/ ITAGEG TO DAL	JUIIES, JUSII - 3 5/10/17	Porry Nick I P	Yanaay DaAngala MP
4/26/17 Signed	อ/าฮ/1/ อเฐแยน Kallon Francis - T	7/9/17 Re-signed	1 ancey, DEANGEN - WA 5/5/17 Signed
Fvans Jerod - OB	11/22/17 Signed to practice squad	Phillins, Kalif - RR	9/2/17 Released
10/17/17 Signed to practice squad	11/28/17 Released from practice squad	5/5/17 Signed	9/3/17 Signed to practice squad
12/19/17 Released from practice squad		9/2/17 Released	

#### THE LAST TIME

Regular-Season Games Only

**RUSHING** 

200 Yards Rushing, Individual

BY PACKERS — Ahman Green, Dec. 28, 2003, vs. Denver (218 yards) BY OPPONENT — Adrian Peterson, Dec. 2, 2012, vs. Minnesota (210 yards)

100 Yards Rushing, Individual
BY PACKERS — Jamaal Williams, Dec. 3, 2017, vs. Tampa Bay (113 yards)
BY OPPONENT — Isaiah Crowell, Dec. 10, 2017, at Cleveland (121 yards)

100 Yards Rushing, Individual, One Half BY PACKERS — Ty Montgomery, Dec. 18, 2016, at Chicago (123 yards in first half)

BY OPPONENT — Robert Kelley, Nov. 20, 2016, at Washington (102 yards in second half)

100 Yards Rushing and Receiving, Individual
BY PACKERS — Never
BY OPPONENT — Darrin Nelson, Nov. 13, 1983, at Minnesota (119 yards rushing, 137 receiving)

Two 100-Yard Rushers
BY PACKERS — Ryan Grant (106 yards) and DeShawn Wynn (106 yards), Dec. 28, 2008, vs. Detroit

BY OPPONENT — Tony Dorsett (149 yards) and Robert Newhouse (101 yards), Nov. 12, 1978, vs. Dallas at Milw.

Two 100-Yard Rushers and Two 100-Yard Receivers
BY PACKERS — Ryan Grant (106 yards) and DeShawn Wynn (106), Dec. 28, 2008, vs. Detroit, Donald Driver (111 yards) and Greg Jennings (101 yards), Dec. 28, 2008, vs. Detroit\* BY OPPONENT — Never

\*First time in NFL history

Four Touchdowns Rushing, Individual
BY PACKERS — Dorsey Levens, Jan. 2, 2000, vs. Arizona (8, 1, 5, 1 yards)
BY OPPONENT — DeAngelo Williams, Nov. 30, 2008, vs. Carolina (1, 1, 1, 1 yards)

Three Touchdowns Rushing, Individual
BY PACKERS — Ahman Green, Oct. 20, 2002, vs. Washington (24, 2, 8 yards)
BY OPPONENT — Robert Kelley, Nov. 20, 2016, at Washington (10, 1, 4 yards)

Two Touchdowns Rushing, Individual
BY PACKERS — Ty Montgomery, Dec. 18, 2016, at Chicago (4, 3 yards)
BY OPPONENT — Devonta Freeman, Sept. 17, 2017, at Atlanta (1, 2 yards)

PASSING

400 Yards Passing, Individual
BY PACKERS — Aaron Rodgers, Oct. 26, 2014, at New Orleans (418 yards)
BY OPPONENT — Philip Rivers, Oct. 18, 2015, vs. San Diego (503 yards)

300 Yards Passing, Individual
BY PACKERS — Aaron Rodgers, Sept. 24, 2017, vs. Cincinnati (313 yards)
BY OPPONENT — Ben Roethlisberger, Nov. 26, 2017, at Pittsburgh (351 yards)

Six Touchdown Passes, Individual

BY PACKERS — Aaron Rodgers, Nov. 9, 2014, vs. Chicago (1, 4, 73, 40, 56, 18

yards)
BY OPPONENT — Tommy Kramer, Sept. 28, 1986, at Minnesota (23, 13, 36, 2, 17, 7 yards)

Five Touchdown Passes, Individual

BY PACKERS — Aaron Rodgers, Sept. 28, 2015, vs. Kansas City (8, 3, 27, 4, 4,

BY OPPONENT — Matthew Stafford, Jan. 1, 2012, vs. Detroit (8, 13, 2, 5, 12 vards)

Four Touchdown Passes, Individual
BY PACKERS — Aaron Rodgers, Sept. 28, 2017, vs. Chicago (5, 2, 4, 8 yards)
BY OPPONENT — Cam Newton, Dec. 17, 2017, at Carolina (7, 30, 9, 13 yards)

Three Touchdown Passes, Individual
BY PACKERS — Brett Hundley, Dec. 10, 2017, at Cleveland (30, 1, 25 yards)
BY OPPONENT — Cam Newton, Dec. 17, 2017, at Carolina (7, 30, 9, 13 yards)

<u>Six Interceptions Thrown, Individual</u>
BY PACKERS — Tom O'Malley, Sept. 17, 1950, vs. Detroit
BY OPPONENT — Don Horn, Sept. 26, 1971, vs. Denver at Milw.

Five Interceptions Thrown, Individual

BY PACKERS — Brett Favre, Oct. 30, 2005, at Cincinnati BY OPPONENT — Russell Wilson, Dec. 11, 2016, vs. Seattle

Four Interceptions Thrown, Individual
BY PACKERS — Brett Favre, Dec. 25, 2005, vs. Chicago
BY OPPONENT — Russell Wilson, Dec. 11, 2016, vs. Seattle

**RECEIVING** 

10 or More Receptions, Individual

BY PACKERS — Davante Adams, Dec. 10, 2017, at Cleveland (10 receptions) BY OPPONENT — Le'Veon Bell (12 receptions) and Antonio Brown (10 receptions), Nov. 26, 2017, at Pittsburgh

200 Yards Receiving, Individual
BY PACKERS — Jordy Nelson, Sept. 14, 2014, vs. N.Y. Jets (209 yards)
BY OPPONENT — Adam Thielen, Dec. 24, 2016, vs. Minnesota (202 yards)

<u>100 Yards Receiving, Individual</u>

BY PACKERS — Davante Adams, Nov. 19, 2017, vs. Baltimore (126 yards) BY OPPONENT — Greg Olsen, Dec. 17, 2017, at Carolina (116 yards)

100 Yards Receiving, One Half, Individual

BY PACKERS — Geronimo Allison, Sept. 24, 2017, vs. Cincinnati (112 yards in second half and OT)

BY OPPONENT — Adam Thielen, Dec. 24, 2016, vs. Minnesota (142 yards in first half)

Two 100-Yard Receivers
BY PACKERS — Davante Adams (156 yards) and Jordy Nelson (126 yards), Nov. 13, 2016, at Tennessee

BY OPPONENT — Golden Tate (113 yards) and Marvin Jones (107 yards), Nov. 6, 2017, vs. Detroit

Four Touchdown Receptions, Individual
BY PACKERS — Sterling Sharpe, Nov. 24, 1994, at Dallas (1, 36, 30, 5 yards)
BY OPPONENT — Never

<u>Three Touchdown Receptions, Individual</u>
BY PACKERS — Randall Cobb, Sept. 28, 2015, vs. Kansas City (3, 4, 4 yards) BY OPPONENT — Vincent Jackson, Nov. 6, 2011, at San Diego (23, 5, 29 yards)

Two Touchdown Receptions, Individual
BY PACKERS — Davante Adams, Dec. 10, 2017, at Cleveland (1, 25 yards)
BY OPPONENT — Damiere Byrd, Dec. 17, 2017, at Carolina (9, 13 yards)

INTERCEPTIONS

Four Interceptions, Individual
BY PACKERS — Willie Buchanon, Sept. 24, 1978, at San Diego BY OPPONENT — Never

Three Interceptions, Individual

BY PACKERS — Tom Flynn, Oct. 28, 1984, vs. Detroit BY OPPONENT — Vencie Glenn, Dec. 27, 1992, at Minnesota

Two Interceptions, Individual

BY PACKERS — Ha Ha Clinton-Dix, Dec. 18, 2016, at Chicago BY OPPONENT — Harrison Smith, Dec. 23, 2017, vs. Minnesota

Interception Returned for Touchdown
BY PACKERS — Damarious Randall, Oct. 8, 2017, at Dallas (21 yards)
BY OPPONENT — William Jackson, Sept. 24, 2017, vs. Cincinnati (75 yards)

**TOUCHDOWNS** 

Five Touchdowns, Individual
BY PACKERS — Paul Hornung, Dec. 12, 1965, at Baltimore (2-, 9-, 3-yard runs; 50-, 65-yard receptions) BY OPPONENT — Never

Four Touchdowns, Individual

BY PACKERS — Dorsey Levens, Jan. 2, 2000, vs. Arizona (8-, 1-, 5-, 1-yard runs)

BY OPPONENT — DeAngelo Williams, Nov. 30, 2008, vs. Carolina (1-, 1-, 1-, 1-yard runs)

Three Touchdowns, Individual BY PACKERS — Randall Cobb, Sept.

- Randall Cobb, Sept. 28, 2015, vs. Kansas City (3-, 4-, 4-yard receptions)

BY OPPONENT — Robert Kelley, Nov. 20, 2016, at Washington (10-, 1-, 4-yard runs)

#### THE LAST TIME

#### FIELD GOALS/PATs

Five Field Goals Made, Individual
BY PACKERS — Mason Crosby, Nov. 22, 2015, at Minnesota (42, 47, 40, 42, 52) yards)

BY OPPONENT — Dan Bailey, Dec. 15, 2013, at Dallas (47, 23, 43, 50, 50 yards)

Four Field Goals Made, Individual

BY PACKERS — Mason Crosby, Nov. 22, 2015, at Minnesota (42, 47, 40, 42, 52) yards)

BY OPPONENT — Dan Carpenter, Dec. 14, 2014, at Buffalo (27, 51, 35, 48 yards)

**60-Yard Field Goal**BY PACKERS — Never
BY OPPONENT — David Akers, Sept. 9, 2012, vs. San Francisco (63 yards)

<u>50-Yard Field Goal</u>
BY PACKERS — Mason Crosby, Nov. 12, 2017, at Chicago (50 yards)
BY OPPONENT — Chris Boswell, Nov. 26, 2017, at Pittsburgh (53 yards)

BY PACKERS — Datone Jones, Oct. 11, 2015, vs. St. Louis (50-yard Greg

Zuerlein attempt)
BY OPPONENT — A'Shawn Robinson, Nov. 6, 2017, vs. Detroit (38-yard Mason Crosby attempt)

Two-Point Conversion
BY PACKERS — Aaron Rodgers, Oct. 30, 2016, at Atlanta
BY OPPONENT — Antonio Brown, Nov. 26, 2017, at Pittsburgh (pass from Ben Roethlisberger)

**Point After Touchdown Missed** 

BY PACKERS — Mason Crosby, Oct. 8, 2017, at Dallas (second attempt, wide left) BY OPPONENT — Chris Boswell, Nov. 26, 2017, at Pittsburgh (first attempt, wide

Blocked Point After Touchdown
BY PACKERS — Kenny Clark, Oct. 22, 2017, vs. New Orleans (Wil Lutz, second attempt)

BY OPPONENT — Ra'Shede Hageman, Dec. 8, 2014, vs. Atlanta (Mason Crosby, fifth attempt)

#### **PUNTING**

70-Yard Punt
BY PACKERS — Tim Masthay, Dec. 18, 2011, at Kansas City (71 yards)
BY OPPONENT — Jon Ryan, Sept. 24, 2012, at Seattle (73 yards)

BY PACKERS — Justin Vogel, Oct. 22, 2017, vs. New Orleans (60 yards) BY OPPONENT — Pat McAfee, Nov. 6, 2016, vs. Indianapolis (67 yards)

BY PACKERS — Jamari Lattimore, Nov. 4, 2013, vs. Chicago (Adam Podlesh, punter)

BY OPPONENT — Bryan Braman, Nov. 16, 2014, vs. Philadelphia (Tim Masthay, punter)

10 Punts, Individual
BY PACKERS — Jon Ryan, Nov. 19, 2006, vs. New England (10 punts; 459 yards)
BY OPPONENT — Chris Kluwe, Dec. 21, 2006, vs. Minnesota (10 punts; 434 yards)

No Punts
BY PACKERS — Oct. 26, 2014, at New Orleans
BY OPPONENT — Nov. 6, 2017, vs. Detroit

#### OTHER SPECIAL TEAMS

Kickoff Returned for Touchdown
BY PACKERS — Randall Cobb, Sept. 8, 2011, vs. New Orleans (108 yards) BY OPPONENT — Jordan Todman, Nov. 6, 2016, vs. Indianapolis (99 yards)

Punt Returned for Touchdown
BY PACKERS — Micah Hyde, Dec. 28, 2014, vs. Detroit (55 yards)
BY OPPONENT — Marcus Thigpen, Dec. 14, 2014, at Buffalo (75 yards)

Blocked (Opponent) Field Goal Returned for Touchdown
BY PACKERS — Willie Buchanon, Dec. 17, 1972, at New Orleans (57 yards)
BY OPPONENT — Shawn Springs, Nov. 1, 1999, vs. Seattle (61 yards)

BIocked Punt Returned for Touchdown
BY PACKERS — Dezman Moses, Oct. 28, 2012, vs. Jacksonville (0 yards; Bryan

Anger, punter)
BY OPPONENT — DeVier Posey, Oct. 14, 2012, at Houston (0 yards; Tim Masthay, punter)

Recovered Own Onside Kick Attempt

BY PACKERS — Marwin Evans, Dec. 17, 2017, at Carolina (Mason Crosby,

BY OPPONENT — Jayron Kearse, Dec. 24, 2016, vs. Minnesota (Kai Forbath, kicker)

#### OTHER DEFENSE

Shutout Posted
BY PACKERS — Oct. 31, 2010, at N.Y. Jets (9-0)
BY OPPONENT — Dec. 23 2017, vs. Minnesota (16-0)

Fumble Returned for Touchdown
BY PACKERS — Dean Lowry, Dec. 3, 2017, vs. Tampa Bay (62 yards)
BY OPPONENT — Desmond Trufant, Sept. 17, 2017, at Atlanta (15 yards)

<u>Safety Scored</u> BY PACKERS — Team, Dec. 28, 2014, vs. Detroit (Matthew Stafford penalized

for intentional grounding in end zone)
BY OPPONENT — Malik Jackson, Nov. 1, 2015, at Denver (Richard Rodgers tackled in end zone)

Five Sacks, Individual

BY PACKERS — Vonnie Holliday, Dec. 22, 2002, vs. Buffalo BY OPPONENT — Antwan Odom, Sept. 20, 2009, vs. Cincinnati

Four Sacks, Individual
BY PACKERS — Kabeer Gbaja-Biamila, Jan. 2, 2005, at Chicago
BY OPPONENT — Chris Clemons, Sept. 24, 2012, at Seattle

Three Sacks, Individual

BY PACKERS — Nick Perry, Nov. 12, 2017, at Chicago BY OPPONENT — Dwight Freeney, Dec. 27, 2015, at Arizona

#### **MISCELLANEOUS**

No Penalties
BY PACKERS — Nov. 4, 2013, vs. Chicago
BY OPPONENT — Dec. 14, 1997, at Carolina

Game Without Touchdown
BY PACKERS — Dec. 23, 2017, vs. Minnesota
BY OPPONENT — Sept. 10, 2017, vs. Seattle

50 Points, Game

BY PACKERS — 53, Nov. 16, 2014, vs. Philadelphia BY OPPONENT — 51, Nov. 24, 2008, at New Orleans

40 Points, Game
BY PACKERS — 43, Dec. 8, 2014, vs. Atlanta
BY OPPONENT — 42, Nov. 20, 2016, at Washington

**500 Yards Total Offense**BY PACKERS — 502, Dec. 8, 2014, vs. Atlanta
BY OPPONENT — 515, Nov. 20, 2016, at Washington

Tie Game

Green Bay 26, Minnesota 26, Nov. 24, 2013

GREEN BAY, Wis. (AP) — Mike Daniels can be a man of few words. The defensive lineman's play on the football field speaks volumes as to how important he has become to the Green Bay Packers.

Daniels' strip-sack of Plassell Wilson deep in Seattle territory in the third quarter set up Ty Montgomery's 6-yard touchdown run on the next play to spark the Packers' 17-9 win on Sunday over the Seahawks.

A marquee season opener between two NFC heavyweights turned into a defensive slugfest, with Daniels landing the momentum-swinging punch.

No talk about double moves or stunts. Daniels said he just flact-out beat guard Luke Joeckel to wreak havoc in the backfield.

Packers GB Aaron Rodgers was 28 of 42 for 311 yards and added a 32-yard douchdown pass to Jondy Nelson to make it an eight-point game late in the third quarter. Rodgers went deep to his favorite receiver on a free play that was extended after Seattle was flagged for having too many

men on the field

But the Green Bay defense fueled the victory.

Seattle managed just three field goals. Wilson was held to 14 of 27 for 158 yards. The Packers held decisive edges in total yardage (370-225) sand first downs (26-12). Green Bay held the ball for 39 minutes.

Rodgers' regular-season streak of passes without an interception ended at a career-high 251. The Seahawks' defense, reinforced by the return of safety Earl Thomas, bottled up receivers from making many big plays and put plenty of pressure on Rodgers.

But the Packers started denting Seattle with runs or quick passes to Nelson, Randall Cobb and Montgomery in the second half, chewing up

The Packers again found a way to contain the Seahawks' dual-threat quarterback at Lambeau Field. He was 14 of 27 for 158 yards, and ran for 40 yards on two carries. Wilson was sacked three times, and was under pressure on many other plays.

In December on the same field, Wilson threw five interceptions — three of which deflected off the hands of receivers — in a 38-10 loss.

Seattle cornerback Jeremy Lane was ejected after referee John Parry said he threw a punch during a scrum with Packers receiver Davante

The tussle occurred around the Packers 30 during a play in which Nazair Jones intercepted Rodgers at 9:26 of the first quarter. It was Rodgers' first interception since Nov. 13, 2016, at Tennessee.

OFFICIALS — Referee: John Parry (132); Umpire: Mark Pellis (131); Down Judge: Michael Spanier (90); Line Judge: Jeff Seeman (45); Field Judge: David Meslow (118); Side Judge: Keith Washington (7); Back Judge: Perry Paganelli (46); Replay Official: James Oldham STARTING LINEUPS

Out Time         Play Description (Extra Point) (Orive Info)         Visitor         Home           2 0:00         B.Walsh 33 yd. Field Goal (8-74, 0:55)         3         0           3 10:33         T.Montgomery 6 yd. run (M.Crosby kick)         3         7           3 4:20         B.Walsh 21 yd. Field Goal (11-71, 6:13)         6         7           3 0:17         J.Nelson 32 yd. pass from A.Rodgers (M.Crosby kick) (9-75, 4:03)         6         14           4 8:01         M.Crosby 40 yd. Field Goal (12-53, 5:37)         6         17           4 8:01         B.Walsh 41 yd. Field Goal (7-52, 1:44)         9         17		### FIELD GOALS (made (.) & missed)  M. Crochy (40)	GREEN BAY SUBSTITUTIONS — K 2 M.Crosby, P 8 J.Vogel, WR 11 T.Davis, CB 20 K.King, FB 22 A.Ripkowski, CB 24 Q.Rollins, S 25 M.Krans, S 27 J.Jones, S 29 K.Brice, RB 30 J.Williams, RB 32 D.Mays, CB 36 L.Gunter, LB 48 J.Thomas, LB 51 K.Fackrell, LB 55 A.Brooks, LS 61 B.Goode, G 64 J.McCray, T 78 J.Spriggs, TE 82 R.Rodgers, WR 83 J.Janis, TE 84 L.Kendricks, LB 98 C.Odom, DT 99 R.Jean Francois. DID NOT. PLAY — QB 7 B.Hundley, INACTIVES — CB 28 J.Hawkins, RB 33 A.Jones, CB 41 L.Pipkins, G 62 L.Patrick, T 75 B.Bulaga, DT 90 M.Adams, DT 91 Q.Dial.	E.Thomas	RCB 20 J.Lane WR 17 D.Adams RCB 23	P.Richardson LCB 25 R.Sherman WR 18 R.Cobb LCB 31 D.House	MLB 54 B.Wagner RT 68 K.Murphy ILB 50	vinski OLB 52 T.Garvin RG 73 J.Evans ILB 47	L.Joeckel RDT 91 S.Richardson LG 65 L.Taylor DT 76 M.Daniels J.Britt RDE 56 C.Avril C 63 C.Linslev LOLB 52 C.Matthews	bo LDT 90 J.Reed LT 69 D.Bakhtiari NT 97	Iwin LDE 72 M.Bennett WR 87 J.Nelson DE (	Defense Offens	Seattle Seahawks  Green Bay Packers  Green Bay Packers	Judge: David Meslow (118); Side Judge: Keith Washington (7); Back Judge: Perry Paganelli (46); Replay Official: James Oldham
By Rushing 3 8 By Passing 3 18 By Passing 8 16 By Penalty 1 2 THIRD-DOWN EFFICIENCY 3-12-25% 9-16-56% FOURTH-DOWN EFFICIENCY 0-0-0% 0-0-0% TOTAL NET YARDS 225 370	Visitor         Home           Seahawks         Packers           TOTAL FIRST DOWNS         12	Total 1 1 0 0 0 0 0 0 0 0 0	FUMBLES FumLost Rec Yds TD FF Rec Yds TDBds R.Wilson 1 1 0 0 0 0 0 0 0 0	Own Onn Out			30.3	RETURNS NO YDS AVG FC LG TD	Returns 1 7 7.0 4 7 0	7 7.0 4 7 0	EC IO		599	NO YDS AVG NET TB IN20 LG
Net Punting Aven TOTAL RETURN  No. and Yards P  No. and Yards K  No. and Yards K  No. and Yards K  No. and Yards I  PENALTIES Num	FGs - PATs had	Total				Returns	(t'back)	KICK BETURNS	(downed) Returns	T.Davis	PIINT RETIIRNS		J.Vogel Total	PUNTING NO

M.Daniels
Q.Rollins
D.Randall
N.Perry
M.Burnett
B.Martinez
H.Clinton-Dix

LTI Sck OBH FE 91.5-12 2 1 91.5-12 2 1 7 0-0 0 0 7 0-0 0 0 7 1.5-11 4 0 5 0-0 0 0 1 4 0-0 0 0 0 4 0-0 1 0

0000000

\_\_\_O

C.Matthews D.House J.Ryan K.King K.Fackrell

0 F

00000 **1**0-00-B

**59** 

**GREEN BAY DEFENSIVE STATISTICS (official)** 

Activity of purpose of the plant influence of the plant o	B.warunez C.Matthews J.Ryan K.Brice M.Burnett N.Perry Q.Dial D.House	Packers H.Clinton-C	Falcons Falcons Falcons Packers Falcons Falcons Falcons	<b>Team</b> Falcons Packers Falcons	VISITOR: HOME:	M.Crosby	J.Jones, CI J.Jones, CI WR 81 G.A A.Pankey, I 90 M.Adam	WR 18 WR 17 QB 12 RB 88		WR 8.	OFFIC	On the for what a The Pa	Rodgers a 36-yard ga the 36. Ryan h	The Pa for Rodge Packers lo Atlanta	Jones involved not only scoon the on the ohaled in two make it 7-0.	In the t roof was c They w	ATLAN the way to and a touc quarterbac Back ir a 44-21 bl
RISHING   Color   Bay Backers   Color   Colo	υ τι τι 4 4 ω ω ω 0 0 0 0 0 0 0 0 0	UI 55 1	3:21 0:19 14:04 9:33 4:19 12:42	Time 9:51 3:43 11:10	Green Bay Pao Atlanta Falcon		IAY SUBSTITUTION 3 28 J.Hawkins, RB 30, 3 18 J.Hawkins, RB 30, 3 28 J.Hawkins, RB 30, 4 B 28 C.Odom. INACT 18.	R.Cobb R 7 D.Adams C 2 A.Rodgers S 3 T.Montgomery F	C.Linsley J.Evans J.McCray M.Bennett	ifens J.Ne K.M	ALS — Referee: Walt Judge: John Jenkins Green Bay Pa	second play of the secc ppeared an incomplete ckers finally showed a	nd the Packers near the lin – pushed Green Bay it Mohamed Sanu with	ckers (1-1) responded s and his offense, which is a steveral more players led 17-7 after Freeman	lved in the offense. Fre cored a defensive touch copening possession, R wo passes for 53 yard:	irst regular-season NFL pen – the Falcons put of ere ahead 24-7 at half	TA (AP) — Matt Ryan a 34-23 victory Sunday a 34-23 victory Sunday hdown, Devonta Freem k Aaron Rodgers that vandanary at the Georgi January at the Packers.
RISHING   Color   Bay Backers   Color   Colo	515-15.5 1 0 0 0 0 0 0 0 0 0 0 0 0 0 0 0 0 0 0	GREEN BA  TI Sck QBH FF  6 0-0 0 0	Bryant 51 yd. Field Go Coleman 3 yd. pass fro Trufant 15 yd. fumble i Crosby 28 yd. Field Go Bryant 53 yd. Field Go Adams 33 yd. pass fro	lay Description (Exi Freeman 1 yd. run (M.I Montgomery 1 yd. run Freeman 2 yd. run (M.I	s S	(28)	S — K 2 M.Crosby, P. J.Williams, RB 33 A.Jo , WR 83 J.Janis, TE 84 IVES — RB 32 D.May	CB 23 D.Randall B 24 Q.Rollins S 29 K.Brice 21 H.Clinton-D	31 50 31	97 76	Anderson (66); Umpire (117); Side Judge: Lai ckers	nd halt, Hodgers was h pass. But Trufant wise bit of life with a couple	end of the first half. I back to its own 3 bef a 21-yard pass, setting	with a 75-yard drive on the was missing both of during the game.  It is second TD run from the control of the cond TD run from the cond	eman rushed for 84 ya Idown, he came up wit yan guided a nine-play, s and the Falcons didn	game at \$1.5 billion Non quite a show to man time and 31-7 less that	nd the Atlanta Falcons I night. The rematch of an had a couple of sco vas ruled a fumble. a Dome, Atlanta earned
RISHING   Color   Bay Backers   Color   Colo	000-000	Y DEFENSIVE SI  FR Int PD  O 0-0 0 0.R	al (7-58, 3:53) al (7-58, 3:53) m M.Ryan (M.Bryant kick) veturn (M.Bryant kick) val (11-65, 4:31) al (10-40, 5:14) m A.Rodgers (pass failing A.Rodgers (M.C.)	tra Point) (Drive Info Bryant kick) (9-86, 5:09 (M.Crosby kick) (11-75 Bryant kick) (10-87, 4:1		LD GOALS (made (	8 J.Vogel, WR 11 T.Daves, LB 47 J.Ryan, LB 4 L.Kendricks, DT 91 Q.s, CB 41 L.Pipkins, LB 4	×			: Carl Paganelli (124); [ rd Hayes (125); Back Ju STARTING LIN	It by 2016 sack leader \ y scooped it up and sc of fourth-quarter touc	'hree penatties in four ore Rodgers lofted a p Jup a 3-yard scoring p	of their own, capped by fits starting tackles and 2 yards out and Matt	rds, and Tevin Colemar h a crucial interception 86-yard drive that was t get to third down unt	ercedes-Benz Stadium k the occasion n a minute into the thi	picked up where they last season's NFC char last season's NFC char ring runs, and Desmor a trip to the Super Bo
RISHING   Color   Bay Backers   Color   Colo	all 2 2 2 2 2 8 8 8 8 8 8 8 8 8 8 8 8 8 8	TATISTICS (official Line of the control of the cont	ick) (4-36, 0:28) d) (13-75, 6:37)	ك <u>ا</u> (6:08) (2)		) & missed) M.Brvant	vis, CB 20 K.King, FB 22 18 J.Thomas, LB 51 K.Fa Dial, DE 94 D.Lowry. <b>DI</b> 35 A.Brooks, T 69 D.Bak	WR 12 M.Sa. QB 2 M.Ry. RB 24 D.Fre WR 18 T.Gab	81 73 81	11 67	Down Judge: Jerod Philli dge: Gregory Wilson (11 EUPS	Vic Beasley Jr. attemptir ooted into the end zone ndowns, including Rodg	plays – one a disputed ass down the right side ass to Coleman with 24	y Ty Montgomery's 1-y d lost receiver Jordy No Bryant's 51-yard field	n chipped in with 42 on near the end of the first reminiscent of the leag il they were at the Gree	<ul> <li>and the first sporting</li> <li>rd quarter. Ryan threw</li> </ul>	eft off against the Green mpionship game was es id Trufant darted to the wl by racing to a 31-0 e
RISHING   Color   Bay Backers   Color   Colo	1 3 0-0 0 3 0-0 0 3 0-0 0 3 0-0 1 2 0.5-5.5 1 0-0 0 1 0-0 8 60 3-29	IFL II Sck				(51) (5	A.Ripkowski, S 25 M.E. ackrell, LS 61 B.Goode, D.NOT PLAY — QB 7 chtiari, T 75 B.Bulaga, T	nu CB an CB eman S	tzer ler		ps (6); Line Judge: Byro 19); Replay Official: Billy Atlanta Falcons	g to throw, the ball wob of for what was ruled a 1 gers' 300th career scori	offensive pass interfered in that was picked off seconds remaining.	ard TD run. But it was elson early on with a qu goal. Then, the game to	the ground plus a touch t half. ue's highest-scoring tea n Bay 1. Freeman powe	event in which the facili for 201 yards in the fir	Bay Packers, building a sentially a repeat: Ryan end zone off an attemp adge early in the third q
Carrier   Bay Packers   Carrier	• • • • • • • • • • • • • • • • • • •	EE ER Int		_	00	3)	vans, S 27 G 62 L.Patrick, 7 B.Hundley, G 77 78 J.Spriggs, DT	23 R.Alford 21 D.Trufant 37 R.Allen 22 K.Neal	99 A.Clayborn 44 V.Beasley 45 D.Jones 59 D.Campbell	92 32 6	n Boston (18); Field Smith	bling out of his hand 5-yard touchdown. ng pass.					
LG   TD   PUSHING   ATT CMP PUS SKVD TO LG   LG   LG   LG   LG   LG   LG   LG	Times thrown - y Gross yards pass PASS ATT-COMF Average gain per KICKOFFS Number a Had Blocked	NET YARDS RUS Total Rushing Pla Average gain per Tackles for a loss	THIRD-DOWN EFFOURTH-DOWN FOURTH-DOWN TOTAL NET YAR Total Offensive P Average gain per	By Rushing By Passing By Penalty	TOTAL FIRST DO		Ø		TURNS	ETURNS		INTERCEPTIONS Total	J.Williams A.Ripkowski Total	R.Cobb M.Bennett G.Allison R.Rodgers	≤		RUSHING T.Montgomery R.Cobb A.Rodgers J.Williams
LG   TD   PUSHING   ATT CMP PUS SKVD TO LG   LG   LG   LG   LG   LG   LG   LG	ards lost att. to pass. ingINT pass play pars play and Average	SHING	EFFICIENCY DS		OWNS		Own Lost Rec Yds 1 0 0	0 0	YDS	YDS	YDS AVG 119 39.7 119 39.7		33 343		33 33 343 343	CMP YDS	Green Bay Packe ATT YDS 10 35 1 10 2 8 2 6
RUSHING	3-35 343 343 5.8 5.4-3 3-39.7		5.4 5.4 5.4		177		Opp FF Rec Yds 1 0 0 0	0 0	-Ö	<b>.</b>	<b>T TB</b>	_			2 33 2 33 <b>AVG</b> 12.4	ب <b>و</b> او	<b>Q</b> 3.5000.00000000000000000000000000000000
Atlanta Falcons ATT YDS AVG ATT YDS SK/YD TD LG 19 42 70 35 1 80 80 8 27 141 5.2 35 27 141 5.2 35 27 141 5.2 35 27 141 5.2 35 27 141 5.2 35 27 141 5.2 35 27 141 5.2 36 27 141 5.2 36 34 19 252 3/29 1 34 4 165 413 413 0 12 4 165 413 413 0 0 0 YDS AVG 4 165 413 413 0 0 0 YDS AVG 4 165 413 413 0 0 0 YDS AVG 4 165 413 413 0 0 0 YDS AVG 4 165 413 413 0 0 0 YDS AVG 4 165 413 413 0 0 0 YDS AVG 4 165 413 413 0 0 0 YDS AVG 4 165 413 413 0 0 0 YDS AVG 4 165 413 413 0 0 0 YDS AVG 4 165 413 413 0 0 0 O O O O O O 0 O O O O O O 0 O O O O	3-29 252 19-0 7.2 7-7-7 7-41.3	141 27 5.2 3-4	.45% 0-0% 364 58 6.3	7 12 0	cons	_	Bds 0						2000 1	0000-			
Atlanta Falcons ATT YDS AVG ATT YDS SK/YD TD LG 19 42 70 35 1 80 80 8 27 141 5.2 35 27 141 5.2 35 27 141 5.2 35 27 141 5.2 35 27 141 5.2 35 27 141 5.2 35 27 141 5.2 36 27 141 5.2 36 34 19 252 3/29 1 34 4 165 413 413 0 12 4 165 413 413 0 0 0 YDS AVG 4 165 413 413 0 0 0 YDS AVG 4 165 413 413 0 0 0 YDS AVG 4 165 413 413 0 0 0 YDS AVG 4 165 413 413 0 0 0 YDS AVG 4 165 413 413 0 0 0 YDS AVG 4 165 413 413 0 0 0 YDS AVG 4 165 413 413 0 0 0 YDS AVG 4 165 413 413 0 0 0 YDS AVG 4 165 413 413 0 0 0 O O O O O O 0 O O O O O O 0 O O O O	Passing M FIELD GOA RED-ZONE GOAL-TO-G SAFETIES . FINAL SCOI TIME OF PC	Rushing Passing Fumbles EXTRA POINTS Kirking Made-	No. and Yards No. and Yards PENALTIES Nu FUMBLES Num TOUCHDOWNS	Net Punting Av TOTAL RETURI No. and Yards	FGs - PATs had		Ø	tback) Returns	CICK RETURNS	UNT RETURNS L.Roberts downed)		NTERCEPTIONS 1.Trufant otal	.Hardy otal	n.sanu ).Freeman .Gabriel Hooper Coleman	CEIVI		RUSHING I.Freeman Coleman M.Ryan M.Ryan Gabriel
AVG LG 216 PC LG 00 0 0 0 0 0 0 0 0 0 0 0 0 0 0 0 0 0	RE: SS			_ Z &		1	000	N2 (+2 N	. 8		Š <sub>44</sub>	U)			۵ 28 28 م	Ė	
3 3 3 E	ade-Attempts LS Made-Attempts EFFICIENCY O EFFICIENCY RE RE	Made-Attempts	Kickoff Returns nterception Return mber and Yards ber and Lost	YARDS (not inc	blocked		Own .ost Rec Yds 0 0 0 0 0 0			YDS					19 252 19 252 <b>NO</b>	CMP YDS	Atlanta Fall ATT YD 19 8 6 4 1
· · · · · · · · · · · · · · · · · · ·				1 YARDS (not inc. kickoffs)            2 unt Returns			Own  Rec Yds TD FF 0 0 1 0 0 0 0 0 0 0 1	15.5	AVG	YDS AVG	AVG NET T 41.3 41.3 41.3 41.3	YDS A	19 252	37 <sup>1</sup> 465	NO YDS AVG 5 108 27.6 5 108 27.6 5 108 27.6	CMP YDS SK/YD TD	

RUSHING J.Mixon G.Bernard J.Hill A.Dalton Total

**AVG** 3.4 9.0 3.3 -1.0 3.7

20 25 25 25

-----<del>-</del>

Total

17

64

₽

RUSHING T.Montgomery A.Rodgers J.Williams

Green Bay Packers

ATT YDS AV

12 35 2

4 23 5

1 6 6

35 23 6

**AVG** 2.9 5.8 6.0

<sub>രയ്</sub>

. ...**j** 

PASSING A.Dalton Total

**ATT** 27 27 27

YDS SKYD 212 3/21 212 3/21

224

22**5** 

oo**z PT** 124.1 124.1 124.1

PASSING A.Rodgers Total

**F** 42,42

6/33 6/33

ಀಀೣ

72 72

--**E** 

PASS RECEIVING

GREEN BAY, Wis. (AP) — Aaron Rodgers burned another defense deep with a free play. The Cincinnati Bengals found their offense and a new

Mason Crosby kicked a 27-yard field goal with 6:26 left in overtime set up by Rodgers' 72-yard pass to Geronimo Allison, and the Green Bay Packers railled to beat Cincinnati, 27-24, on Sunday, Crosby's kick completed the Packers conneback from a 21-7 halftime deficit.

On third-and-10 from the Packers 21, Rodgers took advantage of yet another free play after defensive end Michael Johnson was whistled for offside. Officials let the play continue and the two-time NFL MVP found Allison on about a 40-yard pass before the receiver beat a couple defenders

for more yards. Crosby, a veteran kicker, finished it off for the Packers (2-1).

The winless Bengals (0-3) won the toss in overtime but went three-and-out on their opening drive. It was so loud at Lambeau Field that they

had to call timeout before their first overtime snap. Rodgers thrived under the pressure.

He connected with Jordy Nelson for a 3-yard touchdown pass with 17 seconds left in regulation to tie the game at 24. Bengals cornerback Dre Kilpatrick narrowly missed batting away the bullet thrown by the quarterback into the front right corner of the end zone.

Rodgers finished 28 of 42 for 313 yards with three touchdowns and one interception. Allison had six catches for 122 yards.

The Packers flipped the script after the Bengals controlled the first halt.

A.J. Green caught a 10-yard scoring pass on the game's opening drive for Cincinnati's first touchdown after two frustrating weeks for the offense. Bill Lazor made his debut as offensive coordinator for the fired Ken Zampese.

Andy Dalton was 21 of 27 for 212 yards and two scores. The Bengals were desperate to avoid their first 0-3 start since 2008. But they couldn't finish the Packers off in the second half.

Green Bay's defense generated a little more pressure on Dalton in the second half, and rookie safety Josh Jones gave the injury-laden defense

A.Green
J.Mixon
T.Kroft
G.Bernard
T.Boyd
J.Hill
B.LaFell
Total

2---2335**8** 

20 21 21 21 21 21 21 21 21

2000-00-1

PASS RECEIVING
T. Montgomery
G. Allison
J. Nelson
D. Adams
M. Bennett
L. Kendricks

N ⇔ ⇔ ⊕ ⊕ ⊗ O

122 122 52 52 52

20.3 20.3 20.0 20.0 20.0 26.0

م م م م م

-00200**ð** 

a boost with two sacks and 12 tackles

Rodgers shook off his early struggles to guide the Packers to another win. He was sacked six times, mostly against just the Bengals' four-man rush, though the protection shored up after halftime.

down for a 21-7 lead early in the second quarter. Rodgers threw just his second career pick-six — and his first at home — when William Jackson returned an interception 75 yards for a touch-

INTERCEPTIONS
W.Jackson
Total

\_\_ N

75 75

75t 75t

\_\_ **T** 

INTERCEPTIONS

o 28

YDS

AVG

P

0.0

0.0 LG 72

0

313

Total

Total

**PUNTING** K.Huber Total

იი**0** 

296 296

49.3 49.3

37.7 37.7

оо**д** 

55 **5** 

**PUNTING** J.Vogel Total

იი**ბ** 

296 296

44.2 44.2

00**B** 

1**N20** 2 2

ಪ್ರಪ**್ಷ** 

ვ**ნ** 

**.** 

33

0

STARTING LINEUPS	Judge: Mike Weatherford (116); Side Judge: Adrian Hill (29); Back Judge: Dino Paganelli (105); Replay Official: Paul Weidner	OFFICIALS — Referee: Gene Steratore (114); Umpire: Roy Ellison (81); Down Judge: David Oliver (24); Line Judge: Gary Arthur (108); Field
------------------	--	--

Martinez         4         TFL TI         Sck QBH           J.Jones         6         1         12         0-0         0           K.King         6         1         0         7         0-0         0           K.Clark         3         2         6         0-0         0           M.Evans         5         0         0         5         0-0         0           D.Randall         4         1         5         0-0         0         0           H.Clinton-Dix         3         0         0         3         0-0         0           C.Matthews         3         0         0         3         0-0         0	Cincinnati Be Green Bay Pa Otr Time P 1 9:40 A 1 7:46 A 2 10:20 G 2 10:20 V 2 10:20 V 3 9:54 J 4 14:43 N 4 14:43 N 4 0:74 J 5 6:22 N	GREEN BAY SUBSTITUTIONS — K 2 M.Crosby J.Williams, BB 32 D.Mays, RB 33 A.Jones, CB 41 L.F 81 G.Allison, TE 82 R.Rodgers, WR 83 J.Janis, DT 90 B.Hundley, G/T 77 A.Pankey, INACTIVES — WR 18 M.Daniels.	NLB 59	Cincinnati Bengals Offense Defer  18 A.Green LDE 96 70 C.Ogbuehi NT 92 65 C.Boling DT 97 64 B.Bolding DE 96
GREEN BAY DEFENSIVE STATISTICS (official)  ick QBH FF Rh Int PD  O-0 0 0 0-0 0 M.Burnett 2 1 1 3 0-0 0 0 0-0 0-0 0-0 0-0 0-0 0-0 0-0 0	28) 56 9.51 0 0 14 N 0 15 1 1 1 1 1 1 1 1 1 1 1 1 1 1 1 1 1	PB J.Vogel, WR 11 T.Davis, FB 22 A.Ripkowski, CB 24 Q.Rollins, CB 26 (pikins, LB 48 J.Thomas, LB 51 K.Fackrell, ES 61 B.Goode, G 62 L.Patrick, M.Adams, DT 91 Q.Diai, LB 98 C.Odom, DT 99 R.Jean Francois. DID NO 18 R.Cobb, S 29 K.Brice, CB 31 D.House, LB 47 J.Ryan, LB 53 N.Perry, T 69 FIELD GOALS (made ( ) & missed)  (28) (2)	Ref	Green Bay Packers   De   De   De   De   De   De   De   D
Total Rushing Plays Average gain per ru Tackles for a loss-ru Times thrown - yar Gross yards passin PASS ATT-COMP-I Average gain per pa KICKOFFS Numbe PUNT'S Number an	By Rushing By Passing By Passing By Penalty FIHIRD-DOWN EFF FOURTH-DOWN EFF FOURTH-DOWN EFI TOTAL NET YARD Total Offensive Play Average gain per of	FUMBLES Fum1 W.Jackson 1 Total 1	A.Eriokson (back) Returns	A.Erickson W.Jackson (out of bounds) Returns
Total Rushing Plays  Average gain per rushing play  Average gain per rushing play  Tackles for a loss-number and yards  NET YARDS PASSING  Times thrown - yards lost att. to pas  Gross yards passing  PASS ATT-COMP-INT  Average gain per pass play  KICKOFFS Number-In EZ-Touchl  PUNTS Number and Average		BLES FumLost	on 1 20 1 20 1 20 1 20 Own	RETURNS NO YDS A on 4 31 on 1 0 ounds) 1 0 ounds) 5 31
Net   YARDS HUSHING	NC Y	BLES FumLost Rec Yds TD FF	RETURNS NO on 1 5 1	RETURNS NO YE on 4 on 1 ounds) 5
10   3.7	Visitor  Bengals 21 6 13 13 13 13 12 22 4412-33% NCY 0-0-0% NCY 0-00% 060 060 060 050	BLES FumLost Rec Yds TD FF Rec Yds 1	ON 1 20 20.0 1 20 20.0 1 20 20.0 1 20 20.0 Own	RETURNS NO YDS A on 4 31 on 1 0 ounds) 1 0 ounds) 5 31
Net   YAHDS HUSHING	NC Y	BLES FumLost RecYds TD FF Rec Yds TD	On 1 20 20.0 0 1 20 20.0 0 0 1 20 20.0 0 0 0 0 0 0 0 0 0 0 0 0 0 0 0 0	RETURNS NO YDS A on 4 31 on 1 0 ounds) 1 0 ounds) 5 31
170   64   64   64   65-5   FIN	Visitor Home  Bengals Packers 2 2 2 3 1 1 1 1 1 1 1 1 1 1 1 1 1 1 1 1	BLES FumLost Rec Yds TD FF Rec Yds 1	Own Opp Out	PRETURNS NO YDS AVG FC LG TD on 4 31 7.8 0 20 0 0 0 0 0 0 0 0 0 0 0 0 0 0 0 0 0
170   64   64   64   65-5   FIN	Visitor Home  Bengals Packers 2 2 2 3 1 1 1 1 1 1 1 1 1 1 1 1 1 1 1 1	BLES FumLost Rec Vds TDBds FUMBLES FumLos:	Own Opp Out KICK RETURNS NO TOS AVG FC LG TD (Out of bounds) 1 20 20.0 0 20 0 (tback) 4	Description of the control of the co
170   64   64   64   65-5   FIN	Visitor Home  Bengals Packers 2 2 2 3 1 1 1 1 1 1 1 1 1 1 1 1 1 1 1 1	BLES FumLost Rec Yds TD FF Rec Yds TDBds FUMBLES FumLost Rec Yds TD Bds FUMBLES FumLost 0 0 0 0 0 0 0 0 0 0 0 0 0 0 0 0 0 0 0	Own Opp Out	PRETURNS NO YDS AVG FC LG TD on 4 31 7.8 0 20 0 0 0 0 0 0 0 0 0 0 0 0 0 0 0 0 0
All   All	Visitor Home  Bengals Packers 2 2 2 3 1 1 1 1 1 1 1 1 1 1 1 1 1 1 1 1	BLES FumLost Rec Vds TDBds FUMBLES FumLos:	Own Opp Out KICK RETURNS NO TOS AVG FC LG TD (Out of bounds) 1 20 20.0 0 20 0 (tback) 4	DIT TO THE TURNS NO YDS AVG FC LG TD PUNT RETURNS NO 1
110 64 30 17 31 3.8 1ay. 3.7 3.8 1-2 31 1-2 280 191 280 191 280 191 6-33 11t. to pass. 3-21 212 313 11t. to pass. 212 313 11t. to pass. 5-4 4 6-5-5 1age 6-49,3 6-49,3	Visitor Home  Bengals Packers 2 2 2 3 1 1 1 1 1 1 1 1 1 1 1 1 1 1 1 1	BLES FumLost Rec Yds TD FF Rec Yds TDBds FUMBLES FumLost Rec Yds TD FF Rec Yds TDBds FUMBLES FumLost Rec Yds TD FF Rec Yds TDBds FUMBLES FumLost Rec Yds TD FF Rec Yds TDBds FUMBLES FumLost Rec Yds TD FF Rec Yds TDBds FUMBLES FumLost Rec Yds TD FF Rec Yds TDBds FUMBLES FumLost Rec Yds TD FF Rec Yds TDBds FUMBLES FumLost Rec Yds TD FF Rec Yds TDBds FUMBLES FumLost Rec Yds TD FF Rec Yds TDBds FUMBLES FumLost Rec Yds TD FF Rec Yds TDBds FUMBLES FumLost Rec Yds TD FF Rec Yds TDBds FUMBLES FumLost Rec Yds TD FF Rec Yds TDBds FUMBLES FumLost Rec Yds TD FF Rec Yds TDBds FUMBLES FumLost Rec Yds TD FF Rec Yds TDBds FUMBLES FumLost Rec Yds TD FF Rec Yds TDBds FUMBLES FumLost Rec Yds TD FF Rec Yds TD FF Rec Yds TDBds FF Rec Yds TD FF Rec Yds TD FF Rec Yds TDBds FF Rec	Own Opp Out KICK RETURNS NO YDS AVG FC LG TD (out of bounds) 1 0 0 0 0 0 0 0 0 0 0 0 0 0 0 0 0 0 0	### PRETURNS NO YDS AVG FC LG TD ON 1 7.8 0 20 0 T.Davis 5 70 0 0 0 0 0 0 0 0 0 0 0 0 0 0 0 0 0

44.2 70 5-70 0-0 0-0 4-33

Home

00

Out TDBds

。 。 •

。。。**昔** 

Had Blocked

0

3-5-60% 3-4-75%

2-2 2-3 3-3 2-3

S

																FIELD GOALS (made ( ) & missed)				
0	0	1 2	0	0	0	О	Total	0	0	0	0	0	2		lotal	UJOHN, G/T // A.Pankey. INACTIVES — CB 31 D.HOUSE, RB 32 D.Mays, CB 41 L.Ppkins, 1 09 D.Bakman, 1 /5 B.Bulaga, D1 /6 M.Damels, D1 90 M.Adams.	CIIVES — CB 31 D.	ıms.	90 M.Adams	
000	000		000	000	000	000	J.Ryan	•	, ,	•	,				1	Trictaris, of Addies, of Coldinations, and Addies, in Social Ministry, Education, and Francois. <b>DID NOT PLAY</b> —174	82 R.Rodgers, WR 80	WR 81 G.Allison, TE	T.Pepper,	
0	00	• 0	0	0		00	C.Matthews	_			0	0 0	2 2 0 0		M.Glennon	GREEN BAY SUBSTITUTIONS — K 2 M.Crosby, OB 7 B.Hundley, P 8 J.Vogel, WR 11 T.Davis, FB 22 A.Ripkowski, CB 24 Q.Rollins, S 25	IONS — K 2 M.Crosb	BAY SUBSTITUTI	GREEN	
Out	Yds TD	F Opp	T E	vn ∍c Yds	Own ost Rec	FumLost	FUMBLES		Out Yds TD Bds	: Opp Yec	당 뀨	wn ec Yds	าLost R		FUMBLES	Iller RB 88 T.Montgomery FS 21 H.Clinton-Dix	CB 23 K.Fuller	24 Jo.Howard	B S	
0	0	0	0.0	0	_	0	Returns	_	27	0	26.0	52	2		Returns	WR 17 D.Adams RCB 20	3 39			
								00	0 5	00	0.0	0 22	4	ngnam	(t'back)	WR 18 R.Cobb LCB 23	38		₩.	
٥,	0	0	0.0		~ 0	ة د	(t'back)	_	27	000	27.0	22	· ē	)SON	D.Thompson	RT 64 J.McCray ILB	OLB 94 L.Floyd	71 J.Sitton 79 G.Lenn		
Ħ	<u>.</u>	5	ล์				KICK BETHBUS	<del>-</del>	็อ	T C	ล์	DS A	5	KICK BETTIBNS	K D K	han RG 73 J.Evans ILB 47	59	65 C.Whitehair		
0	5	2	5.0	5		_	Returns						N		Keturns	C 63 C.Linsley LOLB	ILB 52 C.Jones	75 K.Long	RG 7	
								00	00	00	000	100	· N -	ounds)	(out of bounds)	an LT 65 L.Taylor NT 97	91			
0	Sī	2	5.0		ر ت	_	T.Davis 1				) (J)		12	-	T.Cohen	WR 87 J.Nelson DE	DE 96 A.Hicks	13 K.Wright		
7	LG	FC	۵ ک			NS NO	PUNT RETUR					DS A	NO YD	PUNT RETURNS NO	PUNT F	Offense Defense	Defense	Offense		
ſ			ç		0				ı	•				,	0.00			Chiopo		
60 S		00	46.2 46.2	47.6 47.6	238	ບາ ບ	Total	500	N N	00	47.3 47.3	49.0 49.0	3 147	all S	Total	oudge. onning buditairain (ob), olde oudge. Arien bayires (ob), bakk oudge. Keitri reiguson (or), neplay ontotat. Mike Willingt STABTING LINEIUPS	olalali (oo), olac aaag	oudge, oillilly but		
្ចិត	IN20		NE	AVG	YDS		PUNTING		N20		NET			_	PUNTING	OFFICIALS — Referee: John Hussey (35); Umpire: Tony Michalek (115); Down Judge: Ed Walker (123); Line Judge: Ron Marinucci (107); Field Judge: Jimmy Buchanan (86); Side, Judge: Allen Baynes (56); Back Judge: Ed Walker (123); Line Judge: Ron Marinucci (107); Field	John Hussey (35); Ump	Inde: Jimmy Rur. Jimmy Rur.	OFFIC	
0	±,	7.0	40	<del>_</del>	2		Total	0	0	.0	0.0	_	0		Total	He was the only active running back left on the roster with Montgomery and backup Jamaal Williams (knee) both knocked out of the game.	g back left on the roste	ne only active running	He was th	
00	ယ =	ω- Ο C	ــ س	–			H.Clinton-Dix	_							_	Packers rookie Aaron Jones, a fifth-round draft pick, had a team-high 49 yards on 13 carries and a 2-yard touchdown run in the second quarter	es, a fifth-round draft p	ers rookie Aaron Jone	Packer	
₽	ะด	6	- S	ξğ	N N	SNC	INTERCEPTIONS	ᇴ	LG		S AVG	) YDS	NO	INTERCEPTIONS	INTERC	on Glennon in the first quarter was the 75th of his career, breaking the franchise record (since 1982) held by Kabeer Gbaja-Biamila.	was the 75th of his c	on in the first quarter	on Glenno	
1	Ö	4		=	-		TOTAL	_	2	¥		1	ŗ		Total	Both the Packers and Bears were coming off overtime wins Sunday, Glennon finished 21 of 33 for 216 yards and one touchdown.	s were coming off ove	the Packers and Bear	Both t	
۰٥،	л 00 О	0.0	000	17.	<u>.</u>		L.Kendricks		တို့ ထ			3	٠ <u>.</u>	•	D.Sims	focever, who gave a months—by signal as he was wheeled of the heid. The rathers said Adams was conscious and daten to a hospital for evaluation for possible head and neck injuries, and that he had feeling in all of his extremities.	uries, and that he had	ble head and neck inji	for possib	
00	N (	2.0					J.Williams	0	7			<del>_</del> -	N2 17	тd	Jo.Howard	ine injuly to Addins cast a ball late in tilli qualette. His garlie was delayed tot about tive illillutes white induced personnent teitided un designed to the control of t	a pan late iii tile tiiitt	who gave a thumber	racaivar	
o -	ာ ထ	5 G			<b>-</b> 2		D.Adams A Rinkowski	-	26 26			4 3	v (··	~	J.Bellamy 7 Miller	The injury of Adams and the in the third quarter. The came way delayed should be a feed on injured reserve.	without starting tackles	The Packers played v	Sive line.	
<u>~</u> r	26	1.0		4.	4		R.Cobb	0-	lωi			22	4.		T.Cohen	Rodgers was 18 of 26 for 179 yards. He picked apart the Bears (1-3) on short, quick passes, a game plan in part necessitated by a patchwork offen	179 yards. He picked ar	ers was 18 of 26 for 1	Rodge	
00	5 26 8 6	20.5 20.5		39 75	0.4		M.Bennett		35		1000		ב ביי	on	D.Thompson K.Wright	Glennon threw his second interception with 2:54 left in the third quarter. Six plays later, receiver Jordy Nelson caught his second touchdown pass 8-varder from Rodgers, to make it a 28-point lead.	Glennon threw his second interception with 2:54 i an 8-varder from Rodgers, to make it a 28-point leac	ion threw his second i ler from Rodgers, to i	an 8-yardı	
₹	ြ			ΥDς	O	NG	PASS RECEI	_					N O	PASS RECEIVING	PASS F		:	:	mounting.	
27.9	00	4 58		179 2	19 -	27	Total	67.5	2 6	29	13 1	218 1,	3 21	33	Total	Glennon fumbled on his next series, too, but the Packers couldn't score on that drive. It was only a matter of time because the mistakes kept	ext series, too, but th	on fumbled on his n	Glenn	
128.0	0	585	2/10	179 2	. # F	26	A.Rodgers	67.5	2 6	29	1/13 1	218 1,	3 21	on 33	M.Glennon	But the Packers capitalized on an awful start by Glennon, who accounted for four turnovers. He fumbled on his first snap on a strip sack by Clay Matthews. Bodners hit Cobb for a 2-vard touchdown pass three plays later for a 7-0 lead	d on an awful start by i	ne Packers capitalized s. Rodgers hit Cohb fo	But the	
P	Ē	-	Š	0.00		2	DACCING			5	3	VDC CK	CMB		DACCIN	Trevathan in the third quarter. Running back Ty Montgomery was knocked out in the first quarter with a chest injury.	Running back Ty Mor	n in the third quarter.	Trevathan	
<u> </u>	₫.	3.8		9	24		Total	_	16	4	3 3.4	) 103	30		Total	o injuries. Adams left the field on a stretcher after getting hit in the head during a tackle by Dann	more key players to	ain tell at Lambeau Field. The Packers (3-1) lost two	rain tell at	
00	44	4.0	<del>-</del> 4	٠			A.Ripkowski	0	0				_	on	M.Glennon	delayed 45 minutes by lightning between the first two quarters. The Packers overpowered the Bears down the stretch to slog out a win as intermittent	ng between the first tw	5 minutes by lightnin	delayed 4	
00	4	N 5 8 6		<u> - </u>	<b>U</b> 4		J.Williams	00	7			26	ഗ	ignam	T.Cohen	andall Ookh on short toughdown nossas to halp huild a 21.0 load in the second guarter of a gam	ursday night.	over the Chicago Bears on Thursday night.	over the C	
, _ i	:=;	100		49	, 13		A.Jones		16		2.9		35	. 6.	Jo.Howard	Aaron Rodgers threw four touchdown passes, and the injury-riddled Packers converted three turnovers into scores in an eventful 35-14 victory	touchdown passes, a	Rodgers threw four	Aaron	
Ħ	LG	۵ G	CKers	YDS A	Green I	G	RUSHING		โด			садо Bears Г YDS	ATI C	ดิ	RUSHING	GREEN BAY, WIS. — The Green Bay Packers keep linding ways to win despire more key injunes. The Chicago Bears never recovered from a erable start by quarterback Mike Glennon.	Green Bay Packers k Mike Glennon.	האבבוע BAY, WIS.— The Green Bay Pac miserable start by quarterback Mike Glennon.	miserable	
								-					2		-	loop finding upon to use doopie many low initials. The Obicons Doop service was to the	Cross Boy Dooks k	N DAY Wis The		

By Rushing  By Passing.  By Penalty.  THIRD-DOWN EFFICIENCY FOURTH-DOWN EFFICIENCY TOTAL NET YARDS  Total Offensive Plays	Home 14 21 21 221 28 35	Visitor 0 0 7 7 14		\(\)\(\)\(\)\(\)\(\)\(\)\(\)\(\)\(\)\(\	5, 5:11) 45) 1:33) 3, 7:43)	Pointh (Drive Info)     Visitor       Rodgers (M.Crosby kick) (10-75, 5:11)     0       odgers (M.Crosby kick) (3-3, 0.45)     0       y kick) (2-80, 0.40)     0       1 Glemon (C.Barth kick) (7-72, 1:33)     0       Rodgers (M.Crosby kick) (6-42, 2:51)     7       Rodgers (M.Crosby kick) (6-42, 2:51)     7       n kick) (15-75, 8:53)     7	Description (Extra Point).  In 5 yd, pass from A Rodgers by 2 yd, pass from A Rodgers y 2 yd, pass from A Rodgers (5 s 2 yd, run (M.Crossby kick) (5 s 2 yd, run (M.Crossby kick) (5 n 4 yd, pass from M.Glernor in 4 yd, pass from A.Rodgers in 8 yd, pass from A.Rodgers in 8 yd, pass from A.Rodgers yd, pass from A.Rodger	Otr Time 1 9:49 1 8:56 2 4:48 2 0:08 3 4:09 4 14:54 4 6:01	Team Packers Packers Packers Packers Bears Packers Packers Packers
TOTAL FIRST DOWNS	<b>Total</b> 14 35	200	7714	√0 <b>ω</b>	~~ <b>IN</b>	1 0 <b>1</b>	ars Packers	Chicago Bears Green Bay Packers	VISITOR:
					<u>a</u>	nade () & miss	47WR		C.Barth

**EFFICIENCY** 

5-12-42% 7-14-50% 2-2-100% 1-1-100%

PENALTIES Number and Yards .....8-62

No. and Yards Kickoff Returns .....2-52

No. and Yards Interception Returns .....0-0 No. and Yards Punt Returns ..... TOTAL RETURN YARDS (not inc. kickoffs)...

Net Punting Average

...47.3 Bears

FGs - PATs had blocked .....

Bears Visitor

20

Packers 17 5 Home

	0	Had Blocked 0	_								0	0-0	0	0	0-0 1	
•••	5-47.6	PUNTS Number and Average	2-14 8	N N	7 1	73 1-13	5 73	6	57	Totals	_	1-1	0	0	0-0	
TIME OF POSSESSION	6-5-4	KICKOFFS Number-In EZ-Touchbacks 3-3-3	0-0 1	0	0 0	0-0	0	0	0	J.Thomas	_	0-0	_	0	0-0	
FINAL SCORE	0 0.00		0-0 0	0	1 0	0-0	0			D.Lowry	_	0-0	0	0	0-0	
UATE IEU	0-61-72		0-0 0	0	0 0			1 0	0	R.Jean Francois	0	0-0	0	0	0-0	
SAFETIES CONTRACTOR	27 10 0	- :	0-0 0	0	0 0		0			K.Fackrell	0	0-0	0	0		
GOAL-TO-GO EEEICIENCY	170	Groce varde passing		0	0 0					A.Brooks	ω	0-0	0	0	0-0 0	
RED-ZONE EFFICIENCY	2-10	Times thrown - vards lost att. to pass		0	0 0					K.King	0	0-0	_	0	0-0	
FIELD GOALS Made-Attempts		<b>NET YARDS PASSING</b>		0	1 0	0-0				K.Clark	_	4	0	0		
Kicking Made-Attempts	0-0	Tackles for a loss-number and yards4-8	0-0	0	2 1		<del>ا</del> د	0	ω	C.Matthews	0	9	0	0	0-0 1	
EXTRA POINTS Made-Attempts	3.8	Average gain per rushing play3.4		3	BH FF	Sck C	尸口	Þ ∐	5		В	<u>In</u>	丑	五平	Sck QBH	
Passing	24	Total Rushing Plays						ial)	(official	DEFENSIVE STATISTICS	VISIN	EFE		NBA	GREEN	
Rushing	91	<b>NET YARDS RUSHING</b> 103											•		)	
TOUCHDOWNS	4.9	Average gain per offensive play4.8														
FUMBLES Number and Lost	53	Total Offensive Plays64	ć							a o ya. lan (o.baith mon) (10 fo, o.bo)	-	non,	2.001	1	ai a o y a.	~ ~
PENALTIES Number and Yards	260	TOTAL NET YARDS	3,6	14	-	14	-	-	51)	rosby kick) (6-42, 2:	S (M.C	odge	Bart A.F	ss fro	n 8 yd. pa	< 0

..... 1-1-100%

4-4-100% 5-5-100%

0

2-2-100%

B.Martinez J.Hawkins J.Jones D.Randall Q.Dial J.Ryan K.Brice

00-000---

M.Burnett H.Clinton-Dix

ъĦ

**LLAS 3**1

VISITOR: HOME: Team Cowboys Packers Cowboys Packers Cowboys Packers Lavan M.Burnett C.Matthews M.Daniels M.Clark C.Rollins K.Clark D.House J.Jones	M.Crosbv	EEN BAY Vans, S 27 Hundley, T dams, LB	RG 73 J.I RT 75 B. TE 80 M. WR 18 R.	65 87 <b>9</b>	OFFICIALS ال	He was 25 Hayes as the o DE David Ir last year's 30-1	the fourth quarter Aaron Jones L Aaron Jones L Carries for 125 ya Elliott ended a Rodgers was 1 Adams working ay Prescott looke build a 21-6 lead.	remaining to case But another rookie season	Hodgers threw a 12- the Packers over Dallas Adams had been in t in a suspension for Chic Dak Prescott, who I	DALLAS (AP) ago.
Green Bay Packet Dallas Cowboys  Ott Time Play 1 437 D.Ada 2 13.37 C.Be 2 15.37 D.Ba 4 11.45 D.Ba 4 11.45 D.Ba 4 11.35 D.Ba 6 D.		If DAUGHTS FOR A RADGERS SS SA AJONES FS SS TAJONES FS S27 AJONES, CB 28 J.Haw WR 81 G.Allison, TE 82 R. Rely, T.74 U.John, INACTIV, LB 98 C.Odom.	7	or ray	— Referee: dge: Michae <b>Green B</b> :	He was 25 of 36 for 251 yards and three first-half touchdt- layes as the only Dallas receivers with at least 70 TD grabs. DE David Irving returned from a four-game suspension for ast year's 30-16 win in Green Bay during the regular season.	Tourth quarter, Green Bay rallied from 15 points down in the Aaron Jones became the first Green Bay running back with Aaron Jones became the first Green Bay running back with less for 125 yards and a buchdown. He replaced 17 Montgo Elliott ended a three-game drought without 100 yards, mat Rodgers was 19 of 29 for 221 yards and three touchdowns ms working against rookle Jourdan Lewis, Rodgers went the Prescott looked the part of Rodgers, scrambling to set up to a 21-5 lead.	ap a 17-play drividefensive letdovi when Prescott au	threw a 12-yard to over Dallas 35-31 of ad been in the concision for Chicago lin scott, who had tout	1 1
Packers wboys  Play Description CBeasley 2 yd, pass C.Beasley 5 yd, pass C.Beasley 43 yd, Field D.Bailey 43 yd, Field D.Fandall 21 yd, run (k C.Beasley 2 yd, Field D.Fandall 21 yd, pass CREEN  TELTI Sck QBH  TELTI Sck QBH  D. GO  D. G  D	(22)	NS 42 M.C FS 21 H.C NS — K 2 M.Cr Hawkins, S 29 K 2 R.Rodgers, WF TIVES — CB 4	ILB 47 J.Ryan ILB 50 B.Marti IROLB 52 C.Mattr LCB 31 D.Hous	94 97 76	erry McAulay (77); l anks (72); Side Juc	rds and three fi ers with at least om a four-game day during the re	allied from 15 pot lilied from 15 pot st Green Bay ru schdown. He repli rought without 12 yards and thr 12 yards and thr lourdan Lewis, I Rodgers, scram	e that lasted alm n, just like a yea Id running back	Jichdown pass to on Sunday in and ussion protocol backer Danny T chdown passes	gers had more
Authors 7 vid. pass from D. Prescott (D. Balley Kick) (12-75, 6-36).  C. Beasley 2 vid. pass from D. Prescott (D. Balley Kick) (12-75, 6-36).  C. Beasley 5 vid. pass from D. Prescott (D. Balley Kick) (12-75, 6-36).  C. Beasley 5 vid. pass from D. Prescott (D. Balley Kick) (14-75, 5-24).  C. Beasley 5 vid. pass from D. Prescott (D. Balley Kick) (14-75, 5-24).  C. Beasley 5 vid. pass from D. Prescott (D. Balley Kick) (14-75, 5-24).  C. Beasley 5 vid. pass from D. Prescott (D. Balley Kick) (14-75, 5-24).  C. Beasley 5 vid. pass from D. Prescott (D. Balley Kick) (14-75, 5-24).  C. Beasley 5 vid. pass from D. Prescott (D. Balley Kick) (14-88, 7-43).  C. Beasley 5 vid. pass from D. Prescott (D. Balley Kick) (14-88, 7-43).  C. Beasley 5 vid. pass from D. Prescott (D. Balley Kick) (17-79, 8-43).  C. Beasley 5 vid. pass from D. Prescott (D. Balley Kick) (17-79, 8-43).  C. Beasley 5 vid. pass from D. Prescott (D. Balley Kick) (17-79, 8-43).  C. Beasley 5 vid. pass from D. Prescott (D. Balley Kick) (17-79, 8-43).  C. D. Prescott (D. J. vid. pass from D. Prescott (D. Balley Kick) (17-79, 8-43).  C. D. Prescott (D. J. vid. pass from D. Prescott (D. Balley Kick) (17-79, 8-43).  C. D. Prescott (D. J. pass from D. Prescott (D. Balley Kick) (17-79, 8-43).  C. D. Prescott (D. J. pass from D. Prescott (D. Balley Kick) (17-79, 8-43).  C. D. Prescott (D. J. pass from D. Prescott (D. Balley Kick) (17-79, 8-43).  C. D. Prescott (D. J. pass from D. Prescott (D. Balley Kick) (17-79, 8-43).  C. D. Prescott (D. Balley K	FIELD GOA	, s, s, s, c, ^	J.Ryan J.Ryan B.Martinez C.Matthews D.House	nse D.Lowry K.Clark M.Daniels	Terry McAulay (77); Umpire: Steven Woods (54); Down Judge: Jerry Bergman (91); Line Judge: Carl Johnson (101); Field I Banks (72); Side Judge: Jonah Monroe (120); Back Judge: Rich Martinez (39); Replay Official: Earnie Frantz  STARTING LINEUPS  Dallas Cowhovs	. 9 5	the burth quarter. Green Bay railled from 15 points down in the first half after letting a 21-3 lead get a way in last season's playoff win. Aaron Jones became the first Green Bay running back with 100 yards in his first start as a rookie since Samkon Gado in 2005. He had zaries for 125 yards and a touchdown. He replaced Ty Montgomery, out after an injury to his ribs in the win over the Bears.  Elliott ended a three-game drought without 100 yards, matching the longest from his rookie season, finishing with 116 yards on 29 carrie Rodgers was 19 of 29 for 221 yards and three touchdowns, and set up the winning score with an 16-yard scramble. After an incompletion darms working against rookie Jourdan Lewis, Rodgers went there again. Adams made the grab as Lewis turned too late.  Prescott looked the part of Rodgers, scrambling to set up big completions and running 21 yards himself on one play to help the Cowbo	remaining to cap a 17-play drive that lasted almost nine minutes.  But another defensive letdown, just like a year ago in the postason, left Dallas (2-3) already with the same number of losses from the magical cookie season when Prescott and running back Ezekiel flight led the Cowboys to the No. 1 seed in the NFC.  The Dackers (J41) had once a head earlier on Proporties Bandell's 21 word intercontion pattern for a tourbeform that this had observed in	Rodgers threw a 12-yard touchdown pass to Dawante Adams with 11 seconds remaining. Rodgers capped a 75-yard drive in just 1:02, litting Packers over Dallas 35-31 on Sunday in another thriller nine months after their divisional playoff win on the same field.  Adams had been in the concussion protocol but was active 10 days after leaving the field on a stretcher on a helmet-to-helmet hit that resulted is ususpension for Chicago linebacker Danny Trevathan. He had seven catches for 66 yards and two touchdowns.  Dak Prescott, who had touchdown passes on Dallas' first three drives, put the Cowboys in front on an 11-yard touchdown run with 1:13	Aaron Rodgers had more magic in store for the Dallas Cowboys, who can't seem to find the mojo that carried them a year
h.(Drive Info) 16 6 7 7 7 7 19 ers (kick raised, hru) 10 ers (kick raised, hru) 10 ers (kick raised, hru) 10 ers (kick raised, hru) 11 (13-75, 5:16) 12 (3-75, 5:16) 13 (3-75, 5:16) 14 (3-75, 3-84) 15 (M.Crosby kick) 16 (3-75, 3-84) 17 (M.Crosby kick) 17 (M.Crosby kick) 18 (M.Crosby kick) 19 D 10 D.Randall 11 K.Brice 11 J.Hawkins 12 J.Hawkins 13 L.Lewry 14 Q.Dial 15 Q.Dial 16 R.Jean Fra 17 Totals	FIELD GOALS (made ( ) & missed)	Vogel, WR 11 T.Davis, 0 J.Williams, RB 32 D , TE 84 L.Kendricks, D LB 48 J.Thomas, T 69			ven Woods (54); Down Judg Monroe (120); Back Judge: R STARTING LINEUPS	ns, two to Cole allas with two sa	first half after letting a 21-3 at 100 yards in his first start a nery out after an injury to hing the longest from his roo ind set up the winning score re again. Adams made the g completions and running	eason, left Dalla the Cowboys to	with 11 second months after th days after leavi seven catches the rree drives, put	r the Dallas Cow
Initio) 1 2 6 6 8 9 9 9 9 9 9 9 9 9 9 9 9 9 9 9 9 9	<b>k missed)</b> D.Bailev	QB 4 I QB 21 E RB 21 E FB 22 A.Ripkow Mays, LB 51 K.F T 91 Q.Dial, DT 9 D.Bakhtiari, G/J		77 64 77	Judge: Jerry Bei lge: Rich Martine JPS	Beasley and on acks. He had a s	tting a 21-3 lead tting a 21-3 lead first start as a n injury to his ri from his rookie inning score with made the grab and running 21.	s (2-3) already v the No. 1 seed	s remaining. Roi eir divisional pla eir divisional pla ng the field on a for 66 yards and the Cowboys in	boys, who can't
### 11		D.Prescott E.Elliott E.Elliott A.Fackrell, LB 55 A. Fackrell, LB 55 A. 77 7 A.Pankey, R	Z.Martin L.Collins J.Witten K.Smith	Offense D.Bryant T.Smith J.Cooper	gman (91); Line z (39); Replay 01	owns, two to Cole Beasley and one to Dez Bryant, who joined Dallas with two sacks. He had a sack and three forced fumbles	Typar unexception return for a cociniown, are time or half affer letting a 21-3 lead get away in last season's grads in his first start as a rookle since Samkon Gado out affer an injury to his ribs in the win over the Bears he longest from his rookle season, finishing with 116 yet up the winning score with an 16-yard scramble. After ain. Adams made the grab as Lewis turned too late, mpletions and running 21 yards himself on one play to	vith the same nui in the NFC.	seconds remaining. Hodgers capped a 75-yard dri after their divisional playoff win on the same field be rleaving the field on a stretcher on a helmet-to-hy atches for 66 yards and two touchdowns. es, put the Cowboys in front on an 11-yard toucl	seem to find th
<b>⊢</b>	(43)	A D.Prescott  OB 4 D.Prescott  OB 5 A D.Prescott  OB 6 A D.Prescott  OB 7 S A B.Jones  A D.Prescott  OB 7 S A B. Jones  OB 7 S	WLB 59 / MLB 54 / CB 30 / CB 32 (	8 3 8 8 <b>5</b>	)); Line Judge: Carl John eplay Official: Earnie Fran Dallas Cowbovs	, who joined Hall orced fumbles with	y : #6ads'c	mber of losses fr	'5-yard drive in j same field. slmet-to-helmet l is. yard touchdowr	e mojo that carri
OI Total 0 35 0 35 0 37 0 37 0 37 0 37 0 37 0 37 0 37 0 37		J.Lewis J.Heath B.Jones ollins, S 25 '.Pepper, G 62 'LAY — QB nery, DT 90	A.Hitchens J.Smith A.Brown O.Scandrick	Defense 30 D.Lawrence 36 M.Collins 35 D.Irving	son (101); Field tz	joined Hall of Famer Bob umbles with a recovery in	n Jayoff win. playoff win. o in 2005. He had 19 rs. yards on 29 carries. er an incompletion to to help the Cowboys	om the magical	ust 1:02, lifting nit that resulted n run with 1:13	ed them a year
By Rushin By Rushin By Rushin By Passing By Penalty THIRD-DOW FOURTH-DI TOTAL NET TOTAL NET TOTAL NET TOTAL NET TOTAL RUSH Average garanders through Gross yard Average for Gross yard PASS ATT-Average Gross Yard PASS ATT-Average Rushing		FUMBLES N.Perry Q.Rollins	KICK RETUR J.Janis (t'back) Returns	PUNT RETUR (downed) Returns	<b>PUNTING</b> J.Vogel Total	INTERCEPTION D.Randall Total	5 G G S G S G S G S	PASSING A.Rodgers Total	A.Jones A.Rodgers A.Ripkowski J.Williams Total	RUSHING
By Rushing		UMBLES Fum Lost Petry 1 1 1 Rollins 0 0	ETURNS NO	ETURNS NO	N 220	ERCEPTIONS ndall	ECEIVING	PASSING         ATT CMP           A.Rodgers         29         19           Total         29         19	A Jores A Rodgers A Ripkowski J Williams Total 2	
By Rushing By Passing By Penally By Passing By Passing By Passing By Passing Fourth-Down Efficiency FOURTH-BOWN Efficiency Fourth-Bown Fourt		Own  UMBLES FumLost Rec Yds  Perry 1 1 0 0  Rollins 0 0 0 0  Ital 1 1 0 0	ETURNS NO YDS A	ETURNS NO YDS	NO YDS AVG 2 97 48.5 2 97 48.5	INTERCEPTIONS NO YDS D.Randall 1 21 Total 1 21	ECEIVING NO Y	ATT CMP 1 29 19 29 19	A.Jones 19 123 A.Rodgers 4 32 A.Ripkowski 1 2 J.Williams 1 1 1 Total 25 160	Green ATT
IENCY 1. ICIENCY 1. ICIENCY 1. Ing play. Ing play. Ing play. Ing obstatt to pass. G lost att to pass. Figure play. In EZ-Touchbacks Average		Own         Opp           UMBLES         FumLost Rec Vds         TD         FF Rec           Perry         1         1         0         0         1         1           Rollins         0         0         0         0         0         0         1         2           Ital         1         1         0         0         0         0         1         2	ETURNS NO YE	ETURNS NO	NO YDS 2 97 2 97	NO YDS AVG 1 21 21.0 1 21 21.0	ECEIVING NO YDS A 7 66 4 29 8 1 24 8 1 16 9 77	ATT CMP \ 29 19 29 19	25 1 1 4 9	Green Bay Packer
IS Presented to page 148 Presented to page 141 Presented to page 1		Own Opp  UMBLES FumLost Rec Yds TD FF Rec Yds TD Perry 1 1 0 0 0 1 1 1 0 Rollins 0 0 0 0 0 1 2 1 0	1 17 17.0 0 17 5 0 0.0 0 17 1 17 17.0 0 17 1 17 17.0 0 17	ETURNS NO YDS AVG FC LG 1 0 0.0 0 0 0 0.0 0 0	NO YDS AVG NET TB IN20 2 97 48.5 49.0 0 1 2 97 48.5 49.0 0 1	NO YDS AVG LG 1 21 21.0 21t 1 21 21.0 21t	ECEIVING NO YDS AVG LG 7 66 9.4 7 29 7.3 13 8 3 53 17.7 33 8 2 24 12.0 14 8 1 16.0 16 1 9 9.0 9	ATT CMP YDS SKYYD TD LG IN 29 19 221 4/39 3 33 0 29 19 221 4/39 3 33 0	19 125 6.6 22 4 32 8.0 18 1 2 2.0 2 1 1 1.0 1 25 160 6.4 22	Green Bay Packers
Visitor Home Packers Cowboys  15 25 26 26 27 28 31 13 15 13 15 15 16 17 18IENCY 3-7-43% 7-12-58% 17 18IENCY 1-1-100% 3-3-100% 1819 160 182 25 183 184 4.7 184 160 185 25 185 25 185 25 185 25 186 4 4.7 187 25 187 25 188 245 189 25 189 25 189 25 189 25 189 1-6 180 182 25 180 182 25 180 18		Own Opp Out UMBLES FumLost Rec Yds TD FF Rec Yds TDBds Perry 1 1 0 0 0 1 1 1 0 0 0 0 1 0 0 0 0 0 0	1 17 17.0 0 17 0 17 0 17 17.0 0 17 0 17	ETURNS NO YDS AVG FC LG TD 1 0 0.0 0 0 0 0 0.0 0 0 0	NO YDS AVG NET TB IN20 LG 2 97 48.5 49.0 0 1 59 2 97 48.5 49.0 0 1 59	NO VDS AVG LG TD 1 21 21.0 211 1 1 1 21 21.0 211 1	ECEIVING NO YDS AVG LG TD  4 29 7.3 13 0  5 3 53 17.7 33 0  1 24 12.0 14 1  8 1 24 24.0 24 0  1 9 90 9 0	ATT CMP YDS SK/YD TD LG IN RT 29 19 221 4/39 3 33 0 122.9 29 19 221 4/39 3 33 0 122.9	1 1 1 0 1 0 1 0 0 0 0 0 0 0 0 0 0 0 0 0	Green Bay Packers
Visitor Home Packers Cowboys  15 25 26 26 27 28 31 31 31 31 31 31 31 31 31 31 31 31 31		Own         Opp         Out           UMBLES         FumLost Rec Yds         TD         FF Rec Yds         TDBds         FUMBLES	TETURNS NO YDS AVG FC LG TD KICK RETURNS 1 17 17.0 0 17 0 R.Switzer 5 0 0.0 0 0 0 (t'back) 1 17 17.0 0 17 0 Returns	ETURNS NO YDS AVG FC LG TD 1 0 0.0 0 0 0 0 0.0 0 0 0	NO YDS AVG NET TB IN20 LG CJones 2 97 48.5 49.0 0 1 59 CJones Total	NO VDS AVG LG TD 1 21 21.0 211 1 1 1 21 21.0 211 1	ECEIVING NO YDS AVG LG TD  4 29 7.3 13 0  5 3 53 17.7 33 0  1 24 12.0 14 1  8 1 24 24.0 24 0  1 9 90 9 0	ATT CMP YDS SK/YD TD LG IN RT 29 19 221 4/39 3 33 0 122.9 D.Prescott 29 19 221 4/39 3 33 0 122.9 Total	19 125 6.5 22 0 4 32 80 18 0 1 2 2.0 2 0 1 1 1.0 1 0 25 160 6.4 22 1	Green Bay Packers
Visitor Home Packers Cowboys  15 25 26 26 27 28 31 31 31 31 31 31 31 31 31 31 31 31 31		Own         Opp         Out         Own         Own <td>1 17 17.0 0 17 0 17 0 17 17.0 0 17 0 17</td> <td>ETURNS NO YDS AVG FC LG 1 0 0.0 0 0 0 0.0 0 0</td> <td>NO VDS AVG NET TB IN20 LG PUNTING NO VDS 2 97 48.5 49.0 0 1 59 C.Jones 1 38 C.Jones 1 38</td> <td>NO VDS AVG LG TD 1 21 21.0 211 1 1 1 21 21.0 211 1</td> <td>ECEIVING NO YDS AVG LG TD JASS RECEIVING NO 8 8 9.4 14 29 7.3 13 0 D.Bryant 5 1 24 12.0 14 1 B.Butler 2 1 1.0 16 16 0 K.Smith 1 9 9.0 9 0 R.Smith 1 1 9 9.0 9 0 R.Smith 1 1 1 1 1 1 1 1 1 1 1 1 1 1 1 1 1 1 1</td> <td>ATT CMP YDS SK/YD TD LG IN RT PASSING ATT CMP 29 19 221 4/39 3 33 0 122.9 D.Prescott 36 25 26 19 221 4/39 3 33 0 122.9 Total 36 25</td> <td>19 125 6.0 22 1 Exiliott 29 4 32 8.0 18 0 D.Pressont 4 1 2 2.0 2 0 A.Morris 2 25 160 6.4 22 1 Total 35</td> <td>Green Bay Packers ATT YDS AVG LG TD RUSHING</td>	1 17 17.0 0 17 0 17 0 17 17.0 0 17 0 17	ETURNS NO YDS AVG FC LG 1 0 0.0 0 0 0 0.0 0 0	NO VDS AVG NET TB IN20 LG PUNTING NO VDS 2 97 48.5 49.0 0 1 59 C.Jones 1 38 C.Jones 1 38	NO VDS AVG LG TD 1 21 21.0 211 1 1 1 21 21.0 211 1	ECEIVING NO YDS AVG LG TD JASS RECEIVING NO 8 8 9.4 14 29 7.3 13 0 D.Bryant 5 1 24 12.0 14 1 B.Butler 2 1 1.0 16 16 0 K.Smith 1 9 9.0 9 0 R.Smith 1 1 9 9.0 9 0 R.Smith 1 1 1 1 1 1 1 1 1 1 1 1 1 1 1 1 1 1 1	ATT CMP YDS SK/YD TD LG IN RT PASSING ATT CMP 29 19 221 4/39 3 33 0 122.9 D.Prescott 36 25 26 19 221 4/39 3 33 0 122.9 Total 36 25	19 125 6.0 22 1 Exiliott 29 4 32 8.0 18 0 D.Pressont 4 1 2 2.0 2 0 A.Morris 2 25 160 6.4 22 1 Total 35	Green Bay Packers ATT YDS AVG LG TD RUSHING
IS         Packers         Cowboys           IS         26         PATS had blocked           9         10         Net Punting Average           13         15         No. and Yards Fund Returns           16         17-17-09%         33-100%         No. and Yards Fund Returns           16         16         No. and Yards Fund Returns         No. and Yards Fund Returns           16         16         No. and Yards Interception Returns         PENALTIES Number and Yards           17         TOUCHDOWNS         PENALTIES Number and Yards         PASSing           18         160         163         PASSing           19         16         163         PASSing           11         2-6         Kicking Made-Attempts         PASSing Made-Attempts           19         25         1-6         FIELD GOALS Made-Attempts           10         1-2         PASSING Made-Attempts         PADONE EFFICIENCY           19         2-48.5         1-38.0         FINAL SCORE           10         10         TIME OF POSSESSION		Own         Opp         Out         Own         Own           UMBLES         FumLost Rec Yds TD FF Rec Yds TDBds         FUMBLES         FumLost Rec Yds TD PF Rec Yds TDBds         FumLost Rec Yds TD DD PERCORD         1 1 0 0 0 0 0 0 0 0 0 0 0 0 0 0 0 0 0 0	TETURNS NO YDS AVG FC LG TD KICK RETURNS NO 1 17 17.0 0 17 0 R.Switzer 1 5 0 0.0 0 0 0 (t'back) 6 1 17 17.0 0 17 0 Returns 1	ETURNS NO YDS AVG FC LG TD PUNT RETURNS NO 1 0 0.0 0 0 0 0 0 0 0 0 0 0 0 0 0 0 0 0	NO         VDS         AVG         NET         TB         IN20         LG         PUNTING         NO         VDS         AVG           2         97         48.5         49.0         0         1         59         C.Jones         1         38         38.0           2         97         48.5         49.0         0         1         59         Total         1         38         38.0	NO YDS AVG LG TD INTERCEPTIONS NO YDS A 1 21 21.0 21t 1 Total 0 0	ECEIVING NO YDS AVG LG TD PASS RECEIVING NO YDS 6 9.4 14 2 J.Witten 8 61 4 29 7.3 13 0 D.Bryant 5 52 3 53 17.7 33 0 D.Bryant 4 23 2 24 12.0 14 1 B.Butler 2 57 14 16 16.0 16 0 R.Smith 1 9 9.0 9 0 R.Smith 1 1 8 16 16 R.Smith 1 1 18 16 16 16 R.Smith 1 1 18 16 16 16 16 R.Smith 1 1 18 16 16 16 16 16 R.Smith 1 1 18 16 16 16 16 16 16 16 16 16 16 16 16 16	ATT CMP YDS SKYD TD LG IN RT 29 19 221 4/39 3 33 0122.9 D.Prescott 36 25 251 1/6 29 19 221 4/39 3 33 0122.9 Total 36 25 251 1/6	19 125 6.0 22 1 Elifott 29 116 4 32 8.0 18 0 D.Pressott 4 37 1 2 2.0 2 0 A.Morris 2 10 1 1 1.0 1 0 Total 35 163	Green Bay Packers  ATT YDS AVG LG TD RUSHING ATT YDS  ATT YDS AVG LG TD RUSHING ATT YDS
Visitor Home Packers Cowboys  15  16  17  18  18  19  10  10  18  19  10  10  10  10  10  10  10  10  10		Own         Opp         Out         Own         Own <td>TETURNS NO YDS AVG FC LG TD KICK RETURNS NO YDS 1 17 17.0 0 17 0 R.Switzer 1 25 1 17 17.0 0 17 0 Returns 1 25 1 25 1 25 1 25 1 25 1 25 1 25 1 2</td> <td>ETURNS NO YDS AVG FC LG TD PUNT RETURNS NO YDS 1 0 0.0 0 0 R.Switzer 1 -1 0 0.0 0 0 0 Returns 1 -1</td> <td>NO VDS AVG NET TB IN20 LG PUNTING NO VDS 2 97 48.5 49.0 0 1 59 C.Jones 1 38 C.Jones 1 38</td> <td>NO YDS AVG LG TD INTERCEPTIONS NO YDS AVG I 1 21 21.0 21t 1 Total 0 0 0.0</td> <td>ECEIVING NO YDS AVG LG TD JASS RECEIVING NO 8 8 9.4 14 29 7.3 13 0 D.Bryant 5 1 24 12.0 14 1 B.Butler 2 1 1.0 16 16 0 K.Smith 1 9 9.0 9 0 R.Smith 1 1 9 9.0 9 0 R.Smith 1 1 1 1 1 1 1 1 1 1 1 1 1 1 1 1 1 1 1</td> <td>ATT CMP YDS SKYD TD LG IN RT PASSING ATT CMP YDS 29 19 221 4/39 3 33 0 122.9 D.Prescott 36 25 251 29 19 221 4/39 3 33 0 122.9 Total 36 25 251</td> <td>19 125 6.0 22 1 Exiliott 29 4 32 8.0 18 0 D.Pressont 4 1 2 2.0 2 0 A.Morris 2 25 160 6.4 22 1 Total 35</td> <td>Green Bay Packers ATT YDS AVG LG TD RUSHING ATT YDS AVG</td>	TETURNS NO YDS AVG FC LG TD KICK RETURNS NO YDS 1 17 17.0 0 17 0 R.Switzer 1 25 1 17 17.0 0 17 0 Returns 1 25 1 25 1 25 1 25 1 25 1 25 1 25 1 2	ETURNS NO YDS AVG FC LG TD PUNT RETURNS NO YDS 1 0 0.0 0 0 R.Switzer 1 -1 0 0.0 0 0 0 Returns 1 -1	NO VDS AVG NET TB IN20 LG PUNTING NO VDS 2 97 48.5 49.0 0 1 59 C.Jones 1 38 C.Jones 1 38	NO YDS AVG LG TD INTERCEPTIONS NO YDS AVG I 1 21 21.0 21t 1 Total 0 0 0.0	ECEIVING NO YDS AVG LG TD JASS RECEIVING NO 8 8 9.4 14 29 7.3 13 0 D.Bryant 5 1 24 12.0 14 1 B.Butler 2 1 1.0 16 16 0 K.Smith 1 9 9.0 9 0 R.Smith 1 1 9 9.0 9 0 R.Smith 1 1 1 1 1 1 1 1 1 1 1 1 1 1 1 1 1 1 1	ATT CMP YDS SKYD TD LG IN RT PASSING ATT CMP YDS 29 19 221 4/39 3 33 0 122.9 D.Prescott 36 25 251 29 19 221 4/39 3 33 0 122.9 Total 36 25 251	19 125 6.0 22 1 Exiliott 29 4 32 8.0 18 0 D.Pressont 4 1 2 2.0 2 0 A.Morris 2 25 160 6.4 22 1 Total 35	Green Bay Packers ATT YDS AVG LG TD RUSHING ATT YDS AVG



B.Martinez   12   2   14   0-0   0   0   0   0   0   0   0   0	Green Bay Packers  Minnesola Vikings  Ott Time Play Description (Extra Point) (Drive Info) 2 14:53 2 10:40 2 14:53 3	### FIELD GOALS (made ( ) & missed)  M.Crosby (26) ### (76) (34) (53)  K.Forbath (36) (34) (53)	88 T.Montgomery FS 21 H.Clinton-Dix RB 25 L.Murray FS 22  EEN BAY SUBSTITUTIONS — K 2 M.Crosby, OB 7 B.Hundley, P 8 J.Vogel, WR 11 T.Davis, FB 22 A.Ripkowski, CB 24 Q.R. A.R. A.R. A.R. A.R. A.R. A.R. A.R.	J.Hyan         HG         61 J.Berger           J.Hyan         RT         74 M.Remmers           B.Martinez         TE         82 K.Rudolph           C.Matthews         TE         82 K.Rudolph           D.Fandall         WR         18 M.Floyd           J.Hawkins         QB         7 C.Keenum           K.Brice         TE         89 D.Mogran	Offense         Defense         Offense         De           87 J.Nelson         DE         94 D.Lowry         WR         19 A.Thielen         LE         99           69 D.Bakhtiari         NT         97 K.Clark         LT         71 R.Reiff         DT         92           65 L.Taylor         DT         76 M.Daniels         LG         75 J.Sirles         NT         98           63 C.Linsley         LOLB         53 N.Perry         C         65 P.Efflein         RE         97	Field Judge: Aaron Santi (50); Side Judge: Scott Edwards (3); Back Judge: Greg Yette (38); Replay Official: Bill Spyksma  STARTING LINEUPS  Green Bay Packers  Minnesota Vikings	tackle bryan blulaga was removed because of a concussion, and left tackle baylo bakintar's hamstring flared up again after he missed i previous four games with the injury. Left guard Lane Taylor also departed with injuries to his ankle and knee.	on 10 carries. Anon Jones glained 41 yack at anisate arter lines with gone previous gainte because or bloken tuss, but the was littined to 40 yatus on 10 carries. Anon Jones gained 41 yack so n 13 afterpits. Montgomery made a juggling catch at the goal line that was ultimately ruled incomplete by replay-review reversal, forcing a short field goal instead and keeping the Vikings in front 14-10 right before halftime.  For the first time in six games this season, the Packers had their entire starting offensive line intact. That lasted about half the game. Right	who's been waylaic gs, who was out wii s.s. n House and Kevin nd didn't return. the was limited to	In e Packets Said Modgets could be done for the season after he fell on his throwing shoulder after being taken down by Anthony Barn during an incompletion on the second drive for the Packets. Backup Brett Hundley, who completed 18 of 33 passes for 157 yards and his first career touchdown to Davante Adams, threw three interceptions. Barr, who later left with a concussion, was not penalized for the hit on Rodgers. Smith had 1½ sacks on safety biltzes, a diving interception and two pass breakups, helping the Vikings (42) limit the injury-depleted Packets to a season-low 257 vards. The Barbors had fine first downs and 100 vards over the first three nurstater.	MINNEAPOLIS (AP) — Aaron Rodgers and the Green Bay Packers arrived at the Super Bowl site for this season, with a realistic goal of returning to Minnesota in four months for a crack at another championship. Their chance of returning in February took an awfully big hit when Rodgers broke his collarbone.  Harrison Smith led Minnesota's defense in a win over the Packers after Rodgers left the field on a cart, taking a big piece of Green Bay's title aspirations with him and paving the way for a 23-10 victory by the Vikings on Sunday at U.S. Bank Stadium that transformed the trajectory of the NFC North race.
NET YARDS RUSHING	VISITO   Home   Packers   VIKINGS   VIKINGS		FUMBLES FumLost Rec Vds TD FF Rec Vds TDBds B.Hundley 1 0 1 0 0 0 0 1 AThielen K.Clark 0 0 0 0 0 1 AThielen K.Clark 0 0 0 0 0 1 0 0 0 0 1 LTreadwell Tdal 2 0 1 0 0 2 1 63 0 1 Total	AVG FC LG 29 11.0 0 11 0 0 0 0 29 22.0 0 29	PUNT RETURNS NO	HOUTING NO YDS AVG NET TB IN20 LG PUNTING J.Vogel 6 263 43.8 44.7 0 4 56 R.Quigley Total 6 263 43.8 44.7 0 4 56 Total	the INTERCEPTIONS NO YDS AVG LG TD INTERCEPTIONS 1 14 14.0 14 0 H.Smith Total 1 14 14.0 14 0 Total  Total 1 14 14.0 14 0 Total	A.Jones 1 1 1.0 1 0 A.Ripkowski 1 0 0.0 0 0 Total 20 175 8.8 26 1	PASS RECEIVING NO YDS AVG L. J.Nelson 6 60 10.0 2 D.Adams 5 4 10.8 1 R.Cobb 3 28 9.3 1 R.Cobb 2 22 11.0 1 G.Allison 1 7 7.0 T.Montgomery 1 3 3.0	Barry         ATSING         ATT CMP VDS SKV/D TID         LG         IN RT           first         B.Hundley         33         18         157         4/20         1         26         39.6           ers.         A.Rodgers         4         2         18         00         0         10         0         0.2.5           eted         Total         37         20         175         4/20         1         26         3         42.1	Automotion
Rushing 0 1 Passing 1-1 Passing 1-1 EXTRA POINTS Made-Attempts 1-1 Kicking Made-Attempts 1-1 FIELD GOALS Made-Attempts 1-3-33% RED-ZONE EFFICIENCY 1-3-33% GOAL-TO-GO EFFICIENCY 1-3-33% SAFETIES 0-1-0% SAFETIES 0-1-0% FINAL SCORE 10 23 TIME OF POSSESSION 2.27:51 32:09	Visitor Home  Packers Vikings  FGs - PATs had blocked		FumLost Rec Yds TD FF Rec Yds TDBds 1 1 0 0 0 0 0 0 1 0 0 0 0 0 0 0 1 0	NO YDS AVG FC LG 1 19 190 0 19 2 10 0.0 19 1 19 190 0 19	TURNS NO YDS AVG FC LG TD 15.50 4 -5 0 0 0 0 0 0 0 0 0 0 0 0 0 0 0 0 0 0	NO YDS AVG NET TB IN20 LG 4 155 38.8 36.8 0 3 54 4 155 38.8 36.8 0 3 54	PTIONS NO YDS AVG LG TD 1 19 19 0 19 0 19 0 19 0 19 0 19 0 19	24 239 10.0	DEIVING NO YDS AVG LG TD 9 96 10.7 23 0 5 47 16 0 5 30 6.0 271 1 1 10 10.0 10 1 5 5.0 5 0	ATT CMP YDS SK/YD TD LG IN RT 38 24 239 0/0 1 271 1 78.7 38 24 239 0/0 1 271 1 78.7	Minnesota Vikings  ATT YDS AVG LG TD  15 69 4.6 20 1  15 28 1.9 10 0  2 15 7.5 16 0  32 112 3.5 20 1

RLEANS 26, GREEN BAY 17

GREEN BAY, Wis. -- Drew Brees threw for a touchdown and ran for another, Mark Ingram rushed for a score and the New Orleans Saints overcame several mistakes to beat the Green Bay Packers 26-17 on Sunday.

Wil Lutz kicked two second-laid field goals, including a 44-yarder to put New Orleans up for good 19-17 with 10:26 left in the game. Brees' 1-yard sneak gave the Saints a two-score lead with 4:55 left.

The sloppy Saints were fortunate to get their fourth straight victory. The Packers lost their first game with Brett Hundley starting at quarterback

for injured star Aaron Rodgers.

New Orleans' detense gave up a 46-yard touchdown run to rookie Aaron Jones on the opening drive. Brees was picked off twice in the first quarter. Lutz had a blocked extra point and New Orleans (4-2) was penalized seven times for 80 yards.

But the Saints pulled away late at overcast Lambeau Field, scoring on all four of their second-half drives.

After holding the Packers (4-3) to a three-and-out inside the 20, New Orleans drove 55 yards in eight plays to seal the game with Brees' sneak

over the goal line.

₫₽**₽** 

T.P.A.S.P.

Brees finished 27 of 38 for 331 yards with a touchdown. Ingram ran for 105 yards on 22 carries.

Tailing late, the Packers couldn't muster big plays late without Rodgers. He's out indefinitely with a broken right collarbone.

Instead. Mike McCarthy furned to a running game that initially threw off the Saints.

Jones had 131 yards on 17 carries. Hundley showed toughness in running for a 14-yard score to give Green Bay a 14-7 lead with 8:37 left in the

second quarter.

But the Packers managed just a 46-yard field goal from Mason Crosby in the second half, which gave them a brief 17-16 lead.

The Saints took over from there, and the Packers couldn't keep up through the air.

Hundley finished 12 of 25 for 87 yards. He was intercepted by safety Kenny Vaccaro on a deep ball down the middle of the field with 4:20 left, Hundley finished 12 of 25 for 87 yards. He was intercepted by safety Kenny Vaccaro on a deep ball down the middle of the field with 4:20 left,

ending the Packers' comeback bid.

Besides Brees' two picks, the Saints' rough first quarter also included a punt fumbled by Ted Ginn Jr. at his 20. But New Orleans got a break and retained possession when the Packers' Josh Jones was whistled for fair-catch interference.

For the Saints, Ginn had 141 yards on seven catches, while fellow receiver Michael Thomas finished with 82 yards on seven receptions.

For the Packers, their playmakers at receiver were shut down with Hundley running the offense. Tight end Martellus Bennett was the leading receiver with 17 yards on two catches.

OFFICIALS — Referee: Jerome Boger (23); Umpire: Richard Hall (49); Down Judge: Ed Camp (134); Line Judge: Mike Carr (63); Field Judge: Eugene Hall (103); Side Judge: Walt Coleman IV (87); Back Judge: Tony Steratore (112); Replay Official: John McGrath

로.ブ**모** 로

**∑**₹ Tot C.E.C.

STARTING LINEUPS

Offens 13 M.T 72 T.Ar 75 A.Pe	New Orleans Saints  be Defense  homas RDE 57 A Okafor  mstead RDT 95 T.Davison  aut LDT 98 S.Rankins	Green Bay Packers  Offense  Defense  WR 87 J.Melson  LT 69 D.Bakhtlari  LG 64 J.McCray  DT 76 M.Daniels  C 62 C.Lincher  DT 76 M.Daniels  C 62 C.Lincher  DT 76 M.Daniels	PUNT RETURNS NO YDS AVG FC LG T.Ginm 1 7 7.0 2 7 (downed) 2 0 0.0 0 0 Returns 1 7 7.0 2 7	TD PUNT RETURNS NO YDS  1. Lawis 0 0 0 (downed) 1 0 0 Returns 0 0
	ord czyk nanawanui	ILB 47 ILB 50 ILB 53 ILCB 31	KICK RETURNS         NO         YDS         AVG         FC         LG           T.Lewis         2         57         28.5         0         39           (*back)         2         0         0.0         0         0           Returns         2         57         28.5         0         39	TD KICK RETURNS NO YDS  1 T.Davis 2 52  0 (f'back) 4 0  Returns 2 52
RB 22 M.Ingram FB 42 Z.Line	ram S 48 V.Bell  LCB 20 K.Crawley	OB 7 B.Hundley SS 29 K.Brice RB 3 A.Jones SS 21 H.Clinton-Dix	Own Opp  CHAPTER OF THE PROPERTY OF THE PROPER	Out Own TD Bds FUMBLES Fum Lost Rec Yo
GREEN BAY SUBSTITUTION J.Jones, CB 28 J.Hawkins, RB 30 J.Jones, CB 28 J.Hawkins, RB 30 G.Allison, TE 82 R.Rodgers, WR 36 G.MOT PLAY — 08 6 J.Callahan, G/T 77 A.Pankey, OT 90 M.Adams	BSTITUTIONS — K 2 M.Crosby, P 8 J.Vogel, WR 1 Mwkins, RB 30 J.Williams, S 35 J.Whitehead, CB 41 L.Yodgers, WR 83 J.Janis, TE 84 L.Kendricks, RB 88 T.N 6 J.Callahan, T 74 U.John, INACTIVES — RB 32 D T 90 M.Adams.	GREEN BAY SUBSTITUTIONS — K 2 M.Crosby, P 8 J.Vogel, WR 11 T.Davis, FB 22 A.Ripkowski, CB 23 D.Randall, S 25 M.Evans, S 27 J.Jones, CB 28 J.Hawkins, RB 30 J.Williams, S 35 J.Whitehead, CB 41 L.Pipkins, LB 51 K.Fackrell, LS 59 T.Papper, G 62 L.Patrick, WR 81 G.Alloson, TE 82 R.Rodgers, WR 83 J.Janis, TE 84 L.Kendricks, RB 88 T.Montgomery, DT 91 Q.Dial, LB 98 C.Odom, DT 99 R.Jean Francois. DID NOT PLAY — QB 6 J.Callahan, T 74 U.John. INACTIVES — RB 32 D.Mays, S 42 M.Burnett, LB 48 J.Thomas, LB 55 A.Brooks, G 65 L.Taylor, G/T 77 A.Pankey, DT 90 M.Adams.		R.Cobb 1 0 B.Hundley 1 0 J.Evans 0 0 J.McCray 0 0
W.Lutz	(28) (44)	FIELD GOALS (made ( ) & missed) M.Crosby 59SH (46)		. _
VISITOR: HOME:	New Orleans Saints Green Bay Packers	2 3 4 OI 7 9 10 0 0 3 0	VISITOR  Saints P  VNS	Packers  16 FGs - PATs had blocked
Team 1 Packers 1 Saints 2 Packers 2 Packers 3 Saints 3 Saints 3 Saints 4	Time Play Descriptio Tigo Alones 46 yd. rur Tigo Alones 46 yd. rur Tigo Mingram 12 yd. rur Tigo Mingra	M. (Extra Point) (Drive Info)  Visitor Home  1 (M.Crosby kick) (5-75, 2:00)  1 (M.Crosby kick) (7-53, 3:13)  2 (7)  1 (m) (W.Luzik kick) (7-53, 3:13)  7 (8)  1 (9)  1 (10)  1	By Rushing / / / / / / / / / / / / / / / / / / /	Net Punting Average  TOTAL RETURN YARDS (not inc  No. and Yards Punt Returns  No. and Yards Kickoff Returns  O-0-0%  No. and Yards Kickoff Returns  No. and Yards Kickoff Returns  PENALTIES Number and Yards
8	GREEN BAY DEFENSIVE STATI	TISTICS (official)	Average gain per offensive play	5.2 <b>TOUCHDOWNS</b>
B.Martinez K.Brice D.House H.Clinton-Dix	A ITAIT Sck QBH FF FR Int P 2 0 15 0-0 0 0 0 0-0 1 0 8 0-0 0 0 0 1-0 1 0 8 0-0 0 0 0 1-0 3 1 8 0-0 0 0 0 0-0	Sck QBH FF F 0-0 0 0 1-7 0 0 0-0 0 0	Average gain per rushing play	7.5 EXTRA POINTS Made-Attempts 3-6 Kicking Made-Attempts 79 FIELD GOALS Made-Attempts 1-8 RED-ZONE EFFICIENCY
K.Clark C.Matthews K.King J.Jones M.Daniels	2 6 0 8 0-0 2 0 0 0-0 0 0 0 0 0 0 0 0 0 0 0 0 0	1	PARS ATTCOMP-INT	25-12-1 SAFETIES

	<b>UMBLES</b> .Ginn .Okafor .Rankins	CICK RETURNS Lewis 'back) eturns	UNT RETURNS Ginn lowned) eturns	TERCEPTIONS Vaccaro otal UNTING Morstead otal	ASS RECEIVING Ginn .Thomas .Kamara .Ingram Coleman .Fleener	<b>ASSING</b> .Brees otal	USHING Lingram Kamara Brees otal
	Own Fum Lost Rec 1 0 1 0 0 0 0 0 0 1 0 1	z	12 NO	N N N N N N	IN G	ATT 38	
	Lost 0			NO 1 70S 78		CMP 27 27	New Or ATT 22 5 36
	Own	<b>YDS</b> 57 0 57	YDS 7 0 7	ωω≱	<b>5</b> 7 7 7 7 7 7 7 7 7 7 7 7 7 7 7 7 7 7 7	YDS 331 331	Orles 55
	9 7 8 1 1 1 1 1 1 1 1 1 1 1 1 1 1 1 1 1 1	<b>AVG</b> 28.5 0.0 28.5	AVG 7.0 0.0 7.0	YDS 0 0 <b>AVG</b> 39.0 39.0	YDS 141 82 50 51 31 22	SKYD 1/7 1/7	New Orleans Saints ATT YDS A 22 105 9 -1 5 161 36 161
		8.5.0.5. <b>6</b>	<b>Ω</b> 0000	AV 0 0 0 0 0 0 0 0 0 0 0 0 0 0 0 0 0 0 0	<b>&gt;</b>		aints A'
	F Rec 0 0 1 0 1 0 2 0	, T	202 <b>5</b>	AVG 0.0 0.0 <b>ET TB</b> 9.0 9.0	<b>AVG</b> 20.1 11.7 10.0 1.3 15.5 11.0	∃	4.8 6.3 -0.2 4.5
	ď	-	_		LG 47 21 24 24 221 17	47 47	23 19 23 23
	<b>5</b> 000	<sup>30</sup> မှာ	ု 0 7	0 0 1 <b>N20</b> 2	7 7444	222	ω <sub>+</sub> ωω <b>ν</b>
	Out	000 <b>T</b>	6°°°	و ما ما ما ما ما ما	- 0-0000 <b>T</b>	<b>RT</b> 84.4 84.4	2 1 0 1 <b>T</b>
1	755 B B B	æ∃ <b>⊼</b>	æ≘⊣ <b>ग</b>				
	FUMBLES R.Cobb B.Hundley J.Evans J.McCray Total	KICK RETURI T.Davis (t'back) Returns	PUNT RETUR T.Davis (downed) Returns	INTERCEPTIC D.Randall D.House Total PUNTING J.Vogel Total	PASS RECEN A.Jones M.Bennett R.Cobb D.Adams G.Alison J.Nelson T.Montgomery	<b>PASSING</b> B.Hundley Total	RUSHING A.Jones B.Hundley T.Montgomery Total
	y ey LES	RETURNS	ETURNS	REPTIONS	PASS RECEIVING A.Jones M.Bennett R.Cobb D.Adams G.Allison J.Nelson T.Montgomery		RUSHING L.Jones J.Hundley J.Montgomery
	LES Fum	CICK RETURNS NO Davis 2 ('back) 4 (eturns 2	ETURNS NO	NG NO Y	ASS RECEIVING N. Jones Libennett Licobb Adams Adams Adison Nelson Montgomery	<b>ATT CI</b> 25 25 25	
	LES FumLos 1 ey 1 0 y 0	RETURNS	ETURNS NO	CEPTIONS NO 1 1 1 1 1 1 1 1 1 1 1 1 1 1 1 1 1 1	ASS RECEIVING NO Library 3 Library 2 Library 2 Library 2 Library 1	ATT CMP 1 25 12 25 12	
	LES Fum	RETURNS NO YDS 2 52 4 0 2 52	ETURNS NO YDS 0 0 1 0 0 0	CEPTIONS NO 1 1 1 2 2 2 2 3 4 4 5 2 3 8 4 4	S RECEIVING NO YI ares 3 amoett 2 amos 2 amos 1 among	ATT CMP YDS 25 12 87 25 12 87 25 12 87	
	Own  ES FumLost Rec Yds TD  1 0 0 0  1 0 0 0  ey 1 0 0 1  y 0 0 1 0 0  y 2 0 2 0 0	RETURNS NO	ETURNS NO	CEPTIONS NO YDS 1 0 1 0 0 0 0 0 0 0 0 0 0 0 0 0 0 0 0	SRECEIVING NO YDS Thes 3 7 The 3 7 The 2 17 The 4 17 The 5 17 The 5 17 The 6 17 The 7 17 The	ATT CMP YDS SK/YD 25 12 87 1/8 25 12 87 1/8	Green Bay Packe ATT YDS 17 131 3 44 4 6 24 181
	Own  ES FumLost Rec Yds TD FF  1 0 0 0 0  By 1 0 0 1 0 0  Y 2 0 2 0 0	PETURNS NO YDS AVG 2 52 26.0 4 0 0.0 2 52 26.0 2 52 26.0	ETURNS NO YDS AYG 0 0.0 1 0 0.0 0 0.0	CEPTIONS         NO         YDS         AVG           all         1         0         0.0           all         1         0         0.0           v         2         0         0.0           NG         VDS         AVG         NET           5         238         47.6         46.2           5         238         47.6         46.2	S RECEIVING NO YI ares 3 amoett 2 amos 2 amos 1 among	ATT CMP YDS SK/Y 25 12 87 1/8 25 12 87 1/8	Green Bay ATT 17 17 3 4 24
	Own Opp  ES FumLost Rec Yds TD FF Rec 1 0 0 0 0 0  by 1 0 0 0 0 0  y 0 0 1 0 0 0  y 2 0 2 0 0 0 0	PETURNS NO YDS AVG FC 2 52 26.0 0 0 2 52 26.0 0 0 0 0 0 0 0 0 0 0 0 0 0 0 0 0 0 0	ETURNS NO YDS AVG FC 0 0.0 1 1 0 0.0 0 0 0.0 1 0 0.0 1	CEPTIONS         NO         YDS         AVG           all         1         0         0.0           all         1         0         0.0           b         2         0         0.0           NG         VDS         AVG         NET         TB           5         238         47.6         46.2         0           5         238         47.6         46.2         0	SRECEIVING NO YDS AVG I nes 7 2.3 7 2.3 7 2.3 8.5 8.5 8.5 8.5 8.5 8.5 8.5 8.5 8.5 8.5	ATT CMP YDS SK/YD 25 12 87 1/8 25 12 87 1/8	Green Bay Packers ATT VDS AVG 17 131 7.7 3 44 14.7 4 6 1.5 24 181 7.5
	Own  ES FumLost Rec Yds TD FF  1 0 0 0 0  By 1 0 0 1 0 0  Y 2 0 2 0 0	PETURNS NO YDS AVG 2 52 26.0 4 0 0.0 2 52 26.0 2 52 26.0	ETURNS NO YDS AYG 0 0.0 1 0 0.0 0 0.0	CEPTIONS         NO         YDS         AVG           all         1         0         0.0           all         1         0         0.0           v         2         0         0.0           NG         VDS         AVG         NET           5         238         47.6         46.2           5         238         47.6         46.2	SRECEIVING NO YDS Thes 3 7 The 3 7 The 2 17 The 4 17 The 5 17 The 5 17 The 6 17 The 7 17 The	ATT CMP YDS SK/YD TD 25 12 87 1/8 0 25 12 87 1/8 0	Green Bay Packe ATT YDS 17 131 3 44 4 6 24 181

Visitor	Home	Visitor	Home
Saints	Packers	Saints	Packers
TOTAL FIRST DOWNS	16	: FGs - PATs had blocked	0-0
By Rushing	8	Net Punting Average	46.2
By Passing	4	TOTAL RETURN YARDS (not inc. kickoffs)7	0
By Penalty	4	No. and Yards Punt Returns	0-0
THIRD-DOWN EFFICIENCY 8-15-53%	4-11-36%	No. and Yards Kickoff Returns	2-52
FOURTH-DOWN EFFICIENCY 1-1-100%	0-0-0%	No. and Yards Interception Returns	2-0
TOTAL NET YARDS485	260	PENALTIES Number and Yards7-80	8-54
	50	FUMBLES Number and Lost1-0	2-0
Average gain per offensive play6.5	5.2	TOUCHDOWNS 3	2
<b>NET YARDS RUSHING</b> 161	181	Rushing	2
Total Rushing Plays	24	: Passing	0
Average gain per rushing play4.5	7.5	EXTRA POINTS Made-Attempts 2-3	2-2
Tackles for a loss-number and yards 2-5	3-6	Kicking Made-Attempts2-3	2-2
NET YARDS PASSING 324	79	: FIELD GOALS Made-Attempts2-2	1-2
Times thrown - yards lost att. to pass	1-8	RED-ZONE EFFICIENCY 2-3-67% 1	1-1-100%
Gross yards passing	87	: GOAL-TO-GO EFFICIENCY1-1-100%	0-0-0%
PASS ATT-COMP-INT	25-12-1	SAFETIES	0
Average gain per pass play 8.3	3.0	FINAL SCORE 26	17
KICKOFFS Number-In EZ-Touchbacks 6-6-4	4-3-2	TIME OF POSSESSION	23:04
PUNTS Number and Average 2-39.0	5-47.6	•••	

Had Blocked

0

RUSHING
A.Abdullah
T.Riddick
J.Agnew
D.Washington
M.Stafford

2.3 2.3 4.0 0.2

- 0000-**ដ** 

RUSHING
T.Montgomery
B.Hundley
A.Jones
T.Davis
R.Cobb
J.Williams
Total

AVG 5.5 2.4 9.0 1.0 4.6

12 12 12 12

2100010

1.9

GREEN BAY – Matthew Stafford passed for 361 yards and two touchdowns to Marvin Jones, and the Lions snapped a three-game losing streak with a 30-17 win on Monday night over the Green Bay Packers. Stafford was 26 of 33, including 12 of 14 in the first half with a 25-yard touchdown pass to Jones. Amere Abdullah added a 4-yard touchdown run for Detroit (4-4). Green Bay (4-4) finally got in the end zone on Brett Hundley's 1-yard quarterback sneak with 9:52 left.

The Lions answered with Stafford's 11-yard touchdown pass to Jones with 8:06 remaining, putting the game out of reach with a 17-point lead. Jones had seven catches for 107 yards.

The Packers have lost three straight games. Their once-potent offense has struggled since Aaron Rodgers broke his right collarbone on Oct. 15 at Minnesota. Hundley finished 26 of 38 for 245 yards. Cornerback Darius Slay blanketed Jordy Nelson when the Packers did try to throw long while the name was set life normetries.

the game was still competitive.

Abdullah fumbled the ball away in the third quarter, but the Packers went three-and-out on the ensuing drive. Familiar problems in the red zone

B.Martinez   H. L.T.   Sck QBH FF FR Int PD   UT A TFL T Sck QBH FF FR Int PD   UT A TFL T Sck QBH FF FR Int PD   UT A TFL T Sck QBH FF FR Int PD   D.House   0 1 2 0-0 0 1 0 0-0 0 0.00 0.00 0.00 0.00 0.0	Team         Ott Time         Play Description (Extra Point) (Drive Info)         Visitor         Home           Lions         1 :45         M.Jones 25 yd, bass from M.Statford (M.Prater Kick) (9-71, 4:59)         7         0           Lions         2 :47         A. Abdullah 4 ydr. run (M.Prater kick) (13-91, 6:50)         14         3           Packers         2 :00         M. Crosby 35 yd. Field Goal (12-88, 2:47)         14         3           Lions         3 :00         M. Prater 44 yd. Field Goal (12-88, 2:34)         17         3           Lions         4 :23         M.Prater 19 yd. Field Goal (12-83, 6:52)         20         3           Packers         4 :52         B.Hundley 1 yd. run (M. Crosby kick) (47-8, 2:39)         20         3           Lions         4 :42         M.Prater 3 yd. Field Goal (10-33, 4:21)         27         10           Lions         4 :42         M.Prater 3 yd. Field Goal (10-33, 4:21)         30         17	Detroit Lions Green Bay Packers	FIELD GOALS (made ( ) & missed)  888 388	EIEN BAY SUBSTITUTIONS — K.2 M.Crosby, P. 8. L.Vogel, WR. 11. T.Davis, FB.22. A.Ripkowski, S.25. M.Evans, CB.88. J.Haw Illiams, S. 35. J.Whitehead, CB. 41. L.Pipkins, LB.45. V.Biegel, LB.47. J.Ryan, LB.51. K.Fackrell, LS.54. D.Hart, G.62. L.Patrick, G.64. J.Aillson, Tf. 82. R. Rodgers, WR. 83. J.Janis, RB.88. T.Montgomery, DT.99. M.Adams, DE.94. D.Lowry, LB.98. C.Idom, <b>DID.NOT.</b> Callahan, RB.32. D.Mays, <b>INACTIVES</b> — CB.44. D.Brown, LB.48. J.Thomas, LB.55. A.Brooks, T.74. J.John, GT.77. A.Pankey, TE. Yl. C.Dial.	Intermet         MLB         40 J.Davis         RT         75 B.Bulaga         ROLB         53           CB         28 O.Diggs         TE         84 L.Kendricks         LCB         31           S         CB         23 D.Salay         WR         18 R.Cobb         RGB         20           CB         24 N.Lawson         WR         17 D.Adams         CB         23           SS         27 Milson         WR         17 D.Adams         CB         23           SS         27 G.Dulin         RB         33 A.Iones         FS         21	15 G.Tate DE 69 A.Zettel WR 87 J.Nelson NT 97 K.Clark 72 B.Mihalik DT 91 A.Robinson LT 69 D.Bakhtiari DT 76 M.Daniels 60 G.Glasgow DT 97 A.Spence LG 65 L.Taylor LOLB 52 C.Matthews 64 T.Swanson DE 94 E.Ansah C 63 C.Linsley ILB 50 B.Martinez 76 T.Lann OLB 59 T.Whitehead RG 73 J.Fvans ILB 42 M.Burnett	STARTING LINEUPS  Green Bay Packers ffense Offense De	Kenzie (8		Addition in the line but away in the time quarter, but the Fackers went intree-ancount on the ensuing drive. Familiar problems in the ed zone popped up for the Lions when they were stopped on three plays at the Packers 1, forceing them to settle for a field goal for a 17-point lead with 12:25 left.  But without Rodgers, the Packers couldn't keep up with the accurate, rocket-armed Stafford.
Total Rushing Plays.	19 13 1 1 1 1 1 1 1 1 1 1 1 1 1 1 1 1 1	Visitor Home  Lions Packers  TOTAL FIRST DOWNS		Yds TD FF Rec Yds TD 0 0 0 0 0 0 0 0 0 0	KICK RETURNS NO YDS AVG FC LG TD KICK RETURNS 1 12 12.0 0 12 0 1.Davis (t'back) 1 12 12.0 0 12 0 Returns 1 12 12.0 0 12 0 Returns	PUNT RETURNS NO         YDS         AVG         FC         LG         TD         PUNT RETURNS NO           J.Agnew         2         9         4.5         1         9         0         Returns         0         Returns         0	PUNTING         NO YDS         AVG         NET         TB         IN20         LG         J.Vogel           Total         0         0         0         0         0         0         0	ERCEPTIONS NO YDS AVG LG TD	PASS RECEIVING         NO         YDS         AVG         LG         TD         PASS RECEIVING           G.Tate         7         113         16.1         23         0         D.Adams           M.Jones         7         107         15.3         25t         2         R.Cobb           I.Riddick         4         62         15.5         63         0         J.Nelson           E.Ebron         3         35         11.5         17         0         J.Nelson           I.Jones         2         29         14.5         17         0         J.Williams           D.Fells         1         10         10.0         10         A.Jones           A.Abdullah         1         9         9.0         9         A.Jones           B.Mihalik         1         -4         -4.0         -4         A.Ripkowski           T.Davis         I.Davis         I.Davis         I.Davis	PASSING         ATT CMP VDS SK/YD TD         LG         IN         RT         PASSING           M.Stafford         33         26         361         1/8         2         63         0 132.4         B.Hundley           Total         33         26         361         1/8         2         63         0 132.4         Total
Passing 2 Passing 3 Passin	No. and Yards Kickoff Returns     .0-0       No. and Yards Fund Returns     .2-9       No. and Yards Kickoff Returns     .1-12       No. and Yards Kickoff Returns     .0-0       No. and Yards Kickoff Returns     .0-0       Penaltries     .0-0       PENALTIES Number and Yards     .2-19       PENALTIES Number and Lost     .2-1       POLOCHDOWNIS     .3	Visitor         Home           Lions         Packers           1-0         1-0		Fum Lost Rec Yds TD FF 0 0 0 0 1 0 0 0 0 0 0 0 0 0 0 0 0 0 0 0	URNS NO YDS AVG FC LG 7 140 20.0 0 28 7 140 20.0 0 28 Own Opp	TURNS NO YDS AVG FC LG	NO YDS AVG NET TB IN20 3 128 42.7 39.7 0 1 3 128 42.7 39.7 0 1	NO YDS AVG 0 0 0.0	NO         VDS         AVG         LG           7         53         7.6         9           5         58         11.6         46           4         35         8.8         12           2         32         16.0         21           2         31         15.5         18           2         1         -0.5         2           1         9         9.0         9           1         5         5.0         5           26         245         9.4         46	ATT CMP YDS SK/YD TD LG IN RT 38 26 245 3/12 0 46 0 86.0 38 26 245 3/12 0 46 0 86.0

D.House N.Perry M.Daniels J.Jones J.Ryan C.Natthews H.Clinton-Dix D.Randall B.Martinez K.Clark	Team Packers Bears Packers Bears Packers Bears Packers Packers Packers Bears Bears	M.Crosby VISITOR:	GREEN E J.Hawkins, G 62 L.Pati J.Callahan,	RT 64 TE 84 WR 18			OFFICIALS	the first half. Green Ba The Bears Mason Crost The Pears The Bears Benny Cu at the time tt Replay of at the 20. Th	Barr in a land More Ty More Without the final two controls the final	Hundley c straight at Sol against the Be for 160 yards	CHICA 23-16, on Hundle to play, ar
S 5 0 0 5 0 0 0 0 0 0 0 0 0 0 0 0 0 0 0	Oth Time 1 7:20 1 7:21 1 7:20 2 11:41	(4) Green B	B 7 B.Hundley S 27 J.Jones FB 24 M.Burton B 23 K.Fullet B 33 A.Jones FS 21 H.Clinton-Dix WR 15 J.Bellamy NB 22 C.L.EBla RB 33 A.Jones FS 21 H.Clinton-Dix WR 15 J.Bellamy NB 22 C.L.EBla RB 33 A.Jones FS 21 H.Clinton-Dix WR 11 T.Davis, CB 20 K.King, FB 22 A.Ripkowski, S 25 M.Evans, CB 28 J.Hawkins, RB 30 J.Williams, S 35 J.Whitehead, CB 41 L.Pipkins, LB 45 V.Biegel, LB 48 J.Thomas, LB 51 K.Fackrell, LS 54 D.Hart, LB 55 A G 62 L.Patrick, T 74 U.John, WR 81 G.Allison, TE 82 R.Rodgers, WR 83 J.Lanis, RB 88 T.Montgomery, DT 90 M.Adams. DID NOT PLAY J.Callahan, G/T 77 A.Pankey. INACTIVES — RB 32 D.Mays, S 42 M.Burnett, CB 44 D.Brown, T 75 B.Bulaga, DT 91 Q.Dial, LB 98 C.Odom			0	ALS — Referee	the first half.  The Bears you down the Bears' run game, holding Chicago to 55 yards rushing, Jordan Howard ran for 54 on 15 attempts.  The Bears had a replay challenge backfire in a big way as they were threatening to score in the second quarter. And the offense stalled after The Bears had a replay challenge backfire in a big way as they were threatening to score in the second quarter after Montgomery went untouched through the line for his big TD run.  The Bears were then driving deep in Green Bay territory when their replay challenge near the goal line backfired in a huge way.  Benny Cunningham was ruled out at the 2 after turning a short pass into a 23-yard gain. The Bears kere for the spot, with Fox thinking at the time that it was a touchdown. Worst-case scenario: He figured they would have first-and-goal. He did not envision this.  Replay officials ruled Cunningham didn't have control when he hit the pylon, and with the ball landing out of bounds, Green Bay took over at the 20. The Bears didn't lose a timeout, since the call was overturned, though that's a loss they would have gladly taken.	I lie will was cried bey stirst since a hardow victory at belies to loct. A week later, hougers gut driven to the fur by the wikings Antoniy Barr in a loss at Minnesota and the Packers haven't been the same since.  Ty Montgomery ran for a 37-yard fouchdown in the second quarter, but sat out the second half because of a rib injury. That left the Packers without their top two running backs after Aaron Jones burt his knee in the first quarter. Jamaal Williams stepped up with 67 yards over the final two quarters, and the run game allowed Green Bay to control the clock for 27.26 in the second half after the Packers had it for 12.48 in	Hundley completed 18 of 25 passes — even though his hamstring tightened during the game — to help the Packers win their eighth straight at Soldier Field counting the playoffs. He also became the first Green Bay starting quarterback other than Bret Favre or Rodgers to win against the Bears since Don Majkowski on Dec. 17, 1989. It helped that the Packers were also able to move the ball on the ground, rushing for 160 yards.	CHICAGO (AP) — Brett Hundley threw for 212 yards and a touchdown, Nick Perry had three sacks and t 23-16, on Sunday to snap a three-game losing streak.  Hundley, starting his third game for an injured Aaron Rodgers, threw a 17-yard touchdown to Davante to play, and the Packers (5-4) hung on to beat the Bears (3-6) for the eighth time in nine games.
1 0 5 5 5 5 5 5 5 5 5 5 5 5 5 5 5 5 5 5	Play M.Gro C.Bart T.Mor C.Bart T.Mor C.Bart T.Mor C.Bart T.Mor C.Bart C.Bart C.Bart C.Bart C.Bart C.Bart	(40) (24) (50) 35WR Green Bay Packers	FS FS J.V s, S 35 J.V v, WR 81 G	ROLB ROLB	DE NT DT	Horton (82); Si	Referee: Tonv Corrente	the Bears' challenge challenge 5-yard fiel 5-yard fiel fiel in the secon riving deep riving deep as ruled ou uchdown. those a time the second control in t	a and the I a and the I ra 37-yard ning backs run game	of 25 paunting the on Majkow	t Hundley a three-ga hird game 5-4) hung
₩ . W	Descripti sby 40 yd. sby 40 yd. Fi th 45 yd. Fi th 44 yd. Fi sby 24 yd. Fi sby 24 yd. sby 50 yd. sby 50 yd. sby 46 yd. Fi th 49 yd. Fi	0) 35WR 8	27 J.J 21 H.C 22 M.Cr – K 2 M.Cr – K 2 M.Cr Vnitehead,	53 23 31	94 97 76 52	Side Judg	rente (99):	run game, backfire in d with jus d with jus nd quarter in Green t at the 2 Worst-cas m didn't hi	ce a narro Packers ha I touchdov after Aaro allowed i	sses — e playoffs. H /ski on De	threw for 2 ame losing for an inju
BH FF FR	on (Extra Field Goal (8 eld Goal (8 7 yd. run ( Field Goal (1 Field Goal Field Goal Field Goal (8	Ē	J.Jones J.Jones H.Clinton-Dix 1.Crosby, P 8. ad, CB 41 L.Pi , TE 82 R.Rod - RB 32 D.Ma - FIEL	J.Ryan N.Perry D.Randall D.House	D.Lowry D.Lowry K.Clark M.Daniels C.Matthews	e: Ryan Di	(99): Umpire: A	holding C n a big way t over a m after Mon Bay territ Bay territ after turni se scenaric ave contro	w victory a iven't beer in in the s in Jones h	ven thoug He also be c. 17, 198	212 yards I streak. Ired Aaror the Bears
DEFEN	Point) ( (11-70, 4) -53, 5:05) M.Crosby 10-39, 1:3 (10-40, 4) (10-26, 4) (10-26, 4) 1 M.Trubis B.Hundleys		J.Vogel, W pkins, LB . gers, WR /s, S 42 M			ckson (25) START	lan Eck (76	hicago to hicago to y as they v inute left, integrated in the left, in the left when the left was overt	t Dallas of the same econd qua nurt his kr	h his ham came the f	and a touc n Rodgers, (3-6) for
<b></b>	Drive Info 37)	i III auc I	R 11 T.Dav 45 V.Biegel 83 J.Janis, .Burnett, C			STARTING LINEUPS	i): Down Ju	55 yards i vere threat giving Chi went unto their replay pass into ed they we hit the py urned, tho	n Oct. 8. A since. rter, but same nee in the	string tightirst Green that the	chdown, Ni threw a 1 the eighth
ESTATISTICS  K.King K.Fackrell M.Adams M.Evans J.Whitehead V.Biegel D.Lowry A.Brooks Totals	Plas Description (Extra Point) (Drive Info) M.Crosby 40 yd. Field Goal (11-70, 4:37).  C.Barth 45 yd. Field Goal (8-53, 5:05).  I.Montgomery 37 yd. run (M.Crosby (6:6); (3-79, 1:43)). C.Barth 44 yd. Field Goal (10-39, 1:37). M.Crosby 24 yd. Field Goal (10-40, 4:44). M.Crosby 50 yd. Field Goal (10-40, 4:44). J.Bellamy 46 yd. pass from M.Trubisky (C.Barth kick) (4-70, 2:39). D.Adams 19 yd. Field Goal (8-49, 2:10). M.Crosby kick) (8-75, 5:1).	C.Barth  1  3  3	Into Hold Hold Hold Hold Hold Hold Hold Hol	EBB LG	TE RG RG	je: Todd Pr <b>EUPS</b>	idae: Patric	ushing. Joening to seening to seening to see cago one fuched through challenge a 23-yard ould have toon, and wugh that's	week later at out the s first quarte for 21:05	ntened dur Bay startir Packers w	ick Perry h 7-yard tou time in nii
CS (official)  UT A 2 0 1 1 1 0 1 0 1 0 0 1 0 0 0 1 0 0 43 13	5, 5:10)	ა ~ <b>ს</b> ე	46 M.B 15 J.Be K.King, FB 2 Thomas, LB Thomas, LB Tontgomery wm, T 75 B.		17 D.Ir 87 A.S 70 B.N	Buddy Horion (82); Side Judge: Ryan Dickson, (25); Back Judge: Todd Prukop (30); Replay Official: Terri Valenti STARTING LINEUPS reeen Bay Packers Chicago Bears	Alan Eck (76): Down Judge: Patrick Turner (13): Line Judge:	ordan How core in the inal chance ugh the lin near the ( gain. The l grain. The l irst-and-go th the ball a loss they	econd half r. Jamaal in the secc	<ul> <li>even though his hamstring tightened during the game ts. He also became the first Green Bay starting quarterback Dec. 17, 1989. I helped that the Packers were also about</li> </ul>	Brett Hundley threw for 212 yards and a touchdown, Nick Perry had three sacks snap a three-game losing streak. his third game for an injured Aaron Rodgers, threw a 17-yard touchdown to Dar ers (5-4) hung on to beat the Bears (3-6) for the eighth time in nine games.
<b>8</b> 00 00 00 <b>H</b>	c	⊃ယ <b>ယ</b>	M.Burton J.Bellamy FB 22 A.Ripko FB 25 K.Fack , LB 51 K.Fack nery, DT 90 M 5 B.Bulaga, D	J.Sitton C.Leno M.Trubisky Jo.Howard	D.Inman A.Shaheen B.Massie C.Whitehair	Replay Offi	3): Line Ju	ard ran fol second qu second qu e for his t e for his t goal line b goal line b Bears cha oal. He did landing o	because of Williams sound half at	me — to lack other ble to mo	acks and the Davante
III Sck 2 0-0 2 0-0 1 0-0 1 0-0 1 0-0 1 0-0 1 0-0 0 0-0 56 5-29		(45) ( 4 10 10	Bellamy NB Bellamy NB 3 22 A Ripkowski, S 25 M.E- B 51 K.Fackrell, LS 54 D.Ha ry, DT 90 M.Adams. <b>DID N</b> B.Bulaga, DT 91 Q.Dial, LB	S S S S S S S		Official: Terri Valer Chicago Bears	dae: Bart I	r 54 on 15 larter. And lig TD run ackfired ir ackfired th llenged th llenged th llonged th llenged th	o the turn of a rib inj stepped ulter the Pa	to help the ler than Brett move the bal	he Packers Adams to
OBH FF 0 0 1 0 1 0 1 0 0 0 0 0 0 0 0 0 0 0 0 0		44) (49)	23 K 22 C M.Evans, D.Hart, LE ID NOT F I, LB 98 C.	38 38 39 39	98 98 <b>5</b>	/alenti	Bart Longson (2): Field Judge:	attempts. I the offen I a huge w e spot, with sion this. ids, Green taken.	ury. That I with 67 ckers had	the Packers win their eighth Brett Favre or Rodgers to win ball on the ground, rushing	and the Packers beat the Chicago Bears, vante Adams to make it 23-13 with 5:29
FR Int 0 0-0 0-0 0 0-0 0 0-0 0 0-0 0 0-0 0 0-0 0 0-0 0 0-0 0 0-0 0 0-0 0 0-0 0-0 0-0 0 0-0 0 0-0 0 0-0 0 0-0 0 0-0 0 0-0 0 0-0 0 0-0 0 0-0 0 0-0 0-0 0	_	<b>[</b> ]	. I Bro	L.Floyd P.Amkamara A.Amos E.Jackson	Derense 36 A.Hicks 31 E.Goldman 38 M.Unrein 33 S.Acho	.,	): Field Ju	se stalled se stalled ay. th Fox thir	eft the Pacy yards ove it for 12:	in their e Rodgers to round, rus	Chicago B 3-13 with
220000000000000000000000000000000000000	11110000000000000000000000000000000000	Total 23	00ks, QB 6	ಷ			dae:	after nking	ckers fr the	ighth o win shing	ears, 5:29
77 7 7 7				TO -1 =	70 - I	<b>⊣⊆</b> π					
Total Ri Average Tackles Tackles Times t Times t Gross y ASS AT Average Average	By Rusl By Pass By Pena THIRD-D FOURTH TOTAL N Total On Average	TOTAL F	FUMBLES M.Evans Total	KICK RET T.Davis (t'back) Returns	T.Davis (downed) Returns	<b>PUNTING</b> J.Vogel Total	INTERCEP Total	D.Adam R.Cobb J.Nelso J.Nelso T.Mont A.Ripko A.Ripko L.Kendl R.Roddg J.Willia A.Jones Total	PASSI B.Hund Total		RUSHING J.Williams T.Montgome
Total Rushing Play Average gain per r Tackles for a loss- NET YARDS PASs Times thrown - ya Gross yards passi Gross yards passi KICKOFFS Numbe PUNTS Number a Had Blocked	By Rushing By Penally THIRD-DOWN EFFOURTH-DOWN EFFOURT-DOWN EFFOURTH-DOWN EFFOURTH-DOWN EFFOURTH-DOWN EFFOURTH-DOWN EF	TOTAL FIRST DO	IBLES Fun ans (	ETURNS	RETURNS	PUNTING NO J.Vogel 4 Total 4	INTERCEPTIONS Total	7258525555	PASSING ATT B.Hundley 25 Total 25		RUSHING J.Williams T.Montgomery
Average gain per rushing play Average gain per rushing play Todal Rushing Plays Average gain per rushing play Tackles for a loss-number ar Times thrown - yards lost at Gross yards passing Average gain per pass play. Average gain per pass play VICKOFFS Number-in EZ- VUNTS Number and Avera Had Blocked	By Rushing By Passing By Penally THIRD-DOWN EFFICIENCY FOURTH-DOWN EFFICIENCY TOTAL NET YARDS Total Offensive Plays Average gain per offensive p	N N	IBLES FumLost ans 0 0	ETURNS NO	0 4 4 4	ITING NO YDS Jel 4 160 4 160 4 160	INTERCEPTIONS NO Total 0	D.Adam R.Cobb J.Nelso J.Nelso T.Mont A.Ripko A.Ripko L.Kendl R.Roddg J.Willia A.Jones Total	PASSING ATT CMP B.Hundley 25 18 Total 25 18	A.Jones R.Cobb A.Ripkowski Total	
Total Rushing Plays  Total Rushing Plays  Average gain per rushing play  Tackles for a loss-number and yards.  Times thrown - yards lost att. to pass.  Gross yards passing  Gross yards passing  PASS ATT-COMP-INT  Average gain per pass play  KICKOFFS Number-In EZ-Touchbau  PUNTS Number and Average  Had Blocked	By Passing. By Penally.  HIRD-DOWN EFFICIENCY.  FOURTH-DOWN EFFICIENCY.  TOTAL NET YARDS.  Total Offensive Plays  Average gain per offensive play.	N N	Own BLES FumLost Rec Yds ans 0 0 0 0 0	ETURNS NO YDS 2 51 2 0 2 51 2 51	NO YDS 4 42 1 0 4 42 4 42	ITING NO YDS AVG Jel 4 160 40.0 4 160 40.0		D.Adams R.Cobb J.Nelson T.Montgomery A.Ripkowski L.Kendricks R.Rodgers J.Williams A.Jones	PASSING ATT CMP YDS B.Hundley 25 18 212 Total 25 18 212		
Net YARDS RUSHING  Total Rushing Plays.  Average gain per rushing play.  Tackles for a loss-number and yards.  NET YARDS PASSING  Times thrown - yards lost att. to pass.  Gross yards passing.  3 Gross yards passing.  25-1  Average gain per pass play.  Average gain per pass play.  KICKOFFS Number-in EZ-Touchbacks.  6-PUNTS Number and Average.  4-4-Had Blocked.	1, 7,	WNS	Own  BLES FumLost Rec Yds TD FF  ans 0 0 0 0 0 1  0 0 0 0 0 1	ETURNS NO	0 4 4 4	PITING NO YDS AVG NET 4 160 40.0 38.0 4 160 40.0 38.0	0 <b>0</b>	D.Adams 5 9 5 9 5 9 5 9 9 9 9 9 9 9 9 9 9 9 9	PASSING ATT CMP YDS SK/YD TD B.Hundley 25 18 212 3/30 1 Total 25 18 212 3/30 1 Total 25 18 212 3/30 1	A.Jones 3 1 R.Cobb 4 4 A.Ripkowski 2 Total 37 16	Green Bay Packe ATT YDS 20 67 6 54
160 2.2 182 212 212 212 212 6.5 6.3-0 6.3-0	7-16-44% 1-1-100% 342 5-3	Visitor Packers 18	Own Opp  BLES FumLost Rec Yds TD FF Rec Yds  0 0 0 0 1 0 0  ans 0 0 0 0 1 0 0	ETURNS NO YDS AVG 2 51 25.5 2 0 0.0 2 51 25.5 2 51 25.5	NO YDS AVG F 4 42 10.5 1 0 0.0 4 42 10.5	ITING NO YDS AVG Jel 4 160 40.0 4 160 40.0	NO YDS	D.Adams 5 9 5 9 5 9 5 9 9 9 9 9 9 9 9 9 9 9 9	PASSING ATT CMP YDS SKYD TD LG IN B.Hundley 25 18 212 3/30 1 42 C Total Total 25 18 212 3/30 1 42 C	A.Jones 3 12 R.Cobb 4 8 A.Ripkowski 2 3 Total 37 160	Green Bay Packers  ATT YDS AVG 20 67 3.4 6 54 9.0
Total Rushing Plays.	7-16-44% 4-14-29 11-100% 0-1-1 11-100% 0-1-1 15-3 15-3 15-3	WNS	Own Opp  BLES FumLost Rec Yds TD FF Rec ans 0 0 0 0 1 0  0 0 0 0 1 0	ETURNS NO YDS AVG FC LG TD 2 51 25.5 0 34 0 2 0 0.0 0 0 2 51 25.5 0 34 0 2 51 25.5 0 34 0	NO YDS AVG FC LG TD 4 42 10.5 0 15 0 1 0 0.0 0 0 4 42 10.5 0 15 0	TING NO YDS AVG NET TB 4 160 40.0 38.0 0 4 160 40.0 38.0 0	NO YDS AVG 0 0 0.0	Adams   Avg   Av	PASSING ATT CMP YDS SKYD TD LG IN R B.Hundley 25 18 212 330 1 42 0110. Total 25 18 212 330 1 42 0110.	Automosy Adones 3 12 40 6 0 R.Cobb 4 8 2.0 6 0 A.Ripkowski 2 3 1.5 2 0 Total 37 160 4.3 37 1	Green Bay Packers  ATT YDS AVG LG TD 20 67 3.4 7 0 6 54 9.0 37! 1
55 17 3.2 5-9 5-29 297 297 35-21-0 6.7 4-2-2 5-48.2	10 17 18 18 18 18 18 18 18 18 18 18 18 18 18	Visitor Home : Packers Bears : 18 14 1	Own Opp Out BLES FumLost Rec Yds TD FF Rec Yds TDBds ans 0 0 0 0 0 1 0 0 0 0 0 0 0 0 1 0 0 0 0	ETURNS NO YDS AVG FC LG TD 2 51 25.5 0 34 0 2 0 0.0 0 0 2 51 25.5 0 34 0 2 51 25.5 0 34 0	NO YDS AVG FC LG TD 4 42 10.5 0 15 0 1 0 0.0 0 0 4 42 10.5 0 15 0	TING NO YDS AVG NET TB IN20 LG 4 160 40.0 38.0 0 1 53 4 160 40.0 38.0 0 1 53	NO YDS AVG LG TD	D. Adams 5 90 180 42 1 1	PASSING ATT CMP VDS SK/VD TD LG IN RT B.Hundley 25 18 212 3/30 1 42 0110.8 Total Tot	Automosy Adones 3 12 40 6 0 R.Cobb 4 8 2.0 6 0 A.Ripkowski 2 3 1.5 2 0 Total 37 160 4.3 37 1	Green Bay Packers  ATT YDS AVG LG TD 20 67 3.4 7 0 6 54 9.0 37! 1
55 17 3.2 5-9 5-29 297 297 35-21-0 6.7 4-2-2 5-48.2	10 17 18 18 18 18 18 18 18 18 18 18 18 18 18	Visitor Home : Packers Bears : 18 14 1	Own Opp Out FUMBLES BLES FumLost Rec Yds TD FF Rec Yds TDBds BCunningham 0 0 0 0 0 1 0 0 0 0 Total	ETURNS NO YDS AVG FC LG TD KICK RETURNS 2 51 25.5 0 34 0 T.Cohen 2 0 0.0 0 0 B.Cunningham 2 51 25.5 0 34 0 Returns	NO YDS AVG FC LG TD 4 42 10.5 0 15 0 1 0 0.0 0 0 4 42 10.5 0 15 0	TING NO YDS AVG NET TB IN20 LG PUNTING 161 4 160 40.0 38.0 0 1 53 P.O'Donnell 161 4 160 40.0 38.0 0 1 53 P.O'Donnell 161 161 161 161 161 161 161 161 161 1	NO YDS AVG LG	D. Adams 5 90 180 42 1 1	PASSING	Automosy Adones 3 12 40 6 0 R.Cobb 4 8 2.0 6 0 A.Ripkowski 2 3 1.5 2 0 Total 37 160 4.3 37 1	Green Bay Packers  ATT YDS AVG LG T 20 67 3.4 7 20 54 9.0 371 6 54 9.0 371
55 17 3.2 5-9 5-29 297 297 35-21-0 6.7 4-2-2 5-48.2	10 17 18 18 18 18 18 18 18 18 18 18 18 18 18	Visitor Home : Packers Bears : 18 14 1	Own Opp Out FUMBLES BLES FumLost Rec Yds TD FF Rec Yds TDBds BCunningham 0 0 0 0 0 1 0 0 0 0 Total	LETURNS         NO         YDS         AVG         FC         LG         TD         KICK RETURNS         NO           2         51         25.5         0         34         0         T.Cohen         4           2         0         0.0         0         0         B.Cumingham         2           2         51         25.5         0         34         0         Returns         6	NO YDS AVG FC LG TD PUNT RETURNS NO 1.05 0 15 0 1.0	TING NO YDS AVG NET TB IN20 LG 4 160 40.0 38.0 0 1 53 4 160 40.0 38.0 0 1 53	NO YDS AVG LG TD INTERCEPTIONS 0 0 0.0 0 Total	DAMAINS   AVG   LG   LG   LG   LG   LG   LG   LG	PASSING         ATT CMP YDS SKY/D TD LG         IN RT BLHundley         PASSING 25 18 212 3/30 1 42 0110.8 M.Trubisky         ATT CMP 35 21 3/30 1 42 0110.8 M.Trubisky           Total         25 18 212 3/30 1 42 0110.8 Total         35 21 010.8 Total	Adones 3 12 4.0 6 0 Decimination of the Color of the Colo	Green Bay Packers  ATT YDS AVG LG TD RUSHING 20 67 3.4 7 0 Jo.Howard 6 54 9.0 3.7 1 1 Cohen 7 15 1 1 Cohen
55 17 3.2 5-9 5-29 297 297 35-21-0 6.7 4-2-2 5-48.2	10 17 18 18 18 18 18 18 18 18 18 18 18 18 18	Visitor Home : Packers Bears : 18 14 1	Own  Opp Out Own Opp Out Own BLES FumLost Rec Yds TD FF Rec Yds TDBds  O 0 0 0 1 0 0 0 0 0 BCunningham 1 1 0 0 O 0 0 0 1 0 0 0 0 Total 1 1 0 0	LETURNS         NO         YDS         AVG         FC         LG         TD         KICK RETURNS         NO         YDS           2         51         25.5         0         34         0         T. Cohen         4         95           2         0         0.0         0         0         B. Curmingham         2         33           2         51         25.5         0         34         0         Returns         6         128	NO YDS AVG FC LG TD PUNT RETURNS NO YDS 4 42 10.5 0 15 0 T.Cohen 1 8 1 0 0.0 0 0 (out of bounds) 1 0 Atturns 1 8	Tring NO YDS AVG NET TB IN20 LG PUNTING NO P.0 Domeil 5 Total	NO YDS AVG LG TD INTERCEPTIONS NO 10 10 10 10 10 10 10 10 10 10 10 10 10	DASS RECEIVING	PASSING	A.Jones 3 12 4.0 6 0 D.Jones 1	Green Bay Packers  ATT YDS AVG LG TD RUSHING 20 67 3.4 7 0 Jo.Howard 6 54 9.0 3.7 1 1 Cohen 7 15 1 1 Cohen
17 Passing	Net Puniting Average   No. and Yards Punit Returns	Visitor Home : Packers Bears : 18 14 FGs - PATs had blocked	Own Opp Out Own  BLES FumLost Rec Yds TD FF Rec Yds TDBds FUMBLES FumLost Rec Yds TD FF Rec Yds TDBds BCunningham 1 1 0 0 0 0 0 0 0 0 1 0 0 0 0 0 0 0 0	ETURNS NO YDS AVG FC LG TD KICK RETURNS NO YDS AVG 2 51 25.5 0 34 0 T.Ohen 4 95 23.8 2 51 25.5 0 34 0 Returns 6 128 21.3	NO YDS AVG FC LG TD PUNT RETURNS NO YDS AVG 4 42 10.5 0 15 0 T.Cohen 1 8 8.0 1 0 0.0 0 (out of bounds) 1 0 0.0 1 8 8.0	TING NO YDS AVG NET TB IN20 LG PUNTING NO YDS 160 4 160 40.0 38.0 0 1 53 P.O'Donnell 5 241 5 241	NO YDS AVG LG TD INTERCEPTIONS 0 0 0.0 0 Total	DAdams	PASSING         ATT CMP YDS SKYYD TD LG         IN RT BASSING         PASSING ATT CMP YDS SKYYD B.Hundley         ATT CMP YDS SKYYD TD LG         IN RT CMP YDS SKYYD TD LG         M.Tubisky         35 21 297 5/29         5/29 5/29         5/	A.Jones 3 12 4.0 6 0 A.Jones 1	Green Bay Packers  ATT YDS AVG LG TD RUSHING ATT YDS  20 67 3.4 7 0 Jo.Howard 15 54 6 54 9.0 371 1 T.Cohen 1 1
Rusning	Net Puriting Average   No. and Yards Purit Returns   10   12   14   14   14   14   15   16   16   16   16   16   16   16	Visitor Home : Packers Bears : 18 14 1	Own Opp Out Own Own Opp Out Ow	LETURNS NO         YDS         AVG         FC         LG         TD         KICK RETURNS NO         YDS         AVG         FC           2         51         25.5         0         34         0         T.Cohen         4         95         23.8         0           2         0         0.0         0         0         B.Cunningham         2         33         16.5         0           2         51         25.5         0         34         0         Returns         6         128         21.3         0	NO YDS AVG FC LG TD PUNT RETURNS NO YDS AVG FC LG TD I.Cohen 1 8 80 2 Out of bounds) 1 0 0 0 Returns 1 8 8.0 2	TING NO YDS AVG NET TB IN20 LG PUNTING NO YDS AVG NET TB 181 No No YDS AVG NET TB 181 No No YDS AVG NET TB No No YDS AVG NET TB No	NO YDS AVG LG TD INTERCEPTIONS NO YDS 1010	PASS RECEIVING	PASSING ATT CMP YDS SKYD TD LG IN RT BHUNDLEY 25 18 212 330 1 42 0110.8 M.Trubisky 35 21 297 5/29 1 461 Total 25 18 212 330 1 42 0110.8 Total 25 18 212 330 1 42 0110.8 Total 25 18 212 330 1 42 0110.8 Total 25 18 212 330 1 461 Total 25 18 212 330 1 47	A.Jones 3 12 4.0 6 0 A.Jones A.Jones 3 12 4.0 6 0 A.Jones 12 4.0 A.Jones 12 4.0 6 0 A.Jones 12 4.0 6 A.Jones 12 4.0	Green Bay Packers  ATT YDS AVG LG TD RUSHING 20 67 3.4 7 0 Jo.Howard 6 54 9.0 3.7 1 1 Cohen 7 15 1 1 Cohen
17 Passing	Net Puriting Average   38.0	Visitor Home : Vis Packers Bears : PATs had blocked  WNS 18 14 FGs - PATs had blocked	Own Opp Out Own Opp BLES FumLost Rec Yds TD FF Rec ans 0 0 0 0 0 1 0 0 0 0 0 0 0 0 0 0 0 0 0	ETURNS NO YDS AVG FC LG TD KICK RETURNS NO YDS AVG 2 51 25.5 0 34 0 T.Ohen 4 95 23.8 2 51 25.5 0 34 0 Returns 6 128 21.3	NO YDS AVG FC LG TD PUNT RETURNS NO YDS AVG 4 42 10.5 0 15 0 T.Cohen 1 8 8.0 1 0 0.0 0 (out of bounds) 1 0 0.0 1 8 8.0	TING NO YDS AVG NET TB IN20 LG PUNTING NO YDS AVG NET 18 IN20 LG PUNTING NO YDS AVG	NO YDS AVG LG TD INTERCEPTIONS NO YDS AVG 1010 1010 1010 1010 1010 1010 1010 10	DAMAINS   AVG	PASSING ATT CMP YDS SK/YD TD LG IN RT   PASSING ATT CMP YDS SK/YD TD LG IN RT   B.Hundley	Adones 3 12 4.0 6 0 Commingham 1 0 0.0 0 Commingham	Green Bay Packers  ATT YDS AVG LG TD RUSHING ATT YDS AVG 20 67 3.4 7 0 Jo.Howard 15 54 3.6 3 15 90 37 1 1 1.00hen 1 1 1.0

GREEN BAY, Wis. (AP) — The Baltimore Ravens' defense forced five turnovers. The offense finished off a shutout of the Green Bay Packers with

10 fourth-quarter points.

10 fourth-quarter points.

Baltimore (5-5) got its third shutout of the season in blanking the Packers 23-0 on Sunday. The Ravens last accomplished the feat when the Ray Lewis-led defense had four shutouts for the Super Bowl-winning team in 2000; the last NFL team to have three was New England in 2003.

Terrell Suggs, Matthew Judon and Willie Henry each had two sacks apiece against Green Bay.

The Packers' streak of eight straight postseason appearances looks to be in jeopardy with the offense struggling without injured quarterback.

A.Collins A.Collins J.Allen D.Woodhead J.Flacco Total

Baltimore Ravens
ATT YDS AV
20 49
3 89
1 2 -1
26 58

2.5 2.7 2.0 2.0 2.2

90259**C** 

\_000\_**\_** 

AUSHING
J.Williams
B.Hundley
R.Cobb
D.Mays
Total

**AVG** 3.2 0.0 3.0 3.0

12 12 12 12 12

9 1

PASSING J.Flacco

YDS SK/YD 183 3/22 183 3/22

۰∽₫ ಜಜ**ದ** 

90.9 90.9

PASSING B.Hundley Total

36 36

21 21

239 239 239 6/49 6/49

00**7** 

ಜಜ5 ωω₹

Aaron Rodgers.

back Devante Mays fumbled on his first carry of the season.

The Packers (5-5) have lost four of their past five games.

The Packers were shut out for the first time since Nov. 19, 2006, when then-starter Brett Favre left with an injury in the first half of a 35-0 loss to Backup Brett Hundley was 21 of 36 for 239 yards. But he threw interceptions on the Packers' first two series. On the third drive, backup running

	Team   Otr Time   Play Description (Extra Point) (Drive Info)   Visit Ravens   2 14:56   J.Tucker 32 yrf. Fleid Goal (10-47, 4:51)   State 1	VISITOR: Baltimore Ravens 0 HOME: Green Bay Packers 0 0	J.Tucker (32) (39) (23) <b>FIELD GOALS (made (, ) &amp; missed)</b>	GREEN BAY SUBSTITUTIONS — K 2 M.Crosby, P 8 J.Vogel, WR 11 T.Davis, FB 22 A.Ripkowski, S 25 M.Evans, CB 28 J.Hawkins, RB 32 D.Mays, S 35 J.Whitehead, FB 40 J.Kerridge, CB 41 L.Pipkins, LB 45 V.Biegel, LB 48 J.Thomas, LB 51 K.Fackreli, LB 55 A.Brooks, LS 51 B.Goode Ge 2 L.Patrick, T 78 J.Spriggs, WR 81 G.Allison, TE 82 R.Rodgers, WR 83 J.Janis, DT 91 O.Dial <b>DID NOT PLAY</b> — OB 6 J.Callahan, CB 44 D.Brown, T 74 U.John. <b>INACTIVES</b> — CB 20 K.King, RB 33 A.Jones, S 42 M.Burnett, G/T 77 A.Pankey, RB 88 T.Montgomery, DT 90 M.Adams, LB 98 C.Odom.	A.Collins RCB 22 J.Smith	7/ A.HOWARD CB 26 M.Canady IE 86 N.Boyle LCB 24 B.Carr WR 87 M.Williams SS 23 T.Jefferson WR	66 R.Jensen WLB 48 68 M.Skura SLB 90	llace         DT         98         B.Williams         WR           liin         DT         69         W.Henry         LT           st         RUSH         55         T.Suggs         LG           vanko         MLB         57         C.Mosley         C	Baltimore Ravens Offense Defense	OFFICIALS — Referee: Jeff Triplette (42); Umpire: Ruben Fowler (71); Down Judge: Jeff Bergman (32); Line Judge: Danny Short (113); Field Judge: Bradley Rogers (126); Side Judge: Terry Brown (43); Back Judge: Steve Freeman (133); Replay Official: Michael Chase		The Packers were shut out for the first time since Mov. 19, 2006, when then-starter Brett Favre left with an injury in the first half of a 35-0 loss to The Packers were shut out for the first time since Mov. 19, 2006, when then-starter Brett Favre left with an injury in the first half of a 35-0 loss to New England. Rodgers, then in his second year in the league, finished off that loss in relief.  Davante Adams was one of the Packers' tew bright spots after torching the Ravens strong secondary for 126 yards on eight catches. The Packers actually outgained the Ravens, 265-219, But turnovers sapped any momentum.  Ravens quarterback Joe Flacco will cherish the memories of winning a game at venerable Lambeau Field. He threw for 183 yards, going 22 of 28 with an interception, and a pretty 21-yard touchdown pass to Mike Wallace in the third quarter.  Packers linebacker Clay Matthews suffered a groin injury midway through the first quarter. He returned for one play on the next defensive series, then watched the rest of the first half from the sideline. Matthews did have a sack before getting burt, his first sack since Week 4, to give him 3½ for the season. Another starter, defensive lineman Kenny Clark, was carted off the field in the fourth quarter with an ankle injury.
	On Home 0 0 0 1 1 0 0 0 0 1 0 0 0 0 0 0 0 0 0	2 3 4 <u>OT Total</u> 6 7 10 0 23 0 0 0 0 0	¬	ode,	B.Hundley SS 27 J.Jones J.Williams FS 21 H.Clinton-Dix	L.Kendricks RULB 52 C.Matthews R.Cobb LCB 31 D.House D.Adams RCB 23 D.Bandall	J.Evans ILB 47 J.Ryan J.McCray ILB 50 B.Martinez	J.Nelson DE 94 D.Lowry D.Bakhthari NT 97 K.Clark L.Taylor DT 76 M.Daniels C.Linsley LOLB 53 N.Perry	Green Bay Packers M. Offense Defense		M.M. E.V. To	rst half of a 35-0 loss to ht catches. The Packers 3 yards, going 22 of 28 e next defensive series, ek 4, to give him 3½ for
TOTAL NET VARDS	By Rushing By Passing By Penalty THIRD-DOWN EFFICIENC	TOTAL FIRST DOWNS	Total 1 0	A.Collins 0 0 C.Mosley 0 0 M.Judon 0 0 T.Suggs 0 0 P.Onwuasor 0 0	ES FumLos	Returns 1	KICK RETURNS NO YI C.Moore 1	Returns 1	PUNT RETURNS NO YDS M.Campanaro 1 28	PUNTING         NO         YDS           S.Koch         7         290           Total         7         290	INTERCEPTIONS NO M.Humphrey 1 E. Weddle 1 J.Smith 1 Total 3	PASS RECEIVING 5 D. Woodhead 5 M. Wallace 4 A. Collins 4 M. Williams 2 M. Williams 2 D. B. Watson 1 J. Allen 1 N. Boyle 2 Total 2 22
210	4 7 3 <b>NCY</b> 3-14-21% 1-1-100%	<u>Ravens</u> 14	1 -14 0 3 2		Opp Yds TD FF Rec	35 35.0 0	YDS AVG FC 35 35.0 0	28 28.0 4	28 28.0 FC	<b>AVG NET TB</b> 41.4 37.3 1 41.4 37.3 1	YDS AVG 15 15.0 3 3.0 0 0.0 18 6.0	YDS AVG 21 4.2 56 14.0 34 8.5 22 5.5 6 33.0 9 9.0 183 8.3
	4		`I.									_
285	5 11 0 -13-31% 1-4-25%	Packers 16			Out Yds TDBds	35 0	<b>LG TD</b> 35 0	28 0	<b>LG TD</b> 28 0	5 53 5 53	15 O	LG TD 7 0 1 1 1 1 1 1 1 1 1 1 1 1 1 1 1 1 1 1
 R		FGs -			Out   TDBds   FUMBLES Fum		TD KICK RETURNS  T.Davis  (*hack)	0	٥,	<b>IN20</b>		-
 R			0 0	000000	Out Out	0	TD KICK RETURNS NO YE  1 T.Davis 2  (*hack) 3	0	TD PUNT RETURNS NO 1 T.Davis 1 G.Allison	N20   LG   PUNTING   NO YDS   1.1/Y0ge  5 202   1.1/Y0ge  5 202	TD INTERCEPTIONS NO 0 H.Clinton-Dix 1 0 Total 1	TD   PASS RECEIVING
 R	5 Net Punting Average	FGs -	0 0 Total 4 2 1 0 0 0	O G.Allison 1 0 0 0 0 0 0 0 0 0 0 0 0 0 0 0 0 0 0	Out   TDBds   FUMBLES FumLost	0 Returns 2 48 24.0	TD KICK RETURNS NO YE  1 T.Davis 2  (*hack) 3	(downed) 1 (out of bounds) 1 (t'back) 1 Returns 2	TD PUNT RETURNS NO YDS AVG 0 T.Davis 1 9 9.0 G.Allison 1 0 0.0	N20	o	TD PASS RECEIVING NO. 1 D. Adams D. Adams D. Adams D. Adams D. Adams D. Albillams D. Kendricks D. Kendricks D. Kendricks D. Albillams D. J. Kendricks D. J. Kend

Out TDBds 0 1 0 0 0 0

0

o a 4 OT Total	Visitor Home	Visitor	Home
6 7 10 0 10tal	Ravens Packers	Ravens Pa	Packers
0 0 0		: FGs - PATs had blocked	0-0
Visitor Home	By Rushing	Net Punting Average37.3	34.8
	By Passing 7 11	TOTAL RETURN YARDS (not inc. kickoffs) 46	9
130	By Penalty	No. and Yards Punt Returns	2-9
16 0	THIRD-DOWN EFFICIENCY 3-14-21% 4-13-31%	No. and Yards Kickoff Returns	2-48
23 0	FOURTH-DOWN EFFICIENCY 1-1-100% 1-4-25%	No. and Yards Interception Returns	1-0
	TOTAL NET YARDS219 265	PENALTIES Number and Yards	5-53
	Total Offensive Plays	FUMBLES Number and Lost1-0	4-2
		: TOUCHDOWNS	0
	<b>NET YARDS RUSHING</b>	Rushing1	0
(official)		Passing	0
UT A TELTT Sck QBH EF ER Int PD	2.2	EXTRA POINTS Made-Attempts	0-0
2 1 1 3 0-0 0 0 0-0 0	Tackles for a loss-number and yards 4-11 1-4	Kicking Made-Attempts2-2	0-0
2 1 1 3 0.5-3 0 0 0 0-0 0	NET YARDS PASSING 161 190	FIELD GOALS Made-Attempts	0-0
	Times thrown - yards lost att. to pass 6-49	1-3-33%	0-1-0%
	Gross yards passing		0-1-0%
1 0 1 1 1-8 1 0 0 0-0 0	36	SAFETIES	0
0 1 0 1 0-0 5 0 0 0-0 0	Average gain per pass play	FINAL SCORE	0
0 1 0 1 0-0 0 0 0 0-0 0	acks5-3-3	TIME OF POSSESSION	29:57
49 21 9 70 3-22 9 0 0 1-0 3	PUNTS Number and Average 7-41.4 5-40.4		
	Had Blocked		

B.Martinez
J.Jones
J.Ryan
K.Fackrell
H.Clinton-Dix
M.Daniels
Q.Dial
D.Randall
D.Randall

0000-0-1

Sck QBH FF 9 0-0 0 0 8 0-0 0 0 8 0-0 0 0 7 1-8 0 0 5 0-0 0 0 6 0-0 0 0

. . . . . . . . . . . . . . . 0-0-1-0-0-0-1**in** 0000200-0

A.Brooks
K.Clark
D.House
M.Evans
C.Matthews

N.Perry J.Whitehead

ا≒ٰی

**GREEN BAY DEFENSIVE STATISTICS (off** 

J. Williams B. Hundley A. Ripkowski T. Davis Total

3.1 6.0 4.0 3.3

12 4 4 12 12

-000-**ដ** 

Total

24

121

RUSHING L.Bell B.Roethlisberger M.Bryant

4.8 8.3 1.0 5.0

ล<sub>ั</sub>นน

o ooo**i** 

PITTSBURGH (AP) — Brett Hundley wanted this one for his teammates.

The embattled Green Bay quarterback, filling in for the injured Aaron Rodgers, enjoyed a breakout performance in the national spotlight, but Pittsburgh Steelers quarterback Ben Roethlisberger and wide receiver Antonio Brown ruined Hundley's moment.

Roethlisberger and Brown guided the Steelers to a four-play, 35-yard drive in 17 seconds, leading to Chris Boswell's 53-yard field goal as time expired that gave the Steelers a 31-28 victory over the Packers on Sunday night.

Hundley ended 17 of 26 for 245 yards with three touchdown passes and zero interceptions. A week earlier, Hundley threw three interceptions without a touchdown in a 23-0 loss against Baltimore, the Packers' first home shutout defeat in 11 years.

Sunday's start showed growth as Hundley tossed two TDs in the first quarter alone. He had two touchdown passes and seven interceptions.

M.Daniels   T.   T.   Sek QBH FE FR   Int PD   M. Fackrell   T.   Sek QBH FE FR   Int PD   M.Daniels   T.   T.   Sek QBH FE FR   Int PD   M.Daniels   T.   T.   T.   Sek QBH FE FR   Int PD   M.Daniels   T.   T.   T.   Sek QBH FE FR   Int PD   M.Daniels   T.   T.   Sek QBH FE FR   Int PD   M.Daniels   T.   T.   Sek QBH FE FR   Int PD   M.Daniels   T.   T.   T.   Sek QBH FE FR   Int PD   M.Daniels   T.   T.   T.   Sek QBH FE FR   Int PD   M.Daniels   T.   T.   T.   Sek QBH FE FR   Int PD   M.Daniels   T.   T.   T.   T.   Sek QBH FE FR   Int PD   M.Daniels   T.   T.   T.   T.   T.   T.   T.   T	VisiTuR:   Green Bay Packers   14.0   0   28	y 57WL FIELD GOALS (made ( ) & missed) (53) (53) (53)	7 B.Hundley FS 21 H.Clinton-Dix WR 10 M.Bryant RCB 25 A.Burns EEN BAY SUBSTITUTIONS — K 2 M.Crosby, P 8 J.Yogel, WR 11 T.Davis, CB 20 K.Hing. FB 22 A.Ripkowski, S 25 M.Evans, S 27 J.Jones, P 28 J.Hawkins, S 35 J.Whitehead, FB 40 J.Kerridge, CB 41 L.Fipkins, LB 45 V.Biegel, LB 48 J.Thomas, LB 55 A.Brooks, LS 61 B.Goode, T 74 J.Hawkins, CB 20 K.J. A. Law 12 R.Rodgers, WR 83 J.Janis, DT 90 M.Adams, DID NOT PLAY — 08 6 J.Zalahan, RB 32 D. Mays, G 64 J.McCray, B8 C.Odom, INACTIVES — RB 33 A.Jones, CB 44 D.Brown, LB 52 C.Matthews, G 62 L.Patrick, G/T 77 A.Pankey, RB 88 T.Montgomery, DT Clark.	J.Evans         ILB         47 J.Ryan         RG         66 D.BeCastro         RILB         98 V.Williams           J.McCray         ILB         50 B.Martinez         RT         74 C.Hubbard         ROLB         90 T.Watt           L.Kendricks         ROLB         51 K.Fackrell         TE         81 J.James         LCB         24 C.Sensabaugh           R.Cobb         LCB         31 D.House         RB         26 L.Bell         DB         31 M.Hilton           D.Adams         RCB         23 D.Randall         FB         45 R.Nix         FS         23 M.Mitchell           J.Williams         SS         42 M.Burnett         0B         7 B.Roethlisberger         SS         28 S.Davis	Offense         Defense         Defense         Defense           87 J.Nelson         DE         94 D.Lowry         WR         84 A.Brown         LDE         97 C.Heyward           69 D.Bakhtiari         NT         91 Q.Dial         LT         78 A.Villanueva         RDE         91 S.Tuitt           65 L.Taylor         DT         76 M.Daniels         LG         73 R.Foster         LOLB         48 B.Dupree           63 C.Linisley         LOLB         53 N.Perrry         C         53 M.Pouncey         LILB         50 R.Shazier	OFFICIALS — Referee: Ed Hochuli (85); Umpire: Shawn Smith (14); Down Judge: Greg Bradley (98); Line Judge: Rusty Baynes (59); Field Judge: Dale Shaw (104); Side Judge: Alex Kemp (55); Back Judge: Scott Helverson (93); Replay Official: Tom Sifferman  STARTING LINEUPS  Pittsburgh Steelers  T	Hundley and the Packers are taced with a similar situation this season, now at 5-6 overall.  Pittsburgh (9-2) won its sixth straight with Reethilsberger who threw for 351 yards with four touchdowns and two interceptions. Brown finished with 10 receptions for 169 yards and two touchdowns. Le Veon Bell ran for 95 yards and added another 88 yards receiving but also had a fumble that stalled a drive early in the fourth quarter. The Steelers outgained Green Bay, 462-307, and had the ball for nearly 34 minutes.	x from the Pittsburgh 12, which led to Williams' 39 yards in the last three weeks and six scores e last two. The Packers, who defeated Pittsburgh reeling off eight straight wins to reach the NFC	
Total Rushing Plays	15 6 8 8 10 10 10 10 10 10 10 10 10 10	- 1	Own         Ope         Out           FUMBLES         FumLost Rec Yds TD FF Rec Yds TDBds           M.Burnett         0         0         0         1         0         0         0           B.Martinez         0         0         0         0         1         0         0         0           Total         0         0         0         0         1         1         0         0         0	23 23 23	PUNT RETURNS NO         YDS         AVG         FC         LG         TD           T.Davis         0         0         0         2         0         0           (downed)         1         0         0         0         0         0         0           Returns         0         0         0         0         2         0         0	NO YDS AVG NET TB IN20 I 5 241 48.2 46.4 0 0 5 241 48.2 46.4 0 0	RCEPTIONS NO YDS AVG LG T	PASS RECEIVING         NO         YDS         AVG         LG         TD           D.Adams         5         82         16.4         51         1           J. Milliams         4         69         17.3         54         1           J. Williams         4         58         14.5         39t         1           J. Nelson         1         25         25         0           R. Robbin         1         25         25         0	PASSING         ATT CMP VDS SKYD TD LG         IN RT           B.Hundley         26         17         245         4/18         3         55t         0         134.3           Total         26         17         245         4/18         3         55t         0         134.3
Hushing	##\$)3 3-59 2-3	Visitor Home	Own Opp Out FUMBLES FumLost Rec Yds TD FF Rec Yds TDBds LBell 1 1 0 0 0 0 0 0 0 0  Total 1 1 0 0 0 0 0 0 0 0	AVG FC LG 29.0 0 38 29.0 0 38 29.0 0 38	PUNT RETURNS NO ADS AVG ABrown         AVG 2         FC 4         LG 7         TD 0           Returns         3         9         3.0         2         7         0	Punting         NO         YDS         AVG         NET         TB         IN20         LG           JBerry         3         97         32.3         32.3         0         3         36           Total         3         97         32.3         32.3         0         3         36	NO YDS AVG	PASS RECEIVING NO VDS AVG LG TD LBell 12 88 7.3 1.5 0.0 ABrown 4 40 10.0 171 0.1 LBell 12 88 7.3 1.5 0.0 2.0 M.Bryant 4 40 10.0 171 1.1 LJannes 3 22 10.7 17 0.1 K.Gogers 3 21 7.0 11 0.1 K.Golfmible 3 3 351 10.6 39 4 1 1.0 11 1	PASSING ATT CMP YDS SK/YD TD LG IN RT B.Roethlisberger 45 33 351 1/10 4 39 2 106.8 Total 45 33 351 1/10 4 39 2 106.8

GREEN BAY, Wis. (AP) — Dean Lowry estimates that he could run a 40-yard dash in 4.8 seconds. Watching him rumble down the field on a 62-yard fumble return for a touchdown might have felt like an eternity to fans at Lambeau Field.

Lowry's score highlighted a solid effort for the Packers' defense, and Green Bay's offense relied on the running game to beat the Tampa Bay Buccaneers, 26-20, in overtime on Sunday. The game ended on the opening possession of overtime with Aaron Jones' 20-yard scoring run on his only carry.

was making a Lambeau leap. Lowry snatched the ball out of the air following a strip-sack of Jameis Winston by Kenny Clark. Seconds later, the 6-foot-6, 296-pound lineman

couple weeks.

Green Bay spoiled the return of Winston to the Buccaneers (4-8), whose playoff hopes are just about done. The Packers (6-6) got seven sacks along with a deflected punt by Kyler Fackrell and kept their playoff hopes alive. They still trail NFC North-leading Minnesota by four games, but there is renewed optimism with the possibility of quarterback Aaron Rodgers returning from a collarbone injury in a

The Packers had just 84 yards passing but wore down the Buccaneers on the ground. Rodgers' replacement, Brett Hundley, had runs of 18 and 7 yards on the game-winning drive in overtime. If Green Bay can keep running the ball effectively, it may be able to stay in the playoff race until Rodgers returns to spice up the offense.

Hundley finished 13 of 22 for 84 yards, adding seven carries for 66 yards. Jamaal Williams ran for 113 yards and a touchdown on 21 carries. Winston finished 21 of 32 for 270 yards and two touchdowns, including an 11-yard scoring pass to tight end Cameron Brate for a 20-17 lead with 6:02 left. But Winston had detenders in his face all day, Peyton Bather rushed for 102 yards on 23 carries.

The Buccaneers had one last shot in regulation after Mason Crosby kicked a 22-yard field goal to tie the game at 20 with 2:01 left. But Winston's

20-yard pass to Charles Sims was negated by an Illegal-block penalty on Evan Smith that pushed the offense back to first-and-20 from its own 10. Tampa puntled three plays later and never got the ball back.

The Packers believe they need to win their last four games to have a shot at the postseason. They face the winless Cleveland Browns next week, and with a win, Rodgers could return to a 7-6 team the following week at Carolina. Rodgers returned to practice on Saturday for the first time since

getting hurt on Oct. 15 at Minnesota.

OFFICIALS — Referee: Terry McAulay (77); Umpire: Steven Woods (54); Down Judge: Jerry Bergman (91); Line Judge: Tom Stephan (68); Field Judge: Michael Banks (72); Side Judge: Jonah Monroe (120); Back Judge: Rich Martinez (39); Replay Official: Earnie Frantz

STARTING LINEUPS

Green

Bay Packers

Tampa Bay Buccaneers

O YDS AVG FC LG 3 12 4.0 0 10 1 0 0.0 0 10 3 12 4.0 0 10 1 0 0.0 0 10 1 20 20.0 0 20 1 20 20.0 0 20 1 20 20.0 0 20 1 20 20.0 0 20 1 20 20.0 0 20 1 20 20.0 0 20 1 20 20.0 0 20 1 20 20.0 0 20 1 20 20.0 0 0 10 1 2 -7 0 0 0 0	FUMBLES Fum Lost Rec Yds KClark 0 0 0 0  D.Lowny 0 0 0 0  FGs - PATs had blocked  Net Punting Average TOTAL RETURN YARDS (not inc.  No. and Yards Punt Returns  No. and Yards linterception Returns  No. and Yards Interception Returns  No. and Yards Interception Returns  FUMBLES Number and Yards  FUMBLES Number and Lost  TOUCHDOWNS  Rushing  Passing  Passing  Passing  FIRID GOALS Made-Attempts  Kicking Made-Attempts  FIELD GOALS Made-Attempts  FIELD GOALTO-GO EFFICIENCY  SAFETIES  FINAL SCORE  TIME OF POSSESSION	Home Packers Packers 16 10 5-12-42% 0-0-0% 276 53 52 199 29 69 29 69 29 77 77 2-7 84 22-13-1 32 5-5-3	010100000000000000000000000000000000000	Bucc:	INS ING	Rushing Penasing Rath-Down Rather I Bushing Plate Rather Arabs Rather sale gain per large S Number		OI IX  OI IX  OI OI  OI OI  OI OI  OI  OI  OI  OI  O	(37) (22) 4 10 3 3 Vis 10 10 10 10 10 10 10 10 10 10 10 10 10	39 M.Clark, DT 9  10  10  10  10  10  10  10  10  10  1	siby 2 2. 5:08) 7:02) 3. 14 5:08) 7:02) 3. 17 2. 17 4. 10 10 10 10 10 10 10 10 10 10	FIELD GOALS (made ( ) & missed)	FIELD GOALS (made ( ) & miss (36) (30)   M.C.	pition (Extra 	(36) (30) (36) (30) (36) (30) Bluccaneers Play Descrip Control Bay VI. M. Charles 28 yv. I. M. Charles 28 yv. I. M. Charles 29 yv. I. M. Charles 20 yv. II. M. Charles 20 yv.	(36) (30)  Tampa Bay Buccaneers Green Bay Packers  I Time Play Desi 9:52 C. Brate 2:3 2:30 L. Williams 4:17 D.Lowry 6:3 2:01 M.Crosby 5 5:59 A.Jones 20 6:6 6 12 0 6:6 4 0 10 0 9:7 1 1 0 11 6:6 4 0 10 0 9:7 1 1 0 11 6:6 4 0 10 0 9:7 1 1 0 11 6:7 1 80 6:7	P. Murray  P. Murray  VISITOR: HOME: Team  Subscaneers Packers Packers Buccaneers Buccaneers Buccaneers Buccaneers Buccaneers Buccaneers Buccaneers 4 Packers Packers Packers Packers Packers Packers Packers Packers Packers Buccaneers 4 Buccaneers 4 Buccaneers 5 Buccaneers 5 Buccaneers 5 Buccaneers 7 Buccaneers 8 Buccaneers 9 Buccaneers 9 Buccaneers 9 Light Packers
Defense         Offense         Offense         Defense         Pofense         Pofense <t< th=""><th>FUMBLES K.Clark</th><th>0 0</th><th></th><th></th><th>0 0 -</th><th>On .</th><th></th><th>brooks, LS 6 QB 6 J.Callal , LB 98 C.Od</th><th>I, LB 55 A.B PLAY — ( 0 M.Adams</th><th>LB 51 K.Fackrel Dial. <b>DID NOT</b> 39 M.Clark, DT 9</th><th>J.Thomas, ks, DT 91 Q ankey, WR 8</th><th>5 V.Biegel, LB 48 TE 84 L.Kendricl trick, G/T 77 A.Pa</th><th>L.Pipkins, LB 4! WR 83 J.Janis, own, G 62 L.Pat</th><th>idge, CB 41 R.Rodgers, 1 CB 44 D.Bro</th><th><sup>-</sup>B 40 J.Kern ison, TE 82 3 20 K.King,</th><th>ead, F G.All — CE</th><th>35 J.Whiteh ohn, WR 81 <b>ACTIVES</b></th></t<>	FUMBLES K.Clark	0 0			0 0 -	On .		brooks, LS 6 QB 6 J.Callal , LB 98 C.Od	I, LB 55 A.B PLAY — ( 0 M.Adams	LB 51 K.Fackrel Dial. <b>DID NOT</b> 39 M.Clark, DT 9	J.Thomas, ks, DT 91 Q ankey, WR 8	5 V.Biegel, LB 48 TE 84 L.Kendricl trick, G/T 77 A.Pa	L.Pipkins, LB 4! WR 83 J.Janis, own, G 62 L.Pat	idge, CB 41 R.Rodgers, 1 CB 44 D.Bro	<sup>-</sup> B 40 J.Kern ison, TE 82 3 20 K.King,	ead, F G.All — CE	35 J.Whiteh ohn, WR 81 <b>ACTIVES</b>
Composition         Defense         Offense         Defense         Power         Offense         Power         Offense         Power         Offense         Offense         Defense         Offense		₫			ost Rec Yd		/s,	RB 32 D.Ma	J.Hawkins,	7 J.Jones, CB 28	Evans, S 27	T.Davis, S 25 M.	J.Vogel, WR 11	Crosby, P 8	— K 2 M.	BSTITUTIONS	13
Flance         Defense         Offense         Offense         Defense         Offense         Polense         Offense         Polense         Offense         Polense         Offense         Polense         Offense         Offense <th< th=""><th>Total</th><th></th><th>용</th><th>0</th><th>Own</th><th></th><th></th><th></th><th></th><th>Iliams pkowski</th><th></th><th>FB RB</th><th></th><th>.Conte .Evans</th><th>21</th><th>5</th><th></th></th<>	Total		용	0	Own					Iliams pkowski		FB RB		.Conte .Evans	21	5	
Februse         Defense         Offense         Defense         Polense         Polense <t< td=""><th>(t'back) Returns</th><td>00</td><td>200</td><td>20.0</td><td>200</td><td>rns 1</td><td>(t'bac Retur</td><td></td><td></td><td></td><td></td><td>S B WR</td><td></td><td>Smith Grimes</td><td>29 24</td><td></td><td></td></t<>	(t'back) Returns	00	200	20.0	200	rns 1	(t'bac Retur					S B WR		Smith Grimes	29 24		
Februse         Defense         Offense         Defense         Pown	KICK RETURNS T Davis	رو د د	26 26	<b>AVG</b> FC	~		_		55 S			N <sub>B</sub> R⊺		.David	в 5 2 5 3 6		
Offense         Defense         Defense         Defense         Image: Control of the control of	neullis	c		5					47 47	V		RG C		.Alexander	58 58	nile	
Offense Defense Defense Defense Offense Defense Offense Offens	J.Whitehead	000		0.00		1)				ylor		.e.		.Baker	98	:	
Defense Offense Defense	PUNT RETURNS	∍ <b>∄</b>	_	AVG FC	≾	URNS	P P U	D.Lowry K.Clark		llson khtiari	87 J.Ne	Į ₩R		.Russell	o 95	_	11 D.Jac
	-	1	•				0.00	efense		ense	0#	i		, <b>6</b> 6	Defer		Offense

Home	" I	Visitor	Bu						Home	, l	Visitor	Bucc					
1 0	62 1	0 7 7	000	000	0 0 0 0 0 0	0 0		K.Clark D.Lowry	0	0	0	0 0	-9	0	1 0		E.Smith
Out		Opp		Š.	et Own	<u> </u>			0	0	0	0 0	-7	2	2		J.Winston
									₽	Yds 1	FF Rec	T T		t Rec	FumLost Rec Yds		FUMBLES Bds
0 0	0 0	0 0	0	2 -16	1 2	ω		Total			Opp			Own			0
<b>6</b> 000	ಜ <b>್ಣ</b>	000 <b>7</b>	<b>AVG</b> 30.3 0.0 30.3		YDS 121 0 121	8 4 4 4 4	TURNS	KICK RETURNS T.Davis (t'back) Returns	000 <b>T</b>	20 20 20 20	000 <b>7</b>	<b>م</b> 6666	AVG 20.0 0.0 20.0	YDS 20 0 20 20	N 0-4-	URNS	KICK RETURNS J.Rodgers (t'back) Returns
ooo <b>d</b>	<b>င်ရ</b> 2	ωοω <b>π</b>	<b>AVG</b> 2.0 0.0 1.0		<b>YDS</b> 2 0 2 2	244 <b>0</b>	ETURNS	PUNT RETURNS T.Davis J.Whitehead Returns	<b>5</b> 000	10 10 <b>៤</b> ០	0000		<b>AVG</b> 4.0 0.0 4.0	YDS 12 0 12	ω_ω <b>δ</b>	SNAO.	PUNT RETURNS NO A.Humphries 3 (downed) 1 Returns 3
<b>၂</b> 57 57	0 0 0	3 3 <b>T</b>	<b>NET</b> 42.3 42.3	<b>AVG</b> 45.3 45.3	7 <b>DS</b>	8 0 4 4		<b>PUNTING</b> J.Vogel Total	52 52	IN20 2 2	0 0 0	34.8 34.8	<b>AVG</b> 35.2 35.2	YDS A 176 3 176 3	55 N	7	<b>PUNTING</b> B.Anger Total
0	0	0.0		0	0			Total	0	15	.0	15.0	15	_			Total
4	LG	AVG		YDS	NO	==	EPTIONS	INTERCEPTIONS	<b>6</b>	15 <b>៤</b>	୍ଦ ଦ	<b>AVG</b> 15.0	<b>YDS</b>	¬0		SNOITe	INTERCEPTIONS J.Evans
0	14	6.5		84	13			Total	N0000	311177	00000	1111111	24 17 13 11 270	211121			C.Godwin O.Howard A.Cross A.Auclair Total
<b>6</b> 00000	12 12 12 12 12	3.4 10.5 5.0 11.0 4.0		YDS 17 42 10 11 44	0 0 0 0 0 0	D	S	J.Nelson J.Nelson D.Adams J.Williams L.Kendricks R.Rodgers	0000000	34 12 28t 28t 17	ວິດ ເກີດເລີດ ເລື່ອ	10.3 19.5 17.5 12.0	YDS 41 33 35 35	<b>S</b> 440000		» EIVING	PASS RECEIVING P.Barber A.Humphries C.Brate C.Siras III M.Evans D.Jackson
<b>RT</b> 48.3 48.3	<b>Ξ</b>	10 LG 0 14 0 14	SK/YD 1 2/7 2/7	YDS SK 84 84	CMP YE	ATT CI 22 22		PASSING B.Hundley Total	<b>IN</b> 0 112.8 0 112.8		<b>3</b> 282	22 <b>3</b>	S SKYD	WP YDS 21 270 21 270	ATT CMP 32 21 32 21 32 21	Þ.	PASSING J.Winston Total
2	25	6.9		199	29			Total	000	19	7.00	244	165	35 - 0			B.Wilson Total
-0- <b>T</b>	25 18 20t	<b>AVG</b> 5.4 9.4 20.0	οσω <b>σ</b>	YDS 113 66 20	21 7		Ω	RUSHING J.Williams B.Hundley A.Jones	<b>.T</b>	。 វិ វិ	<b>2</b> 4.4.8.3.8.2.6.3.6.3.6.3.6.3.4.4	<b>AVG</b> 4.4 3.6 3.6	102 102 18	35 S S S S S S S S S S S S S S S S S S S	Þ		RUSHING P.Barber J.Rodgers J.Winston
			ckers	av Pa	Green Bav Packers	อ					,,	aneers	Bucc	lampa Bav Buccaneers	Tamp		

Visitor	Home	Visitor	Home
Buccaneers	Packers	Buccaneers	Packers
<b>DTAL FIRST DOWNS</b>	16	: FGs - PATs had blocked	0-0
By Rushing	10	Net Punting Average34.8	42.3
By Passing	5	TOTAL RETURN YARDS (not inc. kickoffs)27	2
By Penalty	_	No. and Yards Punt Returns	2-2
HIRD-DOWN EFFICIENCY 9-16-56%	5-12-42%	No. and Yards Kickoff Returns	4-121
DURTH-DOWN EFFICIENCY0-0-0%	0-0-0%	: No. and Yards Interception Returns	0-0
DTAL NET YARDS	276	PENALTIES Number and Yards 8-74	7-47
Total Offensive Plays74		FUMBLES Number and Lost3-1	0-0
play		TOUCHDOWNS 2	ω
ET YARDS RUSHING	199	Rushing0	2
Total Rushing Plays	29	: Passing 2	0
g play		Fumbles0	_
Tackles for a loss-number and yards 0-0		EXTRA POINTS Made-Attempts	2-2
ET YARDS PASSING		: Kicking Made-Attempts2-2	2-2
Times thrown - yards lost att. to pass		FIELD GOALS Made-Attempts2-2	2-2
Gross yards passing 270	84	: RED-ZONE EFFICIENCY 1-3-33%	1-3-33%
	2	GOAL-TO-GO EFFICIENCY1-2-50% 1-1-100%	1-1-100%
Average gain per pass play	3.2	<b>SAFETIES</b>	0
CKOFFS Number-In EZ-Touchbacks 6-2-2		: FINAL SCORE 20	26
JNTS Number and Average5-35.2	4-45.3	TIME OF POSSESSION	26:44
Had Rincked 0	0	•	

CLEVELAND (AP) — Brett Hundley threw a 25-yard touchdown pass to Davante Adams in overtime as the Packers (7-6) rallied from a two-touchdown deficit in the fourth quarter for a 27-21 win on Sunday over the winless and luckless Geveland Browns.

Hundley pulled out his third win — and second straight in OT — since replacing Aaron Hodgers after breaking his collarbone in October.

On third-and-6 in overtime, Hundley threw a short pass to Adams, who spun out of Myles Garrett's arms and went in untouched with 5:05
left as the Packers set the stage for Rodgers' return. He returned to practice this week, and as long as he's cleared by Green Bay's medical ff, Rodgers will be back on the field next Sunday when the Packers play Carolina. It was another devastating loss for the Browns (0-13), who made several critical mistakes late in regulation before DeShone Kizer's poor

decision on his final throw.

Kizer was rolling to his left and tried to throw across his body to Rashard Higgins when his arm was hit by linebacker Clay Matthews.

Down 21-14 heading into the fourth quarter, the Packers, who beat Tampa Bay last week in overtime, rallied on Hundley's 1-yard TD pass to Adams with 17 seconds left in regulation.

their opening possession.

OFFICIALS — Referee: Bill Vinovich (52); Umpire: Bruce Stritesky (102); Down Judge: Sarah Thomas (53); Line Judge: Mark Perlman (78); Field Judge: Jon Lucivansky (89); Side Judge: Gary Cavaletto (60); Back Judge: Greg Meyer (78); Replay Official: Louis Nazzaro

K	"	)
ŀ	_	ã
b	h	٠
	-	-
ŀ		Į
Ŀ	-	1
С		;
ŀ	=	-
15	5	)
c		
Į		Ξ
ŀ	7	,
Ŀ	_	=
Ŀ	1	ı
٩	Ξ	_
ľ	τ	3
k	ì	i
•	•	•

	Green Bay Packers	Packer	s				Clevel	Cieveland Browns	S		וטומו
	Offense		Defense	nse			Offense		D	Defense	
₩R	87 J.Nelson	R	94	94 D.Lowry	₩R	12	J.Gordon	유	95	95 M.Garrett	PUNT RI
5	69 D.Bakhtiari	딕	97	K.Clark	5	66	S.Drango	믜	93	T.Coley	T.Davis
LG	65 L.Taylor	믜	76	M.Daniels	LG	75	J.Bitonio	밐	65	L.0gunjobi	(downed)
C	63 C.Linsley	LOLB	55	A.Brooks	C	64	J.Tretter	유	94	C.Nassib	Ugrunio
RG	73 J.Evans	Е	47	J.Ryan	RG	70	K.Zeitler	WIL.	58	C.Kirksey	
꼭	78 J.Spriggs	Е	50	B.Martinez	RT	72	S.Coleman	≦ Æ	53	_	KICK R
류	84 L.Kendricks	ROLB	52	C.Matthews	류	86	R.Telfer	SAM	52	J.Burgess Jr.	(+'back)
₩R	18 R.Cobb	LCB	23	D.Randall	₩R	19	C.Coleman	СВ	30	J.McCourty	Returns
₩R	17 D.Adams	RCB	∽	D.House	QB	7	D.Kizer	GB	21	J.Taylor	
QB	7 B.Hundley	SS	42	M.Burnett	RB	34	I.Crowell	S	43	K.Nacua	
æ	30 J.Williams	FS	21	21 H.Clinton-Dix	В	40	D.Vitale	S	26	D.Kindred	
GREI J.Haw K.Fack	EN BAY SUBSTITUT kins, RB 33 A.Jones, S. krell, LS 61 B.Goode, G.I. LCallahan, G.62 L.Patric	IONS — 35 J.White 34 J.McCr	heac ay, v	<b>GREEN BAY SUBSTITUTIONS</b> — K 2 M.Crosby, P 8 J.Vogel, WR 11 T.Davis, FB 22 A.Ripkowski, S 25 M.Evans, S 27 J.Jones, CB 28 J.Hawkins, RB 33 A.Jones, S 35 J.Whitehead, FB 40 J.Kerridge, CB 41 L.Ppkins, CB 44 D.Brown, LB 45 V.Begel, LB 48 J.Thomas, LB 51 J.Hawkins, RB 33 A.Jones, S 35 J.Whitehead, FB 40 J.Kerridge, CB 41 L.Ppkins, CB 34 D.Borove, LB 45 V.Begel, LB 48 J.Thomas, LB 51 L.Ppkins, CB 45 J.Ppkins, CB 45 J.Ppkins, CB 46 J.Tpkins, CB 47 J.Ppkins, CB 47 J.Ppkins, CB 48 J.Tpkins, CB	B 44 D.Bro 83 J.Jania	Ripko S, DT Perr	wski, S 25 M.Eva LB 45 V.Biegel, L 90 M.Adams, DT v T 74 II.John G	ns, S 27 J., B 48 J.Thor 91 Q.Dial. 71 77 A Pan	mas, lev	s, CB 28 LB 51 NOT PLAY WR 89 M Clark	Total
LB 98	LB 98 C.Udom.										

# FIELD GOALS (made ( ) & missed)

M.Daniels M.Daniels B.Martinez J.Ryan M.Burnett K.Clark D.Lowry C.Matthews K.Fackrell		Team Packers Browns Browns Browns Packers Packers Packers	VISITOR: HOME:
~ 4 4 4 4 C C C C		Ott Time 1 8:50 1 4:45 2 5:12 2 5:29 4 12:50 4 0:17 5 5:05	Green Bay Packers Cleveland Browns
- 22 0 2 3 3 5		O 100	Bay
0-00000	₽Ē	J.W. J.Go D.Jo C.Co J.W. D.Ao D.Ao	oacke rown
	√ Hi	Play Descr J.Williams 30 J.Gordon 18 J.Gordon J. D.Johnson J. C.Coleman 2 J.Williams 1 D.Adams 1 y D.Adams 25	SZ
11000000	GR GR	< a< > . < O=.	
0 \( \o		yd. padd. padd. padd. padd. ruid. pasd. pa	
00000000	> ∏ B	ass frass from the strong terms of the strong	
00000000	∍⊞ <del>【</del>	tra I	
22222222	量量	aription (Extra Point) (Drive 30 yd. pass from B.Hundley (M.1 8 yd. pass from D. Kizer (Z.Gorz.) 11. 7 yd. pass from D. Kizer (Z.Gorz.) 2 yd. pass from D. Kizer (Z.Gorz.) 1 yd. run (M. Crosby kick) (13-7; yd. pass from B.Hundley (M. Cro 5 yd. pass from B.Hundley (6-44)	
00001000-	. <u>P</u>	(Z.G. (Z.G. (Z.G. (Z.G. (Z.G. (Z.G. (Z.G. (Z.G. (M. (M.	
U. Hardali V. Biegel J. Hawkins D. House M. Adams A. Brooks J. Jones J. Whitehead Totals	STICS	Info) Crosby kick) (11-72 Crosby kick) (7-84, 4: allez kick) (7-85, 4: alez kick) (9-88, 4: 5, 4:59)	771
<b>45</b> 2 2 2 2 2	Official	1, 6:10) 05) 0, 6:58) 31)	7012
<b>1</b> 0 0 0 0 0 <b>4</b>	≟ A		
	<b>-</b> Þ		70 <b>3</b>
<b>59</b> 2 2 2			
2-5	Sck k		14 0
200000004	Ş BH BQ BH	Visitor 7 7 7 7 7 7 7 7 14 4 21 27 27 27	<b>4</b> 40
• 0 0 0 0 0 0 0	> ₩	Visitor 7 7 7 7 7 7 7 7 7 7 7 7 7 7 7 7 7 7 7	1-
• 0000000	· <b>H</b>	isitor 7 7 7 14 21 27	00
0-0 0-0 0-0 0-0 0-0 0-0 0-0		Home 0 14 21 21 21 21 21	Į.
7000000	B	7 0 14 7 7 14 21 21 21 21 21 21 21 21 21 21 21 21 21	<b>)tal</b> 27 21
T T T 7	7		
Tac NET Tin Gra Gra PASS Av KICK	NET To	TOT JE BY	707

00	00	00	00	0 0	<u> </u>	Total	0	0	0 0	0 0	0 0	0	Total
Out		FF Rec	4	Own	FumLo	FUMBLES	Out TD Bds	Yds	Opp FF Rec	Yds TD	Own FumLost Rec	FumL	FUMBLES
<b>ਰ</b>	160 160 160	0000 F	<b>AVG</b> 12.0 0.0 12.0	YDS 24 0 24 24	vs No	KICK RETURNS M.Dayes (t'back) Returns	<b>TD</b>	26 26 26	000 <b>C</b>	AVG 25.0 0.0 25.0 25.0	75 75 75 75	3 1 3 NO	KICK RETURNS T.Davis (t'back) Returns
0000 <b>TD</b>	5 0 5 <b>C</b>	-0-C	<b>AVG</b> 2.5 0.0 2.5	<b>YDS</b>	<b>NS</b> NO 2 1 2	PUNT RETURNS D.Johnson Jr. (t'back) Returns	6000	65 05 <b>C</b>	, F	<b>AVG</b> 31.5 0.0 31.5	53 63	7NS NO	PUNT RETURNS T.Davis (downed) Returns
56 56	<b>ΙΝ20</b> ω ω	5.5 <b>TB</b>	<b>AVG NET</b> 52.3 36.5 52.3 36.5	YDS A 209 5 209 5	0 4 4	<b>PUNTING</b> B.Colquitt Total	555 <b>6</b>	- N20	<b>NET TB</b> 41.5 1 41.5 1	AVG NI 47.8 4 47.8 4	YDS A:	N 0 4 4	<b>PUNTING</b> J.Vogel Total
0 <b>TD</b>	0 <b>د</b> ه	<b>AVG</b> 0.0	<b>YDS</b> 1	o <b>8</b>	S	Total	<b>J</b>	ور <sub>20</sub> م	<b>AVG</b> 2.0 0.0 1.0	YDS 2 0 2	2-1- <b>0</b>	SNO	INTERCEPTIONS H.Clinton-Dix J.Jones Total
ω00	38 <del>-</del> 3	3.0 1.0 10.7	3 1 214	2011		D.Njoku D.Vitale Total	ω	30t	7.6	265	35		Total
ooo <b>ਰ</b>	20 20 18 38 38 11 11	AVG 12.4 10.3 23.0 23.0 8.0 12.0	YDS / 62 41 10 10 12	<b>Ν</b> 0024ωως-	ING	PASS RECEIVING C.Coleman D.Johnson Jr. J.Gordon I.Crowell S.DeValve R.Telfer	000-102 <b>T</b>	25t 16 30t 12 9	<b>A</b> 8.8.9 9.9.9 5.5.3	**************************************	70 10 8 4 4 4 4	VING	PASS RECEIVING D.Adams R.Cobb J.Williams J.Nelson G.Allison L.Kendricks
<b>RT</b> 99.4 99.4	22 <b>\bar{z}</b>	TD LG 3 38 3 38	<b>SKYD</b> 2/5 2/5	CMP YDS 20 214 20 214	<b>ATT C</b> 28 28	PASSING D.Kizer Total	<b>PT</b> 111.2 111.2	00 <b>Z</b>	3 30t 3 30t	SKYD 5 1/9 5 1/9	CMP YDS 35 265 35 265	ATT 0	PASSING B.Hundley Total
0	37	5.0	136	27		Total		19	3. d	85.2	27		Total
000 <b>TD</b>	<b>LG</b> 37 6	8 AVG 6.4 1.3 3.5	Cleveland Browns  ATT YDS # 19 121 6 8 2 7	Heveland ATT 19 6 2	c	RUSHING I.Crowell D.Johnson Jr. D.Kizer	700 - T	12 19	AVG 3.3 4.4	ke			RUSHING J.Williams B.Hundley J.Whitehead

	Visitor	Home	Visitor	itor	Home
P .	Packers	Browns	Packers		Browns
TOTAL FIRST DOWNS	24	17	FGs - PATs had blocked	0-0	0-0
By Rushing	7	ر ت	Net Punting Average	.41.5	36.5
By Passing	14	12	TOTAL RETURN YARDS (not inc. kickoffs)65	.65	σı
By Penalty	: : ω	0	No. and Yards Punt Returns	63	2-5
THIRD-DOWN EFFICIENCY 8-	. 8-16-50%	7-13-54%	No. and Yards Kickoff Returns	3-75	2-24
FOURTH-DOWN EFFICIENCY	2-3-67%	0-0-0%	No. and Yards Interception Returns	.2-2	0-0
TOTAL NET YARDS	341	345	PENALTIES Number and Yards	3-20	6-45
Total Offensive Plays	74	57	FUMBLES Number and Lost0-0	0-0	1-0
Average gain per offensive play	4.6	6.1	TOUCHDOWNS	: 4	ω
NET YARDS RUSHING	85	136	Rushing	:	0
Total Rushing Plays	27	27	Passing	: თ	ω
Average gain per rushing play	3.1	5.0	「S Made-Attempts	: -3-3	<u>ဒ</u> -
Tackles for a loss-number and yards	3-5	2-4	Kicking Made-Attempts	: :3-:3	<u>ဒ</u> ဒ
NET YARDS PASSING	256	209 :	FIELD GOALS Made-Attempts	.0-0	0-0
Times thrown - yards lost att. to pass	1-9	2-5	RED-ZONE EFFICIENCY 2-3-6	37% 3-	. 2-3-67% 3-3-100%
Gross yards passing 265	265	214 :	GOAL-TO-GO EFFICIENCY2-2-100% 2-2-100%	0% 2-	2-100%
PASS ATT-COMP-INT	. 46-35-0	28-20-2	SAFETIES		0
Average gain per pass play	5.4	7.0	FINAL SCORE	27	21
KICKOFFS Number-In EZ-Touchbacks5-3-3	. 5-3-3	4-2-1	TIME OF POSSESSION	3:17	28:38
PUNTS Number and Average 4-47.8	. 4-47.8	4-52.3			
Had Blocked	0	0			

CHARLOTTE, N.C. (AP) — Cam Newton threw for 242 yards and four touchdowns, and the Panthers spoiled Aaron Rodgers' return from a broken collarbone with a 31-24 win over the Green Bay Packers.

Damiere Byrd had two touchdown catches, and Christian McCaffrey had 136 yards from scrimmage, including a 7-yard touchdown reception and the Panthers won their fourth straight at home.

Greg Olsen had his most productive game since returning from a broken foot, catching nine passes for 116 yards and a TD as the

Panthers (10-4) kept pace with the first-place New Orleans Saints in the NFC South.

Carolina's defense forced four turnovers, including a strip by cornerback James Bradberry on Packers wide receiver Geronimo Allison with 1:28 to seal the win and prevent the Packers from possibly playing in their third straight overtime game.

Rodgers, making his first appearance since Oct. 15, threw for 290 yards with three touchdowns but was intercepted three times as the

Packers playoff hopes took a potentially critical blow.

At 7-7, the Packers are on the cusp of not making the playoffs for the first time since 2008.

The Packers ran the ball for 120 yards and averaged 6.3 yards per carry, but the score dictated that Rodgers throw the ball more in the second half after the Packers surrendered a 14-10 halftime lead.

Newton threw TD passes to Olsen and Byrd in the third quarter to give them a 24-14 lead.

Byrd's first touchdown, a 9-yard grab in the back of the end zone, came with some controversy. The play was initially ruled an incompletion, but coach Ron Rivera challenged the play and officials overturned the call ruling that Byrd's buttocks landed inbounds.

Packers coach Mike McCarthy said he didn't have a problem with the decision, calling it a good catch.

It didn't help that Rodgers lost his most productive receiver in the third quarter with a concussion. Davante Adams took a helmet-to-helmer hit from Panthers inhebacker Thomas Davis on an interception return by Colin Jones. As Adams was running to make the tackle on Jones, Davis appeared to launch himself at Adams with a peel-back block, immediately sending the wide receiver to the ground and out of the game.

Davis was flagged for a 15-yard penalty.

Adams had five catches for 57 yards and a touchdown against the Panthers.

Carolina didn't sack Rodgers in the first three quarters, but had three in the fourth.

	Visitor	Home	Visitor	or Home
	<b>Packers</b>	<b>Panthers</b>	Packers	's Panthers
OTAL FIRST DOWNS	24	29	: FGs - PATs had blocked	-0 0-0
By Rushing	9	<del>1</del>	Net Punting Average	.5 39.8
By Passing	13	15	TOTAL RETURN YARDS (not inc. kickoffs)15	
By Penalty	2	ω	No. and Yards Punt Returns	
EFFICIENCY	. 4-11-36%	6-12-50%	No. and Yards Kickoff Returns	
OURTH-DOWN EFFICIENCY	2-3-67%	0-0-0%	: No. and Yards Interception Returns	-0 3-10
OTAL NET YARDS	384	387	PENALTIES Number and Yards 6-28	
Total Offensive Plays	67	70	FUMBLES Number and Lost1-1	
Average gain per offensive play	5.7	5.5	TOUCHDOWNS	ω
VET YARDS RUSHING	120	151	Rushing	0
Total Rushing Plays	19	38	: Passing	ω
Average gain per rushing play	6.3	4.0	EXTRA POINTS Made-Attempts3-3	
Tackles for a loss-number and yards	0-0	3-13	: Kicking Made-Attempts3-3	-3 4-4
IET YARDS PASSING	264	236	: FIELD GOALS Made-Attempts1	<u>-</u>
Times thrown - yards lost att. to pass	3-26	1-6	RED-ZONE EFFICIENCY 1-2-50%	% 3-4-75%
Gross yards passing	290	242	: GOAL-TO-GO EFFICIENCY0-0-0	0-0-0% 2-2-100%
:	. 45-26-3	31-20-0	SAFETIES	0
Average gain per pass play	5.5	7.4	FINAL SCORE	24 3
(ICKOFFS Number-In EZ-Touchbacks5-2-2	5-2-2	6-6-6	TIME OF POSSESSION	33:57
UNTS Number and Average2-41.0	2-41.0	4-43.5	•••	
Had Blocked	0	0		

H.Clinton-Dix

444

00

999

-00

L.Pipkins J.Whitehead Totals

**1** 0 0 0

**o** o o **9** 0-0 0 0 4

골증



GREEN BAY, Wis. (AP) — The Vikings took care of business on their end with a 16-0 victory Saturday night over the injury-depieted Green Bay Packers, the team's first shutout in 24 years. Having already clinched the division title, Minnesota (12-3) can wrap up a first-round bye if the Carolina Panthers lose or tie on Sunday against Tampa Bay.

Stefon Diggs caught a 4-yard pass from quarterback Case Keenum just inside the back line of the end zone in the first quarter for the only

RUSHING L.Murray J.McKinnon S.Diggs C.Keenum Total

3.0 3.0 3.0 3.0 3.4

ក្នុង**៤** 

AUSHING
J.Williams
B.Hundley
A.Jones
R.Cobb
Total

**AVG** 3.9 9.6 4.3 -6.0 4.7

24 -6 24 24

00000

The Packers (7-8) managed to hold a 239-236 edge in total yards. They were still shut out twice in a season for the first time since 2006. In its defense, the team fielded a lineup that often looked like one coach Mike McCarthy might send out for a game late in the preseason. The Packers had already been eliminated from playoff contention.

GREEN BAY DEFENSIVE STATISTICS (p. J.Ryan 10 1 0-1 1 0-0 0 0 0 0-0 0 L.Pipkins B.Martinez 6 5 0 11 0-6 0-0 0 0-0 0 0.Dal	Minnesota Vikings Green Bay Packers  Ott Time Play Description (Extra Point) (Drive Info) 1 828 K-Forhath 49 vd. Field Goal (12-62, 6-12) 3 1:20 K-Forhath 20 vd. Field Goal (12-62, 6-12) 4 2:56 K-Forhath 27 vd. Field Goal (4-5, 1:00)	K.Forbath (49) (20) (27) FIELD GOALS (made (.) & missed.)	25 L.Muray FS 22 H.Smith  26 L.Muray FS 22 H.Smith  27 L.Muray FS 22 H.Smith  28 L.V. Substitutions — K 2 M.Crosby, P 8 J.Vogel, WR 11 T.Davis, F 20 M.S. S 35 J.Whitehead, CB 41 L.Pipkins, CB 44 D.Brown, LB 45 V.Biegel, LB 48 83 J.Janis, WR 89 M.Clark, DT 90 M.Adams, DT 91 Q.Dial, LB 93 R.Gilbert, DE 93 Illahan, T 74 U.John. INACTIVES — WR 17 D.Adams, CB 23 D.Randall, LB 52 (2016)	K.Rudolph LCB 26 S.Diggs RCB 29 L.Treadwell CB 23	19 A.Thielen LE 99 D.Hunter 71 R.Reiff DT 92 T.Johnson LT 62 N.Easton NT 98 L.Joseph LG 65 P.Eiffein RE 97 E.Griffen C 61 J.Berger MLB 54 E.Kendricks RG	Judge: Mearl Robinson (31); Side Judge: Brad Freeman (88); Back Judge: Jim Quirk (5); Replay Official: Charles Stewart  STARTING LINEUPS  Minnesota Vikings  Green Bay Packers  Offense  Offense  Offense	OFFICIALS — Referee: Carl Cheffers (51); Umpire: Clay Martin (19); Down Judge: Thomas Symonette (100); Line Judge: Kent Payne (79); Field	guarter. Minnesota left frigid Lambeau Field with its first shutout since a 13-0 win over Detroit on Dec. 5, 1993. It was the first shutout over the Packers since Nov. 14, 1971.  Starting outside linebackers Clay Matthews (hamstring) and Nick Perry (ankle/shoulder) missed the game for Green Bay, along with cornerback Damarious Randall (knee). The Packers ididn't have leading receiver Davante Adams, who is in the concussion protocol, and then lost wideout Jordy Nelson and tight end Richard Rodgers to shoulder injuries in the first half.  The hard turf at chilly Lambeau didn't help, either, as some players had trouble with their footing early in the game. With the Packers unable to connect on medium-to-long-range passes, their best plays came when Hundley broke free for big gains on the run.  Diggs finished with five catches for 60 yards. Keenum was 14 of 25 for 139 yards.	Packers had already been eliminated from playoff contention.  Brett Hundley was 17 of 40 for 130 yards with two interceptions in taking over at quarterback again for Aaron Rodgers, who returned to injured reserve this week after missing seven games earlier in the year with a collarbone injury.  The Vikings forced an incompletion into the end zone on fourth-and-4 from the 14 early in the fourth quarter to turn away the Packers' last best
TOTAL NET YARDS	3 4 OT Total 3 3 0 16 0 0 0 Visitor Home 10 0 11 0 0 0 0	]	LB 53 N.Perry, C 54 D.Day, G 73 J.Evans, G/7 77	L.Kendricks LCB 28 J.Hawkins R.Cobb RCB 31 D.House G.Allison SS 42 M.Burnett	J.Nelson NT 97 K.Clark M.Shereis D.Bakhthari DT 76 M.Daniels (out of bounds) L.Taylor LOLB 55 A Brooks C.Linsley ILB 47 J.Ryan J.McCray ILB 50 B.Martinaz KICK RETURNS	nse	INTERCEPTIONS H.Smith Total	r an interception at the vikings's late in the second pass receiving on Dec. 5, 1993. It was the first shutout over the S.Diggs S.Digg	PASSING ATT C.Keenum 25 Total 25
236 61 we play	Visitor Home  Vikings Packers  TOTAL FIRST DOWNS VIKINGS Packers  12  By Rushing 5  By Passing 5  By Passing 9  By Panalty 1  THIRD-DOWN EFFICIENCY 0-0-0% 0-4-0%  FOURTH-DOWN EFFICIENCY 0-0-0% 0-4-0%		Own Opp Out Lost Rec Yds TD FF Rec Yds TDBds 0 0 0 0 0 0 0 0 0	22.0 0 22 22.0 0 22	YDS AVG FC LG TD	YDS AVG NET TB IN20 LG 277 39.6 35.4 0 2 50 277 39.6 35.4 0 2 50 WDS AVG FC 1.6 TD	NO YDS AVG LG TD 2 17 8.5 17 0 2 17 8.5 17 0	NO YDS AVG LG TD 2 26 13.0 23 1 2 24 12.0 21 0 1 8 8.0 9 9 1 6 6.0 6 0 1 6 6.0 6 0 1 7 9 9.9 23 1	CMP YDS SK/YD TD LG IN RT 14 139 3/15 1 23 0 85.3 14 139 3/15 1 23 0 85.3
2-10 (0.000) (	Visitor         Home           Visitor         Home           Visitors         Packers           G.0         0.0           Net Punting Average         35.4           TOTAL RETURN YARDS (not inc. kickoffs)         28           No. and Yards Punt Returns         1-11           No. and Yards kickoff Returns         1-22           No. and Yards kickoff Returns         2-17           No. and Yards Interception Returns         2-17           On.         2-18           On.         2-17           On.         2-17           On.         2-17           On.         2-17           On.         2-17           On.         2-17           On.         2-17		Own Opp Out FUMBLES FumLost Rec Yds TD FF Rec Yds TDBds Total 0 0 0 0 0 0 0 0 0 0	L.lavis 3 70 23.3 0 34 0 L.lavis 1 15 15.0 15 0 15 K.Fackrell 1 11 11.0 0 11 0 11 0 11 0 11 0 11 0	NO YDS AVG FC LG	O YDS AVG NET TB IN20 I 6 231 38.5 36.7 0 1 6 231 38.5 36.7 0 1	INTERCEPTIONS         NO         YDS         AVG         LG         TD           Total         0         0         0.0         0         0	PASS RECEIVING NO YDS AVG LG TD L.Kendricks 4 36 9.0 19 0 0 R.Cobb 4 22 5.5 10 0 0 M.Clark 3 36 112.0 19 0 0 J.J.J.J.J.J.J.J.J.J.J.J.J.J.J.J.J.J	PASSING         ATT CMP YDS SK/YD TD LG         IN RT           B.Hundley         40         17         130         1/4         0         19         2         30.2           Total         40         17         130         1/4         0         19         2         30.2

K.Fackrell M.Burnett D.Lowry J.Hawkins H.Clinton-Dix

J.Ryan B.Martinez J.Jones K.Clark

0 11 0 11 0 6 2 5 0 5 0 4

0000000 - 0 0 - 0 0 0 0 **D** 

L.Pipkins Q.Dial D.House C.Odom R.Gilbert

2 2 2 2 2 **SC** 6 0 2 0 0 0 0 0 BH

0000000 **P**0 0 0 0 0 0 **4** 0 0 0 0 0 **4** 

PASS ATT-COMP-INT ...

25-14-0 . . 3-15

1-0-0

TIME OF POSSESSION FINAL SCORE SAFETIES

GOAL-TO-GO EFFICIENCY.... RED-ZONE EFFICIENCY FIELD GOALS Made-Attempts

. 1-3-33% 1-2-50%

0-2-0%

0

0-0-0% 0 0 28:23

Average gain per pass play.

Gross yards passing

Times thrown - yards lost att. to pass.....

239 65 3.7 113 24 4.7 2-8 126 114 1-4 1-1 130 40-17-2 3.1

PUNTS Number and Average KICKOFFS Number-In EZ-Touchbacks

Totals J.Whitehead



#### 17 Davante Adams, WR, 4th Year, Fresno State

- Posted career highs for receptions (75), receiving yards (997) and receiving TDs (12) last season, finishing tied for No. 2 in the NFL in TD catches behind teammate Jordy Nelson (14).
- Registered at least one TD catch in nine games last season, tied for No. 2 in the league behind Nelson (11), and recorded a career-high four 100-yard receiving games and a career-best 10 catches of 25-plus yards.
- Had 13 catches in Week 7 vs. Chicago and 12 receptions in Week 8 at Atlanta last season, becoming the first player in team history to register 12-plus catches in back-to-back games.
- Posted 163 receptions from 2014-16, the fourth most in franchise history by a player in his first three NFL seasons behind WRs Sterling Sharpe (212), Greg Jennings (178) and James Lofton (171).
- **2017 SEASON:** Has started all 14 games he has played in and leads the team with 74 catches for a team-high 885 yards (12.0 avg.) and 10 TDs... Ranks No. 2 in the league in TD catches and tied for No. 4 in the NFL in redzone TD catches with seven...Is the only player in the league with 70-plus catches and 10-plus TD receptions in both of the last two seasons...Has posted seven-plus receptions five times this season, a team high and a career best...Was named an alternate for the Pro Bowl.
- ▶Vs. Seattle (Sept. 10): Started and played 67 snaps, finishing with three receptions for 47 yards (15.7 avg.), with all three of his receptions picking up first downs...Late in the second quarter, came across the field to make a 21-yard reception near the sideline in front of S Kam Chancellor at the Seattle 46 to convert a third-and-17.
- ►At Atlanta (Sept. 17): Started and played 71 of 76 snaps, pacing the team with eight catches for a team-high 99 yards (12.4 avg.) and a TD... Five of his eight receptions went for first downs...Early in the fourth quarter, beat CB Robert Alford down the left sideline for a 33-yard TD grab on fourth-and-7, clipping the pylon with his left foot as he kept both feet in bounds for the score...Later in the quarter, beat CB C.J. Goodwin on a slant for a 17-yard pickup to the Atlanta 1, setting up Rodgers' 1-yard TD pass to RB Ty Montgomery on the next play.
- ►Vs. Cincinnati (Sept. 24): Started and played 67 of 70 snaps, finishing with three receptions for 60 yards (20.0 avg.)...Early in the second quarter, got past CB William Jackson to make a catch near the sideline on a flea-flicker, eluding a tackle attempt by Jackson as he took it down the field for a 41-yard gain to the Cincinnati 34.
- ▶Vs. Chicago (Sept. 28): Started and played 40 snaps, catching two passes for 13 yards (6.5 avg.) and a TD before sustaining a concussion on a third-quarter reception when he took a helmet-to-helmet hit from LB Danny Trevathan, one that resulted in a one-game suspension for Trevathan...On the opening drive of the game, caught a quick pass from Rodgers and barreled through a tackle attempt by DB Marcus Cooper Sr. near the goal line for a 5-yard TD.
- ▶At Dallas (Oct. 8): Started and played 56 of 60 snaps, leading the team with seven receptions for 66 yards (9.4 avg.) and two TDs...Matched his career high with the two TD catches, his fourth game with two receiving TDs since 2016...Five of his seven catches on the afternoon picked up first downs...On Green Bay's opening drive, beat CB Anthony Brown with an inside fake before taking him up top to make a 10-yard TD grab in the corner of the end zone...On the final drive of the game, got the series started with a 14-yard back-shoulder catch against CB Jourdan Lewis near the sideline to the Green Bay 39...Capped the drive off with a game-winning 12-yard TD grab over Lewis on a back-shoulder throw from Rodgers with 11 seconds remaining.
- ▶At Minnesota (Oct. 15): Started and played 65 of 66 snaps, posting five receptions for 54 yards (10.8 avg.) and a TD...It marked the first time in his career that he had caught a TD pass in three straight games...Early in the second quarter, made an inside move on LB Eric Kendricks and then found an opening behind LB Anthony Barr, getting open at the Minnesota 5 as QB Brett Hundley stepped up in the pocket to find him for the 14-yard TD, the first TD pass of Hundley's career.
- ▶Vs. New Orleans (Oct. 22): Started and appeared on 48 of 55 plays, finishing with two catches for 12 yards (6.0 avg.).
- ▶Vs. Detroit (Nov. 6): Started and played 56 of 59 snaps, leading the

team with seven receptions for 53 yards (7.6 avg.).

- ►At Chicago (Nov. 12): Started and played 54 of 66 snaps, pacing the team with 90 receiving yards on five receptions (18.0 avg.)...With Green Bay holding a 16-13 lead midway through the fourth quarter, made a back-shoulder catch in the front of the end zone near the pylon for a 19-yard TD with CB Kyle Fuller covering him...After Chicago kicked a field goal to make it a one-score game, beat Fuller deep down the sideline to make a one-handed catch on a third-and-10 at the Chicago 23 for a 42-yard gain with just over two minutes remaining.
- ▶Vs. Baltimore (Nov. 19): Started and appeared on 64 of 67 snaps, leading the team with a season-high 126 yards on eight receptions (15.8 avg.)...Six of his receptions went for first downs, the second-best singlegame total of his career behind only eight first downs vs. Chicago in Week 7 last season...On Green Bay's third play from scrimmage, beat CB Brandon Carr down the right sideline and made a leaping catch at the Baltimore 10 for a 33-yard gain...Midway through the fourth quarter, made an outside move to free himself from CB Jimmy Smith and make a 25-yard grab near the sideline...It marked his fourth game on the season with seven-plus receptions, a career high.
- ►At Pittsburgh (Nov. 26): Started and played 48 of 55 snaps, leading the team with five receptions for 82 yards (16.4 avg.) and a TD...On the opening drive of the second half, ran a stutter-and-go route to beat CB Coty Sensabaugh down the sideline before eluding a tackle attempt in the middle of the field from S Mike Mitchell on his way to the end zone for a 55-yard TD...With the Packers trailing 28-21 late in the fourth quarter, made an 8-yard grab to the Pittsburgh 4 on fourth-and-6 that set up RB Jamaal Williams' 4-yard TD run on the next play to tie the game.
- ►Vs. Tampa Bay (Dec. 3): Started and appeared on 49 of 55 plays, leading the team with 42 receiving yards on four receptions (10.5 avg.)... It marked his fifth consecutive game with four-plus catches, the longest streak of his career and the longest by a Packer this season.
- ▶At Cleveland (Dec. 10): Started and played 64 of 76 snaps, pacing the team with a season-high 10 receptions for 84 yards (8.4 avg.) and two TDs...All of his receptions came in the second half/OT, the most by an NFL player in a game this season and the most by a Packer since STATS began recording it in 1991...It was his fourth career game with 10-plus catches, tied with Don Hutson for the third most in team history behind only Sterling Sharpe and Donald Driver (seven each)...It also marked his third consecutive season with at least one 10-catch game, one of only seven WRs in the league to do so from 2015-17...With the Packers trailing, 21-14, with 17 seconds remaining, made a back-shoulder 1-yard TD catch against CB Jason McCourty to send the game into overtime...On Green Bay's first possession in OT, made a catch over the middle on third-and-6, spinning away from Cleveland defenders to take it in for the 25-yard TD as the Packers won back-to-back OT games for the first time in team history... Posted his seventh consecutive road game with a TD reception, tied for the longest streak (Donald Driver, 2006-07) in franchise history and the longest in the NFL since Patriots WR Randy Moss in 2007 (eight games).
- ▶At Carolina (Dec. 17): Started, but was limited to just 27 snaps after leaving the game in the third quarter due to a concussion sustained on an illegal blindside block by Panthers LB Thomas Davis...Prior to the injury, caught five passes for 57 yards (11.4 avg.), including a 13-yard TD reception on the final play of the first quarter...Came out of the slot and found an opening over the middle to make a leaping grab in the end zone for the score...Became the first player in franchise history to catch a TD pass in eight consecutive regular-season road games, topping the previous mark of seven games by Donald Driver (2006-07), and became the first NFL player to do so since Patriots WR Randy Moss (eight games, 2007).
- ▶Vs. Minnesota (Dec. 23): Inactive (concussion).

#### 90 Montravius Adams, DT, Rookie, Auburn

- Earned first-team All-Southeastern Conference honors from *The Associated Press* as a senior in 2016 after recording 44 tackles (26 solo), 8½ tackles for a loss, 4½ sacks, a forced fumble, two fumble recoveries (one for a TD) and an interception.
- Was named second-team All-America by AP, the American Football

Coaches Association and CBS Sports in 2016. Also was a semifinalist for the Rotary Lombardi Award.

• Earned third-team All-SEC honors from AP as a junior in 2015 after posting 44 tackles (16 solo), three tackles for a loss, two sacks and two forced fumbles.

2017 SEASON: Has played in six games, seeing limited action on defense, and has posted four tackles (one solo) and a QB hit.

▶Vs. Seattle (Sept. 10): Inactive (foot).

►At Atlanta (Sept. 17): Inactive (foot).

►Vs. Cincinnati (Sept. 24): Made his NFL debut, appearing on four plays on defense.

▶Vs. Chicago (Sept. 28): Inactive (healthy scratch).

►At Dallas (Oct. 8): Inactive (healthy scratch).

▶At Minnesota (Oct. 15): Inactive (healthy scratch).

▶Vs. New Orleans (Oct. 22): Inactive (healthy scratch).

►Vs. Detroit (Nov. 6): Played 18 snaps on defense and seven on special teams.

►At Chicago (Nov. 12): Appeared on seven defensive plays and 10 on special teams...Registered two tackles (both assisted) and a QB hit.

▶Vs. Baltimore (Nov. 19): Inactive (healthy scratch).

►At Pittsburgh (Nov. 26): Played 15 snaps on defense and four on special teams and registered an assisted tackle on defense.

▶Vs. Tampa Bay (Dec. 3): Inactive (healthy scratch).

►At Cleveland (Dec. 10): Played three snaps on defense and posted a solo tackle.

▶ At Carolina (Dec. 17): Inactive (healthy scratch).

▶Vs. Minnesota (Dec. 23): Appeared on nine snaps on defense.

#### 81 Geronimo Allison, WR, 2nd Year, Illinois

- Played in 10 games with two starts as a rookie in 2016, posting 12 catches for 202 yards (16.8 avg.) and two TDs.
- Started as the third WR in Weeks 16-17 last season and registered eight receptions for 157 yards (19.6 avg.) and a TD in those two games, with all eight of his catches going for first downs.

**2017 SEASON:** Has played in 14 games with one start, seeing time on offense and special teams, and has 21 receptions for 238 yards (11.3 avg.)...Has registered two tackles on special teams.

▶Vs. Seattle (Sept. 10): Was on reserve/suspended.

►At Atlanta (Sept. 17): Saw significant time in his season debut, appearing on 61 of 76 plays and posting three catches for 24 yards (8.0 avg.)...All three of his receptions went for first downs, giving him 11 consecutive catches resulting in first downs dating back to last season.

▶Vs. Cincinnati (Sept. 24): Led the team with a career-high 122 receiving yards on six catches (20.3 avg.), highlighted by his career-long 72-yard grab in overtime that set up K Mason Crosby's game-winning 27-yard FG...On Green Bay's opening drive of OT, got past CB Adam Jones down the sideline on third down, making the catch from QB Aaron Rodgers near the Cincinnati 45 and then making S George Iloka miss on a tackle attempt as he zig-zagged down the sideline to elude Jones for a 72-yard gain to the Cincinnati 7.

►Vs. Chicago (Sept. 28): Played 16 snaps, but did not have any receptions.

►At Dallas (Oct. 8): Appeared on 13 plays on offense and seven on special teams.

►At Minnesota (Oct. 15): Played seven snaps on offense and 11 on special teams...Registered a 7-yard reception.

►Vs. New Orleans (Oct. 22): Appeared on five plays on offense and eight on special teams...Made a 14-yard reception over the middle late in the first half to convert a third-and-4.

▶Vs. Detroit (Nov. 6): Played 17 snaps on offense and nine on special teams

►At Chicago (Nov. 12): Appeared on 12 plays on offense and 15 on special teams.

►Vs. Baltimore (Nov. 19): Played eight snaps on offense and 13 on special teams.

►At Pittsburgh (Nov. 26): Appeared on eight plays on offense and 10 on special teams.

▶Vs. Tampa Bay (Dec. 3): Played nine snaps on offense and 16 on

special teams...Registered a tackle on special teams.

►At Cleveland (Dec. 10): Appeared on 19 plays and caught four passes for 29 yards (7.3 avg.).

►At Carolina (Dec. 17): Saw increased action with WR Davante Adams (concussion) sidelined for much of the second half, appearing on 46 snaps and catching five passes for 33 yards (6.6 avg.)...Added a tackle on special teams

▶Vs. Minnesota (Dec. 23): Started as the third WR, appearing on 53 plays and posting a 9-yard catch...Also played 13 snaps on special teams.

#### 69 David Bakhtiari, T, 5th Year, Colorado

- Was selected to his first career Pro Bowl in 2016, having initially been named a first alternate before being selected as an injury replacement for Eagles T Jason Peters.
- Earned second-team All-Pro honors from *The Associated Press* last season, the first Green Bay tackle to receive All-Pro recognition from *AP* since Forrest Gregg (first-team selection) in 1967.
- Started all 62 games he played in at left tackle for the Packers in his first four seasons in the league, the most on Green Bay's offensive line over that span (2013-16).

• In 2013, became the first rookie to start every game at LT for Green Bay since the league went to a 16-game schedule in 1978.

**2017 SEASON:** Has started at LT in all 11 games he has appeared in this season...Has helped the offense rank No. 5 in red-zone scoring (61.0 percent), tied for No. 8 in rushing TDs (13) and tied for No. 4 in 10-play drives (30)...Part of an offense that has posted four 160-yard rushing games, tied for No. 7 in the NFL...Was named an alternate for the Pro Bowl.

►Vs. Seattle (Sept. 10): Started at LT and played all 82 snaps, helping the offense rack up 26 first downs, the top mark by the Packers in a season opener since 2002 (29 vs. Atlanta), and a 39:13 time of possession, the best mark by Green Bay since Week 7 last season vs. Chicago (39:36)... Helped protect QB Aaron Rodgers as he threw for 311 yards and a TD on 28-of-42 passing.

► At Atlanta (Sept. 17): Inactive due to a hamstring injury he sustained in the fourth quarter vs. Seattle in Week 1.

▶Vs. Cincinnati (Sept. 24): Inactive (hamstring).

▶Vs. Chicago (Sept. 28): Inactive (hamstring).

►At Dallas (Oct. 8): Inactive (hamstring).

►At Minnesota (Oct. 15): Returned to the starting lineup, playing 34 snaps at LT before departing the game (hamstring).

▶Vs. New Orleans (Oct. 22): Started at LT and played all 55 snaps, helping the offense register a season-high 181 rushing yards and a season-best two rushing TDs on 24 carries (7.5 avg.), highlighted by RB Aaron Jones' season-best 131 yards and a TD on 17 attempts (7.7 avg.).

▶Vs. Detroit (Nov. 6): Started at LT and played all 59 snaps, helping to protect QB Brett Hundley as he completed 26 of 38 passes for 245 yards.

▶At Chicago (Nov. 12): Started at LT and played all 66 snaps, helping the offense rush for 160 yards on 37 carries (4.3 avg.), the most rushing yards allowed by the Bears on the season...Blocked for Hundley as he completed 18 of 25 passes for 212 yards and a TD for a 110.8 passer rating.

▶Vs. Baltimore (Nov. 19): Started at LT and played all 67 snaps.

▶At Pittsburgh (Nov. 26): Started at LT and played all 55 snaps, helping to protect Hundley as he posted a career-high 134.3 passer rating by connecting on 17 of 26 passes for 245 yards and three TDs with no INTs.

▶Vs. Tampa Bay (Dec. 3): Started at LT and played all 55 snaps, helping the offense register a season-high 199 rushing yards and two TDs on 29 carries (6.9 avg.)...Blocked for rookie RB Jamaal Williams, who registered a career-high 113 yards and a TD on the ground on 21 attempts (5.4 avg.)...Also helped Hundley rush for a career-high 66 yards, the first time in franchise history (since 1933) that the Packers had a 100-yard rusher and a QB rush for 65-plus yards in the same game...Helped clear holes for the Packers to rush for 128 yards on 16 attempts (8.0 avg.) on first down.

►At Cleveland (Dec. 10): Started at LT and played all 76 snaps, helping protect Hundley as he was only sacked once on the afternoon and completed a career-high 35 of 46 passes (76.1 percent) for 265 yards and three TDs with no INTs for a 111.2 rating...Part of an offense that converted 8 of 10 third downs in the second half/overtime.

▶At Carolina (Dec. 17): Started at LT and played all 70 snaps, helping

to block for Rodgers as he threw for 290 yards and three TDs with three INTs on 26-of-45 passing...Helped the Packers rush for 120 yards on 19 attempts (6.3 avg.), the team's first game with 120-plus rushing yards on fewer than 20 attempts since Oct. 18, 2015, vs. San Diego (17-133).

►Vs. Minnesota (Dec. 23): Started at LT and played all 67 snaps, helping protect Hundley as he was sacked just one time on the evening.

#### 45 Vince Biegel, LB, Rookie, Wisconsin

- Matched a school record by playing in 54 games (40 starts) at Wisconsin, finishing No. 7 in school history with 21.5 career sacks and No. 10 with 39.5 tackles for a loss.
- Earned All-Big Ten honors from the coaches, media or both in each of his final three seasons.
- Was a part of the winningest senior class in school history, one that posted a 41-13 mark (.759), including a 26-7 record (.788) in Big Ten play and three consecutive bowl victories.
- 2017 SEASON: Has played in eight games, recording 11 tackles (seven solo), including a tackle for a loss, two QB pressures and a QB hit on defense and six tackles on special teams (tied for No. 2 on the team)... Was activated from reserve/physically unable to perform (foot) on Nov. 3.
- ►Vs. Detroit (Nov. 6): Appeared on 19 plays on defense and 11 on special teams in his NFL debut...Posted three tackles (one solo) on defense and added a tackle on special teams.
- ►At Chicago (Nov. 12): Played six snaps on defense and 13 on special teams...Recorded a career-high two tackles on special teams.
- ►Vs. Baltimore (Nov. 19): Appeared on 16 plays on defense and 11 on special teams...Posted a pair of solo tackles, including stop of RB Alex Collins for a 2-yard loss on a run near the sideline late in the fourth quarter.
- ► At Pittsburgh (Nov. 26): Played 22 snaps on defense and 12 on special teams...Recorded a solo tackle, a QB pressure and a QB hit.
- ▶Vs. Tampa Bay (Dec. 3): Appeared on 15 plays on special teams.
- ►At Cleveland (Dec. 10): Played 15 snaps on defense and 16 on special teams...Registered two solo tackles on defense and a tackle on special teams.
- ►At Carolina (Dec. 17): Appeared on 17 plays on defense and 18 on special teams...Recorded a solo tackle and a QB pressure on defense and a tackle on special teams.
- ▶Vs. Minnesota (Dec. 23): Played 16 snaps on defense and 16 on special teams...Recorded a tackle on special teams.

#### 29 Kentrell Brice, S, 2nd Year, Louisiana Tech

- Was one of five rookie free agents to make Green Bay's Week 1 roster and joined S Marwin Evans as the only rookie free agents to play in all 16 regular-season games and three postseason contests for the Packers in 2016.
- Appeared in all 16 games with one start in 2016, recording 15 tackles (all solo), a pass defensed and a fumble recovery.
- Ranked No. 4 on the team with eight special teams tackles during the regular season and No. 3 on the team with three tackles on special teams in the playoffs.
- **2017 SEASON:** Played in six games with three starts and registered 24 tackles (21 solo), an interception, four passes defensed and two QB pressures...Also posted two tackles on special teams...Was placed on injured reserve on Nov. 3.
- ▶Vs. Seattle (Sept. 10): Appeared on 47 of 49 plays on defense, posting two tackles (both solo), a pass defensed and a QB pressure...Helped limit QB Russell Wilson to a 69.7 passer rating as he completed just 14 of 27 passes for 158 yards with no TDs...Also played 15 snaps on special teams and posted a tackle.
- ►At Atlanta (Sept. 17): Started at SS with S Morgan Burnett opening the game at ILB, but was limited to just 21 snaps after sustaining a groin injury in the second quarter...Posted four tackles (all solo).
- ▶Vs. Cincinnati (Sept. 24): Inactive (groin).
- ▶Vs. Chicago (Sept. 28): Appeared on 45 defensive plays and registered four tackles (three solo) and his first career interception...Late in the third quarter, picked off a QB Mike Glennon pass that sailed over the head of WR Deonte Thompson, making the INT at the Green Bay 47 and returning it 11 yards.

- ►At Dallas (Oct. 8): Played 28 snaps on defense and posted two tackles (both solo) and a pass defensed...Early in the fourth quarter, ran down the seam with TE Jason Witten and got his right hand in to break up a pass from QB Dak Prescott on third-and-8, forcing Dallas to settle for a field goal...Also posted a tackle on special teams, bringing down WR Ryan Switzer at the Green Bay 31 on a fourth-quarter kickoff return.
- ►At Minnesota (Oct. 15): Started at SS in place of an injured Burnett (hamstring), appearing on 75 of 77 plays and recording four tackles (three solo), a QB pressure and a pass defensed...Broke up a QB Case Keenum pass near the sideline that was intended for TE Kyle Rudolph in the first quarter.
- ▶Vs. New Orleans (Oct. 22): Started at SS for the second straight game in place of an injured Burnett, appearing on 73 of 76 plays... Registered a career-high eight tackles (seven solo).

#### 55 Ahmad Brooks, LB, 11th Year, Virginia

- Was one of only five players in the NFL to register five-plus sacks each of the last eight seasons (2009-16). Was selected to the Pro Bowl in 2013 and was twice named second-team All-Pro by *The Associated Press* (2012-13).
- Registered 51.5 sacks as a member of the 49ers (2008-16), the second most by a linebacker in franchise history behind only Charles Haley (66.5).
- Played in 133 regular-season games with 99 starts from 2006-16, registering 493 tackles (345 solo), 53.5 sacks, 12 forced fumbles, three fumble recoveries, 30 passes defensed and three interceptions, one of which he returned for a touchdown.
- Originally entered the NFL with Cincinnati after being selected in the third round of the 2006 NFL Supplemental Draft by the Bengals.
- **2017 SEASON:** Has played in 11 games with four starts and has registered 17 tackles (13 solo), 1.5 sacks, four tackles for a loss, two passes defensed, 11 QB pressures and six QB hits.
- ►Vs. Seattle (Sept. 10): Appeared on six snaps on defense and one on special teams before sustaining a concussion in the second quarter that would sideline him for the remainder of the game.
- ►At Atlanta (Sept. 17): Inactive (concussion).
- ►Vs. Cincinnati (Sept. 24): Started at LOLB with LB Nick Perry sidelined (hand)...Midway through the third quarter, blew by T Jake Fisher to bring down QB Andy Dalton for a 7-yard loss on third down, his first sack in a Green Bay uniform...Early in the fourth quarter, chased down Dalton and forced an intentional-grounding penalty on third down...Finished with two tackles (both solo), two QB pressures and two QB hits.
- ▶Vs. Chicago (Sept. 28): Started at ROLB and played 37 snaps, finishing with a solo tackle and two QB pressures...Midway through the first quarter, shed a block from TE Adam Shaheen to wrap up RB Jordan Howard for a 4-yard loss on a run to the left.
- ►At Dallas (Oct. 8): Appeared on 23 plays on defense and posted two tackles (one solo), two QB pressures and a QB hit.
- ►At Minnesota (Oct. 15): Inactive (back).
- ▶Vs. New Orleans (Oct. 22): Inactive (back).
- ▶Vs. Detroit (Nov. 6): Inactive (back).
- ►At Chicago (Nov. 12): Returned to action after missing three games, appearing on 27 plays on defense and recording a pass defensed...Got a piece of QB Mitchell Trubisky's pass intended for WR Kendall Wright with less than a minute remaining in the game.
- ►Vs. Baltimore (Nov. 19): Played 26 snaps and registered three tackles (two solo), including two tackles for a loss...Early in the third quarter, came across the field to drill RB Alex Collins for a 3-yard loss on a run to the right side...Late in the third quarter, drove back LT James Hurst to get to QB Joe Flacco for a shared 6-yard sack with DE Dean Lowry.
- ►At Pittsburgh (Nov. 26): Appeared on 48 plays and recorded a solo tackle and a pass defensed...Midway through the third quarter, deflected a QB Ben Roethlisberger pass at the line with his left hand, a tip that went into the arms of a sliding LB Blake Martinez at the Pittsburgh 48.
- ►Vs. Tampa Bay (Dec. 3): Played 29 snaps and registered two QB pressures and a QB hit.
- ►At Cleveland (Dec. 10): Started at LOLB with Perry sidelined (shoulder), appearing on 33 snaps and recording one solo tackle.
- ▶At Carolina (Dec. 17): Played 47 snaps and registered five tackles

(four solo), including a tackle for a loss, a team-high three QB pressures and a team-best two QB hits...Early in the second quarter, came off the right side to bring down RB Jonathan Stewart for a 4-yard loss to the Green Bay 15 on a run up the middle, helping force Carolina to settle for a field goal.

▶Vs. Minnesota (Dec. 23): Started at LOLB in place of an injured Perry (ankle/shoulder), appearing on 19 plays and recording two tackles (one solo).

#### 44 Donatello Brown, CB, Rookie, Valdosta State

- · Was originally signed by the Packers as an undrafted free agent on May 5.
- Earned first-team All-Gulf South Conference recognition as a senior in 2016 after recording a career-best two interceptions and six passes defensed.
- **2017 SEASON:** Has played in three games, seeing limited action on special teams...Dressed, but did not play in one contest and has been inactive for four games...Was signed by Green Bay to the active roster from the practice squad on Nov. 3...Spent the first eight weeks of the season on Green Bay's practice squad.
- ▶Vs. Detroit (Nov. 6): Inactive (healthy scratch).
- ▶ At Chicago (Nov. 12): Inactive (healthy scratch).
- ▶Vs. Baltimore (Nov. 19): Was on the 46-man gameday roster, but did not seen any action.
- ▶At Pittsburgh (Nov. 26): Inactive (healthy scratch).
- ▶Vs. Tampa Bay (Dec. 3): Inactive (healthy scratch).
- ►At Cleveland (Dec. 10): Made his NFL debut, appearing on three plays on special teams.
- ▶At Carolina (Dec. 17): Appeared on one play on special teams.
- ►Vs. Minnesota (Dec. 23): Played seven snaps on special teams and one on defense.

#### 75 Bryan Bulaga, T, 8th Year, Iowa

- Started a career-high 16 games at RT last season and helped the offense rank in the top 10 in the NFL in several categories, including points per game (No. 4, 27.0), yards per game (No. 8, 368.8) and first downs (No. 7, 349).
- Opened all 12 games he appeared in at RT in 2015, blocking for RBs Eddie Lacy (758) and James Starks (601), the first Green Bay duo since 1985 to both rush for 600-plus yards in the same season.
- Started 15 contests in 2014, helping the offense rank No. 1 in the league in scoring (30.4 ppg) and No. 9 in the NFL in sacks allowed with 30, the fewest given up by Green Bay in a season since '07.
- Opened the final 12 games of 2010 and the entire postseason at RT after taking over for injured veteran Mark Tauscher (shoulder), the most regular-season starts by a Packers rookie tackle since Tauscher's 14 in 2000, and was named to the *Pro Football Weekly*/PFWA All-Rookie team.
- 2017 SEASON: Started at RT in all five games he appeared in this season...Was placed on injured reserve (knee) on Nov. 18.
- ▶Vs. Seattle (Sept. 10): Inactive (ankle).
- ►At Atlanta (Sept. 17): Inactive (ankle).
- ▶Vs. Cincinnati (Sept. 24): Started and played 47 snaps before reinjuring his ankle and leaving the game in the fourth quarter...Protected QB Aaron Rodgers as he posted his franchise-record fifth consecutive 300-yard passing game with 313 yards and three TDs with one INT on 28-of-42 passing for a 102.6 passer rating.
- ▶Vs. Chicago (Sept. 28): Inactive (ankle).
- ▶At Dallas (Oct. 8): Returned to the starting lineup and played all 60 snaps...Helped the offense rack up a season-high 160 rushing yards on 25 carries (6.4 avg.), highlighted by a 125-yard effort from rookie RB Aaron Jones on 19 attempts (6.6 avg.)...It marked just the second time in the past 14 seasons (Week 15 at Chicago in 2016) that the Packers rushed for 160-plus yards on 25 or fewer carries...Also helped protect Rodgers as he threw three TD passes, his third straight game with three-plus TD passes.
- ▶At Minnesota (Oct. 15): Started and played 28 snaps, but was sidelined in the second half due to a concussion.
- ▶Vs. New Orleans (Oct. 22): Started at RT and played all 55 snaps, helping the offense register a season-high 181 rushing yards and a season-best two rushing TDs on 24 carries (7.5 avg.), highlighted by Jones'

season-best 131 yards and a TD on 17 attempts (7.7 avg.).

- ►Vs. Detroit (Nov. 6): Started at RT and played 42 snaps before leaving the game early in the fourth quarter due to a knee injury...Helped to protect QB Brett Hundley as he completed 26 of 38 passes for 245 yards.
- ►At Chicago (Nov. 12): Inactive (knee).

#### 42 Morgan Burnett, S, 8th Year, Georgia Tech

- Has started 108 games (including playoffs) since the start of 2011.
- Has recorded 90-plus tackles in five of the past six seasons, falling short of that mark in 2015 when he missed five games due to a calf injury.
- Set a career high with three sacks in 2016 (No. 2 in the NFL among safeties, Giants S Landon Collins, four). Ranks No. 3 among Green Bay safeties (since 1982) in career sacks (7.5), according to STATS, trailing LeRoy Butler (20.5) and Mark Murphy (11.0).
- Recorded his fourth straight 100-tackle season in 2014 with a team-high 125 tackles (99 solo). Was the only Packer to surpass 100 tackles each season from 2011-14.
- **2017 SEASON:** Has started all 10 games he has appeared in, opening eight at SS, two at inside LB and one at slot corner, and has posted 60 tackles (51 solo), five tackles for a loss, a forced fumble and seven passes defensed.
- ▶Vs. Seattle (Sept. 10): Started at SS and played all 49 snaps, seeing significant time at ILB, and recorded five tackles (three solo) and three passes defensed, matching his career high (four previous times)...With the Packers leading, 17-6, in the fourth quarter, got his right hand in to deflect QB Russell Wilson's pass over the middle intended for TE Jimmy Graham on third down, forcing Seattle to settle for a FG...Helped limit Wilson to a 69.7 passer rating as he completed just 14 of 27 passes for 158 yards with no TDs.
- ►At Atlanta (Sept. 17): Started at ILB with the defense opening in its "Nitro" package, and was one of two players (S Ha Ha Clinton-Dix) to play all 58 snaps...Registered four tackles (all solo) and a pass defensed...Late in the first half, got his right hand in to break up a QB Matt Ryan pass intended for WR Julio Jones near the marker on third-and-9, forcing the Falcons to punt.
- ▶Vs. Cincinnati (Sept. 24): Started as the slot CB and played all 61 snaps, finishing with three tackles (two solo), including a tackle for a loss... On a third-and-1 late in the fourth quarter with the Bengals leading, 21-17, tackled QB Andy Dalton for a 1-yard loss after RB Joe Mixon slipped in the backfield, forcing the Bengals to settle for a FG and keep the Packers within one score.
- ▶Vs. Chicago (Sept. 28): Started at SS and was the lone defensive player to appear on all 65 snaps...Led the team with 10 tackles (nine solo) and added a QB hit...Late in the second quarter, came up to bring down RB Jordan Howard for a 2-vard loss on a run to the left.
- ►At Dallas (Oct. 8): Started at SS and played 47 of 74 snaps, leaving the game early in the fourth quarter due to a hamstring injury...Registered six tackles (five solo) and pass defensed before exiting the game.
- ►At Minnesota (Oct. 15): Inactive (hamstring).
- ▶Vs. New Orleans (Oct. 22): Inactive (hamstring).
- ▶Vs. Detroit (Nov. 6): Started at ILB and appeared on 43 plays before leaving the game midway through the third quarter due to a groin injury... Registered five tackles (all solo), including two tackles for a loss...On Detroit's second play from scrimmage, came up to bring down RB Theo Riddick for a 2-yard loss on a swing pass...Early in the second quarter, stopped Riddick again for a 2-yard loss on a screen pass.
- ►At Chicago (Nov. 12): Inactive (groin).
- ▶Vs. Baltimore (Nov. 19): Inactive (groin).
- ►At Pittsburgh (Nov. 26): Started at SS and played all 74 snaps, finishing with eight tackles (seven solo), a tackle for a loss and a forced fumble...Early in the fourth quarter, forced a fumble by RB Le'Veon Bell at the Green Bay 35, one that was recovered by LB Blake Martinez at the Green Bay 34...Later in the fourth quarter, tackled Bell for a 2-yard loss on a swing pass.
- ▶Vs. Tampa Bay (Dec. 3): Started at SS and played all 76 snaps, posting seven tackles (five solo) and a pass defensed...Late in the first quarter, got a hand on a QB Jameis Winston pass intended for WR Mike Evans on third down to force a punt...Part of a secondary that limited Evans and WR DeSean Jackson to a combined four receptions for 57 yards.

- ►At Cleveland (Dec. 10): Started at SS and played all 58 snaps, recording four tackles (all solo) and a pass defensed.
- ►At Carolina (Dec. 17): Started at SS and played all 75 snaps, one of three defensive players to do so, and registered five tackles (all solo).
- ►Vs. Minnesota (Dec. 23): Started at SS and played all 65 snaps, posting three tackles (two solo).

#### 6 Joe Callahan, QB, 2nd Year, Wesley

- Was inactive as the third QB for five games (Weeks 1-3, 5, 16-17) and all three playoff contests for the Packers as a rookie last season.
- Spent time on the active rosters of the New Orleans Saints and Cleveland Browns last season.
- Originally signed by Green Bay as an undrafted free agent on May 6, 2016.
- **2017 SEASON:** Has served as the No. 2 QB for eight games this season...Was signed to the active roster from the practice squad on Oct. 16... Was released on Dec. 16 but than was re-signed on Dec. 19...Spent the first six games on Green Bay's practice squad.
- ►Vs. New Orleans (Oct. 22) At Cleveland (Dec. 10): Was the No. 2 QB, but did not see any action.
- ▶Vs. Minnesota (Dec. 23): Was the No. 2 QB, but did not play.

#### 97 Kenny Clark, DT, 2nd Year, UCLA

- Played in all 16 games with two starts as a rookie in 2016 and registered 33 tackles (14 solo), two tackles for a loss, four QB pressures, three QB hits, two fumble recoveries and two passes defensed.
- Became the youngest player to appear in a season opener for the Packers since Arnie Herber (20 years old) in 1930.
- Appeared in all three postseason contests and recorded nine tackles (five solo), including a tackle for a loss, a team-high five QB pressures and a QB hit.
- **2017 SEASON:** Has started all 14 games he has appeared in and has posted 74 tackles (36 solo), eight tackles for a loss, 4.5 sacks, two forced fumbles, 11 QB hits, 10 QB pressures and a pass defensed...Leads the Green Bay defensive line in tackles and sacks.
- ►Vs. Seattle (Sept. 10): Started and played 37 snaps, recording four tackles (one solo), a QB hit and a pass defensed...On Seattle's second series, got his left hand up to bat down a QB Russell Wilson pass on third down to force a three-and-out.
- ►At Atlanta (Sept. 17): Started and played 47 of 58 snaps, finishing with three tackles (two solo) and a QB pressure.
- ▶Vs. Cincinnati (Sept. 24): Started and appeared on 43 of 61 snaps, finishing with six tackles (three solo), including two tackles for a loss... Early in the third quarter, fought off a block from T Cedric Ogbuehi to bring down RB Joe Mixon for a 1-yard loss on a run.
- ▶Vs. Chicago (Sept. 28): Started and played 46 of 65 snaps, recording three tackles (one solo) a QB pressure and a QB hit.
- ►At Dallas (Oct. 8): Started and appeared on 51 plays, finishing with four tackles (two solo).
- ▶At Minnesota (Oct. 15): Started and played 55 snaps, registering a career-high 10 tackles (five solo), a tackle for a loss, a forced fumble, a QB pressure and a QB hit...Early in the second quarter, fought off a double-team from C Pat Elfein and G Jeremiah Sirles as he went low to punch the ball out from RB Jerick McKinnon, the first forced fumble of his career... The fumble was scooped up by LB Clay Matthews at the Green Bay 19 and returned down the sideline 63 yards to the Minnesota 18, helping to set up a TD pass from QB Brett Hundley to WR Davante Adams three plays later... Early in the third quarter, blew by Sirles to get into the backfield and tackle RB Latavius Murray for a 1-yard loss.
- ▶Vs. New Orleans (Oct. 22): Started and played a season-high 65 snaps, posting eight tackles (two solo), two QB pressures and two QB hits...Blocked a K Wil Lutz extra point early in the third quarter, the first blocked extra point by the Packers since Sept. 22, 2013 at Cincinnati (DE Datone Jones).
- ▶Vs. Detroit (Nov. 6): Started and appeared on 51 plays, finishing with five tackles (two solo)...Helped limit the Lions to just 64 rushing yards on 33 carries (1.9 avg.), just the fourth time since the 1970 AFL-NFL merger that the Packers allowed 65 or fewer rushing yards on 30-plus attempts by an opponent.

- ►At Chicago (Nov. 12): Started and played 37 snaps, recording three tackles (one solo), a QB hit and a QB pressure...Helped limit the Bears to just 55 rushing yards on 17 attempts (3.2 avg.).
- ▶Vs. Baltimore (Nov. 19): Started and played 37 snaps, posting three tackles (two solo), two QB pressures and a QB hit...Sustained an ankle injury early in the fourth quarter and did not return...Part of a run defense that limited Baltimore to just 58 yards rushing on 26 carries (2.2 avg.).
- ►At Pittsburgh (Nov. 26): Inactive (ankle), his first game missed due to injury in his career.
- ▶Vs. Tampa Bay (Dec. 3): Started and played 38 snaps, posting seven tackles (three solo), a career-high 1.5 sacks, a forced fumble, two QB pressures and one QB hit...Posted his first career sack late in the second quarter, forcing a fumble by QB Jameis Winston that was caught by DE Dean Lowry at the Green Bay 38 and returned 62 yards for a TD...Late in the fourth quarter, chased down Winston and wrapped him up low for a shared 3-yard sack with LB Clay Matthews.
- ►At Cleveland (Dec. 10): Started and appeared on 39 plays, recording four tackles (three solo).
- ►At Carolina (Dec. 17): Started and played 55 snaps, tying for second on the team with nine tackles (seven solo) and adding a sack and a QB hit...With just under six minutes remaining in the third quarter, fought off a block from C Ryan Kalil to get to QB Cam Newton for a 6-yard sack on third down to force a Carolina punt.
- ▶Vs. Minnesota (Dec. 23): Started and appeared on 46 snaps, posting a career-high two sacks...In the first quarter, came around on a stunt and beat G Nick Easton to get to QB Case Keenum for a 9-yard sack on third down, which forced a Minnesota punt...Early in the fourth quarter, was credited with a 2-yard sack as he chased Keenum out of bounds...Finished with five tackles (two solo).

#### 89 Michael Clark, WR, Rookie, Marshall

- Was originally signed by the Packers as an undrafted free agent on May 5.
- Started all 12 games in his one season at Marshall, posting 37 receptions for a team-high 632 yards (17.1 avg.) and five TDs (tied for the team lead).
- Played basketball for one season (2014-15) at St. Francis (Pa.).
- **2017 SEASON:** Has played in one game and has been inactive for three others...Was signed to the active roster from the practice squad on Dec. 1...Spent the first 11 games of the season on Green Bay's practice squad.
- ►Vs. Tampa Bay (Dec. 3): Inactive (healthy scratch).
- ►At Cleveland (Dec. 10): Inactive (healthy scratch).
- ►At Carolina (Dec. 17): Inactive (healthy scratch).
- ►Vs. Minnesota (Dec. 23): Made his NFL debut, appearing on 28 plays on offense...Posted three receptions for 36 yards (12.0 avg.), including a diving 19-yard grab to the Minnesota 20 in the fourth quarter.

#### 21 Ha Ha Clinton-Dix, S, 4th Year, Alabama

- Was named to his first career Pro Bowl and earned second-team All-Pro
  recognition from *The Associated Press* and All-NFC honors from the PFWA
  in 2016 after leading the team with a career-high five interceptions (tied for
  No. 5 in the NFL and No. 2 among safeties).
- Has played in all 60 games since entering the NFL in 2014.
- Set a career high with a team-leading 117 tackles (97 solo) in 2015. Also recorded a career-best three sacks, the most by a Green Bay safety in a season since Mark Roman had 3½ in 2004.
- Played in all 16 games in 2014, starting the final 10 (nine at FS, one at SS). It was the most starts by a Green Bay rookie safety since Nick Collins opened all 16 in 2005.
- Ranked No. 2 on the team in tackles with 95 (73 solo) and was named to the PFWA's All-Rookie team.
- **2017 SEASON:** Has started all 15 games and has recorded 84 tackles (69 solo), three interceptions and eight passes defensed...Ranks No. 2 on the team in tackles.
- ▶Vs. Seattle (Sept. 10): Started at FS and played all 49 snaps, finishing with four tackles (all solo) and a pass defensed...Drilled WR Amara Darboh near the pylon to break up a pass from QB Russell Wilson midway through the fourth quarter...Helped limit Wilson to a 69.7 passer rating as he completed just 14 of 27 passes for 158 yards with no TDs.
- ►At Atlanta (Sept. 17): Started at FS and played all 58 snaps, joining S Morgan Burnett as the only players on Green Bay's defense to do so...

Posted a team-high six tackles (five solo).

- ►Vs. Cincinnati (Sept. 24): Started at FS and appeared on all 61 snaps, recording three tackles (all solo).
- ▶Vs. Chicago (Sept. 28): Started at FS and played 60 of 65 snaps, finishing with eight tackles (all solo), a tackle for a loss and an interception...In the second quarter, posted his first interception of the season when he picked off a QB Mike Glennon pass that sailed over the head of WR Markus Wheaton, making the INT at the Green Bay 37 and returning it 3 yards...On the opening play of the second half, fought off a block from WR Joshua Bellamy to get into the backfield and bring down RB Jordan Howard for a 1-yard loss.
- ►At Dallas (Oct. 8): Started at FS and played all 74 snaps, the lone defensive player to do so, and posted five tackles (four solo).
- ►At Minnesota (Oct. 15): Started at FS and appeared on all 77 plays, the only defensive player to do so, and registered four tackles (all solo) and two passes defensed...On Minnesota's opening drive of the second half, broke up a third-down pass over the middle intended for TE Kyle Rudolph, forcing the Vikings to settle for a field goal.
- ▶Vs. New Orleans (Oct. 22): Started at FS and appeared on all 76 plays, the lone Green Bay defender to do so, and recorded eight tackles (five solo), including a tackle for a loss, and a pass defensed...On the Saints' opening drive, came up to tackle RB Mark Ingram for a 3-yard loss on a swing pass.
- ►Vs. Detroit (Nov. 6): Started at FS and played all 68 snaps, one of four Green Bay players on defense to do so...Finished with four tackles (three solo).
- ► At Chicago (Nov. 12): Started at FS and played all 60 snaps, posting three tackles (all solo).
- ▶Vs. Baltimore (Nov. 19): Started at FS and was one of three defensive players to play all 59 snaps...Registered five tackles (all solo), an interception and two passes defensed...Midway through the second quarter, covered RB Danny Woodhead on a wheel route down the left sideline and intercepted the Joe Flacco pass at the Green Bay 2.
- ► At Pittsburgh (Nov. 26): Started at FS and played all 74 snaps, finishing with six tackles (four solo).
- ▶Vs. Tampa Bay (Dec. 3): Started at FS and appeared on all 76 snaps, leading the team with 12 tackles (six solo) as he matched his career high... Part of a secondary that limited WRs Mike Evans and DeSean Jackson to a combined four receptions for 57 yards.
- ►At Cleveland (Dec. 10): Started at FS and played all 58 snaps, tying for the team lead with seven tackles (all solo) and added an interception... Late in the first half, came over to pick off a QB DeShone Kizer pass intended for WR Corey Coleman at the Green Bay 19, returning the pick 2 yards to keep the Packers within one score at halftime (14-7).
- ► At Carolina (Dec. 17): Started at FS and played all 75 snaps, recording five tackles (four solo).
- ▶Vs. Minnesota (Dec. 23): Started at FS and played all 65 snaps, posting four tackles (all solo) and a pass defensed...Early in the second quarter, broke up a QB Case Keenum pass over the middle intended for WR Stefon Diggs on third down, nearly making an interception on the play.

#### 18 Randall Cobb, WR, 7th Year, Kentucky

- Caught 230 passes for 2,726 yards (11.9 avg.) and 22 TDs over the past three seasons (2014-16), one of only seven players in the NFL with 225-plus receptions, 2,500-plus receiving yards and 22-plus TD catches since 2014.
- Ranks No. 8 in franchise history in receptions (428) and No. 13 in receiving yards (5,096) and TD catches (38).
- Is one of just five players in franchise history (Donald Driver, 2004-09; Sterling Sharpe, 1989-94; Antonio Freeman, 1997-2000; Greg Jennings, 2008-11) to register 60-plus catches in four or more consecutive seasons (2014-17).
- Started all 16 games in 2014 and posted career highs in catches (91), receiving yards (1,287) and receiving TDs (12) on the way to earning his first career Pro Bowl selection (injury replacement for WR Dez Bryant).
- Set a franchise single-season record with a league-high 2,342 combined net yards in 2012, topping the previous team mark of 2,250 yards by RB Ahman Green in 2003.
- With 954 receiving yards and 964 kickoff return yards in 2012, is the

- only player in NFL history to post 900-plus yards in each category in the same season.
- **2017 SEASON:** Has started all 14 games he has appeared in and has 62 receptions for 608 yards (9.8 avg.) and three TDs...Also has seven carries for 19 yards (2.7 avg.).
- ▶Vs. Seattle (Sept. 10): Started and played 63 snaps, leading the offense with nine receptions for 85 yards (9.4 avg.)...Posted a 29-yard reception in the first quarter on a third-and-2, coming out of the slot and across the field to make the short catch and take it to the Seattle 32.
- ►At Atlanta (Sept. 17): Started and played 54 snaps, departing the game in the fourth quarter due to a shoulder injury...Posted six receptions for 60 yards (10.0 avg.), including an 18-yard grab early in the third quarter when he caught a quick pass in the flat and made CB Brian Poole and LB Deion Jones miss as he picked up extra yardage...Added a 10-yard run on Green Bay's opening series, picking up a third-and-4 on an end-around to keep the TD drive alive.
- ▶Vs. Cincinnati (Sept. 24): Inactive (chest).
- ▶Vs. Chicago (Sept. 28): Started and played 33 snaps, recording four catches for 44 yards (11.0 avg.) and a TD...Following a Green Bay takeaway in the first quarter that gave the Packers the ball at the Chicago 3, made an outside move on DB Bryce Callahan to create separation as he went inside to catch a 2-yard TD pass from QB Aaron Rodgers...Late in the third quarter, made an out-and-up move and then made a leaping 26-yard reception down the sideline over Bears CB Kyle Fuller to the Chicago 12, setting up an 8-yard TD reception by WR Jordy Nelson three plays later.
- ►At Dallas (Oct. 8): Started and played 47 of 60 snaps, finishing with four receptions for 29 yards (7.3 avg.).
- ►At Minnesota (Oct. 15): Started and played 53 snaps, posting three catches for 28 yards (9.3 avg.).
- ►Vs. New Orleans (Oct. 22): Started and appeared on 37 plays, recording two receptions for 15 yards (7.5 avg.).
- ▶Vs. Detroit (Nov. 6): Started and played 49 snaps, leading the team with 58 yards receiving on five catches (11.6 avg.)...Posted a season-long 46-yard reception early in the fourth quarter, his longest catch of the season...Came out of the slot to make a catch over the middle and take it down the left sideline to the Detroit 21...Has registered at least one reception of 45-plus yards each of the past five seasons (2013-17), the lone Packer to do so over that span.
- ►At Chicago (Nov. 12): Started and played 37 snaps, finishing with three receptions for 52 yards (17.3 avg.)...Had a 38-yard catch over the middle on the opening drive of the game, the 400th reception of his career...Caught a quick pass from QB Brett Hundley on a slant, making CB Kyle Fuller miss near the 20-yard line, and then took it for 38 yards to the Chicago 49...Also carried the ball four times for 8 yards (2.0 avg.), with three of the attempts coming on direct snaps.
- ►Vs. Baltimore (Nov. 19): Started and appeared on 48 snaps, posting three receptions for 34 yards (11.3 avg.) and one carry for no gain...Late in the fourth quarter, came out of the slot to make an 18-yard catch over the middle.
- ►At Pittsburgh (Nov. 26): Started and played 38 snaps, hauling in four passes for 58 yards (14.5 avg.) and a TD...With just under five minutes remaining in the first quarter, came out of the slot and made an out-and-up move down the left sideline as he found himself wide open to make the catch at the Pittsburgh 15 and take it the rest of the way for the 39-yard TD.
- ►Vs. Tampa Bay (Dec. 3): Started and appeared on 41 plays, but did not have any receptions.
- ► At Cleveland (Dec. 10): Started and played 57 snaps, hauling in a season-high eight catches for 39 yards (4.9 avg.).
- ►At Carolina (Dec. 17): Played 68 of 70 snaps, leading the team with seven receptions for 84 yards (12.0 avg.) and a TD...In the first quarter, made a 23-yard catch over the middle, utilizing an out-and-up move to free himself from LB Luke Kuechly to make the reception to the Carolina 40... Late in the first half, came across the field from out of the slot to catch a pass from a scrambling Rodgers at the Carolina 23, taking it down the sideline and then weaving his way through S Kurt Coleman and CB James Bradberry for the 33-yard TD.
- ►Vs. Minnesota (Dec. 23): Started and played 61 of 67 snaps, tying for the team lead with four receptions for 22 yards (5.5 avg.).

#### 2 Mason Crosby, K, 11th Year, Colorado

- With 1,342 career points, ranks No. 1 on the all-time franchise scoring list, having surpassed K Ryan Longwell (1,054) in 2015 in Week 2.
- Has registered a franchise-record 10 straight 100-point seasons, one
  of only three players in NFL history to register 100-plus points in 10 or
  more consecutive seasons (Jason Elam, 16, 1993-2008; Adam Vinatieri,
  13, 1996-2008).
- Ranks No. 2 in NFL history for the most points by a player in his first 10 seasons (1,267, 2007-16), trailing only Patriots K Stephen Gostkowski (1,330, 2006-2015).
- Is the all-time franchise leader in field goals (276), 50-yard field goals (29) and extra points (514).
- Has kicked the seven longest field goals in franchise history (58-yarder in 2011, two 57-yarders in 2013, 56-yarders in 2010, 2011 and 2015, 55-yarder in 2014).
- Has not missed a game in his career, playing in 175 straight contests in the regular season, the third-longest streak in franchise history.
- Set a franchise record with 23 consecutive field goals made (2010-11), topping Chris Jacke's mark of 17 straight in 1993.
- **2017 SEASON:** Has made 14 of 18 field-goal attempts (77.8 percent) and 33 of 35 extra points (94.3 percent)...Has posted 36 touchbacks on 64 kickoffs (56.3 percent) and has added one tackle on special teams.
- ►Vs. Seattle (Sept. 10): Connected on his lone FG attempt of the day, a 40-yarder midway through the fourth quarter that gave the Packers a two-score lead (17-6).
- ►At Atlanta (Sept. 17): Drilled a 28-yard FG in the third quarter and made both of his extra-point attempts...Posted three touchbacks on five kickoffs.
- ►Vs. Cincinnati (Sept. 24): Connected on a game-winning 27-yard FG with 6:22 remaining in overtime, his second game-winning kick in his last six regular-season games (Week 15 at Chicago, 2016)...Also made a 28-yarder early in the fourth quarter and posted a season-high five touchbacks on kickoffs.
- ►Vs. Chicago (Sept. 28): Did not have any FG attempts, but made all five of his extra points and posted four touchbacks on six kickoffs.
- ►At Dallas (Oct. 8): Made his lone FG attempt of the game, a 22-yarder early in the second half, and recorded a season-high six touchbacks on seven kickoffs.
- ►At Minnesota (Oct. 15): Made his lone FG attempt of the afternoon, a 26-yarder late in the first half, and his only extra point...Posted two touchbacks on three kickoffs.
- ▶Vs. New Orleans (Oct. 22): Connected on a 46-yard FG in the fourth quarter and made both of his extra points...Missed his first FG of the season, a 59-yard attempt at the end of the first half...Posted two touchbacks on four kickoffs.
- ▶Vs. Detroit (Nov. 6): Made 1 of 2 field goals, connecting on a 35-yarder as time expired in the first half...Made both of his extra points, giving him 500 for his career...Played in his 168th consecutive regular-season game, moving past LS Rob Davis (167) for the third-longest streak in team history.
- ►At Chicago (Nov. 12): Connected on a season-high three FGs, including a 50-yarder early in the fourth quarter, his 29th career FG of 50-plus yards...Finished with a season-best 11 points on the afternoon.
- ►Vs. Baltimore (Nov. 19): Registered a tackle on special teams, bringing down WR Chris Moore on the opening kickoff of the second half at the Baltimore 41 to prevent a bigger gain.
- ►At Pittsburgh (Nov. 26): Connected on all four extra points and posted three touchbacks on five kickoffs...Missed his lone FG attempt of the evening, a 57-yarder in the third quarter that went wide left.
- ►Vs. Tampa Bay (Dec. 3): Made both of his FG attempts (37, 22 yards) and both extra points...Recorded four touchbacks on five kickoffs.
- ►At Cleveland (Dec. 10): Connected on all three extra points that he attempted and registered three touchbacks on five kickoffs.
- ▶At Carolina (Dec. 17): Made his lone FG attempt of the afternoon, a 28-yarder late in the third quarter, and all three of his extra points... Recorded two touchbacks on four kickoffs...With the Packers trailing, 31-24, with less than three minutes remaining, had an onside kick that was recovered by S Marwin Evans at the Green Bay 48...Marked his sixth onside kick that had been recovered by the Packers since 2010, the most

in the league over that span.

▶Vs. Minnesota (Dec. 23): Had one kickoff on the evening.

#### 76 Mike Daniels, DT, 6th Year, Iowa

- Named an alternate for the Pro Bowl for the second consecutive season in 2016. Led the defensive line with four sacks, finished No. 3 on the team with 14 QB hits and was tied for No. 2 on the team in both pressures (14) and tackles for a loss (nine).
- Started every regular season and postseason game for Green Bay from 2014-16. Played the most defensive snaps among Packers defensive linemen in each of the past three seasons (2014-16).
- According to STATS, his 26.0 career sacks rank tied for No. 2 (since 1982) among Green Bay defensive tackles (Cullen Jenkins, 29/Santana Dotson, 26).
- According to STATS, is one of four NFL defensive tackles (Gerald McCoy, Jurrell Casey, Ndamukong Suh) to register four-plus sacks in each of the last five seasons (2013-17).
- **2017 SEASON:** Has started all 13 games he has appeared in and has registered 67 tackles (39 solo), 10 tackles for a loss, four sacks, a forced fumble, 14 QB hits and seven QB pressures...Ranks No. 2 on the defensive line in tackles...Was named a first alternate for the Pro Bowl.
- ▶Vs. Seattle (Sept. 10): Started and played 38 snaps, tying for the team lead with a season-best nine tackles (seven solo), three tackles for a loss, 1.5 sacks, a forced fumble, two QB pressures and two QB hits...Midway through the second quarter, tossed aside C Justin Britt on third down to get to QB Russell Wilson as he put a hit on him and hurried his deep throw to WR Tyler Lockett that went incomplete as the Seahawks were forced to punt...Beat G Mark Glowinski on Seattle's opening play of the second half as he teamed with LB Nick Perry to sack Wilson for a 10-yard loss...Two plays later, shed a block from G Luke Joeckel and sacked Wilson again, punching the ball out with his left hand as LB Kyler Fackrell recovered the fumble at the Seattle 6, a turnover that resulted in a RB Ty Montgomery TD run on the next play...Midway through the third quarter, brought down RB Eddie Lacy for a 3-yard loss on a first-down run...On third-and-goal at the Green Bay 3 late in the third quarter, pressured Wilson to force an overthrow in the back of the end zone on a pass intended for TE Jimmy Graham, forcing Seattle to settle for a FG.
- ►At Atlanta (Sept. 17): Started, but sustained a hamstring injury on the opening drive that would sideline him for the remainder of the evening... Was limited to just seven snaps.
- ▶Vs. Cincinnati (Sept. 24): Inactive (hip), the first game he had missed in his career due to injury, snapping a streak of 77 consecutive regular-season games played.
- ▶Vs. Chicago (Sept. 28): Inactive (hip).
- ►At Dallas (Oct. 8): Returned to the starting lineup, appearing on 51 plays...Led the defensive line with six tackles (three solo).
- ►At Minnesota (Oct. 15): Started and played 53 snaps, posting six tackles (two solo), a tackle for a loss and a team-high four QB hits... Brought down RB Jerick McKinnon for a 1-yard loss on a second-quarter run.
- ►Vs. New Orleans (Oct. 22): Started and appeared on 53 plays, recording three tackles (all solo), two QB pressures and a QB hit.
- ►Vs. Detroit (Nov. 6): Started and played 52 snaps, posting five tackles (two solo) and a QB hit...Helped limit the Lions to just 64 rushing yards on 33 carries (1.9 avg.), just the fourth time since the 1970 AFL-NFL merger that the Packers allowed 65 or fewer rushing yards on 30-plus attempts by an opponent.
- ►At Chicago (Nov. 12): Started and appeared on 42 plays, finishing with five tackles (all solo), two tackles for a loss, a sack, two QB pressures and two QB hits...On Chicago's opening play, drove back C Hroniss Grasu to get to RB Jordan Howard and bring him down in the backfield for a 1-yard loss...Early in the second quarter, fought off blocks from G Josh Sitton and Grasu to sack QB Mitchell Trubisky for a 6-yard loss...Helped limit the Bears to just 55 rushing yards on 17 carries (3.2 avg.).
- ►Vs. Baltimore (Nov. 19): Started and played 51 of 59 snaps, posting five tackles (one solo)...Part of a run defense that limited the Ravens to just 58 rushing yards on 26 carries (2.2 avg.).
- ►At Pittsburgh (Nov. 26): Started and played 53 of 74 snaps, tying his season high with nine tackles (eight solo)...Early in the fourth quarter,

fought off a block from G Ramon Foster to sack QB Ben Roethlisberger for a 10-yard loss.

- ▶Vs. Tampa Bay (Dec. 3): Started and played 58 snaps, posting eight tackles (three solo), a half-sack, a QB pressure and three QB hits...Early in the second quarter, fought off blocks from C Evan Smith and G Kevin Pamphile to get to QB Jameis Winston for a shared 8-yard sack with LB Clay Matthews to force a Tampa Bay punt.
- ►At Cleveland (Dec. 10): Started and played 53 snaps, tying for the team lead with seven tackles (four solo) and adding a tackle for a loss and a QB hit...Midway through the second quarter, drove back T Shon Coleman to get to RB Duke Johnson Jr. and bring him down for a 2-yard loss.
- ▶At Carolina (Dec. 17): Started and appeared on 46 plays, finishing with four tackles (one solo), including a tackle for a loss...With under five minutes remaining in the game, quickly got into the backfield to bring down QB Cam Newton for a 6-yard loss on a rushing play.
- ▶Vs. Minnesota (Dec. 23): Started and played 42 snaps.

#### 11 Trevor Davis, WR, 2nd Year, California

- Played in 11 games as a rookie in 2016, seeing time on offense and special teams. Had three catches for 24 yards (8.0 avg.) and a TD, nine punt returns for 115 yards (12.8 avg.), and three kickoff returns for 64 yards (21.3 avg.).
- Caught three passes for 24 yards (8.0 avg.) and a TD and posted a 55-yard punt return last season at Atlanta in Week 8, the longest punt return by a Packer since DB Micah Hyde's 55-yarder for a TD vs. Detroit on Dec. 28, 2014.
- **2017 SEASON:** Has played in all 15 games, serving as the primary returner for both kickoffs and punts...Has returned 22 punts for 243 yards (11.0 avg.) with 20 fair catches and 28 kickoffs for 671 yards (24.0 avg.)... Ranks No. 5 in the NFL in punt-return average and No. 7 in the NFL in kickoff-return average...Has added four tackles on special teams...Also has two receptions for 14 yards (7.0 avg.) and two carries for 13 yards (6.5 avg.)
- ▶Vs. Seattle (Sept. 10): Returned two punts for 0 yards with one fair catch and also saw limited action (six snaps) on offense.
- ►At Atlanta (Sept. 17): Posted a 9-yard catch and had three fair catches as the punt returner.
- ►Vs. Cincinnati (Sept. 24): Returned five punts for 70 yards (14.0 avg.), including a 33-yard return in the first quarter out to the Green Bay 40.
- ►Vs. Chicago (Sept. 28): Had a 5-yard punt return and two fair catches
- ►At Dallas (Oct. 8): Appeared on one play as the punt returner, but the punt was downed by the Cowboys.
- ►At Minnesota (Oct. 15): Had an 8-yard punt return and returned two kickoffs for 55 yards (27.5 avg.)...Posted a tackle on special teams, bringing down WR Stefon Coley at the Minnesota 16 for just a 19-yard kickoff return in the second guarter.
- ►Vs. New Orleans (Oct. 22): Returned two kickoffs for 52 yards (26.0 avg.).
- ▶Vs. Detroit (Nov. 6): Had a career-high seven kickoff returns for 140 yards (20.0 avg.), the most kickoff returns by a Packer since WR Jordy Nelson had seven vs. Detroit on Oct. 3, 2010...Added a 9-yard run, a 5-yard catch and a tackle on special teams.
- ►At Chicago (Nov. 12): Returned four punts for 42 yards (10.5 avg.) and added two kickoff returns for 51 yards (25.5 avg.), including a seasonlong 34-yarder out to the Chicago 46 on the opening kickoff of the second half
- ►Vs. Baltimore (Nov. 19): Posted a 9-yard punt return and returned two kickoffs for 48 yards (24.0 avg.).
- ► At Pittsburgh (Nov. 26): Returned three kickoffs for 59 yards (19.7 avg.) and registered a tackle on special teams.
- ▶Vs. Tampa Bay (Dec. 3): Posted a career-high (min. three returns) 30.3-yard average on four kickoff returns, the top mark by a Packer since WR Ty Montgomery's 35.3-yard average on three returns vs. Chicago on Sept. 13, 2015.
- ►At Cleveland (Dec. 10): Returned two punts for 63 yards (31.5 avg.), highlighted by a career-long 65-yard return late in the fourth quarter that set up the game-tying score...With the Packers trailing, 21-14, fielded

Britton Colquitt's punt at the Green Bay 10-yard line, initially taking it to the right before cutting it back to the left to avoid a host of defenders as he took it down the sideline for 65 yards to the Cleveland 25 with 2:37 remaining...Also returned three kickoffs for 75 yards (25.0 avg.) and added a tackle on special teams...Earned NFC Special Teams Player of the Week honors for his performance.

►At Carolina (Dec. 17): Had two punt returns for 15 yards (7.5 avg.). ►Vs. Minnesota (Dec. 23): Returned three punts for 29 yards (9.7 avg.) and three kickoffs for 70 yards (23.3 avg.)...Also played 16 snaps on offense.

#### 54 Dillon Day, C, 1st Year, Mississippi State

- Originally entered the NFL as an undrafted free agent with the Denver Broncos in May 2015.
- Spent the 2015-16 seasons and parts of this season on Denver's practice squad.
- **2017 SEASON:** Has been inactive for one game...Was signed by the Packers off of Denver's practice squad on Dec. 20...Was briefly on the active roster with Denver and Indianapolis and also spent part of the season on the Broncos' practice squad.
- ▶Vs. Minnesota (Dec. 23): Inactive (healthy scratch).

#### 91 Quinton Dial, DT, 5th Year, Alabama

- Played in 46 games with 32 starts over four seasons with the San Francisco 49ers (2013-16), recording 175 tackles (108 solo), 4.5 sacks and four passes defensed.
- After appearing mostly in a reserve role in his first two seasons in the league, started 26 of 29 games played in 2015-16.
- **2017 SEASON:** Has played in 12 games with two starts and has posted 31 tackles (16 solo), including a tackle for a loss, two QB pressures and a pass defensed.
- ▶Vs. Seattle (Sept. 10): Inactive (healthy scratch).
- ►At Atlanta (Sept. 17): Made his Green Bay debut, appearing on 33 snaps and posting three tackles (all solo) and a QB pressure...Saw increased time with DT Mike Daniels (hamstring) exiting the game on the first series...Early in the second quarter, shed a block from G Wes Schweitzer on his way to bringing down RB Tevin Coleman for a 2-yard loss.
- ▶Vs. Cincinnati (Sept. 24): Appeared on 18 plays on defense and posted three tackles (one solo)...Also saw 10 snaps on special teams.
- ►Vs. Chicago (Sept. 28): Made his first start in a Green Bay uniform, opening at DT in place of Daniels (hip), and played 33 snaps...Registered a season-high five tackles (four solo) and a pass defensed, getting a hand on a QB Mike Glennon pass early in the third quarter.
- ►At Dallas (Oct. 8): Played 27 snaps on defense and recorded an assisted tackle.
- ► At Minnesota (Oct. 15): Appeared on 21 plays on defense and posted three tackles (all assisted) and a QB pressure.
- ►Vs. New Orleans (Oct. 22): Played 31 snaps on defense and registered three tackles (two solo).
- ▶Vs. Detroit (Nov. 6): Inactive (chest).
- ►At Chicago (Nov. 12): Inactive (chest).
- ►Vs. Baltimore (Nov. 19): Played 24 snaps and recorded four tackles (two solo)...Part of a run defense that limited the Ravens to just 58 rushing yards on 26 carries (2.2 avg.).
- ►At Pittsburgh (Nov. 26): Started in place of an injured Kenny Clark (ankle), appearing on 34 snaps and posting four tackles (one solo).
- ►Vs. Tampa Bay (Dec. 3): Appeared on 26 plays and registered three tackles (one solo).
- ►At Cleveland (Dec. 10): Played eight snaps on defense and six on special teams.
- ►At Carolina (Dec. 17): Appeared on 17 plays on defense and nine on special teams...Recorded a solo tackle on defense.
- ►Vs. Minnesota (Dec. 23): Played 19 snaps on defense and four on special teams...Registered a solo tackle on defense.

#### 73 Jahri Evans, G, 12th Year, Bloomsburg

- Has been selected to six Pro Bowls (2009-14) and has been named first-team All-Pro by The Associated Press four times (2009-12) during his career. Is tied with Ravens G Marshal Yanda for the most Pro Bowl appearances by an NFL guard since '09.
- Has started all 182 games he has played in since entering the league in 2006.
- Helped the Saints finish in the top six in the league in total offense in all 11 of his seasons in New Orleans (2006-16), including six No. 1 rankings (2006, 2008-09, 2011, 2014, 2016).
- Has started all 16 contests in nine of his 11 seasons in the league, missing just seven career games due to injury.
- **2017 SEASON:** Has started all 14 games he has appeared in at RG... Has helped the offense rank No. 5 in red-zone scoring (61.0 percent), tied for No. 8 in rushing TDs (13) and tied for No. 4 in 10-play drives (30)... Part of an offense that has posted four 160-yard rushing games, tied for No. 7 in the NFL.
- ►Vs. Seattle (Sept. 10): Started at RG and played all 82 snaps, helping the offense rack up 26 first downs, the top mark by the Packers in a season opener since 2002 (29 vs. Atlanta), and a 39:13 time of possession, the best mark by Green Bay since Week 7 last season vs. Chicago (39:36)... Helped protect QB Aaron Rodgers as he threw for 311 yards and a TD on 28-of-42 passing.
- ►At Atlanta (Sept. 17): Started at RG and played all 76 snaps, helping to protect Rodgers as he threw for 343 yards and two TDs on 33-of-50 passing.
- ▶Vs. Cincinnati (Sept. 24): Started at RG and played all 70 snaps, helping to block for Rodgers as he posted his franchise-record fifth consecutive 300-yard passing game with 313 yards and three TDs with one INT on 28-of-42 passing for a 102.6 passer rating.
- ►Vs. Chicago (Sept. 28): Started at RG and played all 55 snaps, helping to block for Rodgers as he threw a season-high four TD passes on 18-of-26 passing for 179 yards.
- ▶At Dallas (Oct. 8): Started at RG and played all 60 snaps, helping the offense rack up a season-high 160 rushing yards on 25 carries (6.4 avg.), highlighted by a 125-yard effort from rookie RB Aaron Jones on 19 attempts (6.6 avg.)...It marked just the second time in the past 14 seasons (Week 15 at Chicago in 2016) that the Packers rushed for 160-plus yards on 25 or fewer carries...Also helped protect Rodgers as he threw three TD passes, his third straight game with three-plus TD passes.
- ►At Minnesota (Oct. 15): Started at RG and played all 66 snaps, one of only two offensive linemen to appear on every play (C Corey Linsley).
- ▶Vs. New Orleans (Oct. 22): Started at RG and played all 55 snaps, helping the offense register a season-high 181 rushing yards and a season-best two rushing TDs on 24 carries (7.5 avg.), highlighted by Jones' season-best 131 yards and a TD on 17 attempts (7.7 avg.).
- ►Vs. Detroit (Nov. 6): Started at RG and played all 59 snaps, helping to protect QB Brett Hundley as he completed 26 of 38 passes for 245 yards. ►At Chicago (Nov. 12): Started at RG and played all 66 snaps, helping the offense rush for 160 yards on 37 carries (4.3 avg.), the most rushing yards allowed by the Bears on the season...Blocked for Hundley as he completed 18 of 25 passes for 212 yards and a TD for a 110.8 passer rating.
- ▶Vs. Baltimore (Nov. 19): Started at RG and played all 67 snaps.
- ► At Pittsburgh (Nov. 26): Startd at RG and played all 55 snaps, helping to protect Hundley as he posted a career-high 134.3 passer rating by connecting on 17 of 26 passes for 245 yards and three TDs with no INTs.
- ▶Vs. Tampa Bay (Dec. 3): Started at RG and played all 55 snaps, helping the offense register a season-high 199 rushing yards and two TDs on 29 carries (6.9 avg.)...Blocked for rookie RB Jamaal Williams, who registered a career-high 113 yards and a TD on the ground on 21 attempts (5.4 avg.)...Also helped Hundley rush for a career-high 66 yards, the first time in franchise history (since 1933) that the Packers had a 100-yard rusher and a QB rush for 65-plus yards in the same game...Helped clear holes for the Packers to rush for 128 yards on 16 attempts (8.0 avg.) on first down.
- ►At Cleveland (Dec. 10): Started at RG and played all 76 snaps, helping protect Hundley as he was only sacked once on the afternoon and completed a career-high 35 of 46 passes (76.1 percent) for 265 yards and three TDs with no INTs for a 111.2 rating...Part of an offense that converted 8 of

- 10 third downs in the second half/overtime.
- ▶At Carolina (Dec. 17): Started at RG and played all 70 snaps, helping to block for Rodgers as he threw for 290 yards and three TDs with three INTs on 26-of-45 passing...Helped the Packers rush for 120 yards on 19 attempts (6.3 avg.), the team's first game with 120-plus rushing yards on fewer than 20 attempts since Oct. 18, 2015, vs. San Diego (17-133).
- ▶Vs. Minnesota (Dec. 23): Inactive (knee).

#### 25 Marwin Evans, S, 2nd Year, Utah State

- One of five rookie free agents to make Green Bay's Week 1 roster in 2016.
- Joined S Kentrell Brice as the only 2016 rookie free agents to play in all 16 regular-season games and three postseason contests for the Packers.
- Saw time primarily on special teams as a rookie and was tied for No. 2 on the team with nine tackles during the regular season.
- **2017 SEASON:** Has played in all 15 games with one start, seeing time on defense and special teams...Has posted 14 tackles on defense (13 solo) and leads the team with 12 tackles on special teams.
- ►Vs. Seattle (Sept. 10): Played 19 snaps on special teams and recorded a tackle.
- ►At Atlanta (Sept. 17): Appeared on 19 plays on special teams, posting a tackle.
- ►Vs. Cincinnati (Sept. 24): Started his first career game, opening at SS with S Morgan Burnett starting as the slot corner...Registered a careerhigh five tackles (all solo) on defense and added a tackle on special teams.
- ►Vs. Chicago (Sept. 28): Appeared on eight plays on defense and 18 on special teams...Posted a tackle on special teams for the fourth straight game.
- ►At Dallas (Oct. 8): Played 17 snaps on special teams and three on defense.
- ►At Minnesota (Oct. 15): Appeared on 15 plays on defense and 19 on special teams...Registered a solo tackle on defense.
- ►Vs. New Orleans (Oct. 22): Played 13 snaps on defense and 16 on special teams...Posted two tackles (one solo) on defense and added a tackle on special teams.
- ►Vs. Detroit (Nov. 6): Appeared on 10 plays on defense and registered two tackles (both solo)...Added a tackle on special teams.
- ►At Chicago (Nov. 12): Played 21 snaps on defense and 23 on special teams...Early in the second quarter, forced a fumble by RB Benny Cunningham at the Green Bay 2-yard line that went out of bounds in the end zone to give the Packers the ball at their own 20...Added a solo tackle and a pass defensed and led the team with a career-high three tackles on special teams.
- ►Vs. Baltimore (Nov. 19): Appeared on 15 plays on defense and 23 on special teams...Registered two tackles on defense (both solo) and a tackle on special teams.
- ►At Pittsburgh (Nov. 26): Played 23 snaps on special teams and one on defense.
- ►Vs. Tampa Bay (Dec. 3): Appeared on 23 plays on special teams, tied for the most on the team.
- ►At Cleveland (Dec. 10): Played 21 snaps on special teams and registered a tackle.
- ▶At Carolina (Dec. 17): Played 22 snaps on special teams and four on defense...With the Packers trailing, 31-24, with less than three minutes remaining in the game, recovered K Mason Crosby's onside kick at the Green Bay 48 to give the Packers the ball back...Added a solo tackle on defense.
- ►Vs. Minnesota (Dec. 23): Appeared on 23 plays on special teams and three on defense...Recorded a tackle on special teams.

#### 51 Kyler Fackrell, LB, 2nd Year, Utah State

- Played in 13 games as a rookie, seeing time on defense and special teams. Was tied for No. 2 on the team with nine tackles on special teams.
- Recorded nine tackles (all solo), two sacks, a forced fumble, six QB pressures, a QB hit and a pass defensed in the 2016 regular season.
- Posted sacks in back-to-back games in 2016, vs. Detroit and vs. the N.Y. Giants.
- **2017 SEASON:** Has played in all 15 games with two starts, seeing time on defense and special teams...Has posted 30 tackles (21 solo), five

tackles for a loss, three sacks, a fumble recovery, eight QB hits and 15 QB pressures (No. 2 on the team)...Has added three tackles on special teams. 

Vs. Seattle (Sept. 10): Played 12 snaps on defense and 21 on special teams...Registered a QB pressure, a QB hit and the first fumble recovery of his career...On third down on Seattle's opening series of the second half, fought off a block from G Mark Glowinski to recover a QB Russell Wilson fumble after DT Mike Daniels stripped Wilson on the sack...The recovery at the Seattle 6 set up RB Ty Montgomery's TD run on the next play, giving

►At Atlanta (Sept. 17): Played a team-high 28 snaps on special teams and 19 on defense...Registered an assisted tackle, a QB hit and a pressure. ►Vs. Cincinnati (Sept. 24): Appeared on 41 plays on defense and posted two assisted tackles, a team-high five QB pressures and two QB hits...Also played a team-high 29 snaps on special teams.

the Packers a 7-3 lead they would never relinguish.

►Vs. Chicago (Sept. 28): Played 24 snaps on defense and registered a solo tackle.

►At Dallas (Oct. 8): Appeared on 25 plays on defense and 22 on special teams...Posted a QB pressure.

►At Minnesota (Oct. 15): Played 31 snaps on defense and a team-high 24 on special teams...Early in the fourth quarter, fought off a block from T Mike Remmers to tackle RB Jerick McKinnon for a 2-yard loss...Added a QB pressure.

▶Vs. New Orleans (Oct. 22): Posted three tackles (two solo) on 26 snaps of action on defense...Also appeared on a team-high 21 plays on special teams.

▶Vs. Detroit (Nov. 6): Played 27 snaps on defense and a team-high 18 on special teams...Registered two tackles (both solo), a QB pressure and a QB hit...Late in the fourth quarter, deflected a QB Matthew Stafford pass at the line, one that was caught by T Brian Mihalik before he was brought down by LB Chris Odom for a 4-yard loss.

►At Chicago (Nov. 12): Appeared on 18 plays on defense and 20 on special teams...Registered two tackles (one solo) and a QB pressure on defense and a season-high two tackles on special teams.

▶Vs. Baltimore (Nov. 19): Played 34 snaps on defense and 23 on special teams...Recorded a career-high seven tackles (five solo) on defense, including a sack and two additional tackles for a loss...Early in the second quarter, stopped RB Danny Woodhead for just a 1-yard gain on a screen pass on third-and-16 to force a Baltimore punt...Later in the second quarter, beat RT Austin Howard with an inside move and sacked QB Joe Flacco for an 8-yard loss...Brought down RB Alex Collins for a 3-yard loss on a fourth-quarter run.

►At Pittsburgh (Nov. 26): Made his first career start, opening up at ROLB in place of an injured Clay Matthews (groin), and registered two tackles (both solo) and three QB pressures...Early in the second quarter, tackled QB Ben Roethlisberger for just a 3-yard gain on a scramble up the middle on third-and-5 to force a Pittsburgh punt.

►Vs. Tampa Bay (Dec. 3): Played 31 snaps on defense and recorded three tackles (two solo), a QB pressure and two QB hits...Also appeared on 23 plays on special teams, tied for the most on the team.

▶At Cleveland (Dec. 10): Appeared on 30 plays on defense and 20 on special teams...Late in the first quarter, fought off a block from G Joel Bitonio to bring down QB DeShone Kizer for a zero-yard sack on third down as the Packers forced a Cleveland punt...Finished with three tackles (two solo) on defense and a tackle on special teams.

►At Carolina (Dec. 17): Played 22 snaps on defense and 22 on special teams.

►Vs. Minnesota (Dec. 23): Started at ROLB in place of an injured Matthews (hamstring), appearing on 39 plays and posting three tackles (all solo) and a sack...On a third-and-1 in the second quarter, chased down QB Case Keenum as he rolled to his left, wrapping him up for a 4-yard sack to force a Minnesota punt...Also fielded a kickoff and returned it 11 yards.

#### 93 Reggie Gilbert, LB, 1st Year, Arizona

- Originally signed by the Packers as an undrafted free agent in May 2016.
- Was on Green Bay's practice squad for the entire 2016 season and the first 15 weeks this season.
- Started 47 of 57 games played at Arizona and registered 143 tackles (89 solo), 27 tackles for a loss, 14 sacks, three forced fumbles and two fumble

recoveries.

**2017 SEASON:** Has played in one game and has registered two QB hits...Was signed to the active roster from the practice squad on Dec. 22... Was on Green Bay's practice squad for the first 15 weeks of the season.

▶Vs. Minnesota (Dec. 23): Made his NFL debut, appearing on 46 plays and recording two QB hits...Midway through the fourth quarter, shed a block from TE David Morgan and then hit QB Case Keenum as he released the ball on third down, forcing an overthrow to WR Stefon Diggs and a Vikings punt.

#### 61 Brett Goode, LS, 10th Year, Arkansas

• Has appeared in 151 regular-season games and 14 playoff contests since joining the club in 2008, having recorded 12 coverage tackles and a fumble recovery in his nine seasons, including a career-best five tackles in 2010.

• Has snapped for all seven of the longest field goals in franchise history (all by K Mason Crosby).

**2017 SEASON:** Has played in nine games, handling snapping duties for all punts and placements in Weeks 1-3 and Weeks 11-16...Was placed on injured reserve (hamstring) on Sept. 25 and then was released by the Packers from IR the next day...Re-signed with the team on Nov. 14.

▶Vs. Seattle (Sept. 10): Snapped for Crosby's one FG and two extra points and P Justin Vogel's five punts.

►At Atlanta (Sept. 17): Snapped for Crosby's one FG and two extra points and Vogel's three punts.

►Vs. Cincinnati (Sept. 24): Snapped for Crosby's two field goals, including his 27-yard game-winning kick in OT, and Vogel's five punts (44.2-yard net average).

▶Vs. Baltimore (Nov. 19): Snapped for Vogel's five punts.

► At Pittsburgh (Nov. 26): Handled snapping duties for all punts and placements.

►Vs. Tampa Bay (Dec. 3): Snapped for Crosby's two field goals and two extra points and Vogel's four punts.

►At Cleveland (Dec. 10): Snapped for Crosby's three extra points and Vogel's four punts.

▶At Carolina (Dec. 17): Snapped for all punts and placements.

▶Vs. Minnesota (Dec. 23): Snapped for Vogel's six punts.

#### 39 Demetri Goodson, CB, 4th Year, Baylor

• Saw action in six games with a career-high three starts in 2016, posting a career-best 14 tackles (11 solo) and two passes defensed. Missed the final five regular-season games and all three postseason contests after being placed on injured reserve on Dec. 3 (knee).

 Registered nine tackles on special teams in 2015, tied for No. 4 on the team.

 Played basketball for three seasons at Gonzaga (2008-11) before transferring to play football at Baylor, where he earned honorable mention All-Big 12 recognition as a senior in 2013.

**2017 SEASON:** Was activated from reserve/physically unable to perform (knee) on Dec. 6, but was placed on injured reserve (hamstring) on Dec. 22...Was on reserve/PUP for the first 12 games of the season.

►At Cleveland (Dec. 10): Inactive (hamstring).

►At Carolina (Dec. 17): Inactive (hamstring).

#### 28 Josh Hawkins, CB, 2nd Year, East Carolina

- Was one of four 2016 undrafted free agents to play 10-plus games for the Packers as rookies.
- Saw action in 11 games in 2016, posting a pass defensed on defense and four tackles on special teams.
- Appeared in all three postseason games and recorded a tackle on special teams.

**2017 SEASON:** Has played in 14 games with three starts, seeing action on defense and special teams...Has registered 41 tackles (30 solo), a forced fumble and seven passes defensed.

▶Vs. Seattle (Sept. 10): Inactive (healthy scratch).

►At Atlanta (Sept. 17): Appeared on four plays on special teams and one on defense.

►Vs. Cincinnati (Sept. 24): Played nine snaps on defense and 13 on special teams.

- ▶Vs. Chicago (Sept. 28): Appeared on a career-high 40 plays on defense, recording seven tackles (five solo) and a career-best three passes defensed...Broke up two passes on Chicago's opening drive of the second half, the first one a short pass from QB Mike Glennon to WR Markus Wheaton and the second a pass down the seam to WR Deonte Thompson on third down that forced the Bears to settle for a FG attempt that missed wide right by K Connor Barth...His third PD of the night came midway through the fourth quarter when he made a leaping breakup of a pass from Glennon intended for Thompson in the end zone.
- ►At Dallas (Oct. 8): Played 25 snaps on defense and nine on special teams...Got in front of WR Dez Bryant in the third quarter to break up a pass from QB Dak Prescott...Added two solo tackles.
- ►At Minnesota (Oct. 15): Made his first NFL start, opening the game at RCB with starting CBs Davon House (quadricep) and Kevin King (concussion) both sidelined...Led the secondary with a career-high nine tackles (eight solo) and added his first career forced fumble...Forced a fumble by WR Adam Thielen early in the third quarter after a short catch, a fumble that went out of bounds at the Minnesota 35.
- ►Vs. New Orleans (Oct. 22): Appeared on 17 plays on defense and three on special teams.
- ►Vs. Detroit (Nov. 6): Played two snaps on defense and one on special teams...Posted a solo tackle on defense.
- ►At Chicago (Nov. 12): Appeared on four plays on defense and eight on special teams.
- ▶Vs. Baltimore (Nov. 19): Played 28 snaps on defense and 13 on special teams.
- ► At Pittsburgh (Nov. 26): Appeared on 36 plays on defense, recording four tackles (three solo), and 11 plays on special teams.
- ▶Vs. Tampa Bay (Dec. 3): Played 14 snaps on defense and 10 on special teams...Led the team with two passes defensed and added three tackles (all solo)...Early in the second quarter, broke up a QB Jameis Winston pass intended for WR Mike Evans, nearly intercepting the third-down pass to force a Tampa Bay punt...Early in the fourth quarter, got a hand in to break up Winston's pass intended for WR Chris Godwin in the end zone on second-and-goal from the 3.
- ►At Cleveland (Dec. 10): Appeared on 11 plays on defense and seven on special teams...Registered two solo tackles on defense.
- ►At Carolina (Dec. 17): Started at RCB and played 59 snaps, posting eight tackles (four solo) and a pass defensed.
- ►Vs. Minnesota (Dec. 23): Started at LCB with Damarious Randall (knee) sidelined, appearing on 53 snaps and recording five tackles (two solo).

### 31 Davon House, CB, 7th Year, New Mexico State

- Spent the 2015-16 seasons with the Jacksonville Jaguars, starting 19 of 32 games played. In his first season in Jacksonville, set a franchise single-season record with 23 passes defensed, ranking No. 3 in the NFL.
- In 2015, set career highs in starts (15), tackles (60), solo tackles (49), passes defensed (23) and interceptions (four).
- Despite missing three regular-season games with a shoulder injury in 2014, his 11 passes defensed tied for No. 4 on the Packers.
- After seeing action in two games as a rookie (2011), appeared in 25 games for Green Bay between 2012-13, starting five games in each season.
   2017 SEASON: Has started all 11 games he has appeared in (eight at LCB, three at RCB) and has registered 48 tackles (41 solo), three tackles for a loss, a sack, an interception and eight passes defensed.
- ▶Vs. Seattle (Sept. 10): Started at LCB and played all 49 snaps, finishing with two tackles (one solo) and a tackle for a loss...On Seattle's first possession, fought off a block from TE Jimmy Graham to come up and tackle WR Doug Baldwin for a 3-yard loss on a lateral...Helped limit QB Russell Wilson to a 69.7 passer rating as he completed just 14 of 27 passes for 158 yards with no TDs.
- ▶ At Atlanta (Sept. 17): Started at LCB and played 49 of 58 snaps, departing the game in the fourth quarter due to a quadricep injury...Posted three tackles (all solo).
- ▶Vs. Cincinnati (Sept. 24): Inactive (quadricep).
- ▶Vs. Chicago (Sept. 28): Inactive (quadricep).
- ▶At Dallas (Oct. 8): Started at LCB and appeared on 58 of 74 plays,

finishing with four tackles (two solo) and a pass defensed.

- ►At Minnesota (Oct. 15): Inactive (quadricep).
- ▶Vs. New Orleans (Oct. 22): Started at LCB, appearing on 67 of 76 plays, and posted eight tackles (seven solo), an interception and a season-best two passes defensed...Late in the first quarter, covered WR Michael Thomas down the sideline and picked off QB Drew Brees' pass intended for Thomas at the Green Bay 6...Early in the fourth quarter, got his right hand in to break up a Brees pass intended for WR Tommylee Lewis on third down to force the Saints to settle for a field goal.
- ▶Vs. Detroit (Nov. 6): Started at LCB and played all 68 snaps, one of four Green Bay players on defense to do so...Finished with a career-high nine tackles (all solo), including two tackles for a loss...Late in the fourth quarter, came up to bring down RB Dwayne Washington for a 6-yard loss on a toss to the right.
- ►At Chicago (Nov. 12): Started at RCB and played all 60 snaps, matching his career high with a team-high nine tackles (eight solo)...Posted his first sack since 2013 when he came through untouched on a blitz early in the third quarter to sack QB Mitchell Trubisky for an 8-yard loss on third down and force a Chicago punt...Added a pass defensed.
- ►Vs. Baltimore (Nov. 19): Started at LCB and played 58 of 59 snaps, recording three tackles (two solo).
- ►At Pittsburgh (Nov. 26): Started at LCB and played 68 of 74 snaps, finishing with two tackles (both solo) and two passes defensed...On Pittsburgh's opening drive, broke up a pass from QB Ben Roethlisberger intended for WR Justin Hunter.
- ►Vs. Tampa Bay (Dec. 3): Started at LCB and appeared on 74 of 76 plays, recording five tackles (four solo) and a pass defensed...On the Buccaneers' opening series, broke up a pass over the middle intended for WR Mike Evans...Part of a secondary that limited Evans and WR DeSean Jackson to a combined four receptions for 57 yards.
- ►At Cleveland (Dec. 10): Started at RCB and played 30 snaps, posting two tackles (both solo)...Left the game early in the fourth quarter due to a back injury and did not return.
- ►At Carolina (Dec. 17): Inactive (shoulder).
- ▶Vs. Minnesota (Dec. 23): Started at RCB and played 49 snaps, recording a solo tackle and a pass defensed...Midway through the first quarter, broke up a pass down the sideline intended for WR Adam Thielen on third down, forcing the Vikings to settle for a field goal.

### 7 Brett Hundley, QB, 3rd Year, UCLA

- Played in four regular-season games last season, completing 2 of 10 passes for 17 yards, and served as the No. 2 QB for the other 12 contests.
   Also saw action in one playoff game.
- Served as the No. 3 QB behind Aaron Rodgers and Scott Tolzien as a rookie in 2015 and was inactive for all 16 regular-season games and both playoff contests.
- Ranked No. 2 in the NFL with 630 passing yards in the 2015 preseason, completing 45 of 65 passes (69.2 percent) for seven TDs with one INT for a 129.6 passer rating (No. 3 in the NFL).
- **2017 SEASON:** Has appeared in 10 games with eight starts and has completed 178 of 292 passes (61.0 percent) for 1,664 yards and eight TDs with 10 INTs for a 71.5 passer rating...Has rushed for 255 yards and two TDs on 33 carries (7.7 avg.), with 12 of the runs going for 10-plus yards and 20 of them (60.6 percent) picking up first downs...Among QBs with 25-plus rushing attempts, ranks No. 2 in the league in yards per carry.
- ►Vs. Chicago (Sept. 28): Saw his first action of the season, taking over for QB Aaron Rodgers with just over six minutes remaining and the Packers holding a 35-14 lead...Played three snaps and completed one pass to TE Lance Kendricks for no gain.
- ▶At Minnesota (Oct. 15): Saw the most significant action of his career to that point, coming in for an injured Rodgers (collarbone) on Green Bay's second series...Took 58 of 66 snaps, throwing for 157 yards and a TD with three INTs on 18-of-33 passing (54.5 percent)...Threw his first career TD pass, finding WR Davante Adams for a 14-yard TD on third down early in the second quarter...Stepped up in the pocket to avoid pressure and found a wide-open Adams near the Minnesota 5 before he took it in for the score...Late in the first half, connected with WR Jordy Nelson on a backshoulder throw for 26 yards on third-and-6 to the Minnesota 8, setting up a

Mason Crosby FG...Late in the fourth quarter, avoided pressure as he rolled to his left, finding Adams down the sideline for a 19-yard gain.

▶Vs. New Orleans (Oct. 22): Made his first NFL start, taking over for an injured Rodgers, and completed 12 of 25 passes (48.0 percent) for 87 yards with an INT for a 39.9 rating...Rushed for 44 yards and a TD on three carries (14.7 avg)...Midway through the second quarter, scrambled down the left sideline for a 14-yard TD, the first TD run of his career, breaking a tackle attempt by CB Ken Crawley near the pylon...Later in the second quarter, eluded pressure and took off for a 22-yard run down the middle of the field...Posted the highest rushing average by a Green Bay quarterback (min. three att.) since Bart Starr rushed for 48 yards on three carries (16.0 avg.) at Chicago on Oct. 31, 1965.

▶Vs. Detroit (Nov. 6): Started for the second straight game and threw for 245 yards on 26-of-38 passing (68.4 percent) for an 86.0 rating, all career highs...Completed passes to 10 different receivers on the evening and threw for a career-best 13 first downs...Posted a career-long 46-yard completion early in the fourth quarter, finding WR Randall Cobb over the middle as he took it down the sideline to the Detroit 21...The pass helped set up Hundley's 1-yard TD run four plays later as he became the first QB in team history to register a rushing TD in both of his first two career starts with the Packers...Finished with 22 yards rushing on four attempts (5.5 avg.).

▶At Chicago (Nov. 12): Posted a career-high 110.8 passer rating as he completed 18 of 25 passes (72.0 percent) for 212 yards and a TD with no INTs...Averaged 8.48 yards per attempt, the best mark of his career (min. 15 att.)...Completed passes to nine different receivers...Registered a perfect 158.3 rating in the fourth quarter as he connected on five of six passes for 89 yards and a TD...On Green Bay's opening drive of the game, found Cobb on a slant for a 38-yard pickup to the Chicago 49...With Green Bay leading 16-13 midway through the fourth quarter, led the offense on an eight-play, 75-yard drive that was capped off with his 19-yard TD pass to Adams...Two plays before the TD pass, scrambled to his left for a 17-yard gain to the Chicago 20 on third-and-2...On the score to Adams, rolled to his right and then found Adams on a back-shoulder throw in the front of the end zone near the pylon for the TD...After Chicago kicked a FG to make it a one-score game, connected with Adams again, this time on a third-and-10 on a perfectly thrown deep pass down the sideline that Adams hauled in with one hand for a 42-yard gain to the Chicago 23 with just over two minutes remaining in the game.

►Vs. Baltimore (Nov. 19): Threw for 239 yards on 21-of-36 passing (58.3 percent) with three INTs for a 43.6 rating...Rushed for 19 yards on three carries (6.3 avg.).

▶At Pittsburgh (Nov. 26): Registered a career-high 134.3 passer rating, connecting on 17 of 26 passes (65.4 percent) for 245 yards and a career-best three TDs with no INTs...Threw TD passes of 39, 54 and 55 yards to become the first QB in the league to have three TD passes of 35-plus yards in a game this season... Became the first Packer to accomplish that feat since Rodgers did so vs. Chicago on Nov. 9, 2014, and became the first Green Bay QB to have two TD passes of 50-plus yards since Rodgers in that same Chicago game...Posted a career-best four completions of 25-plus yards...Registered a perfect 158.3 passer rating on third down, completing 6 of 7 passes for 120 yards and two TDs... Threw TD passes on the first two drives, finding a wide-open Cobb down the left sideline for a 39-yard TD on the first series and then connecting with RB Jamaal Williams on a screen pass for a 54-yard TD late in the first quarter...Connected with Adams for his third TD pass of the evening on the opening drive of the second half with a 55-yard scoring strike down the right sideline.

▶Vs. Tampa Bay (Dec. 3): Posted a career-high 66 rushing yards on seven attempts (9.4 avg.), the most by a Green Bay QB since Don Majkowski rushed for 88 yards on eight carries at Detroit on Sept. 30, 1990...Completed 13 of 22 passes for 84 yards with one INT for a 48.3 passer rating...Picked up 14 yards on a read-option run on Green Bay's game-tying drive late in the fourth quarter and posted an 18-yard run in overtime to the Tampa Bay 41 on the game-winning drive...Became just the fifth NFL QB this season to rush for 65-plus yards in a game (Cam Newton, Russell Wilson, Alex Smith, DeShaun Watson).

▶At Cleveland (Dec. 10): Threw for a career-high 265 yards and

matched his career high with three TD passes on 35-of-46 passing for a 111.2 passer rating...Became just the second QB in team history (Rodgers, twice) to register a 110-plus passer rating in three-plus consecutive road starts...His 76.1 completion percentage was a career high and was the best single-game mark in team history among QBs with 35-plus completions...His 35 completions are tied for the third most in a game in franchise annals...Completed 27 of 33 passes (81.8 percent) for 185 yards and two TDs for a 110.2 rating in the second half/OT...On Green Bay's opening series of the game, rolled out to his right to avoid pressure from LB Christian Kirksey and found a wide-open Williams down the sideline for a 30-yard TD...With 17 seconds remaining and the Packers trailing, 21-14. found Adams on a back-shoulder throw for a 1-yard TD to tie the game and send it into overtime...Connected with Adams again on Green Bay's first possession in OT, finding him over the middle before Adams spun away from Cleveland defenders to take it in for a game-winning 25-yard TD...Helped the Packers post back-to-back wins in overtime for the first time in team history...Added 31 rushing yards on seven carries (4.4 avg.), highlighted by a 19-yard run early in the third quarter on a third-and-5.

►At Carolina (Dec. 17): Served as the No. 2 QB with Rodgers back in the lineup, but did not see any action.

►Vs. Minnesota (Dec. 23): Returned to the starting lineup with Rodgers being placed on injured reserve (collarbone)...Completed 17 of 40 passes for 130 yards with two INTs for a 30.2 rating...Rushed for 48 yards on five carries (9.6 avg.), including a career-long 24-yard run up the middle in the second quarter...Also had a 22-yard pickup on a scramble to his right in the third quarter.

### 83 Jeff Janis, WR, 4th Year, Saginaw Valley State

- Played in all 16 games for the second straight season in 2016 and was one of only two players on the team (FB Aaron Ripkowski) to register both a rushing TD and a receiving TD.
- Posted a career-high 11 receptions for a career-best 93 yards (8.5 avg.) and a TD in '16.
- Recorded 20 tackles on special teams over the past two seasons, including a career-high 15 stops in 2015.
- Has registered a 26.3-yard average on 20 career kickoff returns, the fifthbest mark by a Packer with 20-plus returns.

**2017 SEASON:** Has played in all 15 games, seeing time primarily on special teams...Has a 12-yard catch and has returned three kickoffs for 43 yards (14.3 avg.)...Has posted six tackles on special teams (tied for No. 3 on the team).

►Vs. Seattle (Sept. 10): Played 19 snaps on special teams and three on offense...Served as the kickoff returner, but did not have any returns... Posted a tackle on special teams.

►At Atlanta (Sept. 17): Appeared on 19 plays on special teams and one on offense.

▶Vs. Cincinnati (Sept. 24): Posted a tackle on special teams.

▶Vs. Chicago (Sept. 28): Served as the kickoff returner and played one snap on offense.

►At Dallas (Oct. 8): Posted his first kickoff return of the season, a 17-yarder in the fourth quarter...Early in the fourth quarter, tackled WR Ryan Switzer for a 1-yard loss at the Dallas 12 on Justin Vogel's 59-yard punt.

▶At Minnesota (Oct. 15): Had one kickoff return for 11 yards.

►Vs. New Orleans (Oct. 22): Appeared on 10 plays on special teams and recorded a tackle.

▶Vs. Detroit (Nov. 6): Played five snaps on special teams.

►At Chicago (Nov. 12): Appeared on one play on offense and 15 on special teams.

►Vs. Baltimore (Nov. 19): Played nine snaps on special teams.

▶At Pittsburgh (Nov. 26): Appeared on 13 plays on special teams.

►Vs. Tampa Bay (Dec. 3): Played 14 snaps on special teams and registered a tackle...Also played one snap on offense.

▶At Cleveland (Dec. 10): Appeared on 14 plays on special teams.

►At Carolina (Dec. 17): Played 18 snaps on special teams and registered a tackle.

►Vs. Minnesota (Dec. 23): Appeared on 12 plays on offense and 19 on special teams...Posted a 12-yard reception and had a 15-yard kickoff return.

### 74 Ulrick John, T, 4th Year, Georgia State

- Started three games at RT for the Arizona Cardinals in 2016 before suffering a season-ending shoulder injury. Was on Arizona's practice squad for the first three games this season before signing with Green Bay.
- Entered the league as a seventh-round draft choice (232nd overall) with the Indianapolis Colts in 2014. Was on injured reserve with the Colts as a rookie in 2014 and spent time on their practice squad in 2015 before signing with Miami in November, appearing in two games for the Dolphins that season.

**2017 SEASON:** Has played in four games...Dressed, but did not play, in four others and was inactive for three contests...Was signed to Green Bay's 53-man roster from Arizona's practice squad on Sept. 26.

- ▶Vs. Chicago (Sept. 28): Dressed, but did not play.
- ▶At Dallas (Oct. 8): Dressed, but did not see any action.
- ►At Minnesota (Oct. 15): Played the final 32 snaps of the game at RT, taking over for an injured Bryan Bulaga (concussion) after Justin McCray moved over to LT for an injured David Bakhtiari (hamstring) in the fourth quarter.
- ▶Vs. New Orleans (Oct. 22): Dressed, but did not play.
- ▶Vs. Detroit (Nov. 6): Inactive (healthy scratch).
- ▶At Chicago (Nov. 12): Played six snaps on special teams.
- ▶Vs. Baltimore (Nov. 19): Dressed, but did not play.
- ►At Pittsburgh (Nov. 26): Appeared on three plays on offense as an extra lineman and played five snaps on special teams.
- ►Vs. Tampa Bay (Dec. 3): Played two snaps on offense as an extra lineman and also appeared on two plays on special teams.
- ►At Cleveland (Dec. 10): Inactive (healthy scratch).
- ►At Carolina (Dec. 17): Inactive (healthy scratch).
- ▶Vs. Minnesota (Dec. 23): Dressed, but did not see any action.

### 33 Aaron Jones, RB, Rookie, Texas-El Paso

- Finished his career at UTEP ranked No. 1 in rushing yards (4,114) and 100-yard rushing games (17), No. 2 in rushing touchdowns (33) and all-purpose yards (4,760), and No. 3 in rushing attempts (658) and points (240).
- Ranked No. 4 in the country with 1,773 rushing yards in 2016, a total that also set the single-season school record at Texas-El Paso, and ranked No. 3 in the nation in rushing yards per game (147.8).
- Averaged 7.7 yards on 229 carries last season, the best mark in the country among players with 150-plus rushing attempts in 2016.
- **2017 SEASON:** Has played in 12 games with four starts...Has posted 448 rushing yards and four TDs on 81 carries (5.5 avg.)...Among RBs with 75-plus rushing attempts, ranks No. 2 in the NFL in rushing average behind only Saints RB Alvin Kamara (6.6 avg.)...Has registered two 125-yard rushing games, tied for the most in franchise history by a Green Bay rookie (John Brockington, 1971; Eddie Lacy, 2013)...Is tied for No. 3 in the NFL this season in 125-yard rushing games...Has added nine receptions for 22 vards (2.4 avg.) and a tackle on special teams.
- ▶Vs. Seattle (Sept. 10): Inactive (healthy scratch).
- ►At Atlanta (Sept. 17): Made his NFL debut, appearing on eight plays on special teams.
- ▶Vs. Cincinnati (Sept. 24): Played 12 snaps on special teams.
- ▶Vs. Chicago (Sept. 28): Saw the most significant action of his career with injuries to RBs Ty Montgomery and Jamaal Williams, appearing on 30 plays and rushing for 49 yards and a TD on 13 carries (3.8 avg.)... Following a 58-yard completion from QB Aaron Rodgers to WR Jordy Nelson in the second quarter, took a handoff from Rodgers and scored on a 2-yard run up the middle, his first touchdown in the NFL...Also posted a tackle on special teams.
- ▶At Dallas (Oct. 8): With Montgomery (ribs) sidelined, made his first NFL start and rushed for 125 yards and a TD on 19 carries (6.6 avg.)... Became the first Green Bay rookie to record a 100-yard rushing game in his first career start since Samkon Gado (103 yards at Atlanta, Nov. 13, 2005)...Posted a career-high five carries of 10-plus yards and rushed for a career-best seven first downs...Late in the first half, made a diving reception near the sideline for a 9-yard gain to the Dallas 7 before taking it up the middle on the next play for a 7-yard TD run, his second straight game with a TD...Midway through the third quarter, had a career-long 22-yard

- run, first going left before cutting it back to the right as he took it down the middle of the field...On the Packers' game-winning drive, had a key 15-yard run to the Dallas 32, getting out of bounds to stop the clock with 39 seconds remaining.
- ►At Minnesota (Oct. 15): Led the team with 41 rushing yards on 13 attempts (3.2 avg.) in 43 snaps of action...Added a 1-yard reception.
- ▶Vs. New Orleans (Oct. 22): Started for the second time on the season and led the team with a career-high 131 rushing yards and a TD on 17 carries (7.7 avg.), his second 100-yard rushing effort in three games...His 17 carries were the fewest by a Green Bay rookie with 125-plus rushing yards in a game...Posted the longest run by a Packer this season with his 46-yard TD run on the opening drive of the game, the longest rushing TD for Green Bay since RB James Starks' 65-yard TD run vs. San Diego on Oct. 18, 2015...Racked up 70 rushing yards on four attempts (17.5 avg.) on Green Bay's first series, going up the middle untouched on the 46-yard score...Late in the third quarter, bounced a run out to the right and took it down the sideline for a 22-yard pickup.
- ►Vs. Detroit (Nov. 6): Started and played 20 snaps, finishing with 12 yards rushing on five attempts (2.4 avg.) and two receptions for -1 yards. ►At Chicago (Nov. 12): Started for the third straight game, but was limited to just three carries for 12 yards (4.0 avg.) before sustaining a knee injury on the opening drive that would sideline him for the remainder of the game.
- ►Vs. Baltimore (Nov. 19): Inactive (knee).
- ►At Pittsburgh (Nov. 26): Inactive (knee).
- ▶Vs. Tampa Bay (Dec. 3): Made his return after missing two games due to a knee injury and posted a game-winning 20-yard TD run on the eighth offensive play of overtime, his lone carry of the game...Took the handoff from QB Brett Hundley and initially ran up the middle before bouncing it out to the left and outrunning a host of Tampa Bay defenders for the TD...It marked Green Bay's first walkoff win in OT on a TD run since RB James Hargrove scored from 7 yards out in a 16-10 overtime win vs. Phiadelphia on Oct. 18, 1987 (replacement game).
- ►At Cleveland (Dec. 10): Saw limited action on offense, carrying the ball four times for minus-2 yards (-0.5 avg.).
- ►At Carolina (Dec. 17): Led the team with 47 rushing yards on just three carries (15.7 avg.), becoming just the sixth Packer since the 1970 AFL-NFL merger to register 45-plus rushing yards in a game with three or fewer attempts...With just under seven minutes remaining in the second quarter, ripped off a 23-yard run up the middle to the Green Bay 42 on his first carry...Two plays later, took it up the middle again for another big gain, bouncing off LB Luke Kuechly and running past DE Bryan Cox Jr. for a 20-yard gain to the Carolina 38.
- ►Vs. Minnesota (Dec. 23): Carried the ball three times for 13 yards (4.3 avg.) before leaving the game in the second quarter due to a knee injury.

### 27 Josh Jones, S, Rookie, North Carolina State

- Started 32 of 38 games played in three seasons at North Carolina State, finishing each season in the top five on the team in tackles (No. 5 in 2014, No. 3 in 2015 and No. 1 in 2016).
- Named honorable mention All-ACC as a junior after ranking No. 9 in the ACC with a career-best 109 tackles (62 solo). Was the first Wolfpack player since 2013 to eclipse the 100-tackle mark.
- As a redshirt freshman in 2014, recorded a career-best four interceptions that he returned for a career-high 37 yards. Ranked No. 2 in the ACC in interceptions among all players and No. 4 nationally among freshmen.
- **2017 SEASON:** Has played in all 15 games with six starts (three at SS, one at inside LB, two as third safety) and has posted 69 tackles (61 solo), five tackles for a loss, two sacks, three QB pressures, two QB hits, an interecption and five passes defensed...Also has registered five tackles on special teams (tied for No. 3 on the team).
- ▶Vs. Seattle (Sept. 10): Played 21 snaps on special teams, tied with LB Kyler Fackrell for the most on the team, and posted a tackle.
- ►At Atlanta (Sept. 17): Saw the first action of his career on defense, appearing on 29 plays with S Kentrell Brice departing late in the second quarter due to a groin injury...Brought down RB Devonta Freeman for a 1-yard loss on a fourth-quarter run...Also played 25 snaps on special

teams and registered a tackle.

- ►Vs. Cincinnati (Sept. 24): Made his first NFL start, opening at inside LB, and posted a career-high 11 tackles (10 solo), three tackles for a loss and two sacks...Became the first rookie defensive back in team history to record two sacks in a game...Midway through the first quarter, came unblocked off the left side to sack QB Andy Dalton for a 6-yard loss on third down to force a Cincinnati punt...In the second quarter, came up from his inside-LB spot to bring down RB Joe Mixon for a 1-yard loss on a run... Late in the third quarter, came off the right side and blew by TE Tyler Kroft to get to Dalton again on third down for an 8-yard sack, forcing the Bengals to settle for a FG attempt by K Randy Bullock that went wide right...On the opening drive of overtime, immediately brought down Kroft after he made a catch in the flat, stopping him for just a 1-yard gain on third-and-6 to force a Cincinnati punt.
- ▶Vs. Chicago (Sept. 28): Appeared on 51 of 65 defensive plays and posted five tackles (all solo).
- ►At Dallas (Oct. 8): Played 38 snaps on defense and registered three tackles (all solo).
- ►At Minnesota (Oct. 15): Appeared on 30 plays on defense and 19 on special teams...Posted a solo tackle, two QB pressures, two QB hits and a pass defensed...On the final play of the first half, broke up a Hail Mary pass in the end zone thrown by QB Case Keenum.
- ►Vs. New Orleans (Oct. 22): Played 52 snaps on defense, posting four tackles (all solo), and 20 snaps on special teams.
- ►Vs. Detroit (Nov. 6): Started at SS with Morgan Burnett opening the game at inside LB...Played all 68 snaps and registered eight tackles (all solo), including a tackle for a loss...Early in the second quarter, brought down RB Theo Riddick for a 4-yard loss on a run.
- ►At Chicago (Nov. 12): Started at SS in place of an injured Burnett (groin), appearing on all 60 snaps and posting five tackles (all solo) and a QB pressure.
- ►Vs. Baltimore (Nov. 19): Started for Burnett at SS for the third straight game and played all 59 snaps...Led the secondary with eight-tackles (all solo).
- ►At Pittsburgh (Nov. 26): Played 26 snaps on defense and posted four tackles (three solo)...Led the team with a career-high two tackles on special teams.
- ►Vs. Tampa Bay (Dec. 3): Appeared on 60 snaps and registered five tackles (three solo)...Part of a secondary that limited WRs Mike Evans and DeSean Jackson to a combined four receptions for 57 yards.
- ▶ At Cleveland (Dec. 10): Played 49 of 58 snaps on defense, recording a solo tackle, an interception and a career-high three passes defensed... Late in the first half, broke up a deep pass intended for WR Josh Gordon near the goal line...With just under three minutes remaining and the Packers trailing, 21-14, broke up QB DeShone Kizer's pass intended for TE David Njoku on third down, forcing a Cleveland punt that would get the ball back to Green Bay's offense...On the first possession of overtime, posted his first career interception, leaping to make the catch of a QB DeShone Kizer pass that had sailed high into the air after Kizer's arm was hit by LB Clay Matthews...Added a tackle on special teams.
- ►At Carolina (Dec. 17): Started as the third safety, appearing on 70 of 75 defensive plays, and posted five tackles (three solo).
- ►Vs. Minnesota (Dec. 23): Started for the second straight game, appearing on 30 plays and recording six tackles (five solo).

### 84 Lance Kendricks, TE, 7th Year, Wisconsin

- Started a career-high 16 games for the Los Angeles Rams in 2016 and posted a career-best 50 receptions for 499 yards (10.0 avg.) and two TDs, becoming just the fifth tight end in franchise history to register 50-plus catches in a season.
- Registered a career-high seven catches in back-to-back games last season (Weeks 7, 9), the first tight end in Rams history to record seven-plus receptions in consecutive games.
- Posted 17 TD catches during his six seasons with the Rams, the second most by a TE in franchise history behind only Damone Johnson (18, 1986-92).
- Has played in 108 of a possible 111 games during his career, appearing in all 16 contests three times and in 15 games each of the other three

seasons.

- 2017 SEASON: Has played in all 15 games with eight starts and has 18 receptions for 203 yards (11.3 avg.) and a TD...Has added three tackles on special teams.
- ►Vs. Seattle (Sept. 10): Appeared on 21 plays and caught two passes for 18 yards (9.0 avg.).
- ►At Atlanta (Sept. 17): Played 13 snaps on offense and seven on special teams.
- ▶Vs. Cincinnati (Sept. 24): Got his first start in a Green Bay uniform, opening the game as the Packers started two tight ends...Caught two passes for 52 yards (26.0 avg.) and a TD...On Green Bay's opening drive of the game, drew a 33-yard pass-interference penalty on CB Adam Jones that gave the Packers the ball at Cincinnati's 27...Capped the drive off with a 1-yard TD catch from QB Aaron Rodgers, his first TD as a Packer, freeing himself from DT Ryan Glasgow to make a wide-open catch in the end zone...On Green Bay's opening play of the second half, came back to make a catch from Rodgers at the Green Bay 43, spinning away from a tackle attempt by CB Dre Kirkpatrick and taking it down the middle of the field for a 51-yard gain to the Cincinnati 24, the second-longest catch of his career.
- ►Vs. Chicago (Sept. 28): Appeared on 18 plays and had one catch for no gain...Added a tackle on special teams, bringing down RB Tarik Cohen for a 2-yard loss on a second-quarter punt return.
- ►At Dallas (Oct. 8): Played 18 snaps on offense and had a 24-yard reception...On Green Bay's opening drive, found an opening down the seam to make a 24-yard grab to the Dallas 12, helping to set up Rodgers' 10-yard TD pass to WR Davante Adams two plays later.
- ►At Minnesota (Oct. 15): Appeared on six plays on offense and 12 on special teams...Brought down CB Marcus Sherels for a 5-yard loss at the Minnesota 18 on a second-quarter punt return.
- ►Vs. New Orleans (Oct. 22): Played 14 snaps on offense and 11 on special teams in his 100th career regular-season game...Posted a tackle on special teams.
- ►Vs. Detroit (Nov. 6): Started and played 29 snaps, posting two receptions for 32 yards (16.0 avg.)...Made a 21-yard grab down the middle of the field late in the fourth quarter.
- ►At Chicago (Nov. 12): Started and played 46 snaps, posting a 9-yard reception to convert a third-and-5 in the third quarter...Helped block for an offense that racked up 160 yards rushing on 37 attempts (4.3 avg.).
- ►Vs. Baltimore (Nov. 19): Started and appeared on 38 plays, posting a 5-yard reception.
- ▶At Pittsburgh (Nov. 26): Started and played 29 snaps.
- ►Vs. Tampa Bay (Dec. 3): Appeared on 30 plays and had an 11-yard reception.
- ►At Cleveland (Dec. 10): Started and played a season-high 49 snaps, catching two passes for 11 yards (5.5 avg.).
- ►At Carolina (Dec. 17): Started and played 22 snaps, posting a 5-yard reception.
- ►Vs. Minnesota (Dec. 23): Started and played 58 of 67 snaps, tying for the team lead with four receptions for 36 yards (9.0 avg.).

### 20 Kevin King, CB, Rookie, Washington

- Started all 14 games at cornerback as a senior in 2016, earning honorable mention All-Pacific-12 recognition as he helped the Huskies to their first conference title since 2000 and their first College Football Playoff berth.
- Led the team with a career-high 15 passes defensed in 2016, contributing to a defense that ranked No. 2 in the Pac-12 and No. 22 in the country in passing yards allowed per game (192.6).
- Earned honorable mention All-Pac-12 recognition as a junior in 2015, a season that saw him rank No. 2 on the team with a career-high three interceptions.
- **2017 SEASON:** Appeared in nine games with five starts and registered 31 tackles (23 solo), a tackle for a loss and eight passes defensed...Also posted a tackle on special teams...Was placed on injured reserve (shoulder) on Dec. 6.
- ►Vs. Seattle (Sept. 10): Appeared on six plays on defense and six on special teams...Recorded an assisted tackle and a pass defensed in his NFL debut.
- ▶At Atlanta (Sept. 17): Saw his most significant action as a pro,

appearing on 46 of 58 snaps on defense and recording three tackles (two solo) and two passes defensed...Late in the first half, broke up a QB Matt Ryan pass over the middle intended for WR Julio Jones...Late in the third quarter, came up to bring down RB Tevin Coleman for no gain on a pass in the flat.

- ►Vs. Cincinnati (Sept. 24): Started his first NFL game and played all 61 snaps, opening at RCB with CB Davon House (quadricep) sidelined and CB Damarious Randall starting in House's place at LCB...Registered a career-high seven tackles (six solo).
- ▶Vs. Chicago (Sept. 28): Started at RCB and played 61 of 65 snaps, finishing with two tackles (both solo)...Added a tackle on special teams.
- ►At Dallas (Oct. 8): Started at RCB, but was forced to leave the game late in the first quarter after sustaining a concussion...On the Cowboys' opening play, came up to drill RB Ezekiel Elliott for a 4-yard loss on a swing pass...Finished with two tackles (both solo) in his limited action.
- ►At Minnesota (Oct. 15): Inactive (concussion).
- ►Vs. New Orleans (Oct. 22): Started at RCB and played 50 snaps, posting six tackles (two solo).
- ▶Vs. Detroit (Nov. 6): Started at RCB and appeared on 63 of 68 plays, posting four tackles (three solo) and a team-best two passes defensed... Midway through the fourth quarter, broke up a slant pass from QB Matthew Stafford intended for WR Marvin Jones Jr.
- ►At Chicago (Nov. 12): Played 40 snaps and registered two tackles (both solo) and a team-high two passes defensed...Late in the first half, broke up a deep pass down the sideline from QB Mitchell Trubisky to WR Joshua Bellamy.
- ▶Vs. Baltimore (Nov. 19): Inactive (shoulder).
- ► At Pittsburgh (Nov. 26): Played 39 snaps and registered four tackles (all solo) and a pass defensed...Broke up a slant pass to WR Martavis Bryant on Pittsburgh's opening series.
- ▶Vs. Tampa Bay (Dec. 3): Inactive (shoulder).

### 63 Corey Linsley, C, 4th Year, Ohio State

- Started at center in all 38 contests he has played in during his first three seasons in the NFL (2014-16).
- Part of an offense that averaged 26.8 points per game from 2014-16, No.
   2 in the league over that span behind only New England (28.6 ppg).
- Started every game in 2014, becoming the first rookie center to open every game for the Packers since the league went to a 16-game schedule in 1978.
- Was named to the PFWA's All-Rookie team in '14, the first Green Bay center to be honored since its inception in 1974.
- **2017 SEASON:** Has started all 15 games at C...Has helped the offense rank No. 5 in red-zone scoring (61.0 percent), tied for No. 8 in rushing TDs (13) and tied for No. 4 in 10-play drives (30)...Part of an offense that has posted four 160-yard rushing games, tied for No. 7 in the NFL.
- ►Vs. Seattle (Sept. 10): Started at C and played all 82 snaps, helping the offense rack up 26 first downs, the top mark by the Packers in a season opener since 2002 (29 vs. Atlanta), and a 39:13 time of possession, the best mark by Green Bay since Week 7 last season vs. Chicago (39:36)... Helped protect QB Aaron Rodgers as he threw for 311 yards and a TD on 28-of-42 passing.
- ►At Atlanta (Sept. 17): Started at C and played all 76 snaps, helping to protect Rodgers as he threw for 343 yards and two TDs on 33-of-50 passing.
- ►Vs. Cincinnati (Sept. 24): Started at C and played all 70 snaps, helping to block for Rodgers as he posted his franchise-record fifth consecutive 300-yard passing game with 313 yards and three TDs with one INT on 28-of-42 passing for a 102.6 passer rating.
- ►Vs. Chicago (Sept. 28): Started at C and played all 55 snaps, helping to block for Rodgers as he threw a season-high four TD passes on 18-of-26 passing for 179 yards.
- ►At Dallas (Oct. 8): Started at C and played all 60 snaps, helping the offense rack up a season-high 160 rushing yards on 25 carries (6.4 avg.), highlighted by a 125-yard effort from rookie RB Aaron Jones on 19 attempts (6.6 avg.)...It marked just the second time in the past 14 seasons (Week 15 at Chicago in 2016) that the Packers rushed for 160-plus yards on 25 or fewer carries...Also helped protect Rodgers as he threw three TD

passes, his third straight game with three-plus TD passes.

- ► At Minnesota (Oct. 15): Started at C and played all 66 snaps, one of only two offensive linemen to appear on every play (G Jahri Evans).
- ►Vs. New Orleans (Oct. 22): Started at C and played all 55 snaps, helping the offense register a season-high 181 rushing yards and a season-best two rushing TDs on 24 carries (7.5 avg.), highlighted by Jones' season-best 131 yards and a TD on 17 attempts (7.7 avg.).
- ▶Vs. Detroit (Nov. 6): Started at C and played all 59 snaps, helping to protect QB Brett Hundley as he completed 26 of 38 passes for 245 yards.
- ▶At Chicago (Nov. 12): Started at C and played all 66 snaps, helping the offense rush for 160 yards on 37 carries (4.3 avg.), the most rushing yards allowed by the Bears on the season...Blocked for Hundley as he completed 18 of 25 passes for 212 yards and a TD for a 110.8 passer rating.
- ▶Vs. Baltimore (Nov. 19): Started at C and played all 67 snaps.
- ►At Pittsburgh (Nov. 26): Started at C and played all 55 snaps, helping to protect Hundley as he posted a career-high 134.3 passer rating by connecting on 17 of 26 passes for 245 yards and three TDs with no INTs... Threw a block on LB Ryan Shazier to help spring RB Jamaal Williams for a 54-yard TD catch on a screen pass late in the first quarter.
- ▶Vs. Tampa Bay (Dec. 3): Started at C and played all 55 snaps, helping the offense register a season-high 199 rushing yards and two TDs on 29 carries (6.9 avg.)...Blocked for Williams, who registered a career-high 113 yards and a TD on the ground on 21 attempts (5.4 avg.)...Also helped Hundley rush for a career-high 66 yards, the first time in franchise history (since 1933) that the Packers had a 100-yard rusher and a QB rush for 65-plus yards in the same game...Helped clear holes for the Packers to rush for 128 yards on 16 attempts (8.0 avg.) on first down.
- ►At Cleveland (Dec. 10): Started at C and played all 76 snaps, helping protect Hundley as he was only sacked once on the afternoon and completed a career-high 35 of 46 passes (76.1 percent) for 265 yards and three TDs with no INTs for a 111.2 rating...Part of an offense that converted 8 of 10 third downs in the second half/overtime.
- ▶At Carolina (Dec. 17): Started at C and played all 70 snaps, helping to block for Rodgers as he threw for 290 yards and three TDs with three INTs on 26-of-45 passing...Helped the Packers rush for 120 yards on 19 attempts (6.3 avg.), the team's first game with 120-plus rushing yards on fewer than 20 attempts since Oct. 18, 2015, vs. San Diego (17-133).
- ►Vs. Minnesota (Dec. 23): Started at C and played all 67 snaps, helping protect Hundley as he was sacked just one time on the evening.

### 94 Dean Lowry, DE, 2nd Year, Northwestern

- Played in 15 games as a rookie and registered 14 tackles (eight solo), two sacks, three tackles for a loss, nine QB pressures and three QB hits.
- Posted sacks in back-to-back games, recording one in Week 13 vs.
   Houston and one in Week 14 vs. Seattle.
- Appeared in all three postseason contests and posted two tackles (one solo) and a QB pressure.
- **2017 SEASON:** Has played in all 15 games with 11 starts and has registered 31 tackles (20 solo), two sacks, six tackles for a loss, a fumble recovery for a TD, three passes defensed, eight QB hits and five QB pressures.
- ▶Vs. Seattle (Sept. 10): Started and played 15 snaps on defense.
- ►At Atlanta (Sept. 17): Appeared on 34 plays on defense and posted three tackles (all assisted).
- ►Vs. Cincinnati (Sept. 24): Started and played 37 snaps, posting two tackles (both solo), including a tackle for a loss, and a pass defensed... Stopped RB Joe Mixon for a 1-yard loss on a run on Cincinnati's opening drive of the game.
- ►Vs. Chicago (Sept. 28): Started and played a season-high 47 snaps, recording an assisted tackle and a QB hit.
- ►At Dallas (Oct. 8): Started and played 29 snaps, posting two tackles (one solo)...Chased down RB Ezekiel Elliott and tackled him near the side-line for no gain on a third-and-1 in the second quarter.
- ►At Minnesota (Oct. 15): Started and appeared on 34 plays, recording two tackles (one solo), two QB pressures and two QB hits.
- ►Vs. New Orleans (Oct. 22): Started and played 27 snaps on defense, posting a solo tackle and a QB hit...On the first play from scrimmage in the second half, fought off a block from G Josh LeRibeus to bring down RB Mark Ingram for a 2-yard loss on a run to the right.

- ►Vs. Detroit (Nov. 6): Played 29 snaps on defense and registered two tackles (both solo), two tackles for a loss and a half-sack...Early in the second quarter, blew past T Rick Wagner to get into the backfield and bring down RB Ameer Abdullah for a 2-yard loss...Early in the third quarter, bulled over TE Darren Fells to get to QB Matthew Stafford with LB Nick Perry for a shared 8-yard sack.
- ►At Chicago (Nov. 12): Started and played 18 snaps, posting an assisted tackle...Helped limit the Bears to just 55 rushing yards on 17 attempts (3.2 avg.).
- ►Vs. Baltimore (Nov. 19): Started and appeared on 29 plays, posting four tackles (three solo) and a sack...Late in the third quarter, drove back RT Austin Howard to get to QB Joe Flacco for a shared 6-yard sack with LB Ahmad Brooks.
- ►At Pittsburgh (Nov. 26): Started and played 33 snaps, finishing with two assisted tackles.
- ▶Vs. Tampa Bay (Dec. 3): Started and played 38 snaps, finishing with four tackles (all solo), a sack, a fumble recovery, a QB pressure and a QB hit...Posted his first career TD, catching a QB Jameis Winston fumble forced by DT Kenny Clark at the Green Bay 38 late in the second quarter, a fumble he returned 62 yards for a TD...It marked the longest fumble-return TD by the Packers since DE Keith McKenzie's 88-yard return for a score at Pittsburgh on Nov. 9, 1998, and was the first by the Packers since CB Casey Hayward's 49-yard TD return vs. Philadelphia on Nov. 16, 2014...Midway through the third quarter, came through untouched to sack Winston for a 14-yard loss on third down and force a Tampa Bay punt... Became just the seventh Green Bay player (since 1982) to register a sack and a defensive TD in the same game...Earned NFC Defensive Player of the Week honors for his performance.
- ►At Cleveland (Dec. 10): Started and appeared on 27 plays, posting four tackles (three solo).
- ►At Carolina (Dec. 17): Appeared on 40 plays and registered two tackles (one solo), two QB pressures and a pass defensed...Late in the first half, got a piece of a QB Cam Newton pass with his left hand to break up the throw intended for TE Greg Olsen over the middle.
- ►Vs. Minnesota (Dec. 23): Played 33 snaps on defense and recorded two tackles (both solo), a QB hit and a pass defensed...Midway through the first quarter, broke up a screen pass intended for RB Jerick McKinnon.

### 50 Blake Martinez, LB, 2nd Year, Stanford

- Played in 13 games with nine starts at ILB as a rookie last season and ranked No. 5 on the team with 62 tackles (46 solo), a sack, four tackles for a loss, two QB hits, two QB pressures, an interception and five passes defensed.
- Part of a run defense that ranked No. 8 in the league in rushing yards allowed per game (94.7) and No. 7 in runs of 10-plus yards allowed (37) in 2016.
- Appeared in all three postseason games with one start and recorded five tackles (four solo), including a tackle for a loss, and added a tackle on special teams.
- **2017 SEASON:** Has started all 15 games and has registered a teamhigh 150 tackles (101 solo), nine tackles for a loss (No. 2 on the team), a sack, a forced fumble, two fumble recoveries, an interception, three QB pressures, three QB hits and nine passes defensed...Has added a tackle on special teams.
- ►Vs. Seattle (Sept. 10): Started and played 42 of 47 snaps, finishing with five tackles (three solo), including a tackle for a loss...Stopped RB C.J. Prosise for a 1-yard loss on a run late in the second guarter.
- ►At Atlanta (Sept. 17): Started and played 38 snaps, recording five tackles (all solo), a sack and two tackles for a loss...Late in the third quarter, came through untouched to bring down QB Matt Ryan for an 8-yard sack on third-and-4 to force the Falcons to settle for a FG...Late in the fourth quarter, came off the right side to bring down RB Devonta Freeman for a 1-yard loss on a run.
- ▶Vs. Cincinnati (Sept. 24): Started and appeared on 47 of 61 snaps, leading the team with 12 tackles (six solo) and a tackle for a loss...On Cincinnati's opening play of overtime, came up to drill RB Joe Mixon for a 2-yard loss.
- ▶Vs. Chicago (Sept. 28): Started and played 45 snaps, recording eight

- tackles (five solo) and the first fumble recovery of his career...On Chicago's second drive of the game, recovered a fumble by QB Mike Glennon at the Green Bay 24.
- ►At Dallas (Oct. 8): Started and played 70 of 74 snaps, leading the team with 13 tackles (10 solo)...Added two QB pressures, two QB hits and a pass defensed...Late in the first quarter, fought off a block from FB Keith Smith to get to QB Dak Prescott and break up his pass intended for RB Ezekiel Elliott.
- ▶At Minnesota (Oct. 15): Started and played 76 of 77 snaps, leading the team with 14 tackles (12 solo), including two for a loss, and a careerbest three passes defensed...Stopped RB Latavius Murray for a 1-yard loss on a first-quarter run...Late in the first quarter, came up to tackle RB Jerick McKinnon after he caught a swing pass on third-and-6, stopping him for no gain at the Green Bay 48 to force a Minnesota punt...With just over four minutes remaining in the second quarter, dropped back into coverage and deflected a QB Case Keenum pass that was intercepted by CB Damarious Randall at the Green Bay 48 and returned 10 yards to help set up a Mason Crosby FG...Early in the third quarter, came up the middle to trip up Murray for a 3-yard loss on a run.
- ►Vs. New Orleans (Oct. 22): Started and appeared on 75 of 76 snaps, pacing the team with 15 tackles (13 solo)...Added a tackle on special teams.
- ▶Vs. Detroit (Nov. 6): Started and played all 68 snaps, leading the team in tackles for the fourth straight game with 12 stops (eight solo)... Recorded the first forced fumble of his career, punching the ball out from RB Ameer Abdullah on the first play of the fourth quarter on a run up the middle, a fumble that was recovered by Detroit...Helped limit the Lions to just 64 rushing yards on 33 carries (1.9 avg.), just the fourth time since the 1970 AFL-NFL merger that the Packers allowed 65 or fewer rushing yards on 30-plus attempts by an opponent.
- ►At Chicago (Nov. 12): Started and played all 60 snaps, recording three tackles (two solo), a tackle for a loss and a pass defensed...Broke up a QB Mitchell Trubisky pass intended for RB Tarik Cohen late in the first quarter, nearly making the interception.
- ►Vs. Baltimore (Nov. 19): Started and was one of three defensive players to appear on all 59 snaps...Led the team with nine tackles (four solo), including a stop of RB Alex Collins for a 6-yard loss on a short pass early in the second quarter...Helped limit the Ravens to just 58 rushing yards on 26 carries (2.2 avg.).
- ►At Pittsburgh (Nov. 26): Started and played all 74 snaps, leading the team with a career-best 17 tackles (10 solo) along with a tackle for a loss, an interception, a fumble recovery and two passes defensed... Midway through the third quarter, made a sliding interception of a QB Ben Roethlisberger pass that had been deflected at the line by LB Ahmad Brooks, making the INT at the Pittsburgh 48 and returning it 3 yards to the 45...Was involved in another takeaway early in the fourth quarter when he recovered a RB Le'Veon Bell fumble that was forced by S Morgan Burnett at the Green Bay 34...On the next series, tripped up Bell for a 3-yard loss on a run to the right.
- ▶Vs. Tampa Bay (Dec. 3): Started and appeared on all 76 snaps, posting 10 tackles (six solo), a pass defensed, a QB pressure and a QB hit... Late in the first quarter, broke up a QB Jameis Winston pass intended for TE Cameron Brate near the sideline.
- ►At Cleveland (Dec. 10): Started and played all 58 snaps, tying for the team lead with seven tackles (four solo)...Early in the second quarter, tackled RB Isaiah Crowell for a 1-yard loss on a pass in the flat.
- ►At Carolina (Dec. 17): Started and played 71 of 75 snaps, posting nine tackles (seven solo) and a pass defensed...Late in the first half, broke up a third-down pass over the middle intended for RB Christian McCaffrey, nearly making an interception.
- ►Vs. Minnesota (Dec. 23): Started and played all 65 snaps, tying for the team lead with 11 tackles (six solo).

### 52 Clay Matthews, LB, 9th Year, Southern California

- Has earned six Pro Bowl selections in his eight-year career, two more than any Packers linebacker and tied with DE Reggie White for the secondmost selections by a defensive player in team history, trailing only S Willie Wood (eight).
- Ranks No. 1 on the Packers' all-time list (since 1982) with 75.0 career sacks after surpassing DE Kabeer Gbaja-Biamila (74.5) in Week 4 this season. Is tied for No. 1 in franchise history (since 1982) with four 10-sack seasons (White and Gbaja-Biamila).
- Became the first player in franchise history to earn Pro Bowl recognition in each of his first four seasons in the league (2009-12).
- **2017 SEASON:** Has started all 13 games he has played in and has posted 51 tackles (32 solo), a team-best 11 tackles for a loss, a team-high 7.5 sacks, a fumble recovery, three passes defensed, 12 QB hits (No. 3 on the team) and 18 QB pressures (No. 2 on the team)...Was named an alternate for the Pro Bowl.
- ▶Vs. Seattle (Sept. 10): Started at LOLB and played 43 of 49 snaps, posting two tackles (both solo) and a QB pressure.
- ▶At Atlanta (Sept. 17): Opened at LOLB and appeared on 52 of 58 plays, finishing with five tackles (all solo), 1.5 sacks, three tackles for a loss, three QB pressures and a QB hit...On Atlanta's second possession, came around on a stunt to get past T Ty Sambrailo on his way to a shared 11-yard sack of QB Matt Ryan with LB Joe Thomas...Early in the second quarter, blew past Sambrailo to team with DT Quinton Dial as they brought down RB Tevin Coleman for a 2-yard loss on a run...Later in the second quarter, shed a block from G Wes Schweitzer on his way to a 10-yard sack of Ryan on third down as the Falcons were forced to settle for a FG.
- ►Vs. Cincinnati (Sept. 24): Started at ROLB and played 49 of 61 snaps...Registered three tackles (all solo).
- ▶Vs. Chicago (Sept. 28): Started at LOLB and appeared on 45 plays, finishing with three tackles (all solo), a sack, a forced fumble, a QB pressure and two QB hits...Became the all-time franchise leader in sacks (since 1982) on the Bears' first offensive play when he beat TE Dion Sims to get to QB Mike Glennon, punching the ball out on the sack, a fumble that was recovered by LB Jake Ryan at the Chicago 3 to set up a Green Bay TD... The sack was the 75th of his career as he moved past Gbaja-Biamila (74.5).
- ►At Dallas (Oct. 8): Started at ROLB and registered six tackles (five solo), a tackle for a loss and a pass defensed...On the Cowboys' opening drive, fought off a block from T Tyron Smith to bring down RB Ezekiel Elliott for a 4-yard loss on a first-down run...Early in the fourth quarter, drilled TE Jason Witten to break up a short pass over the middle from QB Dak Prescott.
- ▶At Minnesota (Oct. 15): Started at ROLB and played 65 snaps, finishing with two tackles (both solo), including a tackle for a loss, a fumble recovery and two QB hits...Early in the second quarter, scooped up a RB Jerick McKinnon fumble at the Green Bay 19, one that was forced by DT Kenny Clark, and returned it down the sideline 63 yards to the Minnesota 18, setting up a 14-yard TD pass from QB Brett Hundley to WR Davante Adams three plays later.
- ►Vs. New Orleans (Oct. 22): Started at LOLB and appeared on 57 snaps, posting six tackles (three solo), a tackle for a loss and a QB pressure...Early in the fourth quarter, blew by T Ryan Ramczyk to get into the backfield and tackle RB Mark Ingram for a 3-yard loss.
- ►Vs. Detroit (Nov. 6): Started at LOLB and played 42 snaps, recording four tackles (one solo), a QB hit and a QB pressure.
- ▶At Chicago (Nov. 12): Started at LOLB and appeared on 52 of 60 defensive plays, registering four tackles (one solo), a tackle for a loss, a pass defensed, three QB pressures and a QB hit...Tripped up RB Jordan Howard for a 1-yard loss on a run in the second quarter despite being held by TE Adam Shaheen...Late in the first half, came across the field to get a piece of QB Mitchell Trubisky's pass intended for WR Kendall Wright... Helped limit the Bears to just 55 rushing yards on 17 attempts (3.2 avg.).
- ►Vs. Baltimore (Nov. 19): Started at ROLB, but was limited to just 13 snaps before departing the game early in the second quarter due to a groin injury...On Baltimore's first possession, blew by LT James Hurst on the outside to sack QB Joe Flacco for an 8-yard loss on third down...Added a QB hit and a QB pressure.
- ► At Pittsburgh (Nov. 26): Inactive (groin).

- ▶Vs. Tampa Bay (Dec. 3): Started at LOLB and played 56 snaps, finishing with five tackles (two solo), a season-high three sacks and a QB pressure...It marked his 14th career game with two-plus sacks, moving him into a tie with LB Tim Harris for the third-most games with two-plus sacks in team history (since 1982) behind DEs Reggie White (16) and Kabeer Gbaja-Biamila (15)...Early in the second quarter, drove back RT Caleb Benenoch to get to QB Jameis Winston for a shared 8-yard sack with DT Mike Daniels on third down to force a Tampa Bay punt...Late in the second quarter, fought off a block from Benenoch and chased down Winston for a zero-yard sack...Early in the third quarter, came off the right side untouched to sack Winston for a 6-yard loss...Late in the fourth quarter, posted a shared 3-yard sack with DT Kenny Clark, giving him three sacks on the afternoon for his fourth career three-sack game as he moved into a tie with DE Aaron Kampman for the second-most three-sack games in team history behind only Gbaja-Biamila (six).
- ▶At Cleveland (Dec. 10): Started at ROLB and played 49 of 58 snaps, posting four tackles (two solo), a sack, a team-high three QB pressures and a team-best three QB hits...Late in the first half, drove back T Shon Coleman to get to QB DeShone Kizer for a 5-yard sack...Registered a sack in his third straight game, giving him five sacks over a three-game span... On the first possession of overtime, chased down Kizer and hit his arm on a third-down throw, causing his pass over the middle to sail high into the air and be intercepted by S Josh Jones at the Cleveland 42.
- ►At Carolina (Dec. 17): Started at ROLB and played 46 snaps, finishing with six tackles (two solo), a QB pressure and a QB hit.
- ▶Vs. Minnesota (Dec. 23): Inactive (hamstring).

### 32 Devante Mays, RB, Rookie, Utah State

- Rushed for 1,225 yards and 12 TDs on 202 carries (6.1 avg.) in two seasons at Utah State (2015-16), appearing in 19 games with eight starts.
- Was limited to just six games as a senior in 2016 due to knee and ankle injuries, but rushed for a career-high 208 yards on just 18 carries (11.6 avg.) and matched his career best with three rushing TDs in the season opener vs. Weber State.
- Led the Aggies in rushing yards (966), rushing attempts (165) and rushing TDs (nine) as a junior in 2015, ranking third in the conference in yards per carry (5.9 avg.).
- **2017 SEASON:** Has played in seven games, seeing limited time on offense and special teams...Has three carries for -1 yard (-0.3 avg.)... Dressed, but did not play, in three games and has been inactive for five other contests.
- ►Vs. Seattle (Sept. 10): Appeared on one play on special teams in his NFL debut.
- ►At Atlanta (Sept. 17): Inactive (healthy scratch).
- ▶Vs. Cincinnati (Sept. 24): Played 11 snaps on special teams.
- ▶Vs. Chicago (Sept. 28): Inactive (healthy scratch).
- ▶At Dallas (Oct. 8): Appeared on eight plays on special teams.
- ▶At Minnesota (Oct. 15): Dressed, but did not play.
- ►Vs. New Orleans (Oct. 22): Inactive (healthy scratch).
- ▶Vs. Detroit (Nov. 6): Dressed, but did not play.
- ►At Chicago (Nov. 12): Inactive (healthy scratch).
- ►Vs. Baltimore (Nov. 19): Saw his first NFL action from scrimmage, carrying the ball three times for -1 yard.
- ▶At Pittsburgh (Nov. 26): Dressed, but did not play.
- ▶Vs. Tampa Bay (Dec. 3): Played five snaps on special teams.
- ▶ At Cleveland (Dec. 10): Inactive (healthy scratch).
- ►At Carolina (Dec. 17): Appeared on four plays on special teams.
- ▶Vs. Minnesota (Dec. 23): Played seven snaps on special teams.

### 64 Justin McCray, G, First Year, Central Florida

- Signed by Green Bay as a free agent on March 29, 2017. Entered the league as an undrafted free agent with the Tennessee Titans in 2014 and spent that season on Tennessee's practice squad.
- Played for the Orlando Predators of the Arena Football League in 2016.
- Appeared in 45 games with 32 starts in four seasons at Central Florida (2010-13), with 23 of the starts coming at RG.
- 2017 SEASON: Has played in 12 games with seven starts (four at RT, two at LG, one at RG)...Has helped the offense rank No. 5 in red-zone

scoring (61.0 percent), tied for No. 8 in rushing TDs (13) and tied for No. 4 in 10-play drives (30)...Part of an offense that has posted four 160-yard rushing games, tied for No. 7 in the NFL.

- ►Vs. Seattle (Sept. 10): Played five snaps on special teams in his NFL debut
- ►At Atlanta (Sept. 17): Made his first career NFL start, opening at RT in place of an injured Bryan Bulaga (ankle) with T Kyle Murphy starting at LT in place of David Bakhtiari (hamstring)...Played all 76 snaps, helping to protect QB Aaron Rodgers as he threw for 343 yards and two TDs on 33-of-50 passing.
- ►Vs. Cincinnati (Sept. 24): Played 25 snaps on offense, appearing on two plays at LG in place of an injured Lane Taylor late in the first half and then the final 23 snaps of the game at RT in place of an injured Bulaga (ankle).
- ▶Vs. Chicago (Sept. 28): Started at RT in place of Bulaga (ankle) and played all 55 snaps, helping to block for Rodgers as he threw a season-high four TD passes on 18-of-26 passing for 179 yards.
- ►At Dallas (Oct. 8): Started at LG with Lane Taylor sliding over to start at LT in place of Bakhtiari (hamstring)...Played all 60 snaps and helped the offense rack up a season-high 160 rushing yards on 25 carries (6.4 avg.), highlighted by a 125-yard effort from rookie RB Aaron Jones on 19 attempts (6.6 avg.)...It marked just the second time in the past 14 seasons (Week 15 at Chicago in 2016) that the Packers rushed for 160-plus yards on 25 or fewer carries...Also helped protect Rodgers as he threw three TD passes, his third straight game with three-plus TD passes.
- ►At Minnesota (Oct. 15): Did not start, but played 51 of 66 snaps in reserve duty, appearing at three different positions on the offensive line... Took over at LG for an injured Taylor (knee/ankle) early in the second quarter (13 snaps) before kicking out to RT for an injured Bulaga (concussion) for the third quarter (six snaps)...Moved to LT for the fourth quarter in place of an injured David Bakhtiari (hamstring), appearing on 32 snaps.
- ►Vs. New Orleans (Oct. 22): Started at LG in place of an injured Taylor (ankle) and played all 55 snaps...Helped the offense register a season-high 181 rushing yards and a season-best two rushing TDs on 24 carries (7.5 avg.), highlighted by Jones' season-best 131 yards and a TD on 17 attempts (7.7 avg.).
- ►Vs. Detroit (Nov. 6): Played the final 17 snaps of the game at RT in place of an injured Bulaga (knee).
- ►At Chicago (Nov. 12): Started at RT in place of an injured Bulaga (knee) and played all 66 snaps, helping the offense rush for 160 yards on 37 carries (4.3 avg.), the most rushing yards allowed by the Bears on the season...Blocked for Hundley as he completed 18 of 25 passes for 212 yards and a TD for a 110.8 passer rating.
- ►Vs. Baltimore (Nov. 19): Started at RT and played the first 45 snaps of the game before departing late in the third quarter due to a knee injury.
- ► At Pittsburgh (Nov. 26): Was active, but did not see any action. ► Vs. Tampa Bay (Dec. 3): Dressed, but did not see any action.
- At Claveland (Dec. 10). Appeared on nine playe on effence of
- ►At Cleveland (Dec. 10): Appeared on nine plays on offense as an extra lineman and three plays on special teams.
- ▶At Carolina (Dec. 17): Was active, but did not see any action.
- ►Vs. Minnesota (Dec. 23): Started at RG in place of an injured Jahri Evans (knee), but moved to RT after just one snap following an injury to Jason Spriggs (knee)...Played the final 66 snaps of the game at RT, helping to protect Hundley as the line allowed just one sack on the evening.

### 88 Ty Montgomery, RB, 3rd Year, Stanford

- Made the transition from WR to RB last season, appearing in 15 games with six starts and leading the team with 457 rushing yards and three TDs on just 77 carries (5.9 avg.).
- Among NFL running backs with 75-plus carries, ranked No. 1 in the league in 2016 with an average of 5.94 yards per carry. That average also ranks No. 2 in franchise single-season history (min. 75 att.) behind only QB Tobin Rote's 6.88-yard average in 1951 (76-523).
- Was the only player in the NFL last season with 75-plus rushing attempts, 40-plus receptions and 15-plus kickoff returns, also becoming the first player in team history to eclipse each of those marks in a single season.
- Rushed for a career-high 162 yards and two TDs on just 16 carries (10.1 avg.) last season at Chicago in Week 15, the best yardage output by a

Packer since RB Samkon Gado ran for 171 yards vs. Detroit on Dec. 11, 2005.

- **2017 SEASON:** Played in eight games with five starts and rushed for 273 yards and three TDs on 71 carries (3.8 avg.)...Also posted 23 receptions for 173 yards (7.5 avg.) and a TD...Was placed on injured reserve (wrist) on Dec. 1.
- ▶Vs. Seattle (Sept. 10): Started and posted a career-high 19 carries for 54 yards (2.8 avg.) and a TD...Scored on a 6-yard run early in the third quarter, giving Green Bay a 7-3 lead that it would not relinquish...Added four receptions for 39 yards (9.8 avg.), including a 20-yard reception early in the fourth quarter...Caught a swing pass from QB Aaron Rodgers, made CB Justin Coleman miss and then broke a tackle by S Earl Thomas to pick up extra yardage to the Seattle 44.
- ▶At Atlanta (Sept. 17): Rushed for 35 yards and a TD on 10 carries (3.5 avg.), his second straight game with a rushing TD, and added 75 yards and a TD on six receptions (12.5 avg.)...It marked the first time in his career that he posted a rushing TD and a receiving TD in the same game, and he became the first Packer to do so since RB James Starks (vs. Dallas, Dec. 13, 2015)...Became the first Packer to record 75-plus yards receiving, a receiving TD and a rushing TD in the same game since RB Dorsey Levens (92 receiving yards, one receiving TD, two rushing TDs) at Indianapolis on Nov. 16, 1997...On Green Bay's opening drive, came out of the slot to catch a quick pass from Rodgers in the flat, taking it down the sideline for a 23-yard gain to the Atlanta 2... Two plays later, took it in for a 1-yard run off left end to even the game at 7...In the fourth guarter, caught a guick pass from Rodgers, made LB De'Vondre Campbell miss and then took it down the sideline for a 23-yard gain to the Green Bay 38...Would cap the drive off with a 1-yard TD catch on a shovel pass from Rodgers, the 300th career TD pass of Rodgers' career.
- ▶Vs. Cincinnati (Sept. 24): Led the team with 35 rushing yards on 12 carries (2.9 avg.) and paced the team with eight receptions for 15 yards (1.9 avg.).
- ►Vs. Chicago (Sept. 28): Started and rushed for 28 yards on five carries (5.6 avg.) on the opening drive, but was forced to leave the game after just five snaps due to a rib injury and did not return.
- ►At Dallas (Oct. 8): Inactive (ribs).
- ►At Minnesota (Oct. 15): Returned to the starting lineup and rushed for 28 yards on 10 carries (2.8 avg.), adding a 3-yard reception.
- ►Vs. New Orleans (Oct. 22): Rushed for 6 yards on four carries (1.5 avg.) and posted a 9-yard reception.
- ►Vs. Detroit (Nov. 6): Led the offense with 33 rushing yards on five attempts (6.6 avg.) and added an 18-yard reception in 24 snaps of action... Late in the first half, picked up 18 yards on a screen pass to the Detroit 35 to help set up K Mason Crosby's 35-yard field goal as time expired in the first half.
- ►At Chicago (Nov. 12): Recorded 54 rushing yards and a TD on just six carries (9.0 avg.), but was limited to just 14 snaps before leaving the game late in the first half due to injury (ribs)...Found a hole and took it up the middle to go untouched for a 37-yard TD early in the second quarter, the longest TD run of his career...It marked his fourth career run of 30-plus yards, with all four coming against the Bears.
- ▶Vs. Baltimore (Nov. 19): Inactive (ribs).
- ►At Pittsburgh (Nov. 26): Inactive (ribs).

### 68 Kyle Murphy, T, 2nd Year, Stanford

- Played in three games as a rookie in 2016, seeing limited action at right guard and as an extra lineman.
- Dressed and did not play in one other game last season and was inactive for the other 12 contests (healthy scratch). Also was inactive for all three postseason games.
- **2017 SEASON:** Started the first three games of the season, opening two at LT and one at RT...Was placed on injured reserve (foot) on Sept. 26.
- ▶Vs. Seattle (Sept. 10): Made his first career start in the NFL, opening at RT in place of an injured Bryan Bulaga (ankle)...Played all 82 snaps, helping the offense rack up 26 first downs, the top mark by the Packers in a season opener since 2002 (29 vs. Atlanta), and a 39:13 time of possession, the best mark by Green Bay since Week 7 last season vs. Chicago (39:36)...Helped protect QB Aaron Rodgers as he threw for 311 yards and

- a TD on 28-of-42 passing.
- ►At Atlanta (Sept. 17): Started for the second straight week, making his first career start at LT as he opened in place of injured David Bakhtiari (hamstring)...Played all 76 snaps, helping to protect Rodgers as he threw for 343 yards and two TDs on 33-of-50 passing.
- ▶Vs. Cincinnati (Sept. 24): Started for the third straight game, opening at LT in place of an injured Bakhtiari (hamstring)...Helped to block for Rodgers as he posted his franchise-record fifth consecutive 300-yard passing game with 313 yards and three TDs with one INT on 28-of-42 passing for a 102.6 passer rating.

### 87 Jordy Nelson, WR, 10th Year, Kansas State

- Returned to action last season after missing the entire 2015 campaign (knee), catching 97 passes for 1,257 yards (13.0 avg.) and a league-leading 14 TDs on his way to winning the NFL Comeback Player of the Year from *The Associated Press*, the first Packer to earn the honor.
- Ranks No. 3 in franchise history in receptions (550), No. 5 in receiving yards (7,848), No. 2 in TD receptions (69) and No. 3 in 100-yard receiving games (25).
- Is one of only two players in franchise history (WR Sterling Sharpe, 1992-94) to register three straight seasons with 85-plus receptions (2013-14, 2016).
- Is the only player in team annals to record three seasons with 13-plus TD receptions (2011, 2014, 2016) and is the only active player in the league to do so.
- Has posted 1,250-plus receiving yards and 13-plus TD catches in the same season three times in his career (2011, 2014, 2016), the fourth most in NFL history behind only Jerry Rice (six), Randy Moss (five) and Terrell Owens (four).
- Is tied for No. 3 in the NFL with 63 TD receptions since 2011 despite missing the entire 2015 season due to injury.
- **2017 SEASON:** Has started all 15 games and has 53 receptions for 482 yards (9.1 avg.) and six TDs...Has posted six-plus TD catches in each of his last six seasons, tied for the second-longest streak in team history (Antonio Freeman, six, 1996-2001) behind only Don Hutson (11, 1935-45).
- ▶Vs. Seattle (Sept. 10): Started and played 76 of 82 snaps, posting seven receptions for 79 yards (11.3 avg.) and a TD...Late in the third quarter, came out of the slot and got past LB Bobby Wagner and S Earl Thomas to make a 32-yard TD grab down the middle of the field on a free play for the Packers (12 men on the field for Seattle)...Posted his 500th career reception (1-yard reception in the second quarter), becoming just the fourth player in franchise history (Donald Driver, Sharpe, James Lofton) to reach that mark...Registered six-plus catches in his seventh consecutive regular-season game, a career high and the longest by a Packer since Sharpe's 13-game streak in 1993-94.
- ► At Atlanta (Sept. 17): Started, but departed the game after just seven snaps due to a quadriceps injury, and did not return.
- ▶Vs. Cincinnati (Sept. 24): Started and played 67 of 70 snaps, posting six receptions for 52 yards (8.7 avg.) and two TDs...With the two TD grabs, moved past Sharpe (65) for No. 2 on the all-time franchise list for TD catches...His first TD grab came on the opening drive of the third quarter, a 1-yard catch from a scrambling Rodgers...His second TD came with 17 seconds remaining, a 3-yarder from Rodgers near the pylon as he made the diving catch with CB Dre Kirkpatrick in coverage.
- ▶Vs. Chicago (Sept. 28): Started and played 51 of 55 snaps, leading the team with 75 receiving yards and two TDs on four catches (18.8 avg.)... It marked his second straight game with two TD receptions, only the third time in his career that he had accomplished that feat (Weeks 10-11, 16-17 in 2011)...In the second quarter, beat DB Marcus Cooper Sr. down the seam to make a leaping 58-yard reception in the middle of the field, hauling the ball in at the Chicago 16 before taking it down the sideline to the 2-yard line to set up RB Aaron Jones' TD run on the next play...Late in the third quarter, caught a quick pass from Rodgers in the flat and took it in untouched for the 4-yard TD...On the first play of the fourth quarter, came out of the slot on third down to make a wide-open catch in the back corner of the end zone for an 8-yard TD.
- ► At Dallas (Oct. 8): Started and played 49 snaps, posting a TD catch for the third straight game...On the opening play of the fourth quarter, made

- a wide-open 10-yard catch in the middle of the end zone on a play-action pass from Rodgers.
- ▶At Minnesota (Oct. 15): Started and played 61 of 66 snaps, finishing with a team-high six catches for a team-best 60 receiving yards (10.0 avg.)...Late in the first half, made a 26-yard grab near the sideline on a back-shoulder throw with CB Trae Waynes in coverage, helping to set up a Mason Crosby FG.
- ►Vs. New Orleans (Oct. 22): Started and appeared on 51 of 55 plays, posting a 13-yard reception.
- ►Vs. Detroit (Nov. 6): Started and played 49 of 59 snaps, recording four receptions for 35 yards (8.8 avg.).
- ►At Chicago (Nov. 12): Started and played 64 of 66 snaps, hauling in three passes for 20 yards (6.7 avg.), with two of the catches picking up first downs...Came down from the slot to seal DB Eddie Jackson on RB Ty Montgomery's 37-yard TD run in the second quarter.
- ►Vs. Baltimore (Nov. 19): Started and appeared on 62 of 67 snaps, catching two passes for 24 yards (12.0 avg.)...Brought his career reception total to 532 as he moved past Lofton (530) for No. 3 in franchise history... On the first play from scrimmage, came across the field to make a 17-yard grab near the sideline to the Green Bay 49.
- ►At Pittsburgh (Nov. 26): Started and played 52 of 55 snaps, hauling in three passes for 11 yards (3.7 avg.).
- ►Vs. Tampa Bay (Dec. 3): Started and played 50 of 55 snaps, posting a team-high five receptions for 17 yards (3.4 avg.)...Had a key block down the field on CB Brent Grimes on RB Aaron Jones' 20-yard game winning TD run.
- ►At Cleveland (Dec. 10): Started and appeared on 70 of 76 plays, catching four passes for 33 yards (8.3 avg.).
- ►At Carolina (Dec. 17): Started and played all 70 snaps, finishing with three receptions for 28 yards (9.3 avg.).
- ►Vs. Minnesota (Dec. 23): Started, but was limited to just 27 snaps after sustaining a shoulder injury in the second quarter that would sideline him for the remainder of the game...Posted three receptions for 11 yards (3.7 avg.).

#### 98 Chris Odom, LB, Rookie, Arkansas State

- Was claimed off waivers from the Atlanta Falcons in September 2017.
   Was originally signed by Atlanta as an undrafted free agent in May 2017.
- Earned first-team All-Sun Belt recognition as a senior in 2016 after registering 53 tackles (28 solo), 12.5 sacks, 17.5 tackles for a loss and four forced fumbles.
- **2017 SEASON:** Has played in seven games, seeing time on defense and special teams...Has recorded eight tackles (three solo), a tackle for a loss, a QB hit and a QB pressure.
- ►Vs. Seattle (Sept. 10): Appeared on one play on special teams in his NFL debut.
- ▶At Atlanta (Sept. 17): Was active, but did not see any action.
- ►Vs. Cincinnati (Sept. 24): Saw the first defensive action of his NFL career, appearing on eight plays and posting two tackles (one solo) and a QB pressure.
- ►Vs. Chicago (Sept. 28): Appeared on eight plays on defense and five on special teams.
- ►At Dallas (Oct. 8): Inactive (healthy scratch).
- ►At Minnesota (Oct. 15): Appeared on one play on defense.
- ▶Vs. New Orleans (Oct. 22): Played a season-high 21 snaps on defense, posting a season-best three tackles (one solo).
- ▶Vs. Detroit (Nov. 6): Appeared on 11 plays on defense and posted three tackles (one solo), including a tackle for a loss, and a QB hit...Late in the fourth quarter, tackled T Brian Mihalik for a 4-yard loss after Mihalik hauled in a QB Matthew Stafford pass that had been deflected near the line of scrimmage by LB Kyler Fackrell.
- ►At Chicago (Nov. 12): Inactive (healthy scratch).
- ▶Vs. Baltimore (Nov. 19): Inactive (healthy scratch).
- ▶At Pittsburgh (Nov. 26): Dressed, but did not play.
- ▶Vs. Tampa Bay (Dec. 3): Inactive (healthy scratch).
- ► At Cleveland (Dec. 10): Inactive (healthy scratch).
- ►At Carolina (Dec. 17): Inactive (healthy scratch). ►Vs. Minnesota (Dec. 23): Played 10 snaps on defense.

#### 77 Adam Pankey, G/T, Rookie, West Virginia

- Signed with the Packers as an undrafted free agent in May 2017 after playing in 45 games with 36 starts in four seasons at West Virginia.
- Earned second-team All-Big 12 honors as a senior in 2016, blocking for an offense that gained 6,312 yards, including 2,969 rushing yards on 574 attempts (5.2 avg.), and ranked No. 2 in the conference in sacks allowed. **2017 SEASON:** Has dressed, but did not see any action, in four games, and has been inactive for 10 contests...Spent the first week of the season on the team's practice squad before being signed to the 53-man roster on Sept. 13.
- ►At Atlanta (Sept. 17): Dressed, but did not play.
- ▶Vs. Cincinnati (Sept. 24): Dressed, but did not see any action.
- ▶Vs. Chicago (Sept. 28): Was active, but did not see any action.
- ►At Dallas (Oct. 8): Inactive (healthy scratch).
- ▶At Minnesota (Oct. 15): Inactive (healthy scratch).
- ▶Vs. New Orleans (Oct. 22): Inactive (healthy scratch).
- ▶Vs. Detroit (Nov. 6): Inactive (healthy scratch).
- ▶At Chicago (Nov. 12): Dressed, but did not see any action.
- ▶Vs. Baltimore (Nov. 19): Inactive (healthy scratch).
- ►At Pittsburgh (Nov. 26): Inactive (healthy scratch).
- ▶Vs. Tampa Bay (Dec. 3): Inactive (healthy scratch).
- ►At Cleveland (Dec. 10): Inactive (healthy scratch).
- ▶At Carolina (Dec. 17): Inactive (healthy scratch).
- ▶Vs. Minnesota (Dec. 23): Inactive (healthy scratch).

# 62 Lucas Patrick, G, First Year, Duke

- Spent the entire 2016 on Green Bay's practice squad after originally signing with the team as an undrafted free agent in June 2016.
- Lettered four years at Duke, seeing action in 44 games with 26 starts. Finished out his career with 21 consecutive starts at LG.
- **2017 SEASON:** Has played in 11 games with one start, seeing action on offense and special teams.
- ▶Vs. Seattle (Sept. 10): Inactive (healthy scratch).
- ▶ At Atlanta (Sept. 17): Played seven snaps on special teams.
- ▶Vs. Cincinnati (Sept. 24): Appeared on five plays on special teams.
- ▶Vs. Chicago (Sept. 28): Made his first NFL start, opening at LG with G Lane Taylor shifting to LT in place of an injured David Bakhtiari (hamstring)...Played all 55 snaps and helped to block for Rodgers as he threw a season-high four TD passes on 18-of-26 passing for 179 yards.
- ▶At Dallas (Oct. 8): Appeared on five plays on special teams.
- ► At Minnesota (Oct. 15): Played LG for the second half (38 snaps) in place of an injured Taylor (knee/ankle) and after Justin McCray moved to RT in place of an injured Bryan Bulaga (concussion).
- ▶Vs. New Orleans (Oct. 22): Appeared on four plays on special teams.
- ▶Vs. Detroit (Nov. 6): Played four snaps on special teams.
- ►At Chicago (Nov. 12): Appeared on nine plays on special teams.
- ►Vs. Baltimore (Nov. 19): Played five snaps on special teams and saw defensive action for the first time in his NFL career, appearing on one snap at DT late in the fourth quarter.
- ►At Pittsburgh (Nov. 26): Inactive (hand).
- ▶Vs. Tampa Bay (Dec. 3): Inactive (hand).
- ▶At Cleveland (Dec. 10): Dressed, but did not play.
- ▶At Carolina (Dec. 17): Played four snaps on special teams.
- ▶Vs. Minnesota (Dec. 23): Came in at RG on the second play from scrimmage after T Jason Spriggs sustained a knee injury and McCray moved from RG to RT...Played the final 66 snaps of the game at RG, helping to protect QB Brett Hundley as the line allowed just one sack on the evening.

#### 59 Taybor Pepper, LS, Rookie, Michigan State

- Was with the Packers during the offseason in 2017 and also spent time with the Baltimore Ravens during the 2017 preseason.
- Served as the long snapper at Michigan State for four seasons (2012-15), appearing in 54 career games with the Spartans.
- **2017 SEASON:** Played in four games...Was signed by Green Bay on Sept. 25...Was placed on injured reserve on Nov. 3 after sustaining a foot injury in practice on Nov. 2.
- ▶Vs. Chicago (Sept. 28): Made his NFL debut, snapping for Mason

Crosby's five extra points and Justin Vogel's five punts.

- ► At Dallas (Oct. 8): Handled snapping duties for all punts and placements.
- ►At Minnesota (Oct. 15): Snapped for Crosby's 26-yard FG and for Vogel's six punts, including his career-high four inside the 20.
- ▶Vs. New Orleans (Oct. 22): Snapped for Crosby's 46-yard FG and Vogel's five punts (46.2-yard net, 47.6-yard gross).

### 53 Nick Perry, LB, 6th Year, Southern California

- Appeared in 14 games with 12 starts in 2016 and led the team with a career-high 11 sacks, which was tied for No. 8 in the NFL. Also posted a career-best 60 tackles (43 solo), 15 QB hits (No. 2 on the team), four passes defensed and the first INT of his career.
- Has registered a two-sack game in each of the last four seasons (2013-2016), the only Packer to do so over that span.
- His seven career postseason sacks rank No. 3 in franchise history (since 1982) behind LB Clay Matthews (11) and DE Reggie White (eight). Since entering the league in 2012, Perry's seven postseason sacks are the most in the NFL over that span.
- Tied the franchise record for sacks in a single postseason (Matthews, 2010) with 3.5 in the 2015 playoffs.
- **2017 SEASON:** Has played in 12 games with 11 starts and has posted 44 tackles (28 solo), seven sacks (No. 2 on the team), eight tackles for a loss (No. 4 on the team), a forced fumble, a fumble recovery, a team-best 16 QB hits, a team-high 22 QB pressures and a pass defensed.
- ▶Vs. Seattle (Sept. 10): Started at ROLB and played 42 of 49 snaps, recording seven tackles (three solo), two tackles for a loss, 1.5 sacks, a pass defensed, six QB pressures and four QB hits...It marked his third straight regular-season game with at least one sack and gave him 4.5 sacks over his past three games...On Seattle's third play from scrimmage, knocked back LT Rees Odhiambo to get to QB Russell Wilson as he brought him down for a 6-yard sack on third down...Beat Odhiambo on Seattle's opening play of the second half as he teamed with DT Mike Daniels to sack Wilson for a 10-yard loss.
- ►At Atlanta (Sept. 17): Started at ROLB and appeared on 53 of 58 snaps, finishing with four tackles (three solo), three QB hits and two QB pressures.
- ▶Vs. Cincinnati (Sept. 24): Inactive (hand).
- ▶Vs. Chicago (Sept. 28): Saw 33 snaps of action, playing with a club on his injured hand, and posted four tackles (three solo), a QB hit and a QB pressure.
- ▶At Dallas (Oct. 8): Started at LOLB and appeared on 48 plays, finishing with three tackles (two solo), a sack, a forced fumble, a fumble recovery, two QB pressures and a QB hit...On the final play of the first half, beat T Tyron Smith to sack QB Dak Prescott and force a fumble, one that was recovered by the Cowboys...Was credited with a fumble recovery on the final play of the game when he picked up a lateral thrown by TE Jason Witten
- ►At Minnesota (Oct. 15): Started at LOLB, appearing on 57 snaps and posting three tackles (one solo).
- ▶Vs. New Orleans (Oct. 22): Started at ROLB and registered three tackles (two solo) and a sack...Late in the first half, bowled over T Terron Armstead and drilled QB Drew Brees for a 7-yard sack.
- ►Vs. Detroit (Nov. 6): Opened at ROLB and played 38 snaps, recording three tackles (all solo), a tackle for a loss, and a half-sack...Early in the third quarter, made an inside move to beat T Rick Wagner as he got to QB Matthew Stafford with DE Dean Lowry for a shared 8-yard sack...Later in the third quarter, stopped RB Ameer Abdullah for a 1-yard loss on a run to the left.
- ▶At Chicago (Nov. 12): Started at ROLB and registered a career-high three sacks, becoming the first Packer to post three-plus sacks in a game since LB A.J. Hawk had three at Baltimore on Oct. 13, 2013...In the second quarter, posted two of his sacks in a three-play span, bringing down QB Mitchell Trubisky for a 5-yard loss on first down and then again for a 2-yard loss on third down to force a Chicago punt...Posted his third sack of the afternoon when he chased down Trubisky for an 8-yard loss late in the third quarter...Finished with six tackles (all solo) and a QB pressure.
- ▶Vs. Baltimore (Nov. 19): Started at LOLB and played 39 snaps, post-

ing an assisted tackle, a team-best five QB hits and two QB pressures... Early in the second quarter, blew by LT James Hurst to hit QB Joe Flacco and force an incomplete pass.

- ►At Pittsburgh (Nov. 26): Started at LOLB and played 50 snaps, leading the team with four QB pressures along with two tackles (both assisted) and a QB hit.
- ►Vs. Tampa Bay (Dec. 3): Started at ROLB and appeared on 56 plays, posting a season-high eight tackles (five solo), a team-best three QB pressures and a QB hit.
- ►At Cleveland (Dec. 10): Inactive (shoulder).
- ►At Carolina (Dec. 17): Started at ROLB, but was limited to just 27 snaps due to an ankle injury sustained in the third quarter.
- ▶Vs. Minnesota (Dec. 23): Inactive (ankle/shoulder).

### 41 Lenzy Pipkins, CB, Rookie, Oklahoma State

- Signed by Green Bay as an undrafted free agent in May 2017.
- Played in 47 games with 22 starts over four seasons at Oklahoma State (2016) and Louisiana-Monroe (2013-15).
- **2017 SEASON:** Has played in 11 games, seeing time on defense and special teams...Has posted 11 tackles (six solo), including a tackle for a loss, on defense and a tackle on special teams.
- ▶Vs. Seattle (Sept. 10): Inactive (healthy scratch).
- ►At Atlanta (Sept. 17): Inactive (healthy scratch).
- ►Vs. Cincinnati (Sept. 24): Made his NFL debut, appearing on 17 plays on special teams.
- ▶Vs. Chicago (Sept. 28): Inactive (healthy scratch).
- ►At Dallas (Oct. 8): Inactive (healthy scratch).
- ►At Minnesota (Oct. 15): Saw the most significant action of his career, appearing on 46 plays on defense with several injuries in the secondary... Registered eight tackles (four solo), including a tackle for a loss...Midway through the fourth quarter, came up to tackle RB Jerick McKinnon for a 6-yard loss at the Minnesota 10 on a swing pass from QB Case Keenum... Added a tackle on special teams.
- ►Vs. New Orleans (Oct. 22): Appeared on five plays on special teams. ►Vs. Detroit (Nov. 6): Played one snap on defense and three on special teams.
- ▶At Chicago (Nov. 12): Appeared on 11 plays on special teams.
- ▶Vs. Baltimore (Nov. 19): Played eight snaps on special teams.
- ▶At Pittsburgh (Nov. 26): Appeared on eight plays on special teams.
- ▶Vs. Tampa Bay (Dec. 3): Played 10 snaps on special teams.
- ►At Cleveland (Dec. 10): Appeared on nine plays on special teams.
- ► At Carolina (Dec. 17): Played four snaps on defense and 14 on special teams...Recorded a solo tackle on defense.
- ►Vs. Minnesota (Dec. 23): Appeared on 19 plays on defense and 12 on special teams...Registered two tackles (one solo) on defense...Late in the third quarter, wrapped up RB Latavius Murray on a run to the left for no gain on third-and-goal from the 2, forcing the Vikings to settle for a field goal.

### 23 Damarious Randall, CB, 3rd Year, Arizona State

- Saw action in 10 games with nine starts in 2016 and was tied for No. 2 on the team with three interceptions. Ranked No. 11 in the league with 91 return yards on his INTs.
- Played in 15 games with nine starts (six at LCB, two at RCB, one in the slot) in 2015 and tied for the team lead and No. 2 among NFL rookies with three interceptions, including one he returned for a TD. Finished with a team-best 16 passes defensed.
- Named the NFL's Defensive Rookie of the Month for November 2015, joining CB Casey Hayward (October 2012) as the only Green Bay defensive backs to win the award.
- **2017 SEASON:** Has played in 14 games with 12 starts (six at LCB, five at RCB, one as the third CB) and has posted 60 tackles (48 solo), four tackles for a loss, a career-high four interceptions, a fumble recovery and a teamhigh 13 passes defensed...Is tied for No. 7 in the NFL in interceptions...Has posted three-plus INTs in each of his first three seasons (2015-17), one of only six players in franchise history (since 1940) to do so and the first since CB Tim Lewis (1983-85).
- ▶Vs. Seattle (Sept. 10): Started at RCB and played 40 of 49 snaps,

- finishing with seven tackles (all solo) and a pass defensed...In the third quarter on second-and-goal at the Green Bay 3, broke up a QB Russell Wilson pass in the flat intended for WR Paul Richardson...Helped limit Wilson to a 69.7 passer rating as he completed just 14 of 27 passes for 158 yards with no TDs.
- ►At Atlanta (Sept. 17): Opened at RCB and appeared on 28 plays, posting three tackles (two solo).
- ▶Vs. Cincinnati (Sept. 24): Started at LCB and played 52 of 61 snaps, recording five tackles (four solo) with a tackle for a loss...Late in the first quarter, came up to bring down RB Joe Mixon for a 6-yard loss on a run.
- ▶Vs. Chicago (Sept. 28): Started at LCB and played 29 snaps, posting five tackles (all solo), including a tackle for a loss...Came up to knock RB Tarik Cohen out of bounds for a 1-yard loss on a run late in the first quarter.
- At Dallas (Oct. 8): Played 60 of 74 snaps, posting three tackles (one solo), an interception and two passes defensed...Early in the fourth quarter, intercepted a QB Dak Prescott pass that went off the hands of WR Terrance Williams at the Dallas 21, returning the pick 21 yards for the TD to give the Packers a 28-24 lead...It was the second INT return for a TD in his career and the first for Green Bay since his 43-yard return for a TD at Oakland on Dec. 20, 2015...On the Cowboys' next drive, broke up a deep pass down the sideline from Prescott intended for Williams.
- ▶At Minnesota (Oct. 15): Started at LCB and appeared on 59 plays, posting five tackles (four solo) and an interception...Registered an INT for the second straight game, the second time he has done so in his career (Weeks 8-9, 2015), as he picked off a QB Case Keenum pass late in the second quarter that had been deflected by LB Blake Martinez...Made the interception at the Green Bay 48 and returned it 10 yards to help set up a Mason Crosby FG.
- ▶Vs. New Orleans (Oct. 22): Played 48 snaps and registered two tackles (both solo) and an INT...On the Saints' opening drive, covered WR Brandon Coleman down the seam and came underneath him to intercept QB Drew Brees' pass intended for Coleman in the end zone, marking the third straight game Randall had posted an INT...Became the first Packer to register an INT in three consecutive games since CB Casey Hayward in 2012 (Weeks 5-7).
- ▶Vs. Detroit (Nov. 6): Started as the third CB and played 52 snaps, recording four tackles (all solo), two tackles for a loss, a fumble recovery and a pass defensed...On Detroit's first play from scrimmage, came up from the slot to bring down RB Ameer Abdullah for a 2-yard loss on a run to the left...In the third quarter, posted his first career fumble recovery as he fell on Abdullah's fumble at the Green Bay 27 that was forced by LB Jake Ryan..lt marked his fourth straight game with a takeaway.
- ►At Chicago (Nov. 12): Started at LCB and played 58 of 60 snaps, posting three tackles (all solo).
- ►Vs. Baltimore (Nov. 19): Started at RCB and played 45 snaps, finishing with four tackles (two solo).
- ▶At Pittsburgh (Nov. 26): Started at RCB and appeared on 66 of 74 snaps, posting seven tackles (five solo), an interception and a career-high three passes defensed...Late in the first quarter, made a diving interception off a QB Ben Roethlisberger pass intended for WR Eli Rogers at the Green Bay 45...The INT was his career-high fourth on the season...Also broke up a deep pass intended for Rogers late in the fourth quarter.
- ►Vs. Tampa Bay (Dec. 3): Started at RCB and played 52 snaps, recording four tackles (three solo) and a pass defensed...Late in the first half, got in front of TE Cameron Brate inside the 5-yard line to break up a pass from QB Jameis Winston as the Buccaneers were forced to settle for a FG two plays later...Part of a secondary that limited WRs Mike Evans and DeSean Jackson to a combined four receptions for 57 yards.
- ▶At Cleveland (Dec. 10): Started at LCB and played 57 of 58 snaps, posting three tackles (two solo), including a tackle for a loss, and two passes defensed...Late in the second quarter, tackled RB Duke Johnson Jr. for a 2-yard loss on a running play...On Cleveland's opening drive of the second half, broke up a deep pass intended for WR Josh Gordon on third down to force a punt.
- ►At Carolina (Dec. 17): Started at LCB and played all 75 snaps, recording five tackles (four solo) and a pass defensed...Midway through the third quarter, drilled WR Devin Funchess in the end zone to break up the pass

from QB Cam Newton.

▶Vs. Minnesota (Dec. 23): Inactive (knee).

## 22 Aaron Ripkowski, FB, 3rd Year, Oklahoma

- Appeared in all 16 contests with eight starts in 2016, rushing for 150 yards and two TDs on 34 carries (3.6 avg.) with nine receptions for 46 yards (5.1 avg.) and a TD.
- Was named a Pro Bowl alternate in 2016 and was one of only two Packers (WR Jeff Janis) to post a rushing TD and a receiving TD last season.
- Played in 15 games as a rookie in 2015, seeing action primarily on special teams, and posted nine tackles (tied for No. 4 on the team). Was tied with CB Damarious Randall (15) for the most games played by a Green Bay rookie in '15.
- **2017 SEASON:** Has played in all 15 games with one start, seeing time on offense and special teams...Has rushed for 13 yards on five carries (2.6 avg.) and has seven receptions for 39 yards (5.6 avg.)...Was named a first alternate for the Pro Bowl...Also has registered four tackles on special teams (tied for No. 3 on the team).
- ►Vs. Seattle (Sept. 10): Played 22 snaps on offense and 13 on special teams.
- ►At Atlanta (Sept. 17): Appeared on eight plays on offense, posting a 2-yard reception, and 10 plays on special teams, recording a tackle.
- ►Vs. Cincinnati (Sept. 24): Played three snaps on offense and 11 on special teams.
- ►Vs. Chicago (Sept. 28): Appeared on 13 plays on offense and nine on special teams...Had a 4-yard carry and a 6-yard reception and also made a tackle on special teams.
- ►At Dallas (Oct. 8): Had a 2-yard carry in seven snaps of action on offense...Also appeared on 16 plays on special teams.
- ►At Minnesota (Oct. 15): Played 13 snaps on offense and 15 on special teams...Had one reception for no gain.
- ►Vs. New Orleans (Oct. 22): Appeared on 14 plays on offense and 11 on special teams.
- ▶Vs. Detroit (Nov. 6): Played three snaps on offense and posted a 9-yard reception...Also appeared on 12 plays on special teams and registered a tackle.
- ►At Chicago (Nov. 12): Played 22 snaps on offense and 16 on special teams, carrying the ball twice for 3 yards (1.5 avg.) and adding a 12-yard reception to the Chicago 15 to convert a third-and-1 on the opening drive of the second half...Helped the offense rack up 160 yards rushing on 37 carries (4.3 avg.), coming up the middle to block DL Mitch Unrein on RB Ty Montgomery's 37-yard TD run in the second quarter.
- ►Vs. Baltimore (Nov. 19): Appeared on 10 plays on offense and 11 on special teams...Posted a 6-yard reception.
- ► At Pittsburgh (Nov. 26): Played 12 snaps on offense and 16 on special teams... Had a 4-yard run and posted a tackle on special teams.
- ►Vs. Tampa Bay (Dec. 3): Started for the first time on the season and played 12 snaps on offense...Also appeared on 12 plays on special teams. ►At Cleveland (Dec. 10): Appeared on 11 plays on offense and nine on special teams.
- ►At Carolina (Dec. 17): Played nine snaps on offense and 12 on special teams.
- ▶Vs. Minnesota (Dec. 23): Appeared on 12 plays on offense and 12 on special teams...Posted a 4-yard reception.

### 12 Aaron Rodgers, QB, 13th Year, California

- Ranks No. 1 in NFL history (min. 1,500 attempts) in career passer rating (103.8), interception percentage (1.59) and TD/INT ratio (4.01, 313/78).
- Has posted six seasons (2009, 2011-12, 2014-16) with 500-plus passing attempts and eight or fewer INTs, the most in NFL history ahead of Patriots QB Tom Brady (three) and nine QBs (one).
- Has been named the NFL's Most Valuable Player by *The Associated Press* twice in his career (2011, 2014), one of only eight players in league history to win the award multiple times.
- Is the only quarterback in league history to record a 100-plus passer rating in six consecutive seasons (2009-14), with no other QB doing so in more than four straight seasons. Has posted a 100-plus rating in seven seasons (2009-14, 2016), the most in NFL annals.

- Is one of only four QBs in NFL annals with 35,000-plus passing yards and 2,500-plus rushing yards (Fran Tarkenton, John Elway, Donovan McNabb).
- Is the lone QB in NFL history to throw 40-plus TD passes with seven or fewer INTs in a season, having done it twice in his career (45/6 in 2011, 40/7 in 2016).
- In 142 career regular-season starts (since 2008), has posted 52 games with 300-plus passing yards (No. 3 in the NFL over that span), 82 without an interception (No. 1, min. 15 attempts) and 78 with a 100-plus passer rating (No. 2).
- Has been selected to the Pro Bowl in six of the last eight seasons (2009, 2011-12, 2014-16).
- In the franchise record books, holds seven of the top eight single-season marks for passer rating (2009-14, 2016), four of the top six for passing TDs (2011-12, 2014, 2016), six of the top seven for completion percentage (2010-14, 2016) and four of the top six for passing yards (2009, 2011, 2014, 2016).
- **2017 SEASON:** Has started seven games on the season and has completed 154 of 238 passes (64.7 percent) for 1,675 yards and 16 TDs with six INTs for a 97.2 passer rating...Through Week 6, was tied for No. 2 in the league in TD passes (13) and ranked No. 2 in TD percentage (6.7)...Has added 126 rushing yards on 24 carries (5.3 avg.)...Was placed on injured reserve on Oct. 20 (collarbone) and was sidelined for seven games (Week 7, Weeks 9-14) before being activated on Dec. 16...Was placed on injured reserve again on Dec. 19.
- ▶Vs. Seattle (Sept. 10): Threw for 311 yards and a TD with one INT on 28-of-42 passing for an 86.5 rating...It marked his fifth 300-yard passing game in his last seven home openers...Dating back to last season, it also marked his third straight 300-yard passing effort, which is tied for the second-longest streak in team history behind his own streak of four games in 2011...Was his 50th career 300-yard passing game, second in franchise history to only Brett Favre (55)...Late in the third quarter, found WR Jordy Nelson for a 32-yard TD pass down the middle of the field on a free play for the Packers (12 men on the field for Seattle)...Completed 6 of 9 passes on third down for 109 yards and a TD for a 145.1 passer rating...Added 21 rushing yards on seven carries (3.0 avg.)...Saw his streak of consecutive attempts without an INT end at 251, the second-longest streak in franchise history behind only QB Bart Starr (294, 1964-65).
- ▶At Atlanta (Sept. 17): Connected on 33 of 50 passes for 343 yards and two TDs with one INT for a 90.7 passer rating...Threw his 300th career TD pass, a 1-yard left-handed shovel pass to RB Ty Montgomery in the fourth quarter, to become the fastest to 300 TD passes in league history by doing so on his 4,742nd career attempt (Peyton Manning, 5,306 attempts) and in his 144th career game (Manning and Dan Marino, 157 games)... Also set the NFL mark for the fewest career INTs at the time of his 300th TD pass with 74, easily besting the previous mark of 115 INTs by Brady... Became just the 11th QB in NFL history to throw 300-plus TD passes as he moved into a tie for No. 10 in league history with John Elway (300)...Dating back to last season, it marked his fourth straight game with 27-plus completions, tied with Favre (Weeks 2-5, 2007) for the longest streak in team history...Earlier in the fourth quarter, found WR Davante Adams down the left sideline for a 33-yard TD on fourth-and-7...Registered his fourth straight 300-yard passing game, which tied the franchise mark he set in 2011...Posted his 11th multi-TD passing game in his last 13 contests.
- ▶Vs. Cincinnati (Sept. 24): Posted his fifth consecutive 300-yard passing game, a franchise record as he surpassed his own mark of four straight games in 2011...Connected on 28 of 42 passes for 313 yards and three TDs with one INT for a 102.6 rating...Has now posted 300-plus passing yards in each of the first three games of the season for the first time in his career...It marked his fifth straight game with 27-plus completions, a franchise record as he bested Favre's mark of four straight in 2007 (Weeks 2-5)...Posted a 122.5 passer rating in the second half/OT, completing 19 of 27 passes for 240 yards and two TDs with no INTs...Posted his first career win against the Bengals, giving him a victory against all 31 other teams in the league...His first TD pass came on the opening drive, a 1-yard throw to a wide-open TE Lance Kendricks off a play-action fake...Threw two TD passes to WR Jordy Nelson, with the second one capping off a 12-play, 75-yard drive that tied the game at 24 and sent it to overtime...Completed nine passes on the game-tying drive, rolling out to his right on the TD to

Nelson as he completed the pass near the pylon just past the outstretched arms of CB Dre Kirkpatrick...On the offense's opening drive in overtime, drew DE Michael Johnson offside on third down, giving the Packers a free play as he found WR Geronimo Allison down the sideline near the Cincinnati 45 before Allison cut it back and took it down the field for a 72-yard gain to the 7-yard line to set up K Mason Crosby's game-winning 27-yard FG two plays later...Added 23 rushing yards on four attempts (5.8 avg.).

▶Vs. Chicago (Sept. 28): Threw four TD passes with no INTs on 18-of-26 passing for 179 yards and a 128.0 passer rating... It marked his fourth career game against the Bears with four-plus TD passes and zero INTs, one of two opponents he has done that against (Minnesota, four games)... According to the Elias Sports Bureau, he joined Brady (five games vs. Buffalo) as the only QBs in league history to have four or more games with four-plus TD passes/zero INTs vs. the same opponent...Joined QB Fran Tarkenton as the only QBs in NFL history to record four games with fourplus TD passes vs. Chicago...Threw two TD passes in the opening 6:04 of the game, the quickest he had thrown two TD passes in his career... Found Adams for a 5-yard score on the Packers' opening drive and then connected with WR Randall Cobb for a 2-yard TD less than a minute later after a Green Bay takeaway...His final two TD passes came to Nelson, a 4-yarder late in the third quarter and then an 8-yard TD early in the fourth. ▶At Dallas (Oct. 8): Threw for 221 vards and three TDs on 19-of-29 passing (65.5 percent), his third straight game with three-plus TD passes... Helped lead the Packers to a 35-31 victory after trailing 21-6 late in the first half, the second time in three games that the Packers overcame a deficit of 14-plus points (first time since 1989)...Capped off Green Bay's opening drive with a 10-yard TD pass to Adams in the back corner of the end zone, the fourth straight game the Packers have scored a TD on their opening possession...On the first play of the fourth quarter, ran a play-action fake and found a wide-open Nelson in the back of the end zone for a 10-yard TD...Led the offense on a nine-play, 75-yard game-winning drive in just 1:02...On third-and-8 from the Dallas 30, broke a tackle attempt by DE Benson Mayowa and then outran DE David Irving as he took it down the left sideline for an 18-yard run to the Dallas 12...Two plays later, found Adams for a 12-yard TD on a back-shoulder throw over CB Jourdan Lewis with 11 seconds remaining to give Green Bay the win...Earned NFC Offensive Player of the Week honors for his performance, the 16th time in his career that he has won the award and the eighth consecutive season that he has earned the honor at least one time.

► At Minnesota (Oct. 15): Started and completed 2 of 4 passes for 18 yards, but sustained a broken right collarbone on the second series on a hit from LB Anthony Barr after he released the ball as he rolled out to his right. ► At Carolina (Dec. 17): Returned to action after missing the previous seven games, completing 26 of 45 passes for 290 yards and three TDs with three INTs for a 71.5 rating...On the final play of the first quarter, found Adams over the middle for a 13-yard TD pass...Late in the first half, rolled to his right and got rid of the ball before being hit by DEs Wes Horton and Mario Addison, connecting with Cobb at the Carolina 23 before he took it the rest of the way for a 33-yard TD...Found TE Richard Rodgers over the middle for a 24-yard TD pass with 2:43 remaining in the game...Added 43 rushing yards on six carries (7.2 avg.), picking up three first downs.

### 82 Richard Rodgers, TE, 4th Year, California

- Is one of only two tight ends in franchise history (Bubba Franks) to register 20-plus catches in each of his first three seasons (2014-16) in the NFL.
- Has not missed a game in his NFL career, appearing in all 62 regularseason games and seven postseason contests since joining the Packers in 2014.
- Had 58 receptions in 2015, becoming just the fourth TE in team history to record 55-plus receptions in a season (Paul Coffman, Jermichael Finley, Jackie Harris).
- Was one of only four TEs in the league in '15 to register 55-plus catches, 500-plus receiving yards and eight or more TD receptions (Rob Gronkowski, Jordan Reed, Gary Barnidge).
- 2017 SEASON: Has played in all 15 games with one start and has 12 catches for 160 yards (13.3 avg.) and a TD.
- ▶Vs. Seattle (Sept. 10): Appeared on five plays on offense and three

on special teams.

- ►At Atlanta (Sept. 17): Played 10 snaps on offense, recording two catches for 22 yards (11.0 avg.)...On Green Bay's opening possession, came out of the backfield and across the field to catch a short pass from QB Aaron Rodgers and pick up 14 yards on third-and-7.
- ►Vs. Cincinnati (Sept. 24): Appeared on 10 plays on offense and 11 on special teams.
- ►Vs. Chicago (Sept. 28): Played 10 snaps on offense and eight on special teams.
- ►At Dallas (Oct. 8): Played six snaps on offense and made a leaping 16-yard catch over CB Orlando Scandrick in the second quarter.
- ►At Minnesota (Oct. 15): Appeared on 11 plays on offense and seven on special teams.
- ►Vs. New Orleans (Oct. 22): Played six snaps on offense and seven on special teams.
- ►Vs. Detroit (Nov. 6): Appeared on 33 plays on offense and registered a 5-yard reception.
- ►At Chicago (Nov. 12): Played 32 snaps on offense and posted an 8-yard reception...Helped block for an offense that registered 160 rushing yards on 37 carries (4.3 avg.).
- ►Vs. Baltimore (Nov. 19): Appeared on 37 plays on offense and posted a 3-yard reception.
- ►At Pittsburgh (Nov. 26): Played 37 snaps and had a season-long 25-yard reception midway through the fourth quarter to start Green Bay's game-tying drive.
- ►Vs. Tampa Bay (Dec. 3): Appeared on 29 offensive plays and posted a 4-yard catch.
- ►At Cleveland (Dec. 10): Played 40 snaps on offense and seven on special teams.
- ▶At Carolina (Dec. 17): Started his first game of the season with the Packers opening with two tight ends, appearing on 38 snaps and posting a season-high four receptions for a season-best 77 yards (19.3 avg.) and a TD...His 19.3-yard receiving average was a career high (min. four receptions)...Late in the fourth quarter, got behind LB Luke Kuechly to make a catch down the sideline from a scrambling Aaron Rodgers, picking up 36 yards to the Carolina 35...Five plays later, got past Kuechly again to make a 24-yard TD catch over the middle...Became the first Green Bay tight end with 75-plus receiving yards in a game on four or fewer receptions since Jermichael Finley had three catches for 75 yards at Baltimore on Oct. 13, 2013.
- ►Vs. Minnesota (Dec. 23): Played just two snaps on offense and three on special teams before sustaining a shoulder injury in the second quarter that would sideline him for the remainder of the game.

### 24 Quinten Rollins, CB, 3rd Year, Miami (Ohio)

- Saw action in 13 games with a career-best 10 starts (four at LCB, six as the third CB) and posted 41 tackles (35 solo), an interception and 11 passes defensed in 2016.
- Played in 14 games with four starts (two at LCB, two at RCB) in 2015, and his two interceptions (one returned for a TD) were tied for No. 3 on the team and tied for No. 4 among NFL rookies.
- Recorded two interceptions vs. St. Louis in Week 5 (2015), becoming the first Green Bay rookie to do so since Casey Hayward had two at Houston on Oct. 14, 2012. Returned the first interception 45 yards for a TD, becoming the first Packers rookie to record a pick-six since S Marques Anderson in 2002 (vs. Detroit, Nov. 10).
- **2017 SEASON:** Played in the first six games with one start and registered 18 tackles (13 solo), a tackle for a loss, two QB hits, a fumble recovery and two passes defensed...Posted three tackles (tied for No. 2 on the team) and a fumble recovery on special teams...Was placed on injured reserve (Achilles) on Oct. 16.
- ▶Vs. Seattle (Sept. 10): Played 46 of 49 snaps on defense, tying for the team lead with a career-high nine tackles (six solo), including two tackles for a loss...Added a pass defensed...Midway through the second quarter, came up to bring down TE Jimmy Graham for a 1-yard loss on a third-down reception as the Seahawks were forced to punt...Late in the second quarter, made a leaping deflection of a pass intended for Graham in the end zone with four seconds remaining to force Seattle to settle for a FG...

Helped limit QB Russell Wilson to a 69.7 passer rating as he completed just 14 of 27 passes for 158 yards with no TDs.

- ►At Atlanta (Sept. 17): Started as the third CB, appearing on 34 snaps, and recorded three tackles (all solo).
- ▶Vs. Cincinnati (Sept. 24): Led the team with two tackles and a fumble recovery on special teams...Late in the first half, blocked CB William Jackson into the returner, WR Alex Erickson, as Erickson muffed the catch and Rollins recovered the ball at the Cincinnati 33 as time expired in the half.
- ►Vs. Chicago (Sept. 28): Played 14 snaps on special teams and one on defense and registered a tackle on special teams.
- ►At Dallas (Oct. 8): Appeared on 29 plays on defense and registered five tackles, a tackle for a loss, a fumble recovery and a QB hit...Midway through the third quarter, came up the middle to tackle RB Ezekiel Elliott for a 2-yard loss...On the next play, tripped up WR Terrance Williams on a bubble screen 2 yards shy of the first-down marker on third-and-12 to force a Dallas punt...Was credited with a fumble recovery on the final play of the game when he recovered a lateral thrown by Cowboys C Travis Frederick.
- ►At Minnesota (Oct. 15): Appeared on 22 plays on defense before sustaining an Achilles injury midway through the second quarter, one that would sideline him for the remainder of the game...Late in the first quarter, dove to break up a QB Case Keenum pass intended for WR Michael Floyd near the sideline...Added an assisted tackle and a QB hit.

### 47 Jake Ryan, LB, 3rd Year, Michigan

- Set career highs with 10 starts and 84 tackles (No. 2 on the team) in 2016.
- Started all three postseason games in 2016 and was tied for No. 2 on the team with 16 tackles (10 solo).
- Played in 14 games with five starts as a rookie, opening at BLB for the final five contests. Registered 47 tackles (32 solo) and a fumble recovery on defense and six tackles on special teams.
- **2017 SEASON:** Has played in 14 games with 11 starts and has registered 81 tackles (63 solo), three tackles for a loss, a forced fumble, a fumble recovery, a pass defensed, a QB pressure and two QB hits...Ranks No. 3 on the team in tackles...Has added a tackle on special teams.
- ►Vs. Seattle (Sept. 10): Started and played five snaps on defense, recording two tackles (one solo), including a tackle for a loss...Late in the first quarter, brought down RB Eddie Lacy for a 2-yard loss on a run...Also saw 19 plays on special teams.
- ►At Atlanta (Sept. 17): Played 17 snaps on defense and posted five tackles (all solo).
- ▶Vs. Cincinnati (Sept. 24): Inactive (hamstring/concussion).
- ▶Vs. Chicago (Sept. 28): Started and played 42 snaps, recording five tackles (two solo), a fumble recovery, a pass defensed, a QB hit and a QB pressure...On Chicago's opening offensive play, recovered a QB Mike Glennon fumble at the Chicago 3 to set up a Green Bay TD, a fumble that was forced by LB Clay Matthews on a sack at the Chicago 14.
- ►At Dallas (Oct. 8): Started and played 37 snaps, ranking No. 2 on the team with a season-high nine tackles (seven solo).
- ►At Minnesota (Oct. 15): Started and appeared on 48 plays, finishing with nine tackles (five solo).
- ►Vs. New Orleans (Oct. 22): Started, but was limited to just 24 snaps as he left the game in the third quarter due to a migraine...Registered two tackles (one solo).
- ▶Vs. Detroit (Nov. 6): Played 18 snaps on defense and registered two tackles (both solo) and a forced fumble, the first of his career...Ripped the ball out from RB Ameer Abdullah on a third-quarter run, forcing a fumble that was recovered by CB Damarious Randall at the Green Bay 27.
- ►At Chicago (Nov. 12): Started and played 29 snaps, finishing with five tackles (four solo) and helping limit the Bears to just 55 rushing yards on 17 attempts (3.2 avg.)...Added a tackle on special teams.
- ►Vs. Baltimore (Nov. 19): Started and appeared on 45 plays, recording eight tackles (all solo)...Late in the first quarter on a third-and-2 at the Green Bay 11, came up to bring down RB Alex Collins for a 3-yard loss on a run to the right as the Ravens were forced to settle for a field goal... Helped limit the Ravens to just 58 rushing yards on 26 carries (2.2 avg.).

- ►At Pittsburgh (Nov. 26): Started and played 52 snaps, recording seven tackles (five solo).
- ▶Vs. Tampa Bay (Dec. 3): Started and played 43 snaps before leaving the game early in the fourth quarter due to a neck injury...Posted his first career sack, coming up to bring down QB Jameis Winston for a 1-yard loss late in the second quarter...Matched his career high with 10 tackles (nine solo) and added a QB hit.
- ►At Cleveland (Dec. 10): Started and appeared on 44 defensive plays, registering six tackles (four solo).
- ►At Carolina (Dec. 17): Played 12 snaps on special teams after being limited during the week due to a knee injury.
- ▶Vs. Minnesota (Dec. 23): Started and played 55 of 65 snaps, tying for the team lead with 11 tackles (10 solo).

### 78 Jason Spriggs, T, 2nd Year, Indiana

- Played in all 16 games with two starts (at right guard) as a rookie in 2016.
   Also saw time at both tackle spots last season.
- Was the only Green Bay rookie on the offensive side of the ball to appear in all 16 regular-season contests last season.
- **2017 SEASON:** Has played in seven games with five starts...Was placed on injured reserve on Sept. 21 and was activated from injured reserve; designated for return on Nov. 18.
- ▶Vs. Seattle (Sept. 10): Appeared on one play on special teams.
- ►At Atlanta (Sept. 17): Inactive due to a hamstring injury he sustained in Week 1 vs. Seattle.
- ►Vs. Baltimore (Nov. 19): Took over at RT late in the third quarter for an injured Justin McCray (knee) and played the final 22 snaps on offense.
- ►At Pittsburgh (Nov. 26): Started at RT for the first time in his career, playing all 55 snaps and helping to protect Hundley as he posted a careerhigh 134.3 passer rating by connecting on 17 of 26 passes for 245 yards and three TDs with no INTs.
- ▶Vs. Tampa Bay (Dec. 3): Started at RT and played all 55 snaps, helping the offense register a season-high 199 rushing yards and two TDs on 29 carries (6.9 avg.)...Blocked for rookie RB Jamaal Williams, who registered a career-high 113 yards and a TD on the ground on 21 attempts (5.4 avg.)...Also helped Hundley rush for a career-high 66 yards, the first time in franchise history (since 1933) that the Packers had a 100-yard rusher and a QB rush for 65-plus yards in the same game...Helped clear holes for the Packers to rush for 128 yards on 16 attempts (8.0 avg.) on first down.
- ►At Cleveland (Dec. 10): Started at RT and played all 76 snaps, helping protect Hundley as he was only sacked once on the afternoon and completed a career-high 35 of 46 passes (76.1 percent) for 265 yards and three TDs with no INTs for a 111.2 rating...Part of an offense that converted 8 of 10 third downs in the second half/overtime.
- ►At Carolina (Dec. 17): Started at RT and played all 70 snaps, helping to block for Rodgers as he threw for 290 yards and three TDs with three INTs on 26-of-45 passing...Helped the Packers rush for 120 yards on 19 attempts (6.3 avg.), the team's first game with 120-plus rushing yards on fewer than 20 attempts since Oct. 18, 2015, vs. San Diego (17-133).
- ▶Vs. Minnesota (Dec. 23): Started at RT, but sustained a knee injury on the first play from scrimmage that would sideline him for the remainder of the game.

### 65 Lane Taylor, G, 5th Year, Oklahoma State

- Started a career-high 16 games at LG last season, one of three Green Bay linemen (David Bakhtiari, Bryan Bulaga) to open every game in 2016.
- Made his first career starts in 2015, opening at RG at Detroit in Week 13 in place of an injured T.J. Lang and at LG in Week 17 vs. Minnesota with Josh Sitton sliding to LT in place of an injured Bakhtiari.
- Played in all 16 contests in 2014, seeing limited action on offense at both guard spots and as an extra lineman, and on special teams.
- Was one of three rookie free agents to make Green Bay's opening-day roster in 2013.
- **2017 SEASON:** Has started all 14 games he has appeared in, opening 12 at LG and two at LT...Has helped the offense rank No. 5 in red-zone scoring (61.0 percent), tied for No. 8 in rushing TDs (13) and tied for No. 4 in 10-play drives (30)...Part of an offense that has posted four 160-yard rushing games, tied for No. 7 in the NFL.

- ►Vs. Seattle (Sept. 10): Started at LG and played all 82 snaps, helping the offense rack up 26 first downs, the top mark by the Packers in a season opener since 2002 (29 vs. Atlanta), and a 39:13 time of possession, the best mark by Green Bay since Week 7 last season vs. Chicago (39:36)... Helped protect QB Aaron Rodgers as he threw for 311 yards and a TD on 28-of-42 passing.
- ► At Atlanta (Sept. 17): Started at LG and played all 76 snaps, helping to protect QB Aaron Rodgers as he threw for 343 yards and two TDs on 33-of-50 passing.
- ▶Vs. Cincinnati (Sept. 24): Started at LG and played 68 of 70 snaps, departing the game for two plays late in the first half due to injury...Helped to block for Rodgers as he posted his franchise-record fifth consecutive 300-yard passing game with 313 yards and three TDs with one INT on 28-of-42 passing for a 102.6 passer rating.
- ▶Vs. Chicago (Sept. 28): Started at LT for the first time in his career, opening in place of an injured David Bakhtiari (hamstring)...Played all 55 snaps, helping to block for Rodgers as he threw a season-high four TD passes on 18-of-26 passing for 179 yards.
- ▶At Dallas (Oct. 8): Started at LT for the second straight game and played all 60 snaps, helping the offense rack up a season-high 160 rushing yards on 25 carries (6.4 avg.), highlighted by a 125-yard effort from rookie RB Aaron Jones on 19 attempts (6.6 avg.)...It marked just the second time in the past 14 seasons (Week 15 at Chicago in 2016) that the Packers rushed for 160-plus yards on 25 or fewer carries...Also helped protect Rodgers as he threw three TD passes, his third straight game with three-plus TD passes.
- ► At Minnesota (Oct. 15): Started at LG, but was limited to just 15 snaps before sustaining a knee/ankle injury early in the second quarter that would sideline him for the remainder of the game.
- ▶Vs. New Orleans (Oct. 22): Inactive (ankle).

yards and a TD for a 110.8 passer rating.

- ►Vs. Detroit (Nov. 6): Started at LG and played all 59 snaps, helping to protect QB Brett Hundley as he completed 26 of 38 passes for 245 yards. ►At Chicago (Nov. 12): Started at LG and played all 66 snaps, helping the offense rush for 160 yards on 37 carries (4.3 avg.), the most rushing yards allowed by the Bears on the season...Blocked LB Christian Jones to help spring RB Ty Montgomery on his 37-yard TD run early in the second quarter...Helped protect Hundley as he completed 18 of 25 passes for 212
- ▶Vs. Baltimore (Nov. 19): Started at LG and played all 67 snaps.
- ► At Pittsburgh (Nov. 26): Started at LG and played all 55 snaps, helping to protect Hundley as he posted a career-high 134.3 passer rating by connecting on 17 of 26 passes for 245 yards and three TDs with no INTs.
- ►Vs. Tampa Bay (Dec. 3): Started at LG and played all 55 snaps, helping the offense register a season-high 199 rushing yards and two TDs on 29 carries (6.9 avg.)...Blocked for rookie RB Jamaal Williams, who registered a career-high 113 yards and a TD on the ground on 21 attempts (5.4 avg.)...Also helped Hundley rush for a career-high 66 yards, the first time in franchise history (since 1933) that the Packers had a 100-yard rusher and a QB rush for 65-plus yards in the same game...Helped clear holes for the Packers to rush for 128 yards on 16 attempts (8.0 avg.) on first down.

  ►At Cleveland (Dec. 10): Started at LG and played all 76 snaps help-
- ►At Cleveland (Dec. 10): Started at LG and played all 76 snaps, helping protect Hundley as he was only sacked once on the afternoon and completed a career-high 35 of 46 passes (76.1 percent) for 265 yards and three TDs with no INTs for a 111.2 rating...Part of an offense that converted 8 of 10 third downs in the second half/overtime.
- ▶At Carolina (Dec. 17): Started at LG and played all 70 snaps, helping to block for Rodgers as he threw for 290 yards and three TDs with three INTs on 26-of-45 passing...Helped the Packers rush for 120 yards on 19 attempts (6.3 avg.), the team's first game with 120-plus rushing yards on fewer than 20 attempts since Oct. 18, 2015, vs. San Diego (17-133).
- ►Vs. Minnesota (Dec. 23): Started at LG and played all 67 snaps, helping to protect Hundley as the line allowed just one sack on the evening.

#### 48 Joe Thomas, LB, 3rd Year, South Carolina State

- In 2016, set career highs in games played (16), starts (seven), total tackles (77, No. 4 on the team), solo tackles (62) and passes defensed (eight), while also registering the first interception and fumble recovery of his career.
- Played in all three 2016 postseason contests with two starts, tying for No.

- 4 on the team with 13 total tackles.
- Was with the Packers during the 2015 offseason and preseason before being waived on Sept. 5, 2015. Was signed to Green Bay's 53-man roster on Sept. 21, 2015, from the Dallas Cowboys' practice squad and played in 14 games and both postseason contests.
- Entered the league with the Packers as an undrafted free agent in May 2014. Was on Green Bay's practice squad for the final eight games of the 2014 regular season and both playoff contests.
- **2017 SEASON:** Has played in 11 games with one start, seeing time on defense and special teams...Has posted 14 tackles (nine solo), a half-sack and a pass defensed...Has added two tackles on special teams.
- ►Vs. Seattle (Sept. 10): Appeared on five plays on defense and 19 on special teams.
- ►At Atlanta (Sept. 17): Played 14 snaps on defense and 19 on special teams...On Atlanta's second series, eluded a block from RB Tevin Coleman to get to QB Matt Ryan for a shared 11-yard sack with LB Clay Matthews on third down...Finished with two tackles (both solo).
- ►Vs. Cincinnati (Sept. 24): Appeared on 14 plays on defense and posted a tackle on special teams.
- ▶Vs. Chicago (Sept. 28): Played five snaps on defense and eight on special teams before departing the game in the second quarter due to an ankle injury...On a third-and-17 early in the second quarter, ran down the seam to make a leaping breakup of a QB Mike Glennon pass intended for WR Joshua Bellamy at the Green Bay 1-yard line, forcing a Chicago punt.
- ►At Dallas (Oct. 8): Inactive (ankle).
- ►At Minnesota (Oct. 15): Inactive (ankle).
- ▶Vs. New Orleans (Oct. 22): Inactive (ankle).
- ▶Vs. Detroit (Nov. 6): Inactive (ankle).
- ►At Chicago (Nov. 12): Returned to action after missing four games, appearing on 12 plays on special teams.
- ▶Vs. Baltimore (Nov. 19): Played 18 snaps on special teams.
- ▶ At Pittsburgh (Nov. 26): Appeared on 18 plays on special teams.
- ►Vs. Tampa Bay (Dec. 3): Played 10 snaps on defense and 19 on special teams...Registered a solo tackle on defense.
- ►At Cleveland (Dec. 10): Appeared on 18 plays on special teams.
- ►At Carolina (Dec. 17): Started at inside LB, appearing on 59 of 75 snaps and leading the team with a career-high 11 tackles (six solo)...Early in the fourth quarter, brought down QB Cam Newton for a 3-yard loss on a run to the right...Added a tackle on special teams.
- ▶Vs. Minnesota (Dec. 23): Played 19 snaps on special teams.

### 8 Justin Vogel, P, Rookie, Miami

- Signed by Green Bay as an undrafted free agent in May 2017.
- Appeared in 39 games over three seasons at Miami, posting a 43.0-yard gross average on 183 punts.
- Ranked No. 2 in the Atlantic Coast Conference as a senior in 2016 with a career-high 43.8-yard gross average.
- **2017 SEASON:** Has played in all 15 games and has registered a 44.4-yard gross average and a 42.0-yard net average on 65 punts with 18 inside the 20...Ranks No. 6 in the league in net punting average and No. 5 in opponent punt-return average (5.1)...Was named an alternate for the Pro Bowl...Has added a tackle on special teams.
- ►Vs. Seattle (Sept. 10): Punted five times in his NFL debut, posting a 43.8-yard gross average with a 42.4-yard net average...Had a long punt of 57 yards in the second quarter and placed one punt inside the 20...On five punts, allowed only one return for 7 yards by WR Tyler Lockett...Became the first undrafted rookie to punt for the Packers in a regular-season game since Chris Hanson in 1999 (Week 1 vs. Oakland).
- ► At Atlanta (Sept. 17): Punted three times on the evening, recording a 39.7-yard average for gross and net with one inside the 20.
- ►Vs. Cincinnati (Sept. 24): Posted a 49.3-yard gross average and a 44.2-yard net average on six punts, including two punts inside the 20... Booted a 61-yarder in the second quarter...Added punts of 54, 53, 51 and 50 yards, giving him five punts of 50-plus yards in the game...Posted a tackle on punt coverage.
- ▶Vs. Chicago (Sept. 28): Registered a career-best (min. four punts) 46.2-yard net average (47.6-yard gross) on five punts, highlighted by a career-long 62-yard punt in the first quarter that was fair caught at the Chicago 15...His net average was tied for the sixth-best posted by a Green

Bay punter in a game since 1976 (min. four punts)...Became the first Green Bay punter since Tim Masthay in 2013 to record a 60-yard punt in back-to-back games.

- ▶At Dallas (Oct. 8): Recorded a 49.0-yard net average and a 48.5-yard gross average on two punts, highlighted by his 59-yard punt in the fourth quarter that was covered for a 1-yard loss by WR Jeff Janis at the Dallas 12, helping to set up CB Damarious Randall's 21-yard INT return for a touchdown two plays later.
- ►At Minnesota (Oct. 15): Posted a 44.7-yard net average on six punts with a career-high four inside the 20-yard line, the most by a Green Bay punter since Tim Masthay registered five inside the 20 vs. Minnesota on Oct. 2, 2014.
- ▶Vs. New Orleans (Oct. 22): Registered a 46.2-yard net average and a 47.6-yard gross average on five punts, his fifth straight game with a net average of 44-plus yards...Posted a 60-yard punt, his fifth straight game with at least one punt of 55-plus yards.
- ►Vs. Detroit (Nov. 6): Punted three times and posted a 42.7-yard gross average and a net average of 39.7 yards with one punt inside the 20.
- ►At Chicago (Nov. 12): Posted a 40.0-yard gross average and a 38.0-yard net average on four punts with one inside the 20.
- ►Vs. Baltimore (Nov. 19): Punted five times on the afternoon, posting a 40.4-yard gross average with a 34.8-yard net average.
- ►At Pittsburgh (Nov. 26): Registered a 48.2-yard gross average with a net average of 46.4 yards on five punts...His 46.4-yard net average was a career high (min. four punts) and the sixth-best mark posted by a Green Bay punter in a game since 1976.
- ►Vs. Tampa Bay (Dec. 3): Posted a 42.3-yard net average and a gross average of 45.3 yards on four punts.
- ►At Cleveland (Dec. 10): Punted four times on the afternoon, recording a 47.8-yard gross average and a net average of 41.5 yards with one punt inside the 20...Posted his first touchback of the season, snapping a streak of 56 consecutive punts without a touchback.
- ►At Carolina (Dec. 17): Punted two times on the afternoon (41.0-yard avg, 38.5-yard net avg.) and placed both inside the 20, including a 32-yard punt in the second quarter that was downed at the Carolina 5.
- ►Vs. Minnesota (Dec. 23): Posted a 38.5-yard gross average with a 36.7-yard net average on six punts.

### 35 Jermaine Whitehead, S, 1st Year, Auburn

- Played in two games for Green Bay in 2016, seeing action on special teams.
- Was on the Packers' practice squad for the other 14 regular-season games and three playoff contests last season.
- Entered the league with the 49ers in May 2015 as an undrafted free agent. Spent most of his rookie campaign on San Francisco's practice squad before being signed to Baltimore's active roster in December 2015. Was inactive for the final two games of that season with the Ravens.
- **2017 SEASON:** Has played in nine games, seeing time on defense and special teams...Has registered six tackles (three solo) and a pass defensed on defense and six tackles on special teams (No. 2 on the team)...Was on Green Bay's practice squad for the first six games before being signed to the active roster on Oct. 21.
- ►Vs. New Orleans (Oct. 22): Appeared on one play on defense and 11 on special teams in his season debut.
- ▶Vs. Detroit (Nov. 6): Played 10 snaps on special teams.
- ►At Chicago (Nov. 12): Saw 12 snaps of action on defense and 14 on special teams...Posted a solo tackle on defense and a tackle on special teams.
- ►Vs. Baltimore (Nov. 19): Appeared on 11 plays on defense and 23 on special teams...Recorded an assisted tackle on defense.
- ► At Pittsburgh (Nov. 26): Played three snaps on defense and 20 on special teams... Posted a tackle on special teams.
- ▶Vs. Tampa Bay (Dec. 3): Appeared on a season-high 23 plays on defense and 22 on special teams...Registered two tackles (one solo) on defense and led the team with a career-high two tackles on special teams... In the second quarter, fielded a Bryan Anger punt at the Tampa Bay 45 that had been deflected by LB Kyler Fackrell, setting the offense up with field position that led to a RB Jamaal Williams 1-yard TD run.
- ▶At Cleveland (Dec. 10): Played 15 snaps on defense and 18 on spe-

- cial teams...Kept Green Bay's opening drive alive by running for 7 yards on a fake punt to convert a fourth-and-2...Took the snap from LS Brett Goode and ran to the left, stiff-arming DB Darius Hillary on his way to a 7-yard gain to the Cleveland 47...Posted a solo tackle on defense and added a tackle on special teams.
- ►At Carolina (Dec. 17): Played 16 snaps on defense and 22 on special teams...Downed a Justin Vogel punt at the Carolina 5 in the second quarter and registered a tackle on special teams...Also recorded an assisted tackle on defense.
- ►Vs. Minnesota (Dec. 23): Appeared on 31 plays on defense and 23 on special teams, posting a pass defensed...Early in the fourth quarter, broke up a third-down pass near the sideline intended for WR Jarius Wright, forcing a Minnesota punt.

### 30 Jamaal Williams, RB, Rookie, Brigham Young

- Finished his career at Brigham Young as the school's all-time leader in rushing yards (3,901), rushing attempts (726) and 100-yard rushing games (16).
- Is one of only four players in school history to register multiple 1,000-yard rushing seasons, posting 1,233 yards in 2013 and a career-best 1,375 yards in 2016.
- Ranked No. 5 in the nation in 2016 in rushing yards per game (137.5) and registered six 100-yard rushing games, including two with 200-plus yards. **2017 SEASON:** Has played in all 15 games with six starts, seeing time on offense and special teams...Has rushed for a team-high 474 yards and four TDs on 131 carries (3.6 avg.) and has made 22 receptions for 231 yards (10.5 avg.) and two TDs...Posted 471 yards from scrimmage in Weeks 11-14, No. 3 among NFL running backs over that span behind only Steelers RB Le'Veon Bell (593) and Saints RB Alvin Kamara (477)...Scored five TDs in Weeks 12-14, tied with Panthers RB Jonathan Stewart for the most in the league over that span...Has posted a rushing TD/receving TD in two games this season, joining Kamara and Chiefs RB Kareem Hunt as the only rookies in the league to accomplish that feat this season...Has also registered two tackles on special teams.
- ►Vs. Seattle (Sept. 10): Had two carries for 9 yards (4.5 avg.) in his NFL debut.
- ►At Atlanta (Sept. 17): Rushed for 6 yards on two carries (3.0 avg.) and posted a 5-yard reception in the fourth quarter, the first catch of his NFL career.
- ►Vs. Cincinnati (Sept. 24): Played five snaps on offense and posted a 6-yard run.
- ►Vs. Chicago (Sept. 28): Rushed for 11 yards on four carries (2.8 avg.) with a 2-yard reception before leaving the game early in the second quarter due to a knee injury and did not return.
- ►At Dallas (Oct. 8): Had one carry for 1 yard.

pass on the final drive.

- ▶At Minnesota (Oct. 15): Played nine snaps on special teams.
- ►Vs. New Orleans (Oct. 22): Appeared on 11 plays on special teams. ►Vs. Detroit (Nov. 6): Posted the first TD of his career, scoring on a 1-yard run up the middle on the final play of the game...Also had two receptions for 31 yards (15.5 avg.), including an 18-yard catch on a screen
- ▶At Chicago (Nov. 12): Saw the most significant action of his career with RBs Aaron Jones (knee) and Ty Montgomery (ribs) sustaining injuries in the first half...Led the team with a career-best 67 rushing yards on a career-high 20 carries (3.4 avg.), with all of his attempts coming in the second half...His 20 carries were the most by a Packer on the season and the most by a Packer in a half since RB Darick Holmes had 21 carries in the second half at the N.Y. Giants on Nov. 15, 1998...Picked up four first downs on the afternoon on the ground and added a 7-yard reception...Also posted a career-high two tackles on special teams.
- ▶Vs. Baltimore (Nov. 19): Made his first NFL start, opening the game with RBs Ty Montgomery (ribs) and Aaron Jones (knee) sidelined due to injuries...Led the team with 57 rushing yards on 18 carries (3.2 avg.) and added a career-high four receptions for 38 yards (9.5 avg.), including a 16-yard catch in the first quarter and a 14-yard grab in the third quarter... His 95 yards from scrimmge were a career high.
- ►At Pittsburgh (Nov. 26): Started for the second straight week, posting 66 yards and a TD on 21 carries (3.1 avg.) with four catches for a career-high 69 yards (17.3 avg.) and a TD...Became only the second rookie

in team history (RB Travis Williams, vs. Pittsburgh, Dec. 17, 1967) to have 65-plus rushing yards and a TD and 65-plus receiving yards and a TD in a game...His 135 yards from scrimmage were a career high and his five rushing first downs were a caerer best...Late in the first quarter, caught a screen pass from QB Brett Hundley and took it for a 54-yard TD, the longest TD catch by a Green Bay rookie RB since FB Jessie Clark scored on a 75-yard catch vs. Tampa Bay on Oct. 2, 1983...Late in the fourth quarter, scored on a 4-yard run up the middle that would tie the game at 28.

- ▶Vs. Tampa Bay (Dec. 3): Led the offense with a career-high 113 rushing yards and a TD on 21 carries (5.4 avg.) and added two catches for 10 yards (5.0 avg)...Became the first Green Bay rookie to register 120-plus yards from scrimmage in back-to-back games since RB John Brockington in 1971...Posted seven carries of 8-plus vards, highlighted by his careerlong 25-vard run in the second guarter when he bounced it out to the left and took it down the sideline, stiff-arming CB Ryan Smith toward the end of the run for extra yardage to the Tampa Bay 20...Four plays later, scored on a 1-yard TD run, giving him three TDs (two rushing, one receiving) in his last two games...On Green Bay's game-winning drive in OT, posted a 9-yard carry to the Tampa Bay 32 and then picked up 12 yards on a pass in the flat on the next play to help set up RB Aaron Jones' 20-yard TD run. ▶At Cleveland (Dec. 10): Started for the fourth straight week, racking up 118 vards from scrimmage as he became the first Green Bay rookie since Billy Howton in 1952 to register 115-plus vards from scrimmage in three consecutive games...Led the team with 49 rushing vards and a TD on 15 carries (3.3 avg.) and caught a career-high seven passes for 69 yards (9.9 avg.) and a TD...The receiving-yardage total matched his career high... Became the first rookie in team history to register a rushing TD/receiving TD twice in a season...On Green Bay's opening series, was split out wide to the right against CB Jason McCourty, getting behind him down the sideline as the Browns blew a coverage and he hauled in a 30-yard TD...Early in the fourth quarter, scored from 1 yard out on third down, taking it around the right end untouched for the TD...The two TDs gave him five over the past three games, the most by a Green Bay rookie over a three-game span since RB Gerry Ellis registered five TDs in 1980 (Weeks 9-11).
- ► At Carolina (Dec. 17): Started and rushed for 30 yards on 10 carries (3.0 avg.), picking up four first downs.
- ▶Vs. Minnesota (Dec. 23): Started and led the team with 58 rushing yards on 15 carries (3.9 avg.).

# **National Football League Game Summary**

NFL Copyright © 2017 by The National Football League. All rights reserved. This summary and play-by-play is for the express purpose of assisting media in their coverage of the game; any other use of this material is prohibited without the written permission of the National Football League.

Updated: 12/24/2017

Start Time: 7:30 PM CST Date: Saturday, 12/23/2017 Minnesota Vikings at Green Bay Packers at Lambeau Field, Green Bay, WI Game Day Weather -Game Weather: Clear Temp: 10° F (-12.2° C) Humidity: 67%, Wind: SW 6 mph Played Outdoor on Turf: DD GrassMaster Wind Chill: 0 Officials Referee: Cheffers, Carl (51) Umpire: Martin, Clay (19) Down Judge: Symonette, Thomas (100) Line Judge: Payne, Kent (79) Field Judge: Robinson, Mearl (31) Side Judge: Freeman, Brad (88) Back Judge: Quirk, Jim (5) Replay Official: Stewart, Charles (0) Lineups Minnesota Vikings **Green Bay Packers** Offense Offense Defense Defense WR 19 A.Thielen LE 99 D.Hunter WR 87 J.Nelson 97 K.Clark IT 71 R.Reiff 92 T.Johnson ΙT 69 D.Bakhtiari DT 76 M.Daniels 62 N.Easton 98 L.Joseph 65 L.Taylor LOLB 55 A.Brooks NT С 65 P.Elflein RE 97 E.Griffen C 63 C.Linsley TI B 47 J.Ryan RG 61 J.Berger MI B 54 E.Kendricks RG 64 J.McCray 50 B.Martinez 74 M.Remmers 55 A.Barr RT 78 J.Spriggs ROLB 51 K.Fackrell RT SLB TE 82 K.Rudolph LCB 26 T.Wavnes TF 84 L.Kendricks I CB 28 J.Hawkins 29 X.Rhodes WR 14 S.Diggs RCB WR 18 R.Cobb RCB 31 D.House WR 11 L.Treadwell CB 23 T.Newman WR 81 G.Allison SS 42 M.Burnett QB 7 C.Keenum SS 34 A.Sendejo QB 7 B.Hundley FS 21 H.Clinton-Dix HB 25 L.Murray FS 22 H.Smith 30 J.Williams S 27 J.Jones **Substitutions Substitutions** K 2 K.Forbath, P 4 R.Quigley, WR 17 J.Wright, WR 18 M.Floyd, CB 20 K 2 M.Crosby, P 8 J.Vogel, WR 11 T.Davis, FB 22 A.Ripkowski, S 25 M.Evans, M.Alexander, RB 21 J.McKinnon, S 27 J.Kearse, FB 30 C.Ham, CB 35 RB 32 D.Mays, RB 33 A.Jones, S 35 J.Whitehead, CB 41 L.Pipkins, CB 44 M.Sherels, LB 40 K.Brothers, S 41 A.Harris, LB 42 B.Gedeon, LS 47 D.Brown, LB 45 V.Biegel, LB 48 J.Thomas, LS 61 B.Goode, G 62 L.Patrick, TE K.McDermott, LB 50 E.Wilson, LB 59 E.Lamur, G 63 D.Isidora, T 69 R.Hill, G 75 82 R.Rodgers, WR 83 J.Janis, WR 89 M.Clark, DT 90 M.Adams, DT 91 Q.Dial, J.Sirles, TE 86 K.Carter, TE 89 D.Morgan, DE 91 S.Weatherly, DT 93 LB 93 R.Gilbert, DE 94 D.Lowry, LB 98 C.Odom S.Stephen, DE 96 B.Robison Did Not Play -Did Not Play — QB 6 J.Callahan, T 74 U.John QB 5 T.Bridgewater Not Active Not Active WR 17 D.Adams, CB 23 D.Randall, LB 52 C.Matthews, LB 53 N.Perry, C 54 QB 1 K.Sloter, WR 13 S.Coley, CB 24 T.Brock, RB 31 M.Brown, T 76 A.Collins, DE 90 T.Bower, DT 94 J.Johnson D.Day, G 73 J.Evans, G/T 77 A.Pankey \_ Field Goals (made ( ) & missed) \_ K.Forbath (49) (20) (27) 2 3 OT 1 4 **Total** 10 0 3 3 0 VISITOR: Minnesota Vikings 16 0 O n 0 0 0 HOME: Green Bay Packers Scoring Plays Time Play Description (Extra Point) (Drive Info) Visitor **Team** Otr Home 8:28 K.Forbath 49 yd. Field Goal (9-39, 3:50) Vikinas 1 3 n 0:56 S.Diggs 4 yd. pass from C.Keenum (K.Forbath kick) (5-68, 2:09) 10 0 **Vikings** 1 3 1:20 K.Forbath 20 yd. Field Goal (12-62, 6:12) 0 Vikings 13 **Vikings** 4 2:56 K.Forbath 27 yd. Field Goal (4-5, 1:00) 16 n

Time: 2:58

Paid Attendance: 78,092

# **Final Individual Statistics**

	Min	nesot	a Viki	ings								Gre	en Ba	y Pac	kers			
RUSHING			ATT	YDS	AVG	3	LG	TD	RUSH	IING				ATT	YDS	AVG	LG	TD
L.Murray			21	69	3.3	3	14	0	J.Willi	ams				15	58	3.9	9	0
J.McKinnon			7	42	6.0	)	17	0	B.Hun	dley				5	48	9.6	24	0
S.Diggs			1	3	3.0	)	3	0	A.Jone	es				3	13	4.3	6	0
C.Keenum			4	-2	-0.5	5	2	0	R.Cob	b				1	-6	-6.0	-6	0
Total			33	112	3.4	1	17	0	Total					24	113	4.7	24	0
PASSING	ATT	СМР	YDS	SK/YD	TD	LG	IN	RT	PASS	ING		ATT	СМР	YDS	SK/YD	TD	LG IN	RT
C.Keenum	25	14	139	3/15	1	23	0	85.2	B.Hun	dley		40	17	130	1/4	0	19 2	30.2
Total	25	14	139	3/15	1	23	0	85.3	Total			40	17	130	1/4	0	19 2	30.2
PASS RECEIVING		TAR	REC	YDS	AVG	3	LG	TD	PASS	RECE	IVING		TAR	REC	YDS	AVG	LG	TD
S.Diggs		8	5	60	12.0	)	20	1	L.Ken	dricks			9	4	36	9.0	19	0
D.Morgan		2	2	26	13.0	)	23	0	R.Cob	b			7	4	22	5.5	10	0
A.Thielen		6	2	24	12.0	)	21	0	M.Cla	<b>k</b>			9	3	36	12.0	19	0
J.McKinnon		2	1	9	9.0	)	9	0	J.Nels	on			5	3	11	3.7	5	0
J.Wright		2	1	8	8.0	)	8	0	J.Jani:	5			2	1	12	12.0	12	0
K.Rudolph		1	1	6	6.0	)	6	0	G.Allis	on			3	1	9	9.0	9	0
L.Murray		1	1	6	6.0	)	6	0	A.Ripl	owski			1	1	4	4.0	4	0
M.Floyd		1	1	0	0.0	)	0	0	J.Willi	ams			3	0	0	0.0	0	0
L.Treadwell		2	0	0	0.0	)	0	0	T.Dav	is			1	0	0	0.0	0	0
Total		25	14	139	9.9	9	23	1	Total				40	17	130	7.6	19	0
INTERCEPTIONS			NO	YDS	AVG	ì	LG	TD	INTE	RCEP	TIONS			NO	YDS	AVG	LG	TD
H.Smith			2	17	8.5	5	17	0										
Total			2	17	8.5	5	17	0	Total					0	0	0	0	0
PUNTING	NO	YDS	AVG	NET	ТВ	3 I	N20	LG	PUNT	ING		NO	YDS	AVG	NET	ТВ	IN20	LG
R.Quigley	7	277	39.6	35.4	C	)	2	50	J.Vog	el		6	231	38.5	36.7	0	1	51
Total	7	277	39.6	35.4	C	)	2	50	Total			6	231	38.5	36.7	0	1	51
PUNT RETURNS		NO	YDS	AVG	FC		LG	TD	PUNT	RETU	JRNS		NO	YDS	AVG	FC	LG	TD
M.Sherels		1	11	11.0	2	2	11	0	T.Dav	is			3	29	9.7	3	12	0
[OUT OF BOUNDS]		3	0	0.0	C	)	0	0	[DOW	NED]			1	0	0.0	0	0	0
Total		1	11	11.0	2	2	11	0	Total				3	29	9.7	3	12	0
KICKOFF RETURN	s	NO	YDS	AVG	FC	2	LG	TD	KICK	OFF R	ETURNS		NO	YDS	AVG	FC	LG	TD
M.Sherels		1	22	22.0	C	)	22	0	T.Dav	is			3	70	23.3	0	34	0
									J.Jani:	5			1	15	15.0	0	15	0
									K.Facl	krell			1	11	11.0	0	11	0
Total		1	22	22.0	C	)	22	0	Total				5	96	19.2	0	34	0
Minnesot	a Vikings																	
FUMBLES	<b>3</b>			FUM	I LO	ST	OV	WN-REC	YDS	TD	FORCED	OPF	P-REC	YDS	TD	OUT	-BDS	
Total				C	)	0		0	0	0	0		0	0	0		0	
	y Packers			F1114		CT	~:	WN 550	VDC	T-	FORCES	000	. DEC	VPC	<b>T</b> D	<u> </u>	BDC	
FUMBLES	•				l LO		OV	WN-REC			FORCED	OPF	P-REC	YDS	TD	OUT	-BDS	
Total				C	)	0		0	0	0	0		0	0	0		0	

# **Final Team Statistics**

	Visitor Vikings	Home Packers
TOTAL FIRST DOWNS	15	12
By Rushing	5	5
By Passing	9	6
By Penalty	1	1
THIRD DOWN EFFICIENCY	4-15-27%	4-15 <b>-</b> 27%
FOURTH DOWN EFFICIENCY	0-0-0%	0-4-0%
TOTAL NET YARDS	236	239
Total Offensive Plays (inc. times thrown passing)	61	65
Average gain per offensive play	3.9	3.7
NET YARDS RUSHING	112	113
Total Rushing Plays	33	24
Average gain per rushing play	3.4	4.7
Tackles for a loss-number and yards	0-0	2-8
NET YARDS PASSING	124	126
Times thrown - yards lost attempting to pass	3-15	1-4
Gross yards passing	139	130
PASS ATTEMPTS-COMPLETIONS-HAD INTERCEPTED	25-14-0	40-17-2
Avg gain per pass play (inc.# thrown passing)	4.4	3.1
KICKOFFS Number-In End Zone-Touchbacks	5-0-0	1-0-0
PUNTS Number and Average	7-39.6	6-38.5
Had Blocked	0	0
FGs - PATs Had Blocked	0-0	0-0
Net Punting Average	35.4	36.7
TOTAL RETURN YARDAGE (Not Including Kickoffs)	28	29
No. and Yards Punt Returns	1-11	3-29
No. and Yards Kickoff Returns	1-22	5-96
No. and Yards Interception Returns	2-17	0-0
PENALTIES Number and Yards	2-10	6-79
FUMBLES Number and Lost	0-0	0-0
TOUCHDOWNS	1	0
Rushing	0	0
Passing	1	0
EXTRA POINTS Made-Attempts	1-1	0-0
Kicking Made-Attempts	1-1	0-0
FIELD GOALS Made-Attempts	3-3	0-0
RED ZONE EFFICIENCY	1-3-33%	0-2-0%
GOAL TO GO EFFICIENCY	1-2-50%	0-0-0%
SAFETIES	0	0
FINAL SCORE	16	0
TIME OF POSSESSION	31:37	28:23

# **Ball Possession And Drive Chart**

### **Minnesota Vikings**

#	Time Recd	Time Lost		How Ball Obtained	Drive Began	# Play	Yds Gain	Yds Pen	Net Yds	1st Down	Last Scrm	How Given Up
1	12:18	8:28	3:50	Punt	MIN 30	9	39	0	39	2	GB 31	Field Goal
2	6:20	4:41	1:39	Punt	MIN 28	3	-1	0	-1	0	MIN 27	Punt
3	3:05	0:56	2:09	Punt	MIN 32	5	29	39	68	4	* GB 4	Touchdown
4	12:30	11:00	1:30	Punt	MIN 21	3	6	0	6	0	MIN 27	Punt
5	9:39	4:51	4:48	Punt	MIN 11	7	32	5	37	2	MIN 48	Punt
6	1:01	0:16	0:45	Interception	MIN 22	3	9	0	9	0	MIN 31	Punt
7	15:00	11:58	3:02	Kickoff	MIN 23	5	25	5	30	1	GB 47	Punt
8	7:32	1:20	6:12	Downs	MIN 36	12	62	0	62	4	* GB 2	Field Goal
9	14:53	13:32	1:21	Punt	MIN 27	3	0	0	0	0	MIN 27	Punt
10	10:04	6:40	3:24	Downs	MIN 14	7	34	0	34	2	MIN 48	Punt
11	3:56	2:56	1:00	Downs	GB 14	4	5	0	5	0	* GB 9	Field Goal
12	1:57	0:00	1:57	Interception	GB 48	3	-4	0	-4	0	MIN 49	End of Game

(382) Average MIN 32

### **Green Bay Packers**

#	Time Recd	Time Lost		How Ball Obtained	Drive Began	# Play	Yds Gain	Yds Pen	Net Yds	1st Down	Last Scrm	How Given Up
1	15:00	12:18	2:42	Kickoff	GB 30	5	17	0	17	1	GB 47	Punt
2	8:28	6:20	2:08	Kickoff	GB 28	3	4	0	4	0	GB 32	Punt
3	4:41	3:05	1:36	Punt	GB 28	3	7	0	7	0	GB 35	Punt
4	0:56	12:30	3:26	Kickoff	GB 22	6	17	0	17	1	GB 39	Punt
5	11:00	9:39	1:21	Punt	GB 38	3	8	0	8	0	GB 46	Punt
6	4:51	1:01	3:50	Punt	GB 23	8	57	5	62	3	* MIN 15	Interception
7	0:16	0:00	0:16	Punt	GB 35	2	0	0	0	0	GB 35	End of Half
8	11:58	7:32	4:26	Punt	GB 15	11	49	0	49	3	MIN 36	Downs
9	1:20	14:53	1:27	Kickoff	GB 35	3	-3	0	-3	0	GB 32	Punt
10	13:32	10:04	3:28	Punt	GB 47	7	40	0	40	2	* MIN 13	Downs
11	6:40	3:56	2:44	Punt	GB 5	10	24	-15	9	2	GB 29	Downs
12	2:56	1:57	0:59	Kickoff	GB 34	4	19	-10	9	0	GB 43	Interception

(340) Average GB 28

<sup>\*</sup> inside opponent's 20

Time of	Possession by Quarter	1st	2nd	3rd	4th	ОТ	Total
Visitor	Minnesota Vikings	7:38	7:03	9:14	7:42		31:37
Home	Green Bay Packers	7:22	7:57	5:46	7:18		28:23

Vikings: 1 - MIN 23

Packers: 5 - GB 30

**Kickoff Drive No.-Start Average** 

# **Final Defensive Statistics**

Minnesota Vikings			Re	egular	Defens	ive Pl	lays					S	Special '	Team	ıs			Misc		
	TKL	AST	СОМВ	SK	/ YDS	TFL	Q	IN	PD	FF	FR	TKL	AST	FF	FR	BL	TKL	AST	FF	FR
H.Smith	6	2	8	0	0	1	0	2	2	0	0	0	0	0	0	0	0	0	0	0
E.Kendricks	5	3	8	0	0	0	0	0	0	0	0	0	0	0	0	0	0	0	0	0
X.Rhodes	5	0	5	0	0	0	0	0	0	0	0	0	0	0	0	0	0	0	0	0
A.Sendejo	3	2	5	0	0	0	0	0	0	0	0	0	0	0	0	0	0	0	0	0
T.Newman	4	0	4	0	0	0	0	0	0	0	0	0	0	0	0	0	0	0	0	0
D.Hunter	3	1	4	0	0	0	0	0	0	0	0	0	0	0	0	0	0	0	0	0
T.Waynes	3	0	3	1	4	1	1	0	1	0	0	0	0	0	0	0	0	0	0	0
A.Barr	3	0	3	0	0	0	0	0	0	0	0	0	0	0	0	0	0	0	0	0
L.Joseph	2	1	3	0	0	0	1	0	0	0	0	0	0	0	0	0	0	0	0	0
B.Gedeon	2	1	3	0	0	0	0	0	0	0	0	1	0	0	0	0	0	0	0	0
E.Griffen	1	0	1	0	0	0	1	0	0	0	0	0	0	0	0	0	0	0	0	0
M.Alexander	1	0	1	0	0	1	0	0	0	0	0	0	1	0	0	0	0	0	0	0
S.Stephen	1	0	1	0	0	0	0	0	0	0	0	0	0	0	0	0	0	0	0	0
B.Robison	1	0	1	0	0	0	0	0	0	0	0	0	0	0	0	0	0	0	0	0
T.Johnson	0	1	1	0	0	0	1	0	0	0	0	0	0	0	0	0	0	0	0	0
S.Weatherly	0	0	0	0	0	0	0	0	0	0	0	2	0	0	0	0	0	0	0	0
C.Ham	0	0	0	0	0	0	0	0	0	0	0	2	0	0	0	0	0	0	0	0
J.Kearse	0	0	0	0	0	0	0	0	0	0	0	1	0	0	0	0	0	0	0	0
A.Harris	0	0	0	0	0	0	0	0	0	0	0	1	0	0	0	0	0	0	0	0
K.Brothers	0	0	0	0	0	0	0	0	0	0	0	1	0	0	0	0	0	0	0	0
Total	40	11	51	1	4	3	4	2	3	0	0	8	1	0	0	0	0	0	0	0

TKL = Tackle AST = Assist COMB = Combined QH=QB Hit IN = Interception PD = Pass Defense FF = Forced Fumble FR = Fumble Recovery

<b>Green Bay Packers</b>			R	egular	Defens	ive Pla	ays					S	pecial '	Геат	s			Misc		
	TKL	AST	СОМВ	SK	/ YDS	TFL	QH	IN	PD	FF	FR	TKL	AST	FF	FR	BL	TKL	AST	FF	FR
J.Ryan	10	1	11	0	0	0	0	0	0	0	0	0	0	0	0	0	0	0	0	0
B.Martinez	6	5	11	0	0	0	0	0	0	0	0	0	0	0	0	0	0	0	0	0
J.Jones	5	1	6	0	0	0	0	0	0	0	0	0	0	0	0	0	0	0	0	0
K.Clark	2	3	5	2	11	2	2	0	0	0	0	0	0	0	0	0	0	0	0	0
J.Hawkins	2	3	5	0	0	0	0	0	0	0	0	0	0	0	0	0	0	0	0	0
H.Clinton-Dix	4	0	4	0	0	0	0	0	1	0	0	0	0	0	0	0	0	0	0	0
K.Fackrell	3	0	3	1	4	1	1	0	0	0	0	0	0	0	0	0	0	0	0	0
M.Burnett	2	1	3	0	0	0	0	0	0	0	0	0	0	0	0	0	0	0	0	0
D.Lowry	2	0	2	0	0	0	1	0	1	0	0	0	0	0	0	0	0	0	0	0
A.Brooks	1	1	2	0	0	0	0	0	0	0	0	0	0	0	0	0	0	0	0	0
L.Pipkins	1	1	2	0	0	0	0	0	0	0	0	0	0	0	0	0	0	0	0	0
D.House	1	0	1	0	0	0	0	0	1	0	0	0	0	0	0	0	0	0	0	0
Q.Dial	1	0	1	0	0	0	0	0	0	0	0	0	0	0	0	0	0	0	0	0
C.Odom	1	0	1	0	0	0	0	0	0	0	0	0	0	0	0	0	0	0	0	0
R.Gilbert	0	0	0	0	0	0	2	0	0	0	0	0	0	0	0	0	0	0	0	0
J.Whitehead	0	0	0	0	0	0	0	0	1	0	0	0	0	0	0	0	0	0	0	0
M.Evans	0	0	0	0	0	0	0	0	0	0	0	1	0	0	0	0	0	0	0	0
V.Biegel	0	0	0	0	0	0	0	0	0	0	0	1	0	0	0	0	0	0	0	0
C.Linsley	0	0	0	0	0	0	0	0	0	0	0	0	0	0	0	0	1	0	0	0
L.Kendricks	0	0	0	0	0	0	0	0	0	0	0	0	0	0	0	0	1	0	0	0
Total	41	16	57	3	15	3	6	0	4	0	0	2	0	0	0	0	2	0	0	0

# **First Half Summary**

PERIOD SCORES

TIME OF POSSESSION

		Scoling Flays	
		———— Scoring Plays —	
Packers	0 0 = 0	Packers	15:19
Vikings	10 0 = 10	Vikings	14:41

Team	Qtr	Time	Play Description (Extra Point) (Drive Info)	Visitor	Home
Vikings	1	8:28	K.Forbath 49 yd. Field Goal (9-39, 3:50)	3	0
Vikings	1	0:56	S.Diggs 4 yd. pass from C.Keenum (K.Forbath kick) (5-68, 2:09)	10	0

	Minnesota Vikings	Green Bay Packers
TOTAL FIRST DOWNS	8	5
First Downs Rushing-Passing-by Penalty	2 - 5 - 1	2 - 2 - 1
THIRD DOWN EFFICIENCY	2-7-29%	1-7-14%
TOTAL NET YARDS	114	110
Total Offensive Plays	29	30
NET YARDS RUSHING	52	61
NET YARDS PASSING	62	49
Gross Yards Passing	75	49
Times thrown-yards lost attempting to pass	2-13	0-0
Pass Attempts-Completions-Had Intercepted	14 - 9 - 0	16 - 10 - 1
Punts-Number and Average	4 - 40	5 - 38
Penalties-Number and Yards	1 - 5	2 - 44
Fumbles-Number and Lost	0 - 0	0 - 0
Red Zone Efficiency	1-1-100%	0-1-0%
Average Drive Start	MIN 24	GB 29

go = o o.u																	
	М	innesot	a Vikir	ngs						Gre	en Bay	Packe	ers				
RUSHING			ATT	YDS	AVO	G	LG	TD	RUSHING			ATT	YDS	AVG	ì	LG	TD
L.Murray			9	36	4.0	0	11	0	J.Williams			7	29	4.1		9	0
J.McKinnon			3	13	4.	3	7	0	B.Hundley			3	25	8.3	3	24	0
S.Diggs			1	3	3.	0	3	0	A.Jones			3	13	4.3	3	6	0
									R.Cobb			1	-6	-6.0	)	-6	0
Total			13	52	4.0	0	11	0	Total			14	61	4.4	ŀ	24	0
PASSING	ATT	СМР	YDS	SK/YD	TD	LG	IN	RT	PASSING	ATT	СМР	YDS	SK/YD	TD	LG	IN	RT
C.Keenum	14	9	75	2/13	1	20	0	101.8	B.Hundley	16	10	49	0/0	0	10	1	40.9
Total	14	9	75	2/13	1	20	0	101.8	Total	16	10	49	0/0	0	10	1	40.9
PASS RECEIVING		TAR	REC	YDS	AVO	G	LG	TD	PASS RECEIVING		TAR	REC	YDS	AVG	ì	LG	TD
S.Diggs		5	4	49	12.	3	20	1	R.Cobb		4	4	22	5.5	5	10	0
J.McKinnon		2	1	9	9.0	0	9	0	J.Nelson		5	3	11	3.7	7	5	0
J.Wright		1	1	8	8.0	0	8	0	L.Kendricks		3	2	12	6.0	)	8	0
K.Rudolph		1	1	6	6.0	0	6	0	A.Ripkowski		1	1	4	4.0	)	4	0
A.Thielen		3	1	3	3.0	0	3	0	G.Allison		1	0	0	0.0	)	0	0
M.Floyd		1	1	0	0.0	0	0	0	M.Clark		1	0	0	0.0	)	0	0
L.Treadwell		1	0	0	0.0	0	0	0	J.Williams		1	0	0	0.0	)	0	0
Total		14	9	75	8.3	3	20	1	Total		16	10	49	4.9	)	10	0

Minnesota Vikings		Regular Defensive Plays										Spe	cial Te	ams				Misc		
	TKL	AST	СОМВ	SK	/ YDS	TFL	Q	IN	PD	FF	FR	TKL	AST	FF	FR	BL	TKL	AST	FF	FR
E.Kendricks	4	2	6	0	0	0	0	0	0	0	0	0	0	0	0	0	0	0	0	0
X.Rhodes	4	0	4	0	0	0	0	0	0	0	0	0	0	0	0	0	0	0	0	0
A.Sendejo	2	2	4	0	0	0	0	0	0	0	0	0	0	0	0	0	0	0	0	0
H.Smith	3	0	3	0	0	1	0	1	1	0	0	0	0	0	0	0	0	0	0	0
Total	13	4	17	0	0	1	0	1	1	0	0	0	0	0	0	0	0	0	0	0

# **First Half Summary**

<b>Green Bay Packers</b>			R	egular	Defens	ive Pla	ays				Special Teams M				Misc	Misc				
	TKL	AST	СОМВ	SK	/ YDS	TFL	QН	IN	PD	FF	FR	TKL	AST	FF	FR	BL	TKL	AST	FF	FR
J.Jones	5	1	6	0	0	0	0	0	0	0	0	0	0	0	0	0	0	0	0	0
B.Martinez	3	2	5	0	0	0	0	0	0	0	0	0	0	0	0	0	0	0	0	0
J.Ryan	4	0	4	0	0	0	0	0	0	0	0	0	0	0	0	0	0	0	0	0
J.Hawkins	1	2	3	0	0	0	0	0	0	0	0	0	0	0	0	0	0	0	0	0
Total	13	5	18	0	0	0	0	0	0	0	0	0	0	0	0	0	0	0	0	0

**First Quarter Play By Play** 12/23/2017

GB wins toss, elects to Receive, and MIN elects to defend the North goal.

K.Forbath kicks 50 yards from MIN 35 to GB 15. J.Janis to GB 30 for 15 yards (J.Kearse, M.Alexander).

1-10-0	GB 30	(14:54) (Shotgun) B.Hundley pass short left to R.Cobb to GB 37 for 7 yards (E.Kendricks). GB-J.Spriggs was injured during the play. He is Out.					
2-3-Gl	В 37	(14:24) (Shotgun) J.Williams up the middle to GB 43 for 6 yards (E.Kendricks, D.Hunter).	R1				
<u>1-10-C</u>	GB 43	(13:49) J.Williams right guard to GB 44 for 1 yard (T.Newman).					
2-9-GI	B 44	(13:14) J.Williams left end to GB 47 for 3 yards (L.Joseph).					
3-6-GI	В 47	(12:30) (Shotgun) B.Hundley pass incomplete deep left to M.Clark (T.Waynes).					
4-6-Gl	B 47	(12:25) J.Vogel punts 23 yards to MIN 30, Center-B.Goode, out of bounds.					
Minnesot	Minnesota Vikings at 12:18						
1-10-N	MIN 30	(12:18) L.Murray left guard to MIN 33 for 3 yards (A.Brooks, B.Martinez).					
2-7-M	IN 33	(11:41) (Shotgun) C.Keenum pass short middle to S.Diggs pushed ob at 50 for 17 yards (J.Jones).	P1				
<u>1-10-5</u>	<u> 0</u>	(11:09) L.Murray left end to GB 49 for 1 yard (J.Ryan).					
2-9-GI	B 49	(10:30) J.McKinnon left tackle to GB 42 for 7 yards (B.Martinez).					
3-2-GI	B 42	(9:49) (Shotgun) C.Keenum pass short right to J.Wright pushed ob at GB 34 for 8 yards (J.Jones).	P2				

# (8:33) K.Forbath 49 yard field goal is GOOD, Center-K.McDermott, Holder-R.Quigley. MIN 3 GB 0, 9 plays, 39 yards, 3:50 drive, 6:32 elapsed

K.Forbath kicks 56 yards from MIN 35 to GB 9. T.Davis to GB 28 for 19 yards (S.Weatherly).

(9:17) L.Murray up the middle to GB 31 for 3 yards (B.Martinez). (8:42) C.Keenum pass incomplete short middle to J.McKinnon (D.Lowry).

(8:37) (Shotgun) C.Keenum pass incomplete deep left to A.Thielen (D.House).

### Green Bay Packers at 8:28, (1st play from scrimmage 8:22)

1-10-GB 28	(8:22) (Shotgun) B.Hundley left end to GB 26 for -2 yards (H.Smith).
2-12-GB 26	(7:43) (Shotgun) B.Hundley pass short left to R.Cobb to GB 26 for no gain (H.Smith).
3-12-GB 26	(7:03) (Shotgun) J.Williams left guard to GB 32 for 6 yards (A.Sendejo; E.Kendricks).
4-6-GB 32	$(6:30)\ J. Vogel\ punts\ 51\ yards\ to\ MIN\ 17,\ Center-B. Goode.\ M. Sherels\ pushed\ ob\ at\ MIN\ 28\ for\ 11\ yards\ (M. Evans).$

# Minnesota Vikings at 6:20

1-10-GB 34

2-7-GB 31 3-7-GB 31

4-7-GB 31

1-10-MIN 28	(6:20) C.Keenum pass incomplete short right to A.Thielen.
2-10-MIN 28	(6:14) (Shotgun) C.Keenum pass short right to S.Diggs pushed ob at MIN 36 for 8 yards (J.Jones; J.Hawkins).
3-2-MIN 36	(5:36) (Shotgun) C.Keenum sacked at MIN 27 for -9 yards (K.Clark).
4-11-MIN 27	(4:55) R.Quigley punts 50 yards to GB 23, Center-K.McDermott. T.Davis to GB 28 for 5 yards (C.Ham).

#### Green Bay Packers at 4:41

1-10-GB 28	(4:41) B.Hundley pass incomplete deep right to J.Nelson.
2-10-GB 28	(4:36) A.Jones right guard to GB 33 for 5 yards (S.Stephen, B.Gedeon).
	Timeout #1 by GB at 03:51.
3-5-GB 33	$(3:51)\ (Shotgun)\ B. Hundley\ pass\ short\ left\ to\ J. Nelson\ to\ GB\ 35\ for\ 2\ yards\ (X. Rhodes).$
4-3-GB 35	(3:15) J. Vogel punts 33 yards to MIN 32, Center-B. Goode, out of bounds.

### Minnesota Vikings at 3:05

2-4-GB 4

1-10-MIN 32	(3:05) L.Murray left guard to MIN 40 for 8 yards (B.Martinez). MIN-N.Easton was injured during the play. His return is Questionable.	
2-2-MIN 40	(2:31) L.Murray up the middle to MIN 44 for 4 yards (J.Ryan).	R3
<u>1-10-MIN 44</u>	(2:07) (No Huddle) L.Murray left end pushed ob at GB 45 for 11 yards (H.Clinton-Dix).	R4
<u>1-10-GB 45</u>	(1:48) (No Huddle) C.Keenum pass incomplete deep right to S.Diggs.	
	PENALTY on GB-J.Hawkins, Defensive Pass Interference, 39 yards, enforced at GB 45 - No Play.	X5
<u>1-6-GB 6</u>	(1:41) (Shotgun) L.Murray left guard to GB 4 for 2 yards (J.Ryan, A.Brooks).	

P6

# MIN 10 GB 0, 5 plays, 68 yards, 1 penalty, 2:09 drive, 14:04 elapsed

K.Forbath extra point is GOOD, Center-K.McDermott, Holder-R.Quigley.

(1:02) D.Isidora reported in as eligible. C.Keenum pass short left to S.Diggs for 4 yards, TOUCHDOWN.

K.Forbath kicks 60 yards from MIN 35 to GB 5. T.Davis to GB 22 for 17 yards (S.Weatherly).

### Green Bay Packers at 0:56, (1st play from scrimmage 0:51)

1-10-GB 22 (:51) A.Jones right guard to GB 24 for 2 yards (H.Smith, E.Kendricks).

Minnesota Vikings vs Green Bay Packers at Lambeau Field

2-8-GB 24 (:16) A.Jones left guard to GB 30 for 6 yards (A.Barr).

END OF QUARTER		Time	First Downs				Efficiencies		
	Score	Poss	R	P	X	T	3 Down	4 Down	
Minnesota Vikings	10	7:38	2	3	1	6	1/3	0/0	
Green Bay Packers	0	7:22	1	0	0	1	0/3	0/0	

	Minnesota Vikings vs Green Bay Packers at Lambeau Field	
Play By Play	Second Quarter	2/23/2017
Green Bay Packers	continued.	
3-2-GB 30	(15:00) (Shotgun) B.Hundley pass short right to R.Cobb ran ob at GB 40 for 10 yards (A.Sendejo).	P2
<u>1-10-GB 40</u>	(14:28) J.Williams left guard to GB 40 for no gain (E.Kendricks).	
2-10-GB 40	(13:46) (Shotgun) B.Hundley pass short left to R.Cobb to GB 45 for 5 yards (T.Newman).	
3-5-GB 45	(13:09) (Shotgun) R.Cobb right end to GB 39 for -6 yards (M.Alexander).	
4-11-GB 39	(12:37) J.Vogel punts 40 yards to MIN 21, Center-B.Goode, fair catch by M.Sherels.	
Minnesota Vikings	s at 12:30	
1-10-MIN 21	(12:30) (Shotgun) J.McKinnon left end to MIN 21 for no gain (K.Fackrell).	
2-10-MIN 21	(12:01) (No Huddle) J.McKinnon right tackle to MIN 27 for 6 yards (J.Ryan, J.Hawkins).	
3-4-MIN 27	(11:16) (Shotgun) C.Keenum pass incomplete short middle to S.Diggs (H.Clinton-Dix) [D.Lowry].	
4-4-MIN 27	(11:12) R.Quigley punts 35 yards to GB 38, Center-K.McDermott, downed by MIN-A.Harris.	
Green Bay Packer	s at 11:00	
1-10-GB 38	(11:00) B.Hundley pass short middle to A.Ripkowski to GB 42 for 4 yards (E.Kendricks).	
2-6-GB 42	(10:16) (Shotgun) B.Hundley pass incomplete short middle to J.Nelson.	
	Timeout #1 by MIN at 10:13.	
3-6-GB 42	(10:13) (Shotgun) B.Hundley pass short right to L.Kendricks pushed ob at GB 46 for 4 yards (D.Hunter).	
4-2-GB 46	(9:46) J.Vogel punts 43 yards to MIN 11, Center-B.Goode, fair catch by M.Sherels.	
Minnesota Vikings	s at 9:39	
1-10-MIN 11	(9:39) C.Keenum pass deep right to S.Diggs to MIN 31 for 20 yards (J.Hawkins).	P7
	Penalty on GB-J.Hawkins, Defensive Pass Interference, declined.	
1-10-MIN 31	(9:11) S.Diggs left end pushed ob at MIN 34 for 3 yards (M.Burnett).	
2-7-MIN 34	(8:39) C.Keenum pass short right to M.Floyd to MIN 34 for no gain (J.Jones).	
3-7-MIN 34	(8:02) (No Huddle, Shotgun) C.Keenum pass short middle to J.McKinnon to MIN 43 for 9 yards (H.Clinton-Dix).	P8
1-10-MIN 43	(7:20) L.Murray up the middle to MIN 46 for 3 yards (B.Martinez; K.Clark).	
2-7-MIN 46	(6:47) (No Huddle) PENALTY on GB, Defensive 12 On-field, 5 yards, enforced at MIN 46 - No Play.	
2-2-GB 49	(6:22) L.Murray up the middle to GB 48 for 1 yard (D.Lowry).	
3-1-GB 48	(5:39) C.Keenum sacked at MIN 48 for -4 yards (K.Fackrell).	
4-5-MIN 48	(4:58) R.Quigley punts 29 yards to GB 23, Center-K.McDermott, fair catch by T.Davis.	
Green Bay Packer		
1-10-GB 23	(4:51) (Shotgun) B.Hundley pass short right to J.Nelson pushed ob at GB 27 for 4 yards (X.Rhodes).	
2-6-GB 27	(4:24) B.Hundley scrambles up the middle ran ob at MIN 49 for 24 yards (X.Rhodes).	R3
1-10-MIN 49	(3:50) (Shotgun) J.Williams up the middle to MIN 40 for 9 yards (A.Sendejo).	
2-1-MIN 40	(3:34) (No Huddle) B.Hundley pass deep middle to J.Nelson to MIN 15 for 25 yards (X.Rhodes). Penalty on MIN-93-S.Stephen, Defensive 12 On field, declined.  Minnesota challenged the pass completion ruling, and the play was REVERSED.  (No Huddle) B.Hundley pass incomplete deep middle to J.Nelson (X.Rhodes).  PENALTY on MIN-S.Stephen, Defensive 12 On-field, 5 yards, enforced at MIN 40 - No Play.	n- X4
1-10-MIN 35	(3:29) (Shotgun) B.Hundley pass short middle to L.Kendricks to MIN 27 for 8 yards (A.Barr, A.Sendejo).	
2-2-MIN 27	(2:52) (Shotgun) B.Hundley pass short right to J.Nelson to MIN 22 for 5 yards (X.Rhodes).	P5
1-10-MIN 22	(2:17) (Shotgun) J.Williams up the middle to MIN 18 for 4 yards (T.Johnson; L.Joseph).	13
Two-Minute Warni	• • • • • • • • • • • • • • • • • • • •	
2-6-MIN 18	(2:00) (Shotgun) B.Hundley scrambles up the middle to MIN 15 for 3 yards (E.Griffen).	
3-3-MIN 15	(1:12) (Shotgun) B.Hundley pass short middle intended for L.Kendricks INTERCEPTED by H.Smith at MIN 5. H.Smith to MIN 22 for 17 yard	le.
Minnesota Vikings	(C.Linsley).	13
1-10-MIN 22	(1:01) (Shotgun) C.Keenum pass short right to K.Rudolph ran ob at MIN 28 for 6 yards (J.Jones).	
2-4-MIN 28	(:56) (Shotgun) C.Keenum pass short middle to A.Thielen to MIN 31 for 3 yards (J.Jones).	
3-1-MIN 31	(:30) (No Huddle, Shotgun) C.Keenum pass incomplete short left to L.Treadwell.	
4-1-MIN 31  Green Bay Packer	(:27) R.Quigley punts 46 yards to GB 23, Center-K.McDermott. T.Davis ran ob at GB 35 for 12 yards (C.Ham). MIN-K.McDermott was injured during the play.	d
1 10 CD 25	(16) (01 4 ) D.H. H	

2-10-GB 35 (:10) (Shotgun) B.Hundley pass incomplete short right to J.Williams.

(:16) (Shotgun) B.Hundley pass incomplete short right to G.Allison.

1-10-GB 35

END OF QUARTER		Time	F	First Downs			<b>Efficiencies</b>		
	Score	Poss	R	P	$\mathbf{X}$	T	3 Down	4 Down	
Minnesota Vikings	10	7:03	0	2	0	2	1/4	0/0	
Green Bay Packers	0	7:57	1	2	1	4	1/4	0/0	

**Third Quarter Play By Play** 12/23/2017

MIN elects to Receive, and GB elects to defend the goal.

M.Crosby kicks 64 yards from GB 35 to MIN 1. M.Sherels to MIN 23 for 22 yards (V.Biegel).

(11:58) J.Williams up the middle to GB 17 for 2 yards (H.Smith).

Minnocoto	Vikings of	15.00	(1st play fro	m scrimmage	14.54)
viinnesota	Vikings at	15:00.	CIST DIAV ITO	m scrimmage	14:54)

	1-10-MIN 23	(14:54) L.Murray up the middle to MIN 25 for 2 yards (D.Lowry).				
	2-8-MIN 25	(14:16) C.Keenum pass deep left to A.Thielen to MIN 46 for 21 yards (D.House).	P			
	<u>1-10-MIN 46</u>	(13:37) (No Huddle) C.Keenum pass incomplete deep middle to S.Diggs (D.House).				
		PENALTY on GB-A.Brooks, Defensive Offside, 5 yards, enforced at MIN 46 - No Play.				
	1-5-GB 49	(13:30) L.Murray right guard to GB 47 for 2 yards (J.Ryan).				
	2-3-GB 47	(12:54) L.Murray right guard to GB 47 for no gain (H.Clinton-Dix).				
	3-3-GB 47	(12:08) (Shotgun) C.Keenum pass incomplete short right to J.Wright (J.Whitehead) [R.Gilbert].				
	4-3-GB 47	(12:04) R.Quigley punts 32 yards to GB 15, Center-D.Morgan, fair catch by T.Davis.				
Gı	reen Bay Packers at 11:58					

### G

1-10-GB 15

2-8-GB 17	(11:28) J.Williams left guard to GB 26 for 9 yards (A.Barr, H.Smith).	R6
<u>1-10-GB 26</u>	(10:51) J.Williams up the middle to GB 27 for 1 yard (B.Gedeon).	
2-9-GB 27	(10:15) B.Hundley scrambles right end to GB 49 for 22 yards (H.Smith).	R7
<u>1-10-GB 49</u>	(9:24) (Shotgun) B.Hundley pass incomplete deep right to T.Davis [T.Johnson].	
2-10-GB 49	(9:19) B.Hundley pass incomplete deep right to R.Cobb.	
3-10-GB 49	(9:11) (Shotgun) B.Hundley pass short right to J.Janis to MIN 39 for 12 yards (T.Newman).	P8
<u>1-10-MIN 39</u>	(8:31) (Shotgun) J.Williams right end to MIN 36 for 3 yards (T.Newman).	
2-7-MIN 36	(7:47) B.Hundley pass incomplete short left to R.Cobb.	
3-7-MIN 36	(7:42) (Shotgun) B.Hundley pass incomplete short middle to L.Kendricks.	
4-7-MIN 36	(7:37) (Shotgun) B.Hundley pass incomplete deep right to M.Clark.	

### Minnesota Vikings at 7:32

1-10-MIN 36	(7:32) C.Keenum pass incomplete deep middle to L.Treadwell.	
2-10-MIN 36	(7:25) L.Murray right guard to 50 for 14 yards (J.Hawkins; B.Martinez).	R10
<u>1-10-50</u>	(7:01) (No Huddle) L.Murray left tackle to GB 48 for 2 yards (J.Ryan).	
2-8-GB 48	(6:17) (Shotgun) C.Keenum pass incomplete deep left to A.Thielen.	
3-8-GB 48	(6:11) (Shotgun) PENALTY on MIN-C.Keenum, Delay of Game, 5 yards, enforced at GB 48 - No Play.	
3-13-MIN 47	(6:11) (Shotgun) C.Keenum pass short right to D.Morgan to GB 30 for 23 yards (K.Fackrell).	P11
<u>1-10-GB 30</u>	(5:40) (No Huddle) J.McKinnon left end to GB 30 for no gain (L.Pipkins).	
	PENALTY on GB-J.Jones, Defensive 12 On-field, 5 yards, enforced at GB 30 - No Play.	
1-5-GB 25	(5:11) (Shotgun) C.Keenum pass short right to L.Murray ran ob at GB 19 for 6 yards (B.Martinez).	P12
<u>1-10-GB 19</u>	(4:35) L.Murray up the middle to GB 18 for 1 yard (Q.Dial).	
2-9-GB 18	(4:00) C.Keenum pass short right to S.Diggs ran ob at GB 7 for 11 yards (J.Hawkins).	P13
<u>1-7-GB 7</u>	(3:24) L.Murray left end to GB 6 for 1 yard (J.Ryan, K.Clark).	
2-6-GB 6	(2:44) (Shotgun) L.Murray left tackle to GB 2 for 4 yards (J.Ryan, L.Pipkins).	
3-2-GB 2	(2:06) (Shotgun) L.Murray left end to GB 2 for no gain (L.Pipkins).	
4-2-GB 2	(1:23) K.Forbath 20 yard field goal is GOOD, Center-D.Morgan, Holder-R.Quigley.	

# MIN 13 GB 0, 12 plays, 62 yards, 1 penalty, 6:12 drive, 13:40 elapsed

K.Forbath kicks 64 yards from MIN 35 to GB 1. T.Davis to GB 35 for 34 yards (B.Gedeon).

### Green Bay Packers at 1:20, (1st play from scrimmage 1:14)

1-10-GB 35	(1:14) B.Hundley pass incomplete short right to G.Allison.
2-10-GB 35	(1:08) B.Hundley scrambles left end ran ob at GB 36 for 1 yard (B.Gedeon).
3-9-GB 36	(:29) (Shotgun) B.Hundley sacked at GB 32 for -4 yards (T.Waynes).

END OF QUARTER		Time	F	irst D	owns		Efficiencies		
	Score	Poss	R	P	X	T	3 Down	4 Down	
Minnesota Vikings	13	9:14	1	4	0	5	1/3	0/0	
Green Bay Packers	0	5:46	2	1	0	3	1/3	0/1	

**Fourth Quarter Play By Play** 12/23/2017 Green Bay Packers continued. 4-13-GB 32 (15:00) J. Vogel punts 41 yards to MIN 27, Center-B. Goode, out of bounds. Minnesota Vikings at 14:53 1-10-MIN 27 (14:53) L.Murray right tackle to MIN 29 for 2 yards (M.Burnett; B.Martinez). 2-8-MIN 29 (14:14) (Shotgun) C.Keenum sacked ob at MIN 27 for -2 yards (K.Clark). 3-10-MIN 27 (13:46) (Shotgun) C.Keenum pass incomplete short left to A.Thielen [K.Clark]. 4-10-MIN 27 (13:42) R.Quigley punts 38 yards to GB 35, Center-D.Morgan. T.Davis to GB 47 for 12 yards (A.Harris). Green Bay Packers at 13:32 1-10-GB 47 (13:32) (Shotgun) J.Williams up the middle to MIN 49 for 4 yards (B.Robison, E.Kendricks). 2-6-MIN 49 (12:51) (Shotgun) B.Hundley pass short right to M.Clark to MIN 39 for 10 yards (T.Waynes). **P9** 1-10-MIN 39 (12:12) (Shotgun) B.Hundley pass deep right to M.Clark to MIN 20 for 19 yards (E.Kendricks). P10 1-10-MIN 20 (11:26) J.Williams left tackle to MIN 14 for 6 yards (L.Joseph). 2-4-MIN 14 (10:53) J.Williams left tackle to MIN 13 for 1 yard (D.Hunter). 3-3-MIN 13 (10:13) (Shotgun) B.Hundley pass incomplete short middle to L.Kendricks. Timeout #1 by GB at 10:09. 4-3-MIN 13 (10:09) (Shotgun) B.Hundley pass incomplete short left to M.Clark. Minnesota Vikings at 10:04 R14 1-10-MIN 14 (10:04) Yard marker changed due to change in possession. J.McKinnon right end pushed ob at MIN 31 for 17 yards (B.Martinez). 1-10-MIN 31 (9:25) C.Keenum pass incomplete deep left to S.Diggs. 2-10-MIN 31 (9:19) (Shotgun) J.McKinnon left guard to MIN 40 for 9 yards (M.Burnett). 3-1-MIN 40 R15 (8:38) C.Keenum up the middle to MIN 42 for 2 yards (B.Martinez). 1-10-MIN 42 (8:05) (No Huddle) J.McKinnon left end to MIN 45 for 3 yards (J.Ryan; B.Martinez). 2-7-MIN 45 (7:27) C.Keenum pass short left to D.Morgan pushed ob at MIN 48 for 3 yards (H.Clinton-Dix). 3-4-MIN 48 (6:52) (Shotgun) C.Keenum pass incomplete short middle to S.Diggs [R.Gilbert]. 4-4-MIN 48 (6:47) R.Quigley punts 47 yards to GB 5, Center-D.Morgan, fair catch by T.Davis. Green Bay Packers at 6:40 1-10-GB 5 (6:40) (Shotgun) B.Hundley pass short right to M.Clark to GB 12 for 7 yards (T.Waynes, H.Smith). 2-3-GB 12 (6:12) (No Huddle, Shotgun) B.Hundley pass incomplete deep left to R.Cobb. 3-3-GB 12 (6:06) (Shotgun) B.Hundley pass short left to L.Kendricks to GB 17 for 5 yards (A.Sendejo). P11 (5:38) (No Huddle, Shotgun) B.Hundley pass incomplete short middle to J.Williams [E.Griffen]. 1-10-GB 17 2-10-GB 17 (5:33) (No Huddle, Shotgun) B.Hundley pass short left to G.Allison to GB 26 for 9 yards (X.Rhodes). 3-1-GB 26 (4:56) (No Huddle, Shotgun) J.Williams right guard to GB 29 for 3 yards (D.Hunter). R12 1-10-GB 29 (4:24) (No Huddle, Shotgun) B.Hundley pass incomplete deep right to L.Kendricks. 2-10-GB 29 (4:13) (No Huddle, Shotgun) B.Hundley pass incomplete short right to J.Williams [L.Joseph]. 3-10-GB 29 (4:09) (Shotgun) B.Hundley pass incomplete deep middle to J.Janis. 4-10-GB 29 (4:03) (Shotgun) B.Hundley pass incomplete deep right to M.Clark. PENALTY on GB, Unsportsmanlike Conduct, 15 yards, enforced at GB 29. Minnesota Vikings at 3:56 1-10-GB 14 (3:56) L.Murray up the middle to GB 13 for 1 yard (J.Ryan). 2-9-GB 13 (3:12) L.Murray right tackle to GB 9 for 4 yards (J.Ryan, K.Clark). Timeout #2 by GB at 03:06. 3-5-GB 9 (3:06) J.McKinnon left end to GB 9 for no gain (C.Odom). Timeout #3 by GB at 03:00. 4-5-GB 9 (3:00) K.Forbath 27 yard field goal is GOOD, Center-D.Morgan, Holder-R.Quigley. MIN 16 GB 0, 4 plays, 5 yards, 1:00 drive, 12:04 elapsed K.Forbath kicks 42 yards from MIN 35 to GB 23. K.Fackrell to GB 34 for 11 yards (K.Brothers). GB-G.Allison was injured during the play. Green Bay Packers at 2:56, (1st play from scrimmage 2:51) 1-10-GB 34 (2:51) (Shotgun) B.Hundley pass incomplete short right to M.Clark.

PENALTY on GB-D.Bakhtiari, Offensive Holding, 10 yards, enforced at GB 34 - No Play.

(2:43) (Shotgun) B.Hundley pass incomplete short right to R.Cobb.

2-10-GB 34

# Minnesota Vikings vs Green Bay Packers at Lambeau Field s deep middle to L.Kendricks to GB 43 for 19 yards (H.Smith).

2-20-GB 24	(2:35) (Shotgun) B.Hundley pass deep middle to L.Kendricks to GB 43 for 19 yards (H.Smith).
3-1-GB 43	(2:11) (No Huddle, Shotgun) B.Hundley pass incomplete deep middle to M.Clark.
4-1-GB 43	(2:04) (Shotgun) B.Hundley pass short right intended for L.Kendricks INTERCEPTED by H.Smith at GB 48. H.Smith to GB 48 for no gain (L.Kendricks).

Two-Minute Warning

# Minnesota Vikings at 1:57

1-10-GB 48	(1:57) C.Keenum kneels to GB 49 for -1 yards.
2-11-GB 49	(1:15) C.Keenum kneels to MIN 49 for -2 yards.
3-13-MIN 49	(:37) C.Keenum kneels to MIN 48 for -1 yards.

END OF QUARTER		Time	First Downs				Efficiencies		
	Score	Poss	R	P	X	T	3 Down	4 Down	
Minnesota Vikings	16	7:42	2	0	0	2	1/5	0/0	
Green Bay Packers	0	7:18	1	3	0	4	2/5	0/3	

# **Miscellaneous Statistics Report**

### Minnesota Vikings vs Green Bay Packers 12/23/2017 at Lambeau Field

### **Ten Longest Plays for Minnesota Vikings**

Yards	Qtr	Play Start	Play Description
23	3	3-13-MIN 47	(6:11) (Shotgun) C.Keenum pass short right to D.Morgan to GB 30 for 23 yards (K.Fackrell).
21	3	2-8-MIN 25	(14:16) C.Keenum pass deep left to A.Thielen to MIN 46 for 21 yards (D.House).
20	2	1-10-MIN 11	(9:39) C.Keenum pass deep right to S.Diggs to MIN 31 for 20 yards (J.Hawkins). Penalty on GB-J.Hawkins, Defensive Pass Interference, declined.
17	1	2-7-MIN 33	(11:41) (Shotgun) C.Keenum pass short middle to S.Diggs pushed ob at 50 for 17 yards (J.Jones).
17	4	1-10-MIN 14	(10:04) Yard marker changed due to change in possession. J.McKinnon right end pushed ob at MIN 31 for 17 yards (B.Martinez).
14	3	2-10-MIN 36	(7:25) L.Murray right guard to 50 for 14 yards (J.Hawkins; B.Martinez).
11	1	1-10-MIN 44	(2:07) (No Huddle) L.Murray left end pushed ob at GB 45 for 11 yards (H.Clinton-Dix).
11	3	2-9-GB 18	(4:00) C.Keenum pass short right to S.Diggs ran ob at GB 7 for 11 yards (J.Hawkins).
9	2	3-7-MIN 34	(8:02) (No Huddle, Shotgun) C.Keenum pass short middle to J.McKinnon to MIN 43 for 9 yards (H.Clinton-Dix).
9	4	2-10-MIN 31	(9:19) (Shotgun) J.McKinnon left guard to MIN 40 for 9 yards (M.Burnett).

### **Ten Longest Plays for Green Bay Packers**

Yards	Qtr	Play Start	Play Description
24	2	2-6-GB 27	(4:24) B.Hundley scrambles up the middle ran ob at MIN 49 for 24 yards (X.Rhodes).
22	3	2-9-GB 27	(10:15) B.Hundley scrambles right end to GB 49 for 22 yards (H.Smith).
19	4	1-10-MIN 39	(12:12) (Shotgun) B.Hundley pass deep right to M.Clark to MIN 20 for 19 yards (E.Kendricks).
19	4	2-20-GB 24	(2:35) (Shotgun) B.Hundley pass deep middle to L.Kendricks to GB 43 for 19 yards (H.Smith).
12	3	3-10-GB 49	(9:11) (Shotgun) B.Hundley pass short right to J.Janis to MIN 39 for 12 yards (T.Newman).
10	2	3-2-GB 30	(15:00) (Shotgun) B.Hundley pass short right to R.Cobb ran ob at GB 40 for 10 yards (A.Sendejo).
10	4	2-6-MIN 49	(12:51) (Shotgun) B.Hundley pass short right to M.Clark to MIN 39 for 10 yards (T.Waynes).
9	2	1-10-MIN 49	(3:50) (Shotgun) J.Williams up the middle to MIN 40 for 9 yards (A.Sendejo).
9	3	2-8-GB 17	(11:28) J.Williams left guard to GB 26 for 9 yards (A.Barr, H.Smith).
9	4	2-10-GB 17	(5:33) (No Huddle, Shotgun) B.Hundley pass short left to G.Allison to GB 26 for 9 yards (X.Rhodes).

Touchdown Sco	ring Information	Offense	Defense	<b>Special Teams</b>
VISITOR	Minnesota Vikings	1	0	0
HOME	Green Bay Packers	0	0	0

### **Player Scoring Information**

Club	Player	TD	Rush TD	Rec K TD	O TD	Punt In TD	t TD	Fum TD	Misc TD	FG	ХP	_	2Pt Rec	Sfty	Points
MIN	K.Forbath	0	0	0	0	0	0	0	0	3	1	0	0	0	10
MIN	S.Diggs	0	0	1	0	0	0	0	0	0	0	0	0	0	6

Possession Detail	First H	alf	Second	Half	Game		
	Visitor	Home	Visitor	Home	Visitor	Home	
Largest Lead	10	0	16	0	16	0	
Drives Leading	5	0	6	0	11	0	
Time of Possession Leading	10:51	0:00	16:56	0:00	27:47	0:00	
Largest Deficit	0	-10	0	-16	0	-16	
Drives Trailing	0	6	0	5	0	11	
Time of Possession Trailing	0:00	12:37	0:00	13:04	0:00	25:41	
Times Score Tied Up		0		0		0	
Lead Changes		1		0		1	

# **Playtime Percentage**

Percent of playtime per player on offense, defense and special teams

**Green Bay Packers** 

Minnesota Vikings

Minnesota Vikings						Green Bay Packers					
		Offense	Defense	Special 1	Геаms			Offense	Defense	Special	Teams
J Berger	G	65 100%		4	17%	D Bakhtiari	Т	67 100%			
M Remmers	Т	65 100%		4	17%	L Taylor	G	67 100%			
P Elflein	С	65 100%		2	9%	C Linsley	С	67 100%			
C Keenum	QB	65 100%				J McCray	G	67 100%			
R Reiff	Т	64 98%		2	9%	B Hundley	QB	67 100%			
A Thielen	WR	60 92%				L Patrick	G	66 99%			
J Sirles	G	53 82%		4	17%	J Williams	RB	62 93%			
S Diggs	WR	53 82%				R Cobb	WR	61 91%			
D Morgan	TE	43 66%		8	35%	L Kendricks	TE	58 87%			
L Murray	RB	40 62%				G Allison	WR	53 79%		13	57%
K Rudolph	TE	35 54%		2	9%	M Clark	WR	28 42%			
L Treadwell	WR	27 42%		7	30%	J Nelson	WR	27 40%			
J McKinnon	RB	25 38%				T Davis	WR	16 24%		18	78%
C Ham	FB	14 22%		19	83%	J Janis	WR	12 18%		19	83%
N Easton	G	12 18%		1	4%	A Ripkowski	FB	12 18%		12	52%
J Wright	WR	12 18%				A Jones	RB	4 6%			
K Carter	TE	8 12%		1	4%	R Rodgers	TE	2 3%		3	13%
M Floyd	WR	7 11%				J Spriggs	Т	1 1%			
D Isidora	G	1 2%		4	17%	H Clinton-Dix	FS		65 100%	4	17%
R Hill	T	1 2%		1	4%	M Burnett	SS		65 100%		
H Smith	FS		67 100%			B Martinez	LB		65 100%		
A Barr	LB		67 100%			J Ryan	LB		55 85%	18	78%
X Rhodes	CB		67 100%			J Hawkins	СВ		53 82%	5	22%
E Kendricks	LB		67 100%			D House	СВ		49 75%		
A Sendejo	SS		67 100%			R Gilbert	LB		46 71%	5	22%
T Waynes	СВ		61 91%		26%	K Clark	NT		46 71%	4	17%
T Johnson	DT		60 90%		.=	M Daniels	DT		42 65%	4	17%
D Hunter	DE		53 79%		17%	K Fackrell	LB		39 60%	20	87%
E Griffen	DE		50 75%			D Lowry	DE		33 51%	4	17%
L Joseph	NT		46 69%			J Whitehead	FS		31 48%	23	100%
B Robison	DE		44 66%			J Jones	SS		30 46%		
T Newman	CB		41 61%		400/	L Pipkins	СВ		19 29%	12	52%
M Alexander	CB		24 36%		48% 9%	Q Dial	NT		19 29%	4	17%
S Stephen B Gedeon	NT LB		10 15% 8 12%		83%	A Brooks	LB		19 29%		
S Weatherly	DE		5 7%		83%	V Biegel	LB		16 25%	16	70%
J Kearse	SS		3 /70	19	83%	C Odom	LB		10 15%		
K Brothers	LB			19	83%	M Adams	DT		9 14%		
A Harris	FS			19	83%	M Evans	SS		3 5%	23	100%
E Wilson	LB			19	83%	D Brown	СВ		1 2%	7	30%
M Sherels	СВ			19	83%	J Thomas	LB			19	83%
E Lamur	LB			12		D Mays	RB			7	30%
R Quigley	Р			11	48%		Р			6	26%
K Forbath	K			9		B Goode	LS			6	26%
K McDermott	LS			6		M Crosby	K			1	4%
				J	_5 /0	•					