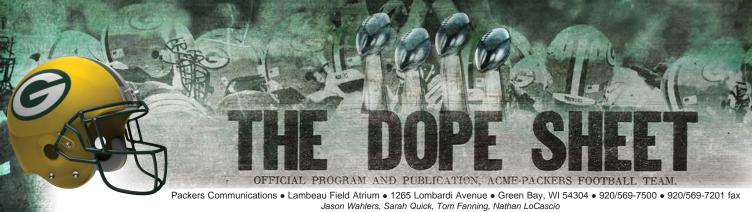


# GREEN BAY PACKERS WEEKLY MEDIA INFORMATION PACKET

GREEN BAY PACKERS AT DETROIT LIONS SUNDAY, OCT. 7, 2018 @ 12 PM CDT - FORD FIELD



VOL. XX; NO. 11

GREEN BAY (2-1-1) AT DETROIT (1-3)

Sunday, Oct. 7 ● Ford Field ● 12 p.m. CDT

### PACKERS TRAVEL TO DETROIT TO FACE THE LIONS

The Green Bay Packers go back on the road to take on the Detroit Lions at Ford Field.

- The Packers are 8-4 at Detroit under Head Coach **Mike McCarthy**, including wins in two of the last three games.
- ► Green Bay has an 18-6 mark (.750) against the Lions under McCarthy.
- ► Of the 18 wins over Detroit, nine have been decided by 10 points or more, including four by more than 20 points.
- Four of the last six games between the two have a point differential of seven points or less, with Green Bay winning three of those contests.
- ► This is the Packers' earliest visit to Ford Field since playing at Detroit in Week 3 of 2014.
- ► The rivalry actually kicked off in 1930 at City Stadium in Green Bay, a 47-13 Packers win. Two seasons later, the teams began a yearly series. Sunday marks meeting No. 178 in the all-time series (including playoffs).
- ► The Packers lead the regular-season series, 98-70-7 (.580), and have won both postseason contests the two have played.
- ► Green Bay's 98 regular-season wins over the Lions are the most the Packers have against any team.
- The Packers have won 19 of the last 25 against Detroit and 27 of the last 35 in the series.
- This Sunday will be the third NFC North contest for Green Bay in the first five weeks of the season.
- ▶ It is the fourth consecutive season that Green Bay has a loss or less through the first four games (3-1 in 2016-17 and 4-0 in 2015).
- ► The Packers are one of six teams in the NFC with a record above .500 so far this season (Los Angeles Rams, Chicago Bears, New Orleans Saints, Washington Redskins, Carolina Panthers).
- Green Bay will return home for a *Monday Night Football* matchup against the San Francisco 49ers on Oct. 15 before heading into the bye.

### **RODGERS AND THE LIONS**

- ▶ QB **Aaron Rodgers** has led the Packers to 13 wins in 16 games against the Lions, completing 330 of 496 passes (66.5 pct.) for 4,058 yards (253.6 per game), 34 touchdowns and six interceptions with a passer rating of 109.4.
- ▶ Rodgers has recorded a 100-plus passer rating 11 times against Detroit, including recording a rating of 126.0 and 129.3 the last two times he faced the Lions (2016).
- The Packer have won all 11 games against the Lions where Rodgers recorded a passer rating of 100-plus.
- ▶Rodgers has led Green Bay to six wins in eight starts at Detroit, throwing 17 touchdowns with just three interceptions and a passer rating of 108.8 in those games.

### **REGULAR-SEASON WEEK 5**

### WITH THE CALL

FOX Sports, now in its 25th season as an NFL network television partner, will broadcast the game.

- ▶ Play-by-play man Thom Brennaman joins analyst Chris Spielman and sideline reporter Shannon Spake.
- ► Milwaukee's WTMJ (620 AM), airing Green Bay games since November 1929, heads up the Packers Radio Network that is made up of 50 stations in four states. Wayne Larrivee (play-by-play) and two-time Packers Pro Bowler Larry McCarren (analyst) call the action. McCarren first joined the team's broadcasts in 1995 and enters his 24th season calling Packers games. After originally being paired together in 1999, McCarren and Larrivee enter their 20th season of broadcasts together. In Week 1, they surpassed Jim Irwin and Max McGee for the most regular-season and postseason games broadcast for the Packers.
- ▶ The broadcast is also available on Sirius Satellite Radio (WTMJ feed).
- ▶ DIRECTV subscribers can watch the game on Channel 711.

### **REGULAR SEASON**

<u>Date Opponent</u>	<u>Time (CT)</u>	TV
Sun., Sept. 9 CHICAGO BEARS	W, 24-23	78,282
Sun., Sept. 16 MINNESOTA VIKINGS (Gold Pkg.) .	T, 29-29	78,461
Sun., Sept. 23 at Washington Redskins	L, 17-31	47,880
Sun., Sept. 30 BUFFALO BILLS	W, 22-0	78,312
Sun., Oct. 7 at Detroit Lions	12 p.m.	FOX
Mon., Oct. 15 SAN FRANCISCO 49ERS	. 7:15 p.m.	ESPN
Sun., Oct. 21 BYE		
Sun., Oct. 28 at Los Angeles Rams	*3:25 p.m.	FOX
Sun., Nov. 4 at New England Patriots	*7:20 p.m.	NBC
Sun., Nov. 11 MIAMI DOLPHINS (Gold Pkg.)	*12 p.m.	CBS
Thu., Nov. 15 at Seattle Seahawks	. 7:20 p.m.	FOX/NFLN
Sun., Nov. 25 at Minnesota Vikings	*7:20 p.m.	NBC
Sun., Dec. 2 ARIZONA CARDINALS	*12 p.m.	FOX
Sun., Dec. 9 ATLANTA FALCONS	*12 p.m.	FOX
Sun., Dec. 16 at Chicago Bears	*12 p.m.	FOX
Sat., Dec. 23 at New York Jets	*12 p.m.	FOX
Sun., Dec. 30 DETROIT LIONS	*12 p.m.	FOX

<sup>\*—</sup>Start time and broadcast may shift due to NFL flexible scheduling

### **NFL POSTSEASON DATES**

Jan. 5-6	AFC and NFC Wild Card Playoffs
Jan. 12-13	AFC and NFC Divisional Playoffs
Jan. 20	AFC and NFC Championship Games
Jan. 27	Pro Bowl, Camping World Stadium, Orlando, Fla.
Feb. 3	Super Bowl LIII, Mercedes-Benz Stadium, Atlanta, Ga.







#### **RISING DEFENSE**

The Packers defense has continued to improve as the season has progressed.

Green Bay ranks in the top 10 of the NFL in both yards allowed per game and yards allowed per play this season:

<u>Team</u>	Yards Allowed Per Game
1. Jacksonville	259.3
2. Baltimore	275.8
<ol><li>Washington</li></ol>	278.0
4. Chicago	294.5
5. Dallas	306.3
6. Green Bay	326.3

<u>Team</u>	Yards Allowed Per Play
1. Baltimore	4.39
2. Jacksonville	4.45
3. Washington	4.71
4. Dallas	4.94
5. Chicago	5.10
6. New York Jets	5.21
7. Seattle	5.25
8. Green Bay	5.33

Green Bay's defense has the best three-and-out percentage in the NFL this season:

<u>Team</u>	Three-And-Out Percentage
1. Green Bay	34.0 (16-47)
<ul><li>2. Chicago</li><li>3. Jacksonville</li></ul>	31.1 (14-45) 29.8 (14-47)

►The Packers pass defense has been solid, ranking in the top five in the NFL in passing yards per play, sacks per pass attempt and sacks this season:

<u>Team</u>	Passing Yards Allowed Per Play
1. Baltimore	4.66
2. Jacksonville	4.80
3. Washington	4.81
4. Seattle	5.71
5. Green Bay	5.87

<u>Team</u>	Sacks/Pass Attempt
1. Chicago	13.14%
2. Detroit	13.00%
3t. Dallas	11.11%
3t. Indianapolis	11.11%
5. Green Bay	9.56%

Team	<u>Sacks</u> 18.0
1. Chicago 2. Indianapolis	17.0
3. Dallas	14.0
4t. Green Bay	<b>13.0</b>
4t. Detroit	13.0
4t. Pittsburgh	13.0

► Green Bay ranks **No. 7 in the NFL** in passing yards allowed per game (218.5).

- ▶In Week 4, Green Bay blanked the Buffalo Bills, 22-0, marking Green Bay's first shutout since Oct. 31, 2010, at the N.Y. Jets (9-0) and the first shutout posted by the Packers at Lambeau Field since a 26-0 victory over Detroit on Oct. 18, 2009.
- ►The Packers joined the Los Angeles Rams (34-0 vs, Arizona, Week 2) as the only NFL teams with a shutout this season.
- ► In Week 5, the Packers allowed just 145 yards of total offense, the fewest given up by Green Bay since Dec. 21, 2014 (109 yards at Tampa Bay).
- ▶ Green Bay registered a season-high seven sacks versus the Bills, the most by the Packers since recording seven vs. Tampa Bay on Dec. 3, 2017. The 64 sack yards in Week 4 were the most by the Packers since vs. Indianapolis on Nov. 24, 1991 (67 yards).
- ▶The Packers forced the Bills into seven three-and-outs in Week 4. The last time a Packers' opponent had at least seven drives without producing a first down in a game was November 8, 2015, against Carolina (eight), according to the Elias Sports Bureau.
- ▶LB Kyler Fackrell registered a career-high three sacks, the most by a Packer since LB Nick Perry recorded three at Chicago on Nov. 12, 2017.
- ► Fackrell became the third Packer since 1991 to register three-plus sacks in the fourth quarter of a game (according to Sportradar):

<u>Player</u>	<u>Sacks</u>	<u>Game</u>
Vonnie Holiday	4.0	12/22/02 vs. BUF
Kyler Fackrell	3.0	9/30/18 vs. BUF
Kabeer Gbaja-Biamila	3.0	1/2/05 at CHI
Kabeer Gbaja-Biamila	3.0	11/4/02 vs. MIA

- ► Fackrell is the first player in the NFL with three sacks in a single fourth quarter this season.
- ►S Ha Ha Clinton-Dix has registered an interception in three consecutive games, the longest streak of his career. He is the only player with a three-game streak this season.
- ► Clinton-Dix is tied for **No. 1 in the NFL** in interceptions this season:

Player 1t. Ha Ha Clinton-Dix, GB 1t. Earl Thomas, SEA	Interceptions 3 3
1t. Xavien Howard, MIA	3
1t. Donte Jackson, CAR	3
5t. Eight players	2

### **VERSATILE RUNNING BACKS**

Green Bay has used numerous running backs this season as part of a rushing attack that has improved each week.

- ►The Packers are one of five teams (Buffalo, New England, Philadelphia, Seattle) to have three running backs with 70-plus yards this season (Jamaal Williams, 162 / Aaron Jones, 107 / Ty Montgomery, 72).
- ▶Green Bay ranks No. 8 in the NFL with an average of 4.48 yards per rush this season.
- ► According to Sportradar, Jones ranks **No. 3 among NFL running** backs (min. 15 carries) in yards per carry (6.29).
- ► The Packers rushed for 100 yards on 17 carries (5.9 avg.) in Week 3, marking the fewest rushing attempts by Green Bay in a 100-yard rushing game since Oct. 18, 2015, vs. San Diego (17-133).
- ►In Week 4, Green Bay posted a season-high 141 rushing yards on 32 carries (4.4 avg.).
- ► Among running backs with 10-plus receptions this season, Montgomery ranks **No. 3 in yards per reception** (Sportradar):

Running Back 1. Todd Gurley, LAR	Yards Per Reception 12.9
2. Austin Ekeler, LAC  3. Ty Montgomery, GB	12.5 <b>12.3</b>
4. Tarik Cohen, CHI	12.1
5. Alvin Kamara, NO	9.6

## THE DOPE SHEET (1941)

### PACKERS AT LIONS - WEEK 5

### **DIVISIONAL DRIVE**

The Packers have a 51-21-2 (.703) overall regular-season record against NFC North opponents under Head Coach **Mike McCarthy**, a divisional mark that ranks **No. 2 in the NFL** since 2006:

<u>Team</u>	Div. W-L Record	Pct.
1. New England	57-16-0	.781
2. Green Bay	51-21-2	.703
3. Pittsburgh	50-23-1	.682
4. Indianapolis	49-24-0	.671
5. Seattle	44-28-1	.610
6. Baltimore	44-30-0	.595

- ►Under McCarthy, Green Bay has had four winning streaks of six-plus games against NFC North opponents (six games: 2006-07, 2014-15 and 2016-17 / 12 games from 2010-12).
- ▶ Dating back to 2014, Green Bay is tied for No. 4 in the NFL in turnover margin in division games:

<u>Team</u>	Turnover Margin (Since 2014)
1. Kansas City	plus-23
2. New England	plus-19
3. Buffalo	plus-18
4t. Green Bay	plus-14
4t. Houston	plus-14

►Through two games against NFC North foes this season, the Packers are even in turnover margin, tied for No. 11 in the NFL. In divisional games under McCarthy, the Packers have registered a plus-42 turnover differential (No. 2 in the NFL since 2006).

ı		
	<u>Team</u>	Turnover Margin (Since 2006)
	1. New England	plus-57
	2. Green Bay	plus-42
	3. Kansas City	plus-30
	4. Seattle	plus-27
	5. Indianapolis	plus-26
	6. Philadelphia	plus-25
ı		

▶ Green Bay ranks No. 4 in the NFL in point differential against division opponents since 2014 (pro-football-reference.com):

<u>Team</u>	Point Differential (Since 2014)		
1. New England	plus-241		
2. Kansas City	plus-209		
3. Seattle	plus-155		
4. Green Bay	plus-117		
5. Pittsburgh	plus-109		

► The Packers are **No. 3 in the NFL** since 2006 in point differential against division opponents (pro-football-reference.com):

<u>Team</u>	Point Differential (Since 2006)		
1. New England	plus-779		
2. Seattle	plus-435		
3. Green Bay	plus-431		
4. Pittsburgh	plus-377		
5. New Orleans	plus-283		

▶ Dating back to 2006, Green Bay ranks No. 3 in the NFL in points scored versus division foes:

<u>Team</u>	Points Scored (Since 2006)
1. New England	2,072
2. New Orleans	1,936
3. Green Bay	1,880
4. San Diego/Los Ar	igeles Chargers 1,787
<ol><li>Indianpolis</li></ol>	1,761
6. Philadelphia	1,751

► Green Bay ranks No. 4 in the NFL in points scored against divisional teams this season:

Points Scored
83
68
54
53
49

► Below are the Packers' records at home and on the road against division opponents since 2006:

<u>Team</u>	Home Div. Record	Pct.
1. New England	32-5-0	.865
2. Indianapolis	28-9-0	.757
3. Green Bay	27-9-2	.737
4. Pittsburgh	27-10-0	.730
5t. Baltimore	25-11-0	.694
5t. Seattle	25-11-0	.694

<u>Team</u>	Road Div. Record	Pct.
1. New England	25-11-0	.694
2t. Green Bay	24-12-0	.667
2t. Philadelphia	24-12-0	.667
4. Dallas	23-13-0	.639
5. Pittsburgh	23-13-1	.635

▶ For his career, QB **Aaron Rodgers** has thrown 119 touchdowns and 21 interceptions against the NFC North, registering a passer rating of 109.5. Below are his season-by-season numbers against the NFC North:

Season (GP)	Passing TDs	<u>Int.</u>	Passer Rating
2018 (2)	4	0	111.3
2017 (2)	4	0	124.6
2016 (6)	16	1	109.7
2015 (6)	11	3	87.5
2014 (6)	18	0	137.5
2013 (4)	5	2	106.4
2012 (6)	11	3	105.4
2011 (5)	17	1	134.7
2010 (6)	11	7	98.7
2009 (6)	11	2	108.5
2008 (6)	11	2	105.6





### IN THE CONFERENCE

The Packers have established themselves as one of the best teams in the NFC

- ► Green Bay has 201 wins against the NFC since 1992, the most in the league over that time span (Dallas, 178).
- ► Green Bay's 30 regular-season wins against NFC opponents since 2014 are tied for No. 2 in the NFL (Seattle, 32).
- ► Under Head Coach **Mike McCarthy**, Green Bay tallied a winning record against NFC opponents in 10 of his first 12 seasons (2006-17):

<u>Season</u>	Record Against NFC Teams
2018	1-1-1
2017	5-7
2016	8-4
2015	7-5
2014	9-3
2013	6-5-1
2012	8-4
2011	12-0
2010	8-4
2009	9-3
2008	5-7
2007	9-3
2006	7-5

▶ Dating back to 2006, Green Bay ranks **No. 1 in the NFC** in winning percentage in intra-conference games:

<u>Team</u>	NFC vs. NFC Winning Pct.
1. Green Bay	.646 (94-51-2)
2. New Orleans	.599 (88-59)
3. Seattle	.575 (84-62-1)
4. Dallas	.561 (83-65)
5. Atlanta	.551 (81-66)
6. Philadelphia	.548 (80-66)
7. Minnesota	.537 (78-67-2)

► The Packers rank No. 1 in the NFC in point differential in games against NFC opponents since 2006 (according to pro-football-reference. com):

Point Differential
vs. NFC Teams (Since 2006)
plus-685
plus-620
plus-479
plus-445
plus-224

► Green Bay has scored 70 points against NFC opponents this season, No. 7 in the NFL. The Packers rank No. 2 in the NFL in points scored against NFC opponents since 2006:

Team 1. New Orleans 2. Green Bay 3. Philadelphia	Points Scored Vs. NFC 4,087 3,824 3,684
<ul><li>3. Philadelphia</li><li>4. Dallas</li></ul>	3,684 3,557

▶ QB Aaron Rodgers has a passer rating of 104.5 against NFC teams this season, No. 7 in the NFL (min. 50 pass att.). Since 2008, Rodgers ranks No. 1 in the NFL in passer rating against NFC opponents:

<u>Player</u>	Passer Rati	ng Vs. NFC (Sir	nce 2008)
1. Aaron R	odgers, GB	106.1	
2. Drew Bree	s, NO	100.2	
3. Tom Brady	, NE	98.0	
4. Philip Rive	ers, SD/LAC	97.0	

- ► Since entering the NFL in 2014, WR **Davante Adams** has 24 receiving TDs against NFC teams, **tied for No. 3 in the NFL**.
- ▶ While LB Clay Matthews not only passed DE Kabeer Gbaja-Biamila for the franchise sack record last season, his 59 career sacks against NFC teams eclipsed Gbaja-Biamila (56.5) for the most by a Green Bay player since 1982. It also ranks No. 2 in the NFL among active players vs. NFC teams since 2009 (Julius Peppers, 63.0).

### **BREAKING DOWN THE ROSTER**

The Packers have a 53-man roster that is composed of 26 offensive players, 24 defensive players and three specialists.

- ► Of the 53 players on Green Bay's roster, 30 of them (56.6 percent) were draft picks of the Packers. Green Bay has eight players that were drafted in the first round, including seven that were selected by the Packers.
- ► Green Bay has 38 players on the roster that were draft picks (71.7 percent), including 21 players that were selected in the first three rounds (41.5 percent).
- ▶ Over a third of the players (19 of 53, 35.8 percent) on Green Bay's roster entered the league as a sixth-round or seventh-round pick or as an undrafted player.
- ▶ Of the 53 players on the roster, 42 of them (79.2 percent) are 28 years old or younger (as of Oct. 7) and 28 players (52.8 percent) are 24 years old or younger.
- ► The Packers have 10 players that have made at least one Pro Bowl, with seven of those players being draft picks of Green Bay (Davante Adams, David Bakhtiari, Ha Ha Clinton-Dix, Randall Cobb, Mike Daniels, Clay Matthews, Aaron Rodgers).
- ▶ Of the 53 players on the roster, 39 began their pro careers with the Packers (73.6 percent).
- ► Over half the roster consists of players with experience ranging from rookie to three years (33 of 53, 62.3 percent).

Jukie to tillee years (33 or 33	, 02.0 po. 00.11).
GREEN BAY'S ROS	TER
BY AGE (as of Oct. 7	)
21-24	28 players
25-28	14 players
29-32	7 players
33-plus	4 players
BY EXPERIENCE	
R-1	15 players
2-3	18 players
4-5	6 players
6-9	9 players
10-plus	5 players
BY DRAFT ROUND	
1st	8 players
2nd/3rd	13 players
4th/5th	13 players
6th/7th	4 players
Undrafted	15 players

### PACKERS AT LIONS - WEEK 5

### **EXTRA TIME NEEDED**

▶ After only playing in seven overtime games from 2006-16, the Packers have played in four OT games since the start of the 2017 season, tied for the most in the NFL over that span (according to pro-football-reference. com):

<u>Team</u>	Overtime Games Played (Since 2017)	
1t. Green Ba	ay 4	
1t. Cleveland	4	
1t. Indianapoli	s 4	
4t. Seven tean	ns 2	

- ► Green Bay has a 3-0-1 mark in its last four OT games, the most overtime wins in the NFL since 2017 (four teams have two wins).
- ► The Week 2 game between the Packers and Vikings ended in a 29-29 tie, Green Bay's first tie game since Nov. 24, 2013, which was also against Minnesota at Lambeau Field (26-26).
- ► It marked just the third tie game between the two teams in the 58-year history of the series (1961-2018).
- ►At least one NFL game has gone to overtime in each of the first four weeks of the 2018 season, joining the 1979, 1983 and 2002 seasons as the only campaigns to feature at least one overtime game in each of its first four weeks.
- ► Green Bay won three games in overtime (Weeks 3, 13 and 14) during the 2017 season, the most by the Packers in a single season in franchise history. Green Bay's three overtime wins last season were tied for the second most in a season since the NFL added an OT period in 1974, trailing only the 2011 Arizona Cardinals (four wins).
- ►In 2017, the Packers registered overtime wins in back-to-back games (Weeks 13-14) for the first time in team history.
- ▶The Packers are 4-4-2 in regular-season OT games since 2006.

### **GERONIMO STEPPING UP**

- ►WR **Geronimo Allison** leads the Packers with 289 receiving yards on 19 receptions (15.2 avg.) and ranks No. 2 on the team with two TD receptions.
- ► Allison has two TD catches this season of 39-plus yards, tied for the most in the NFL:

<u>Player</u>	TD Reception	ons of 39-Plus Yard	<u>s</u>
1t. Geronim	o Allison, GB	2	
1t. DeSean Jac	ckson, TB	2	
1t. Cooper Kup	op, LAR	2	
1t. Tyler Locke	ett, SEA	2	

► Allison is one of seven players in the NFL to have four games with 60-plus receiving yards this season:

<u>Player</u> <u>Ga</u>	mes With 6	0-Plus Rec. Yards
1t. Geronimo Alliso	on, GB	4
1t. Brandin Cooks, LAF	3	4
1t. DeAndre Hopkins, I	UOH	4
1t. Julio Jones, ATL		4
1t. JuJu Smith-Schust	er, PIT	4
1t. Golden Tate, DET		4
1t. Adam Thielen, MIN		4

► Allison ranks **No. 7 in the NFL** (min. 15 receptions) among wide receivers in yards per reception this season:

<u>Player</u>	Yards Per Reception
1. DeSean Jackson, TB	24.9
2. Brandin Cooks, LAR	17.4
3. Julio Jones, ATL	17.3
4. Jordy Nelson, OAK	17.1
5. Tyreek Hill, KC	15.8
6. Will Fuller, HOU	15.5
7. Geronimo Allison,	GB 15.2

►Allison's blocked punt in the first quarter of Week 2 was recovered in the end zone by CB **Josh Jackson**. It was the first blocked punt for a TD by Green Bay since Oct. 28, 2012, vs. Jacksonville (blocked by CB Davon House and recovered in the end zone by LB Dezman Moses).

### **ODDS AND ENDS**

► According to Sportradar, Green Bay has had seven drives of five-plus minutes this season, tied for the fourth most in the NFL. The Packers have scored on all seven drives to tie for the fourth-most scores on drives of five-plus minutes in the league this season:

	Scores On Drives
<u>Team</u>	Of Five-Plus Minutes
1. Chicago	9
2t. Philadelphia	8
2t. New York Giants	8
4t. Green Bay and five other	s <b>7</b>

► According to Sportradar, the Packers have finished in the top 10 of the NFL in two-minute offense (points scored on drives started in the last two minutes of the second quarter or fourth quarter) in four of the previous seven seasons (No. 2 in 2016, t-10 in 2013 and 2012, No. 1 in 2011). In 2018, Green Bay ranks **No. 5 in the NFL** in two-minute offense:

<u>Team</u>	Two-Minute Offense	<u>Drives</u>
1. Atlanta	23	11
2t. Carolina	21	7
2t. Kansas City	21	9
2t. Minnesota	21	10
5. Green Bay	20	10
6t. Oakland	17	11
6t. Houston	17	9
6t. Pittsburgh	17	7

- ►TE Jimmy Graham is tied for No. 8 in the NFL among tight ends with 16 receptions this season.
- ► According to Sportradar, the Packers have registered 19 receptions on third down that resulted in a first down, tied for the fourth most in the NFL this season.
- ▶P JK Scott currently ranks No. 10 in the league with a net average of 41.6 yards per punt.



Two years after he co-founded the Packers with Curly Lambeau, George Calhoun began writing a piece called The Dope Sheet, which served as the official press release from 1921-24.



# THE DOPE ON THIS WEEK'S OPPONENT:

Packers vs. Lions:

All-time, Regular season:

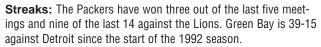
98-70-7

All-time, Postseason:

2-0

All-time, at Ford Field:

10-6



Last meeting, regular season:

Dec. 31, 2017; Lions won, 35-11, Ford Field

### **COACHES CAPSULES**

Mike McCarthy: 133-79-2, .626 (incl. 10-8 postseason); 13th

NFL season

Matt Patricia: 1-3, .250; 1st NFL season

Head to Head: 0-0

vs. Opponent: McCarthy 18-6 vs. Lions; Patricia 0-0 vs. Packers

**MIKE McCARTHY**...Is in his 13th year as the Packers' 14th head coach.

- ► Led Green Bay to its eighth consecutive playoff appearance in 2016, tied for the fourth-longest streak in NFL history. Has led the team to nine playoff appearances in the last 11 years (2007, 2009-16).
- ► Ranks second in franchise history in total victories, trailing only Curly Lambeau.
- ► Guided the Packers to top-10 finishes in scoring in eight straight seasons (2007-14), joining the Patriots as the only other team to accomplish the feat over that span; Packers led the league in scoring in 2014.
- ► Reached the 100-win plateau faster than any active NFL head coach, needing just 155 games.
- ► Joined Vince Lombardi and Mike Holmgren as the only coaches to guide the Packers to a Super Bowl title with a win over Pittsburgh in Super Bowl XLV.

**MATT PATRICIA**...Is in his first year as the Lions' 27th head coach.

- ► Served on the New England Patriots' coaching staff for the past 14 seasons (2004-17), including six years (2012-17) as defensive coordinator.
- ► Helped lead the Patriots to three Super Bowl championships (XXXIX, XLIX, LI), six AFC championships and 13 AFC East division titles.
- ▶ From 2012-17, led a Patriots defense that ranked third in points allowed (19.2), fourth in games allowing 20 points or fewer (53) and second in games allowing 17 points or fewer (47).
- ▶ In 2017, New England held teams to 20 points or fewer in 11 games (second in NFL), including 10 games with 17 or fewer. In 2016, the Patriots boasted the league's top overall scoring defense, allowing only 15.6 points per game.

### THE PACKERS-LIONS SERIES

- ► The Week 17 victory in 2016 gave the Packers their 100th win (including playoffs) against the Lions franchise. Green Bay's 100 victories against Detroit are the club's most against any one opponent.
- ► Green Bay won 29 of the first 38 matchups in the series before the Lions reeled off 11 straight wins over a six-year span (1949-54).
- ► The teams have met twice in the postseason, with the first playoff matchup in the Wild Card round of the 1993 season. That game saw QB Brett Favre find WR Sterling Sharpe for a game-winning 40-yard score with less than a minute to go, marking the first playoff win for the Packers in more than 10 years.

### **NOTABLE CONNECTIONS**

Green Bay TE Robert Tonyan signed with Detroit as an undrafted free agent in 2017 and spent his first offseason with the Lions...Packers LB Nick Perry is from Detroit...Green Bay S Josh Jones attended Walled Lake (Mich.) Western High School...Lions G T.J. Lang originally entered the NFL as a fourth-round pick of the Packers in 2009, spent eight seasons in Green Bay and was a member of the Packers' Super Bowl XLV-winning squad...Detroit DT Ricky Jean Francois played in six games for Green Bay in 2017...Lions T Rick Wagner is from West Allis, Wis., and was a team captain for the Wisconsin Badgers, starting 37 games during his college career...Detroit LB Nick Bellore is a Whitefish Bay, Wis., native... Packers defensive line coach Jerry Montgomery coached for the Michigan Wolverines from 2011-12...Green Bay running backs coach Ben Sirmans coached at Michigan State for two seasons (2005-06)...Packers T/G Byron Bell played with Lions QB Matt Cassel in Tennessee in 2016...Green Bay TE Jimmy Graham played alongside Detroit TE Luke Willson and CB DeShawn Shead in Seattle...Packers TE Lance Kendricks teamed with Lions OL Andrew Donnal for two seasons (2015-16) with the Rams in St. Louis/Los Angeles...Detroit offensive assistant coach Darius Swinton also coached in St. Louis for one season (2011) during Kendricks' time with the Rams... Green Bay offense - run game coordinator/offensive line coach James Campen played for New Orleans for two seasons (1987-88) while Lions special teams coordinator Joe Marciano served on the Saints' coaching staff...Marciano and Detroit defensive backs Brian Stewart coached in Houston while Packers secondary coach Jason Simmons played for the Texans...Green Bay defense - run game coordinator/inside linebackers coach Patrick Graham coached in New England while a number of Detroit coaches and players were with the Patriots: head coach Matt Patricia, quarterbacks coach Gregory Godsey, head strength and conditioning coach Harold Nash, RB LeGarrette Blount and S Tavon Wilson...Wilson played at Illinois when Packers special teams coordinator Ron Zook was the head coach...Graham and Packers quarterbacks coach Frank Cignetti served on the N.Y. Giants' coaching staff while Lions DE Romeo Okwara and LB Devon Kennard played for the team...Green Bay tight ends coach Brian Angelichio coached in Tampa Bay for one season (2012) while Blount played for the Buccaneers...Angelichio and Cignetti also coached alongside Detroit running backs coach David Walker at the University of Pittsburgh...Lions wide receivers coach Robert Prince and Nash worked on the Colorado coaching staff while Packers T David Bakhtiari was playing for the Buffaloes...Godsey coached at Central Florida while Green Bay G Justin McCray played for the Knights...Detroit K Matt Prater played two games for the Atlanta Falcons in 2007 while Packers defense – pass game coordinator Joe Whitt served on the Falcons' coaching staff...Lions defensive line coach Bo Davis coached at Alabama while Packers P JK Scott played for the Crimson Tide...Green Bay QB Tim Boyle was a freshman at Connecticut when Detroit defensive coordinator Paul Pasqualoni was the head coach...Detroit tight ends coach Chris White coached at Iowa while Green Bay CB Josh Jackson played for the Hawkeyes...Former college teammates include: Scott and Lions DL Da'Shawn Hand (Alabama), Packers CB Tony Brown, S Ha Ha Clinton-Dix and Lions DT A'Shawn Robinson (Alabama), Packers RB Jamaal Williams and Lions DE Ezekiel Ansah (Brigham Young), Packers LB Antonio Morrison, Lions WR Brandon Powell, LB Jarrad Davis and CB Teez Tabor (Florida), Packers WR Davante Adams and Lions S Charles Washington (Fresno State), Packers DL Mike Daniels and Donnal (Iowa), Bell and Lions S Glover Quin (New Mexico), Packers C Corev Linsley and Lions T Taylor Decker (Ohio State), Packers LB Nick Perry and Kennard (Southern California), Packers LB Blake Martinez, RB Ty Montgomery and Lions TE Levine Toilolo (Stanford) and Packers LB Kyler Fackrell and Lions CB Nevin Lawson (Utah State).

### LAST MEETING, REGULAR SEASON

Dec. 31, 2017; Lions won, 35-11, Ford Field

- ► Green Bay RB Jamaal Williams led all rushers with 82 yards on 22 carries (3.7 avg.).
- ► Detroit QB Matthew Stafford completed 20 of 29 passes for 323 yards and three TDs.
- ► Lions WR Golden Tate led all receivers with seven receptions for 104 yards, including a 71-yard TD catch.

## THE DOPE SHEET (1947)

### PACKERS AT LIONS - WEEK 5

### AT THE HELM

Having led Green Bay to the playoffs in nine of his first 12 seasons as head coach, **Mike McCarthy** is joined by Vince Lombardi and Mike Holmgren as the only coaches to guide the Packers to a Super Bowl win with a victory over Pittsburgh in Super Bowl XLV.

► McCarthy's 121 regular-season wins in his first 12 years as a head coach (2006-17) are **No. 4 in NFL history** (according to the Elias Sports Bureau):

<u>Coach</u>	Wins In Fir	rst 12 Regula	ır Seasons
1. Don Shula	, BAL/MIA	128	
2. Tony Dung	y, TB/IND	127	
3. Joe Gibbs,	WAS	124	
4. Mike Mc	Carthy, GB	121	
5. Andy Reid	, PHI/KC	118	

- ► McCarthy guided the Packers to a franchise-record fourth consecutive division title in 2014. In his first 12 seasons, he won six division titles, tying Lombardi for the second most in franchise history.
- ► With a win at Tampa Bay in Week 16 of the 2014 season, McCarthy passed Lombardi for the No. 2 spot in team history as far as overall victories:

4 Mike Holmaren 1992-98 84	Coach 1. Curly Lambeau, 1921-49 2. Mike McCarthy, 2006-18 3. Vince Lombardi, 1959-67	Overall Wins 212 133 98
T. WIRG HOITIGION, 1992 90	3. Vince Lombardi, 1959-67 4. Mike Holmgren, 1992-98	98 84

- ►The 133 overall wins are the most in the NFC and the second most in the NFL since 2006 (New England, 168).
- ▶ In Week 6 of the 2017 season, McCarthy recorded his 200th career game as a head coach (including the postseason), Having compiled 128 victories, he tied Bud Grant and Chuck Noll for the sixth-most wins by a head coach through 200 games: Don Shula, 149 / Joe Gibbs, 138 / George Halas, 134 / Tony Dungy, 130 / Curly Lambeau, 130.
- ► McCarthy reached 100 career wins (including playoffs) in just his 155th game. He was the fastest to reach 100 wins in the NFL since George Seifert in 1996 (132 games).
- ► McCarthy recorded his third regular season with 12-plus wins in 2014 (2007, 2011), passing Lambeau (1929, 1931), Lombardi (1962, 1966), Holmgren (1996-97) and Mike Sherman (2001-02) for the most by a coach in franchise history.
- ► McCarthy has guided the Packers to five seasons with 11-plus wins (2007, 2009, 2011-12, 2014), passing Lombardi (1961-63, 1966) and Holmgren (1995-98) for the most by a coach in franchise history.
- ► McCarthy's eight regular seasons with 10-plus wins are a **franchise record** (since 1921). Among current NFL head coaches, only Bill Belichick (17) and Andy Reid (12) have more 10-plus-win seasons.
- ► McCarthy is the **only coach in franchise history** to post three or more consecutive 10-win seasons twice in his career (2009-12, 2014-16).
- ► McCarthy joined Pittsburgh's Bill Cowher (2005) as the only Super Bowlwinning coaches to lead their respective teams to three road wins as the No. 6 seed in the postseason en route to a world title.
- ► Including playoffs, McCarthy has a 133-79-2 record since taking over as head coach in 2006, a .626 winning percentage that ranks No. 3 among current NFL head coaches (minimum 100 games):

Coach	Winning Pct.
1. Bill Belichick, CLE/NE	.681 (280-131)
2. Mike Tomlin, PIT	.644 (125-69-1)
3. Mike McCarthy, GB	.626 (133-79-2)

► McCarthy has coached in 214 games (including playoffs), No. 2 in team history behind Lambeau (339 from 1921-49).

▶In the Week 6 victory over the San Diego Chargers in 2015, McCarthy earned the 100th regular-season win of his career in just his 150th game, making him the seventh-fastest coach in NFL history and the fastest current NFL coach to reach the 100-win plateau:

Coach (Current)	Games Needed For 100 Regular-Season Wins
1. Mike McCarthy, GB	150
2. Andy Reid, PHI/KC	164
3. Bill Belichick, CLE/NE	177

► Since McCarthy took over in 2006, the Packers rank No. 3 in the NFL in regular-season winning percentage:

<u>Team</u>	Winning Pct.
1. New England	.781 (153-43)
2. Pittsburgh	.640 (125-70-1)
3. Green Bay	.633 (123-71-2)

▶ Green Bay's seven 10-win regular seasons since 2009 are No. 2 in the NFL:

<u>Team</u>	10-Win Regular Seasons (Since 2009)
1. New England	9
2. Green Bay	7
3. Pittsburgh	6

### WINNING WAYS

- ► The Packers were the only NFC team and one of two teams in the league (New England) to make the playoffs each season from 2009-16. Those eight appearances were more than the rest of the NFC North Division combined during that span (Minnesota-three / Detroit-three / Chicagoone).
- ► McCarthy became just the **fourth head coach in NFL history** to lead a single franchise to eight-plus consecutive playoff appearances:

<u>Coach</u>	<u>Years</u>
Tom Landry, DAL	1966-73 and 1975-83
Chuck Noll, PIT	1972-79
Mike McCarthy, GB	2009-16
Bill Belichick, NE	2009-17

- ► There are five teams in the NFL with six-plus playoff appearances from 2009-17, with only two in the NFC (New England, nine / Green Bay, eight / Cincinnati, Pittsburgh, Seattle, six).
- ► With the victory over Dallas in the 2016 playoffs, McCarthy has led the Packers to 10 wins in the postseason, passing Vince Lombardi and Mike Holmgren for the **most in team history**:

Coach	Postseason Wins
1. Mike McCarthy, 2006-17	10
2t. Vince Lombardi, 1959-67	9
2t. Mike Holmgren, 1992-98	9

► The 10 postseason wins since 2007 are **tied for No. 2 in the NFL** with Baltimore and Seattle (New England, 13). The rest of the NFC North has combined for two postseason wins over the last 10 seasons (Minnesota and Chicago, one each).



### PACKERS AT LIONS - WEEK 5

### TAKING HIS PLACE AMONG THE GAME'S BEST

QB **Aaron Rodgers** surpassed the 1,500-attempt plateau for his career in 2010, the benchmark to qualify for passer rating in the NFL record book.

▶ Rodgers ranks **No. 1 in NFL history** in career passer rating:

Quarterback 1. Aaron Rodgers, GB 2. Russell Wilson, SEA 3. Tom Brady, NE	Career Passer Rating 103.6 98.6 97.5
4. Tony Romo, DAL	97.1

- ▶ Rodgers reached 5,000 career attempts in Week 3. At the time of his 5,000th career attempt, he had 319 TD passes and 78 INTs, setting the record for the most (Johnny Unitas, 284) and fewest (Donovan McNabb, 107) in each category in NFL history at the time of the 5,000th attempt.
- ► Rodgers registered the sixth 4,000-yard passing season of his career in 2016, setting the **franchise record** as he surpassed Favre's mark of five 4,000-yard seasons.
- ► Three times Rodgers has had 10-plus zero-INT games (min. 15 att.) in a season (11 in 2016, 13 in 2014, 12 in 2009). The only other QB in team history to have 10 in a season was Bart Starr (10) in 1964.
- ►In 2016, Rodgers set the single-season franchise record for completions with 401, surpassing Favre's mark of 372 in 2005.
- ► According to the Elias Sports Bureau, Rodgers reached the 35,000-yard passing mark on his 4,446th attempt (2016), the **second-fewest** attempts needed in NFL history behind Unitas (4,388 attempts).
- ▶Rodgers, who has 39,632 passing yards and 320 passing TDs in 153 career games, is looking to become the first quarterback in NFL history to reach 40,000 passing yards and 300 TD passes in fewer than 157 games, the number in which both Peyton Manning and Dan Marino reached the two marks.
- ► A look at where Rodgers ranks among active NFL quarterbacks since he took over as the starter in 2008 (min. 1,500 attempts):

e took over as the starter in 2008 (min. 1,500 attempts):	
Quarterback 1. Drew Brees, NO 2. Aaron Rodgers, GB 3. Philip Rivers, SD/LAC	Passing TDs (Since 2008) 362 319 309
Quarterback 1. Aaron Rodgers, GB 2. Drew Brees, NO 3. Tom Brady, NE	Passer Rating (Since 2008) 104.0 101.3 100.7
Quarterback 1. Philip Rivers, LAC 2. Aaron Rodgers, GB 3. Drew Brees, NO	Yards/Attempt (Since 2008) 7.88 7.87 7.85
Quarterback 1. Tom Brady, NE 2. Aaron Rodgers, GB 3. Alex Smith, SF/KC/WAS	INT Percentage (Since 2008) 1.5 1.6 1.7
Quarterback 1. Aaron Rodgers, GB 2. Russell Wilson, SEA	Pass TD Pct. (Since 2008) 6.4 5.7
Quarterback 1. Drew Brees, NO 2. Philip Rivers, SD/LAC 3. Matt Ryan, ATL 4. Eli Manning, NYG 5. Ben Roethlisberger, PIT 6. Tom Brady, NE 7. Aaron Rodgers, GB	Passing Yards (Since 2008) 50,551 44,816 43,112 41,352 40,806 40,707 39,303

► Since 1932, Rodgers ranks **No. 1 in the NFL** in touchdown-interception ratio, according to Sportradar (min. 1,500 att.):

Quarterback	TD/INT Ratio (Since 1932)
1. Aaron Rodgers, GB	4.1 (320/79)
2. Tom Brady, NE	3.0 (497/164)
3. Russell Wilson, SEA	2.8 (168/59)

▶ Dating back to 1921, Rodgers is tied with New England QB Tom Brady for the most seasons with 30-plus touchdowns and less than 10 interceptions (according to pro-football-reference.com):

<u>Player</u> <u>T</u>	Seasons With 30-Plus Passes/Less Than 10 INTs
1t. Aaron Rodgers, GB	6
1t. Tom Brady, NE	6
3t. Brett Favre, GB	1
3t. Peyton Manning, IND/DE	N 1
3t. Donovan McNabb, PHI/V	/AS 1
3t. Ben Roethlisberger, PIT	1
3t. Tony Romo, DAL	1
3t. Matt Ryan, ATL	1
3t. Carson Wentz, PHI	1
3t. Russell Wilson, SEA	1

► Rodgers owns four of the top five single-season totals in touchdown passes in franchise history:

<u>Player</u>	TD Passes	
1. Aaron Rodgers, 2011	45	
2. Aaron Rodgers, 2016	40	
3t. Aaron Rodgers, 2012	39	
3t. Brett Favre, 1996	39	
5t. Aaron Rodgers, 2014	38	
5t. Brett Favre, 1995	38	

► A look at where Rodgers ranks among active players in the NFL in several categories **since 2014** (min. 450 attempts):

<u>Quarterback</u>	Passer Rating (Since 2014)
1. Tom Brady, NE	102.5
2. Aaron Rodgers, GB	101.7
3. Drew Brees, NO	101.6
4. Matt Ryan, ATL	98.4

<b>Quarterback</b>	TD Passes (Since 2014)
1. Tom Brady, NE	138
2. Drew Brees, NO	133
3t. Aaron Rodgers, GB	132
3t. Philip Rivers, SD/LAC	132

<b>Quarterback</b>	TD Percentage (Since 2014)
1. Aaron Rodgers, GB	6.3
2. Tom Brady, NE	5.9

<u>Quarterback</u>	INT Percentage (Since 2014)
1. Tom Brady, NE	1.27
2. Aaron Rodgers, GE	3 1.29



### PACKERS AT LIONS - WEEK 5

### **RODGERS AND TOUCHDOWNS**

QB **Aaron Rodgers** has found the end zone a lot in his career, and that has continued this season. It is the third time in his career that he has registered seven-plus touchdowns and one or fewer interceptions in the first four games of the season (2015: 11/0, 2014: 9/1).

- ▶In Week 2 of 2017, Rodgers became the 11th NFL player to throw 300 passing touchdowns, reaching the mark in his 144th career game to pass Peyton Manning and Dan Marino (157) for the fewest games needed to reach 300 passing TDs in NFL history.
- ► Rodgers reached 300 passing TDs on his 4,742nd pass attempt, surpassing Manning (5,306) for the fewest in league history.
- ► Rodgers also became the first quarterback to reach 300 passing TDs before throwing 100 interceptions. His 73 interceptions passed Tom Brady (115) for the fewest at the time of reaching 300 passing TDs.
- ► With a league-best 40 passing TDs during the 2016 regular season, Rodgers became just the fourth QB in NFL history to record two seasons (also 2011) with 40-plus TD passes (Marino, Manning, Drew Brees). It was his franchise-record fourth season (2011-12, 2014, 2016) with 35-plus TD passes (Brett Favre, three, 1995-97).
- ► Rodgers now has five seasons with 4,000-plus passing yards and 30-plus passing TDs (2009, 2011-12, 2014, 2016), further extending his team mark.
- ▶ In 2016, Rodgers registered his third straight season with 30-plus touchdown passes, the second-longest streak in franchise history (Favre, five straight, 1994-98).
- ▶ Rodgers has thrown 38-plus TD passes four times in his career, the most in NFL history:

<u>Player</u>	Seasons Wit	h 38-Plus Pa	assing TDs
1. Aaron Roo	lgers, GB	4	
2t. Drew Brees,	SD/NO	3	
2t. Peyton Man	ning, IND/DEN	3	

► Since the start of 2016, Rodgers is **tied for No. 4 in the NFL** in games with multiple passing touchdowns:

	Games With Multiple	
<u>Player</u>	TD Passes (Since 2016)	
1. Philip Rivers, SD/LAC	25	
2t. Tom Brady, NE	22	
2t. Drew Brees, NO	22	
4t. Aaron Rodgers, GB, five others 20		

- ▶ Rodgers had multiple passing touchdowns in eight straight games (Week 7-14), which was tied for the longest streak in the NFL for the 2016 season (Marcus Mariota) and the second longest of his career (13-game streak in 2011).
- ▶ Rodgers has thrown four-plus touchdowns in a game a franchise-record 21 times. That is tied for the fifth most in the NFL since 1950 and ranks No. 3 among active quarterbacks (according to pro-football-reference.com):

Player (Active)	Games W/ Four-Plus TD Passes
1. Drew Brees, SD/No	31
2. Tom Brady, NE	28
3. Aaron Rodgers	, GB 21
4t. Eli Manning, NYG	14
4t. Ben Roethlisberge	r, PIT 14
6. Matthew Stafford,	DET 11

▶ Rodgers ranks No. 2 in the NFL since 2016 in games with three-plus passing touchdowns:

	Games With Three-Plus
<u>Player</u>	TD Passes (Since 2016)
1. Tom Brady, NE	14
2. Aaron Rodgers, GE	3 13
3t. Drew Brees, NO	11
3t. Philip Rivers, SD/LAC	11
3t. Ben Roethlisberger, Pl	T 11
6. Russell Wilson, SEA	10

- ▶ Rodgers registered three-plus passing touchdowns in three straight games (Games 3-5, 2017), totaling 10 touchdowns and one interception over that span. It marked the sixth time in his career that Rodgers registered three-plus passing touchdowns in three or more games in a single season (five: Games 6-10 in 2011 / four: Games 4-7 in 2012 and 2014 / three: Games 14-16 in 2012 and Games 6-8 in 2016).
- ▶ Rodgers ranks No. 1 in franchise history and No. 4 in the NFL since 1950 in games with three-plus touchdown passes and zero interceptions.

	Games With Three-Plus TD		
<u>Player</u>	Passes and 2	Zero INTs (Since 1950)	
1. Tom Brady, NE		55	
2. Peyton Manning,	IND/DEN	51	
3. Drew Brees, NO		44	
4. Aaron Rodge	rs, GB	42	
5. Brett Favre, ATL/	GB/NYJ/MIN	36	

► He is tied for No. 1 in the NFL in games with three-plus passing touchdowns and zero interceptions since 2016:

	Games With Three-Plus TD		
<u>Player</u>	Passes a	and Zero INTs (Si	nce 2016)
1t. Aaron Rodgei	s, GB	10	
1t. Tom Brady, NE		10	
3. Drew Brees, NO		7	

► In Week 3, Rodgers found WR **Geronimo Allison** for a 64-yard TD, his 29th TD pass of 60-plus yards since 2008, **No. 1 in the NFL** over that span:

Player	TD Passes of 60-Plus Yards (Since 2008)
1. Aaron Rodgers, GB	29
2. Eli Manning, NYG	28
3. Matt Ryan, ATL	19

► In Week 1, Rodgers connected with WR Randall Cobb for a 75-yard game-winning TD. It was the 10th TD pass of 75 or more yards for Rodgers since 2008, tied for the most in the NFL over that span:

<u>Player</u>	TD Passes of 75-Plus Yards (Since 2008)		
1t. Aaron Rodgers, GB	10		
1t. Eli Manning, NYG	10		
1t. Matt Ryan, ATL	10		
4. Drew Brees, NO	9		

► The Week 1 comeback win over Chicago marked the first time in Rodgers' career that he threw three TDs in the fourth quarter.





### **ASCENDING ADAMS**

Despite playing in just 14 games in 2017, WR **Davante Adams** led the Packers in all three major receiving categories with 74 receptions (one shy of career-best 75 from 2016) for 885 yards (12.0 avg.) and 10 touchdowns (**tied for No. 2 in the NFL**), resulting in his first appearance in the Pro Bowl.

- ▶ Adams opened the 2018 season with a TD reception in each of the first three contests, which extended his streak of consecutive regular-season games with a TD catch to five, dating back to last season. He had six TD catches during the streak. It was the longest streak of his career, besting the run of three games he had in 2017 (Games 4-6) when he totaled five receiving touchdowns. It was also the longest streak by a Packer player since WR Randall Cobb's streak of six games in 2014.
- Adams was one of four players in the league with a receiving TD in the first three games of this season.
- ► Adams was the third Packer in the last four seasons (James Jones, 2015; Jordy Nelson, 2016) to catch a TD pass in each of the first three games of the season.
- Adams ranks at the top of the NFL in receiving touchdowns since 2016:

<u>Player</u>	Receiving TDs (2016-18)
1. Davante Adams, GB	25
2. Antonio Brown, PIT	24
3. Jordy Nelson, GB/OAK	22
4. Mike Evans, TB	20
5. DeAndre Hopkins, HOU	19
6. Kenny Stills, MIA	18
7t. Jimmy Graham, SEA/G	BB, four others 17

► Dating back to 2016, Adams has registered a TD reception or more in 20 of the 34 games he has played, **No. 1 in the NFL**:

<u>Player</u> 1. Davante Adams, GB	Games With A Receiving TD (2016-18) 20
2t. Antonio Brown, PIT	17
2t. Mike Evans, TB 2t. Jordy Nelson, GB/OAK	17 17

- ▶2017 was Adams' second consecutive season with 10-plus receiving touchdowns (12 in 2016). He joined Nelson (2014, 2016), Antonio Freeman (1997-98), Sterling Sharpe (1992-94) and Don Hutson (1941-43) as the only players in franchise history to register 10-plus TD catches in consecutive seasons.
- ►Adams was the **only player in the NFL** to register 70-plus receptions and 10-plus receiving touchdowns in both 2016 and 2017.
- ► Adams recorded the fourth 10-plus reception game of his career in Week 14 of 2017 at Cleveland (10 rec. for 84 yards and two TDs). With all 10 receptions coming in the second half/OT in Week 14, it was the most by a player in the NFL in 2017 in the second half/OT and the most in a second half/OT by a Packer since STATS began tracking it in 1991. Adams is tied for No. 3 in franchise history in 10-catch games:

Packers Player	Games With  10-Plus Receptions
1t. Donald Driver, 1999-2012	7
1t. Sterling Sharpe, 1988-94	7
3t. Davante Adams, 2014-18	4
3t. Don Hutson, 1935-45	4

▶ Dating back to 2015, Adams is **tied for No. 4 in the NFL** in games with seven-plus receptions and two-plus receiving touchdowns:

	Games With Seven-Plus Rec. And
<u>Player</u>	Two-Plus Rec. TDs (Since 2015)
1t. Antonio Brown,	PIT 6
1t. Jordan Reed, W.	AS 6
3. Odell Beckham, N	YG 4
4t. Davante Adams, GB and seven others 3	

► Adams has five multiple-receiving-touchdown games since 2016, tied for No. 1 in the NFL:

<u>Player</u>	Games With Two-Plus Receiving TDs (2016-18)
1t. Davante Adams, GB	5
1t. Jordy Nelson, GB/OAK	5
1t. Antonio Brown, PIT	5
4. Odell Beckham, NYG	4

### THE CONTRIBUTIONS OF COBB

Packers WR **Randall Cobb** has been a versatile weapon for the team over his career. While he has contributed as a kick and punt returner and out of the backfield, most of his production has come as a wide reciever.

- ►In Week 1, he led the Packers with a career-high 142 receiving yards on nine receptions (15.8 avg.), including the game-winning 75-yard TD catch that was a career long.
- ▶On third down in Week 1, Cobb finished with a career-high 110 yards on four receptions (27.5 avg.), the most by a Packer since WR Antonio Freeman posted 124 yards on five third-down receptions (24.8 avg.) vs. Tampa Bay on Oct. 10, 1999.
- ► Cobb's receiving-yardage total in Week 1 was the most by a Packer in a season opener since WR James Lofton recorded 154 yards receiving at Houston on Sept. 4, 1983.
- ► Since 2014, Cobb ranks **No. 2 among NFL wide receivers** (min. 150 receptions) in average yards after the catch (according to Sportradar):

	Average Yards After The Catch (2014-18, min. 150 rec.)
<ol> <li>Golden Tate, DET</li> <li>Randall Cobb, GB</li> </ol>	6.6 <b>6.2</b>
<ol> <li>Taylor Gabriel, CLE/AT</li> <li>DeSean Jackson, WAS</li> </ol>	

- ►With 60-plus receptions in each season from 2014-17, Cobb is one of just five players in franchise history to register 60-plus receptions in four consecutive seasons (Donald Driver, 2004-09; Sterling Sharpe, 1989-94; Antonio Freeman, 1997-2000; Greg Jennings, 2008-11).
- ► Cobb is one of just seven wide receivers in the NFL to register 60-plus receptions, 600-plus receiving yards and four-plus receiving touch-downs in each season from 2014-17, joining PIT Antonio Brown, CIN A.J. Green, HOU DeAndre Hopkins, MIA Jarvis Landry, DET Golden Tate and DEN Demaryius Thomas.
- ► Cobb ranks No. 6 in franchise history in receptions (449), No. 12 in receiving yards (5,335) and is tied for No. 11 in touchdown catches (40).
- ► Cobb was one of just six wide receivers to register four-plus touchdowns in each season from 2012-17 (Brown, Green, IND T.Y. Hilton, Tate, Thomas).

## THE DOPE SHEET

### PACKERS AT LIONS - WEEK 5

### **CLAY FINDS HIS WAY TO THE BALL**

LB **Clay Matthews** continues to make an impact on opposing offenses. He leads the team with eight QB pressures this season.

- ▶ In 2017, Matthews recorded a sack in three consecutive games that he appeared in (Weeks 11, 13-14), marking the eighth time he has recorded a sack in at least three straight games that he has played in during the same regular season.
- ► For the seventh time in his career, Matthews registered at least six sacks (team-high 7.5) and forced a fumble in 2017, which **tied for the second-most seasons** with six-plus sacks and one or more forced fumbles since 2009 (Julius Peppers, nine).
- ► In Week 4 of 2017, Matthews registered a sack/forced fumble of Bears QB Mike Glennon to move past DE Kabeer Gbaja-Biamila to set the team record:

Packers 1. Clay Matthews, 2009-18	Career Sacks 80.5
2. Kabeer Gbaja-Biamila, 2000-08	74.5
3. Reggie White, 1993-98	68.5
4. Tim Harris, 1986-90	55.0

► Matthews is **tied for the second-most** seasons with six-plus sacks among active players in the NFL since 2009:

<u>Player</u>	Six-Plus-Sack	Seasons	(Since 2009)
1. Julius Peppers,	CAR/CHI/GB	9	
2t. Clay Matthe	ws, GB	8	
2t. Calais Campbel	II, ARI/JAX	8	
2t. Cameron Wake	, MIA	8	
5t. Six players		7	

▶ Matthews ranks in the top five in sacks since 2009 among active players:

<u>Player</u>	Sacks (Since 2009)
1. Cameron Wake, MIA	93.0
2. Von Miller, DEN	87.5
3. Julius Peppers, CAR/CHI/GB	84.0
4. J.J. Watt, HOU	81.0
5. Clay Matthews, GB	80.5

Matthews is tied for No. 1 in team history in 10-sack seasons, tied for No. 2 in three-sack games and tied for No. 3 in two-sack games:

Packers 10-S	ack Seasons
1t. Clay Matthews, 2009-10, 2012, 201	4 4
1t. Reggie White, 1993, 1995, 1997-98	4
1t. Kabeer Gbaja-Biamila, 2001-04	4

<u>Packers</u>	Three-Sack Games
1. Kabeer Gbaja-Biamila, 2000-08	6
2t. Clay Matthews, 2009-18	4
2t. Aaron Kampman, 2002-09	4

<u>Packers</u>	Two-Sack Games
1. Reggie White, 1993-98	16
2. Kabeer Gbaja-Biamila, 2000-08	15
3t. Clay Matthews, 2009-18	14
3t. Tim Harris, 1986-90	14

### PERRY ON THE RUSH

Packers LB **Nick Perry** is a big part of a pass rush that has recorded a sack in 18 of the last 20 games.

- ►He sealed the Week 1 victory over the Bears with a sack/forced fumble of QB Mitchell Trubisky on fourth-and-10 with 1:06 on the clock and the ball at the Chicago 46-yard line. The fumble was recovered by DL Kenny Clark.
- ▶ Perry has registered at least one sack in each of the last three season openers, totalling 3.5 sacks in those games.
- Perry leads the Packers in sacks and games with at least one sack since 2016:

Packers	<u>Sacks (Since 2016)</u>
1. Nick Perry	19.5
<ul><li>2. Clay Matthews</li><li>3. Mike Daniels</li></ul>	13.0 10.0

<u>Packers</u>	Games With A Sack (Since 2016)
1. Nick Perry	13
2. Clay Matthews	10
3. Mike Daniels	9

- ▶Perry ranked No. 2 on the team with seven sacks in 2017 despite missing four games due to injury.
- ▶Perry registered a career-high three sacks against the Chicago Bears in Week 10 of 2017. It was the first time a Packers player had threeplus sacks in a game since LB A.J. Hawk (three) on Oct. 13, 2013, at Baltimore.
- ▶ Perry has recorded at least one two-sack game in each season from 2013-17, the lone Packer to accomplish that feat over that span.
- ▶ Despite missing two games, Perry registered a team-high 11 sacks, tied for No. 8 in the NFL, in 2016. He became the 11th player in team history (since 1982) to register a double-digit sack total in a season.
- ▶Perry ranks No. 5 among Green Bay linebackers in sacks (since 1982):

Packers Linebacker	Sacks (Since 1982)	
1. Clay Matthews, 2009-18	80.5	
2. Tim Harris, 1986-90	55.0	
3. Tony Bennett, 1990-93	36.0	
4. Bryce Paup, 1990-94	32.5	
5. Nick Perry, 2012-18	32.0	

### RODGERS ON THIRD DOWN

Packers QB **Aaron Rodgers** continues to thrive in numerous game situations, including third down.

► Rodgers ranks in the top five of the NFL in third-down passer rating this season (min. 20 pass att.) and since 2008 (min. 300 pass att.), according to Sportradar:

<u>Player</u>	Third-Dow	n Passer Rating (2018	3)
1. Eli Manning, N'	YG	127.2	
2. Patrick Mahom	es, KC	120.3	
3. Aaron Rodg	ers, GB	117.4	

Player Third-Do	wn Passer Rating (Since 2008)
1. Aaron Rodgers, GE	3 108.8
2. Tom Brady, NE	102.5
3. Drew Brees, NO	100.8

► Rodgers has thrown for 407 yards on third down this season, **tied for No. 1 in the NFL** (Indianapolis QB Andrew Luck).

### PACKERS AT LIONS - WEEK 5

### ON THE RISE

S **Ha Ha Clinton-Dix** has been a presence on the Packers defense since his rookie season and earned his first trip to the Pro Bowl and second-team All-Pro recognition from *The Associated Press* in 2016.

- ► After starting 10 of 16 games and both postseason contests as a rookie, he has started every game since 2015.
- ►Clinton-Dix has three interceptions this season (tied for No. 1 in the NFL), was tied for No. 2 on the team with three INTs in 2017 and ranks No. 1 among safeties since 2016 during the regular season:

<u>Safety</u>	Interceptions (Since 2016)	
1. Ha Ha Clinton-Dix, G	B 11	
2. Eric Weddle, BAL	10	
3. D.J. Swearinger, AZ/WAS	9	
4. Kevin Byard, TEN	8	

- ► In Weeks 2-4 this season, Clinton-Dix registered interceptions in three straight games for the first time in his career.
- ► Clinton-Dix ranks No. 2 among safeties in INTs since 2014 (including the postseason), according to Sportradar:

<u>Safety</u>	Interceptions (Since 2014)
1. Reggie Nelson, CIN/OAK	19
2. Ha Ha Clinton-Dix, G	B 17
3t. Kurt Coleman, KC/CAR	16
3t. Glover Quin, DET	16
5. Mike Adams, IND/CAR	15
6. Micah Hyde, GB/BUF	14

- ►His three career postseason interceptions rank No. 1 among safeties since he entered the league in 2014, according to STATS.
- ► His career-best five interceptions were **tied for No. 5 in the NFL** in 2016 and **tied for No. 2 among safeties**. It was the most interceptions by a Packers safety in a single season since Charles Woodson (seven) and Charlie Peprah (five) in 2011.
- ▶In 2016, Clinton-Dix posted a career-high two interceptions in both Week 9 and Week 15, becoming the first Packer to have multiple two-INT games in a season since Woodson in 2011.
- ▶In Week 9 of 2016, he joined CB Al Harris (vs. New Orleans, Oct. 9, 2005) as the only players to post two INTs in a first quarter for the Packers since 1993.

### **KENNY KEEPS IMPROVING**

In 2016, DL **Kenny Clark** became the youngest player to appear in a season opener for the Packers since Arnie Herber (20 years old) in 1930. After starting two of 16 games played as a rookie, Clark started all 19 games he has played in since the start of the 2017 season.

- ► Clark is **tied for No. 1 in the NFL** with two fumble recoveries this season. He forced and recovered a fumble of Bills QB Josh Allen in Week 4. In Week 1, he recovered a fumble forced by LB **Nick Perry** on a sack of Chicago QB Mitchell Trubisky on fourth down late in the fourth quarter.
- ► In Week 3, he matched his career high in tackles (10) and solo tackles (seven).
- ▶ Against Minnesota in Week 2, he sacked QB Kirk Cousins. He has 5.5 sacks since Week 13 of 2017, the most on the Packers over that span, according to SportRadar.
- ►The former All-American from UCLA finished **No. 4 on the team** and led the defensive line with 78 tackles (39 solo) in 2017.
- ► According to STATS, Clark's 4.5 sacks in December 2017 were the most by a Packer defensive tackle in the month of December in a single season (since 1982).
- ► With two sacks vs. Minnesota in Week 16 (2017), Clark became the first Packers defensive tackle to register two sacks in a single regular-season game since **Mike Daniels** recorded two Oct. 27, 2013, at Minnesota (according to STATS).

### **CONTINUAL IMPACT**

In his career, DL **Mike Daniels** has seen his playing time steadily increase as well as his production, earning him a role as a standout on the defense.

- ►After being selected as an alternate each of the past three seasons (2015-17), he was named to the 2017 Pro Bowl as an injury replacement for Los Angeles Rams DT Aaron Donald.
- ► He finished No. 4 on the team with five sacks in 2017, the third-most sacks of his career (6.5 in 2013, 5.5 in 2014), and recorded a career best 72 tackles.
- ▶ Daniels has recorded at least four sacks in each season since 2013, which is **tied for No. 1 in the NFL among defensive tackles** (according to pro-football-reference.com):

<u>Defensive Tackles</u>	Seasons With Four-Plus Sacks (2013-18)
1t. Mike Daniels, GB	5
1t. Geno Atkins, CIN	5
1t. Jurrell Casey, TEN	5
1t. Gerald McCoy, TB	5
1t. Ndamukong Suh, DET/MIA	5
6. Aaron Donald, LAR	4

► Daniels ranks No. 2 among Packers defensive tackles in sacks (since 1982):

Packers Defensive Tackles	Sacks (Since 1982)
1. Cullen Jenkins, 2004-10	29.0
2. Mike Daniels, 2012-18	28.0
3. Santana Dotson, 1996-2001	26.0
4t. Cletidus Hunt, 1999-2004	17.0
4t. Corey Williams, 2004-07	17.0
6. Matt Brock, 1989-94	12.5

### **RACKING UP POINTS**

- K Mason Crosby is moving his way up the record books.
- ► Crosby tied his career high (two previous times) and matched the single-game franchise record with five field goals in Week 2 (37, 40, 31, 48, 36). He finished with a career-high 17 points, the most by a Packers kicker since Ryan Longwell recorded 17 at Arizona on Sept. 24, 2000.
- ► Crosby has played in 180 straight games for the Packers, the **third most all-time** behind only QB Brett Favre (255) and T Forrest Gregg (187).
- ► Crosby passed Ryan Longwell in Week 2 of the 2015 season to become the franchise career points leader:

<u>Player</u>	Career Points
1. Mason Crosby, 2007-18	1,383
2. Ryan Longwell, 1997-2004	1,054
3. Don Hutson, 1935-45	823

- ► Crosby's 1,345 points from 2007-17 were the **second most by an**NFL player in his first 11 seasons (NE Stephen Gostkowski, 1,457 from 2006-16), according to pro-football-reference.com.
- ► Crosby (1,520) passed Longwell (1,119) for the most points scored in the regular and postseason combined in franchise history.

### STAT OF THE WEEK

▶In Week 4, K Mason Crosby hit two 52-yard field goals, joining Ryan Longwell (at Atlanta, Nov. 13, 2005) as the only Packers to make two 50-plus yard field goals in a regular-season game. It was the first time two field goals of 50-plus yards had been made by a kicker at Lambeau Field. Crosby had previously connected on two 50-plus field goals (56, 51) in the 2016 NFC Divisional Playoff win at Dallas.

### PACKERS AT LIONS - WEEK 5

#### ON THE ROAD AGAIN

Green Bay went 7-1 away from Lambeau Field in 2011, with the seven road wins setting a single-season franchise record.

- ►The Packers have been able to stay above the .500 mark on the road during Head Coach **Mike McCarthy's** tenure, a notable achievement in the National Football League.
- ► Since 2006, McCarthy's first season as the head coach in Green Bay, only eight of 32 NFL teams have regular-season road records at or above .500.

<u>Team</u>	W-L Record	Pct.
1. New England	70-28-0	.714
2. Dallas	57-41-0	.582
3. Pittsburgh	55-42-1	.566
4. Green Bay	52-45-0	.536
<ol><li>Philadelphia</li></ol>	52-45-1	.535
6. Indianapolis	52-46-0	.531
7. New Orleans	52-46-0	.531
8. N.Y. Giants	49-49-0	.500
9. Denver	48-49-0	.495

### **337 AND COUNTING**

Another packed house at Lambeau Field against the Buffalo Bills in Week 4 of 2018 brought the stadium's consecutive-sellouts streak to 337 regular-season games (not including replacement games).

- ▶The league's longest-tenured stadium, Lambeau Field is hosting its 62nd season of football in 2018. For the victory over Dallas in the Divisional round of the 2014 playoffs, Packers fans set a new Lambeau Field paid-attendance record (79,704).
- ► Across American professional sports, only Boston's Fenway Park (1912) and Chicago's Wrigley Field (1914) have longer tenures.

### THE LAMBEAU ADVANTAGE

The crown jewel of the National Football League, Lambeau Field has long been known as one of the tougher venues to play in, particularly during the harsh Wisconsin winter.

- ▶ Re-establishing home-field advantage after a 4-4 mark in 2008 was one of the goals of 2009, and with the Packers finishing 6-2 at home, they accomplished that goal. Green Bay followed that up with a 7-1 mark at Lambeau Field in 2010, a perfect 8-0 record in 2011, the first undefeated home mark since 2002, and a 7-1 mark in 2012. The Packers were one of two teams to finish undefeated at home during the 2014 regular season (Denver).
- ► Head Coach **Mike McCarthy** stated consistently upon his arrival in Green Bay that one of the team's goals would be to reclaim the mystique of playing at Lambeau Field. Mission accomplished. The team is 71-26-2 (.727) at home in the regular season since 2006, **No. 3 in the NFL.**
- ► Since Ron Wolf and Mike Holmgren began the revitalization of the franchise in 1992, Green Bay owns the best home record in the NFL. A look at the top regular-season home W-L records since the '92 season:

<u>Team</u>	Home W-L Record	Pct.
1. Green Bay	158-51-2	.754
2. New England	153-57-0	.729
<ol><li>Pittsburgh</li></ol>	150-59-1	.717

#### **HOT AT HOME**

Since the start of 2009, the Packers have been one of the best teams in the league at home during the regular season:

Team 1. New England 2. Green Bay	Home W-L Record 65-9-0 <b>57-16-2</b>	<u>Pct.</u> .878 . <b>773</b>
3. Baltimore 4. Seattle	55-19-0 52-21-0	.743 .712
5. Pittsburgh	52-22-0	.703

### IN THE FREE-AGENCY ERA

Talk of unrestricted free agency in the early '90s led many to forecast tough times for the small-town Green Bay Packers.

- ► However, Green Bay has remained among the most successful teams since the advent of free agency in 1993. The Packers have won 10 or more games 15 times since '93 and captured 10 division crowns.
- ► A look at the most successful teams in the free-agency era:

<u>Team</u>	W-L Since '93	Pct.	Playoff Berths
1. New England	275-129-0	.681	19
2. Pittsburgh	255-147-2	.634	17
3. Green Bay	254-148-2	.631	19
4. Denver	240-164-0	.594	13
5. Indianapolis	230-174-0	.569	16

## IN THE LEAGUE RANKINGS REGULAR SEASON







	9		A .
GREEN BAY (Team)		DETROIT (Team)	
<u>Category</u> <u>NFC</u>	<u>NFL</u>	<u>Category</u> <u>NFC</u>	<u>NFL</u>
Turnover Margin (+1) 7	11t	Turnover Margin (-4) 14t	29t
Points Scored (23.0)9	19	Points Scored (23.5)8	17t
Points Allowed (20.8) 8	11	Points Allowed (28.5) 12	24
Total Offense (371.0) 8	17	Total Offense (390.5) 5	11
Rushing (102.0)10	19	Rushing (98.0)11	20
Passing (269.0) 7	14	Passing (292.5) 6	10
Total Defense (326.3) 4	6	Total Defense (329.5) 6	8
vs. Rush (107.8)10	15	vs. Rush (157.8) 16	32
vs. Pass (218.5)5	7	vs. Pass (171.8)1	2
Third-Down Offense (44.1%)5	10	Third-Down Offense (42.6%) 6	11
Third-Down Defense (37.9%). 10	18	Third-Down Defense (34.8%)5	9
Red-Zone Offense (41.7%)13	28	Red-Zone Offense (33.3%)16	32
Red-Zone Defense (50.0%)5t	11t	Red-Zone Defense (35.7%)1	3
GREEN BAY (Individual)		DETROIT (Individual)	
<u>Category</u> <u>NFC</u>	<u>NFL</u>	<u>Category</u> <u>NFC</u>	<u>NFL</u>
Passing: Rodgers (97.4)10	13	Passing: Stafford (92.5) 13	22
Rushing: J.Williams (162) 14	29	Rushing: K.Johnson (216) 8	16
Receptions: D.Adams (28)8t	11t	Receptions: Tate (28) 8t	11t
Rec. Yds.: Allison (289) 16	29	Rec. Yds.: Tate (389) 7	9
Interceptions: Clinton-Dix (3)1t	1t	Interceptions: Diggs/Slay (1)8t	13t
Sacks: Fackrell (3.0) 9t	15t	Sacks: Kennard (4.0) 4t	6t

## THE DOPE SHEET

### **2018 SCHEDULE NOTES**

2018 OPP(	ONENTS		
		NFL Ran Offense	nk (2018) <u>Defense</u>
C	Chicago Bears(3-1)	22	4
	Minnesota Vikings(1-2-1)	12	21
	at Washington Redskins (2-1)	14	3
	Buffalo Bills(1-3)	31	15
	at Detroit Lions(1-3)	11	8
	San Francisco 49ers(1-3)	21	20
	at Los Angeles Rams(4-0)	1	9
	at New England Patriots(2-2)	23	11
	Miami Dolphins(3-1)	30	26
	at Seattle Seahawks (2-2)	28	7
	Arizona Cardinals(0-4)	32	18
	Atlanta Falcons(1-3)	7	28
	at New York Jets(1-3)	29	13

### A LOOK AT THE SCHEDULE

The Green Bay Packers' 98th NFL regular-season schedule – highlighted by five prime-time contests (subject to flexible scheduling) – was released April 19 by the National Football League.

- ► For the second consecutive season, the Packers opened the season at home and will play three of their first four games at Lambeau Field.
- ► In Week 1, Green Bay hosted Chicago on Sunday night, marking the 13th consecutive regular season that the Packers and Bears have squared off in primetime.
- ► It was the first time Green Bay opened the season at home against the Bears since playing them on Sunday night in Week 1 of the 2009 season, a 21-15 win for the Packers.
- ▶ Green Bay hosted Minnesota in Week 2, marking the first time since 2012 that the Packers played two home games to open the season. It also marked just the third time (2003, 2008) since the NFC North was formed in 2002 that Green Bay has played division opponents in both of the first two games.
- ► The Packers' first road contest was at the Redskins, marking Green Bay's first September visit to Washington.
- ▶The Packers returned home to take on the Buffalo Bills in Week 4. It was the second-coldest September game (49 degrees at kickoff) at Lambeau Field (since 1959) behind only the contest between the Packers and Washington Redskins on Sept. 24, 2001 (46 degrees).
- ►In Week 5 they travel to Detroit to play the Lions.
- ►In Week 6, Green Bay hosts the San Francisco 49ers on *Monday Night Football*, marking the fourth time the two teams have met on *MNF* and the first since 1999. It is the fifth time in the last six seasons the Packers have played at Lambeau Field on *MNF*.
- ►After the second Week 7 bye for Green Bay in the last four seasons (2015), the Packers will play four of five games on the road.
- ► Green Bay makes its first trip to the Los Angeles Memorial Coliseum since 1978 to play the Rams.
- ► In Week 9, the Packers travel to the other side of the country to play the Patriots on Sunday night.
- ▶It is the second consecutive time the Packers and Patriots will face off on a Sunday night in New England (2010).
- ► Green Bay returns home to take on the Miami Dolphins before a quick turnaround to play the Seahawks, marking the Packers' second Thursday night game at Seattle (Week 1 in 2014). Including the postseason, it will be the seventh time Green Bay and Seattle have played since 2012.
- ► November finishes with a trip to play the Vikings on Sunday night, marking the sixth straight season that the teams have met in a prime-time game.
- ► Green Bay opens the final month of the regular season against Arizona, only the second time the Cardinals have played at Lambeau Field in December (Dec. 21, 1969).
- ▶The Packers will play back-to-back home games for only the second time in 2018 when they host the Atlanta Falcons in Week 14. It will be the fourth matchup (including postseason) between Green Bay and Atlanta in the last three seasons.
- ►The Packers end the season with two road games in the final three weeks for the seventh straight year.
- ▶In Week 15, Green Bay will face the Bears in Chicago, a place it has won in the regular season each of the last seven years. The Packers have scored 30-plus points at Chicago in four of the last five matchups (33, 38, 31, 30, 23).
- ▶ The Packers' road slate will finish up with a game at the New York Jets, the third December game at the Jets in team history (1981, 2002). Three of the last four games at New York have been decided by single digits, including one game that went to overtime.
- ► Green Bay will close out the regular season against the Lions for the third straight year and the fourth time in the last five seasons. Green Bay has an 18-6 overall mark (.750) and a 10-2 home record (.833) against Detroit under Head Coach **Mike McCarthy**.

### PACKERS STARTERS - OFFENSE

WR Randall Cobb, 7th Year, Kentucky, D2-11

▶In Week 1, led the Packers with a career-high 142 receiving yards (13th 100-yard receiving game of his career) on nine receptions (15.8 avg.), including the game-winning 75-yard TD catch that was a career long.

▶ Despite missing a game, was No. 2 on the team with 66 receptions in 2017. It was the fourth consecutive season he registered 60-plus recep-

▶Led the team with a 13.5-yard punt-return average in 2016.
 ▶Led the team in receptions (79), was No. 2 in receiving yards (829) and was No. 3 in touchdown receptions (six) in 2015.

Set a new single-season career high with five 100-yard receiving games during the 2014 season (three-2012). Earned first trip to the Pro Bowl. His career-best 91 receptions in 2014 are the eighth most in team his-

Set a franchise single-season record with a league-high 2,342 combined net yards in 2012, topping the previous team mark of 2,250 yards by RB Ahman Green in 2003.

LT David Bakhtiari, 6th Year, Colorado, D4a-13

► Earned second-team All-Pro honors from *The Associated Press* in 2016 and 2017, joining Forrest Gregg (1959-60, 1962-67) as the only Green Bay tackles to be named to an AP All-Pro team in consecutive seasons.

Named to first career Pro Bowl in 2016.

► Has started all but six games at LT since the start of the 2013 regular season. Missed Weeks 2-5 during the 2017 season and the final two games of the 2015 regular season due to injury.

Started all 16 games at left tackle in 2013, the only rookie in the NFL to do so in 2013 and the first Packer rookie to do so since the league went

to a 16-game schedule in 1978.

▶ Became just the fourth Green Bay rookie to start at LT in the season opener since the 1970 AFL-NFL merger and the first since 1985.

LG Lane Taylor, 6th Year, Oklahoma State, FA-13

► Has played in 66 regular-season games for Green Bay, with all but three of his 37 starts (LT in Week 4-5 of 2017, RG in Week 13 of 2015) taking place at LG.

► Made the first starts of his career in 2015, opening at RG at Detroit in Week 13 in place of an injured T.J. Lang and at LG in Week 17 vs. Minnesota with Josh Sitton sliding to LT in place of an injured David

► A four-year letterman at OSU, starting 47 of 50 games played at right guard. Unanimous first-team All-Big 12 selection by the conference's

coaches as a senior.

C Corey Linsley, 5th Year, Ohio State, D5a-14

Has started every game at C since Week 9 of 2016. Was the only Packers offensive lineman to start every game during the 2017 season.

► Was on reserve/physically unable to perform for the entire preseason and the first seven regular-season games of the 2016 season.

Started 29 games and four postseason contests in his first two seasons.

► Was the first rookie center to start every game for the Packers since the league went to a 16-game schedule in 1978.

Named to PFWA's All-Rookie team, the first Green Bay center to be honored since its inception in 1974.

RG Justin McCray, 2nd Year, Central Florida, FA-17

- ► Signed by Green Bay as a free agent during the 2017 offseason and has seen action in 16 games with 11 starts (five at RT, two at LG, four at
- ▶ Played for the Orlando Predators of the Arena Football League in 2016.

Spent the 2015 season out of football.

Entered the league as an undrafted free agent with the Tennessee Titans in 2014 and spent that season on Tennessee's practice squad.

► Appeared in 45 games with 32 starts in four seasons at Central Florida (2010-13), with 23 of the starts coming at RG.

RT Bryan Bulaga, 9th Year, Iowa, D1-10

► Has played in 89 career regular-season games with 85 starts at right tackle, the most games played and started among starting offensive linemen on Green Bay's current roster. Started 43 of 48 regular-season games from 2014-16 and five games in

- 2017 before a knee injury in Week 9 ended his season.

  Missed the second part of the 2012 season after suffering a hip injury vs. Arizona on Nov. 4 and missed all of the 2013 season after injuring his knee on Aug. 3.
- ► Started 37 games at RT in his first three seasons in the league.

  ► Named to the *Pro Football Weekly*/PFWA All-Rookie team in 2010.
- Capped his rookie season by becoming the youngest player at the time, according to STATS LLC, to ever start in the Super Bowl (21 years, 322)

days).

TE Jimmy Graham, 9th Year, Miami, FA-18

► His 70 career touchdowns rank No. 4 in NFL history among tight ends. Last season, led NFL tight ends with 10 receiving TDs, which marked his

fourth season with 10-plus touchdown receptions to tie Antonio Gates for the second most 10-touchdown catch seasons among tight ends (Rob Gronkowski, five).

Has been selected to the Pro Bowl five times in his career (2011, 2013, 2014, 2016, 2017) and was named first-team All-Pro by The Associated

Press in 2013.

▶ Is the only tight end in NFL history to have two seasons with 1,200-plus receiving yards and 10-plus receiving TDs (2011, 2013).

► From 2015-17, he played for the Seattle Seahawks but entered the NFL with New Orleans in 2010 as a third-round pick (No. 95 overall) and played five seasons (2010-14) for the Saints.

WR Davante Adams, 5th Year, Fresno State, D2-14

- ► Leads the Packers in receptions (28) and receiving TDs (three) this
- ▶ Recorded the fourth-most receptions (237) and receiving touchdowns (26) by a Green Bay player in their first four seasons (2014-17) in the NFL (according to the Elias Sports Bureau).

► Selected to his first Pro Bowl in 2017 after leading the Packers with 74 receptions for 885 yards (12.0 avg.) and 10 receiving touchdowns (tied

for No. 2 in the NFL).

► With 12 receiving touchdowns in 2016, joined Jordy Nelson (2014, 2016), Antonio Freeman (1997-98), Sterling Sharpe (1992-94) and Don Hutson (1941-43) as the only players in franchise history to register 10-plus TD catchés in consecutive seasons.

Set franchise postseason single-game records for the most catches and receiving yards by a rookie when he posted seven grabs for 117 yards (16.7 avg.) and a TD in the 2014 NFC Divisional playoff victory over

### <u>WR Geronimo Allison, 3rd Year, Illinois, FA-16</u>

Leads the team with 289 receiving yards this season.

Recorded a TD reception of 39 yards in the fourth quarter of Week 1, blocked a punt that was recovered in the end zone by CB Josh Jackson for a TD in Week 2 and registered the longest TD catch of his career (64 yards) in Week 3.

▶ Of his 35 receptions in 2016-17, 21 picked up first downs, a 60.0 percentage that ranked No. 3 among Packers with 35-plus catches over that

Recorded career highs with 122 receiving yards and six receptions (20.3) avg.) in Week 3 vs. Cincinnati last season, highlighted by a career-long 72-yard reception in overtime that set up K Mason Crosby's gamewinning 27-yard field goal.

QB Aaron Rodgers, 12th Year, California, D1-05

► His career passer rating of 103.6 ranks No. 1 in NFL history.

► In 146 regular-season starts (96-49-1 record), has posted 52 games with 300-plus passing yards, 87 without an interception and 80 with a 100-plus passer rating (min. 15 attempts).

► Earned his sixth selection to the Pro Bowl in 2016, the second-most selections by a Green Bay quarterback behind Brett Favre's nine (1992-93, 1995-97, 2001-03, 2007).

► Finished the 2014 regular season ranked No. 2 in the NFL in passer rating (112.2), touchdown percentage (7.3), No. 1 in interception percentage (1.0) and No. 3 in touchdown passes (38)

▶Rĕcorded a passer rating of at least 120.0 in seven regular-season games in 2014, setting a single-season career high and tying for the third most in a single season in the NFL, dating back to 1960.

Posted 21,332 passing yards from 2008-12, which ranks No. 1 in league

history for the most passing yards by a QB in his first five seasons as a starter (previous record was Peyton Manning, 20,618, 1998-2002).

► In 2011, set an NFL record with a 122.5 passer rating and set franchise marks for TD passes (45), passing yards (4,643), completion percentage (68.3), yards per attempt (9.25) and 300-yard games (eight) on his way to earning NFL Most Valuable Player honors from *The Associated* Press.

### RB Jamaal Williams, Rookie, Brigham Young, D4b-17

Leads the Packers with 162 rushing yards this season.

►After playing as a reserve in the first nine games of the 2017 season, started the last seven and finished the season with a team-high 556 yards rushing and six total touchdowns (four rushing, two receiving).

Finished No. 6 among rookie running backs in rushing yards in 2017

▶ Became the first Green Bay rookie to have three consecutive games with 115-plus yards from scrimmage (Weeks 12-14) since Billy Howton in 1952.

ATHE DOPE SHEET

### PACKERS STARTERS - DEFENSE

DE Dean Lowry, 3rd Year, Northwestern, D4b-16

Made first career start in the 2017 season-opening win over Seattle and

went on to start at total of 11 games while playing in all 16 last season.

Saw action in 15 games as a rookie (2016) and registered 14 tackles (eight solo), two sacks, three tackles for a loss, nine QB pressures and three QB hits. Also appeared in all three postseason contests and posted two tackles (one solo) and a QB pressure.

Posted sacks in back-to-back games in 2016, recording one in Week 13 vs. Houston and one in Week 14 vs. Seattle.

▶ Played in 48 games with 33 starts for Northwestern and registered 134 tackles (83 solo), 31.5 tackles for a loss, 12.5 sacks, three interceptions (one returned for a TD), 21 passes defensed, three fumble recoveries ànd three forced fumblés

► Earned second-team All-Big Ten honors as a senior in 2015 after posting 46 tackles (27 solo), 13.5 tackles for a loss (second on the team), three sacks, an interception, a fumble recovery and seven passes defensed.

NT Kenny Clark, 3rd Year, UCLA, D1-16

► Has 5.5 sacks since Week 13 of 2017, the most on the Packers over that span (according to Sportradar).

▶ Despite missing Week 12 due to injury, set career highs in tackles (78, No. 4 on the team) and sacks (4.5, No. 4 on the team) in 2017.
 ▶ Finished the 2016 regular season ranked No. 3 on the GB defensive line

▶ Became the youngest player to appear in a season opener for the Packers since Arnie Herber (20 years old) in 1930.

► Earned third-team All-America honors from The Associated Press and first-team All-Pacific-12 recognition from the coaches and media as a junior in 2015.

DE Mike Daniels, 7th Year, Iowa, D4a-12

Leads Packers defensive linemen with 26.0 sacks since the start of the 2013 regular season.

After being selected as an alternate each of the previous three seasons (2015-17), was named to the 2017 Pro Bowl as an injury replacement for Los Angeles Rams DT Aaron Donald.

▶ Ranked No. 4 on the team with five sacks in 2017 and set a career high

with 72 tackles

► Has recorded at least four sacks in each season since 2013, which is tied for No. 1 in the NFL among defensive tackles (according to pro-football-

Led the defensive line in both tackles and sacks in 2014 and 2015.

Starred as an interior pass rusher at lowa, posting a team-high 24.5 tackles for a loss and 13 sacks from 2010-11.

OLB Clay Matthews, 10th Year, Southern California, D1b-09

► With 80.5 career sacks, passed Kabeer Gbaja-Biamila (74.5) for the most sacks in Packers history. Led the team with 7.5 sacks in 2017 despite missing two games.

Despite injuries forcing him to miss four games and limiting him in six others, finished No. 3 on the team with five sacks in 2016.

For the first time in his career, recorded at least one sack in each of the

first three regular-season games he played in (2016).
Selected to his sixth Pro Bowl and first as an inside linebacker in 2015 after recording 6.5 sacks (second on the team), 15 QB hits (No. 1 on the team) and a career-high 85 tackles (No. 2 on the team).
With a team-high 11.0 sacks in 2014, is tied for the most 10-plus sack

seasons in franchise history (four).

▶ Is the only player in franchise history to score a defensive TD (interception or fumble return) in each of his first three seasons in the NFL (2009-11).

ILB Blake Martinez, 3rd Year, Stanford, D4a-16

▶ Leads the Packers in total tackles (33) and solo tackles (24) this season.

▶ Ranked No. 1 on the Packers with 158 total tackles (107 solo) during the 2017 season. Dating back to 1975, it was the 14th time and first time since A.J. Hawk (153) in 2013 that a Green Bay player reached 150 tookles in a case of the season. tackles in a season.

▶ Registered 10-plus tackles in seven games in 2017 (12 vs. Cincinnati,

13 at Dallas, 14 at Minnesota, 15 vs. New Orleans, 12 vs. Detroit, 17 at Pittsburgh, 10 vs. Tampa bay).

Became the first rookie to start on defense for Green Bay in Week 1 since LB Nick Perry in 2012.
Started all 27 games played in his final two seasons, leading the team in tackles as a junior (102) and senior (141).

ILB Oren Burks, Rookie, Vanderbilt, D3-18

Named to the Butkus Award watch list in 2017 and went on to post career highs in tackles (82), solo tackles (45) and tackles for a loss (seven) in his first season at inside linebacker.

■ 1. \*\*Control of the line in the line in the line in the line is the line in the line in the line in the line is the line in the line in the line in the line is the line in the line in the line in the line in the line is the line in the line

Appeared in all 13 games with 10 starts as a junior in 2016 at a line-backer/safety hybrid position, finishing with 59 tackles (40 solo), 6.5 tackles for a loss and a career-best 3.5 sacks.

► Was a candidate for the Senior CLASS Award in 2017, a finalist for the Wooden Citizenship Cup in 2017 and a member of the Allstate-AFCA Good Works Team in 2016, which honored 12 Division I-A football players from across the country for their commitment to community service. Also served as president of the Vanderbilt Student-Athlete Advisory Committee in 2016-17.

OLB Nick Perry, 7th Year, Southern California, D1-12

► Sealed the Week 1 victory over the Bears with a sack/forced fumble of QB Mitchell Trubisky on fourth-and-10 with 1:06 on the clock and the ball at the Chicago 46-yard line. The fumble was recovered by DL Kenny

Finished second on the team with seven sacks in 2017. Registered a career-high three sacks against the Chicago Bears in Week 10. It was the first time a Packers player had three-plus sacks in a game since LB A.J. Hawk (three) on Oct. 13, 2013, at Baltimore.

Led the team with a career-high 11.0 sacks in 2016.

▶ Registered mulitple sacks in each of his first five seasons in the NFL and has posted a two-sack game in each of the last four seasons (2013-16).

Has totaled seven sacks in eight playoff games, ranking No. 3 in franchise history (since 1982) behind Matthews (11) and Reggie White (eight).

CB Tramon Williams, 12th Year, Louisiana Tech, FA-18

► Has 32 career interceptions, tied for No. 4 among active NFL players.

ls the only active player in the NFL with at least one INT in each of the last 11 seasons (2007-17).

▶ Returns to the Packers after spending the last three seasons with the Cleveland Browns (2015-16) and Arizona Cardinals (2017). The former undrafted free agent and practice-squad player appeared in 127 regularseason games for the Packers from 2007-14.

► Has three career TDs, including INT returns of 43 yards (2011) and 70

yards (2010 postseason) and a 94-yard punt return (2007).

Ranked No. 1 in the NFL with a combined nine interceptions in 2010 (six in regular season, three in postseason) and was chosen for the Pro Bowl as an injury replacement.

CB Kevin King, 2nd Year, Washington, D1-17

Appeared in nine games with five starts as a rookie in 2017, registering 31 tackles (23 solo), a tackle for a loss and eight passes defensed before being placed on injured reserve (shoulder) on Dec. 6.

▶ Despite being limited to nine games due to injury, his five starts were the third most among Packers rookies in 2017 (S Josh Jones and RB Jamaal Williams both had seven).

▶ Played in all 48 games with 35 starts in his four seasons at Washington and registered 165 tackles (107 solo), 8½ tackles for a loss, six interceptions, 28 passes defensed, two forced fumbles and two fumble recoveries. Earned honorable mention All-Pacific-12 recognition as a junior and

Was named first-team All-East Bay by the Contra Costa Times as a senior at Bishop O'Dowd High School in Oakland, Calif., where he was

coached by former NFL linebacker Hardy Nickerson.

S Ha Ha Clinton-Dix, 5th Year, Alabama, D1-14
▶Is tied for No. 1 in the NFL with three INTs this season.

Ranked No. 3 on the team with 86 tackles and No. 2 with three INTs in 2017.

▶Named to his first career Pro Bowl in 2016. His career-best five interceptions tied for No. 5 in the NFL last season and tied for No. 1 among safeties. It was the most interceptions by a Packers safety in a single season since Charles Woodson (seven) and Charlie Peprah (five) in 2011.

►In 2016, posted a career-high two interceptions in both Week 9 and Week 14, becoming the first Packer to have two two-INT games in a

season since Woodson in 2011

► Led the team in tackles in 2015 with 117 (97 solo) and was tied for fourth on the team in interceptions (two).

► Was a consensus All-America selection in 2013 as a junior, earning first-team recognition from *The Associated Press*, the Football Writers Association of America and *Sporting News*.

S Kentrell Brice, 3rd Year, Louisiana Tech, FA-16

▶ Recorded his first career sack in Week 1 as part of a 12-tackle (nine

solo) performance. ►Started a career-best three games in 2017 and set career highs in tackles (24), solo tackles (21), interceptions (one) and passes defensed (four) despite only playing in six contests before being placed on injured reserve with an ankle injury on Nov. 3.

Mas one of five rookie free agents to make Green Bay's Week 1 roster

and joined S Marwin Evans as the only rookie free agents to play in all 16 régular-season games and three postseason contests for the Packers

in 2016.

### **2018 REGULAR-SEASON STATISTICS**

	Packers C	pponents
TOTAL FIRST DOWNS	81	73
Rushing	27	21
Passing	48	41
Penalty	6	11
3rd Down: Made/Att	26/59	22/58
3rd Down Pct	44.1	37.9
4th Down: Made/Att	0/4	0/2
4th Down Pct	0.0	0.0
POSSESSION AVG	31:16	28:44
TOTAL NET YARDS	1484	1305
Avg. Per Game	371.0	326.3
Total Plays	269	245
Avg. Per Play	5.5	5.3
NET YARDS RUSHING	408	431
Avg. Per Game	102.0	107.8
Total Rushes	91	96
NET YARDS PASSING	1076	874
Avg. Per Game	269.0	218.5
Sacked/Yards Lost	14/109	13/93
Gross Yards	1185	967
Att./Completions	164/103	136/86
Completion Pct	62.8	63.2
HAD INTERCEPTED	2	4
PUNTS/AVERAGE	18/47.4	22/44.9
Net Punting Avg	18/41.6	22/41.0
PENALTIES/YARDS	31/301	22/191
FUMBLES/BALL LOST	9/3	3/2
TOUCHDOWNS	9	10
Rushing	1	3
Passing	7	6
Returns	1	1

SCORE BY PERIODS PACKERS OPPONENTS		-	13 28	<b>Q2</b> 30 24	<b>Q3</b> 16 3	<b>Q4</b> 33 28	<b>OT</b> 0 0	PTS 92 83
SCORING Mason Crosby Davante Adams Geronimo Allison Randall Cobb Jimmy Graham Josh Jackson Aaron Jones PACKERS OPPONENTS 2-Pt Conversions: Packers	0 3 2 1 1 1 1 9	-Ru - 0 0 0 0 0 1 1 3 Opp	0 3 2 1 1 0 0 <b>7</b>	0 0 0 0 0 1 0 <b>1</b>	K-PAT 8/9 8/9 9/9	FG 10/11 10/11 4/7	\$ 0 0 0 0 0 0 0 0 0 0 0 0	PTS 38 18 12 6 6 6 92 83

SACKS: Kyler Fackrell 3, Reggie Gilbert 1.5, Nick Perry 1.5, Kentrell Brice 1, Kenny Clark 1, Mike Daniels 1, Blake Martinez 1, Jermaine Whitehead 1, Team 1, Jaire Alexander 0.5, Clay Matthews 0.5, PACKERS 13, OPPONENTS 14

RUSHING	No	Yds	Avg	Long	TD
Jamaal Williams	47	162	3.4	11	0
Aaron Jones	17	107	6.3	30	1
Ty Montgomery	16	72	4.5	16	0
Aaron Rodgers	11	67	6.1	15	0
PACKERS	91	408	4.5	30	1
OPPONENTS	96	431	4.5	41	3

: RECEIVING		No	Yds	A	Lana	TD
		28	285	<b>Avg</b> 10.2	Long 51	3
Davante Adams		28 19	285 289	15.2	64t	2
: Geronimo Allison		17	209 194	11.4	75t	1
Randall Cobb						
Jimmy Graham		16	169	10.6	34	1
Ty Montgomery		11	135	12.3	43	0
Jamaal Williams		5	28	5.6	11	0
Lance Kendricks		3	22	7.3	13	0
: Marquez Valdes-Scantling		2	41	20.5	38	0
Aaron Jones		2	22	11.0	17	0
PACKERS		103	1185	11.5	75t	7
OPPONENTS		86	967	11.2	75t	6
:						
INTERCEPTIONS		No	Yds	Avg	Long	TD
: Ha Ha Clinton-Dix		3	25	8.3	24	0
Jaire Alexander		1	27	27.0	27	0
: PACKERS		4	52	13.0	27	0
OPPONENTS		2	38	19.0	27t	1
PUNTING No	Yds	Ava	Net	тв і	n 20 LG	Blk
: JK Scott	854	47.4		2	7 63	0
•				2		-
PACKERS	854	47.4		_	7 63	0
OPPONENTS22	988	44.9	41.0	1	8 63	1
DUNT DETUDNE	_					
PUNT RETURNS	Ret	FC	Yds	Avg	Long	TD
Randall Cobb	7	5	46	6.6	17	0
: Tramon Williams	5	2	20	4.0	9	0
PACKERS	12	7	66	5.5	17	0
OPPONENTS	5	8	66	13.2	42	0
KICKOFF RETURNS		No	Yds	Avg	Long	TD
Ty Montgomery		3	72	24.0	25	0
: Lucas Patrick		1	8	8.0	8	0
: Marquez Valdes-Scantling		1	21	21.0	21	0
PACKERS		5	101	20.2	25	0
OPPONENTS		7	162	23.1	46	0
FIELD GOALS	1-19	20-2	29 3	0-39	40-49	50+
Mason Crosby	0/0	C	)/0	4/4	4/4	2/3
PACKERS	0/0	Ö	)/0	4/4	4/4	2/3
OPPONENTS	0/0		/1	3/4	0/2	0/0
	0,0			<i>3</i> , .		

Crosby: (42G) (37G, 40G, 31G, 48G, 36G, 52N) (41G) (52G, 36G, 52G) Opponents: (26G, 33G, 32G) (48N, 49N, 35N) (35G) ( )

PASSING PASSING	Att	Cmp	Yds	Cmp%	Yds/Att	TD	TD%	Int	Int%	Long	Sack/Lost	Rating
Aaron Rodgers	156	99	1130	63.5	7.24	7	4.5	1	0.6	75t	12/88	97.4
DeShone Kizer	7	4	55	57.1	7.86	0	0.0	1	14.3	29	2/21	42.9
JK Scott	1	0	0	0.0	0.00	0	0.0	0	0.0		0/0	39.6
PACKERS	164	103	1185	62.8	7.23	7	4.3	2	1.2	75t	14/109	93.7
OPPONENTS	136	86	967	63.2	7.11	6	4.4	4	2.9	75t	13/93	86.9



### **2018 REGULAR-SEASON DEFENSIVE STATISTICS**

Official totals – based on coaches' film review, through Week 4 vs. Buffalo

Player	Total Tackles	Solo	Asst	Sacks/ Yards	Int/ Yards	Fum Rec	For Fum	Pass Def
Blake Martinez		24	9	1.0/8.0	0/0	0	0	3
Ha Ha Clinton-Dix		18	10	0.0/0.0	3/25	0	0	
Kentrell Brice		19	7	1.0/0.0	0/0	0	0	1
Jaire Alexander		15	7	0.5/3.0	1/27	0	0	3
Kenny Clark		15	7	1.0/7.0	0/0	2	1	2
Tramon Williams		15	4	0.0/0.0	0/0	0	0	1
Josh Jackson		10	7	0.0/0.0	0/0	0	0	3
Nick Perry		12	3	1.5/11.5	0/0	0	1	2
Clay Matthews		8	4	0.5/4.5	0/0	0	0	0
Reggie Gilbert	. 10	7	3	1.5/10.0	0/0	0	0	0
Antonio Morrison		6	4	0.0/0.0	0/0	0	0	0
Mike Daniels	. 9	6	3	1.0/0.0	0/0	0	0	0
Kyler Fackrell	. 9	6	3	3.0/24.0	0/0	0	0	0
Dean Lowry		5	3	0.0/0.0	0/0	0	0	0
Jermaine Whitehead	. 6	6	0	1.0/16.0	0/0	0	0	2
Kevin King	. 6	4	2	0.0/0.0	0/0	0	0	0
Muhammad Wilkerson	. 6	4	2	0.0/0.0	0/0	0	0	0
Oren Burks	. 5	3	2	0.0/0.0	0/0	0	0	0
Korey Toomer	. 3	2	1	0.0/0.0	0/0	0	0	0
Montravius Adams	. 2	1	1	0.0/0.0	0/0	0	0	0
James Crawford	. 1	0	1	0.0/0.0	0/0	0	0	0
TEAM	. 0	0	0	1.0/9.0	0/0	0	0	0
Totals	269	186	83	13.0/93.0	4/52	2	2	21

### **SPECIAL TEAMS**

<u>Player</u>	TT	FR	FF
Jermaine Whitehead	3	0	0
Jaire Alexander	2	0	0
Antonio Morrison	2	0	0
Marquez Valdes-Scantling	2	0	0
Hunter Bradley	1	0	0
Oren Burks	1	0	0
James Crawford	1	0	0
Kyler Fackrell	1	0	0
Reggie Gilbert	1	0	0
Josh Jackson	1	0	0
Josh Jones	1	0	0
Robert Tonyan	1	0	0
Korey Toomer	1	0	0
Totals	18	0	0

### **BLOCKED KICKS**

<u>Player</u>	<b>PAT</b>	FG	<u>P</u>
Geronimo Allison	0	0	1
Totals	0	0	1

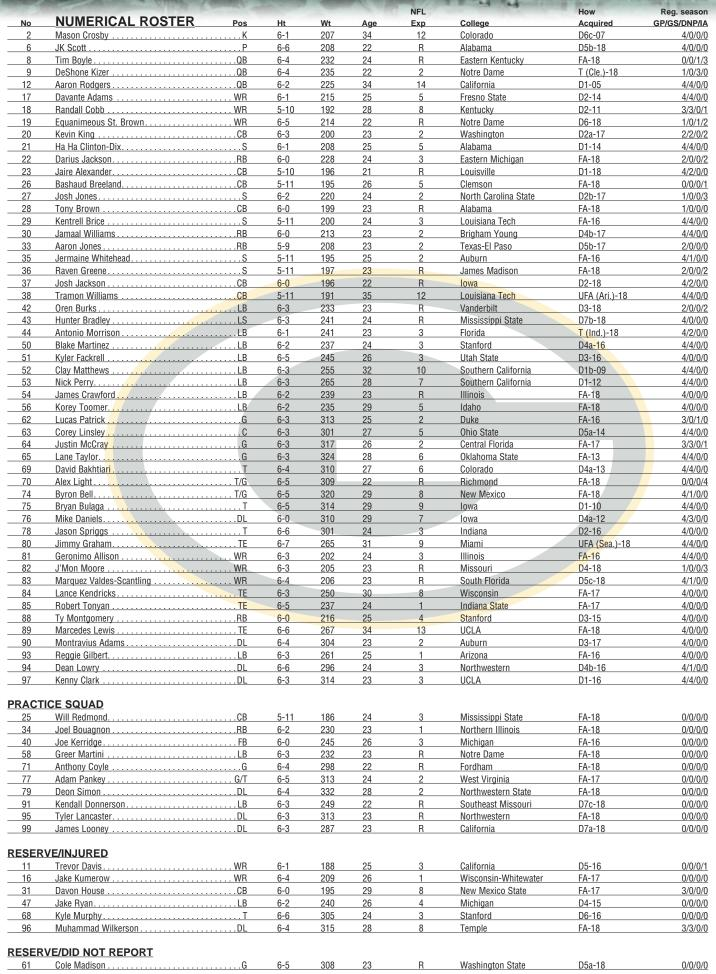
## **MISCELLANEOUS**

<u>Player</u>	<b>Tackles</b>
Davante Adams	. 1
David Bakhtiari	
Randall Cobb	
DeShone Kizer	
Totals	4
<u>Player</u>	FR
Randall Cobb	. 1
Lance Kendricks	. 1
Corey Linsley	
Aaron Rodgers	. 1
JK Scott	. 1

# THE DOPE SHEET THE

	SALES NAME OF TAXABLE PARTY OF TAXABLE PARTY.	-	PETALSE S	Separate Conf.	Color Color	NFL	State of the Party	Contract of Bridge
No	ALPHABETICAL ROSTER		Ht	Wt	Birthdate	Exp	College	High School Hometown
17	Adams, Davante		6-1	215	12/24/92	5	Fresno State	Palo Alto, Calif.
90	Adams, Montravius		6-4	304	7/24/95	2	Auburn	Vienna, Ga
23	Alexander, Jaire		5-10	196	2/9/97	R	Louisville	Charlotte, N.C
81	Allison, Geronimo		6-3	202	1/18/94	3	Illinois	Riverview, Fla
69	Bakhtiari, David		6-4	310	9/30/91	6	Colorado	San Mateo, Calif
74	Bell, Byron		6-5	320	1/17/89	8	New Mexico	Greenville, Texas
8	Boyle, Tim		6-4	232	10/3/94	R	Eastern Kentucky	Middletown, Conn
43	Bradley, Hunter		6-3	241	5/21/94	R	Mississippi State	Collierville, Tenn
26	Breeland, Bashaud		5-11	195	1/30/92	5	Clemson	Allendale, S.C
29	Brice, Kentrell		5-11	200	8/11/94	3	Louisiana Tech	Ruston, La
28	Brown, Tony	CB	6-0	199	7/13/95	R	Alabama	Beaumont, Texas
75	Bulaga, Bryan		6-5	314	3/21/89	9	Iowa	Woodstock, III
42	Burks, Oren	LB	6-3	233	3/21/95	R	Vanderbilt	Lorton, Va
97	Clark, Kenny		6-3	314	10/4/95	3	UCLA	Rialto, Calif
21	Clinton-Dix, Ha Ha	S	6-1	208	12/21/92	5	Alabama	Orlando, Fla
18	Cobb, Randall	WR	5-10	192	8/22/90	8	Kentucky	Alcoa, Tenn
54	Crawford, James	LB	6-2	239	12/2/94	R	Illinois	Deerfield, Fla
2	Crosby, Mason		6-1	207	9/3/84	12	Colorado	Georgetown, Texas
76	Daniels, Mike		6-0	310	5/5/89	7	Iowa	Blackwood, N.J
51	Fackrell, Kyler		6-5	245	11/25/91	3	Utah State	Mesa, Ariz
93	Gilbert, Reggie		6-3	261	4/1/93	1	Arizona	Laveen, Ariz
80	Graham, Jimmy		6-7	265	11/24/86	9	Miami	Wilson, N.C
36	Greene, Raven		5-11	197	2/2/95	R	James Madison	Virginia Beach, Va
22	Jackson, Darius		6-0	228	12/1/93	3	Eastern Michigan	Sparta, III
37	Jackson, Josh		6-0	196	4/3/96	R	lowa	Corinth, Texas
33	Jackson, Josh Jones, Aaron		5-9	208	12/2/94	K	Texas-El Paso	El Paso, Texas
						2	North Carolina State	
27	Jones, Josh		6-2	220	9/20/94			Walled Lake, Mich
84	Kendricks, Lance		6-3	250	1/30/88	8	Wisconsin	Milwaukee, Wis
20	King, Kevin		6-3	200	5/5/95	2	Washington	Oakland, Calif
9	Kizer, DeShone		6-4	235	1/3/96	2	Notre Dame	Toledo, Ohio
89	Lewis, Marcedes		6-6	267	5/19/84	13	UCLA	Long Beach, Calif
70	Light, Alex		6-5	309	5/2/96	R	Richmond	Salem, Va
63	Linsley, Corey		6-3	301	7/27/91	5	Ohio State	<u>Bo</u> ardman, Ohio
94	Lowry, Dean		6-6	296	6/9/94	3	Northwestern	Rockford, III.
50	Martinez, Blak <mark>e.</mark>		6-2	237	1/9/94	3	Stanford	Oro Valley, Ariz.
52	Matthews, Cla <mark>y.</mark>		6-3	255	5/14/86	10	Southern California	Ag <mark>ou</mark> ra Hills, Calif.
64	McCray, Justin	G	6-3	317	5/31/92	2	Central Florida	Miami, Fla.
88	Montgomery, Ty	RB	6-0	216	1/22/93	4	Stanford	Dallas, Texas
82	Moore, J'Mon	WR	6-3	205	5/23/95	R	Missouri	Missouri City, Texas
44	Morrison, Antonio	LB	6-1	241	12/6/94	3	Florida	Bolingbrook, III.
62	Patrick, Lucas	G	6-3	313	7/30/93	2	Duke	Brentwood, Tenn.
53	Perry, Nick	LB	6-3	265	4/12/90	7	Southern California	Detroit, Mich.
12	Rodgers, Aaron		6-2	225	12/2/83	14	California	Chico, Calif.
6	Scott, JK		6-6	208	10/30/95	R	Alabama	Denver, Colo.
78	Spriggs, Jason		6-6	301	5/17/94	3	Indiana	Elkhart, Ind.
19	St. Brown, Equanimeous		6-5	214	9/30/96	R	Notre Dame	Anaheim, Calif.
65	Taylor, Lane		6-3	324	11/22/89	6	Oklahoma State	Arlington, Texas
85	Tonyan, Robert.		6-5	237	4/30/94	1	Indiana State	McHenry, III.
<u>56</u>	Toomer, Korey		6-2	235	12/9/88	5	Idaho	Las Vegas, Nev.
83	Valdes-Scantling, Marquez		6-4	206	10/10/94	<u>J</u>	South Florida	St. Petersburg, Fla.
35	Whitehead, Jermaine		5-11	195	3/12/93	2	Auburn	Greenwood, Miss.
							Brigham Young	
30	Williams, Jamaal		6-0	213	4/3/95	2 12		Fontana, Calif
38	Williams, Tramon	68	5-11	191	3/16/83	12	Louisiana Tech	Houma, La.
DD 4 0=	ICE SOLIAD							
	ICE SQUAD	D.D.	0.0	000	0.00.05	4	Mouth III 1	a
34	Bouagnon, Joel		6-2	230	3/28/95	1	Northern Illinois	Aurora, III
71	Coyle, Anthony		6-4	298	12/19/96	R	Fordham	Staten Island, N.Y
91	Donnerson, Kendall		6-3	249	4/22/96	R	Southeast Missouri	Maumelle, Ark
40	Kerridge, Joe		6-0	245	9/17/92	3	Michigan	Traverse City, Mich
95	Lancaster, Tyler		6-3	313	11/4/94	R	Northwestern	Plainfield, III
99	Looney, James		6-3	287	5/15/95	R	California	Lake Worth, Fla
58	Martini, Greer	LB	6-3	232	6/6/95	R	Notre Dame	Woodberry Forest, Va
77	Pankey, Adam	G/T	6-5	313	2/2/94	2	West Virginia	Hamilton, Ohio
25	Redmond, Will	CB	5-11	186	12/28/93	3	Mississippi State	Memphis, Tenn
79	Simon, Deon	DL	6-4	332	7/6/90	2	Northwestern State	Glen Oaks, La
RESER	<u>VE/INJURED</u>							
11	Davis, Trevor	WR	6-1	188	7/4/93	3	California	Martinez, Calif
31	House, Davon		6-0	195	7/10/89	8	New Mexico State	Palmdale, Calif
16	Kumerow, Jake		6-4	209	2/17/92	1	Wisconsin-Whitewater	Bartlett, III
68	Murphy, Kyle		6-6	305	12/11/93	3	Stanford	San Clemente, Calif
47	Ryan, Jake		6-2	240	2/27/92	4	Michigan	Cleveland, Ohio
96	Wilkerson, Muhammad		6-4	315	10/22/89	8	Temple	Linden, N.J.
	winterson, mananimaa	ט∟	U 7	010	10/22/03	U	ισιημίο	LIIIUGII, N.J.
RESER	VE/DID NOT REPORT							
61	Madison, Cole	G	6-5	308	12/20/94	R	Washington State	Burien, Wash.
- 01	Maaidon, 0010	u	0 0	000	12/20/37	- 11	vvasnington otate	Dunon, wasn.

## THE DOPE SHEET





				OI I LINOL		
WR:	18	Randall Cobb	<u>82</u>	<u>J'Mon Moore</u>		
LT:	69	David Bakhtiari	78	Jason Spriggs	<u>70</u>	Alex Light
LG:	65	Lane Taylor	62	Lucas Patrick		
C:	63	Corey Linsley	62	Lucas Patrick		
RG:	64	Justin McCray	74	Byron Bell		
RT:	75	Bryan Bulaga	74	Byron Bell		
TE:	80	Jimmy Graham	84	Lance Kendricks	89	Marcedes Lewis
					85	Robert Tonyan
WR:	17	Davante Adams	<u>19</u>	Equanimeous St. Brown		
WR:	81	Geronimo Allison	<u>83</u>	Marquez Valdes-Scantling		
QB:	12	Aaron Rodgers	9	DeShone Kizer	<u>8</u>	Tim Boyle
RB:	30	Jamaal Williams	88	Ty Montgomery	33	Aaron Jones
					22	Darius Jackson
				DEFENSE		
DE:	94	Dean Lowry	90	Montravius Adams		
NT:	97	Kenny Clark	90	Montravius Adams		
DE:	76	Mike Daniels	90	Montravius Adams		
OLB:	52	Clay Matthews	93	Reggie Gilbert		
ILB:	50	Blake Martinez	44	Antonio Morrison		
ILB:	<u>42</u>	Oren Burks	56	Korey Toomer	<u>54</u>	James Crawford
OLB:	53	Nick Perry	51	Kyler Fackrell		
CB:	38	Tramon Williams	<u>23</u>	Jaire Alexander	26	Bashaud Breeland
CB:	20	Kevin King	<u>37</u>	Josh Jackson	<u>28</u>	Tony Brown
S:	21	Ha Ha Clinton-Dix	35	Jermaine Whitehead	<u>36</u>	Raven Greene
S:	29	Kentrell Brice	27	Josh Jones		
			S	PECIAL TEAMS		
K:	2	Mason Crosby				
P:	<u>6</u>	JK Scott				
H:	<u>6</u>	JK Scott	18	Randall Cobb		
PR:	18	Randall Cobb	38	Tramon Williams	<u>23</u>	Jaire Alexander
KR:	88	Ty Montgomery	<u>83</u>	Marquez Valdes-Scantling	<u>23</u>	Jaire Alexander
LS:	<u>43</u>	<u>Hunter Bradley</u>				

**OFFENSE** 

## Rookies are underlined ##

### **COACH LOCATIONS**

- ► Coaches' Box: Jeff Blasko (assistant offensive line), Ryan Downard (defensive quality control), Scott McCurley (defensive assistant), Mike Pettine (defensive coordinator), Joe Philbin (offensive coordinator), Omar Young (coaching administrator).
- ➤ Sideline: Brian Angelichio (tight ends), James Campen (offense run game coordinator/offensive line), Frank Cignetti Jr. (quarterbacks), Maurice Drayton (assistant special teams), Patrick Graham (defense run game coordinator/inside linebackers), Jay Hayes (assistant defensive line), Jim Hostler (offense pass game coordinator), Jerry Montgomery (defensive line), Winston Moss (associate head coach/linebackers), David Raih (wide receivers), Jason Simmons (secondary), Ben Sirmans (running backs), Joe Whitt Jr. (defense pass game coordinator), Ron Zook (special teams coordinator).

## THE DOPE SHEET (7)

### ROSTER BY POSITION

### **QUARTERBACK (3)**

<u>Tim Boyle</u> DeShone Kizer Aaron Rodgers

### **RUNNING BACK (4)**

Darius Jackson Aaron Jones Ty Montgomery Jamaal Williams

### **WIDE RECEIVER (6)**

Davante Adams Geronimo Allison Randall Cobb <u>J'Mon Moore</u> Equanimeous St. Brown

### TIGHT END (4)

Marquez Valdes-Scantling

Jimmy Graham Lance Kendricks Marcedes Lewis Robert Tonyan

### **OFFENSIVE LINE (9)**

David Bakhtiari
Byron Bell
Bryan Bulaga
Alex Light
Corey Linsley
Justin McCray
Lucas Patrick
Jason Spriggs
Lane Taylor

### **DEFENSIVE LINE (4)**

Montravius Adams Kenny Clark Mike Daniels Dean Lowry

Rookies are underlined

### LINEBACKER (9)

Oren Burks
James Crawford
Kyler Fackrell
Reggie Gilbert
Blake Martinez
Clay Matthews
Antonio Morrison
Nick Perry
Korey Toomer

### **CORNERBACK (6)**

Jaire Alexander
Bashaud Breeland
Tony Brown
Josh Jackson
Kevin King
Tramon Williams

### SAFETY (5)

Kentrell Brice
Ha Ha Clinton-Dix
Raven Greene
Josh Jones
Jermaine Whitehead

## SPECIALIST (3)

Hunter Bradley
Mason Crosby
JK Scott

### **PRONUNCIATION GUIDE**

Montravius Adams mon-TRAY-vee-us
Jaire Alexander jji-air
David Bakhtiari bock-tee-R-ee
Joel Bouagnon jo-ELL bwon-nyo
Bashaud Breeland BA-shaud
Kentrell Brice ken-TRELL
Bryan Bulaga buh-LAH-guh
Kyler Fackrell FACK-rull
Joe Kerridge KAIR-idge
DeShone Kizer duh-SHONN
Jake Kumerow KOO-mer-o
J'Mon Moore JAY-mon
Equanimeous St. Brown eck-wah-nihm-ee-ous
Marquez Valdes-Scantling mar-KWEZ

Tramon Williams .....truh-MON

### **COACHES**

Brian Angelichio. an-juh-LEEK-o
James Campen KAMP-en
Ryan Downard DOWN-erd
Jim Hostler HOSS-ler
Mark Lovat Iuh-VOTT
Mike Pettine. PETT-in
David Raih RYE



## HOW THE PACKERS WERE BUILT

Year	Record	Draft (30)	Trades (2)	Free Agents (21)
2005	4-12	QB Aaron Rodgers D1		
2007	13-3	K Mason Crosby D6c		
2009	11-5	LB Clay Matthews D1b		
2010	10-6	T Bryan Bulaga D1		
2011	15-1	WR Randall Cobb D2		
2012	11-5	LB Nick Perry D1		
		DL Mike Daniels D4a		
2013	8-7-1	T David Bakhtiari D4a		G Lane Taylor
2014	12-4	S Ha Ha Clinton-Dix D1		
		WR Davante Adams D2		
		C Corey Linsley D5a		
2015	10-6	RB Ty Montgomery D3		
2016	10-6	DL Kenny Clark D1		WR Geronimo Allison
		T Jason Spriggs D2		S Kentrell Brice
		LB Kyler Fackrell D3		LB Reggie Gilbert
		LB Blake Martinez D4a		G Lucas Patrick
		DL Dean Lowry D4b		S Jermaine Whitehead
2017	7-9	CB Kevin King D2a		TE Lance Kendricks
		S Josh Jones D2b		G Justin McCray
		DL Montravius Adams D3		TE Robert Tonyan
		RB Jamaal Williams D4b		
		RB Aaron Jones D5b		
2018	2-1-1	CB Jaire Alexander D1	LB Antonio Morrison (Ind.)	T/G Byron Bell
		CB Josh Jackson D2	QB DeShone Kizer (Cle.)	QB Tim Boyle
		LB Oren Burks D3		CB Bashaud Breeland
		WR J'Mon Moore D4		CB Tony Brown
		P JK Scott D5b		LB James Crawford
		WR Marquez Valdes-Scan	tling D5c	TE Jimmy Graham (UFA-Sea.)
		WR Equanimeous St. Brov	vn D6	S Raven Greene
		LS Hunter Bradley D7b		RB Darius Jackson (PS Dal.)
				TE Marcedes Lewis
				T/G Alex Light
				LB Korey Toomer
				CB Tramon Williams (UFA-Ari.

## TEAM STATISTICS/STARTERS

OFF	El	NSE	Ε						Firs	st Do	own	s	Third	Fourth	То	tal Off	ense	Net	Rushi	ing	Net	Pas	sing			QB	Punts	Punts	Pen	Fumbles	2-pt	
Date/O	рр		1	2	3	4	ОТ	т	ot 1	Ru	Pa	Pe	Downs	Downs	PI	Yds	Avg	Att	Yds	TD	Att	-Cor	n-Int	Yds	TD	Sacked	No/Avg	NetAvg	No/Yds	No/Lost	Conv	Poss
9/9		Chi	0	0	3	21	0	Т	16	2	14	0	5-13	0-1	59	370	6.3	18	69	0	37	24	1	301	3	4	4/48.0	36.8	8/72	2/1	0-0	12
9/16		Min	7	10	3	9	0		24	9	11	4	4-13	0-0	70	351	5.0	24	98	0	42	30	0	253	1	4	5/51.8	45.2	7/54	2/0	0-0	12
9/23	at	Was	0	10	7	0	0		19	7	11	- 1	6-14	0-2	66	340	5.2	17	100	0	45	27	0	240	2	4	5/46.4	44.6	11/115	2/1	0-0	12
9/30		Buf	6	10	3	3	0		22	9	12	- 1	11-19	0-1	74	423	5.7	32	141	1	40	22	1	282	1	2	4/42.8	38.0	5/60	3/1	0-0	12
10/7	at	Det																														
10/15		SF																														
10/28	at	LAR																														
11/4	at	NE																														
11/11		Mia																														
11/15	at	Sea																														
11/25	at	Min																														
12/2		Ari																														
12/9		Atl																														
12/16	at	Chi																														
12/23	at	NYJ																														
12/30		Det																														
SEAS	ON		13	30	16	33	0	8	81 :	27	48	6	26-59	0-4	269	1484	5.5	91	408	1	164	103	3 2	1076	7	14	18/47.4	41.6	31/301	9/3	0-0	48

DEFE	NS	βE					F	Firs	t Do	owns	s	Third	Fourth	Tota	al Offe	nse	Net	Rushi	ng	Net	Pas	sing			QB	Punts	Punts	Pen	Fumbles	2-pt	
Date/Opp		_ 1	2	3	4	ОТ	To	ot F	Ru	Pa	Pe	Downs	Downs	PI	Yds	Avg	Att	Yds	ΤĎ	Att	-Cor	n-Int	Yds	TD	Sacked	No/Avg	NetAvg	No/Yds	No-Lost	Conv	Poss
9/9	Ch	i 7	10	3	3	0	1	18	7	8	3	7-17	0-2	66	294	4.5	27	139	1	35	23	0	155	0	4	4/50.3	46.0	5/35	2/1	0-0	10
9/16	Mi	n 7	0	0	22	0	2	24	3	20	1	7-14	0-0	68	480	7.1	18	68	0	48	35	1	412	4	2	5/40.8	36.8	8/70	0/0	1-1	13
9/23 at	W	as 14	14	0	3	0	2	20	9	7	4	5-11	0-0	55	386	7.0	35	166	2	20	12	1	220	2	0	5/47.0	41.2	6/66	0/0	0-0	12
9/30	Bu	ıf 0	0	0	0	0	1	11	2	6	3	3-16	0-0	56	145	2.6	16	58	0	33	16	2	87	0	7	8/43.5	41.0	3/20	1/1	0-0	12
10/7 at	De	t																													
10/15	SF																														
10/28 at	LA	ıR																													
11/4 at	NE																														
11/11	Mi	a																													
11/15 at	Se	a																													
11/25 at	Mi	n																													
12/2	Ar	i																													
12/9	At																														
12/16 at	Ch	i																													
12/23 at	N١	/J																													
12/30	De	t																													
SEASON	1	28	24	3	28	0	7	3 2	21	41	11	22-58	0-2	245	1305	5.3	96	431	3	136	86	4	874	6	13	22/44.9	41.0	22/191	3/2	1-1	47

### **OFFENSIVE STARTERS**

			<u>WR</u>	WR	<u>TE</u>	<u>LT</u>	<u>LG</u>	<u>C</u>	RG	RT	2nd TE	3rd WR	<u>QB</u>	RB
9/9		Chi	D.Adams	R.Cobb	J.Graham	D.Bakhtiari	L.Taylor	C.Linsley	J.McCray	B.Bulaga		G.Allison	A.Rodgers	J.Williams
9/16		Min	D.Adams	R.Cobb	J.Graham	D.Bakhtiari	L.Taylor	C.Linsley	J.McCray	B.Bulaga		G.Allison	A.Rodgers	J.Williams
9/23	at	Was	D.Adams	R.Cobb	J.Graham	D.Bakhtiari	L.Taylor	C.Linsley	J.McCray	B.Bulaga		G.Allison	A.Rodgers	J.Williams
9/30		Buf	D.Adams	G.Allison	J.Graham	D.Bakhtiari	L.Taylor	C.Linslev	B.Bell	B.Bulaga		M.Valdes-Scantling	A.Rodaers	J.Williams
10/7	at	Det					,					3	3.	
10/15		C.F.												

10/15 SF 10/28 at LAR 11/4 at NE 11/11 Mia 11/15 at Sea 11/25 at Min 12/9 Atl 12/16 at Chi 12/23 at NYJ 12/30 Det

### **DEFENSIVE STARTERS**

9/9		Chi	<b>DE</b> M.Wilkerson	<u>NT</u> K.Clark	<u>DE</u>	OLB C.Matthews	<u>ILB</u> B.Martinez	<u>ILB</u>	OLB N.Perry	<u>CB</u> T.Williams	<u>CB</u> K.Kina	<u>S</u> K.Brice	<u>S</u> H.Clinton-Dix	3rd CB J.Jackson	<u>3rd S</u> J.Whitehead
9/16		Min	M.Wilkerson	K.Clark		C.Matthews	B.Martinez	A.Morrison	N.Perry	T.Williams	K.King	K.Brice	H.Clinton-Dix		
9/23	at	Was	M.Wilkerson					A.Morrison			J.Alexander		H.Clinton-Dix		
9/30		Buf	D.Lowry	K.Clark	M.Daniels	C.Matthews	B.Martinez		N.Perry	T.Williams	J.Alexander	K.Brice	H.Clinton-Dix	J.Jackson	
10/7	at														
10/15		SF													
10/28	at	LAR													
11/4	at	NE													
11/11		Mia													
11/15															
11/25	at														
12/2		Ari													
12/9		Atl													
12/16		Chi													
12/23	at	NYJ													
12/30		Det													

RUSHIN	<u>IG</u>		illiam				A.R						lontg					lones			
9/9	Chi	<u>No</u> 15	<u>Yds</u> 47	Avg 3.1	<u>Lg</u>	<b>TD</b> :	<u>No</u>	<u>Yds</u> 15	<b>Avg</b> 15.0	<u>Lg</u> 15	<b>TD</b> :		Yds 7	<b>Avg</b> 3.5	<b>Lg</b>	<b>TD</b> :			Avg rve/Sus		<u>TD</u>
	Min	16	59	3.1	11	ή:	3	8	2.7	7	0:	5	31	6.2	16	0:		(Resei			
	Was	5	29	5.8	10	0	2	13	6.5	10	0:	4	16	4.0	11	0	6	42	7.0	17	0
	Buf	11	27	2.5	11	0 :	5	31	6.2	15	0:	5	18	3.6	9	0:		65	5.9	30	1
	Det					:					:					:					
	SF					:					:					:					
	LAR					:					:					:					
	NE					:										:					
	Mia					:					:					:					
	Sea					:					:					:					
	Min					:					:					:					
	Ari					:					:					:					
	Atl					:					:					:					
	Chi NYJ					:					:					:					
	Det					:					:										
SEASON	Det	47	162	3.4	11	0:	11	67	6 1	15	0	16	72	4.5	16	:	17	107	6.3	30	1
CAREER		200	718	3.6			536 2		6.1 5.1	35			816	4.9	61		98	555	5.7		<u></u>
CANEER		200	/ 10	ა.0	20	4 .:	<b>550 Z</b>	131	J. I	ა၁	25 :	10/	010	4.9	01	0:	30	ວວວ	5.7	401	Э

### ADDITIONAL REGULAR-SEASON RUSHING:

PASSIN	<u>IG</u>		odgers	Det	Vda	CI-/V-I	TD	1	lmā	Dina		Kizer	Det	Vda	CI-/V-I	TD	1	last	Dime
0/0	Chi	<u><b>Att</b></u> 30	<u>Com</u> 20	Pct	<u>Yds</u> 286	Sk/Yd	<u>TD</u>	<u>Lg</u> 75t	<u>Int</u> 0	Rtng	<u>A</u> 1	_		<u>Yds</u> 55	<u>Sk/Yd</u>	<u>TD</u> 0	<u>Lg</u> 29	<u>Int</u>	Rtng
9/9	Chi			66.7		2/19	3			130.7		7 4	37.1		2/21	-	29	1	42.9
9/16	Min	42	30	71.4	281	4/28	ı	34	0	97.4					Did Not Play)				
9/23 at	Was	44	27	61.4	265	4/25	2	64t	0	93.5					Did Not Play)				
9/30	Buf	40	22	55.0	298	2/16	1	43	1	76.9				(1	Did Not Play)				
10/7 at	Det																		
10/15	SF																		
10/28 at	LAR																		
11/4 at	NE																		
11/11	Mia																		
11/15 at	Sea																		
11/25 at	Min																		
12/2	Ari																		
12/9	Atl																		
12/16 at	Chi																		
12/10 at	NYJ																		
12/30	Det																		
SEASON		156	99	63.5	1130	12/88	7	75t	1	97.4				55	2/21	0	29	1	42.9
CAREER		5051	3287	65.1	396323	75/2419	320	93t	79	103.6	48	259	53.6	2949	40/247	11	56t	23	60.0

ADDITIONAL REGULAR-SEASON PASSING: J.Scott 0-1

RECEIV	/ING	R.	Cobb			:	D.A	Adam	s			G./	Alliso	n		:	T.N	lontg	gome	ry	:	J.G	rahaı	m		:	L.K	endr	icks		
		No	Yds	Avg	Lg	TD:	No	Yds	Avg	Lg	<u>TD</u>	<u>No</u>	<u>Yds</u>	Avg	Lg	TD:	No	Yds	Avg	Lg	TD:	No	Yds	Avg	Lg	TD:	No	<u>Yds</u>	Avg	Lg '	<u>TD</u>
9/9	Chi	9	142	15.8	75t	1 :	5	88	17.6	51	1	5	69	13.8	39t	1 :	2	21	10.5	13	0:	2	8	4.0	7	0:	1	13	13.0	13	0
9/16	Min	4	30	7.5	14	0 :	8	64	8.0	16	1	: 6	64	10.7	22	0:	1	9	9.0	9	0 :	6	95	15.8	34	0:	1	4	4.0	4	0
9/23 at	Was	4	22	5.5	11	0 :	7	52	7.4	16	1	: 2	76	38.0	64t	1	6	49	8.2	16	0 :	5	45	9.0	18	0 :	0	0			0
9/30	Buf		(1)	nactive	)	:	8	81	10.1	25	0	: 6	80	13.3	27	0:	2	56	38.0	43	0 :	3	21	7.0	13	1	1	5	5.0	5	0
10/7 at	Det				,	:						:				:					:					:					
10/15	SF					:						:				:					:										
10/28 at	LAR					:						:				:					:					:					
11/4 at	NE					:						:				:					:					:					
11/11	Mia					:						:				:					:					:					
11/15 at	Sea					:						:				:					:					:					
11/25 at	Min					:						:				:					:					:					
12/2	Ari					:						:				:					:					:					
12/9	Atl					:						:				;					:					:					
12/16 at	Chi					:						:				:					:					:					
12/23 at	NYJ					:						:				:					:					:					
12/30	Det					:						:				:					:					<u>:</u>					
SEASON		17	194	11.4	75t	1 :	28	285	10.2	51	3	: 19	289	15.2	64t	2:	11	135	12.3	43	0 :	16	169	10.6	34	1	3	22	7.3	13	0
CAREER		449	5335	11.9	75t	40	265	3096	11.7	66t	29	54	744	13.8	72	4:	93	792	8.5	43	3 :	572	6969	12.2	59	70:	225 2	2357	10.5	80t	18

RE	CEI	<b>VING</b>	J.V	Villiaı	ms		:	M.V	/alde	s-Sc	antli	ng	: A.	Jone	s		
			No	<u>Yds</u>	Avg	Lg	TD :	No	<u>Yds</u>	Avg	Lg	ΤĎ	No	Yds	Avg	Lg	<u>TD</u>
9/9		Chi	0	0			0	0	0			0	:	(Reser	ve/Sus	0.)	
9/16		Min	3	12	4.0	7	0	1	3	3.0	3	0	:	(Reser	ve/Sus <sub>l</sub>	0.)	
9/23	at	Was	2	16	8.0	11	0	0	0			0	: 1	5	5.0	5	0
9/30		Buf	0	0			0 :	1	38	38.0	38	0	: 1	17	17.0	17	0
10/7	at	Det											:				
10/1		SF											:				
10/28		LAR											:				
11/4		NE					:						:				
11/1		Mia					:						:				
11/1		Sea											:				
11/2	5 at	Min					:						;				
12/2		Ari											:				
12/9		Atl					:						:				
12/10		Chi											:				
12/23		NYJ											:				
12/30		Det	_						- 44	00.5		_	: _		44.0	4-	_
	SON		5	28			0		41	20.5		0					0
CAH	EER		30	290	9.7	541	2 :	2	41	20.5	38	U	: 11	44	4.0	17	0

ADDITIONAL REGULAR-SEASON RECEIVING:

RUS	HII	NG		J.V	/illiar	ns								A.F	Rodg	ers						:		T.N	lont	gome	ery					
				Fire	st Ha	lf		Se	con	d Ha	If/O1	Γ		Fir	st Ha	ılf		Se	ecor	nd Ha	alf/O	Г		Firs	st Ha	lf		Se	con	d Ha	If/O1	ſ
			No	Yds	Avg	Lq	TD	No	Yds	Avg	Lq	TD	No	Yds	Avg	Lg	TD	No	Yds	Avg	Lq	TD:	No	Yds	Avg	Lq	TD	No	Yds	Avg	Lq	<u>TD</u>
9/9		Chi	8	27	3.4	11	0	7	20	2.9	8	0	1	15	15.0	15	0	0	0			0:	1	1	1.0	1	0	1	6	6.0	6	0
9/16		Min	5	19	3.8	8	0	11	40	3.6	11	0	1	7	7.0	7	0	2	1	0.5	4	0 :	4	28	7.0	16	0	1	3	3.0	3	0
9/23	at	Was	3	24	8.0	10	0	2	5	2.5	5	0	1	3	3.0	3	0	1	10	10.0	10	0:	4	16	4.0	11	0	0	0			0
9/30		Buf	7	23	3.3	11	0	4	4	1.0	4	0	4	29	7.3	15	0	1	2	2.0	2	0 :	2	13	6.5	9	0	3	5	1.7	6	0
10/7	at	Det																				:										
10/15		SF																				:										
10/28	at	LAR																				:										
11/4	at	NE																				:										
11/11		Mia																				:										
11/15	at	Sea																				:										
11/25	at	Min																				:										
12/2		Ari																				:										
12/9		Atl										:										:										
	at	Chi																				:										
,	at	NYJ																				:										
12/30		Det																				;										
SEASO	NC		23	93	4.0	11	0	24	69	2.9	11	0	7	54	7.7	15	0	4	13	3.3	10	0 :	11	58	5.3	16	0	5	14	2.8	6	0

RUS	HI	NG		Α.,	lones	6						
				Fire	st Ha	lf		Se	con	d Ha	If/OT	· :
			No	Yds	Avg	Lg	TD	No	Yds	Avg	Lg	TD:
9/9		Chi				(1	Reserv	ve/Sus	sp.)			
9/16		Min				(I	Reserv	ve/Sus	sp.)			:
9/23	at	Was	4	24	6.0	10	0	2	18	9.0	17	0
9/30		Buf	5	39	7.8	30	1	6	26	4.3	11	0
10/7	at	Det										
10/15		SF										
10/28	at	LAR										
11/4	at	NE										
11/11		Mia										:
11/15	at	Sea										
11/25	at	Min										:
12/2		Ari										
12/9		Atl										
12/16	at	Chi										
12/23	at	NYJ										
12/30		Det										:
SEAS	ON		q	63	7.0	30	1	8	44	5.5	17	:

PASS	<u> </u>	<u>IG</u>	Δ.	.Rodg	jers																
			F	irst Ha	alf								Secor	nd H	lalf/C	T					
			Att	Com	Pct	<u>Yds</u>	Sk/Yd	TD	Lg	<u>Int</u>	Rtng	<u>At</u>		<u>n</u>	<u>Pct</u>	<u>Yds</u>	Sk/Yd	TD	Lg	<u>Int</u>	Rtng
9/9		Chi	7	3	42.9	13	2/19	0	7	0	50.3	23	1	7	73.9	273	0/0	3	75t	0	152.7
9/16		Min	17	12	70.6	80	1/7	1	14	0	100.1	25	1	8	72.0	201	3/21	0	34	0	95.6
	at	Was	15	9	60.0	126	2/14	1	64t	0	109.3	29			62.1	139	2/11	1	18	0	85.3
9/30		Buf	20	12	60.0	158	1/10	1	43	1	80.8	20	1	0	50.0	140	1/6	0	38	0	72.9
	at	Det										- [									
10/15		SF																			
	at	LAR																			
	at	NE																			
11/11		Mia																			
	at	Sea																			
	at	Min																			
12/2		Ari																			
12/9		Atl																			
	at	Chi										- [									
	at	NYJ										- [									
12/30		Det																			
SEASO	N		59	36	61.0	377	6/50	3	64t	1	89.4	97	6	3 6	64.9	753	6/38	4	75t	0	102.3

<u>PASSING</u>	D.Kizer	
	First Half	Second Half/OT
	Att Com Pct Yds Sk/Yd TD Lg Int Rtng	Att Com Pct Yds Sk/Yd TD Lg Int Rtng
9/9 Chi	7 4 57.1 55 2/21 0 29 1 42.9	(Did Not Play)
9/16 Min	(Did Not Play)	(Did Not Play)
9/23 at Was	(Did Not Play)	(Did Not Play)
9/30 Buf	(Did Not Play)	(Did Not Play)
10/7 at Det		
10/15 SF		
10/28 at LAR		
11/4 at NE		
11/11 Mia		
11/15 at Sea		
11/25 at Min		
12/2 Ari		
12/9 Atl		
12/16 at Chi		
12/23 at NYJ		
12/30 Det		
SEASON	7 4 57.1 55 2/21 0 29 1 42.9	0 0 0.0 0 0/0 0 0 0.0

REC	E۱	VINC	<u> 3</u> R.	Cobb									D./	Adar	ns								G	.Allis	son							
			Fir	st Half				Se	cond	d Hal	f/OT		Fir	st H	lalf			Se	con	d Ha	If/OT	•	Fi	rst F	lalf			Se	cor	id Ha	alf/O1	Г
			No	Yds Av	q L	_q	TD	No	Yds	Avq	Lq	TD	: <u>No</u>	Yds	Avq	Lq	TD	No	Yds	Avq	Lq	TD	: No	Yds	Avq	Lq	TD	No	Yds	Avq	Lq	TD
9/9		Chi	2	34 17	.Ō 2	29	0	7	108	15.4	75t	1	: 1	11	11.0	11	0	4	77	19.3	51	1	: 1	2	2.0	2	0	4	67	16.8	39t	1
9/16		Min	2	17 8	.5	14	0	2	13	6.5	9	0	: 4	35	8.8	13	1	4	29	7.3	16	0	: 0	0			0	6	64	10.7	22	0
9/23	at	Was	1	11 11	.0	11	0	3	11	3.7	9	0	: 4	26	6.5	14	0	3	26	8.7	16	1	: 2	76	38.0	64t	1	0	0			0
9/30		Buf				(	Inacti	ve)					: 4	49	12.3	25	0	4	32	8.0	10	0	: 3	28	9.3	12	0	3	52	17.3	27	0
10/7	at	Det				,		•					:										:									
10/15		SF											:										:									
10/28	at	LAR											:										:									
11/4	at	NE											:										:									
11/11		Mia											:										:									
11/15	at	Sea											:										:									
11/25	at	Min											:										:									
12/2		Ari											:										:									
12/9		Atl											:										:									
12/16	at	Chi											:										:									
12/23	at	NYJ											:										:									
12/30		Det											:										:									
SEASO	NC		5	62 12	4 2	29	0	12	132	11.0	75t	1	: 13	121	9.3	25	1	15	164	10.9	51	2	: 6	106	17.7	64t	1	13	183	14.1	39t	1

REC	EI\	VING	<u>i</u> T.I	Montgon	nery							J.0	Grah	am								L.I	Kend	ricks	S						
			Firs	st Half			Se	cond	d Hal	f/OT	•	Fir	rst H	lalf			Se	con	d Ha	If/OT		Fir	rst Ha	alf			Se	con	d Ha	If/OT	-
			No '	Yds Avg	Lq	TD	No	Yds	Avq	Lq	TD	: <u>No</u>	Yds	Avq	Lq	TD	No	Yds	Avq	Lq	TD	: <u>No</u>	Yds /	Avq	Lg	TD	No	Yds	Avg	Lq	TD
9/9		Chi	1	13 13.0	13	0	1	8	8.0	8	0	: 2	8	4.0	7	0	0	0			0	: 0	0			0	1	13	13.0	13	0
9/16		Min	1	9 9.0	9	0	0	0			0	: 2	11	5.5	8	0	4	84	21.0	34	0	: 0	0			0	1	4	4.0	4	0
9/23	at	Was	1	7 7.0	7	0	5	42	8.4	16	0	: 1	6	6.0	6	0	4	39	9.8	18	0	: 0	0			0	0	0			0
9/30		Buf	2	56 28.0	43	0	0	0			0	: 2	8	4.0	5	1	1	13	13.0	13	0	: 0	0			0	1	5	5.0	5	0
10/7	at	Det										:										:									
10/15		SF										:										:									
10/28	at	LAR										:										:									
11/4	at	NE										:										:									
11/11		Mia										:										:									
11/15	at	Sea										:										:									
11/25	at	Min										:										:									
12/2		Ari										:										:									
12/9		Atl										:										:									
12/16	at	Chi										:										:									
12/23	at	NYJ										:										:									
12/30		Det										:										:									
SEAS	ON		5	85 17.0	43	0	6	50	8.3	16	0	. 7	33	4.7	8	1	9	136	15.1	34	0	. 0	0			0	3	22	7.3	13	0

REC	EI	VINC	<u>3</u> J.V	Villia	ams								M.	Vald	les-S	cant	ling						: A.	.Jon	es							
			Fire	st H	alf			Se	cond	d Hal	f/OT		Fir	st H	lalf			Se	con	d Ha	If/OT	-	Fi	rst l	lalf			Se	con	d Ha	f/OT	
			No 1	<u>Yds</u>	Avg	Lg	<u>TD</u>	No	<u>Yds</u>	Avg	Lg	TD	<u>No</u>	<u>Yds</u>	Avg	Lg	<u>TD</u>	No	<u>Yds</u>	Avg	Lg	<u>TD</u>	<u>No</u>	Yds	Avg	Lg	TD	No '	<u>Yds</u>	Avg	Lg :	<u>TD</u>
9/9		Chi	0	0			0	0	0			0	: 0	0			0	0	0			0	:			(	Reserv	/e/Sus	p.)			
9/16		Min	2	5	2.5	3	0	- 1	7	7.0	7	0	: 1	3	3.0	3	0	0	0			0	:			(	Reserv	/e/Sus	p.)			
9/23	at	Was	0	0			0	2	16	8.0	11	0	. 0	0			0	0	0			0	. 0	(	)		0	1	5	5.0	5	0
9/30		Buf	0	0			0	0	0			0	: 0	0			0	1	38	38.0	38	0	: 1	17	17.0	17	0	0	0			0
10/7	at	Det											:										:									
10/15		SF											:										:									
10/28	at	LAR											:										:									
11/4	at	NE											:										:									
11/11		Mia											:										:									
11/15	at	Sea											:										:									
11/25	at	Min											:										:									
12/2		Ari											:										:									
12/9		Atl											:										:									
12/16	at	Chi											:										:									
12/23	at	NYJ											:										:									
12/30		Det											:										:									
SEAS	ON		2	5	2.5	3	0	3	23	7.7	11	0	: 1	3	3.0	3	0	1	38	38.0	38	0	: 1	17	17.0	17	0	1	5	5.0	5	0

		M.A	dam	s		:	J.A	lexa	ander		:	K.E	Brice	!		:	K.C	lark				H.C	linto	n-Dix	(	:	M.D	anie	els		
		UT	Α	Sk	Int	PD:	UT	Α	Sk	Int	PD:	UT	Α	Sk	Int	PD:	UT	Α	Sk	Int	PD	UT	Α	Sk	Int	PD	UT	Α	Sk	Int I	PD
9/9	Chi	1	0	0-0	0	0:	3	0	0-0	0	1:	9	3	1-0	0	1:		1	0-0	0	0	: 8	1	0-0	0	0		1	1-0	0	0
9/16	Min	0	0	0-0	0	0 :	7	3	0.5-3	0	0:	5	2	0-0	0	0 :	4	2	1-7	0	1	5	3	0-0	1	2	1	2	0-0	0	0
9/23 at	Was	0	1	0-0	0	0 :	5	2	0-0	0	0:	3	1	0-0	0	0 :	7	3	0-0	0	1	: 3	4	0-0	1	1 :	- 1	0	0-0	0	0
9/30	Buf	0	0	0-0	0	0 :	0	2	0-0	1	2:	2	1	0-0	0	0 :	2	1	0-0	0	0	2	2	0-0	1	1 :	1	0	0-0	0	0
10/7 at	Det					:					:					:						:									
10/15	SF					:					:					:						:									
10/28 at	LAR					:					:					:						:									
11/4 at	NE					:					:					:						:				:					
11/11	Mia					:					:					:						:									
11/15 at	Sea					:					:					:						:									
11/25 at	Min					:					:					:						:				:					
12/2	Ari					:					:					:						:									
12/9	Atl					:					:					:						:				:					
12/16 at	Chi					:					:					:						:									
12/23 at	NYJ					:					:					:						:									
12/30	Det					:					:					:						:									
SEASON	201	1	1	0-0	0	0	15	7	0.5-3	1	3:	19	7	1-0	0	1	15	7	1-7	0	2	18	10	0-0	3	4	6	3	1-0	0	0
CAREER		2	5	0-0	0	0	15	7	0.5-3	1	3	55	10	1-0	1	6	68	65 5.5	5-33.5	0	5	329	80	4.5-17	14	38	192	124 2	8-204.5	1	4

		R.G	ilbe	ert			J.J	acks	on		:	K.K	ing	I		:	D.L	.owr	у		:	C.M	atthew	s		:	A.M	orris	son		
		UT	Α	Sk	Int	PD	UT	Α	Sk	Int	PD:	UT	Α	Sk	Int	PD :	UT	Α	Sk	Int	PD:	UT	A 9	k I	nt	PD:	UT	Α	Sk	Int	PD
9/9	Chi		0	0-0			3	0	0-0		1:	3	0	0-0		_0:	1	0	0-0		0:	1	0 0	-0	0	0:		1	0-0		0
9/16	Min	0	1	0.5-3	0	0	2	1	0-0	0	0:	1	2	0-0	0	0	2	0	0-0	Ō	0 :	2		-0	0	0:	2	1	0-0	0	0
9/23 at	Was	2	1	0-0	Ŏ	Ŏ	1	3	0-0	Ŏ	ő:	•	_(	nactive	9)	Ŭ:	ī	ĭ	0-0	Ŏ	ŏ:	2		-Õ	Ŏ	ő:	2	2	0-0	Ŏ	Ŏ
9/30	Buf	3	1	1-7	0	0	4	3	0-0	0	2:			nactive		:	1	2	0-0	0	0 :	3	3 0.5-4	.5	0	0:	0	0	0-0	0	0
10/7 at	Det										:		,		′						:					:					
10/15	SF						:				:										:					:					
10/28 at	LAR										:					:					:					:					
11/4 at	NE										:										:					:					
11/11	Mia										:										:					:					
11/15 at	Sea										:					:					:					:					
11/25 at	Min						:				:										:					:					
12/2	Ari										:										:					:					
12/9	Atl										:										:					:					
12/16 at	Chi										:										:					:					
12/23 at	NYJ						:				:										:					:					
12/30	Det										:										:					:					
SEASON		7	3	1.5-10	0	0	10	7	0-0	0	3	4	2	0-0	0	0	5	3	0-0	0	0 :	8	4 0.5-4	.5	0	0 :	6	4	0-0	0	0
CAREER		9	4 :	2.5-21	0	0	10	7	0-0	0	3:	27	10	0-0	0	8	35	21	4-40	0	4 ::	390	1718058	10.5	6	40 :	95	67	0-0	0	1

	В	.Mart	inez			: N.F	Perry			:	J.W	/hit	ehea	d		: N	1.W	ilker	son			T.W	'illiaı	ms		:	K.F	ack	rell		
	U <sup>-</sup>	<u>г</u>	Sk	<u>Int</u>	PD	: <u>UT</u>	Α	Sk	Int	<u>PD</u> :	UT	Α	Sk	<u>Int</u>	PD	: <u>u</u>	IT	Α	Sk	Int	PD	UT	Α	Sk	Int	<u>PD</u> :	UT	Α	Sk	<u>Int</u>	PD
9/9	Chi .	4 1	0-0	0	1	4	0	1-7	0	0:	1	0	0-0	0	1	:	3	1	0-0	0	0	5	2	0-0	0	0:	0	1	0-0	0	0
9/16	Min	6 2	0-0	0	1	: 2	0	0-0	0	1:	3	0	0-0	0	1	:	1	0	0-0	0	0	5	1	0-0	0	0:	1	0	0-0	0	0
9/23 at	Was	5 4	0-0	0	1	5	2	0-0	0	0 :	1	0	0-0	0	0	:	0	1	0-0	0	0	1	1	0-0	0	0 :	1	1	0-0	0	0
9/30	Buf	9 2	1-8	0	0	: 1	1 0.5	-4.5	0	1:	1	0	1-16	0	0	:	11)	njured	l Reser	rve)		4	0	0-0	0	1:	4	1	3-24	0	0
10/7 at	Det					:				:						:						:				:					
10/15	SF					:				:						:										:					
10/28 at	LAR					:				:						:						:				:					
11/4 at	NE					:				:						:										:					
11/11	Mia					:				:						:										:					
11/15 at	Sea					:				:						:						:				:					
11/25 at	Min					:				:						:										:					
12/2	Ari					:				:						:						:				:					
12/9	Atl					:				:						:										:					
12/16 at	Chi					:				:						:										:					
12/23 at	NYJ					:				:						:										:					
12/30	Det					:				:						:										:					
SEASON	2	4 9	1-8	0	3	: 12	3 1.5-	11.5	0	2:	6	0	1-16	0	2	:	4	2	0-0	0	0	15	4	0-0	0	1	6	3	3-24	0	0
CAREER	174	4 76	3-21	2	19	165	8232-2	30.5	0	11:	10	3	1-16	0	3	: 5	9 4	1744.5	-296.5	1	7	477	100	4.5	32	143	38	14	8-51	0	1

		ŀ	C.T	oon	ner			: c	.Bı	ırks	S		:	J.C	raw	vford			:
		<u>L</u>	JΤ	Α	Sk	<u>Int</u>	PD	: <u>u</u>	Ī.	Α	Sk	<u>Int</u>	<u>PD</u> :	UT	Α	Sk	<u>Int</u>	PD	: :
9/9		Chi	0	0	0-0	0	0	: _		_(In	nactive)		$\overline{}$ ;	0	0	0-0	0	0	:
9/16		Min	2	1	0-0	0	0	:		(In	nactive)		:	0	0	0-0	0	0	ı :
	at	Was	0	0	0-0	0	0	:	1	1	0-0	0	0 :	0	0	0-0	0	0	١ :
9/30		Buf	0	0	0-0	0	0	:	2	1	0-0	0	0:	0	1	0-0	0	0	١:
	at	Det						:											:
10/15	- 4	SF						:					:						:
	at at	LAR											:						:
11/4 11/11	aı	NE Mia						:					:						:
	at	Sea						:					:						:
	at	Min						:					:						:
12/2		Ari						:					:						:
12/9		Atl						:					:						÷
12/16	at	Chi						:					:						:
	at	NYJ						:					:						:
12/30		Det						:					:						<u>:</u>
SEASO			2	1_	0-0	0	0	:	3	2	0-0	0	0:	0	1	0-0	0		<u>:</u>
CARE	ER	6	0	41	2-10	1	5	:	3	2	0-0	0	0:	0	1	0-0	0	0	<u>:</u>

## **DEFENSIVE FUMBLE STATISTICS**

FORCED FUMBLES (2) N.Perry - (1) vs. Chicago, Sept. 9 (M.Trubisky) K.Clark - (1) vs. Buffalo, Sept. 30 (J.Allen)

FUMBLE RECOVERIES (2)
K.Clark - (2) vs. Chicago, Sept. 9 (M.Trubisky); vs. Buffalo, Sept. 30 (J.Allen)

### **QUARTERBACK SACKS (13-93)**

```
9/9
                                             K.Brice 1-0, M.Daniels 1-0, N.Perry 1-7, Team 1-9.
                     Chicago:
                                  (4-16)
9/16
                   Minnesota:
                                  (2-13)
                                             K.Clark 1-7, J.Alexander 0.5-3, R.Gilbert 0.5-3.
9/23
        at
                  Washington:
                                   (0-0)
9/30
                       Buffalo:
                                 (7-64)
                                             K.Fackrell 3-24, R.Gilbert 1-7, B.Martinez 1-8, J.Whitehead 1-16, C.Matthews 0.5-4.5, N.Perry 0.5-4.5.
10/7
        at
                       Detroit:
10/15
                San Francisco:
10/28
                   L.A. Rams:
        at
11/4
                New England:
        at
11/11
                       Miami:
11/15
        at
                       Seattle:
11/25
                   Minnesota:
12/2
                      Arizona:
12/9
                      Atlanta:
12/16
        at
                     Chicago:
12/23
        at
                    N. Y. Jets:
12/30
                       Detroit:
```

**SEASON TOTALS:** (13-93): K.Fackrell 3-24, R.Gilbert 1.5-10, N.Perry 1.5-11.5, K.Brice 1-0, K.Clark 1-7, M.Daniels 1-0, B.Martinez 1-8, Team 1-9, J.Whitehead 1-16, J.Alexander 0.5-3, C.Matthews 0.5-4.5.

### **QUARTERBACK HITS (13)**

```
(2)
(5)
(2)
9/9
                      Chicago:
                                              K.Clark 1, M.Wilkerson 1.
                                              R.Gilbert 2, M.Daniels 1, C.Matthews 1, M.Wilkerson 1.
9/16
                    Minnesota:
9/23
        at
                  Washington:
                                              M.Daniels 1, C.Matthews 1.
9/30
                       Buffalo:
                                              K.Clark 1, M.Daniels 1, A.Morrison 1, J.Whitehead 1.
10/7
        at
                        Detroit:
10/15
                San Francisco:
10/28
        at
                    L.A. Rams:
11/4
                 New England:
11/11
                        Miami:
11/15
                        Seattle:
        at
                    Minnesota:
11/25
        at
12/2
                       Arizona:
12/9
                        Atlanta:
12/16
        at
                      Chicago:
12/23
        at
                     N.Y. Jets:
12/30
                        Detroit:
```

SEASON TOTALS: (13): M.Daniels 3, K.Clark 2, R.Gilbert 2, C.Matthews 2, M.Wilkerson 2, A.Morrison 1, J.Whitehead 1.

### **PASSES DEFENSED (21)**

```
J.Alexander 1, K.Brice 1, J.Jackson 1, B.Martinez 1, J.Whitehead 1.
                      Chicago:
9/16
                                      (6)
                                              H.Clinton-Dix 2, K.Clark 1, B.Martinez 1, N.Perry 1, J.Whitehead 1.
                    Minnesota:
9/23
                  Washington:
                                      (3)
(7)
                                              K.Clark 1, H.Clinton-Dix 1, B.Martinez 1.
        at
9/30
                       Buffalo:
                                              J.Alexander 2, J.Jackson 2, H.Clinton-Dix 1, N.Perry 1, T.Williams 1.
10/7
                       Detroit:
        at
10/15
                San Francisco:
                   L.A. Rams:
10/28
        at
11/4
        at
                 New England:
11/11
                        Miami:
11/15
        at
                       Seattle:
11/25
        at
                    Minnesota:
12/2
                       Arizona:
12/9
                       Atlanta:
12/16
        at
                      Chicago:
12/23
                     N.Y. Jets:
        at
12/30
                       Detroit:
```

SEASON TOTALS: (21): H.Clinton-Dix 4, J.Alexander 3, J.Jackson 3, B.Martinez 3, K.Clark 2, N.Perry 2, J.Whitehead 2, K.Brice 1, T.Williams 1.

## INDIVIDUAL STATISTICS, SPECIAL TEAMS

<b>PUNTING</b>	JK	Scott						
	No	Yds	Avg	TB	In20	Lg	Bk	Net
9/9 Chi	4	192	48.0	0	1	58	0	36.8
9/16 Min	5	259	51.8	1	2	63	0	45.2
9/23 at Was	5	232	46.4	0	2	58	0	44.6
9/30 Buf	4	171	42.8	1	2	51	0	38.0
10/7 at Det								
10/15 SF								
10/28 at LAR								
11/4 at NE								
11/11 Mia								
11/15 at Sea								
11/25 at Min								
12/2 Ari								
12/9 Atl								
12/16 at Chi								
12/23 at NYJ								
12/30 Det								
SEASON	18	854	47.4	2	7	63	0	41.6
CAREER	18	854	47.4	2	7	63	0	41.6

KICKOF	F	T.Mc	ontgo	mery			M.Va	Ides-S	cantli	ng	
RETURI	NS	No	Yds	Avg	Lg	TD	No	Yds	Avg	Lg	TD
	Chi	2	47	23.5	25	<b>TD</b> 0	1	21	21.0	21	0
9/16	Min	0	0			0	: 0	0			0
9/23 at	Was	1	25	25.0	25	0	0	0			0
9/30	Buf	0	0			0	: 0	0			0
10/7 at	Det						:				
10/15	SF						:				
10/28 at	LAR						:				
11/4 at	NE						:				
11/11	Mia						:				
11/15 at	Sea						:				
11/25 at	Min						:				
12/2	Ari						:				
12/9	Atl						:				
	Chi						:				
12/23 at	NYJ						:				
12/30	Det						:				
SEASON		3	72	24.0	25	0	: 1	21	21.0	21	0
CAREER		28	656	23.4	46	0	1	21	21.0	21	0

ADDITIONAL KICKOFF RETURNS: L. Patrick 1-8.

KICKIN	NG м.	Crosby					
		•			Kicko		
				No.		TB	
	<u>FG</u>	PAT	<u>Pts</u>	Ret	<u>TB</u>	Pct	<u>OB</u>
9/9	Chi 1/1	3/3	.6	1	4	80.0	0
9/16	Min 5/6	2/2	17	2	6	75.0	0
9/23 at	Was 1/1	2/2	5	2	2	50.0	0
9/30	Buf 3/3	1/2	10	2	3	60.0	0
10/7 at	Det						
10/15	SF						
10/28 at	LAR						
11/4 at	NE						
11/11	Mia						
11/15 at	Sea						
11/25 at	Min						
12/2	Ari						
12/9	Atl						
12/16 at	Chi						
12/23 at	NYJ						
12/30	Det						
SEASON	10/11	8/9	38	7	15	68.2	0
CAREER	287/356	522/532	1383	67	323	33.9	16

CARE	ER	287/356	522/532	1383	67	323	33.9	16
SEAS	ON	10/11	8/9	38	7	15	68.2	0
12/30		Det						
12/23	at	NYJ						
12/16	at	Chi						

### **ADDITIONAL KICKOFFS:**

PUNT	R.C	obb					T.W	/illiam	ıs			
<u>RETURNS</u>	No	Yds	Avg	FC	Lg	TD	: <u>No</u>	<u>Yds</u>	Avg	FC	Lg	TD
9/9 Chi	1	17	17.0	3	17	0	: 0	0		0		0
9/16 Min	2	0	0.0	1	0	0	: 0	0		0		0
9/23 at Was	4	29	7.3	1	11	0	: 0	0		0		0
9/30 Buf		(1	Inactive	)			5	20	4.0	2	9	0
10/7 at Det							:					
10/15 SF							:					
10/28 at LAR							:					
11/4 at NE							:					
11/11 Mia							:					
11/15 at Sea							:					
11/25 at Min							:					
12/2 Ari							:					
12/9 Atl							:					
12/16 at Chi							:					
12/23 at NYJ							:					
12/30 Det							:					
SEASON	7	46	6.6	5	17	0	: 5	20	4.0	2	9	0
CAREER	89	832	9.3	66	80t	2	67	600	9.0	30	94t	1
ADDITIONAL PU	INT RE	ETURN	ıs.									

## **ONSIDE KICK RECOVERIES**

OWN KICKS (0/0)

**OPPONENT KICKS (0/0)** 

## **SPECIAL TEAMS FUMBLE STATISTICS**

FORCED FUMBLES (0)

**FUMBLE RECOVERIES (0)** 

### **BLOCKED KICKS**

PACKERS (1)

**BLOCKED PUNTS** 

G.Allison - (1) vs. Minnesota, Sept. 16 (M.Wile)

**BLOCKED FIELD GOALS** 

**BLOCKED PATs** 

**OPPONENTS (0)** 

### **DRIVE STATISTICS**

### PACKERS SCORING DRIVES (game-by-game)

Date	Opponent	<b>Plays</b>	<b>Yards</b>	Time	Result	Qtr	Scoring Play	Quarterback
9/9	Chicago	12	46	5:37	FG	3	M.Crosby 42 field goal	A.Rodgers
9/9	Chicago	8	81	2:55	TD	4	A.Rodgers 39 pass to G.Allison	A.Rodgers
9/9	Chicago	5	75	2:51	TD	4	A.Rodgers 12 pass to D.Adams	A.Rodgers
9/9	Chicago	3	75	0:26	TD	4	A.Rodgers 75 pass to R.Cobb	A.Rodgers
9/16	Minnesota	11	75	5:36	TD	1	A.Rodgers 9 pass to D.Adams	A.Rodgers
9/16	Minnesota	5	43	1:37	FG	2	M.Crosby 37 field goal	A.Rodgers
9/16	Minnesota	10	67	5:04	FG	3	M.Crosby 40 field goal	A.Rodgers
9/16	Minnesota	10	62	6:42	FG	4	M.Crosby 31 field goal	A.Rodgers
9/16	Minnesota	10	39	5:05	FG	4	M.Crosby 48 field goal	A.Rodgers
9/16	Minnesota	4	-5	0:19	FG	4	M.Crosby 36 field goal	A.Rodgers
9/23	Washington	9	52	4:22	FG	2	M.Crosby 41 field goal	A.Rodgers
9/23	Washington	4	76	2:11	TD	2	A.Rodgers 64 pass to G.Allison	A.Rodgers
9/23	Washington	15	75	7:02	TD	3	A.Rodgers 2 pass to D.Adams	A.Rodgers
9/30	Buffalo	6	56	2:39	TD	1	A.Rodgers 3 pass to J.Graham	A.Rodgers
9/30	Buffalo	9	83	5:22	TD	2	A.Jones 3 run	A.Rodgers
9/30	Buffalo	7	40	0:43	FG	2	M.Crosby 52 field goal	A.Rodgers
9/30	Buffalo	10	57	3:47	FG	3	M.Crosby 36 field goal	A.Rodgers
9/30	Buffalo	7	39	2:26	FG	4	M.Crosby 52 field goal	A.Rodaers

### Scoring-Drive Length, Regular Season

	Pac	kers	Opponent				
<u>Length</u>	TD	FG	TD	FG			
(minus)	0	1	0	0			
0—9	0	0	0	0			
10—19	0	0	0	0			
20-29	0	0	0	1			
30-39	0	2	0	0			
40-49	0	3	0	0			
50-59	1	2	1	0			
60-69	0	2	0	3			
70—79	5	0	6	0			
80—89	2	0	1	0			
90—99	0	0	1	0			
SEASON	8	10	9	4			

### Possessions at a glance

Reg. Season	No.	Avg. Snaps	*3-Plays & Out	Snaps/ TD
Packers	48	5.6	8	33.6
Opponent	47	5.2	16	27.2
* loop if turnove	r no fire	t downo or oc	oro	

### **Game-Opening Drives**

		-	Pa	cker	s	Op	pone	nt
Game	<u> </u>		<u>Pts</u>	FD	Yds	Pts.	<u>FD</u>	Yds
9/9		Chi	0	1	12	7	5	86
9/16		Min	0	2	23	0	1	7
9/23	at	Was	0	1	11	7	2	75
9/30		Buf	0	2	24	0	0	9
10/7	at	Det						
10/15		SF						
10/28	at	LAR						
11/4	at	NE						
11/11		Mia						
11/15	at	Sea						
11/25	at	Min						
12/2		Ari						
12/9		Atl						
12/16	at	Chi						
12/23	at	NYJ						
12/30		Det						
SEAS	ON		0	6	70	14	8	177

### **Second-Half Opening Drives**

occommunity of the state of the										
			P	acke	rs		10	pone	ent	
Game	9		Pts Pts	FD	<u>Yds</u>		Pts Pts	FD	<u>Yds</u>	
9/9		Chi	3	4	46		3	4	60	
9/16		Min	3	3	67		0	1	13	
9/23	at	Was	7	6	75		0	0	5	
9/30		Buf	3	3	57		0	2	24	
10/7	at	Det								
10/15		SF								
10/28	at	LAR								
11/4	at	NE								
11/11		Mia								
11/15	at	Sea								
11/25	at	Min								
12/2		Ari								
12/9		Atl								
12/16	at	Chi								
12/23	at	NYJ								
12/30		Det								
SEAS	ON		16	16	245		3	7	102	

### **DRIVE STATISTICS**

## YARDS-GAINED ANALYSIS, REGULAR SEASON

	1st Down		1st Down 2nd Down 3rd Down			4th Down Season				By Quarter			By Half									
	Att	<u>Yds</u>	Avg	<u>Att</u>	<u>Yds</u>	Avg	Att	<u>Yds</u>	Avg	<u>Att</u>	Yds	Avg	<u>Att</u>	<u>Yds</u>	Avg	<u>1st</u>	2nd	3rd	<u>4th</u>	<u>1st</u>	2nd	OT
Packers	119	630	5.3	86	379	4.4	60	475	8.1	4	0	0.0	269	1484	5.5	265	364	338	503	629	841	14
Opponents	106	580	5.5	79	486	6.2	58	255	4.4	2	-16	-8.0	245	1305	5.3	374	345	179	305	719	484	102

## **DRIVE ENGINEERING, REGULAR SEASON**

	Drives	Drives 6	ended by								Points
<u>QB</u>	Started	TD	FG	MFG	<u>PUNT</u>	BLK	DOWN	TO	SAF	CLK	Yielded
A.Rodgers	45	8	10	1	18	0	4	3	0	1	85
D.Kizer	3	0	0	0	0	0	0	2	0	1	0
Packers	48	8	10	1	18	0	4	5	0	2	85
Opponents	47	9	4	3	21	1	2	5	0	2	76

## **RED-ZONE EFFICIENCY**

	egular Season kers Opponent
Times Penetrated Opponent 20	
Total Scores	
Touchdowns	
Field Goals-Attempts 6-	6 4-5
Touchdown Percentage	
Scoring Percentage	7 .833
Turnovers	
Downs	0 0
Missed Field Goals	0 1
Time Ran Out	0 0
Ended Not Trying To Score	0 1
Scores From Outside The 20	9 3
Touchdowns	3 3
Field Goals	6 0

### **AVERAGE FIELD POSITION**

	Regular Packers	
Drives Started	48	47
Average Field Position	. GB29	OPP28
Drives Started in Plus Territory	2	5
Scores	1	1
Touchdowns	0	0
Field Goals	1	1
Missed Field Goals	0	0
Blocked Field Goals	0	0
Punts	0	2
Turnovers	0	0
Turnover on Downs	1	1
Ran Out Clock	0	0
Did Not Attempt to Score	0	1
Drives Started Inside Own 20	9	12

### **GOAL-TO-GO SITUATIONS, REGULAR SEASON**

	Summary		GTG Plays								
	<u>Total</u>	TD	<u>Pct</u>	FG	MFG	TO	CLK	DOWN	<u>Plays</u>	<u>TD</u>	<u>Pct</u>
Packers	5	4	.800	0	0	1	0	0	9	4	.444
Opponents	6	5	.833	1	0	0	0	0	10	5	.500

# **2018 SUPERLATIVES**

# **LONGEST REGULAR-SEASON RETURNS**

## **Packers**

Type	Yards	Opp, Date	Player
nterception	27	vs. Buf, Sept. 30	J.Alexander
Kickoff <sup>*</sup>	25	vs. Chi, Sept. 9	T.Montgomery
Kickoff	25	at Was, Sept. 23	T.Montgomery
nterception	24	vs. Min, Sept. 16	H.Clinton-Dix
Kickoff <sup>*</sup>	22	vs. Chi, Sept. 9	T.Montgomery
Kickoff	21	vs. Chi. Sept. 9	M.Valdes-Scantlin

No. of returns 20-plus yards in length: 6 No. of returns 40-plus yards in length: 0

#### Opponent

Type	Yards	Opp, Date	Player
<u>Type</u> Kickoff	46	vs. Min, Sept. 16	M.Hughes
Punt	42	vs. Chi, Sept. 9	T.Cohen
Kickoff	28	vs. Min, Sept. 16	H.Hill
Interception	27t	vs Chi Sent 9	K Mack

No. of returns 20-plus yards in length: 4 No. of returns 40-plus yards in length: 2

# **LONGEST REGULAR-SEASON PLAYS FROM SCRIMMAGE**

Packe	ers		Opponent						
<b>Yards</b>	Opp.	Play	<u>Yards</u>	Opp.	<u>Play</u>				
75t	vs. Chi	A.Rodgers to R.Cobb	75t	vs. Min	K.Cousins to S.Diggs				
64t	at Was	A.Rodgers to G.Allison	50	at Was	A.Smith to V.Davis				
51	vs. Chi	A.Rodgers to D.Adams	46t	at Was	A.Smith to P.Richardson				
43	vs. Buf	A.Rodgers to T.Montgomery	41	at Was	A.Peterson run				
39t	vs. Chi	A.Rodgers to G.Allison	34	at Was	A.Smith to J.Reed				
38	vs. Buf	A.Rodgers to M.Valdes-Scantling	34	vs. Buf	J.Allen to K.Benjamin				
34	vs. Min	A.Rodgers to J.Graham	33	vs. Chi	M.Trubisky to A.Robinson II				
30	vs. Buf	A.Jones run	31	vs. Chi	M.Trubisky to T.Gabriel				
29	vs. Chi	D.Kizer to R.Cobb	25	vs. Min	K.Cousins to A.Thielen				
27	vs. Min	A.Rodgers to J.Graham	24	vs. Min	K.Cousins to D.Cook				
27	vs. Buf	A.Rodgers to G.Allison	24	vs. Min	K.Cousins to D.Cook				
25	vs. Buf	A.Rodgers to D.Adams	23	vs. Min	K.Cousins to K.Rudolph				
22	vs. Min	A.Rodgers to G.Allison	22t	vs. Min	K.Cousins to A.Thielen				
		-	20	vs. Min	K.Cousins to A.Thielen				
			20	at Was	A.Smith to V.Davis				

Long run:

30 vs. Buf A.Jones

No. plays 20-plus yards: 13 No. plays 40-plus yards: 4 Long run:

41 at Was A.Peterson

No. plays 20-plus yards: 15 No. plays 40-plus yards: 4

# **MISCELLANEOUS**

# **WEEKLY INACTIVES**

9/9		Chicago:	T.Boyle, O.Burks, T.Davis, R.G.	reene. J.Jones	. A.Liaht, J.Moo	ore
9/16		Minnesota:	O.Burks, D.Burton, R.Greene, J.			
	at	Washington:	T.Boyle, D.Jackson, J.Jones, K	,	,	
9/30		Buffalo:	T.Boyle, B.Breeland, R.Cobb, D	0, 0,		
	at	Detroit:	1.boylo, b.brookila, 11.oobb, b	7.000NOO11, TX.TX	ng, razigitt, oa	vicoray
10/15	αι	San Francisco:				
	nt.	L.A. Rams:				
	at					
11/4	at	New England:				
11/11		Miami:				
11/15	at	Seattle:				
11/25	at	Minnesota:				
12/2		Arizona:				
12/9		Atlanta:				
12/16	at	Chicago:				
12/23	at	N.Y. Jets:				
12/30		Detroit:				
		OTALO A LILA /4	T D (0)	1.84 (0)	O Dl. (0)	

SEASON TOTALS: A.Light (4), T.Boyle (3), J.Jones (3), J.Moore (3), O.Burks (2), R.Greene (2), D.Jackson (2), K.King (2), E.St. Brown (2), B.Breeland (1), D.Burton (1), R.Cobb (1), T.Davis (1), J.McCray (1).

TIM	E	SPENT	IN TH	E LEAD
			Packers	Packers
Oppo	ner	<u>ıt</u>	. In Lead	Trailing
9/9		Chi	2:29	39:47
9/16		Min	36:21	0:00
9/23	at	Was	0:00	60:00
9/30		Buf	50:19	0:00
10/7	at	Det		
10/15		SF		
10/28	at	LAR		
11/4	at	NE		
11/11		Mia		
11/15	at	Sea		
11/25	at	Min		
12/2		Ari		
12/9		Atl		
12/16	at	Chi		
12/23	at	NYJ		
12/30		Det		
SEAS	ON	l	89:09	99:47
SEAS	ON	I AVG	22:17	24:57

# **NON-OFFENSIVE SCORES**

**REGULAR SEASON** 

Packers (1): J.Jackson 0-yard blocked-punt return vs. Min, Sept. 16. Opponent (1): K.Mack 27-yard interception return vs. Chi, Sept. 9.

# **TWO-POINT CONVERSIONS**

REGULAR SEASON
Packers (0-0):
Opponent (1-1): K.Cousins-S.Diggs pass vs. Min (Sept.

# PENALTIES AND REPLAY CHALLENGES

# **PENALTY STATISTICS**

#### Regular Season Packers Opponent

Times Penalized after Offensive Gain 8	8
Gains Wiped Out, Offensive Penalties 119	64
Touchdowns Cost1	1
Field Goals Cost	0
First Downs Lost5	1
Intentional-Grounding Penalties 1	0
Defensive Pass Interference, Times Flagged3	1
Yards Given Up	21
Defensive 3rd/4th Down Flags (kept drive alive) 3	1
Kick/Punt Return Penalties 2	3
Return Yards Wiped Out	0

Touchdowns nullified — GREEN BAY (1): A.Rodgers 12-yard pass to J.Graham vs. Min (Sept. 16)

OPPONENTS (0)

# **2018 REGULAR-SEASON REPLAY CHALLENGES**

# PACKERS (1/1)

Date, Opp.	Initial Ruling	Ruling
9/9, vs. Chi	J.Howard in bounds	Reversed

## **OPPONENTS (0/0)**

Date, Opp. Initial Ruling Ruling

# **REPLAY ASSISTANT (2/4)**

Last two minutes of the half, overtime, turnovers and scoring plays

Date, Opp.	Initial Ruling	Ruling
9/23, at Was	A.Peterson touchdown	Upheld
9/23, at Was	D.Adams touchdown	Upheld
9/23, at Was	R.Cobb fumble	Upheld
9/30, vs. Buf	J.Allen fumble	Upheld

# **2018 REGULAR-SEASON PENALTIES ACCEPTED (31)**

OFFENSE (18)

Delay of Game (3) — Team vs. Chi (Sept. 9), Team vs. Chi (Sept. 9), Team vs. Min (Sept. 16)

False Start (5) — B.Bulaga vs. Chi (Sept. 9), J.McCray vs. Min (Sept. 16), B.Bulaga vs. Min (Sept. 16), J.Spriggs at Was (Sept. 23), J.Graham vs. Buf (Sept. 30)

Holding (8) — J.McCray vs. Chi (Sept. 9), L.Taylor vs. Min (Sept. 16), D.Bakhtiari vs. Min (Sept. 16), B.Bulaga at Was (Sept. 23), L.Taylor at Was (Sept. 23), G.Allison at Was (Sept. 23), J.Spriggs at Was (Sept. 23), B.Bulaga vs. Buf (Sept. 30)

**Intentional Grounding (1)** — A.Rodgers vs. Chi (Sept. 9)

Pass Interference (1) — D.Adams vs. Min (Sept. 16)

DEFENSE (11)

Face Mask (1) — J.Jackson vs. Buf (Sept. 30)

Pass Interference (3) — J.Alexander at Was (Sept. 23), T.Williams at Was (Sept. 23), D.House at Was (Sept. 23)

Roughing the Passer (5) — N.Perry vs. Chi (Sept. 9), M.Wilkerson vs. Chi (Sept. 9), C.Matthews vs. Chi (Sept. 9), C.Matthews vs. Min (Sept. 16), C.Matthews at Was (Sept. 23)

Unnecessary Roughness (1) — J.Jackson vs. Buf (Sept. 30)

Unsportsmanlike Conduct (1) — B.Martinez vs. Buf (Sept. 30)

**SPECIAL TEAMS (2)** 

Holding (1) — D.House at Was (Sept. 23)

Illegal Block above the Waist (1) — J.Whitehead at Was (Sept. 23)

# WEEKLY INDIVIDUAL STATISTICAL LEADERS

# **REGULAR-SEASON PACKERS WEEKLY LEADERS**

					Rush				Receiving							
			Scoring	Passing	Carries		Yards		Reception	ons:	Yards	- ;	Tackles (	Solo)	Sacks	
9/9		Chicago:	4 tied 6	: A.Rodgers 286	3 : J.Williams	15	: J.Williams		R.Cobb	9:	R.Cobb	142	K.Brice	12 (9)	: 3 tied	1
9/16		Minnesota:	M.Crosby 17	: A.Rodgers 28	I 🚦 J.Williams	16	J.Williams	59	D.Adams	8:	J.Graham	95	J.Alexander	10 (7)	: K.Clark	1
9/23	at	Washington:	2 tied 6	: A.Rodgers 265	5 : A.Jones	6	: A.Jones	42	D.Adams	7:	G.Allison	76	K.Clark	10 (7)	None	
9/30		Buffalo:	M.Crosby 10	:A.Rodgers 298	3 : 2 tied	11	: A.Jones	65	D.Adams	8:	D.Adams	81	B.Martinez	11 (9)	: K.Fackrell	3
10/7	at	Detroit:		:	:		:		:	:					:	
10/15		San Franciso:		:	:		:		:	:					;	
10/28	at	L.A. Rams:		:	:		:		:	:					:	
11/4	at	New England:		:	:		:			:					:	
11/11		Miami:		:	:		:								:	
11/15	at	Seattle:		:	:		:		:	:					:	
11/25	at	Minnesota:		:	;		:		:	:		:	:		:	
12/2		Arizona:		:	:		:		:	:					:	
12/9		Atlanta:		:	:		:		:	:					:	
12/16		Chicago:		:	:		:		•	:					:	
12/23	at	N.Y. Jets:		:	:		:		:	:					:	
12/30		Detroit:		:	i		:		:	:		;			:	

# **REGULAR-SEASON OPPONENTS WEEKLY LEADERS**

			Rush					Receiving								
		Scoring	Passing	. :	Carries	:	Yards	:	Receptio	ns	Yards	:	Tackles (	Solo)	Sacks	
	Chicago:	C.Parkey 11	M.Trubisky	171 :	J.Howard	15:	J.Howard					61 :	B.Callahan	8 (8)	4 tied with	1
	Minnesota:	S.Diggs 14	K.Cousins	425	D.Cook	10 :	D.Cook	38 :	A.Thielen	12	A.Thielen	131 :	4 tied	8	3 tied with	1
at	Washington:			220:	A.Peterson	19:	A.Peterson	120:	2 tied	4	V.Davis	70:	M.Foster	10 (2)	: J.Allen	2
	Buffalo:	None	J.Allen	151 :	C.Ivory	6 :	L.McCoy	24 :	2 tied	4	C.Clay	40 :	R.Lewis	8 (7)	2 tied with	1
at	Detroit:			:		;		:			:	:			•	
	San Franciso:			:		:		:				:			•	
at	L.A. Rams:			:		:		:			:	:			:	
at	New England:	;		:		:		:				:			:	
	Miami:			:		:		:				:			:	
at	Seattle:			:		:		:			:	:			:	
at	Minnesota:			:		:		:				:			:	
	Arizona:			:		:		:				:			:	
	Atlanta:		:	;		:		:							:	
at	Chicago:			:		:		:				:			:	
at	N.Y. Jets:			:		:		;			:	:			:	
	Detroit:			:		:		:				:			:	
				:							•				•	
	at at at at at	Minnesota: at Washington: Buffalo: at Defroit: San Franciso: at L.A. Rams: at New England: Miami: at Seattle: at Minnesota: Arizona: Atlanta: at Chicago:	Chicago: C.Parkey 11  Minnesota: S.Diggs 14  A.Peterson 12  Buffalo: None  at Detroit: San Franciso: at L.A. Rams: at New England: Miami: at Seattle: at Minnesota: Arizona: Atlanta: at Chicago: at N.Y. Jets:	Chicago: C.Parkey 11 M.Trubisky Minnesota: S.Diggs 14 K.Cousins at Washington: A.Peterson 12 A.Smith Buffalo: None J.Allen  at Detroit: San Franciso: at L.A. Rams: at New England: Miami: at Seattle: at Minnesota: Arizona: Atlanta: at Chicago: at N.Y. Jets:	Chicago: C.Parkey 11 M.Trubisky 171  Minnesota: S.Diggs 14 K.Cousins 425  at Washington: A.Peterson 12 A.Smith 220  Buffalo: None J.Allen 151  at Detroit: San Franciso: at L.A. Rams: Allen Miami: at Seattle: at Minnesota: Arizona: Allanta: at Chicago: at N.Y. Jets:	Chicago: C.Parkey 11   M.Trubisky 171   J.Howard	Chicago: C.Parkey 11   M.Trubisky 171   J.Howard   15	Chicago: C.Parkey 11 M.Trubisky 171 J.Howard 15 J.Howa	Chicago: C.Parkey 11   M.Trubisky 171   J.Howard 15   J.Howard 82	Chicago: C.Parkey 11 M.Trubisky 171 J.Howard 15 J.Howard 82 2 tied with Minnesota: S.Diggs 14 K.Cousins 425 D.Cook 10 D.Cook 38 A.Thielen at Mashington: A.Peterson 12 A.Smith 220 A.Peterson 19 A.Peterson 12 2 tied at Detroit: San Franciso: at L.A. Rams: at New England: Miami: at Seattle: at Minnesota: Arizona: Atlanta: at Chicago: at C.N.Y. Jets: A.Smith 2.C. W.A.Smith 2.C. W.A.	Chicago:   C.Parkey   11   M.Trubisky 171   J.Howard   15   J.Howard   82   2 tied with   5	Chicago: C.Parkey 11 M.Trubisky 171 J.Howard 15 J.Howard 82 2 tied with 5 A.Robinson Minnesota: S.Diggs 14 K.Cousins 425 D.Cook 10 D.Cook 38 A.Thielen 12 A.Thielen 12 A.Thielen 12 A.Thielen 12 A.Thielen 12 A.Thielen 13 A.Peterson 12 A.Peterson 12 A.Peterson 13 A.Peterson 14 Detroit: San Franciso: at L.A. Rams: at New England: Miami: at Seattle: at Minnesota: Arizona: Atlanta: at Chicago: at C.Dicago: at C	Chicago: C.Parkey 11 M.Trubisky 1711 J.Howard 15 J.Howard 82 2 tied with 5 A.Robinson 61 Minnesota: S.Diggs 14 K.Cousins 425 D.Cook 10 D.Cook 38 A.Thielen 12 A.Thielen 131 A.Peterson 12 A.Peterson 12 A.Peterson 19 A.Peterson 120 2 tied 4 V.Davis 70 Buffalo: None J.Allen 151 C.Ivory 6 L.McCoy 24 2 tied 4 C.Clay 40 A.Particle 12 A.Thielen 131 A.Rams: A L.A.Rams: A Seattle: at Minnesota: Arizona: Atlanta: at Chicago: at N.Y. Jets:	Chicago: C.Parkey 11 M.Trubisky 171 J.Howard 15 J.Howard 82 2 tied with 5 A.Robinson 61 B.Callahan Minnesota: S.Diggs 14 K.Cousins 425 D.Cook 10 D.Cook 38 A.Thielen 12 A.Thielen 131 4 tied 4 Washington: APeterson 12 A.Smith 220 A.Peterson 19 A.Peterson 120 2 tied 4 V.Davis 70 M.Foster Detroit: San Franciso: at L.A. Rams: at Seattle: at Minnesota: Arizona: Arizona: Arizona: Altanta: at Chicago: at C.Dicago: at C.Dicago	Chicago:   C.Parkey   11   M.Trubisky   171   J.Howard   15   J.Howard   15	Chicago: C.Parkey 11 M.Trubisky 171 J.Howard 15 J.Howard 82 2 tied with 5 A.Robinson 61 B.Callahan 8 (8) 4 tied with S.Diggs 14 K.Cousins 425 D.Cook 10 D.Cook 38 A.Thielen 12 A.Thielen 131 4 tied 8 3 tied with A.Peterson 12 A.Smith 220 A.Peterson 19 A.Peterson 120 2 tied 4 V.Davis 70 M.Foster 10 (2) J.Allen Detroit: San Franciso: at L.A. Rams: at Seattle: at Minnesota: Arizona: Arizona: Arizona: Altanta: at Chicago: at C.Cicago: a

# **TURNOVER STATISTICS AND NOTES**

TU	Р	acker Take	s	P	LYS acker Give Aways	s			NFC	NFL
		Aways Fum			Fum		Diff	Cum	Rank	Rank
Сні	0	1	1	1	1	2	<u>-1</u>	<u>-1</u>	10t	20t
MIN	1	Ö	i	ö	Ö	ō	+1	Ö	8t	13t
WAS	i	0	i	0	1	1	0	0	7t	12t
BUF	-	1	3	1	1	2	+1	+1	7	11t
DET SF BYE LAR NE MIA SEA MIN ARI ATL CHI NYJ DET										
Total	4	2	6	2	3	5	+1	+1	7	11t
ном	HOME GAMES UPPERCASED IN BOLD									

	Regular-Season Takeaway Breakdov	<u>/n</u>
	Packers	Opponent
	Total	5
	Interceptions 4	2
	Fumble Rec 2	3
	Points off Turnovers 9	10
	Touchdowns 0	1
	Field Goals3	1
	Didn't attempt score 0	0
- 1		

REGULAR-SEASON TOUCHDOWN RETURNS Packers (0):
Opponent (1): K.Mack 27-yard interception return.

#### 2018 RECORD WHEN... When... Record Postseason +4 turnover margin +3 turnover margin.....0-0 0-0 +2 turnover margin.....0-0 0-0 +1 turnover margin......1-0-1 0-0 even turnover margin . . . . . . 0-1 0-0 -1 turnover margin . . . . . . . 1-0 0-0 -2 turnover margin . . . . . . . 0-0 0-0 -3 turnover margin . . . . . . 0-0 0-0 -4 turnover margin . . . . . . 0-0 0-0 recording 0 takeaways . . . . . 0-0 0-0 recording 1 takeaway . . . . . 1-1-1 recording 2 takeaways . . . . . 0-0 0-0 0-0 recording 3 takeaways . . . . . 1-0 0-0 recording 4 takeaways . . . . 0-0 recording 5 takeaways . . . . 0-0 0-0 0-0 recording 0 giveaways . . . . 0-0-1 0-0 recording 1 giveaway . . . . . . 0-1 0-0 recording 2 giveaways . . . . . 2-0 0-0 recording 3 giveaways $\dots\dots0\text{-}0$ 0-0 recording 4 giveaways . . . . . 0-0 0-0 0-0 recording 5 giveaways . . . . . 0-0 recording 0 interceptions . . . . 1-0 0-0 recording 1 interception . . . . 0-1-1 0-0 recording 2 interceptions . . . . 1-0 0-0 recording 3 interceptions . . . . 0-00-0 recording 4 interceptions . . . . 0-0 0-0 surrendering 0 interceptions. 0-1-1 0 - 0surrendering 1 interception . . 2-0 0-0 surrendering 2 interceptions. . 0-0 0-0 surrendering 3 interceptions. . 0-0 0-0 recovering 0 fumbles . . . . . 0-1-1 0-0 recovering 1 fumble . . . . . . 2-0 0-0 recovering 2 fumbles . . . . . . 0-0 0-0 recovering 3 fumbles .....0-0 0-0 losing 0 fumbles ......0-0-1 0-0 losing 1 fumble .....2-1 0-0 losing 2 fumbles .....0-0 0-0 losing 3 fumbles .....0-0

# TAKFAWAY SIIMMARY (A)

	<u> </u>	ATTAI OU	WINIAIII (O)
9/10		Seattle:	K.Clark (fumble recovery).
9/16		Minnesota:	H.Clinton-Dix (interception).
9/23	at	Washington:	H.Clinton-Dix (interception).
9/30		Buffalo:	J.Alexander (interception), H.Clinton-Dix (interception), K.Clark (fumble recovery).
10/7	at	Detroit:	
10/15		San Francisco:	
10/28	at	L.A. Rams:	
11/4	at	New England:	
11/11		Miami:	
11/15	at	Seattle:	
11/25	at	Minnesota:	
12/2		Arizona:	
12/9		Atlanta:	
12/16	at	Chicago:	
12/23	at	N.Y. Jets:	
12/30		Detroit:	

SEASON TOTALS: H.Clinton-Dix 3 (three interceptions), K.Clark 2 (two fumble recoveries), J.Alexander 1 (interception).

Note: Only fumbles lost are credited. Fumbles in which the team maintained possession are not included.

# TAKEAWAY POINTS

Packers Regular Season (9)

<b>Date</b>	Opp.	Turnover	Result	<b>Points</b>
9/16	vs. Min	Interception	FG	3
9/30	vs. Buf	Interception	FG	3
9/30	vs. Buf	Fumble	FG	3

Opponent Regular Season (10)

Date	Opp.	Turnover	Result	<b>Points</b>
9/9	vs. Chi	Interception	TD	7
9/23	at Was	Fumble	FG	3

# **GIVEAWAY SUMMARY (51**

		<del></del>	
9/10		Seattle:	D.Kizer (fumble), D.Kizer (interception).
9/16		Minnesota:	None
9/23	at	Washington:	R.Cobb (fumble).
9/30		Buffalo:	A.Rodgers (interception), A.Rodgers (fumble).
10/7	at	Detroit:	
10/15		San Francisco:	
10/28	at	L.A. Rams:	
11/4	at	New England:	
11/11		Miami:	
11/15	at	Seattle:	
11/25	at	Minnesota:	
12/2		Arizona:	
12/9		Atlanta:	
12/16	at	Chicago:	
12/23	at	N.Y. Jets:	
12/30		Detroit:	

SEASON TOTALS: D.Kizer 2 (fumble, interception), A.Rodgers 2 (interception, fumble), R.Cobb 1 (fumble).

Note: Only fumbles lost are credited. Fumbles in which the team maintained possession are not included.

# **REGULAR-SEASON PLAYER PARTICIPATION**

NEL WEEK								_	- 10		- 10	- 10			- 10		2 7 1 1
NFL WEEK	1	2 MIN	3 at WAS	4 BUF	5 at DET	6	8	9	10	11	12 at MIN	13 ADI	14	15 at CHI	16 at NYJ	17 <u>DET</u>	— Season Totals — GP GS DNP INA
<u>Player</u> Adams, Davante	CHI WR	MIN WR	WR	WR	al DEI	SF	at LAR	at NE	MIA	at SEA	at wiin	<u>ARI</u>	ATL	at CHI	alivij	DEI	4 4 0 0
Adams, Montravius	SUB	SUB	SUB	SUB													4 0 0 0
Alexander, Jaire	SUB	SUB	SUB	CB													4 2 0 0
Allison, Geronimo	3WR	3WR	3WR	WR													4 4 0 0
Bakhtiari, David	LT	LT	LT	LT													4 4 0 0
Bell, Byron	SUB	SUB	SUB	RG													4 1 0 0
Bouagnon, Joel	PS	PS	PS	PS													0 0 0 0
Boyle, Tim	INA	DNP	INA	INA													0 0 1 3
Bradley, Hunter	SUB	SUB	SUB	SUB													4 0 0 0
Breeland, Bashaud	-	-	-	INA													0 0 0 1
Brice, Kentrell	S	S	S	S													4 4 0 0
Brown, Tony	PS	PS	PS	SUB													1 0 0 0
Bulaga, Bryan	RT	RT	RT	RT													4 4 0 0
Burks, Oren	INA -	INA	SUB	SUB													2 0 0 2 0 0 1
Burton, Deante Clark, Kenny	NT	INA <b>NT</b>	NT	NT													$ \begin{array}{cccccccccccccccccccccccccccccccccccc$
Clinton-Dix, Ha Ha	S	S	S	S													4 4 0 0
Cobb, Randall	WR	WR	WR	INA													3 3 0 1
Coyle, Anthony	-		-	PS													0 0 0 0
Crawford, James	SUB	SUB	SUB	SUB													4 0 0 0
Crosby, Mason	SUB	SUB	SUB	SUB													4 0 0 0
Daniels, Mike	SUB	DE	DE	DE													4 3 0 0
Davis, Austin	PS	PS	PS	-													0 0 0 0
Davis, Trevor	INA	IR	IR	IR													0 0 0 1
Donnerson, Kendall	PS	PS	PS	PS													0 0 0 0
Evans, Marwin	PS	-	-	-													0 0 0 0
Fackrell, Kyler	SUB	SUB	SUB	SUB													4 0 0 0
Gilbert, Reggie	SUB	SUB	SUB	SUB													4 0 0 0
Graham, Jimmy	TE	TE	TE	TE													4 4 0 0
Greene, Raven	INA	INA	SUB	SUB													2 0 0 2
House, Davon Jackson, Darius	SUB SUB	SUB SUB	SUB INA	IR INA													$\begin{array}{cccccccccccccccccccccccccccccccccccc$
Jackson, Josh	3CB	SUB	SUB	3CB													4 2 0 0
Jones, Aaron	SUS	SUS	SUB	SUB													2 0 0 0
Jones, Josh	INA	INA	INA	SUB													1 0 0 3
Kendricks, Lance	SUB	SUB	SUB	SUB													4 0 0 0
Kerridge, Joe	PS	PS	PS	PS													0 0 0 0
King, Kevin	СВ	СВ	INA	INA													2 2 0 2
Kizer, DeShone	SUB	DNP	DNP	DNP													1 0 3 0
Kumerow, Jake	IR	IR	IR	IR													0 0 0 0
Lancaster, Tyler	PS	PS	PS	PS													0 0 0 0
Lewis, Marcedes	SUB	SUB	SUB	SUB													4 0 0 0
Light, Alex	INA	INA	INA	INA													0 0 0 3
Linsley, Corey	C	C	C	C													$\begin{array}{cccccccccccccccccccccccccccccccccccc$
Looney, James Lowry, Dean	PS SUB	PS SUB	PS SUB	PS <b>DE</b>													$ \begin{array}{cccccccccccccccccccccccccccccccccccc$
Martinez, Blake	ILB	ILB	ILB	ILB													4 4 0 0
Martini, Greer	PS	PS	PS	PS													0 0 0 0
Matthews, Clay	OLB	OLB	OLB	OLB													4 4 0 0
Mays, Devante	IR	IR	IR	IR													0 0 0 0
McCray, Justin	RG	RG	RG	INA													3 3 0 1
Montgomery, Ty	SUB	SUB	SUB	SUB													4 0 0 0
Moore, J'Mon	INA	INA	INA	SUB													1 0 0 3
Morrison, Antonio	SUB	ILB	ILB	SUB													4 2 0 0
Murphy, Kyle	IR	IR	IR PO	IR													0 0 0 0
Pankey, Adam	PS	PS	PS	PS													0 0 0 0
Patrick, Lucas	DNP	SUB	SUB	SUB													3 0 1 0
Perry, Nick	OLB	OLB	OLB	OLB													4 4 0 0
Redmond, Will Rodgers, Aaron	QB	PS <b>QB</b>	PS <b>QB</b>	PS <b>QB</b>													$\begin{array}{cccccccccccccccccccccccccccccccccccc$
Rollins, Quinten	IR	IR	IR	IR													0 0 0 0
Ryan, Jake	IR	IR	IR	IR													0 0 0 0
Scott, JK	SUB	SUB	SUB	SUB													4 0 0 0
Simon, Deon	-	-	-	PS													0 0 0 0
Spriggs, Jason	SUB	SUB	SUB	SUB													4 0 0 0
St. Brown, Equanimeous		INA	INA	DNP													1 0 1 2
Taylor, Lane	LG	LG	LG	LG													4 4 0 0
Tonyan, Robert	SUB	SUB	SUB	SUB													4 0 0 0
Toomer, Korey	SUB	SUB	SUB	SUB													4 0 0 0
Valdes-Scantling, Marquez		SUB	SUB	3WR													4 1 0 0
Whitehead, Jermaine		SUB	SUB	SUB													4 1 0 0
Williams James		DE	DE	IR BB													3 3 0 0
Williams, Jamaal Williams, Tramon	RB CB	RB CB	RB CB	RB CB													$\begin{array}{cccccccccccccccccccccccccccccccccccc$
vviiiaiiia, IIdiiiUII	CB	CB	CD	CB	I				1				l				4 4 0 0

STARTERS IN BOLD AT POSITION; DNP — Did not play; INA — Inactive; IR — Injured reserve; PS — Practice squad; PUP — Reserve/Physically Unable to Perform; SUB — Substitute; SUS — Reserve/Suspended; 3CB — Started as third cornerback; 3WR — Started as third wide receiver, 3S — Started as third safety.

# SEASON HIGHS/W-L BREAKDOWN

## **INDIVIDUAL**

Longest Scoring Run — 3, A.Jones, Sept. 30 vs. Buffalo Longest Non-Scoring Run — 30, A.Jones, Sept. 30 vs. Buffalo

Longest Scoring Pass — 75, A.Rodgers to R.Cobb, Sept. 9 vs. Chicago Longest Non-Scoring Pass — 51, A.Rodgers to D.Adams, Sept. 9 vs. Chicago

Longest Kickoff Return — 25, T.Montgomery, twice, most recently Sept. 23 at Washington Longest Punt Return — 17, R.Cobb, Sept. 9 vs. Chicago Longest Interception Return — 27, J.Alexander, Sept. 30 vs. Buffalo Longest Fumble Return — 0, K.Clark, twice, most recently Sept. 30 vs. Buffalo

Longest Punt — 63, J.Scott, Sept. 16 vs. Minnesota

Longest Field Goal — 52, M.Crosby, twice, Sept. 30 vs. Buffalo Most Field Goals Attempted — 6, M.Crosby, Sept. 16 vs. Minnesota Most Field Goals Made — 5, M.Crosby, Sept. 16 vs. Minnesota

Most Touchdowns — 1, nine times, most recently Sept. 30 vs. Buffalo Most Rushing Attempts — 16, J.Williams, Sept. 16 vs. Minnesota Most Rushing Yards — 65, A.Jones, Sept. 30 vs. Buffalo

Most Passing Attempts — 44, A.Rodgers, Sept. 23 at Washington Most Completions — 30, A.Rodgers, Sept. 16 vs. Minnesota Most Passing Yards — 298, A.Rodgers, Sept. 30 vs. Buffalo Most Touchdown Passes — 3, A.Rodgers, Sept. 9 vs. Chicago

Most Receptions — 9, R.Cobb, Sept. 9 vs. Chicago Most Receiving Yards — 142, R.Cobb, Sept. 9 vs. Chicago

Most Total Yards from Scrimmage — 142, R.Cobb, Sept. 9 vs. Chicago

Most Defensive Interceptions — 1, three times, most recently Sept. 30 vs. Buffalo Most Tackles — 12, K.Brice, Sept. 9 vs. Chicago Most Solo Tackles — 9, twice, most recently Sept. 30 vs. Buffalo Most Sacks — 3.0, K.Fackrell, Sept. 30 vs. Buffalo Most Passes Defensed — 2, three times, most recently Sept. 30 vs. Buffalo

## **TEAM**

Offensive Most...

First Downs — 24, Sept. 16 vs. Minnesota
Rushing Attempts — 32, Sept. 30 vs. Buffalo
Rushing Yards — 141, Sept. 30 vs. Buffalo
Pass Attempts — 45, Sept. 23 at Washington
Completions — 30, Sept. 16 vs. Minnesota
TDs Thrown — 3, Sept. 9 vs. Chicago
Ints. Thrown — 1, twice, most recently Sept. 30 vs. Buffalo
Net Passing Yards — 301, Sept. 9 vs. Chicago
Offensive Plays — 74, Sept. 30 vs. Buffalo
Total Offense — 423, Sept. 30 vs. Buffalo
Time of Possession — 38:08, Sept. 16 vs. Minnesota
Turnovers — 2, twice, most recently Sept. 30 vs. Buffalo
Fumbles — 3, Sept. 30 vs. Buffalo
Fumbles — 3, Sept. 30 vs. Buffalo
Fumbles Lost — 1, three times, most recently Sept. 30 vs. Buffalo

Longest Scoring Drives

Plays — 15, Sept. 23 at Washington Yards — 83, Sept. 30 vs. Buffalo Time — 7:02, Sept. 23 at Washington Shortest Scoring Drives Plays — 3, Sept. 9 vs. Chicago Yards — -12, Sept. 23 at Washington Time — 0:19, Sept. 16 vs. Minnesota

Defensive Fewest...

First Downs Allowed — 11, Sept. 30 vs. Buffalo Rushing Att. Allowed — 16, Sept. 30 vs. Buffalo Rushing Yards Allowed — 58, Sept. 30 vs. Buffalo Pass Att. Allowed — 20, Sept. 23 at Washington Pass Comp. Allowed — 12, Sept. 23 at Washington Net Passing Yards Allowed — 151, Sept. 30 vs. Buffalo Total Plays Allowed — 55, Sept. 23 at Washington Total Yards Allowed — 145, Sept. 30 vs. Buffalo

Defensive Most...

Takeaways — 3, Sept. 30 vs. Buffalo
Interceptions — 2, Sept. 30 vs. Buffalo
Fumbles Forced — 2, Sept. 9 vs. Chicago
Fumbles Recovered — 1, twice, most recently Sept. 30 vs. Buffalo
Passes Defensed — 7, Sept. 30 vs. Buffalo
Sacks — 7, Sept. 30 vs. Buffalo

	0010			0047				10		1000		
		regular se			regular se			16 regular sea			resent	0
Overall	<u>Home</u> 2-0-1	<u>Road</u> 0-1	<u>Overall</u> : 2-1-1	<u>Home</u> 4-4	<u>Road</u> 3-5	Overall 7-9	: Hon	ne Road -2 4-4	Overall 10-6	Home: 158-51-2	Road 105-104	Overall 263-155-2
On Grass	2-0-1	0-1	2-1-1 :	4-4 4-4	3-3 2-2	7-9 6-6		-2 4-4 -2 3-2	9-4	: 158-51-2	60-42	218-93-2
On Artificial Surfaces	0-0	0-1	0-0	0-0	1-3	1-3		-2 3-2 -0 1-2	1-2	: 0-0	45-64	45-64
In Open-Air Stadiums	2-0-1	0-0 0-1	2-1-1	0-0 4-4	2-3	1-3 6-7		-0 1-2 -2 3-2	9-4	: 158-51-2	68-65	226-116-2
In Indoor Stadiums	0-0	0-1	0-0	0-0	2-3 1-2	1-2		-2 3-2 -0 1-2	1-2	0-0	37-39	37-39
vs. Division Opponents	1-0-1	0-0	1-0-1	1-2	1-2	2-4		-0 1-2 -0 2-1	5-1	: 69-19-2	49-39	118-58-2
vs. NFC	1-0-1	0-0 0-1	1-1-1	3-3	2-4	2-4 5-7		-0 2-1 -1 3-3	8-4	121-35-2	49-39 80-77	201-112-2
vs. AFC	1-0-1	0-1	1-0	ა-ა 1-1	2-4 1-1	1-2		-1 3-3 -1 1-1	0-4 2-2	37-16	25-27	62-44
When scoring first	1-0-1	0-0	1-0-1	1-1	2-1	3-2	-	-1 1-1 -0 4-1	10-1	: 112-20-2	65-37	177-57-2
•	1-0-1	0-0 0-1	1-0-1	3-3	2-1 1-4	3-2 4-7	-	-0 4-1	0-5	45-31		85-98
When Opponent scored first	0-0-1	0-1 0-0	0-0-1	3-3 2-0	1-4 1-0	4-7 3-0	•	-2 U-3 -0 O-0	0-0	: 45-31 : 7-3-2	40-67 2-5	9-8-2
In overtime	1-0	0-0	1-0 :	2-0 1-1	0-1	1-2	•	-0 0-0 -0 1-1	6-1	· 7-3-2 · 96-15-1	2-5 54-25	150-40-1
When leading after first quarter							•					
When leading at halftime	1-0-1	0-0	1-0-1	2-1 3-0	1-1	3-2	•	-0 2-1	8-1	:124-10-2	80-28	204-38-2
When leading after third quarter	1-0-1	0-0	1-0-1		1-0	4-0	<u> </u>	0 4-0	9-0	: 130-5-2	93-22	223-27-2
When trailing after first quarter	1-0	0-1	1-1	1-2	1-0	2-2		-2 0-3	0-5	28-26	19-48	47-74
When trailing at halftime	1-0	0-1	1-1	2-3	2-3	3-6		-2 1-3	1-5	25-35-1	21-65	46-100-1
When trailing after third quarter	1-0	0-1	1-1 :	1-4	2-4	3-8		-2 0-4	0-6	: 18-43-1	9-80	27-123-1
When tied at halftime	0-0	0-0	0-0	0-0	0-1	0-1		0 1-0	1-0	9-6	4-10	13-16
On Thursday	0-0	0-0	0-0	1-0	0-0	1-0		-0 0-0	1-0	6-1	5-7	11-8
On Friday	0-0	0-0	0-0	0-0	0-0	0-0		-0 0-0	0-0	0-0	1-0	1-0
On Saturday	0-0	0-0	0-0	0-1	0-0	0-1	•	-0 0-0	1-0	2-1	2-0	4-1
On Sunday/Early Games	1-0-1	0-1	1-1-1	1-2	2-3	3-5	•	-0 2-1	4-1	94-27-2	49-51	143-78-2
On Sunday/Late Afternoon Games	0-0	0-0	0-0	2-0	1-0	3-0	•	-2 0-1	1-3	30-13	24-22	54-35
On Sunday/Night Games	1-0	0-0	1-0	0-0	0-2	0-2	•	-0 1-2	2-2	: 14-3	11-9	25-12
On Monday	0-0	0-0	0-0	0-1	0-0	0-1	•	-0 1-0	1-0	: 12-7	12-13	24-20
When Packers had 100-yard rusher	0-0	0-0	0-0 :	1-1	1-0	2-1		-0 1-0	2-0	40-11-1	31-9	71-20-1
When Packers had 100-yard receiver	1-0	0-0	1-0	1-1	0-0	1-1		-0 2-2	8-2	77-17	45-34	122-51
When Packers had 300-yard passer	0-0	0-0	0-0	2-0	0-1	2-1	-	-0 2-2	4-2	40-13	33-23	73-36
When Opponent had 100-yard rusher	0-0	0-1	0-1 :	1-1	2-0	3-1		-1 0-2	0-3	26-22-1	22-31	48-53-1
When Opponent had 100-yard receiver	0-0-1	0-0	0-0-1 :	1-2	0-4	1-5		-0 1-3	3-3	49-18-2	29-41	78-59-2
When Opponent had 300-yard passer	0-0-1	0-0	0-0-1	0-2	0-2	0-4	: 2	-0 3-1	5-1	25-9-2	18-22	43-31-2
			:				•			•		

# TRANSACTIONS BY DATE

8/29

9/1

1/2	Signed WR Jake Kumerow, WR Colby
	Pearson, TE Robert Tonyan, LS Zach
	Triner and WR DeAngelo Yancev.
1/3	Signed G Kofi Amichia.
1/4	Signed LB Ahmad Thomas.
1/10	Signed RB Joel Bouagnon.
3/13	Released WR Jordy Nelson.
3/15	Signed DL Muhammad Wilkerson
0, 10	and CB Herb Waters: Traded CB
	Damarious Randall a 2018 fourth-
	round pick (No. 114 overall) and a
	2018 fifth-round pick (No. 150 over-
	all) to the Cleveland Browns for QB
	DeShone Kizer, a fourth-round pick
	(No. 101 overall) and a fifth-round
	pick (No. 138 overall).
3/16	Signed TE Jimmy Graham.
3/23	Signed CB Tramon Williams.
3/23 4/13	Signed CB Transon Williams. Signed CB Davon House; Released LB
4/13	David Talley.
4/30	Released QB Joe Callahan.
5/4	Signed T/G Jacob Alsadek, LB Parris
3/4	Bennett, QB Tim Boyle, LS Hunter
	Bradley, C Austin Davis, S Raven
	Greene, LB Naashon Hughes, LB C.J.
	Johnson, DL Tyler Lancaster, T/G
	Alex Light, T Kyle Meadows, DL Filipo
	Mokofisi, LB Marcus Porter, TE Kevin
	Rader, P JK Scott and DL Conor
	Sheehy; Released P Justin Vogel.
5/7	Signed LB Kendall Donnerson, DL
	James Looney, G Cole Madison, LB
	Greer Martini, WR J'Mon Moore,
	TE Ryan Smith, WR Equanimeous
	St. Brown and WR Marquez Valdes-
	Scantling.

Signed CB Jaire Alexander.
Signed LB Oren Burks and CB Josh
Jackson.
Placed DL Filipo Mokofisi on the
reserve/retired list.
Signed TE Marcedes Lewis.
Signed T/G Byron Bell; Released T/G Jacob Alsadek.
Released WR Colby Pearson.
Signed DL Joey Mbu.
Claimed G Ethan Cooper off waivers
from the N.Y. Giants; Released T Kyle Meadows
Placed LB Parris Bennett on the
reserve/retired list.
Signed WRs Adonis Jennings and Kyle
Lewis; Placed WR Michael Clark and
G Cole Madison on the reserve/did
not report list.
Claimed LB James Hearns off waivers
from the Dallas Cowboys.
Signed RB Akeem Judd; Placed LBs
Jake Ryan and C.J. Johnson on
injured reserve; Released G Ethan Cooper.
Placed WR Michael Clark on the
reserved/retired list
Signed LB James Crawford.
oignou Eb ournos olawiola.

Signed RB LeShun Daniels; Placed RB

Akeem Judd on the reserve/retired

Signed RB Bronson Hill.

Traded CB Lenzy Pipkins to the Indianapolis Colts for LB Antonio

5/15

5/17

5/21

5/25

5/30

6/6

6/11

7/13

7/24

7/25

8/4

8/6

8/7

8/8

8/18

8/19 8/26 list

Morrison.

Signed QB Aaron Rodgers to a contract extension; Traded QB Brett Hundley to the Seattle Seahawks for an undisclosed draft choice. Released G Kofi Amichia, LB Vince Biegel, RB Joel Bouagnon, CB Donatello Brown, TE Emanuel Byrd, RB LeShun Daniels, C Austin Davis, C Dillon Day, LB Kendall Donnerson, S Marwin Evans, CB Demetri Goodson, CB Josh Hawkins, LB James Hearns, RB Bronson Hill, LB Naashon Hughes, WR Adonis Jennings, FB Joe Kerridge, DL Tyler Lancaster, WR Kyle Lewis, DL James Looney, LB Greer Martini, DL Joey Mbu, LB Chris Odom, G/T Adam Pankey, LB Marcus Porter, TE Kevin Rader, FB Aaron Ripkowski, DL Conor Sheehy, TE Ryan Smith, LB Ahmad Thomas, LS Zach Triner and WR DeAngelo Yancey; Placed RB Devante Mays, T Kyle Murphy and CB Quinten Rollins on injured reserve; Placed RB Aaron Jones on the reserve/suspended list Signed RB Joel Bouagnon, C Austin Davis, LB Kendall Donnerson, FB Joe Kerridge, DL Tyler Lancaster,

DL James Looney, LB Greer Martini

and G/T Adam Pankey to the practice

squad.

9/3

9/11

9/19

9/26

9/29

Signed LB Korey Toomer; Placed WR Jake Kumerow on injured reserve; Signed CB Tony Brown and S Marwin Evans to the practice squad; Signed RB Darius Jackson off of the Dallas Cowboys' practice squad; Released CB Herb Waters. Claimed CB Deante Burton off waivers from the Atlanta Falcons; Placed WR Trevor Davis on injured reserve; Signed CB Will Redmond to the practice squad; Released S Marwin Evans from the practice squad. Released CB Deante Burton; Activated RB Aaron Jones from exempt status. Signed G Anthony Coyle to the practice squad; Released C Austin Davis from the practice squad. Signed CB Bashaud Breeland; Placed CB Davon House on injured reserve. Signed CB Tony Brown to the active roster; Signed DL Deon Simon to the practice squad; Placed DL Muhammad Wilkerson on injured reserve

# TRANSACTIONS BY PLAYER

9/2

Alexander, Jaire - CB 5/7/18 Signed
5/7/18 Signed Alsadek, Jacob - T/G
5/4/18 Signed
5/30/18 Released
Amichia, Kofi - G
1/3/18 Signed 9/1/18 Released
Rell Ryron - T/G
5/25/18 Signed  Bennett, Parris - LB
5/4/18 Signed
7/24/18 Placed on reserve/retired list
Bouagnon, Joel - RB
1/10/18 Signed 9/1/18 Released
9/2/18 Signed to practice squad
Boyle, Tim - OB
5/4/18 Signed Bradley, Hunter - LS
5/4/18 Signed
Breeland, Bashaud - CB
9/26/18 Signed
Brown, Donatello - CB 9/1/18 Released
Brown. Tony - CB
Brown, Tony - CB 9/3/18 Signed to the practice squad
9/29/18 Signed to the active roster
Burks, Oren - LB 5/17/18 Signed
Burton, Deante - CB
9/11/18 Signed
9/19/18 Released Byrd, Emanuel - TE
9/1/18 Released
Callahan, Joe - QB 4/30/18 Released
4/30/18 Released
Cooper, Ethan - G 7/13/18 Signed
8/6/18 Released
Coyle, Anthony - G 9/25/18 Signed to the practice squad
9/25/18 Signed to the practice squad  Clark, Michael - WR
7/25/18 Placed on reserve/did not report list
8/7/18 Placed on reserve/retired list
Davis, Austin - C 5/4/18 Signed
9/1/18 Released
9/2/18 Signed to practice squad
9/25/18 Released Davis, Trevor - WR
9/11/18 Placed on injured reserve
Daniels, LeShun - RB 8/18/18 Signed
8/18/18 Signed
9/1/18 Released Day, Dillon - C
9/1/18 Released
Donnerson, Kendall - LB 5/7/18 Signed
5///18 Signed
9/1/18 Released 9/2/18 Signed to practice squad
Evans, Marwin - S
9/1/18 Released
9/3/18 Signed to practice squad 9/11/18 Released
Goodson Demetri - CR

Goodson, Demetri - CB 9/1/18 Released Graham, Jimmy - TE
3/16/18 Signed
Greene, Raver
5/4/18 Signed
Hawkins, Josh - CB
9/1/18 Released
Hearns, James - LB
8/4/18 Signed
9/1/18 Released
Hill, Bronson - RB
8/19/18 Signed
9/1/18 Released
Hill, Bronson - RB
9/1/18 Signed
9/1/18 Signed
9/26/18 Placed on injured reserve
Hughes, Naashon - LB
5/4/18 Signed
9/1/18 Released
Hundley, Brett - OB
8/29/18 Traded to SEA
Jackson, Josh - CB
5/17/18 Signed
Jennings, Adonis - WR
7/25/18 Signed
Johnson, C. J. - LB
5/4/18 Signed
Johnson, C. J. - LB
5/4/18 Signed
8/6/18 Placed on injured reserve
Jones, Aaron - RB
9/1/18 Placed on reserve/suspended list
9/19/18 Activated from exempt status
Judd, Akeem - RB
9/1/18 Released
8/18/18 Placed on reserve/retired list
Kerridge, Joe - FB
9/1/18 Released
9/2/18 Signed
1/2/18 Signed
8/18/18 Placed on injured reserve
Lancaster, Tyler - DL
5/4/18 Signed
9/3/18 Placed on injured reserve
Lancaster, Tyler - DL
5/4/18 Signed
9/1/18 Released
9/2/18 Signed
9/1/18 Released
9/1/18 Signed
1/1/18 Released
9/1/18 Signed
1/1/18 Released
9/1/18 Signed
1/1/18 Released
9/1/18 Released
9/1/18 Signed
1/1/18 Released
9/1/18 Released
1/1/18 Signed
1/1/18 Signed
1/1/18 Released
1/1/18 Signed
1/1/18 Released
1/1/18 Released
1/1/18 Signed
1/1/18 Signed
1/1/18 Released

Mbu, Joey - DL
6/11/18 Signed
9/1/18 Released

Meadows, Kyle - T
5/4/18 Signed
5/4/18 Signed
Mokofist, Filipo - DL
5/4/18 Signed
5/21/18 Placed on reserve/retired list
Moore, J'Mon - WR
5/7/18 Signed
Morrison, Antonio - LB
8/96/18 Acquired via trade with IND Norrison, Antonio - LS
8/26/18 Acquired via trade with IND
Murphy, Kyle - T
9/1/18 Placed on injured reserve
Nelson, Jordy - WR
3/13/18 Released
Odom, Chris - LB
9/1/18 Released Odom. Chris - LB
9/1/18 Released
Pankey, Adam - G/T
9/1/18 Released
9/2/18 Signed to practice squad
Pearson, Colby - WR
1/2/18 Signed
6/6/18 Released
Pipkins, Lenzy - CB
8/26/18 Traded to IND
Porter, Marcus - LB
5/4/18 Signed
9/1/18 Released
Randall, Damarious - CB 9/1/18 Released
Randall, Damarious - CB
3/15/18 Traded to CLE
Rader, Kevin - TE
5/4/18 Signed
9/1/18 Released
Redmond, Will - CB
9/1/18 Released
Ripkowski, Aaron - FB
9/1/18 Released
Rodgers, Aaron - QB
8/29/18 Signed contract extension
Rollins, Quinten - CB
9/1/18 Placed on injured reserve
Ryan, Jake - LB
8/6/18 Placed on injured reserve Ryan, Jake - LB
8/6/18 Placed on injured reserve
8/6/18 Placed on injured reserve
8/6/18 Signed
Sheehy, Conor - DL
5/4/18 Signed
9/1/18 Released
8/6/6/8 Signed to the practice squad
8/6/18 Signed to the practice squad
8/6/18 Signed 1/2/18 Signed 9/1/18 Released Valdes-Scantling, Marquez - WR 5/7/18 Signed

d list
IND
e
d
d

Vogel, Justin - P
5/4/18 Released
Waters, Herb - CB
3/15/18 Signed
9/3/18 Released
Wilkerson, Nuhammad - DL
3/15/18 Signed
9/29/18 Placed on injured reserve
Williams, Tramon - CB
3/23/18 Signed
Yancey, DeAngelo - WR
9/1/18 Released

# THE LAST TIME

Regular-Season Games Only

**RUSHING** 

200 Yards Rushing, Individual

BY PACKERS — Ahman Green, Dec. 28, 2003, vs. Denver (218 yards) BY OPPONENT — Adrian Peterson, Dec. 2, 2012, vs. Minnesota (210 yards)

100 Yards Rushing, Individual
BY PACKERS — Jamaal Williams, Dec. 3, 2017, vs. Tampa Bay (113 yards)
BY OPPONENT — Adrian Peterson, Sept. 23, 2018, at Washington (120 yards)

100 Yards Rushing, Individual, One Half
BY PACKERS — Ty Montgomery, Dec. 18, 2016, at Chicago (123 yards in first

BY OPPONENT — Robert Kelley, Nov. 20, 2016, at Washington (102 yards in second half)

100 Yards Rushing and Receiving, Individual
BY PACKERS — Never
BY OPPONENT — Darrin Nelson, Nov. 13, 1983, at Minnesota (119 yards rushing, 137 receiving)

Two 100-Yard Rushers
BY PACKERS — Ryan Grant (106 yards) and DeShawn Wynn (106 yards), Dec. 28, 2008, vs. Detroit

BY OPPONENT — Tony Dorsett (149 yards) and Robert Newhouse (101 yards), Nov. 12, 1978, vs. Ďallas at Milw.

Two 100-Yard Rushers and Two 100-Yard Receivers
BY PACKERS — Ryan Grant (106 yards) and DeShawn Wynn (106), Dec. 28, 2008, vs. Detroit, Donald Driver (111 yards) and Greg Jennings (101 yards), Dec. 28, 2008, vs. Detroit\* BY OPPONENT — Never

\*First time in NFL history

Four Touchdowns Rushing, Individual
BY PACKERS — Dorsey Levens, Jan. 2, 2000, vs. Arizona (8, 1, 5, 1 yards)
BY OPPONENT — DeAngelo Williams, Nov. 30, 2008, vs. Carolina (1, 1, 1, 1 yards)

Three Touchdowns Rushing, Individual
BY PACKERS — Ahman Green, Oct. 20, 2002, vs. Washington (24, 2, 8 yards)
BY OPPONENT — Robert Kelley, Nov. 20, 2016, at Washington (10, 1, 4 yards)

Two Touchdowns Rushing, Individual
BY PACKERS — Ty Montgomery, Dec. 18, 2016, at Chicago (4, 3 yards)
BY OPPONENT — Adrian Peterson, Sept. 23, 2017, at Washington (2, 2 yards)

PASSING

400 Yards Passing, Individual
BY PACKERS — Aaron Rodgers, Oct. 26, 2014, at New Orleans (418 yards)
BY OPPONENT — Kirk Cousins, Sept. 16, 2018, vs. Minnesota (425 yards)

300 Yards Passing, Individual
BY PACKERS — Aaron Rodgers, Sept. 24, 2017, vs. Cincinnati (313 yards)
BY OPPONENT — Kirk Cousins, Sept. 16, 2018, vs. Minnesota (425 yards)

Six Touchdown Passes, Individual

BY PACKERS — Aaron Rodgers, Nov. 9, 2014, vs. Chicago (1, 4, 73, 40, 56, 18

yards)
BY OPPONENT — Tommy Kramer, Sept. 28, 1986, at Minnesota (23, 13, 36, 2, 17, 7 yards)

Five Touchdown Passes, Individual

BY PACKERS — Aaron Rodgers, Sept. 28, 2015, vs. Kansas City (8, 3, 27, 4, 4,

BY OPPONENT — Matthew Stafford, Jan. 1, 2012, vs. Detroit (8, 13, 2, 5, 12 vards)

Four Touchdown Passes, Individual

BY PACKERS — Aaron Rodgers, Sept. 28, 2017, vs. Chicago (5, 2, 4, 8 yards) BY OPPONENT — Kirk Cousins, Sept. 16, 2018, vs. Minnesota (14, 3, 75, 22 vards)

Three Touchdown Passes, Individual
BY PACKERS — Aaron Rodgers, Sept. 9, 2018, vs. Chicago (39, 12, 75 yards)
BY OPPONENT — Kirk Cousins, Sept. 16, 2018, vs. Minnesota (14, 3, 75, 22 yards)

Six Interceptions Thrown, Individual
BY PACKERS — Tom O'Malley, Sept. 17, 1950, vs. Detroit
BY OPPONENT — Don Horn, Sept. 26, 1971, vs. Denver at Milw.

Five Interceptions Thrown, Individual
BY PACKERS — Brett Favre, Oct. 30, 2005, at Cincinnati
BY OPPONENT — Russell Wilson, Dec. 11, 2016, vs. Seattle

Four Interceptions Thrown, Individual
BY PACKERS — Brett Favre, Dec. 25, 2005, vs. Chicago
BY OPPONENT — Russell Wilson, Dec. 11, 2016, vs. Seattle

RECEIVING

10 or More Receptions, Individual
BY PACKERS — Davante Adams, Dec. 10, 2017, at Cleveland (10 receptions)
BY OPPONENT — Adam Thielen, Sept. 16, 2018, vs. Minnesota (12 receptions)

**200 Yards Receiving, Individual**BY PACKERS — Jordy Nelson, Sept. 14, 2014, vs. N.Y. Jets (209 yards)
BY OPPONENT — Adam Thielen, Dec. 24, 2016, vs. Minnesota (202 yards)

100 Yards Receiving, Individual
BY PACKERS — Randall Cobb, Sept. 9, 2018, vs. Chicago (142 yards)
BY OPPONENT — Adam Thielen (131 yards) and Stefon Diggs (128 yards), Sept. 16, 2018, vs. Minnesota

100 Yards Receiving, One Half, Individual
BY PACKERS — Randall Cobb, Sept. 9, 2018, vs. Chicago (108 yards in second

BY OPPONENT — Stefon Diggs, Sept. 16, 2018, vs. Minnesota (104 yards in second half/OT)

Two 100-Yard Receivers
BY PACKERS — Davante Adams (156 yards) and Jordy Nelson (126 yards),

Nov. 13, 2016, at Tennessee
BY OPPONENT — Adam Thielen (131 yards) and Stefon Diggs (128 yards), Sept. 16, 2018, vs. Minnesota

Four Touchdown Receptions, Individual
BY PACKERS — Sterling Sharpe, Nov. 24, 1994, at Dallas (1, 36, 30, 5 yards)
BY OPPONENT — Never

Three Touchdown Receptions, Individual
BY PACKERS — Randall Cobb, Sept. 28, 2015, vs. Kansas City (3, 4, 4 yards)
BY OPPONENT — Vincent Jackson, Nov. 6, 2011, at San Diego (23, 5, 29 yards)

Two Touchdown Receptions, Individual
BY PACKERS — Davante Adams, Dec. 10, 2017, at Cleveland (1, 25 yards)
BY OPPONENT — Stefon Diggs, Sept. 16, 2018, vs. Minnesota (3, 75 yards)

INTERCEPTIONS

Four Interceptions, Individual

BY PACKERS — Willie Buchanon, Sept. 24, 1978, at San Diego BY OPPONENT — Never

Three Interceptions, Individual

BY PACKERS — Tom Flynn, Oct. 28, 1984, vs. Detroit BY OPPONENT — Vencie Glenn, Dec. 27, 1992, at Minnesota

Two Interceptions, Individual
BY PACKERS — Ha Ha Clinton-Dix, Dec. 18, 2016, at Chicago
BY OPPONENT — Harrison Smith, Dec. 23, 2017, vs. Minnesota

Interception Returned for Touchdown

BY PACKERS — Damarious Randall, Oct. 8, 2017, at Dallas (21 yards) BY OPPONENT — Khalil Mack, Sept. 9, 2018, vs. Chicago (27 yards)

**TOUCHDOWNS** 

Five Touchdowns, Individual
BY PACKERS — Paul Hornung, Dec. 12, 1965, at Baltimore (2-, 9-, 3-yard runs; 50-, 65-yard receptions) BY OPPONENT — Never

Four Touchdowns, Individual BY PACKERS — Dorsey Levens, Jan. 2, 2000, vs. Arizona (8-, 1-, 5-, 1-yard runs)

BY OPPONENT — DeAngelo Williams, Nov. 30, 2008, vs. Carolina (1-, 1-, 1-, 1-yard runs)

Three Touchdowns, Individual
BY PACKERS — Randall Cobb, Sept. 28, 2015, vs. Kansas City (3-, 4-, 4-yard receptions)

BY OPPONENT — Robert Kelley, Nov. 20, 2016, at Washington (10-, 1-, 4-yard runs)

# THE LAST TIME

#### FIELD GOALS/PATs

Five Field Goals Made, Individual
BY PACKERS — Mason Crosby, Sept. 16, 2018, vs. Minnesota (37, 40, 31, 48, 36 yards)

BY OPPONENT — Dan Bailey, Dec. 15, 2013, at Dallas (47, 23, 43, 50, 50 yards)

Four Field Goals Made, Individual

BY PACKERS — Mason Crosby, Sept. 16, 2018, vs. Minnesota (37, 40, 31, 48, 36 yards)

BY OPPONENT — Dan Carpenter, Dec. 14, 2014, at Buffalo (27, 51, 35, 48 yards)

**60-Yard Field Goal**BY PACKERS — Never
BY OPPONENT — David Akers, Sept. 9, 2012, vs. San Francisco (63 yards)

<u>50-Yard Field Goal</u>
BY PACKERS — Mason Crosby, Sept. 30, 2018, vs. Buffalo (52, 52 yards)
BY OPPONENT — Chris Boswell, Nov. 26, 2017, at Pittsburgh (53 yards)

BY PACKERS — Datone Jones, Oct. 11, 2015, vs. St. Louis (50-yard Greg

Zuerlein attempt)
BY OPPONENT — A'Shawn Robinson, Nov. 6, 2017, vs. Detroit (38-yard Mason Crosby attempt)

Two-Point Conversion
BY PACKERS — Randall Cobb, Dec. 31, 2017, at Detroit (pass from Brett Hundley)
BY OPPONENT — Stefon Diggs, Sept. 16, 2018, vs. Minnesota (pass from Kirk Cousins)

**Point After Touchdown Missed** 

BY PACKERS — Mason Crosby, Sept. 30, 2018, vs. Buffalo (first attempt, hit right

BY OPPONENT — Chris Boswell, Nov. 26, 2017, at Pittsburgh (first attempt, wide left)

BY PACKERS — Kenny Clark, Oct. 22, 2017, vs. New Orleans (Wil Lutz, second attempt)

BY OPPONENT — Ra'Shede Hageman, Dec. 8, 2014, vs. Atlanta (Mason Crosby, fifth attempt)

**PUNTING** 

70-Yard Punt
BY PACKERS — Tim Masthay, Dec. 18, 2011, at Kansas City (71 yards)
BY OPPONENT — Jon Ryan, Sept. 24, 2012, at Seattle (73 yards)

**60-Yard Punt**BY PACKERS — JK Scott, Sept. 16, 2018, vs. Minnesota (63 yards)
BY OPPONENT — Pat O'Donnell, Sept. 9, 2018, vs. Chicago (63 yards)

BY PACKERS — Geronimo Allison, Sept. 16, 2018, vs. Chicago (Matt Wile, punter)

BY OPPONENT — Bryan Braman, Nov. 16, 2014, vs. Philadelphia (Tim Masthay, punter)

10 Punts, Individual
BY PACKERS — Jon Ryan, Nov. 19, 2006, vs. New England (10 punts; 459 yards)
BY OPPONENT — Chris Kluwe, Dec. 21, 2006, vs. Minnesota (10 punts; 434 yards)

BY PACKERS — Oct. 26, 2014, at New Orleans BY OPPONENT — Nov. 6, 2017, vs. Detroit

**OTHER SPECIAL TEAMS** 

Kickoff Returned for Touchdown
BY PACKERS — Randall Cobb, Sept. 8, 2011, vs. New Orleans (108 yards)
BY OPPONENT — Jordan Todman, Nov. 6, 2016, vs. Indianapolis (99 yards)

Punt Returned for Touchdown
BY PACKERS — Micah Hyde, Dec. 28, 2014, vs. Detroit (55 yards)
BY OPPONENT — Marcus Thigpen, Dec. 14, 2014, at Buffalo (75 yards)

Blocked (Opponent) Field Goal Returned for Touchdown
BY PACKERS — Willie Buchanon, Dec. 17, 1972, at New Orleans (57 yards)
BY OPPONENT — Shawn Springs, Nov. 1, 1999, vs. Seattle (61 yards)

BIOCKED Punt Returned for Touchdown
BY PACKERS — Josh Jackson, Sept. 16, 2018, vs. Minnesota (0 yards; Matt Wile, nunter)

BY OPPONENT — DeVier Posey, Oct. 14, 2012, at Houston (0 yards; Tim Masthay, punter)

Recovered Own Onside Kick Attempt
BY PACKERS — Jermaine Whitehead, Dec. 31, 2017, at Detroit (Mason Crosby, kicker)

BY OPPONENT — Jayron Kearse, Dec. 24, 2016, vs. Minnesota (Kai Forbath,

#### **OTHER DEFENSE**

Shutout Posted
BY PACKERS — Sept. 30, 2018, vs. Buffalo (22-0)
BY OPPONENT — Dec. 23, 2017, vs. Minnesota (16-0)

**Fumble Returned for Touchdown** 

BY PACKERS — Dean Lowry, Dec. 3, 2017, vs. Tampa Bay (62 yards) BY OPPONENT — Desmond Trufant, Sept. 17, 2017, at Atlanta (15 yards)

<u>Safety Scored</u>
BY PACKERS — Team, Dec. 28, 2014, vs. Detroit (Matthew Stafford penalized for intentional grounding in end zone)
BY OPPONENT — Malik Jackson, Nov. 1, 2015, at Denver (Richard Rodgers

tackled in end zone)

Five Sacks, Individual
BY PACKERS — Vonnie Holliday, Dec. 22, 2002, vs. Buffalo
BY OPPONENT — Antwan Odom, Sept. 20, 2009, vs. Cincinnati

Four Sacks, Individual
BY PACKERS — Kabeer Gbaja-Biamila, Jan. 2, 2005, at Chicago
BY OPPONENT — Chris Clemons, Sept. 24, 2012, at Seattle

Three Sacks, Individual

BY PACKERS — Kyler Fackrell, Sept. 30, 2018, vs. Buffalo BY OPPONENT — Ezekiel Ansah, Dec. 31, 2017, at Detroit

#### **MISCELLANEOUS**

No Penalties

BY PACKERS — Nov. 4, 2013, vs. Chicago BY OPPONENT — Dec. 14, 1997, at Carolina

Game Without Touchdown

BY PACKERS — Dec. 23, 2017, vs. Minnesota BY OPPONENT — Sept. 30, 2018, vs. Buffalo

<u>50 Points, Game</u>
BY PACKERS — 53, Nov. 16, 2014, vs. Philadelphia
BY OPPONENT — 51, Nov. 24, 2008, at New Orleans

40 Points, Game
BY PACKERS — 43, Dec. 8, 2014, vs. Atlanta
BY OPPONENT — 42, Nov. 20, 2016, at Washington

500 Yards Total Offense
BY PACKERS — 502, Dec. 8, 2014, vs. Atlanta
BY OPPONENT — 515, Nov. 20, 2016, at Washington

<u>Tie Game</u> Green Bay 29, Minnesota 29, Sept. 16, 2018

RUSHING J.Howard M.Trubisky T.Cohen Total

AVG 5.5 4.6 5.0 5.1

16 16 16

-0-0 T

RUSHING J.Williams A.Rodgers T.Montgomery Total

AVG 3.1 15.0 3.5 3.8

15 15 15

00000

PASSING M.Trubisky

35 ∏

YDS 171 SK/YD 4/16

٥IJ

οZ

PASSING A.Rodgers D.Kizer Total

ATT 30 7 37

ωοω | |

75t 29 75

IN RT 0 130.7 1 42.9 1 110.3

35 CMP 23

23

171

4/16

0

33

0

FREEN BAY, Wis. (AP) — Aaron Rodgers heard the applause after walking out of the stadium tunnel and back on to the field

The team doctor had checked out his left knee after the Green Bay Packers quarter back was carted off the field in the second quarter. Rodgers, it

seemed, had avoided a major injury. He was good to go. The adrenaline kicked in.

The hobbling two-time NFL MVP threw three touch down passes in the second half after returning from injury, and the Green Bay Packers overcame a 20-point deficit for a thrilling 24-23 win over the Chicago Bears on Sunday hight.

Rodgers connected with receiver Randall Cobb for a catch-and-run through the secondary for a 75-yard touch down and the go-a head score with

2:13 left in the game.

Nick Perry sacked the Bears' Mitchell Trubisky on fourth-and-10 with 58 seconds to complete the comeback. Against the archrival Bears. To start the Packers' 100th season

the Elias Sports Bureau Sunday marked the first time in franchise history that the Packers won after trailing by 17-plus points entering the fourth quarter, according to

The Packers posted the second-largest comeback in franchise history at Lambeau Field, behind only a rally from 21 points down to beat New Orleans on Sept. 17, 1989.

For Rodgers, this was special. And especially because how awful the Packers played in the first half.

A Chicago de fense featuring newly acquired star line backer Khalil Mackdominated until the third quarter. Mackhad a 27-yard interception return

PASS RECEIVING T.Gabriel J.Howard A.Robinson II

YDS 25 25 61 16 14 14 15 171

Tooooooo

PASS RECEIVING R.Cobb D.Adams G.Allison T.Montgomery J.Graham L.Kendricks

22559 2

YDS 142 88 69 21 21

AVG 15.8 17.6 13.8 10.5 13.0

75t 51 39t 13 13

000111D

AgimpyRodgers returned in the second halfand finally figured out the Bears. Heals of ound Davante Adams and Geronimo Allison for touch down passes. He finished 20 of 30 for 286 yards, including 17 of 23 for 273 yards in the second half.

It was Rodgers' first regular-season home game since Sept. 28 against the Bears. He was limited to seven games in 2017 because of a collar bone. for a touchdown against backup quarterback DeShone Kizer in the second quarter.

injury.

Macknearly stole the show. Healso stripped the ball for a turnover in the redzone off Kizer in the second quarter. Mack made an immediate impact in his first game since the Bears acquired the premier pass rusher in a blockbuster deal with the Oakland Raiders.

The Bears led 20-0 at one point and their defense dominated until the second half. Then Rodgers returned, and the Packers' defense held the

Bears in check.

Trubisky was 23 of 35 for 171 yards. He also ran for 32 yards on seven carries, including a 2-yard touchdown run in the first quarter

INTERCEPTIONS K.Mack Total

27t 27t

\_ \_ T

INTERCEPTIONS

YDS

AVG

LG

IJ

0

Total

YDS 201 201

N20

63 63 63

PUNTING J.Scott Total

0 4 4

YDS 192 192

36.8 36.8

ಂಹ

YDS 45 45

AVG 22.5 0.0 22.5

4045

5000

Returns

PUNT RETURNS R.Cobb

\_ 8

AVG 17.0 17.0

17

٥Ħ 28 58 58

17

0

18 0

AVG 18.0 0.0

007

18 0

0 00 0

KICK RETURNS N T.Montgomery M.Valdes-Scantling (t'back) Returns

33120

YDS 47 21 68

00000

25 21 25 25

0000 <del>T</del>

T.Burton M.Burton Total

OFFICIALS — Referee: Carl Cheffers (51); Umpire: Barry Anderson (20); Down Judge: Hugo Cruz (94); Line Judge: Gary Arthur (108); Field Judge: Land Clark (130); Side Judge: Eugene Hall (103); Back Judge: Greg Meyer (78); Replay Official: Charles Stewart

<u> </u>	Judge: Land Clark (1: Chicago Bears	ari Chem ark (130); Bears	Side	<u>OFFILIALS</u> — Reteree: Carl Cheffers (5 I); Unipire: Barry Anderson (20); Down Judge: Hugo Cruz (94); Line Judge: Gary Arthur (108); Held Judge: Land Clark (130); Side Judge: Eugene Hall (103); Back Judge: Grey Meyer (78); Replay Official: Charles Stewart  STARTING LINEUPS  Chicago Bears  Chicago Bears	n Judge: I e: Greg Me !PS	Hugo eyer (	78); Replay Officia Green	Official: Charles St Green Bay Packers	Stew	art	PUNTING P.O'Donnell Total PUNT RETURNS	N
		Bears	Dafa				_	Bay Packe	_	fence	PUNT RETURNS	۷ S
	Offense	i	Defense	nse	i	,	Offense	)	þ	Defense	T.Cohen	
Ħ	88 D.Sims	DΤ	96	96 A.Hicks	₩R	18	R.Cobb	문	96	96 M.Wilkerson	(out of bounds)	
류	80 T.Burton	깈	91	E.Goldman	듸	69	D.Bakhtiari	깈	97	97 K.Clark	Keturns	
꼭	70 B.Massie	OLB	99	A.Lynch	[G	65	L.Taylor	OLB	52	C.Matthews		
RG	75 K.Long	LB	59	D.Trevathan	$\cap$	63	C.Linsley	LB	50	50 B.Martinez	KICK RETURNS	NO
$\cap$	65 C.Whitehair	ШВ	4	N.Kwiatkoski	RG	2	J.McCray	OLB	53	N.Perry	B.Cunningham	
딥	64 E.Kush	OLB	94	LFloyd	召	75	B.Bulaga	B	38	T.Williams	(L Dack)	
5	72 C.Leno Jr.	B	23	K.Fuller	ᆏ	80	J.Graham	B	20	K.King	Returns	
QB	10 M.Trubisky	S	39	EJackson	₩R	17	D.Adams	B	37	J.Jackson		
RB	24 J.Howard	S	38	A.Amos	₩R	81	G.Allison	S	21	H.Clinton-Dix		
RB	29 T.Cohen	B	20	P.Amukamara	QB Q	12	A.Rodgers	S	29	K.Brice	ELIMBLES	Π 5
FB	46 M.Burton	СВ	37	37 B.Callahan	RB	30	J.Williams	S	35	J.Whitehead	M.Trubisky	2
GREEN	BAY SUBSTITUTIONS -	- K 2 M.	Crosk	GREEN BAY SUBSTITUTIONS — K 2 M.Crosby, P 6 J.Scott, QB 9 D.Kizer, WR 19 E.St. Brown, RB 22 D.Jackson, CB 23 J.Alexander, CB 31	St. Brown	, RB 2	2 D.Jackson, CB 2	23 J.Alexa	nder,	CB 31	K.Mack	_
D.Hou	se, LS 43 H.Bradley, LB	44 A.Moi	rison.	D.House, LS 43 H.Bradley, LB 44 A.Morrison, LB 51 K.Fackrell, LB 54 J.Crawford, LB 56 K.Toomer, T/G 74 B.Bell, DL 76 M.Daniels, T 78 J.Spriggs	_B 56 K.Tc	ome	r, T/G 74 B.Bell, D	L 76 M.Da	niels,	T 78 J.Spriggs,	A.Hicks	0

WR 83 M.Valdes-Scantling, TE 84 L.Kendricks, TE 85 R.Tonyan, RB 88 T.Montgomery, TE 89 M.Lewis, DL 90 M.Adams, LB 93 R.Gilbert, DL 94 D.Lowry. <u>DID NOT PLAY</u> — G 62 L.Patrick. <u>INACTIVES</u> — QB 8 T.Boyle, WR 11 T.Davis, S 27 JJones, S 36 R.Greene, LB 42 O.Burks, T/G 70 A.Light, WR 82 J.Moore.

FIELD GOALS (made ( ) & missed)

Total

0

0

0

A.Rodgers C.Linsley N.Perry K.Clark Total

Rec

οĦ

Yds

o o o d

Out Bds 0

FUMBLES D.Kizer

Fum Lost

Kec 0

o Sp,

Out Bds 0 0

	K.King	J.Jackson	J.Alexander	M.Wilkerson	M.Daniels	N.Perry	B Marting	H.Clinton-Dix	K.Brice				Packers	Bears	Packers	Packers	Bears	Bears	Bears	Team	HOME:	VISITOR:	C.Parkey
	3 0 1 3 0-0	3 0 1 3 0-0	3 0 0 3 0-0	3 1 1 4 0-0	3 1 1 4 1-0	4 0 2 4 1-7	4 1 1 5 00	8 1 0 9	9 3 1 12	A IFL II Sck				4 2:39 C.Parkey 32 yd	_	_					Green Bay Packers	Chicago Bears	(26) (33) (32)
	0 0 0 0-0 0	0 0 0 0-0 1 Totals		0	0 0 0 0-0 0 C.M	o -	- 0		0 0 0 0-0 1 K.Clark	OBH EF ER Int PD	GREEN BAY DEFENSIVE STATISTICS (official		R.Cobb 75 yd. pass from A.Rodgers (M.Crosby kick) (3-75, 0:26)	d. Field Goal (14-61, 6:22)	G.Allison 39 yd. pass from A.Rodgers (M.Crosby Kick) (8-81, 2:55)	v.Crosby 42 yd. Field Goal (12-46, 5:37)	C.Parkey 33 yd. Field Goal (12-60, 5:46)	C.Parkey 26 yd. Field Goal (9-60, 4:17)	M.Trubisky 2 yd. run (C.Parkey kick) (10-86, 6:02)	Play Description (Extra Point) (Drive Info)			
		als 55 12 10 67	K.Fackrell 0 1 0	I.Whitehead 1 0 0	C.Matthews 1 0 0	Diamry 1 0 1	R.Gilbert 2 0 0	A.Morrison 2 1 0	ark 2 1 1	UI A IFL I	TISTICS (official)		kick) (3-75, 0:26)		y kick) (8-81, 2:55)				2)		0 0 3	7 10 <u>3</u>	M.Crosby
		3-7 2 1 1	1 0-0 0 0 0 0-0 0	1 0-0 0 0 0 0-0 1	0 0			0 0 0 0-0	1 0 1	I Sck QBH FF FR Int PD			23 24		20 17		Ŭ	-	7 0	<u>Visitor</u> <u>Home</u>	0	4 <u>OI IOIAI</u> 3 0 23	12)
Γ	_	P	_									7											_
	Had Blocked	PUNTS Number and Average4-50.	CKOFFS Number-In EZ-Touchbacks 6-4-3	Average gain per pass play4.0	PASS ATT-COMP-INT	Gross yards passing17	Times thrown - yards lost att. to pass	NET YARDS PASSING155	Tackles for a loss-number and yards1-3	Average gain per rushing play5.1	Total Rushing Plays	NET YARDS RUSHING139	Average gain per offensive play4.	Total Offensive Plays 66	TOTAL NET YARDS294	OURTH-DOWN EFFICIENCY0-2-0%	THIRD-DOWN EFFICIENCY7-17-41%	:	:	By Rushing	TOTAL FIRST DOWNS	<u>Bear</u>	Visito
	Had Blocked	JNTS Number and Average4-50.3 4-48.0	KICKOFFS Number-In EZ-Touchbacks6-4-3 5-5-4		35-23-0 37	Gross yards passing	Times thrown - yards lost att. to pass 4-40	NET YARDS PASSING 301	Tackles for a loss-number and yards1-3	Average gain per rushing play5.1 3.8	27	ET YARDS RUSHING	Average gain per offensive play4.5 6.3	Total Offensive Plays	TOTAL NET YARDS 370	OURTH-DOWN EFFICIENCY0-2-0% 0-1-0%	THIRD-DOWN EFFICIENCY	By Penalty	By Passing	By Rushing 2	TOTAL FIRST DOWNS 16	<u>Bears</u> <u>Packers</u>	Visitor Home
	Had Blocked	24-50.3		7.3	35-23-0 37			155 301		3.8	27 18	139		66	294	0-2-0%	THIRD-DOWN EFFICIENCY	:		By Rushing	:	_	- 1

Packers
0-0
36.8
17
1-17
3-68
0-0
8-72
2-1
2-1
3
3
3
3
3
3
3
3
3
3

Minnesota Vikings

Minnesota had to settle for a 29-29 tie with the Green Bay Packers after rallying from a late 13-point deficit on Sunday. GREEN BAY, Wis. (AP) — Vikings kicker Daniel Carlson missed two field goals in overtime, including one from 35 yards as time expired, and

The rookie's final attempt went to the right of the uprights, just like his kick from 49 earlier in overtime. Carlson also missed from 48 in the

in regulation. Packers kicker Mason Crosby matched a career high with five field goals, but his potential game-winner from 52 went wide left as time expired

But a m is handled hand off with 5:17 left in overtime cost the Packers a chance at another long field-goal attempt. Rodgers recovered the fumble Green Bay QBA aron Rodgers played with a brace on his injured left knee and threw for 281 yards and a 9-yard touch down pass to Davante Adams, and the properties of the proThe result at Lambeau Field overshadowed memorable performances from both quarterbacks.

on second-and-1 at the 37, and he was sacked on third down to push Green Bay back to the 47.

Minnesota's Kirk Cousins threw for 425 yards and four touch downs, including three in the fourth quarter. He also threw an interception to Ha Ha Clinton-Dix after the ball bounced off the hands of Laquon Treadwell with 2:13 left.

of complete performance needed to support Rodgers, who got hurt in Green Bay's opening victory against Chicago.

Facing double coverage, Adam Thielen still caught a 22-yard touchdown pass from Cousins with 31 seconds left on a drive that included a Everything seemed to go the Vikings' way in the fourth, when they rallied from a 20-7 deficit. Until that point, the Packers had put to gether the kind

PASS RECEIVING A.Thielen S.Diggs K.Rudolph D.Cook

120 120 120 120 120

YDS 131 128 72 52 52 23

AVG 10.9 14.2 10.3 17.3 11.5 9.5

75t 75t 23 14t 13

0100210

PASS RECEIVING
D.Adams
J.Graham
G.Allison
R.Cobb
L.Williams
T.Montgomery
L.Kendricks
M.Valides-Scantling

95 64 30 12 95

AVG 8.0 15.8 10.7 7.5 4.0 9.0 4.0 9.0 3.0

16 34 34 22 14 7 9 34

1D

D.Morgan

PASSING K.Cousins

A 48 48

CMP 35

425 425

SK/YD 2/13 2/13

T 4 4

75t

PASSING A.Rodgers Total

A∏ 42 42

CMP 30 30

YDS 281 281

SK/YD 4/28 4/28

11J 4.

24 48 48

00Z

RT 97.4 97.4

98

16

Total

68

Total

RUSHING D.Cook L.Murray K.Cousins C.Ham S.Diggs Total

YDS 38 19 5

AVG 3.8 4.8 2.5 5.0 1.0 3.8

9 1 1 1 1 1 1

500000 <del>J</del>

RUSHING J.Williams T.Montgomery

Green Bay Packers
ATT YDS ,
16 59
5 31
3 8

AVG 3.7 6.2 2.7

7 16 7

000 J

roughing-the-passer penalty on Clay Matthews. Stefon Diggs caught a 2-point conversion pass to tie it at 29. The penalty negated an interception by Jaire Alexander with 1:45 left that would have allowed the Packers to run out the clock. Referee Tony

Corrente said the call was not related to the new helmet-to-helmet rule. Rodgers, who finished 30 of 42, didn't have his typical mobility that allows him to buy time for receivers. But he was able to move around enough the following the first properties of the first pr

blocked a punt that was recovered by Josh Jackson in the end zone for a touchdown. to scramble out of trouble on occasion. Operating out of shotgun or pistol formations also bought Rodgers more time. The Packers (1-0-1), though, could have used more touchdowns from the offense. They did get one on special teams after Geronimo Allison

Thielen had 12 catches for 131 yards for Minnesota (1-0-1), while Diggs had nine catches for 128 yards and two scores.

OFFICIALS — Referee: Tony Corrente (99); Umpire: Alan Eck (76); Down Judge: Patrick Turner (13); Line Judge: Tim Podraza (47); Field Judge: Keith Washington (7); Side Judge: Scott Novak (1); Back Judge: Todd Prukop (30); Replay Official: Lou Nazzaro

STARTING LINEUPS

Packers Vikings Packers Vikings Packers Vikings Packers Vikings Vikings Packers Vikings Viking	Team Packers Vikings Packers Packers	VISITOR: HOME:	D.Carlson
3 632 M.Crosby 40 yd. Field Go 4 1441 S.Diggs 3 yd. pass from K 4 735 M.Crosby 31 yd. Field Go 4 738 M.Crosby 35 yd. pass from 4 2:13 M.Crosby 36 yd. Field Go 4 1:45 M.Crosby 36 yd. Field Go 4 0:31 A.Thielen 22 yd. pass from 6 2 0 8 0-0 0 0 6 2 0 7 0-0 0 0 5 1 0 6 0-0 0 0 6 2 2 6 1-7 0 0 7 2 1 0 3 0-0 0 0 7 2 1 0 3 0-0 0 0		Minnesota Vikings Green Bay Packers	48WR 49WR 35WR
MCrosby 40 yd. Field Goal (10-67), 504)	one (M.Crosby kick) D.Carlson kick) (8-57 rosby kick) (11-75, 5	1 2 7 0 7 10	FIELD GOALS (made ( ) & missed) M.Crosby
7 14 14 17 18 18 175 11:14)	\frac{\text{Visitor} \text{ Home}}{7} \\ \text{4.2.4}\\ \text{.36}\\ \text{.7}\\ \text{.7}	2 3 4 <u>OI Total</u> 0 22 0 29 0 3 9 0 29	(37) (40) (31) (48) (36) 52WL
20 220 220 223 223 229 0 0 0 0 0 0 0	宣アアイア	<u>la</u>	
FOURTH-DOWN EFFICIENCY	By Rushing	Visitor  Vikings E  TOTAL FIRST DOWNS24	
blay		Visitor Home  Vikings Packers  24 24	
	By Rushing       .3       9       Net Punting Average       .36.8         By Passing       .0       11       TOTAL RETURN VARDS (not inc. kickoffs)	Visitor Vikings I	

A.Light, WR 82 J.Moore.

JJackson, LS 43 H.Bradley, LB 51 K.Fackrell, LB 54 J.Crawford, LB 56 K.Toomer, G 62 L.Patrick, T/G 74 B.Bell, T 78 J.Spriggs, WR 83 M.Valdes-Scantling, TE 84 L.Kendricks, TE 85 R.Tonyan, RB 88 T.Montgomery, TE 89 M.Lewis, DL 90 M.Adams, LB 93 R.Gilbert, DL 94 D.Lowry, <u>DID NOT PLAY</u> — QB 8 T.Boyle, QB 9 D.Kizer. <u>INACTIVES</u> — WR 19 E.St. Brown, S 27 JJones, S 36 R.Greene, CB 39 D.Burton, LB 42 O.Burks, T/G 70

GREEN BAY SUBSTITUTIONS — K 2 M.Crosby, P 6 J.Scott, RB 22 D.Jackson, CB 23 J.Alexander, CB 31 D.House, S 35 J.Whitehead, CB 37

표용 뚫큐큐꼭 중 ^ 등 드 뚫

19 71 79 61 74 69 82 88 89 114 83

R.Hill K.Rudolph B.Jones M.Remmers

DT NT NT RE RE LCB SS SS

54 99 93 98 97

E.Kendricks E.Griffen L.Joseph S.Richardson D.Hunter

55 26 20

A.Barr T.Waynes

R B R R R R R C G L T R 18 69 65 63 64 75 75 80 81 12

D.Bakhtiari L.Taylor C.Linsley J.McCray B.Bulaga

50 76

4

KICK RETURNS M.Hughes H.Hill (t'back) Returns

26110

AVG 46.0 28.0 0.0 37.0

50000 70000

0 0 0 0

KICK RETURNS L.Patrick (t'back)

\_ 8

YDS 8

8.0 0.0

0 O F

0 9 و 0

5°°

R.Cobb Offense

96 97

PUNT RETURNS M.Sherels (downed) (t'back)

11110

AVG 13.0 0.0 0.0 13.0

2002FC

(ťback)

PUNT RETURNS R.Cobb

120 120

YDS

0.0 0.0

۰ و و

o o d

Returns

0

0.0

0

13 13 13 13 13 46 46

Returns

PUNTING M.Wile (blocked) Total

0 4 L 5

Total INTERCEPTIONS

8

YDS

AVG 12.1

LG

T

INTERCEPTIONS H.Clinton-Dix

75

4

0.0

0

0

Total

\_ ТВ

N20 2 0 2

28 0 58 58

Total

259 YDS 259

45.2 NET 45.2

63 83 G

PUNTING J.Scott

5 NO 5

\_ ਛੋ

IN20 2

LG 24 24

o d d

Defense 6 M.Wilkerson 7 K.Clark 6 M.Daniels

Green Bay Packers

M.Alexander

D.Morgan
S.Diggs
K.Cousins
D.Cook

29 34 22

H.Smith

X.Rhodes A.Sendejo

D.Adams G.Allison A.Rodgers

J.Graham

J.Williams

29 K.Brice

**FUMBLES** 

Fum Lost

Rec

Yds

ď

Ŧ

Yds

₽

FUMBLES

Fum Lost

Rec

뀨

Yds

₽

Out 0 0

Rec

0 0 Sp.

007

Out

Rec

Total

0

0

0

0

0

0

0

0

Total

R.Cobb A.Rodgers

K.King H.Clinton-Dix N.Perry T.Williams B.Martinez A.Morrison C.Matthews Offense

Minnesota Vikings

Defense

A.Thielen
R.Reiff
T.Compton

Washington Redskins

Green Bay Packers

GAME

Redskins (2-1) on a rainy afternoon  $\_$ ANDOVER, Md. (AP) — Things have not gone all that well for Aaron Rodgers and Co. so far, and as the Packers (1-1-1) fall to the

J.Williams T.Montgomery A.Rodgers

YDS 42 29 13

AVG 7.0 5.8 4.0 6.5

10 17 10

RUSHING A.Peterson A.Smith C.Thompson J.Crowder K.Bibbs Total

YDS 120 20 17 6 3 166

AVG 6.3 2.9 2.8 6.0 1.5 4.7

41 5 6 41 41

20002

Total

100

5.9

17

0

PASSING A.Rodgers J.Scott

CMP 27 0 27

YDS 265 0 265 SK/YD 4/25 0/0 4/25

202J

ooo≅

PASSING A.Smith

АП 20

CMP 12

YDS SK/YD 220 0/0

2 T 2

FIG IN 50

N RT 1 110.4

Total

20

12 220

0/0

1 110.4

PASS RECEIVING

RUSHING AJones

That was certainly the case in a 31-17 loss at the Washington Redskins on Sunday, when Green Bay fell behind 14-0 and trailed 28-10 at halftime after giving up TD drives of 74, 75, 79 and 98 yards.

Among McCarthy's laments were his team's 11 penalties for 11 Syards - including three for pass interference on one drive - and the most-discussed among those flags was linebacker Clay Matthews' for roughing the passer after he sacked Alex Smith late in the third

quarter.

A week after gaining 20 yards on 11 attempts, Adrian Peterson went for 120 yards on 19 runs with a pair of 2-yard TDs Smith went 12 for 20 for 220 yards. He also had his streak of 156 consecutive passes without an interception, the longest active run in

the league, end in the second quarter. Safety HaHaClinton-Dix made the pick when Jordan Reed went one way and Smith threw another. The league is a second quarter of the pick when Jordan Reed went one way and Smith threw another. The league is a second quarter of the pick when Jordan Reed went one way and Smith threw another. The league is a second quarter of the pick when Jordan Reed went one way and Smith threw another. The league is a second quarter of the pick when Jordan Reed went one way and Smith threw anothers. The league is a second quarter of the pick when Jordan Reed went one way and Smith threw anothers. The league is a second quarter of the pick when Jordan Reed went one way and Smith threw anothers. The league is a second quarter of the pick when Jordan Reed went one way and Smith threw anothers. The league is a second quarter of the pick when Jordan Reed went on the pick when Jordan Reed went of the pick when Jordan Reed went ofscrambled for a gain. brace on his left knee against Washington, and he came up hobbling a bit after some plays where he moved around in the pocket or Rodgers, who was 27 for 44 for 265 yards passing with two touchdowns - of 64 yards to Geronimo Allison and 2 yards to Davante Adams - said he expects to start against Buffalo after again dealing with an injured left knee, which he hurt in Week 1. He wore a bulky

Green Bay 's receiver shad problems with drops, plus Randall Cobbwas stripped of the ball by Fabian Moreau-Josh Norman recovered the fumble - after a completion with about 5% minutes remaining in the fourth quarter.

The Packers' ground game was limited to 15 carries for 87 yards by running backs.

D.Adams
T.Montgomery
J.Graham
R.Cobb
G.Allison
J.Williams
A.Jones
Total

NO 56 64 27

52 52 48 45 23 76 16 16 265

AVG 7.4 9.0 9.8 38.0 8.0 9.8

16 11 11 11 11 11 11 11

J.Crowder V.Davis P.Richardson C.Thompson

PASS RECEIVING J.Reed

0 4 4 4 1

7DS 39 70 46

AVG 16.3 9.8 35.0 46.0

34 18 50 46t

01010

INTERCEPTIONS H.Clinton-Dix Total

5 5 N

YDS 232 232

58 58

PUNTING T.Way Total

5 NO

YDS 235 235

NET 41.2 41.2

ಂಹ

IN20 1

57 57

004

INTERCEPTIONS Total

Ö

YDS 220

LG 50

ħ

0

0

12

18.3

Total

0 4

YDS 29 29

ដ្ឋ

٥Ţ

PUNT RETURNS G.Stroman (downed) Returns

\_ N

9.0 9.0 9.0

9 0 10 10

o o o d

7.3

0

- 8

500

o o T

KICK RETURNS G.Stroman D.Johnson (t'back) Returns

22110

YDS 18 15 33

0000F

18 0 15 EG

0000 d

25 25 0

0

Own Rec

Opp 0

o o d

0 0 0

o o 7 Bds 0

FUMBLES F.Moreau

Rec 0

o 0 8bY

o o d

0 0 5 Aqs

00 Out 0 0

\_ 귀

Opp Rec 0

₽

Total J.Norman OFFICIALS — Referee: Craig Wrolstad (4); Umpire: Paul King (121); Down Judge: Jerod Phillips (6); Line Judge: Carl Johnson (101); Field Judge: Jeff Lamberth (21); Side Judge: Adrian Hill (29); Back Judge: Scott Helverson (93); Replay Official: Larry Nemmers

STARTING LINEUPS

JJackson, LB 42 O.Burks, LS 43 H.Bradley, LB 51 K.Fackrell, LB 54 J.Crawford, LB 56 K.Toomer, G 62 L.Patrick, T/G 74 B.Bell, T 78 J.Spriggs, WR 83 M.Valdes-Scantling, TE 84 L.Kendricks, TE 85 R.Tonyan, RB 88 T.Montgomery, TE 89 M.Lewis, DL 90 M.Adams, LB 93 R.Gilbert, DL 94 D.Lowry, DID NOT PLAY — QB 9 D.Kizer, INACTIVES — QB 8 T.Boyle, WR 19 E.St. Brown, CB 20 K.King, RB 22 D.Jackson, S 27 J.Jones, Total T/G 70 A.Light, WR 82 J.Moore.	TIONS — K 2 M Croshy P 6 L Scott CB 31 D House BB 33 A Jones S 35 L Whitehead S 36 B Greene CB 37	S 29 KBrice WB 87 ISprinkle NT	12 A.Rodgers S 21 H.Clinton-Dix TE 86 J.Reed SLB 94	WR 81 G.Allison CB 23 J.Alexander WR 85 V.Davis DE 93 J.Allen	WR 17 D.Adams CB 38 T.Williams WR 80 J.Crowder WLB 91 R.Kerrigan Returns	OLB 53 N.Perry RT 76 M.Moses MLB 54 M.Foster	44 A.Morrison RG 75 B.Scherff MLB 53 Z.Brown	ILB 50 B.Martinez LG 73 C.Roullier FS 36 D.Swearinger	C 63 C.Linsley OLB 52 C.Matthews LT 71 T.Williams SS 35 M.Nicholson	LG 65 L.Taylor DE 76 M.Daniels C 66 T.Bergstrom CB 31 F.Moreau	LT 69 D.Bakhtiari NT 97 K.Clark RB 26 A.Peterson CB 24 J.Norman	WR 18 R.Cobb DE 96 M.Wilkerson QB 11 A.Smith CB 23 Q.Dunbar R.Cobb	Offense Defense Offense Defense PUNT RET	Green Bay Packers Washington Redskins	STARTING LINEUPS Total	J.Scott	
R.Cobb J.Scott Total	H.Bradley	FUMBLES			Returns	1000000	(t'back)	T Montgomery	KICK DETI IDNIC	Netallia	Poturns	R.Cobb	PUNT RETURNS		Total	J.Scott	

C.Matthews	R.Gilbert	J.Jackson	A.Morrison	K.Brice	H.Clinton-Dix	N.Perry	I Alexander	R.Clark	1				Redskins	Redskins	Packers	Redskins	Redskins	Redskins	Team	HOME:	VISITOR:	M.Crosby		I/G / O A.LIGITI, WAY 82 J.INIOOTE
2 0 0 2 0-0 1	2 1 0 3 0-0 0	1 3 0 4 0-0 0	2 0 4	1 0 4	3 4 0 7 0-0 0	2 1 7	7 0 0 0 0 0	3 0 10	AIEI					7:58	2:15	2 4:26 J.Crowder 9 yd. pa	2:14	12:54		Washington Redskins	Green Bay Packers	(41)		, WIN OZ J.WIOOTE.
0 0 0-0 0	0 0 0-0 0 Totals	0 0 0-0 0 M.Wilkerson	0	0	0 0 1-1 1 M.Daniels	0 0 0-0 0 T.Williams	o -		B	GREEN BAY DEFENSIVE STATISTICS (Official			Field Goal (8-29, 3:25)	un (D.Hopkins kick) (5-/4, 1:54)	ass from A.Rodgers (M.Crosby kick) (4	iss from A.Smith (D.Hopkins kick) (8-	un (D.Hopkins kick) (10-/9, 6:04)	P.Richardson 46 yd. pass from A.Smith (D.Hopkins kick) (4-75, 2:06)	Play Description (Extra Point) (Drive Info)	14	01-	. D.H	FIELD GOALS (made () & missed)	
	41 28 1 69 0-0 2	0 1 0 1 0-0 0	0 1 0 1	1 0 0 1	1 0 0 1 0-0 1	2 1	1 1 0 2 0-0	1 0 2	H	<u>S (OTTICIAL)</u>	S ( ) f6 -: >   )		D.Hopkins 35 yd. Field Goal (8-29, 3:25)	A Peterson 2 yd. run (D.Hopkins kick) (5-/4, 1:54)	G.Allison 64 yd. pass from A.Rodgers (M.Crosby kick) (4-76, 2:11)	Crowder 9 yd. pass from A.Smith (D.Hopkins kick) (8-98, 3:14)	A.Peterson 2 yd. run (D.Hopkins kick) (10-/9, 6:04)	() (4-75, 2:06)		0	10 3 4			
_			0	0		0 0	NE:	0			ZE		31	28 28	21	21	14	17	<u>Visitor</u> Home		0 17	Q.		
Had Blocked	PUNTS Number and Average5-46.4	KICKOFFS Number-In EZ-Touchbacks 4-3-2	Average gain per pass play4.9	PASS ATT-COMP-INT 45-27-0	Gross yards passing	Times thrown - yards lost att. to pass	NET YARDS PASSING	Tackles for a loss-number and yards1-2	Average gain per rushing play5.9	Total Rushing Plays17	NET YARDS RUSHING100	Average gain per offensive play5.2	Total Offensive Plays	TOTAL NET YARDS340	FOURTH-DOWN EFFICIENCY0-2-0%	THIRD-DOWN EFFICIENCY6-14-43% 5-11-45%	By Penalty	By Passing	By Rushing7	TOTAL FIRST DOWNS19	Packers	Visitor		
0	5-47.0	6-6-5	11.0	20-12-1 :	220 :	0-0	220	1-2	4.7	35	166	7.0	55	386	0-0-0%	-11-45%	4	7	9	20	Redskins	Home :	_	
		TIME OF POSSESSION30:55	FINAL SCORE	SAFETIES0	GOAL-TO-GO EFFICIENCY	RED-ZONE EFFICIENCY1-2-50% 3-5-60%	FIELD GOALS Made-Attempts1-1	Kicking Made-Attempts2-2	EXTRA POINTS Made-Attempts2-2	Passing2	Rushing0	TOUCHDOWNS2	FUMBLES Number and Lost2-1	PENALTIES Number and Yards 11-115	No. and Yards Interception Returns1-1	No. and Yards Kickoff Returns1-25	No. and Yards Punt Returns4-29	TOTAL RETURN YARDS (not inc. kickoffs)30	Net Punting Average44.6	FGs - PATs had blocked0-0	Packers	Visitor		
		29:05	31	0	3-3-100%	3-5-60%	<u>-1</u>	4-4	4-4	2	2	4	0-0	6-66	0-0	2-33	1-9	9	41.2	0-0	Redskins	Home		



GREEN BAY, Wis. (AP) — This is more like it for the Green Bay Packers.

The offense built a bigle a das quarter back A aron Rodgers gut ted through an other game with a brace on his injured left knee. The defense had the other particular than the defense had a constant of the defense of the other particular than the othe

RUSHING L.McCoy J.Allen C.lvory

Buffalo Bills
ATT YDS
5 24
5 19
6 15

AVG 4.8 3.8 2.5

7 8 7

o o o d

RUSHING A.Jones A.Rodgers J.Williams T.Montgomery Total

AVG 5.9 6.2 2.5 3.6 4.4

30 30 15 11 30 30

10001D

Total

16

58

seven sacks and pitched a shutout for the first time in eight seasons.

They put together their most complete game of the year in a 22-0 win over the Buffalo Bills (1-3) on Sunday.

They put together their most complete game of the year in a 22-0 win over the Buffalo Bills (1-3) on Sunday.

It was just the edge that the Packers (2-1-1) needed with Rodgers not necessarily playing at his best. He was 22 of 40 for 298 yards with one touchdown. Green Bay had decisive edges in total offense (423-145) and first downs (22-11).

Rodgers also threw an interception off a deflected pass and fumbled the ball away on a sack early in the fourth quarter. The offense wasn't as productive in the second half after a fast start.

Bills rookie quarter back Josh Allen accounted for three turnovers, including two interceptions and a fumble late in the fourth quarter that

Series   S	39) 10 0 2 39) 30 3	25 LMCCOY KCB 38 K.Lewis WR 81 GAllison 17 ZJones SS 23 M-Hyde QB 12 ARodgers 18 A.Holmes FS 21 J.Poyer RB 30 J.Williams 18 A.Holmes FS 21 J.Poyer 18 A.Holmes FS 21 J.Poyer 19 A. Holmes RB 30 J.Williams 10 Q.Burks, LS 43 H.Bradley, LB 44 A.Morrison, LB 51 K.Fackrell, LB 54 J.Carwiford, LB 56 K.Toomer, G 62 L.Patrict 20 Cap. RB 41 K. Hordricks, TE 88 R. Tonyan, RB 88 T.Mongonery, TE 89 M.Lewis, D.190 M.Adams, LB 93 R. Gibert 20 A.Light. 20 A.Light. 31 J.Poyer 32 J.Poyer 33 J.Poyer 34 J.Poyer 35 J.Whiteh 35 J.Whiteh 36 J.Poyer 36 J.Poyer 36 J.Poyer 36 J.Poyer 37 J.Doyer 38 J.Poyer 39 J.Poyer 39 J.Poyer 30 J.Williams 31 J.Poyer 30 J.Williams 31 J.Poyer 30 J.P	S — Referee: Bill Vinovich (52); Umpire: Bruce Strittesky (102); Down Judge: Michael Spanier (90); Line Judge: Mark Perdge: Mearl Robinson (31); Side Judge: Gary Cavaletto (60); Back Judge: Steve Patrick (17); Replay Official: Mark Butter    STARTING LINEUPS	as productive in the second half after a fast start.  Bills rookie quarterback Josh Allen accounted for three turnovers, including two interceptions and a fumble late in the fourth quarter that stood on review. He was 16 of 35 for 151 yards.  Buffalo did manage to force Rodgers to throw his first interception of the year.  Buffalo did manage to force Rodgers to throw his first interception of the year.  Buffalo did manage to force Rodgers to throw his first interception of the year.  Buffalo did manage to force Rodgers to throw his first offices as the return of running back LeSean McCoy, who missed a game because of a rib injury, didn't help the Bills.  Rodgers and Jimmy Graham connected on their first touchdown pass of the year. Signed in the offseason as a free agent, the athletic tight end made his first official Lambeau Leap and finished with 21 yards on three catches.  RB Aaron Jones added 65 yards and a score on 11 carries for the Packers.  R Baron Jones added 65 yards and a score on 11 carries for the Packers.  A physical defense for Green Bay held the Bills to eight punts and three turnovers on their first 11 drives. Allen was sacked seven times, three by Kyler Fackrell.
Average gain per offensive play	Visitor Home   Bills Packers	FUMBLES         Fum Lost Rec Yds         TD         FF         Rec Yds         TD Bds         JAllen         1         1         0	INTERCEPTIONS	PASSING         ATT         CMP         VDS         SK/VD         TD         LG         IN         RT         IN         TD         LAllen         33         16         151         7/64         0         34         2         36.3         1         TO         TO         A         2         36.3         1         TO         TO         A         2         36.3         1         TO         TO         A         36.3         1         TO
TOUCHDOWNS	Visitor         Home           EGS - PATs had blocked         8:IIIs         Packers           FGS - PATs had blocked         0-0         0-0           Nee Punting Average         410         38.0           TOTAL RETURN YABDS (not inc. kickoffs)         10         47           No. and Yards Punt Returns         1-1         5-20           No. and Yards Kickoff Returns         2-37         0-0           No. and Yards interception Returns         1-1         2-27           PENALTIES Number and Yards         3-20         5-60           FUMBLES Number and Lost         1-1         3-1	FUMBLES         Fum Lost Rec Yds         TD         FF Rec Yds         TD           GAllison         1         0	INTERCEPTIONS         NO         YDS         AVG 27 (27.0)         LG 27 (27.0)         LG 27 (27.0)         <	PASSING ART CMP VDS SKYD TD LG IN ART ARAGOGETS         ATT CMP VDS SKYD TD LG IN ART TOSA         I 43 I 76.9           Total Total Total Total         40 22 298 2/16 I 43 I 76.9         1 43 I 76.9           PASS RECEIVING NO VDS AVG LG DAGAINS OF CALLIS OF CALLI



# **2018 UPDATED BIOGRAPHIES**

# 17 Davante Adams, WR, 5th Year, Fresno State

- Has 25 receiving touchdowns since 2016, No. 1 in the league over that span. Has caught at least one TD pass in 20 games since '16, tops in the NFL over that span.
- Was the only player in the NFL with 70-plus receptions and 10-plus TD catches in both of the last two seasons (2016-17).
- Ranks No. 1 in the league with 17 receiving TDs in the red zone since 2016.
- Posted 237 catches from 2014-17, the fourth most in franchise history by a player in his first four NFL seasons behind WRs Sterling Sharpe (281), Greg Jennings (246) and James Lofton (242).
- Led the team with 74 catches for a team-high 885 yards (12.0 avg.) and 10 TDs in 2017. Was tied for No. 2 in the NFL in TD receptions and was named to his first career Pro Bowl (injury replacement for Falcons WR Julio Jones).

**2018 SEASON:** Has started all four games and has posted a team-high 28 receptions for 285 yards (10.2 avg.) and a team-high three TDs...Is tied for No. 4 in the NFL in receiving TDs and is tied for No. 11 in receptions.

- ▶Vs. Chicago (Sept. 9): Started and played 59 of 60 snaps, hauling in five passes for 88 yards (17.6 avg.) and a TD...It marked his fourth straight game with a receiving TD againt the Bears, giving him five TDs over that span...Early in the fourth quarter, created separation on a double move, beating CB Prince Amukamara as he hauled in QB Aaron Rodgers' pass near the Green Bay 40 before taking it down the middle of the field to the Chicago 24 for a 51-yard gain...Three plays later, caught a short pass from Rodgers just inside the 10 before beating Amukamara down the sideline as he got to the pylon for the 12-yard TD.
- ▶Vs. Minnesota (Sept. 16): Started and played 75 of 77 snaps, leading the team with eight receptions for 64 yards (8.0 avg.) and a TD...It marked his third straight game with a TD catch against the Vikings and his career-high fourth consecutive regular-season game overall with a TD reception...Early in the second quarter, caught a quick-out from Rodgers near the 2-yard line, eluding LB Anthony Barr and CB Xavier Rhodes on his way to the end zone for the score.
- ▶ At Washington (Sept. 23): Started and played 68 of 69 snaps, pacing the team with seven receptions for 52 yards (7.4 avg.) and a TD... Scored on a slant on Green Bay's opening drive of the second half, hauling in the pass from Rodgers and fighting through a tackle attempt by CB Quinton Dunbar for the 2-yard score...Extended his franchise record by posting a TD catch in his ninth straight road game, tied for the second-longest streak in NFL history (Eagles WR Mike Quick, nine, 1983-84) behind only Eagles WR Tommy McDonald's streak of 10 straight games in 1959-61...Also extended his streak of consecutive regular-season games with a TD catch to a career-high five straight, the longest by a Packer since WR Randall Cobb's streak of six games in 2014...Became the third Packer in the last four seasons (James Jones, 2015; Jordy Nelson, 2016) to catch a TD pass in each of the first three games of the season.
- ▶Vs. Buffalo (Sept. 30): Started and played all 76 snaps, pacing the team with eight receptions for 81 yards (10.1 avg.)...In the second quarter, made a move to elude CB Tre'Davious White and then caught a pass over the middle from Rodgers for a 25-yard pickup.

# 90 Montravius Adams, DL, 2nd Year, Auburn

- Saw action in seven games as a rookie in 2017, recording five tackles (one solo) and a quarterback hit.
- After a foot injury sidelined him for most of training camp and the first two regular-season games, made professional debut in Week 3 vs. Cincinnati.
- Earned first-team All-Southeastern Conference honors from *The Associated Press* as a senior in 2016 after recording 44 tackles (26 solo), 8½ tackles for a loss, 4½ sacks, a forced fumble, two fumble recoveries (one for a TD) and an interception.

2018 SEASON: Has played in all four games, seeing limited action on

defense on special teams...Has posted two tackles (one solo) on defense.

- ►Vs. Chicago (Sept. 9): Appeared on two plays on defense and posted a solo tackle.
- ▶ Vs. Minnesota (Sept. 16): Played six snaps on defense.
- ►At Washington (Sept. 23): Appeared on five plays on defense and two on special teams...Registered an assisted tackle on defense.
- ▶Vs. Buffalo (Sept. 30): Played five snaps on defense.

#### 23 Jaire Alexander, CB, Rookie, Louisville

- Played in 31 games with 19 starts during his three seasons at Louisville and registered 77 tackles (58 solo), two tackles for a loss, seven interceptions, 22 passes defensed, a forced fumble and a fumble recovery.
- Posted a 9.9-yard average on 44 punt returns during his collegiate career, highlighted by a 10.5-yard average on 20 returns as a sophomore in '16 that included a 69-yard touchdown return vs. Florida State (Sept. 17).
- Earned second-team All-Atlantic Coast Conference recognition as a sophomore in 2016 after posting a team-high five interceptions (tied for No. 11 in the country) along with a career-best 39 tackles (31 solo) and 14 passes defensed.

**2018 SEASON:** Has appeared in all four games with two starts and ranks No. 4 on the team with 22 tackles (15 solo)...Has added a half-sack, a tackle for a loss, an interception, three passes defensed (tied for No. 2 on the team) and a QB pressure...Is tied for No. 2 on the team with two tackles on special teams.

►Vs. Chicago (Sept. 9): Played 49 snaps on defense and 10 on special teams in his NFL debut, finishing with three tackles (all solo) and a pass defensed

- ▶Vs. Minnesota (Sept. 16): Appeared on 56 snaps on defense and 16 on special teams, leading the team with a career-high 10 tackles (seven solo)...Added a tackle for a loss, a half-sack and a QB pressure...Midway through the first quarter on a third-and-10, came on a blitz from the slot and shook off a block from RB Dalvin Cook for a shared 6-yard sack of QB Kirk Cousins with LB Reggie Gilbert to force a punt...In overtime, drilled WR Stefon Diggs for a 1-yard loss on a pass in the flat on second-and-2... Also posted a tackle on kickoff coverage.
- ▶ At Washington (Sept. 23): Made his first NFL start, opening at CB in place of an injured Kevin King (groin), and appeared on 57 of 61 snaps... Was tied for third on the team with seven tackles (five solo)...Midway through the third quarter, came up to wrap up RB Chris Thompson for no gain on a a short pass from QB Alex Smith on third-and-5...Added a tackle on special teams.
- ▶Vs. Buffalo (Sept. 30): Started for the second straight week in place of an injured King, appearing on 37 snaps and posting two tackles (both assisted), an interception and a career-high two passes defensed...Late in the first half, posted his first career interception when he picked off a deep pass from QB Josh Allen intended for WR Zay Jones in the end zone, returning the pick 27 yards out to the Green Bay 26.

# 81 Geronimo Allison, WR, 3rd Year, Illinois

- Led the team with a career-high 122 receiving yards on a career-best six catches (20.3 avg.) last season in Week 3 vs. Cincinnati, highlighted by his career-long 72-yard grab in overtime that set up K Mason Crosby's game-winning 27-yard FG.
- Appeared in a career-best 15 games with two starts in 2017 and posted a career-high 23 receptions for 253 yards (11.0 avg.).
- Played in 10 games with two starts as a rookie in 2016, posting 12 catches for 202 yards (16.8 avg.) and two TDs. Started as the third WR in the final two regular-season games, posting eight catches for 157 yards (19.6 avg.) and a TD, with all eight receptions going for first downs.

**2018 SEASON:** Has started all four games and has posted 19 receptions for a team-high 289 yards (15.2 avg.) and two TDs (No. 2 on the team)....Ranks No. 7 in the NFL in yards per catch among players with 15-plus receptions...Is one of only seven players in the league to register

four games with 60-plus receiving yards...Has two TD catches of 39-plus yards, tied for the NFL lead...Blocked a punt that was recovered for a TD in Week 2.

- ▶Vs. Chicago (Sept. 9): Started as the third WR and played 42 snaps...Finished with five receptions for 69 yards (13.8 avg.), highlighted by a 39-yard TD catch early in the fourth quarter, the longest TD of his pro career to that point...Made a diving catch near the right corner of the end zone with CB Kyle Fuller in tight coverage for the score.
- ▶Vs. Minnesota (Sept. 16): Started as the third WR and matched his career high with six receptions for 64 yards (10.7 avg.)...Midway through the first quarter, came off the left end up the middle to block P Matt Wile's punt with his right hand...The ball hung in the air after it was blocked and then was caught by CB Josh Jackson in the end zone for the TD, the first blocked punt for a TD by the Packers since Oct. 28, 2012, vs. Jacksonville (blocked by CB Davon House, recovered by LB Dezman Moses).
- ►At Washington (Sept. 23): Started as the third WR and played 52 of 69 snaps, finishing with two receptions for 76 yards (38.0 avg.) and a TD... With just over two minutes remaining in the first half, made an inside move to fake S D.J. Swearinger Sr. before streaking down the middle of the field to haul in a deep pass from Rodgers for the 64-yard TD.
- ▶Vs. Buffalo (Sept. 30): Started and played 56 snaps, hauling in six passes for 80 yards (13.3 avg.)...Posted a 27-yard catch midway through the third quarter, coming across the field to free himself from CB Ryan Lewis to make the grab and take it to the Buffalo 43...Left the game late in the third quarter (concussion).

#### 69 David Bakhtiari, T, 6th Year, Colorado

- Earned second-team All-Pro honors from *The Associated Press* both of the last two seasons, becoming only the second offensive tackle in team history (Forrest Gregg; 1959-60, 1962-67) to earn *AP* All-Pro recognition in consecutive seasons.
- Has started all 78 regular-season games he has appeared in at LT since entering the league in 2013.
- Started all 12 games he played in at LT in 2017, helping Green Bay rank No. 3 in the NFL in red-zone scoring (61.9 percent) and No. 5 in rushing yards per carry (4.47 avg.).
- Was selected to his first career Pro Bowl in 2016, having initially been named a first alternate before being selected as an injury replacement for Eagles T Jason Peters.
- **2018 SEASON:** Has started all four games at LT and has played every offensive snap...Has helped the Packers rank No. 8 in the NFL in yards per carry (4.48).
- ▶Vs. Chicago (Sept. 9): Started at LT and played all 60 snaps, helping to protect QB Aaron Rodgers as he connected on 20 of 30 passes (66.7 percent) for 286 yards and three TDs with no INTs for a 130.7 passer rating...Part of a line that did not allow a sack in the second half.
- ▶Vs. Minnesota (Sept. 16): Started at LT and appeared on all 77 snaps, blocking for Rodgers as he completed 30 of 42 passes (71.4 percent) for 281 yards and a TD with no INTs for a 97.4 rating.
- ▶At Washington (Sept. 23): Started at LT and played all 69 snaps, helping the Packers rush for 100 yards on just 17 carries (5.9 avg.), the fewest attempts by Green Bay in a 100-yard rushing game since Oct. 18, 2015, vs. San Diego (17-133)...Blocked for Rodgers as he posted his third straight game without an INT (27 of 44, 265 yards, two TDs, 93.5 rating).
- ▶Vs. Buffalo (Sept. 30): Started at LT and played all 76 snaps, helping the offense register a season-high 423 yards of offense, including a season-best 141 yards on 32 carries (4.4 avg.)...Helped the Packers convert 11 of 19 third downs (57.9 pct.), with the 11 conversions the most by the team since Oct. 27, 2013 (13 at Minnesota).

# 74 Byron Bell, T/G, 8th Year, New Mexico

- Has played in 94 career games with 75 starts during the regular season and started all three postseason games he appeared in.
- Has experience at numerous positions on the offensive line, making starts in the NFL at right tackle (48), left tackle (18), left guard (seven) and

right guard (one).

- In the first six seasons he played in (missed 2016 due to injury), has been part of teams that have finished in the top 11 in rushing yards per game five times (2017: No. 2 / 2014: No. 7 / 2013: No. 11 / 2012: No. 9 / 2011: No. 3).
- Originally signed as an undrafted rookie free agent out of New Mexico by Carolina in 2011. After four seasons (2011-14) with the Panthers, spent two years with the Tennessee Titans (2015-16) and a season with the Dallas Cowboys (2017).

**2018 SEASON:** Has appeared in all four games with one start, seeing time on offense and special teams.

►Vs. Chicago (Sept. 9): Appeared on four plays on special teams in his Green Bay debut.

▶Vs. Minnesota (Sept. 16): Played eight snaps on special teams.

- ► At Washington (Sept. 23): Saw his first action from scrimmage as a Packer, playing the final seven offensive snaps at RG in place of an injured Justin McCray (shoulder).
- ▶Vs. Buffalo (Sept. 30): Made his first start in a Green Bay uniform, opening at RG in place of an injured Justin McCray (shoulder) and appearing on all 76 snaps...Helped the offense register a season-high 423 yards of offense, including a season-best 141 yards on 32 carries (4.4 avg.)... Helped the Packers convert 11 of 19 third downs (57.9 pct.), with the 11 conversions the most by the team since Oct. 27, 2013 (13 at Minnesota).

# 8 Tim Boyle, QB, Rookie, Eastern Kentucky

- Started 19 of 36 games played over four seasons at Eastern Kentucky (2017) and Connecticut (2013-15), finishing his career with 3,371 yards and 12 TDs on 334-of-602 passing (55.4 pct.) with 26 interceptions...
- Started all 11 games as a redshirt senior at Eastern Kentucky in 2017, finishing with 201 completions on 327 attempts (61.4 pct.) for 2,134 yards and 11 TDs. Led the Ohio Valley Conference with 2,134 passing yards, good for No. 5 in a single season in school history.

2018 SEASON: Dressed, but did not play, in one game and was inactive for the other three contests.

▶ Vs. Chicago (Sept. 9): Was inactive as the third QB.

►Vs. Minnesota (Sept. 16): Dressed, but did not see any action as the third QB.

► At Washington (Sept. 23): Was inactive as the third QB.

►Vs. Buffalo (Sept. 30): Inactive (third QB).

# 43 Hunter Bradley, LS, Rookie, Mississippi State

- Played in 41 career games, serving as the primary long snapper for Mississippi State since Week 2 of the 2015 season.
- Participated in the 2018 East-West Shrine Game.
- Entered college as a tight end, but suffered two knee injuries in his first two years and moved to long snapper.

**2018 SEASON:** Has handled snapping duties in all four games and has one tackle on special teams...Has helped P JK Scott rank No. 11 in the NFL in gross punting average (47.4) and net punting average (41.6).

- ▶Vs. Chicago (Sept. 9): Handled snapping duties for all punts and placements in his pro debut...Added a tackle in punt coverage.
- ▶Vs. Minnesota (Sept. 16): Snapped for K Mason Crosby's five field goals, which tied a single-game team record, as well as his two extra points as Crosby finished with a career-high 17 points...Also snapped for JK Scott's five punts (51.8-yard gross average, 45.2-yard net average).
- ► At Washington (Sept. 23): Snapped for Crosby's 41-yard FG and for Scott's five punts (46.4-yard gross average, 44.6-yard net average).
- ▶Vs. Buffalo (Sept. 30): Snapped for Crosby's three field goals (52, 36, 52) and Scott's four punts (42.8-yard gross average, 38.0-yard net average).

#### 26 Bashaud Breeland, CB, 5th Year, Clemson

 Played in 60 games with 57 starts for the Washington Redskins in his first four seasons in the league (2014-17), posting 267 tackles (210 solo), eight interceptions, 60 passes defensed, seven forced fumbles, two fumble recoveries and a sack.

- According to Sportradar, ranked No. 1 in the NFL among cornerbacks with seven forced fumbles from 2014-16. Also became the first member of the Redskins since CB Fred Smoot (2001-02) to open a career with multiple INTs in three straight seasons.
- Was drafted by Washington in the fourth round (No. 102 overall) of the 2014 NFL Draft. Started 15 games as a rookie, the third most by a rookie CB in team history behind only Champ Bailey (16 in 1999) and Darrell Green (16 in 1983).

**2018 SEASON:** Has been inactive for one game...Signed with the Packers as a free agent on Sept. 26.

▶Vs. Buffalo (Sept. 30): Inactive (healthy scratch).

## 29 Kentrell Brice, S, 3rd Year, Louisiana Tech

- Started a career-best three games in 2017 and set career highs in tackles (24), solo tackles (21), interceptions (one) and passes defensed (four) despite only playing in six contests before being placed on injured reserve with an ankle injury on Nov. 3.
- Was one of five rookie free agents to make Green Bay's Week 1 roster and joined S Marwin Evans as the only rookie free agents to play in all 16 regular-season games and three postseason contests for the Packers in 2016
- Started one of 16 games played as a rookie, recording 15 tackles (all solo), a pass defensed and a fumble recovery.

**2018 SEASON:** Has started all four games and ranks No. 3 on the team with 26 tackles (19 solo), a sack, a tackle for a loss and a pass defensed.

- ▶Vs. Chicago (Sept. 9): Started and was one of five Green Bay defenders to appear on all 70 snaps...Led the team with a career-high 12 tackles (nine solo) and added a pass defensed...Posted his first career sack, chasing QB Mitchell Trubisky out of bounds for a zero-yard sack late in the first guarter.
- ►Vs. Minnesota (Sept. 16): Started and was one of four defensive players to play all 73 snaps...Registered seven tackles (five solo).
- ► At Washington (Sept. 23): Started, one of three defensive players to appear on all 61 snaps for Green Bay... Finished with four tackles (three solo).
- ►Vs. Buffalo (Sept. 30): Was one of four defensive players to play all 58 snaps, recording three tackles (two solo).

#### 28 Tony Brown, CB, Rookie, Alabama

- Spent the first three weeks of the season on Green Bay's practice squad after signing with the Packers on Sept. 3. Entered the NFL as an undrafted free agent with the Los Angeles Chargers on May 11.
- Played in 51 games during his four seasons at Alabama, posting 89 tackles (58 solo), 4.5 tackles for a loss, seven passes defensed, three interceptions, a half-sack and a forced fumble.

**2018 SEASON:** Has appeared in one game, seeing time on special teans and defense...Was signed to the active roster from the practice squad on Sept. 29.

►Vs. Buffalo (Sept. 30): Played 12 snaps on special teams and three on defense in his NFL debut.

# 75 Bryan Bulaga, T, 9th Year, Iowa

- Has played in 89 career regular-season games with 85 starts at right tackle, the most games played and started among offensive linemen on Green Bay's current roster.
- Started a career-high 16 games in 2016 and helped the offense rank in the top 10 in the NFL in several categories, including points per game (No. 4, 27.0), yards per game (No. 8, 368.8) and first downs (No. 7, 349).
- Started 15 contests in 2014, helping the offense rank No. 1 in the league in scoring (30.4 ppg) and No. 9 in the NFL in sacks allowed with 30, the fewest given up by Green Bay in a season since '07.
- Opened the final 12 games of 2010 and the entire postseason at RT after taking over for injured veteran Mark Tauscher (shoulder), the most regular-season starts by a Packers rookie tackle since Tauscher's 14 in

2000, and was named to the Pro Football Weekly/PFWA All-Rookie team.

**2018 SEASON:** Has started all four games at RT...Has helped the Packers rank No. 8 in the NFL in yards per carry (4.48).

- ▶ Vs. Chicago (Sept. 9): Started at RT and played all 60 snaps, helping to protect QB Aaron Rodgers as he connected on 20 of 30 passes (66.7 percent) for 286 yards and three TDs with no INTs for a 130.7 passer rating...Part of a line that did not allow a sack in the second half.
- ►Vs. Minnesota (Sept. 16): Started at RT and appeared on all 77 snaps, blocking for Rodgers as he completed 30 of 42 passes (71.4 percent) for 281 yards and a TD with no INTs for a 97.4 rating.
- ►At Washington (Sept. 23): Started at RT and played 28 snaps, but left the game late in the first half due to a back injury and did not return.
- ▶Vs. Buffalo (Sept. 30): Started at RT and played all 76 snaps, helping the offense register a season-high 423 yards of offense, including a season-best 141 yards on 32 carries (4.4 avg.)...Helped the Packers convert 11 of 19 third downs (57.9 pct.), with the 11 conversions the most by the team since Oct. 27, 2013 (13 at Minnesota).

#### 42 Oren Burks, LB, Rookie, Vanderbilt

- Played in 45 games with 40 starts in four seasons with the Commodores and registered 237 tackles (136 solo), 15½ tackles for a loss, 4½ sacks, five interceptions, 27 passes defensed, two forced fumbles and three fumble recoveries.
- Was named to the Butkus Award watch list in 2017 and went on to post career highs in tackles (82), solo tackles (45) and tackles for a loss (seven) in his first season at inside linebacker.
- Appeared in all 13 games with 10 starts as a junior at a linebacker/safety hybrid position, finishing with 59 tackles (40 solo), 6½ tackles for a loss and a career-best 3½ sacks.

**2018 SEASON:** Has played in two games and was inactive for two contests (shoulder)...Has posted five tackles (three solo) on defense and one on special teams.

▶Vs. Chicago (Sept. 9): Inactive (shoulder).

►Vs. Minnesota (Sept. 16): Inactive (shoulder).

► At Washington (Sept. 23): Made his NFL debut, appearing on eight plays on defense and 10 on special teams... Posted two tackles on defense (one solo).

►Vs. Buffalo (Sept. 30): Played 20 snaps on defense and registered a career-high three tackles (two solo)...Also played six snaps on special teams.

## 97 Kenny Clark, DL, 3rd Year, UCLA

- Started all 15 games he appeared in last season, leading the Green Bay defensive line in tackles (78) and ranking No. 2 in both sacks ( $4\frac{1}{2}$ ) and solo tackles (39). Also posted eight tackles for a loss, two forced fumbles, 11 QB hits, 10 QB pressures, a pass defensed and a blocked extra point.
- Registered all 4½ of his sacks in the month of December, second most among NFL defensive tackles behind only Rams DT Aaron Donald (five) and the most ever (since 1982) by a Green Bay DT in the month of December (according to STATS).
- Played in all 16 games with two starts in 2016 and registered 33 tackles (14 solo), two tackles for a loss, four QB pressures, three QB hits, two fumble recoveries and two passes defensed.
- Became the youngest player to appear in a season opener for the Packers since Arnie Herber (20 years old) in 1930.
- **2018 SEASON:** Has started all four games and leads the defensive line with 22 tackles (15 solo)...Has added a sack, three tackles for a loss (tied for No. 2 on the team), two QB hits, four QB pressures, a team-high two fumble recoveries, a forced fumble and two passes defensed...Is tied for No. 1 in the league in fumble recoveries.
- ▶Vs. Chicago (Sept. 9): Started and played 54 snaps, finishing with three tackles (two solo), a tackle for a loss, a fumble recovery, a QB pressure and a QB hit...On a third-and-1 early in the second quarter fought off a block from C Cody Whitehair to stuff RB Jordan Howard for no gain on a run up the middle as the defense forced a three-and-out...On fourth-

and-10 with just over a minute remaining and the Packers leading, 24-23, recovered a QB Mitchell Trubisky fumble at the Chicago 39 that was forced by LB Nick Perry on a sack to seal the Green Bay win.

▶Vs. Minnesota (Sept. 16): Started and appeared on 55 snaps, posting six tackles (four solo), a sack, two tackles for a loss and a pass defensed...Early in the third quarter on a third-and-4, shed a block from G Mike Remmers to bring down QB Kirk Cousins for a 7-yard sack and force a punt...The sack gave him 5.5 sacks in his last seven regular-season games...In the first quarter, brought down RB Dalvin Cook for a 2-yard loss on a run to the right...Midway through the fourth quarter, batted down a Kirk Cousins pass intended for TE Kyle Rudolph over the middle.

▶At Washington (Sept. 23): Started and played 56 of 61 snaps, matching his career high with a team-best 10 tackles (seven solo)... Midway through the second quarter, got his left hand up to bat down a QB Alex Smith pass intended for TE Jordan Reed.

►Vs. Buffalo (Sept. 30): Started and played 47 of 58 snaps, posting three tackles (two solo), a forced fumble, a fumble recovery, a season-high three QB pressures and a QB hit...Late in the fourth quarter, punched the ball out on QB Josh Allen's third-down scramble and recovered the fumble at the Green Bay 27...Helped the defense allow just 58 rushing yards on 16 carries (3.6 avg.).

#### 21 Ha Ha Clinton-Dix, S, 5th Year, Alabama

- Leads NFL safeties with 11 interceptions during the regular season since 2016.
- Started all 16 games in 2017 for the third consecutive regular season, finishing No. 3 on the team with 86 tackles and No. 2 with three interceptions.
- Was named to his first career Pro Bowl and earned second-team All-Pro
  recognition from *The Associated Press* and All-NFC honors from the PFWA
  in 2016 after leading the team with a career-high five interceptions (tied for
  No. 5 in the NFL and No. 2 among safeties).
- Set a career high with a team-leading 117 tackles (97 solo) in 2015. Also recorded a career-best three sacks, the most by a Green Bay safety in a season since Mark Roman had 3½ in 2004.

**2018 SEASON:** Has started all four games and ranks No. 2 on the team with 28 tackles (18 solo)...Is tied for No. 1 in the NFL with a team-high three interceptions and leads the team with four passes defensed.

▶Vs. Chicago (Sept. 9): Appeared on all 70 snaps, one of five Green Bay defenders to do so, and led the secondary with nine tackles (eight solo)...Early in the fourth quarter on a third-and-1, came up and brought down TE Dion Sims for no gain on a pass from QB Mitchell Trubisky to force a Chicago punt.

▶Vs. Minnesota (Sept. 16): Started and was one of four players on Green Bay's defense to play all 73 snaps, finishing with eight tackles (five solo), an interception and two passes defensed...Late in the fourth quarter, intercepted a QB Kirk Cousins pass over the middle that went off the hands of WR Laquon Treadwell...Returned the interception 24 yards to the Minnesota 13, setting up a 36-yard Mason Crosby field goal that gave the Packers a 29-21 lead.

▶ At Washington (Sept. 23): Was one of three players on Green Bay's defense to appear on all 61 snaps, posting seven tackles (three solo) and an interception...Early in the second quarter, picked off a QB Alex Smith pass intended for TE Jordan Reed near the sideline, returning the pick 1 yard to the Green Bay 45...It marked the first time in his career that he had posted an INT in back-to-back games.

▶Vs. Buffalo (Sept. 30): Started and played all 58 snaps, one of four defensive players to do so, and registered four tackles (two solo) and an interception...Midway through the third quarter, posted an INT for the third straight game, picking off QB Josh Allen's pass near the left sideline a split-second before colliding with Allen's intended target, WR Kelvin Benjamin.

#### 18 Randall Cobb, WR, 8th Year, Kentucky

• Is one of just five players in franchise history (Donald Driver, 2004-09; Sterling Sharpe, 1989-94; Antonio Freeman 1997-2000; Greg Jennings, 2008-11) to register 60-plus receptions in four consecutive seasons

(2014-17).

- Ranks No. 6 in franchise history in receptions (449), No. 12 in receiving yards (5,336) and tied for No. 11 in touchdown catches (40).
- Started all 16 games in 2014 and posted career highs in catches (91), receiving yards (1,287) and receiving TDs (12) on the way to earning his first career Pro Bowl selection (injury replacement for WR Dez Bryant).
- Set a franchise single-season record with a league-high 2,342 combined net yards in 2012, topping the previous team mark of 2,250 yards by RB Ahman Green in 2003.
- With 954 receiving yards and 964 kickoff return yards in 2012, is the only player in NFL history to post 900-plus yards in each category in the same season.

**2018 SEASON:** Has started all three games he has appeared in and ranks No. 3 on the team with 17 receptions for 194 yards (11.4 avg.) and a TD...Has also returned seven punts for 46 yards (6.6 avg.).

▶Vs. Chicago (Sept. 9): Started and played 52 snaps, leading the team with a career-high 142 receiving yards on nine catches (15.8 avg.), highlighted by a game-winning 75-yard TD grab with 2:13 remaining, the longest reception of his career...His receiving-yardage total was the most by a Packer in a season opener since WR James Lofton's 154-yard effort at Houston on Sept. 4, 1983...It marked his ninth career game with nine-plus receptions...On third-and-10 from the Green Bay 25, came out of the slot to catch a pass from QB Aaron Rodgers near the Green Bay 40 before taking it down the middle of the field and weaving to elude tackle attempts from LB Leonard Floyd and DB Adrian Amos Jr. for the 75-yard score...Finished with a career-high 110 yards on four receptions (27.5 avg.) on third down, the most by a Packer since WR Antonio Freeman posted 124 yards on five third-down receptions (24.8 avg.) vs. Tampa Bay on Oct. 10, 1999.

►Vs. Minnesota (Sept. 16): Started and appeared on 71 of 77 snaps, posting four receptions for 30 yards (7.5 avg.).

►At Washington (Sept. 23): Started and played 65 of 69 snaps, finishing with four receptions for 22 yards (5.5 avg.)...Also returned four punts for 29 yards (7.3 avg.).

►Vs. Buffalo (Sept. 30): Inactive (hamstring).

## 54 James Crawford, LB, Rookie, Illinois

- · Signed with the Packers as undrafted free agent on Aug. 8.
- Played in 36 games during four seasons at Illinois, recording 80 tackles (39 solo), 10.5 tackles for a loss, four sacks, four forced fumbles, three fumble recoveries and six passes defensed.
- He served as a team captain as a senior and was named All-Big Ten honorable mention by the league's coaches.

**2018 SEASON:** Has appeared in all four games, seeing time primarily on special teams...Has posted an assisted tackle on defense and one tackle on special teams.

►Vs. Chicago (Sept. 9): Appeared on 15 plays on special teams in his NFL debut.

▶Vs. Minnesota (Sept. 16): Played 19 snaps on special teams.

► At Washington (Sept. 23): Appeared on 17 plays on special teams. ► Vs. Buffalo (Sept. 30): Played 14 snaps on special teams and one on defense...Registered a tackle on special teams and an assisted tackle on defense

# 2 Mason Crosby, K, 12th Year, Colorado

- With 1,383 career points, ranks No. 1 on the all-time franchise scoring list, having surpassed K Ryan Longwell (1,054) in 2015 in Week 2. Ranks No. 7 among active players in career scoring.
- Is the all-time franchise leader in field goals (287), 50-yard field goals (31) and extra points (522).
- Has kicked the seven longest field goals in franchise history (58-yarder in 2011, two 57-yarders in 2013, 56-yarders in 2010, 2011 and 2015, 55-yarder in 2014).
- Has not missed a game in his career, playing in 180 straight contests in the regular season, the third-longest streak in franchise history (QB Brett Favre, 255; T Forrest Gregg, 187).

- Registered a franchise-record 10 straight 100-point seasons (2007-16), one of only three players in NFL history to register 100-plus points in 10-plus consecutive seasons (Jason Elam, 16, 1993-2008; Adam Vinatieri, 13, 1996-2008).
- Set a franchise record with 23 consecutive field goals made (2010-11), topping Chris Jacke's mark of 17 straight in 1993.
- **2018 SEASON:** Has connected on 10 of 11 field goals and 10 of 11 extra points, ranking tied for No. 6 in the league in scoring with 38 points...Is tied for No. 10 in the league with 15 touchbacks.
- ▶Vs. Chicago (Sept. 9): Connected on his lone FG attempt of the evening, a 42-yarder late in the third quarter, and all three extra points, including the game winner with 2:13 remaining following WR Randall Cobb's 75-yard TD catch...Recorded four touchbacks on five kickoffs.
- ▶Vs. Minnesota (Sept. 16): Matched his career high and tied the single-game franchise record with five field goals (37, 40, 31, 48, 36)... Finished with a career-high 17 points, the most by a Packers kicker since Ryan Longwell recorded 17 at Arizona on Sept. 24, 2000...Recorded six touchbacks on kickoffs, tied for the second-best single-game total of his career.
- ►At Washington (Sept. 23): Connected on his long FG attempt of the afternoon, a 41-yarder early in the second quarter, and both extra points... Posted two touchbacks on four kickoffs.
- ▶Vs. Buffalo (Sept. 30): Became just the second player in franchise history (Longwell, at Atlanta, Nov. 13, 2005) to connect on two field goals of 50-plus yards in a regular-season game (two 52-yarders)...Became the first player to accomplish the feat at Lambeau Field...Made the first 52-yarder as time expired in the first half and added the second one with just under two minutes remaining in the game...Added a 39-yard FG and three touchbacks on five kickoffs.

#### 76 Mike Daniels, DL, 7th Year, Iowa

- Was selected to his first career Pro Bowl in 2017, having initially been named a first alternate before being selected as an injury replacement for Rams DT Aaron Donald.
- In 2017, started all 14 games he appeared in and registered a career-high 72 tackles (42 solo), 11 tackles for a loss (tied for No. 2 on the team), five sacks (No. 3 on the team), a forced fumble, 14 QB hits (No. 3 on the team) and seven QB pressures.
- Named an alternate for the Pro Bowl in 2016 after starting all 16 games and registering 44 tackles (29 solo), four sacks, a fumble recovery, 14 QB hits (No. 3 on the team), 14 pressures (tied for No. 2 on the team) and nine tackles for a loss (tied for No. 2 on the team).
- Led the defensive line with 16 starts, 66 tackles (40 solo) and four sacks in 2015. Ranked No. 3 on the team in QB hits (12) and No. 2 in pressures (22), and was named an alternate for the Pro Bowl for the first time in his
- **2018 SEASON:** Has played in all four games with three starts and has registered nine tackles (six solo), a sack, a tackle for a loss, a team-high three QB hits and two QB pressures.
- ▶Vs. Chicago (Sept. 9): Appeared on 33 plays and registered four tackles (three solo) and a sack...Midway through the fourth quarter, chased down QB Mitchell Trubisky as he scrambled to his left for a zero-yard sack at the Chicago 32.
- ►Vs. Minnesota (Sept. 16): Started and played 45 snaps, finishing with three tackles (one solo) as the defense limited the Vikings to 68 rushing yards on 18 carries (3.8 avg.).
- ►At Washington (Sept. 23): Started and played 49 of 61 snaps, finishing with a solo tackle and a QB hit.
- ▶Vs. Buffalo (Sept. 30): Started and played 35 snaps, recording a solo tackle and a QB hit...On a third-and-15 in the second quarter, drove back T Dion Dawkins to hit QB Josh Allen's arm as his pass intended for WR Kelvin Benjamin fell short...Helped the defense allow just 58 rushing yards on 16 carries (3.6 avg.).

## 11 Trevor Davis, WR, 3rd Year, California

- Posted a 12.2-yard average on punt returns from 2016-17, good for No. 2 in the NFL (min. 30 att.) behind only Chiefs WR Tyreek Hill (12.4).
- Joined Hill as the only players in the league to have a punt return of 55-plus yards in both of the last two seasons (2016-17).
- Played in all 16 games in 2017, ranking No. 3 in the NFL in punt-return average (12.0 avg.) and No. 8 in the NFL in kickoff-return average (22.8 avg.).
- Among players with 20-plus punt returns in a season, his 12.0-yard average on punt returns last season ranks No. 6 in franchise history.
- Ranked No. 4 in the NFL in total yards on kick returns in 2017 with 996, the most by a Packer since WR Randall Cobb posted 1,256 yards in 2012. **2018 SEASON:** Was placed on injured reserve (hamstring) on Sept. 11 after being inactive in Week 1.
- ►Vs. Chicago (Sept. 9): Inactive (hamstring).

## 51 Kyler Fackrell, LB, 3rd Year, Utah State

- Played in all 16 games with two starts in 2017, seeing time on defense and special teams. Posted 34 tackles (23 solo), six tackles for a loss, three sacks, a fumble recovery, nine QB hits and 20 QB pressures (tied for No. 2 on the team). Added three tackles on special teams.
- Appeared in 13 games as a rookie, seeing time on defense and special teams. Was tied for No. 2 on the team with nine tackles on special teams.
- Recorded nine tackles (all solo), two sacks, a forced fumble, six QB pressures, a QB hit and a pass defensed in the 2016 regular season.
- **2018 SEASON:** Has played in all four games and has posted nine tackles (six solo) and a team-high three sacks...Has added a tackle on special teams
- ▶Vs. Chicago (Sept. 9): Appeared on four plays on defense and 22 on special teams...Registered an assisted tackle on defense and a tackle on special teams.
- ►Vs. Minnesota (Sept. 16): Played 13 snaps on defense and 28 on special teams, finishing with a solo tackle on defense.
- ► At Washington (Sept. 23): Appeared on 23 snaps on defense and 15 on special teams...Recorded two tackles (one solo) on defense.
- ▶Vs. Buffalo (Sept. 30): Played 26 snaps on defense and registered a career-high three sacks, with all three coming in the fourth quarter... Became the first Packer to register three sacks in the fourth quarter since Kabeer Gbaja-Biamila had three at Chicago on Jan. 2, 2005...His first sack came early in the fourth quarter when he was credited with a 10-yard sack as QB Josh Allen fell down...Posted two sacks on the final three plays of the game, beating T Jordan Mills to bring down Allen for a 6-yard loss and then beating Vladimir Ducasse to get to Allen for an 8-yard sack...Finished the game with five tackles (four solo).

## 93 Reggie Gilbert, LB, 1st Year, Arizona

- Originally signed by Green Bay as an undrafted free agent on May 6, 2016. Was on the Packers' practice squad for his entire rookie season in 2016 and the first 15 weeks of the 2017 season before being elevated to the active roster on Dec. 2.
- Played in two games last season and registered three tackles (two solo), a sack, five quarterback pressures and three QB hits...Was tied with LB Kyler Fackrell for the most QB pressures on the team (five) over the final two games.
- Started 47 of 57 games played at Arizona, compiling 143 tackles (89 solo), 27 tackles for a loss, 14 sacks, three forced fumbles and two fumble recoveries.
- **2018 SEASON:** Has played in all four games and has recorded 10 tackles (seven solo), 1.5 sacks (tied for No. 2 on the team), two QB hits and seven QB pressures (No. 2 on the team)...Has added a tackle on special teams.
- ►Vs. Chicago (Sept. 9): Played 37 snaps on defense and led the team with four QB pressures...Added two solo tackles.
- ►Vs. Minnesota (Sept. 16): Appeared on 34 plays on defense and registered a half-sack, two QB hits and a QB pressure...On a third-and-10

midway through the first quarter, shed a block from G Mike Remmers for a shared 6-yard sack of QB Kirk Cousins with CB Jaire Alexander to force a punt.

- ► At Washington (Sept. 23): Played 24 snaps on defense and recorded three tackles (two solo).
- ▶Vs. Buffalo (Sept. 30): Appeared on 25 plays on defense and registered four tackles (three solo), a sack and two QB pressures...Late in the third quarter, came off the left side and beat T Jordan Mills to get to QB Josh Allen for a 7-yard sack on third down...Added a tackle on special teams.

## 80 Jimmy Graham, TE, 9th Year, Miami

- Is the only tight end in league history to have two seasons with 1,200-plus receiving yards and 10-plus receiving touchdowns (2011, 2013) and is the only TE to register four consecutive seasons with 85-plus catches (2011-14).
- Ranks No. 4 in NFL history among tight ends with 70 career TD catches and ranks No. 3 in the league in TD receptions among all players since entering the NFL in 2010.
- Has been selected to five career Pro Bowls (2011, 2013-14, 2016-17) and earned first-team All-Pro honors from The Associated Press in 2013.
- Has posted four seasons with 10-plus TD catches, tied for No. 2 in league annals among TEs behind only Patriots TE Rob Gronkowski (five).
- **2018 SEASON:** Has started all four games and has posted 16 receptions for 169 yards (10.6 avg.) and a TD...Is tied for No. 7 in the league in receptions among tight ends.
- ►Vs. Chicago (Sept. 9): Started and played 59 of 60 snaps in his Green Bay debut, posting two receptions for 8 yards (4.0 avg.).
- ▶Vs. Minnesota (Sept. 16): Started and played 58 snaps, leading the team with 95 receiving yards on six receptions (15.8 avg.)...It marked his best single-game receiving-yardage total since Nov. 7, 2016, when he was with Seattle (103 yards on eight catches vs. Buffalo)...Early in the third quarter on a third-and-3, hauled in a pass from QB Aaron Rodgers on a wheel route for a 34-yard gain down the left sideline to the Minnesota 48... Added a 27-yard grab late in regulation, finding an opening on the sideline to catch a pass from a scrambling Rodgers at the Minnesota 37.
- ► At Washington (Sept. 23): Started and appeared on 64 of 69 snaps, finishing with five receptions for 45 yards (9.0 avg.), with two of the catches picking up first downs...Caught a 13-yard pass from Rodgers on Green Bay's opening drive of the second half to convert a third-and-10 that set up Rodgers' 2-yard TD pass to WR Davante Adams on the next play.
- ▶Vs. Buffalo (Sept. 30): Started and played 54 of 76 snaps, hauling in three passes for 21 yards (7.0 avg.) and a TD...Capped off the Packers' second drive with a 3-yard TD catch, his first in a Green Bay uniform, hauling in a pass from Rodgers in the flat and taking it in for the score...Made a 13-yard reception over the middle early in the fourth quarter to convert a third-and-6.

#### 36 Raven Greene, S, Rookie, James Madison

- Started 39 of 58 games played in five years for the Dukes, amassing 292 tackles (161 solo) and five tackles for a loss. Posted 34 passes defensed as well as 14 interceptions for 258 return yards, both school record.
- Was a first-team All-Colonial Athletic Association honoree as a fifth-year senior in 2017 after posting 82 tackles (44 solo), five interceptions, 12 passes defensed, a forced fumble and a fumble recovery.
- **2018 SEASON:** Has played in two games on special teams and was inactive for the other two contests.
- ►Vs. Chicago (Sept. 9): Inactive (healthy scratch).
- ►Vs. Minnesota (Sept. 16): Inactive (healthy scratch).
- ►At Washington (Sept. 23): Made his NFL debut, appearing on 13 plays on special teams.
- ▶Vs. Buffalo (Sept. 30): Played 12 snaps on special teams.

#### 31 Davon House, CB, 8th Year, New Mexico State

- Rejoined the Packers in 2017 and started all 12 games he appeared in, recording 49 tackles (42 solo), three tackles for a loss, a sack, an interception and nine passes defensed (No. 4 on the team).
- Appeared in 16 games with four starts in 2016 for Jacksonville and finished with 16 tackles (13 solo).
- Started a career-best 15 of 16 games played for the Jaguars in 2015, setting career highs in tackles (60), solo tackles (49), passes defensed (23) and interceptions (four). His 23 passes defensed set a franchise single-season record.

**2018 SEASON:** Played in three games, seeing time on defense and special teams...Was placed on injured reserve (shoulder) on Sept. 26.

- ▶Vs. Chicago (Sept. 9): Appeared on 15 plays on special teams.
- ►Vs. Minnesota (Sept. 16): Played 24 snaps on defense, seeing increased time after CB Kevin King (groin) left the game.
- ►At Washington (Sept. 23): Appeared on six plays on defense and 13 on special teams.

#### 22 Darius Jackson, RB, 3rd Year, Eastern Michigan

- Was signed by the Packers from the Dallas Cowboys' practice squad on Sept. 3. Was originally selected by the Cowboys in the sixth round (No. 216 overall) of the 2016 NFL Draft.
- Was a gameday inactive for Dallas for 13 games before being released on Dec. 13, 2016. Was claimed off waivers by the Cleveland Browns and was a gameday inactive for the final three games of that season.
- Spent the 2017 season with Cleveland on injured reserve (knee) before being released by the Browns on May 3. Re-signed with Dallas on May 30. **2018 SEASON:** Has appeared in two games, seeing time on special teams, and was inactive for two contests.
- ► Vs. Chicago (Sept. 9): Played six snaps on special teams in the first NFL regular-season action of his career.
- ▶Vs. Minnesota (Sept. 16): Appeared on 14 plays on special teams.
- ► At Washington (Sept. 23): Inactive (healthy scratch).
- ►Vs. Buffalo (Sept. 30): Inactive (healthy scratch).

# 37 Josh Jackson, CB, Rookie, Iowa

- Played in 39 games with 14 starts in three seasons at lowa, registering 66 tackles (52 solo), 32 passes defensed, eight interceptions, a forced fumble and 168 interception return yards with two touchdowns.
- Named a permanent team captain on defense in 2017 and was a consensus first-team All-American as well as first-team All-Big Ten by league's coaches and media.
- Set career highs as a junior in '17 in games started (13), tackles (48), solo tackles (34), passes defensed (26, No. 1 in the nation), interception return yards (168, No. 2 in the nation) and forced fumbles (one), while his career-best eight interceptions led the nation and tied the single-season school record.
- **2018 SEASON:** Has played in all four games with two starts and has posted 17 tackles (10 solo), a tackle for a loss, a QB pressure, three passes defensed (tied for No. 2 on the team) and a recovery of a blocked punt for a TD...Has added a tackle on special teams.
- ▶Vs. Chicago (Sept. 9): Started as the third CB in his NFL debut, becoming the first Green Bay rookie cornerback to start in Week 1 since Sam Shields in 2010...Registered three tackles (all solo) and a pass defensed...Late in the third quarter, came up to stop RB Tarik Cohen for a 1-yard loss on a screen pass.
- ▶Vs. Minnesota (Sept. 16): Appeared on 34 plays on defense and 16 on special teams, finishing with three tackles (two solo)...Midway through the first quarter, recovered a Matt Wile punt that had been blocked by WR Geronimo Allison, catching the ball in the front of the end zone for the score...Became the first Packer to score on a blocked punt since LB Dezman Moses vs. Jacksonville on Oct. 28, 2012...Also registered a tackle on special teams.
- ►At Washington (Sept. 23): Played 37 snaps on defense and 11 on special teams...Posted four tackles (one solo) and a QB pressure.

▶Vs. Buffalo (Sept. 30): Started as the third CB and played 49 of 58 snaps, recording a career-best seven tackles (four solo) and a career-high two passes defensed...Late in the first half, broke up a QB Josh Allen pass intended for WR Kelvin Benjamin near the sideline...Early in the fourth quarter, broke up a deep pass over the middle intended for WR Zay Jones on third down.

#### 33 Aaron Jones, RB, 2nd Year, Texas-El Paso

- Rushed for 448 yards and four TDs on 81 carries as a rookie in 2017, a 5.53-yard rushing average that ranks No. 6 in franchise single-season history (min. 75 att.).
- Among running backs with 75-plus rushing attempts, ranked No. 2 in the NFL last season in rushing average behind only Saints RB Alvin Kamara (6.07 avg.).
- Registered two 125-yard rushing games in 2017, tied for the most in franchise history by a Green Bay rookie (John Brockington, 1971; Eddie Lacv. 2013).
- **2018 SEASON:** Has played in two games and has rushed for 107 yards on 17 carries (6.3 avg.) with two catches for 22 yards...Among RBs with 15-plus carries, ranks No. 3 in the league in yards per carry (6.29)...Was on the reserve/suspended list for the first two games of the season.
- ►At Washington (Sept. 23): Made his season debut, appearing on 17 plays and posting 42 rushing yards on just six carries (7.0 avg.)...Three of the carries picked up first downs, including a 17-yard carry up the middle in the third quarter.
- ▶Vs. Buffalo (Sept. 30): Led the team with 65 rushing yards and a TD on 11 carries (5.9 avg.)...Posted a 30-yard run down the left sideline late in the first quarter, the second-longest carry of his career behind only his 46-yard TD run vs. New Orleans on Oct. 22, 2017...Later on the drive, picked up 17 yards on a screen pass and then capped it off with a 3-yard TD run two plays later.

#### 27 Josh Jones, S, 2nd Year, North Carolina State

- One of three Green Bay rookies to play in all 16 games in 2017 (RB Jamaal Williams and P Justin Vogel), and ranked No. 4 on the team with 64 solo tackles. His six special teams tackles tied for No. 2 on the Packers.
- Started seven contests and posted 71 tackles, five tackles for a loss, two sacks, three QB pressures, two QB hits, an interception and seven passes defensed as a rookie.
- In his first career start (Week 3 vs. Cincinnati), posted a career-high 11 tackles (10 solo) and became the first rookie defensive back in team history (since 1982) to record two sacks in a game.
- **2018 SEASON:** Has played in one game, seeing time on special teams and posting one tackle...Was inactive for the first three games due to injury.
- ►Vs. Chicago (Sept. 9): Inactive (ankle).
- ►Vs. Minnesota (Sept. 16): Inactive (ankle).
- ►At Washington (Sept. 23): Inactive (ankle).
- ►Vs. Buffalo (Sept. 30): Appeared on 15 plays on special teams in his season debut and registered a tackle.

# 84 Lance Kendricks, TE, 8th Year, Wisconsin

- Has appeared in 113 games since 2011, the most in the league among active tight ends over that span.
- Played in all 16 games with nine starts in his first season with the Packers in 2017, the fourth time in his seven NFL seasons that he appeared in every game (played in 15 games in the other three).
- Started a career-high 16 games for the Los Angeles Rams in 2016 and posted a career-best 50 receptions for 499 yards (10.0 avg.) and two TDs, becoming just the fifth tight end in franchise history to register 50-plus catches in a season.
- Posted 17 TD catches during his six seasons with the Rams, the second most by a TE in franchise history behind only Damone Johnson (18, 1986-92).

**2018 SEASON:** Has appeared in all four games and has three receptions for 22 yards (7.3 avg.).

- ►Vs. Chicago (Sept. 9): Appeared on 19 plays and posted a 13-yard reception.
- ►Vs. Minnesota (Sept. 16): Played 27 snaps and caught one pass for 4 yards.
- ►At Washington (Sept. 23): Appeared on 10 plays on offense and three on special teams.
- ▶Vs. Buffalo (Sept. 30): Played a season-high 35 snaps on offense, posting a 5-yard reception to convert a third-and-1 in the fourth quarter... Recovered a RB Ty Montgomery fumble late in the fourth quarter to retain possession for the Packers...Helped the offense rack up a season-high 141 rushing yards on 32 carries (4.4 avg.)...On RB Aaron Jones' 30-yard, came from the backfield to block LB Ramon Humber and clear a big hole for Jones.

## 20 Kevin King, CB, 2nd Year, Washington

- Appeared in nine games with five starts as a rookie in 2017, registering 31 tackles (23 solo), a tackle for a loss and eight passes defensed (No. 5 on the team) before being placed on injured reserve (shoulder) on Dec. 6.
- Despite being limited to nine games due to injury, his five starts were the third most among Packers rookies in 2017 (S Josh Jones and RB Jamaal Williams both had seven).
- Played in all 48 games with 35 starts in his four seasons at Washington and registered 165 tackles (107 solo), 8½ tackles for a loss, six interceptions, 28 passes defensed, two forced fumbles and two fumble recoveries. **2018 SEASON:** Has started two games and has recorded six tackles (four solo) and a tackle for a loss...Has been inactive for two contests due to injury.
- ▶Vs. Chicago (Sept. 9): Started and was one of five Green Bay defenders to appear on all 70 snaps, finishing with three tackles (all solo)...Late in the first half, came up to stop WR Taylor Gabriel for a 2-yard loss on a swing pass from QB Mitchell Trubisky.
- ►Vs. Minnesota (Sept. 16): Started and played 26 snaps before departing the game late in the first half due to a groin injury...Posted three tackles (one solo).
- ► At Washington (Sept. 23): Inactive (groin).
- ▶Vs. Buffalo (Sept. 30): Inactive (groin).

# 9 DeShone Kizer, QB, 2nd Year, Notre Dame

- Started 15 games for the Cleveland Browns as a rookie in 2017, completing 255 of 476 passes (53.6 percent) for 2,894 yards and 11 TDs.
- Became the third-youngest NFL quarterback to start in Week 1 since 1963.
- Rushed for 419 yards and five TDs on 77 attempts (5.4 avg.) last season, becoming just the fourth rookie QB in NFL history to register 400-plus rushing yards and five-plus rushing TDs (Vince Young, Cam Newton, Robert Griffin III).
- Was tied for No. 3 in the league among all QBs with the five rushing TDs, which was the most by a Browns QB since Mike Phipps had five in 1972. His 419 rushing yards set a single-season team record among QBs.
- Tied a Browns single-game rookie record with three TD passes vs. Green Bay last season in Week 14 and threw for 314 yards in Week 17 at Pittsburgh, the fifth most in a game by a Cleveland rookie.
- **2018 SEASON:** Has played in one game, completing 4 of 7 passes for 55 yards with an INT for a 42.9 passer rating...Dressed, but did not play, in the other three contests..
- ▶Vs. Chicago (Sept. 9): Took over for injured QB Aaron Rodgers for the final three drives of the first half, completing 4 of 7 pases for 55 yards with an INT for a 42.9 passer rating...Connected with WR Randall Cobb on a 29-yard completion to the Chicago 21 in the second quarter on third down.
- ►Vs. Minnesota (Sept. 16): Dressed, but did not see any action as the backup QB.
- ► At Washington (Sept. 23): Did not see any action as the No. 2 QB. ► Vs. Buffalo (Sept. 30): Dressed, but did not see any time as the No. 2 QB.

#### 89 Marcedes Lewis, TE, 13th Year, UCLA

- Appeared in 170 games for the Jacksonville Jaguars during his 12 seasons with the team (2006-17), the third most in franchise history.
   Played in either 15 or 16 regular-season games in nine of his seasons in Jacksonville.
- Finished his career with the Jaguars ranked No. 3 in team history in receiving yards (4,502) and receptions (375) and No. 2 in receiving TDs (33), tops among tight ends in all three categories.
- Was named to the Pro Bowl in 2010, the first tight end in team history to be honored, after posting career highs in receptions (58), receiving yards (700) and receiving TDs (10).
- Ranked No. 1 among NFL tight ends with an average of 16.2 yards per catch in 2009, the top mark by an NFL tight end (min. 32 rec.) since Jaguars TE Ernest Wilford registered a 16.6-yard average in 2005.
- Helped block for the top four single-season rushing-yardage totals in franchise history (2006-07, 2010, 2017). In 2017, helped the Jaguars lead the league in rushing (141.4 ypg) for the first time in franchise history.
- **2018 SEASON:** Has played in all four games, seeing time on offense and special teams.
- ►Vs. Chicago (Sept. 9): Played seven snaps on offense and four on special teams in his Green Bay debut.
- ►Vs. Minnesota (Sept. 16): Appeared on 14 plays on offense and eight on special teams.
- ►At Washington (Sept. 23): Played seven snaps on offense and four on special teams.
- ►Vs. Buffalo (Sept. 30): Appeared on 17 plays on offense and five on special teams.

#### 70 Alex Light, T/G, Rookie, Richmond

- Started 38 of 44 games played in four seasons for the Spiders, earning first-team All Colonial Athletic Association honors as a senior in 2017.
- Started all 11 games in 2017, seeing time at both tackle and guard, and blocked for an offense that gained 4,980 yards and protected QB Kyle Lauletta, the CAA Offensive Player of the Year and a fourth-round pick of the N.Y. Giants in 2018.

**2018 SEASON:** Has been inactive for all three games.

▶Vs. Chicago (Sept. 9): Inactive (healthy scratch).

**▶Vs. Minnesota (Sept. 16):** Inactive (healthy scratch).

► At Washington (Sept. 23): Inactive (healthy scratch).

►Vs. Buffalo (Sept. 30): Inactive (healthy scratch).

## 63 Corey Linsley, C, 5th Year, Ohio State

- Has started at center in all 58 contests he has played in during his first four-plus seasons in the NFL.
- Was the only player on offense to play every snap for the Packers in 2017, the second time in his career that he had accomplished that feat (also 2014).
- Started every game in 2014, becoming the first rookie center to open every game for the Packers since the league went to a 16-game schedule in 1978.
- Was named to the PFWA's All-Rookie team in '14, the first Green Bay center to be honored since its inception in 1974.
- **2018 SEASON:** Has started all four games at C and has played every offensive snap...Has helped the Packers rank No. 8 in the NFL in yards per carry (4.48).
- ▶Vs. Chicago (Sept. 9): Started at C and played all 60 snaps, helping to protect QB Aaron Rodgers as he connected on 20 of 30 passes (66.7 percent) for 286 yards and three TDs with no INTs for a 130.7 passer rating...Part of a line that did not allow a sack in the second half.
- ▶Vs. Minnesota (Sept. 16): Started at C and appeared on all 77 snaps, blocking for Rodgers as he completed 30 of 42 passes (71.4 percent) for 281 yards and a TD with no INTs for a 97.4 rating.
- ►At Washington (Sept. 23): Started at C and played all 69 snaps, helping the Packers rush for 100 yards on just 17 carries (5.9 avg.), the fewest attempts by Green Bay in a 100-yard rushing game since Oct. 18,

2015, vs. San Diego (17-133)...Blocked for Rodgers as he posted his third straight game without an INT (27 of 44, 265 yards, two TDs, 93.5 rating). ▶Vs. Buffalo (Sept. 30): Started at C and played all 76 snaps, helping the offense register a season-high 423 yards of offense, including a season-best 141 yards on 32 carries (4.4 avg.)...Helped the Packers convert 11 of 19 third downs (57.9 pct.), with the 11 conversions the most by the team since Oct. 27, 2013 (13 at Minnesota).

#### 94 Dean Lowry, DL, 3rd Year, Northwestern

- Played in all 16 games with 11 starts in 2017 and registered 34 tackles (22 solo), two sacks, seven tackles for a loss, a fumble recovery for a touchdown, two passes defensed, eight quarterback hits and six QB pressures.
- Earned NFC Defensive Player of the Week (13) honors after recording four tackles (all solo), a sack, a QB pressure, a QB hit and a fumble recovery he returned 62 yards for a touchdown. Became just the seventh Green Bay player (since 1982) to register a sack and a defensive TD in the same game.
- Saw action in 15 games as a rookie and registered 14 tackles (eight solo), two sacks, three tackles for a loss, nine QB pressures and three QB hits. Also appeared in all three postseason contests and posted two tackles (one solo) and a QB pressure.
- **2018 SEASON:** Has played in all four games with one start and has registered eight tackles (five solo), two tackles for a loss and five QB pressures.
- ►Vs. Chicago (Sept. 9): Appeared on 15 plays on defense and posted a solo tackle, bringing down QB Mitchell Trubisky for a 3-yard loss on a fourth-quarter run.
- ►Vs. Minnesota (Sept. 16): Played 18 snaps on defense and 14 on special teams...Recorded two tackles (both solo), including a tackle for a loss
- ►At Washington (Sept. 23): Appeared on 24 plays on defense and nine on special teams...Registered two tackles (one solo) on defense.
- ►Vs. Buffalo (Sept. 30): Made his first start of the season, opening at DE and playing 36 snaps...Posted three tackles (one solo) and was tied for the team lead with three QB pressures...Helped the defense allow just 58 rushing yards on 16 carries (3.6 avg.).

#### 50 Blake Martinez, LB, 3rd Year, Stanford

- Started all 16 games in 2017 and registered a team-high 158 tackles (107 solo), a team-best 12 tackles for a loss, a sack, a forced fumble, two fumble recoveries, an interception, four QB pressures, four QB hits and 11 passes defensed (No. 2 on the team). His tackle total ranks No. 8 in team history (since 1975) for a single season.
- Registered a double-digit tackle total in eight games in 2017.
- Played in 13 games with nine starts at ILB as a rookie in 2016 and ranked No. 5 on the team with 62 tackles (46 solo), a sack, four tackles for a loss, two QB hits, two QB pressures, an interception and five passes defensed.
- Part of a run defense that ranked No. 8 in the league in rushing yards allowed per game (94.7) and No. 7 in runs of 10-plus yards allowed (37) in 2016.
- **2018 SEASON:** Has started all four games at ILB and leads the team with 33 tackles (24 solo)...Is tied for No. 2 on the team with three passes defensed and has added a sack, three tackles for a loss (tied for No. 2 on the team) and four QB pressures.
- ▶Vs. Chicago (Sept. 9): Was one of five Green Bay defenders to appear on all 70 snaps...Recorded five tackles (four solo), a pass defensed and a QB pressure...On third-and-goal from the 3 late in the first quarter, came up to bring down WR Taylor Gabriel for a 5-yard loss on a swing pass from QB Mitchell Trubisky, forcing the Bears to settle for a field goal.
- ▶Vs. Minnesota (Sept. 16): Started and played all 73 snaps, one of four players on Green Bay's defense to do so...Registered eight tackles (six solo) and a pass defensed...Midway through the second quarter on a third-and-10, broke up a pass over the middle intended for WR Stefon Diggs to force a Minnesota punt.

- ►At Washington (Sept. 23): Was one of three players on Green Bay's defense to play all 61 snaps, finishing with nine tackles (five solo), a teamhigh two QB pressures and a pass defensed...Late in the third quarter, perfectly timed his hit on RB Chris Thompson to break up a screen pass from QB Alex Smith.
- ▶Vs. Buffalo (Sept. 30): Played all 58 snaps, one of four Green Bay defenders to do so, and posted a team-high 11 tackles (nine solo), a sack, two tackles for a loss and a QB pressure...Late in the first half, brought down RB Chris Ivory for a 2-yard loss on a run to the left...Early in the fourth quarter, came up the middle on a blitz and wrapped up QB Josh Allen for an 8-yard sack.

## 52 Clay Matthews, LB, 10th Year, Southern California

- Ranks No. 1 on the Packers' all-time list (since 1982) with 80.5 career sacks and is tied for No. 1 in franchise history (since 1982) with four 10-sack seasons (DEs Reggie White and Kabeer Gbaja-Biamila).
- Earned six Pro Bowl selections in his first nine seasons, two more than any Packers linebacker and tied with White for the second-most selections by a defensive player in team history, trailing only S Willie Wood (eight).
- Has 11 sacks in 15 career playoff games, the most in franchise postseason history (since 1982) and tied for No. 5 in NFL playoff history.
- Joined Carolina Panthers DE Julius Peppers (84 and seven) as the only players in the NFL with 80-plus sacks (80) and five-plus interceptions (six) from 2009-17.
- Named first-team All-Pro by *The Associated Press* in 2010, the first Green Bay LB to earn that honor since Tim Harris in 1989. Finished second to Pittsburgh safety Troy Polamalu in the *AP's* Defensive Player of the Year voting in 2010.
- 2018 SEASON: Has started all four games at OLB and has recorded 12 tackles (eight solo), a half-sack, a team-high eight QB pressures and two OB hits.
- ►Vs. Chicago (Sept. 9): Started and appeared on 60 of 70 snaps, finishing with a solo tackle and three QB pressures.
- ►Vs. Minnesota (Sept. 16): Started and played 56 of 70 snaps, posting three tackles (two solo), two QB pressures and a QB hit.
- ►At Washington (Sept. 23): Started and played 39 snaps, recording two tackles (both solo) and a QB hit...On third down on Washington's second series, drilled QB Alex Smith to force an incomplete pass and a three-and-out.
- ▶Vs. Buffalo (Sept. 30): Started and played 37 snaps, posting six tackles (three solo) and three QB pressures (tied for team lead)...Early in the second quarter, came free from the left side to bring down QB Josh Allen for a shared 9-yard sack with LB Nick Perry.

## 64 Justin McCray, G, 2nd Year, Central Florida

- Played in 13 games with eight starts (five at RT, two at LG, one at RG) last season. Became the first Green Bay offensive lineman to start games at three different positions since Jason Spitz and Daryn Colledge in 2008.
- Helped the offense rank No. 3 in red-zone scoring (61.9 percent) and No. 5 in yards per carry (4.47 avg.) last season.
- Was in the starting lineup for three of Green Bay's top four rushing performances last season (181 vs. New Orleans, 160 at Dallas, 160 at Chicago).
- Was a four-year letterman at Central Florida, appearing in 45 games with 32 starts (23 at RG, nine at RT). Started all 27 games over his final two seasons.
- **2018 SEASON:** Has started all three games he has appeared in at RG... Has helped the Packers rank No. 8 in the NFL in yards per carry (4.48)... Has been inactive for one contest (shoulder).
- ▶Vs. Chicago (Sept. 9): Started at RG and played all 60 snaps, helping to protect QB Aaron Rodgers as he connected on 20 of 30 passes (66.7 percent) for 286 yards and three TDs with no INTs for a 130.7 passer rating...Part of a line that did not allow a sack in the second half.
- ▶Vs. Minnesota (Sept. 16): Started at RG and appeared on all 77 snaps, blocking for Rodgers as he completed 30 of 42 passes (71.4 per-

cent) for 281 yards and a TD with no INTs for a 97.4 rating.

▶ At Washington (Sept. 23): Started at RG and played 56 of 69 snaps before departing in the fourth quarter due to a shoulder injury...Helped the Packers rush for 100 yards on just 17 carries (5.9 avg.), the fewest attempts by Green Bay in a 100-yard rushing game since Oct. 18, 2015, vs. San Diego (17-133)...Blocked for Rodgers as he posted his third straight game without an INT (27 of 44, 265 yards, two TDs, 93.5 rating).

▶Vs. Buffalo (Sept. 30): Inactive (shoulder).

#### 88 Ty Montgomery, RB, 4th Year, Stanford

- Among running backs with 150-plus rushing attempts since 2016, ranks No. 3 in the league with an average of 4.89 yards per carry over that span.
- Made the transition from WR to RB in 2016, appearing in 15 games with six starts and leading the team with 457 rushing yards and three TDs on just 77 carries (5.9 avg.).
- Among NFL running backs with 75-plus carries, ranked No. 1 in the league in 2016 with an average of 5.94 yards per carry. That average also ranks No. 2 in franchise single-season history (min. 75 att.) behind only QB Tobin Rote's 6.88-yard average in 1951 (76-523).
- Was the only player in the NFL with 75-plus rushing attempts, 40-plus receptions and 15-plus kickoff returns in 2016, also becoming the first player in team history to eclipse each of those marks in a season.
- **2018 SEASON:** Has appeared in all four games and has 72 rushing yards on 16 carries (4.5 avg.) along with 11 receptions for 135 yards (12.3 avg.)...Among running backs with 10-plus catches, ranks No. 3 in the league in yards per reception...Has also returned three kickoffs for 72 yards (24.0 avg.).
- ►Vs. Chicago (Sept. 9): Played 23 snaps on offense, carrying the ball twice for 7 yards (3.5 avg.) and hauling in two passes for 21 yards (10.5 avg.)...Also returned two kickoffs for 47 yards (23.5 avg.).
- ►Vs. Minnesota (Sept. 16): Appeared on 26 plays on offense, rushing for 31 yards on five carries (6.2 avg.) with a 9-yard reception.
- ► At Washington (Sept. 23): Played 20 snaps on offense, carrying the ball four times for 16 yards (4.0 avg.) with a season-high six catches for 49 yards (8.2 avg.)...Also had one kickoff return for 25 yards.
- ▶Vs. Buffalo (Sept. 30): Appeared on 20 plays on offense, posting 18 yards on five carries (3.6 avg.) and 56 yards on two receptions (28.0 avg.)...Had a career-long 43-yard reception in the first quarter, surpassing his previous long of 31 yards vs. St. Louis on Oct. 11, 2015...Came out of the backfield on a wheel route and found an opening down the left sideline for the 43-yard gain down to the Buffalo 7 to set up TE Jimmy Graham's 3-yard TD catch three plays later.

#### 82 J'Mon Moore, WR, Rookie, Missouri

- Earned second-team All-Southeastern Conference honors in 2016 (*The Associated Press*) and 2017 (*AP* and coaches).
- Played in 13 games with 11 starts in 2017, setting career highs in receptions (65), receiving yards (1,082) and receiving touchdowns (10). His 1,082 receiving yards were the fourth most in a single season in school history.
- Became just the eighth Mizzou player with more than 1,000 receiving yards after posting 1,012 on 62 receptions (16.3 avg.) as a junior in 2016. His 1,012 yards led the SEC (No. 32 nationally), while his 84.3 receiving yards per game ranked No. 2 in the conference.

**2018 SEASON:** Has played in one game and was inactive for three other contests.

- ►Vs. Chicago (Sept. 9): Inactive (healthy scratch).
- ►Vs. Minnesota (Sept. 16): Inactive (healthy scratch).
- ► At Washington (Sept. 23): Inactive (healthy scratch).
- ►Vs. Buffalo (Sept. 30): Made his NFL debut, appearing on 11 plays on offense.

#### 44 Antonio Morrison, LB, 3rd Year, Florida

- Was acquired by the Packers in a trade with the Indianapolis Colts on Aug. 26, 2018, in exchange for CB Lenzy Pipkins.
- Was originally selected by the Colts in the fourth round (No. 125 overall) of the 2016 NFL Draft out of the University of Florida.
- In two seasons with Indianapolis, played in 31 games with 19 starts and registered 154 tackles (91 solo), six tackles for a loss and a pass defensed. Started all 15 games he played in at inside linebacker last season and led the team with a career-high 108 tackles (64 solo).
- **2018 SEASON:** Has played in all four games with two starts and has posted 10 tackles (six solo) and a QB hit...Is tied for No. 2 on the team with two tackles on special teams.
- ▶Vs. Chicago (Sept. 9): Appeared on 11 plays on defense and 19 on special teams in his Green Bay debut...On a third-and-1 early in the second quarter, came up to help stuff RB Jordan Howard for no gain on a run up the middle as the defense forced a three-and-out...Finished with three tackles (two solo) on defense and added a tackle on special teams.
- ▶Vs. Minnesota (Sept. 16): Started for the first time as a Packer, opening at ILB...Played 22 snaps on defense, finishing with three tackles (two solo)...Also appeared on 16 plays on special teams.
- ►At Washington (Sept. 23): Started and played 23 snaps, posting four tackles (two solo)...Also appeared on 20 plays on special teams.
- ▶Vs. Buffalo (Sept. 30): Appeared on 10 plays on defense and 17 on special teams...Late in the first quarter, came up the middle on a blitz to drill QB Josh Allen as his pass attempt to RB Taiwan Jones was overthrown...Added a tackle on special teams.

#### 62 Lucas Patrick, G, 2nd Year, Duke

- Played in 12 games with two starts in 2017, opening at left guard in Week
   4 vs. Chicago and at right guard in Week 17 at Detroit.
- Spent the entire 2016 season on Green Bay's practice squad. Was originally signed by the Packers as an undrafted free agent on June 1, 2016, after participating in Green Bay's rookie orientation camp that May on a tryout basis.
- Appeared in 44 career games with 26 starts at Duke, closing out his career with 21 consecutive starts at LG.
- **2018 SEASON:** Has played in three games, seeing limited action on offense and special teams.
- ▶Vs. Chicago (Sept. 9): Dressed, but did not see any action.
- ▶Vs. Minnesota (Sept. 16): Played three snaps on special teams and made a critical play midway through the fourth quarter... After the Vikings had cut the Packers' lead to 23-21, fielded a short kickoff at the Green Bay 23 and returned it 8 yards to the 31.
- ►At Washington (Sept. 23): Appeared on one series at RG in the fourth quarter, playing six snaps in place of an injured Justin McCray (shoulder)...Also played eight snaps on special teams.
- ▶Vs. Buffalo (Sept. 30): Played five snaps on special teams.

## 53 Nick Perry, LB, 7th Year, Southern California

- Leads the Packers with 19 sacks over the last two seasons. Registered a two-sack game in each of the last five seasons (2013-2017), the only Packer to do so over that span.
- Played in 12 games with 11 starts in 2017 and finished No. 2 on the team with seven sacks, No. 4 on the team with eight tackles for a loss and led the team in both QB hits (16) and QB pressures (22).
- Appeared in 14 games with 12 starts in 2016 and led the team with a career-high 11 sacks, which was tied for No. 8 in the NFL. Also posted a career-best 60 tackles (43 solo), 15 QB hits (No. 2 on the team), four passes defensed and the first INT of his career.
- His seven career postseason sacks rank No. 3 in franchise history (since 1982) behind LB Clay Matthews (11) and DE Reggie White (eight). Since entering the league in 2012, ranks No. 1 in the NFL with seven sacks in the playoffs over that span.
- 2018 SEASON: Has started all four games at OLB and has recorded 15 tackles (12 solo), 1.5 sacks, a team-high four tackles for a loss, a forced

fumble, four QB pressures and two passes defensed.

- ▶Vs. Chicago (Sept. 9): Started and played 41 snaps, posting four tackles (all solo), two tackles for a loss, a sack and two QB pressures... On fourth-and-10 with just over a minute remaining and the Packers leading, 24-23, fought off a block from T Charles Leno Jr. to sack QB Mitchell Trubisky, punching the ball out as DL Kenny Clark recovered the fumble at the Chicago 39 to seal the 24-23 win.
- ►Vs. Minnesota (Sept. 16): Started and played 40 snaps, finishing with two tackles (both solo) and a pass defensed.
- ►At Washington (Sept. 23): Started and appeared on 38 plays, posting a season-high seven tackles (five solo), including a tackle for a loss... Midway through the fourth quarter, fought off a block from TE Vernon Davis to bring down RB Adrian Peterson for a 2-yard loss on a run to the left.
- ▶Vs. Buffalo (Sept. 30): Started and played 33 snaps, finishing with two tackles (one solo), a half-sack, two QB pressures and a pass defensed...Early in the second quarter, came off the right side and beat T Dion Dawkins to get to QB Josh Allen for a shared 9-yard sack with LB Clay Matthews.

## 12 Aaron Rodgers, QB, 14th Year, California

- Ranks No. 1 in NFL history (min. 1,500 attempts) in career passer rating (103.6), interception percentage (1.56) and TD/INT ratio (4.05, 320/79).
- Has posted six seasons (2009, 2011-12, 2014-16) with 500-plus passing attempts and eight or fewer INTs, the most in NFL history ahead of Patriots QB Tom Brady (four), Redskins QB Alex Smith (two) and nine QBs (one).
- Has been named the NFL's Most Valuable Player by *The Associated Press* twice in his career (2011, 2014), one of only eight players in league history to win the award multiple times.
- Is the only quarterback in league history to record a 100-plus passer rating in six consecutive seasons (2009-14), with no other QB doing so in more than four straight seasons. Has posted a 100-plus rating in seven seasons (2009-14, 2016), tied with Saints QB Drew Brees for the most in NFL history.
- Is one of only four QBs in NFL annals with 35,000-plus passing yards and 2,500-plus rushing yards (Fran Tarkenton, John Elway, Donovan McNabb).
- Is the lone QB in NFL history to throw 40-plus TD passes with seven or fewer INTs in a season, having done it twice in his career (45/6 in 2011, 40/7 in 2016).
- In 146 career regular-season starts (since 2008), has posted 52 games with 300-plus passing yards (tied for No. 4 in the NFL over that span), 85 without an interception (No. 1, min. 15 attempts) and 79 with a 100-plus passer rating (No. 2).
- Has been selected to the Pro Bowl in six of the last nine seasons (2009, 2011-12, 2014-16).
- In the franchise record books, holds seven of the top eight single-season marks for passer rating (2009-14, 2016), four of the top six for passing TDs (2011-12, 2014, 2016), six of the top seven for completion percentage (2010-14, 2016) and four of the top six for passing yards (2009, 2011, 2014, 2016).
- **2018 SEASON:** Has started all four games and has completed 99 of 156 passes (63.5 percent) for 1,130 yards and seven TDs with one INT for a 97.4 passer rating...Has added 67 rushing yards on 11 carries (6.1 avg.)... Has rushed for six first downs on his 11 carries, a 54.5 percentage that ranks No. 1 in the NFL among players with 10-plus attempts.
- ▶Vs. Chicago (Sept. 9): Completed 20 of 30 passes (66.7 percent) for 286 yards and three TDs with no INTs for a 130.7 passer rating as he led the Packers to the second-largest comeback win in Lambeau Field history after Green Bay trailed 20-0 late in the third quarter...It marked the first time in team annals that the Packers won a game after trailing by 17-plus points entering the fourth quarter...It marked his sixth regular-season game since 2008 with a 125-plus rating against the Bears, the most in the league over that span with no other QB posting more than one 125-plus game against Chicago...With just over nine minutes remaining in the second quarter, sustained a knee injury when he was sacked by DE

Roy Robertson-Harris at the Green Bay 27...Was sidelined for the final three drives of the first half, but returned to the field for the second half... Completed 17 of 23 passes for 273 yards and three TDs in the second half (152.7 rating), with all three of his TD passes coming in the fourth quarter. a career high...Early in the fourth guarter, connected with WR Geronimo Allison on a 39-yard TD pass, lofting the ball to Allison in the right corner of the end zone over CB Kyle Fuller...On the next drive, found WR Davante Adams for a 51-yard completion to the Chicago 24 and then connected with him again three plays later for a 12-yard TD pass...Led the offense to a third straight TD drive, with all three taking less than three minutes, threading the ball to WR Randall Cobb on a short pass over the middle as Cobb took it down the middle of the field for a game-winning 75-yard TD with 2:13 remaining...It marked his 10th TD pass of 75-plus yards since 2008, tied with Giants QB Eli Manning for the most in the league over that span. ▶ Vs. Minnesota (Sept. 16): Playing with a brace on his injured left knee, completed 30 of 42 passes (71.4 percent) for 281 yards and a TD with no INTs for a 97.4 rating...Also rushed three times for 8 yards (2.7 avg.), including a 7-yard run late in the first quarter on a third-and-7... Completed passes to eight different receivers, with three players recording 60-plus receiving yards for the second straight game (TE Jimmy Graham, 6-95; Adams, 8-64; Allison, 6-64).

▶At Washington (Sept. 23): Completed 27 of 44 passes (61.4 percent) for 265 yards and two TDs with no INTs for a 93.5 rating...Eclipsed 5,000 career passing attempts in the game, with his 319 career TD passes at the time of his 5,000th attempt setting an NFL mark (Johnny Unitas, 284) and his 78 INTs also setting a league record (Donovan McNabb, 107)...Connected with a wide-open Allison on a 64-yard TD pass down the middle of the field late in the first half, his 29th TD pass of 60-plus yards since 2008, the most in the NFL over that span...Found Adams on a slant for a 2-yard TD on the opening drive of the second half...Added two carries for 13 yards (6.5 avg.), including a 10-yard scramble to convert a third-and-3 on Green Bay's opening drive of the second half.

▶Vs. Buffalo (Sept. 30): Connected on 22 of 40 passes (55.0 percent) for a season-high 298 yards and a TD with one INT...Was picked off for the first time on the season, snapping a streak of 150 consecutive attempts without an INT...Helped the offense convert on 11 of 19 third downs (57.9 pct.), with the 11 conversions the most by Green Bay since Oct. 27, 2013 (13 at Minnesota)...Rushed for 31 yards on five carries (6.2 avg.), highlighted by a 15-yard scramble late in the first half to convert a third-and-10 and help set up K Mason Crosby's 52-yard FG as time expired.

## 6 JK Scott, P, Rookie, Alabama

- Holds University of Alabama records for career punting yards (11,074), attempts (243) and average yards per punt (45.6).
- Selected to an All-American team in three of his four seasons at Alabama, earning first-team honors in 2014 and second-team honors in '16 and '17.
- Voted first-team All-Southeastern Conference by the coaches three times (2014, 2016-17).

**2018 SEASON:** Has played in all four games, averaging 47.4 yards on 18 punts with a 41.6-yard net average...Has played seven punts inside the 20 with one touchback...Ranks No. 10 in the NFL in gross punting average and net punting average.

▶Vs. Chicago (Sept. 9): Punted four times in his NFL debut, recording a 48.0-yard gross average with a net average of 36.8...Placed one punt inside the 20 and had a long of 58 yards.

▶Vs. Minnesota (Sept. 16): Averaged 51.8 yards with a net average of 45.2 yards on five punts, the first Green Bay punter to average 50-plus yards in a game (min. four punts) since Tim Masthay on Dec. 20, 2015, at Oakland (4-211, 52.8 avg.)...Boomed a career-long 63-yard punt in the second quarter, the longest by a Packer since P Jacob Schum's 65-yarder vs. Indianapolis on Nov. 6, 2016.

► At Washington (Sept. 23): Posted a 46.4-yard gross average and a 44.6-yard net average on five punts with two placed inside the 20...Midway through the second quarter, had a 41-yard punt downed at the Washington 2-yard line by WR Marguez Valdes-Scantling...Drilled a 58-yard punt in

the fourth quarter, his third straight game with a punt of 58-plus yards... Became the first punter in team history to register a punt of 58-plus yards in each of his first three NFL games and is the first NFL punter to do so since Redskins P Tress Way in 2014.

►Vs. Buffalo (Sept. 30): Punted four times on the afternoon, recording a 42.8-yard gross average and a 38.0-yard net average with two punts inside the 20.

#### 78 Jason Spriggs, T, 3rd Year, Indiana

- Appeared in seven games and started five contests at right tackle in 2017, the first starts at that position in his NFL career, before sustaining a season-ending knee injury vs. Minnesota in Week 16.
- Played in all 16 games with two starts (at right guard) as a rookie in 2016. Also saw time at both tackle spots in 2016.
- Was the only Green Bay rookie on the offensive side of the ball to appear in all 16 regular-season contests in 2016.

**2018 SEASON:** Has appeared in all four games, seeing time on offense and special teams.

▶Vs. Chicago (Sept. 9): Appeared on four plays on special teams.

▶Vs. Minnesota (Sept. 16): Played nine snaps on special teams.

▶ At Washington (Sept. 23): Saw his first action of the season on offense, coming in at RT for an injured Bryan Bulaga (back) late in the first half...Played the final 41 offensive snaps, helping the Packers rush for 100 yards on just 17 carries (5.9 avg.), the fewest attempts by Green Bay in a 100-yard rushing game since Oct. 18, 2015, vs. San Diego (17-133)... Blocked for QB Aaron Rodgers as he posted his third straight game without an INT (27 of 44, 265 yards, two TDs, 93.5 rating).

▶Vs. Buffalo (Sept. 30): Appeared on five plays on special teams.

## 19 Equanimeous St. Brown, WR, Rookie, Notre Dame

- Started 25 of the 32 games he played in over three seasons at Notre Dame, catching 92 passes for 1,484 yards (16.1 avg.) and 13 touchdowns.
- Named Notre Dame's Offensive Player of the Year as a sophomore in 2016 after leading the Irish with 58 receptions for 961 yards (16.5 avg.) and nine TDs
- In 2016, ranked No. 6 in receiving yards, tied for No. 6 in TD receptions and No. 7 in receiving yards per game (80.1) among FBS freshmen and sophomores.

**2018 SEASON:** Has played in one game, was active but did not see any time in another, and was inactive for the other two contests.

►Vs. Chicago (Sept. 9): Played two snaps on special teams in his NFL debut.

►Vs. Minnesota (Sept. 16): Inactive (healthy scratch).

► At Washington (Sept. 23): Inactive (healthy scratch).

▶ Vs. Buffalo (Sept. 30): Was active, but did not see any action.

# 65 Lane Taylor, G, 6th Year, Oklahoma State

- Started all 35 games he played in since 2016, the most by a Green Bay offensive lineman over that span. Has opened games at three different spots on the offensive line (34 at LG, two at LT, one at RG) during his
- In his first two seasons as a starter (2016-17), helped the Packers rank No. 4 in the NFL over that span with an average of 4.51 yards per carry.
- Started all 15 games he appeared in last season, opening 13 at LG and two at LT, the first starts of his career at LT.
- Started a career-high 16 games at LG in 2016, one of three Green Bay linemen (David Bakhtiari, Bryan Bulaga) to open every game on the season. Eagles T Jason Peters.

**2018 SEASON:** Has started all four games at LG and has played every offensive snap...Has helped the Packers rank No. 8 in the NFL in yards per carry (4.48).

▶ Vs. Chicago (Sept. 9): Started at LG and played all 60 snaps, helping to protect QB Aaron Rodgers as he connected on 20 of 30 passes (66.7 percent) for 286 yards and three TDs with no INTs for a 130.7 passer rating...Part of a line that did not allow a sack in the second half.

▶Vs. Minnesota (Sept. 16): Started at LG and appeared on all 77 snaps, blocking for Rodgers as he completed 30 of 42 passes (71.4 percent) for 281 yards and a TD with no INTs for a 97.4 rating.

► At Washington (Sept. 23): Started at LG and played all 69 snaps, helping the Packers rush for 100 yards on just 17 carries (5.9 avg.), the fewest attempts by Green Bay in a 100-yard rushing game since Oct. 18, 2015, vs. San Diego (17-133)...Blocked for Rodgers as he posted his third straight game without an INT (27 of 44, 265 yards, two TDs, 93.5 rating). ► Vs. Buffalo (Sept. 30): Started at LG and played all 76 snaps, helping the offense register a season-high 423 yards of offense, including a season-best 141 yards on 32 carries (4.4 avg.)...Helped the Packers convert 11 of 19 third downs (57.9 pct.), with the 11 conversions the most by the team since Oct. 27, 2013 (13 at Minnesota).

## 85 Robert Tonyan, TE, 1st Year, Indiana State

- Spent the final four weeks of the 2017 season on Green Bay's practice squad. Entered the league as an undrafted free agent with the Detroit Lions in 2017
- Finished his four-year career at Indiana State as the program's leader in career touchdown receptions (20), single-season touchdown receptions (10, 2016) and most consecutive games with a reception (21, 2015-16). Also ranks No. 2 in school history with 2,047 receiving yards.
- Earned second-team All-Missouri Valley Football Conference honors as a senior WR in 2016 after leading the team in receptions (56), receiving yards (699) and receiving TDs (10).

**2018 SEASON:** Has played in all four games, seeing time on special teams...Has registered one tackle on special teams.

►Vs. Chicago (Sept. 9): Appeared on 11 snaps on special teams in his NFL debut.

►Vs. Minnesota (Sept. 16): Played 16 snaps on special teams and posted a tackle.

► At Washington (Sept. 23): Appeared on 15 plays on special teams. ► Vs. Buffalo (Sept. 30): Played nine snaps on special teams.

#### 56 Korey Toomer, LB, 5th Year, Idaho

- Signed with the Packers as a free agent on Sept. 3 after spending the offseason and preseason with the San Francisco 49ers. Played in 46 games with 16 starts from 2014-17 and registered 115 total tackles (68 solo), two sacks, an interception he returned 59 yards for a touchdown, five forced fumbles, a fumble recovery and 14 special teams tackles.
- Was originally drafted by the Seattle Seahawks in the fifth round (No. 154 overall) of the 2012 NFL Draft out of the University of Idaho. Toomer spent a few weeks of his rookie season on Seattle's practice.
- Appeared in one game for the Dallas Cowboys and seven games for the St. Louis Rams in 2014. Played in 10 games for the Oakland Raiders in 2015 and appeared in 28 contests with 16 starts for the San Diego/Los Angeles Chargers in 2016-17.

**2018 SEASON:** Has appeared in all four games, seeing time on defense and special teams...Has posted three tackles (two solo) on defense and a tackle on special teams.

►Vs. Chicago (Sept. 9): Played 19 snaps on special teams in his Green Bay debut.

▶Vs. Minnesota (Sept. 16): Appeared on seven plays on defense and 22 on special teams...Recorded three tackles (two solo) on defense and a tackle on special teams.

► At Washington (Sept. 23): Played two snaps on defense and 19 on special teams.

►Vs. Buffalo (Sept. 30): Appeared on three plays on defense and five on special teams.

## 83 Marquez Valdes-Scantling, WR, Rookie, South Florida

- Posted an average of 17.3 yards per catch on his 75 receptions at South Florida, the top mark in school history (min. 70 receptions).
- Set the school single-season record with 879 yards on a team-high 53 receptions (16.6 avg.) with six touchdowns for the Bulls as a senior in

2017.

• Ranks No. 10 in school history for career receiving yards (1,294) and No. 6 in TD catches (11) despite only playing two seasons for the Bulls.

**2018 SEASON:** Has played in all four games, seeing time on offense and special teams...Has two catches for 41 yards (20.5 avg.) and one kickoff return for 21 yards...Is tied for No. 2 on the team with two tackles on special teams.

►Vs. Chicago (Sept. 9): Played two snaps on offense and 11 on special teams in his NFL debut...Returned one kickoff for 21 yards.

►Vs. Minnesota (Sept. 16): Appeared on six plays on offense and seven on special teams...Posted his first NFL reception, hauling in a 3-yard pass near the sideline from QB Aaron Rodgers in the first quarter.

▶ At Washington (Sept. 23): Played 12 snaps on offense and 10 on special teams...Registered a career-high two tackles on special teams, bringing down CB Greg Stroman at the Washington 17 on a kickoff return in the third quarter and Stroman again in the fourth quarter on a punt return...Downed a 41-yard JK Scott punt at the Washington 2-yard line midway through the second quarter.

▶Vs. Buffalo (Sept. 30): Made his first career start, opening as the third WR with Randall Cobb (hamstring) sidelined...Played a career-high 54 snaps and posted a career-long 38-yard reception...With just over four minutes remaining in the fourth quarter, beat CB Ryan Lewis down the right sideline to catch a deep pass from QB Aaron Rodgers to the Buffalo 28, helping to set up a 52-yard Mason Crosby field goal.

#### 35 Jermaine Whitehead, S, 2nd Year, Auburn

- After spending the first six games of the 2017 season on Green Bay's practice squad, was signed to the active roster and played in 10 contests, seeing time on defense and special teams. Was tied for No. 2 on the team with six special teams tackles.
- Played in two games for the Packers in 2016 while spending 14 regularseason games and three postseason contests on Green Bay's practice squad.
- Originally signed by San Francisco as an undrafted free agent on May 5, 2015, and spent most of his rookie season on the 49ers' practice squad before being signed to the Baltimore Ravens' active roster on Dec. 23, where he was inactive for the final two games.

**2018 SEASON:** Has played in all four games, seeing time on defense and special teams...Has posted five tackles (all solo) on defense and is tied for No. 3 on the team with two passes defensed...Leads the team with three tackles on special teams.

▶Vs. Chicago (Sept. 9): Appeared on 25 snaps on defense and a teamhigh 23 on special teams...Posted a solo tackle and a pass defensed...Led the team with two tackles on special teams, including a stop of RB Benny Cunningham at the Chicago 18 on a kickoff return after the Packers had taken a 24-23 lead with just over two minutes remaining.

▶Vs. Minnesota (Sept. 16): Played 25 snaps on defense and a teamhigh 29 on special teams...Registered three tackles (all solo) and a pass defensed on defense, breaking up a pass in the flat intended for RB Dalvin Cook late in the fourth quarter.

► At Washington (Sept. 23): Appeared on 15 plays on defense and a team-high 24 on special teams...Recorded a solo tackle on defense.

▶Vs. Buffalo (Sept. 30): Played 39 snaps on defense and 18 on special teams...Posted his first career sack, coming free from the slot and throwing down QB Josh Allen for a 16-yard loss on third down...Added a QB hit and a tackle on special teams.

#### 96 Muhammad Wilkerson, DL, 8th Year, Temple

- The former Pro Bowler (2015) and second-team All-Pro member (*The Associated Press* in 2013 and 2015) joins the Packers after spending the first seven seasons of his career with the N.Y. Jets, who selected him in the first round (No. 30 overall) of the 2011 NFL Draft.
- Registered three-plus sacks and at least one forced fumble in six different seasons, tied for the most among defensive linemen since 2011.
- From 2011-17, was part of a defense that ranked No. 4 in the league over

that span in opponent rushing average (3.84). Helped the Jets rank No. 6 in the league (103.7 ypg) in run defense from 2011-17.

- Has registered 50-plus tackles in each of his seven seasons, including 90-plus tackles twice (90 in 2012 and 91 in 2013).
- **2018 SEASON:** Started the first three games and posted six tackles (four solo), a tackle for a loss and two QB hits...Was placed on injured reserve (ankle) on Sept. 29.
- ▶Vs. Chicago (Sept. 9): Started and played 43 snaps in his Green Bay debut, finishing with four tackles (three solo), a tackle for a loss and a OB hit
- ►Vs. Minnesota (Sept. 16): Started and played 49 snaps, posting a solo tackle and a QB hit...Part of a line that helped limit the Vikings to just 68 yards on 18 carries (3.8 avg.).
- ► At Washington (Sept. 23): Started and played 23 snaps, recording an assisted tackle, but was carted off the field after sustaining an ankle injury with just over two minutes remaining in the first half.

#### 30 Jamaal Williams, RB, 2nd Year, Brigham Young

- Rushed for a team-high 556 yards last season, the fourth most by a Green Bay rookie in team history, and four TDs on 153 carries (3.6 avg.).
- Added 262 receiving yards and two TDs on 25 catches (10.5 avg.), the most receiving yards by a Green Bay rookie running back since Keith Woodside totaled 352 yards in 1988.
- Became the first rookie in team history to register a rushing TD/receiving TD in two games (Week 12 at Pittsburgh, Week 14 at Cleveland).
- After moving into the starting lineup in Week 11, posted 672 yards from scrimmage over that span (No. 11 in the NFL) and 455 rushing yards (No. 10). Registered 100-plus yards from scrimmage in four of the final six games.
- **2018 SEASON:** Has started all four games and leads the team with 162 rushing yards on 47 carries (3.4 avg.)...Also has five receptions for 28 yards (5.6 avg.).
- ▶Vs. Chicago (Sept. 9): Started and led the team with 47 rushing yards on 15 carries (3.1 avg.)...Had a key blitz pickup on QB Aaron Rodgers' 51-yard completion to WR Davante Adams in the fourth quarter, stuffing LB Danny Trevathan as he came up the middle to give Rodgers a clean look on the big gain.
- ▶Vs. Minnesota (Sept. 16): Started and rushed for a team-high 59 yards on 16 carries (3.7 avg.), picking up a career-high six first downs... Also caught three passes for 12 yards (4.0 avg.).
- ►At Washington (Sept. 23): Started and rushed for 29 yards on five carries (5.8 avg.) with two receptions for 16 yards (8.0 avg.).
- ►Vs. Buffalo (Sept. 30): Started and posted 27 rushing yards on 11 carries (2.5 avg.).

#### 38 Tramon Williams, CB, 12th Year, Louisiana Tech

- Has 32 career interceptions, tied for No. 4 among active NFL players. Is the only active player in the NFL to have at least one interception in each of the last 11 seasons (2007-17).
- Returns to the Packers after spending the last three seasons with the Cleveland Browns (2015-16) and Arizona Cardinals (2017). The former undrafted free agent and practice-squad player appeared in 127 regular-season games for the Packers from 2007-14.
- Has three career TDs, including INT returns of 43 yards (2011) and 70 yards (2010 postseason) and a 94-yard punt return (2007).
- Ranked No. 1 in the NFL with a combined nine interceptions in 2010 (six in regular season, three in postseason) and was chosen for the Pro Bowl as an injury replacement.
- Was the only undrafted free agent in the NFL to post four-plus INTs each season from 2008-11. Was tied for No. 4 in the NFL with 19 INTs over that span.
- 2018 SEASON: Has started all four games and has posted 19 tackles (15 solo) and a pass defensed...Has returned five punts for 20 yards (4.0 avg.)
- ▶Vs. Chicago (Sept. 9): Started and played all 70 snaps, one of five

- Green Bay defenders to do so...Finished third on the team with seven tackles (five solo).
- ►Vs. Minnesota (Sept. 16): Started and was one of four Green Bay defensive players to appear on all 73 snaps...Finished with six tackles (five solo).
- ► At Washington (Sept. 23): Started and played 59 of 61 snaps, posting two tackles (one solo).
- ▶Vs. Buffalo (Sept. 30): Played all 58 snaps, one of four players on Green Bay's defense to do so, and recorded four tackles (all solo) and a pass defensed...With WR Randall Cobb (hamstring) sidelined, handled punt-return duties, matching his career high with five returns for 20 yards (4.0 avg.).

# **National Football League Game Summary**

NFL Copyright © 2018 by The National Football League. All rights reserved. This summary and play-by-play is for the express purpose of assisting media in their coverage of the game; any other use of this material is prohibited without the written permission of the National Football League.

Updated: 10/1/2018

Date: Sunday, 9/30/2018 Buffalo Bills at Green Bay Packers Start Time: 12:02 PM CDT

at Lambeau Field, Green Bay, WI

— Game Day Weather –

Game Weather: Cloudy

Temp: 49° F (9.4° C) Humidity: 79%, Wind: NE 9 mph

Played Outdoor on Turf: SISGrass Wind Chill: 45

Officials -

Referee: Vinovich, Bill (52) Umpire: Stritesky, Bruce (102) Down Judge: Spanier, Michael (90) Line Judge: Perlman, Mark (9) Field Judge: Robinson, Mearl (31) Side Judge: Cavaletto, Gary (60)

Back Judge: Patrick, Steve (17) Replay Official: Butterworth, Mark (0)

#### - Lineups -

		<b>Buffalo Bills</b>			Green Bay Packers							
	Offense		Defense	e		Offense		Defense	•			
WR	13 K.Benjamin	LDE	93 T.Murph	ny WR	83	M.Valdes-Scantling	DE	94 D.Lowry				
LT	73 D.Dawkins	LDT	95 K.Willian	ns LT	69	D.Bakhtiari	NT	97 K.Clark				
LG	62 V.Ducasse	RDT	98 S.Lotulel	lei LG	65	L.Taylor	DE	76 M.Daniels	5			
С	66 R.Bodine	RDE	55 J.Hughes	s C	63	C.Linsley	OLB	52 C.Matthe	WS			
RG	76 J.Miller	MLB	49 T.Edmur	nds RG	74	B.Bell	ILB	50 B.Martine	ez			
RT	79 J.Mills	WLB	58 M.Milano	o RT	75	B.Bulaga	OLB	53 N.Perry				
TE	85 C.Clay	LCB	27 T.White	TE	80	J.Graham	СВ	38 T.William	S			
QB	17 J.Allen	СВ	24 T.Johnso	on WR	17	D.Adams	СВ	23 J.Alexand	ler			
RB	25 L.McCoy	RCB	38 R.Lewis	WR	81	G.Allison	СВ	37 J.Jackson	1			
WR	11 Z.Jones	SS	23 M.Hyde	QE	12	A.Rodgers	S	21 H.Clinton	-Dix			
WR	18 A.Holmes	FS	21 J.Poyer	RE	30	J.Williams	S	29 K.Brice				

#### Substitutions — Substitutions – Substitutions

K 4 S.Hauschka, P 9 C.Bojorquez, WR 14 R.McCloud, WR 16 R.Foster, S 20 R.Bush, RB 26 T.Jones, S 29 S.Neal, CB 30 L.Pitts, RB 33 C.Ivory, FB 42 P.DiMarco, LB 44 D.Lacey, LB 50 R.Humber, LB 51 J.Stanford, DE 53 N.Orchard, DE 54 E.Yarbrough, LB 57 L.Alexander, T 68 C.McDermott, LS 69 R.Ferguson, TE 80 J.Croom, TE 88 K.Lee, DE 90 S.Lawson, DT 99 H.Phillips

K 2 M.Crosby, P 6 J.Scott, S 27 J.Jones, CB 28 T.Brown, RB 33 A.Jones, S 35 J.Whitehead, S 36 R.Greene, LB 42 O.Burks, LS 43 H.Bradley, LB 44 A.Morrison, LB 51 K.Fackrell, LB 54 J.Crawford, LB 56 K.Toomer, G 62 L.Patrick, T 78 J.Spriggs, WR 82 J.Moore, TE 84 L.Kendricks, TE 85 R.Tonyan, RB 88 T.Montgomery, TE 89 M.Lewis, DL 90 M.Adams, LB 93 R.Gilbert

Not Active

- Did Not Play ------ Did Not Play -

QB 2 N.Peterman, C/G 72 R.Groy

QB 9 D.Kizer, WR 19 E.St. Brown

CB 28 P.Gaines, RB 45 M.Murphy, G 65 I.Boettger, T/G 74 J.Sirles, G 75 W.Teller, TE 82 L.Thomas, DT 97 R.Thomas

Not Active —

QB 8 T.Boyle, WR 18 R.Cobb, CB 20 K.King, RB 22 D.Jackson, CB 26 B.Breeland, G 64 J.McCray, T/G 70 A.Light

#### \_ Field Goals (made ( ) & missed) -

		M.Crosby	M.Crosby			(52)	
		1	2	3	4	ОТ	Total
VISITOR:	Buffalo Bills	0	0	0	0	0	0
HOME:	Green Bay Packers	6	10	3	3	0	22

# Scoring Plays -

Team	Qtr	Time	Play Description (Extra Point) (Drive Info)	Visitor	Home
Packers	1	5:15	J.Graham 3 yd. pass from A.Rodgers (kick failed, hru) (6-56, 2:39)	0	6
Packers	2	11:05	A.Jones 3 yd. run (M.Crosby kick) (9-83, 5:22)	0	13
Packers	2	0:00	M.Crosby 52 yd. Field Goal (7-40, 0:43)	0	16
Packers	3	11:13	M.Crosby 36 yd. Field Goal (10-57, 3:47)	0	19
Packers	4	1:55	M.Crosby 52 yd. Field Goal (7-39, 2:26)	0	22
Paid Attenda	ance: 78,31	2		Tir	me: 3:11

# **Final Individual Statistics**

				FI	nai	Tha	IVIA	uai	Sta	atistic	S						
	E	<b>Suffal</b>	o Bills	s							Gre	en Ba	y Pac	kers			
RUSHING			ATT	YDS	AVG	LG	TD	RUSH	ING				ATT	YDS	AVG	LG	TD
L.McCoy			5	24	4.8	11	0	A.Jone					11	65	5.9	30	1
J.Allen			5	19	3.8	8	0	A.Rode					5	31	6.2	15	0
C.Ivory			6	15	2.5	7	0	J.Willia	-				11	27	2.5	11	0
Cityony			J	15	2.5	,	Ū	T.Mon		rv			5	18	3.6	9	0
Total			16	58	3.6	11	0	Total	regorne	,			32	141	4.4	30	1
PASSING	ATT	СМР	YDS	SK/YD	TD I	G IN	RT	PASS:	TNG		ATT	СМР	YDS	SK/YD	TD I	G IN	RT
J.Allen	33	16	151	7/64	0 3		36.3	A.Rode			40	22	298	2/16		13 1	76.9
Total	33	16	151	7/6 <del>4</del>	0 3		36.3	Total	gers		40	22	298	2/16		13 1	76.9
DACC DECEIVING		TAR	DEC		AVC	16	TD	DACC	DECE	TVINC		TAD	DEC		AVC	1.0	TD
PASS RECEIVING C.Clay		TAR 6	REC 4	<b>YDS</b> 40	<b>AVG</b> 10.0	<b>LG</b> 17	<b>TD</b> 0	D.Ada		IVING		<b>TAR</b> 14	REC 8	<b>YDS</b> 81	<b>AVG</b> 10.1	<b>LG</b> 25	<b>TD</b> 0
•																	
Z.Jones		7	4	38	9.5	15	0	G.Allis				11	6	80	13.3	27	0
L.McCoy		6	3	13	4.3	7	0	J.Grah				6	3	21	7.0	13	1
A.Holmes		3	2	8	4.0	5	0	T.Mon				3	2	56	28.0	43	0
K.Benjamin		6	1	34	34.0	34	0	M.Valo		antling		3	1	38	38.0	38	0
J.Croom		1	1	13	13.0	13	0	A.Jone	es			1	1	17	17.0	17	0
K.Lee		1	1	5	5.0	5	0	L.Kend	dricks			2	1	5	5.0	5	0
R.Foster		2	0	0	0.0	0	0										
T.Jones		1	0	0	0.0	0	0										
Total		33	16	151	9.4	34	0	Total				40	22	298	13.5	43	1
INTERCEPTIONS			NO	YDS	AVG	LG	TD	INTE	RCEPT	TIONS			NO	YDS	AVG	LG	TD
J.Poyer			1	11	11.0	11	0	J.Alexa					1	27	27.0	27	0
Total			1	11	11.0	11	0	H.Clint Total	ton-Dix	K			1 2	0 27	0.0 13.5	0 27	0
PUNTING	NO	YDS	AVG	NET		IN20	LG	PUNT			NO	YDS	AVG	NET	ТВ	IN20	LG
C.Bojorquez Total	8 8	348 348	43.5 43.5	41.0 41.0	0 0	4	50 50	J.Scott Total	t		4 4	171 171	42.8 42.8	38.0 38.0	1 1	2	51 51
	0										7						
PUNT RETURNS		NO	YDS	AVG	FC	LG	TD	PUNT		JRNS		NO	YDS	AVG	FC	LG	TD
R.McCloud		1	-1	-1.0	1	-1	0	T.Willi	ams			5	20	4.0	2	9	0
M.Hyde		0	0	0.0	1	0	0	[OUT	OF BO	UNDS]		1	0	0.0	0	0	0
[TOUCHBACK]		1	0	0.0	0	0	0										
Total		1	-1	-1.0	2	0	0	Total				5	20	4.0	2	9	0
KICKOFF RETURNS		NO	YDS	AVG	FC	LG	TD	KICK	OFF R	ETURNS		NO	YDS	AVG	FC	LG	TD
T.Jones		2	37	18.5	0	19	0	[TOUC	CHBAC	K]		1	0	0.0	0	0	0
[TOUCHBACK]		3	0	0.0	0	0	0										
Total		2	37	18.5	0	19	0	Total				0	0	0.0	0	0	0
<b>Buffalo Bills</b>																	
FUMBLES				FUM			WN-REC		TD	FORCED	OPP	-REC	YDS	TD	OUT-		
J.Allen				1			0		0	0		0	0	0		0	
R.Lewis				C			0	0	0	2		0	0	0		0	
T.Johnson				C	0		0	0	0	1		0	0	0		0	
K.Williams				C	0	1	0	0	0	0		1	0	0		0	
Total				1	. 1		0	0	0	3		1	0	0		0	
Green Bay Pa	ckers																
FUMBLES				FUM			WN-REC		TD	FORCED	OPP	-REC	YDS	TD	OUT-		
G.Allison				1	. 0		0	0	0	0		0	0	0		1	
T.Montgomery				1	. 0		0	0	0	0		0	0	0		0	
A.Rodgers				1	. 1		0	0	0	0		0	0	0		0	
L.Kendricks				C	0		1	0	0	0		0	0	0		0	
K.Clark				C	0		0	0	0	1		1	0	0		0	
Tetal				_			_	_	_				•	0			

0

0

Total

1

# **Final Team Statistics**

	Visitor Bills	Home Packers
TOTAL FIRST DOWNS	11	22
By Rushing	2	9
By Passing	6	12
By Penalty	3	1
THIRD DOWN EFFICIENCY	3-16-19%	11-19-58%
FOURTH DOWN EFFICIENCY	0-0-0%	0-1-0%
TOTAL NET YARDS	145	423
Total Offensive Plays (inc. times thrown passing)	56	74
Average gain per offensive play	2.6	5.7
NET YARDS RUSHING	58	141
Total Rushing Plays	16	32
Average gain per rushing play	3.6	4.4
Tackles for a loss-number and yards	1-2	5-11
NET YARDS PASSING	87	282
Times thrown - yards lost attempting to pass	7-64	2-16
Gross yards passing	151	298
PASS ATTEMPTS-COMPLETIONS-HAD INTERCEPTED	33-16-2	40-22-1
Avg gain per pass play (inc.# thrown passing)	2.2	6.7
KICKOFFS Number-In End Zone-Touchbacks	1-1-1	5-4-3
PUNTS Number and Average	8-43.5	4-42.8
Had Blocked	0	0
FGs - PATs Had Blocked	0-0	0-0
Net Punting Average	41.0	38.0
TOTAL RETURN YARDAGE (Not Including Kickoffs)	10	47
No. and Yards Punt Returns	11	5-20
No. and Yards Kickoff Returns	2-37	0-0
No. and Yards Interception Returns	1-11	2-27
PENALTIES Number and Yards	3-20	5-60
FUMBLES Number and Lost	1-1	3-1
TOUCHDOWNS	0	2
Rushing	0	1
Passing	0	1
EXTRA POINTS Made-Attempts	0-0	1-2
Kicking Made-Attempts	0-0	1-2
FIELD GOALS Made-Attempts	0-0	3-3
RED ZONE EFFICIENCY	0-0-0%	2-3-67%
GOAL TO GO EFFICIENCY	0-0-0%	2-2-100%
SAFETIES	0	0
FINAL SCORE	0	22
TIME OF POSSESSION	25:23	34:37

# **Ball Possession And Drive Chart**

## **Buffalo Bills**

#	Time Recd	Time Lost		How Ball Obtained	Drive Began	# Play	Yds Gain	Yds Pen	Net Yds	1st Down	Last Scrm	How Given Up
1	15:00	12:41	2:19	Kickoff	BUF 19	3	9	0	9	0	BUF 28	Punt
2	8:14	7:54	0:20	Punt	BUF 6	3	0	0	0	0	BUF 6	Punt
3	5:15	1:27	3:48	Kickoff	BUF 25	8	28	0	28	2	GB 47	Punt
4	11:05	9:21	1:44	Kickoff	BUF 15	3	-5	0	-5	0	BUF 10	Punt
5	8:33	7:32	1:01	Interception	GB 49	3	5	0	5	0	GB 44	Punt
6	2:41	0:43	1:58	Punt	BUF 20	9	45	15	60	2	GB 20	Interception
7	11:13	6:05	5:08	Kickoff	BUF 25	7	39	-15	24	2	BUF 49	Interception
8	4:31	2:40	1:51	Downs	BUF 36	3	-1	0	-1	0	BUF 35	Punt
9	1:32	14:48	1:44	Punt	BUF 38	3	-9	0	-9	0	BUF 29	Punt
10	11:45	9:51	1:54	Fumble	GB 48	3	-18	0	-18	0	BUF 34	Punt
11	6:02	4:21	1:41	Punt	BUF 16	7	42	15	57	3	GB 29	Fumble
12	1:55	0:00	1:55	Kickoff	BUF 25	4	10	15	25	2	GB 42	End of Game

(328) Average BUF 27

Green	Bay	<b>Packers</b>
-------	-----	----------------

#	Time Recd	Time Lost		How Ball Obtained	Drive Began	# Play	Yds Gain	Yds Pen	Net Yds	1st Down	Last Scrm	How Given Up
1	12:41	8:14	4:27	Punt	GB 35	7	34	-10	24	2	BUF 41	Punt
2	7:54	5:15	2:39	Punt	GB 44	6	56	0	56	2	* BUF 3	Touchdown
3	1:27	11:05	5:22	Punt	GB 17	9	78	5	83	6	* BUF 3	Touchdown
4	9:21	8:33	0:48	Punt	GB 43	2	6	0	6	0	GB 49	Interception
5	7:32	2:41	4:51	Punt	GB 11	9	38	0	38	2	GB 49	Punt
6	0:43	0:00	0:43	Interception	GB 26	7	40	0	40	3	BUF 34	Field Goal
7	15:00	11:13	3:47	Kickoff	GB 25	10	57	0	57	3	* BUF 18	Field Goal
8	6:05	4:31	1:34	Interception	GB 30	5	34	0	34	1	BUF 36	Downs
9	2:40	1:32	1:08	Punt	GB 19	3	-1	0	-1	0	GB 18	Punt
10	14:48	11:45	3:03	Punt	GB 33	6	15	0	15	1	BUF 46	Fumble
11	9:51	6:02	3:49	Punt	GB 19	6	23	0	23	1	GB 42	Punt
12	4:21	1:55	2:26	Fumble	GB 27	7	44	-5	39	1	BUF 34	Field Goal

(329) Average GB 27

<sup>\*</sup> inside opponent's 20

Time of	Possession by Quarter	1st	2nd	3rd	4th	ОТ	Total
Visitor	Buffalo Bills	6:27	4:43	8:31	5:42		25:23
Home	Green Bay Packers	8:33	10:17	6:29	9:18		34:37

Bills: 5 - BUF 22

Packers: 1 - GB 25

Kickoff Drive No.-Start Average

# **Final Defensive Statistics**

<b>Buffalo Bills</b>		Regular Defensive Plays										S	Special '	Misc						
	TKL	AST	СОМВ	SK	/ YDS	TFL	Q	IN	PD	FF	FR	TKL	AST	FF	FR	BL	TKL	AST	FF	FR
R.Lewis	7	1	8	0	0	0	C	0 0	2	2	0	0	0	0	0	0	0	0	0	0
T.Edmunds	5	1	6	0	0	0	1	L 0	1	0	0	0	0	0	0	0	0	0	0	0
J.Poyer	4	2	6	0	0	0	C	) 1	1	0	0	0	0	0	0	0	0	0	0	0
T.White	5	0	5	0	0	0	C	0 0	3	0	0	0	0	0	0	0	0	0	0	0
J.Hughes	5	0	5	0	0	3	C	0 0	0	0	0	0	0	0	0	0	0	0	0	0
T.Johnson	4	1	5	1	6	0	1	L 0	0	1	0	0	0	0	0	0	0	0	0	0
N.Orchard	3	2	5	0	0	0	C	0 0	0	0	0	0	0	0	0	0	0	0	0	0
E.Yarbrough	2	1	3	0	0	1	C	0 0	0	0	0	0	0	0	0	0	0	0	0	0
S.Lotulelei	2	1	3	0	0	0	C	0 0	0	0	0	0	0	0	0	0	0	0	0	0
R.Bush	2	1	3	0	0	0	C	0 0	0	0	0	0	0	0	0	0	0	0	0	0
S.Lawson	2	1	3	0	0	1	C	0 0	0	0	0	0	0	0	0	0	0	0	0	0
M.Milano	1	2	3	0	0	0	1	L 0	0	0	0	0	0	0	0	0	0	0	0	0
L.Alexander	1	2	3	0	0	0	C	0 0	0	0	0	1	0	0	0	0	0	0	0	0
R.Humber	2	0	2	0	0	0	C	0 0	0	0	0	1	0	0	0	0	0	0	0	0
T.Murphy	0	2	2	0	0	0	C	0 0	0	0	0	0	0	0	0	0	0	0	0	0
H.Phillips	0	2	2	0	0	0	C	0 0	0	0	0	0	0	0	0	0	0	0	0	0
S.Neal	1	0	1	1	10	1	1	L 0	0	0	0	0	0	0	0	0	0	0	0	0
K.Williams	1	0	1	0	0	0	C	0 0	0	0	1	0	0	0	0	0	0	0	0	0
L.Pitts	1	0	1	0	0	0	C	0 0	0	0	0	1	1	0	0	0	0	0	0	0
M.Hyde	1	0	1	0	0	0	C	0 0	0	0	0	0	0	0	0	0	0	0	0	0
T.Jones	0	0	0	0	0	0	C	0 0	0	0	0	2	0	0	0	0	0	0	0	0
R.Bodine	0	0	0	0	0	0	C	0 0	0	0	0	0	0	0	0	0	1	0	0	0
K.Benjamin	0	0	0	0	0	0	C	0 0	0	0	0	0	0	0	0	0	1	0	0	0
J.Allen	0	0	0	0	0	0	C	0 0	0	0	0	0	0	0	0	0	1	0	0	0
Total	49	19	68	2	16	6	4	<b>1</b>	7	3	1	5	1	0	0	0	3	0	0	0

TKL = Tackle AST = Assist COMB = Combined QH=QB Hit IN = Interception PD = Pass Defense FF = Forced Fumble FR = Fumble Recovery

Green Bay Packers			R	egular	Defensi	ive Pla	ays					S	pecial '	Геат	ıs			Misc		
	TKL	AST	СОМВ	SK	/ YDS	TFL	QH	IN	PD	FF	FR	TKL	AST	FF	FR	BL	TKL	AST	FF	FR
B.Martinez	6	3	9	1	8	2	2	0	0	0	0	0	0	0	0	0	0	0	0	0
J.Jackson	4	1	5	0	0	0	0	0	2	0	0	0	0	0	0	0	0	0	0	0
C.Matthews	3	2	5	0.5	4.5	0	1	0	0	0	0	0	0	0	0	0	0	0	0	0
K.Fackrell	4	0	4	3	24	3	3	0	0	0	0	0	0	0	0	0	0	0	0	0
H.Clinton-Dix	4	0	4	0	0	0	0	1	1	0	0	0	0	0	0	0	0	0	0	0
T.Williams	2	2	4	0	0	0	0	0	0	0	0	0	0	0	0	0	0	0	0	0
R.Gilbert	2	1	3	1	7	1	2	0	0	0	0	1	0	0	0	0	0	0	0	0
O.Burks	2	1	3	0	0	0	0	0	0	0	0	0	1	0	0	0	0	0	0	0
D.Lowry	1	2	3	0	0	0	0	0	0	0	0	0	0	0	0	0	0	0	0	0
N.Perry	1	1	2	0.5	4.5	0	1	0	0	0	0	0	0	0	0	0	0	0	0	0
J.Alexander	1	1	2	0	0	0	0	1	1	0	0	0	0	0	0	0	0	0	0	0
K.Clark	1	1	2	0	0	0	0	0	0	1	1	0	0	0	0	0	0	0	0	0
K.Brice	1	1	2	0	0	0	0	0	0	0	0	0	0	0	0	0	0	0	0	0
J.Whitehead	1	0	1	1	16	1	1	0	0	0	0	0	0	0	0	0	0	0	0	0
A.Morrison	0	1	1	0	0	0	1	0	0	0	0	0	0	0	0	0	0	0	0	0
M.Daniels	0	1	1	0	0	0	0	0	1	0	0	0	0	0	0	0	0	0	0	0
J.Jones	0	0	0	0	0	0	0	0	0	0	0	1	0	0	0	0	0	0	0	0
J.Crawford	0	0	0	0	0	0	0	0	0	0	0	1	0	0	0	0	0	0	0	0
D.Adams	0	0	0	0	0	0	0	0	0	0	0	0	0	0	0	0	1	0	0	0
D.Bakhtiari	0	0	0	0	0	0	0	0	0	0	0	0	0	0	0	0	1	0	0	0
L.Kendricks	0	0	0	0	0	0	0	0	0	0	0	0	0	0	0	0	0	0	0	1
Total	33	18	51	7	64	7	11	2	5	1	1	3	1	0	0	0	2	0	0	1

# **First Half Summary**

PERIOD SCORES

R.Lewis

J.Hughes

T.Edmunds

T.Johnson

Total

TIME OF POSSESSION

0 0 0

0 0

0 0

0 0

0 0

		Scoring Flays —	
		———— Scoring Plays —	
Packers	6 10 = 16	Packers	18:50
Bills	$0 \ 0 = 0$	Bills	11:10

Team Qt	tr Time	Play	Descrip	tion (Ext	ra Poi	nt) (	(Driv	e Info)						V	isitor	Н	lome
Packers	1 5:1!	5 J.Gral	nam 3 yd	. pass fro	m A.Ro	odge	rs (ki	ck failed	l, hru) (6-56, 2:39)						0	)	6
Packers	2 11:0!	5 A.Jon	es 3 yd.	run (M.Cr	osby ki	ck) (	(9-83,	5:22)							0	)	13
Packers	2 0:00	) M.Cro	sby 52 y	d. Field G	oal (7-	40, 0	0:43)								0	)	16
										Bu	ıffalo Bil			Green	Bay F		
TOTAL FIRST DO			Danalti								4 0	4					15
First Downs		ssing-by	Penalty								1 - 2 -					3 - 6	
THIRD DOWN EF											2-9-22	% 32			/-	9-78- د	5% :52
Total Offensi												9 29					39
NET YARDS RUS	•											33					04
NET YARDS PAS												19					48
Gross Yards												58					58
Times throw	ŭ	attemptii	na to nas									-9					10
Pass Attempts-C	-		•								19 - 5 -				20.	- 12	
Punts-Number ar	•	iiau iiit	erceptet	4							5 - 42				20	2 -	
Penalties-Numbe	U										1 -					2 -	
Fumbles-Number											0 -						- 0
Red Zone Efficier											0-0-0	-			2-2	2-100	-
Average Drive St	•										BUF 2					GB	
		Buff	alo Bills							Gra	en Bay		are .				
		Duni			****				DUGUTNG	GIC	en bay			41/6			
RUSHING			ATT	YDS	AVG		LG	TD	RUSHING			ATT	YDS	AVG		LG	TD
C.Ivory			5	14	2.8		7	0	A.Jones			5	39	7.8		30	:
L.McCoy			3	11	3.7		5	0	A.Rodgers			4	29	7.3		15	(
J.Allen			1	8	8.0	1	8	0	J.Williams			7	23	3.3		11	(
Total			9	33	3.7		8	0	T.Montgomery Total			2 18	13 104	6.5 5.8		9 30	(
PASSING	AT			SK/YD		LG		RT	PASSING	ATT	СМР		SK/YD		LG		R <sup>1</sup>
J.Allen	1			1/9	0	34	1	17.9	A.Rodgers	20	12	158	1/10	1	43	1	80.8
Total	1	9 !	5 58	1/9	0	34	1	17.9	Total	20	12	158	1/10	1	43	1	80.8
PASS RECEIVIN	IG	TAF	R REC	YDS	AVG		LG	TD	PASS RECEIVING		TAR	REC	YDS	AVG	ì	LG	TE
L.McCoy		4	4 2	9	4.5		7	0	D.Adams		6	4	49	12.3	3	25	(
K.Benjamin		!	5 1	34	34.0		34	0	G.Allison		5	3	28	9.3	3	12	(
C.Clay		:	3 1	10	10.0		10	0	T.Montgomery		3	2	56	28.0		43	(
A.Holmes		7	2 1	5	5.0		5	0	J.Graham		3	2	8	4.0	)	5	
R.Foster		7	2 0	0	0.0		0	0	A.Jones		1	1	17	17.0	)	17	(
Z.Jones		7	2 0	0	0.0		0	0	L.Kendricks		1	0	0	0.0		0	(
T.Jones		:	1 0	0	0.0		0	0	M.Valdes-Scantling		1	0	0	0.0	)	0	(
Total		19	5	58	11.6		34	0	Total		20	12	158	13.2	<u>)</u>	43	
Buffalo Bills				Regu	ılar De	fen	sive l	Plays		Special	Teams			M	lisc		
	-	ΓKL A	ST CO	мв :	SK /	YDS	TFL	. Q	IN PD FF FR	TKL AS	T FF	FR	BL TK	(L A	ST	FF	FR
D.I. :				_	•	_				•		•	a 1	_	_	_	_

2 0 0

0 0 0

0 0

2 0

0 1

0 0

1 0

1 1

0 0

# **First Half Summary**

<b>Green Bay Packers</b>		Regular Defensive Plays							S	pecial '	Misc									
	TKL	AST	СОМВ	SK	/ YDS	TFL	QН	IN	PD	FF	FR	TKL	AST	FF	FR	BL	TKL	AST	FF	FR
B.Martinez	2	2	4	0	0	1	1	0	0	0	0	0	0	0	0	0	0	0	0	0
C.Matthews	1	2	3	0.5	4.5	0	1	0	0	0	0	0	0	0	0	0	0	0	0	0
H.Clinton-Dix	2	0	2	0	0	0	0	0	0	0	0	0	0	0	0	0	0	0	0	0
J.Jackson	2	0	2	0	0	0	0	0	1	0	0	0	0	0	0	0	0	0	0	0
Total	7	4	11	0.5	4.5	1	2	0	1	0	0	0	0	0	0	0	0	0	0	0

Play By Play First Quarter 9/30/2018

GB wins the coin toss and elects to defer. BUF elects to Receive, and GB elects to defend the south goal.

M.Crosby kicks 64 yards from GB 35 to BUF 1. T.Jones to BUF 19 for 18 yards (J.Jones, O.Burks).

<b>Buffalo Bills at 15:0</b>	1 (1ct play from	corimmogo	14.55)
Bullaio Bills at 15:0	), ( ist blav from	i scrimmage	14:55)

1-10-BUF 19	(14:55) (Shotgun) J.Allen pass short left to L.McCoy to BUF 26 for 7 yards (H.Clinton-Dix).
2-3-BUF 26	(14:16) (Shotgun) L.McCoy up the middle to BUF 28 for 2 yards (B.Martinez; D.Lowry).
3-1-BUF 28	(13:31) C.McDermott reported in as eligible. C.Ivory right guard to BUF 28 for no gain (K.Brice; J.Alexander).
4-1-BUF 28	(12:50) C.Bojorquez punts 46 yards to GB 26, Center-R.Ferguson. T.Williams to GB 35 for 9 yards (L.Pitts).

#### Green Bay Packers at 12:41

1-10-GB 35	(12:41) (Shotgun) A.Rodgers pass short right to J.Graham to GB 40 for 5 yards (R.Lewis).
2-5-GB 40	(12:09) J.Williams right end to GB 44 for 4 yards (T.Edmunds).
	PENALTY on GB-B.Bulaga, Offensive Holding, 10 yards, enforced at GB 40 - No Play.
2-15-GB 30	(11:52) (Shotgun) A.Rodgers pass short left to D.Adams to GB 42 for 12 yards (J.Hughes).
3-3-GB 42	(11:06) (Shotgun) A.Rodgers scrambles left end to GB 49 for 7 yards (T.Edmunds).
1-10-GB 49	(10:25) (Shotgun) J.Williams left tackle to BUF 40 for 11 yards (T.Edmunds).

R1 R2

P3

P4

R1

P2

# <u>1-10-BUF 40</u> (9:53) A.Rodgers pass incomplete short left to D.Adams.

2-10-BUF 40 (9:49) J.Williams left tackle to BUF 41 for -1 yards (E.Yarbrough).

Timeout #1 by GB at 09:02.

3-11-BUF 41 (9:02) (Shotgun) J.Williams right end to BUF 41 for no gain (T.Johnson).

4-11-BUF 41 (8:21) J.Scott punts 35 yards to BUF 6, Center-H.Bradley, fair catch by M.Hyde.

#### **Buffalo Bills at 8:14**

1-10-BUF 6	(8:14) J.Allen pass incomplete short right to K.Benjamin.
2-10-BUF 6	(8:09) (Shotgun) J.Allen pass incomplete short right to Z.Jones.
3-10-BUF 6	(8:05) (Shotgun) J.Allen pass incomplete deep right to K.Benjamin.
4-10-BUF 6	(8:01) C.Bojorquez punts 50 yards to GB 44, Center-R.Ferguson, fair catch by T.Williams.

#### Green Bay Packers at 7:54

1-10-GB 44	(7:54) T.Montgomery left end pushed ob at BUF 47 for 9 yards (M.Hyde).
2-1-BUF 47	(7:30) A.Rodgers up the middle to 50 for -3 yards (J.Hughes).
3-4-50	(6:48) (Shotgun) A.Rodgers pass deep left to T.Montgomery to BUF 7 for 43 yards (J.Poyer). BUF-M.Hyde was injured during the play. His return is Questionable.
<u>1-7-BUF 7</u>	(6:11) (Shotgun) T.Montgomery left end to BUF 3 for 4 yards (S.Lotulelei; J.Poyer).
2-3-BUF 3	(5:24) (Shotgun) A.Rodgers pass incomplete short middle to T.Montgomery.

M.Crosby extra point is No Good, Hit Right Upright, Center-H.Bradley, Holder-J.Scott.

(5:19) (Shotgun) A.Rodgers pass short left to J.Graham for 3 yards, TOUCHDOWN.

# BUF 0 GB 6, 6 plays, 56 yards, 2:39 drive, 9:45 elapsed

M.Crosby kicks 65 yards from GB 35 to end zone, Touchback.

#### **Buffalo Bills at 5:15**

3-3-BUF 3

1-10-BUF 25	(5:15) C.Ivory right guard to BUF 32 for 7 yards (C.Matthews).
2-3-BUF 32	(4:35) (Shotgun) C.Ivory left guard to BUF 36 for 4 yards (B.Martinez, D.Lowry).
1-10-BUF 36	(3:59) (Shotgun) J.Allen pass incomplete short right to C.Clay.
2-10-BUF 36	(3:55) J.Allen pass short left to L.McCoy to BUF 38 for 2 yards (R.Gilbert).
3-8-BUF 38	(3:10) (Shotgun) J.Allen pass short middle to C.Clay to BUF 48 for 10 yards (J.Jackson).
1-10-BUF 48	(2:32) C.Ivory left guard to GB 47 for 5 yards (K.Clark; R.Gilbert).
2-5-GB 47	(1:49) (Shotgun) J.Allen pass incomplete deep right to T.Jones [A.Morrison].
3-5-GB 47	(1:44) (Shotgun) J.Allen pass incomplete short middle to L.McCoy.
4-5-GB 47	(1:36) C.Bojorquez punts 36 yards to GB 11, Center-R.Ferguson. T.Williams to GB 17 for 6 yards (R.Humber, L.Pitts).
Green Ray Packers	at 1·27

#### Green Bay Packers at 1:27

1-10-GB 17	(1:27) A.Rodgers pass short left to D.Adams to GB 26 for 9 yards (T.White).	
2-1-GB 26	(:44) A.Rodgers pass incomplete deep left to J.Graham.	
	PENALTY on BUF-T.Johnson, Defensive Holding, 5 yards, enforced at GB 26 - No Play.	X5
1-10-GB 31	(:38) A.Jones left end to BUF 39 for 30 yards (R.Bush).	R6

END OF QUARTER		Time	First Downs				Efficiencies	
	Score	e Poss	R	P	$\mathbf{X}$	T	3 Down	4 Down
Buffalo Bills	0	6:27	1	1	0	2	1/4	0/0
Green Bay Packers	6	8:33	3	2	1	6	3/4	0/0

**Second Quarter Play By Play** 9/30/2018

Green	Bay	Packers	continued
Orcen	Dav	1 ackers	commuca.

1-10-BUF 39	(15:00) (Shotgun) A.Rodgers pass short right to G.Allison to BUF 30 for 9 yards (R.Lewis). FUMBLES (R.Lewis), ball out of bounds at BUF 29.	
2-1-BUF 30	(14:33) A.Rodgers pass incomplete deep right to D.Adams (T.White).	
3-1-BUF 30	(14:25) (Shotgun) A.Jones right guard to BUF 27 for 3 yards (T.Johnson, T.Murphy).	R7
1-10-BUF 27	(13:47) A.Jones right end to BUF 30 for -3 yards (J.Hughes).	
2-13-BUF 30	(13:08) (Shotgun) A.Rodgers pass short right to A.Jones to BUF 13 for 17 yards (S.Lotulelei).	P8
<u>1-10-BUF 13</u>	(12:23) (Shotgun) A.Rodgers scrambles right end to BUF 3 for 10 yards (R.Humber).	R9
<u>1-3-BUF 3</u>	(11:09) (Shotgun) A.Jones left tackle for 3 yards, TOUCHDOWN.	R10
	M.Crosby extra point is GOOD, Center-H.Bradley, Holder-J.Scott.	

## BUF 0 GB 13, 9 plays, 83 yards, 1 penalty, 5:22 drive, 3:55 elapsed

M.Crosby kicks 69 yards from GB 35 to BUF -4. T.Jones to BUF 15 for 19 yards (J.Crawford).

GB 49 for 11 yards (D.Adams).

Timeout #2 by GB at 07:39.

# Buffalo Bills at 11:05, (1st play from scrimmage 10:27)

1-10-BUF 15	(10:27) (Shotgun) L.McCoy up the middle to BUF 19 for 4 yards (N.Perry).
2-6-BUF 19	(10:20) (Shotgun) J.Allen sacked at BUF 10 for -9 yards (sack split by C.Matthews and N.Perry).
3-15-BUF 10	(9:35) (Shotgun) J.Allen pass incomplete short left to K.Benjamin (M.Daniels).
4-15-BUF 10	(9:31) C.Bojorquez punts 48 yards to GB 42, Center-R.Ferguson. T.Williams to GB 43 for 1 yard (T.Jones).

## **Green Bay Packers at 9:21**

1-10-GB 43	(9:21) A.Jones right guard to GB 49 for 6 yards (R.Lewis; M.Milano).
2-4-GB 49	(8:43) (Shotgun) A.Rodgers pass short middle intended for J.Graham INTERCEPTED by J.Poyer (T.Edmunds) at BUF 40. J.Poyer pushed ob at

## **Buffalo Bills at 8:33**

1-10-GB 49	(8:33) J.Allen pass incomplete deep middle to R.Foster.
2-10-GB 49	(8:27) L.McCoy left guard to GB 44 for 5 yards (J.Jackson, M.Daniels).
3-5-GB 44	(7:44) (Shotgun) J.Allen pass incomplete short left to A.Holmes.

(7:39) C.Bojorquez punts 33 yards to GB 11, Center-R.Ferguson, fair catch by T.Williams.

## Green Bay Packers at 7:32

4-5-GB 44

1-10-GB 11	(7:32) (Shotgun) A.Rodgers pass short left to G.Allison to GB 18 for 7 yards (R.Lewis).	
2-3-GB 18	(6:58) (Shotgun) J.Williams up the middle to GB 20 for 2 yards (T.Edmunds, N.Orchard).	
3-1-GB 20	(6:13) J.Williams left end to GB 21 for 1 yard (S.Lawson).	R11
<u>1-10-GB 21</u>	(5:26) (Shotgun) J.Williams up the middle to GB 27 for 6 yards (N.Orchard).	
2-4-GB 27	(4:52) A.Rodgers pass incomplete short left to L.Kendricks.	
3-4-GB 27	(4:46) (Shotgun) A.Rodgers pass short middle to D.Adams ran ob at BUF 48 for 25 yards (R.Lewis).	P12
<u>1-10-BUF 48</u>	(4:14) (Shotgun) J.Williams left guard to BUF 44 for 4 yards (T.Johnson). BUF-T.Johnson was injured during the play.	
2-6-BUF 44	(3:41) (Shotgun) A.Rodgers sacked at GB 46 for -10 yards (S.Neal).	
3-16-GB 46	(2:55) (Shotgun) A.Rodgers pass short left to D.Adams to GB 49 for 3 yards (J.Hughes).	
	Timeout #1 by BUF at 02:49.	
4-13-GB 49	(2:48) K.Fackrell reported in as eligible. J.Scott punts 51 yards to end zone, Center-H.Bradley, Touchback.	
Buffalo Bills at 2:41		

Buffalo Bills at 2:41		
1-10-BUF 20	(2:41) (Shotgun) J.Allen pass incomplete short right to C.Clay [R.Gilbert].	
2-10-BUF 20	(2:35) (Shotgun) C.Ivory left end to BUF 18 for -2 yards (B.Martinez).	
	Timeout #3 by GB at 02:29.	
3-12-BUF 18	(2:29) (Shotgun) J.Allen scrambles right end to BUF 26 for 8 yards (B.Martinez; C.Matthews).	
	PENALTY on GB-B.Martinez, Unsportsmanlike Conduct, 15 yards, enforced at BUF 26.	X3

# Two-Minute Warning 1-10-BUF 41

2-10-BUF 41	(1:55) (Shotgun) J.Allen pass incomplete short right to K.Benjamin (J.Jackson).	
3-10-BUF 41	(1:51) (Shotgun) J.Allen pass deep left to K.Benjamin to GB 25 for 34 yards (J.Alexander, T.Williams).	P4
<u>1-10-GB 25</u>	(1:28) (No Huddle, Shotgun) J.Allen pass incomplete short right to L.McCoy.	
2-10-GB 25	(1:21) (Shotgun) J.Allen pass short left to A.Holmes to GB 20 for 5 yards (H.Clinton-Dix, T.Williams).	

Timeout #2 by BUF at 00:56.

(2:00) (Shotgun) J.Allen pass incomplete short right to R.Foster.

3-5-GB 20	(:56) (Shotgun) J.Allen pass deep middle intended for Z.Jones INTERCEPTED by J.Alexander [B.Martinez] at GB -1. J.Alexander to GB 26 for
	27 yards (R.Bodine).
Green Ray Packers	at 0·43

Green	Bay	<b>Packers</b>	at	0:43
-------	-----	----------------	----	------

	DVID 0 CD 1 ( 7 1 - 40 - 1 - 0 42 1 ' - 17 00 1 1	٦
2-10-BUF 34	(:03) M.Crosby 52 yard field goal is GOOD, Center-H.Bradley, Holder-J.Scott.	
1-10-BUF 34	(:07) (Shotgun) A.Rodgers pass incomplete deep right to G.Allison.	
	Timeout #3 by BUF at 00:07.	
3-10-BUF 49	(:16) (Shotgun) A.Rodgers scrambles left end pushed ob at BUF 34 for 15 yards (L.Alexander).	R15
2-10-BUF 49	(:18) (Shotgun) A.Rodgers pass incomplete short right to M.Valdes-Scantling.	
1-10-BUF 49	(:25) (Shotgun) A.Rodgers pass incomplete deep right to G.Allison.	
1-10-GB 39	(:36) (Shotgun) A.Rodgers pass short left to G.Allison pushed ob at BUF 49 for 12 yards (T.White).	P14
1-10-GB 26	(:43) (Shotgun) A.Rodgers pass short middle to T.Montgomery ran ob at GB 39 for 13 yards (L.Pitts).	P13

BUF 0 GB 16, 7 plays, 40 yards, 0:43 drive, 15:00 elapsed								
END OF QUARTER		Time	F	First Downs			Efficiencies	
	Score	Poss	R	P	$\mathbf{X}$	T	3 Down	4 Down
Buffalo Bills	0	4:43	0	1	1	2	1/5	0/0
Green Bay Packers	16	10:17	5	4	0	9	4/5	0/0

**Third Quarter Play By Play** 9/30/2018

GB elects to Receive, and BUF elects to defend the goal.

S.Hauschka kicks 65 yards from BUF 35 to end zone, Touchback.

BUF 0 GB 19, 10 plays, 57 yards, 3:47 drive, 3:47 elapsed						
4-8-BUF 18	(11:17) M.Crosby 36 yard field goal is GOOD, Center-H.Bradley, Holder-J.Scott.					
3-8-BUF 18	(11:20) (Shotgun) A.Rodgers pass incomplete short middle to D.Adams [T.Edmunds].					
2-8-BUF 18	(11:26) (No Huddle, Shotgun) A.Rodgers pass incomplete short middle to J.Graham (R.Lewis).					
<u>1-10-BUF 20</u>	(11:54) A.Jones up the middle to BUF 18 for 2 yards (N.Orchard).					
3-1-BUF 30	(12:31) (Shotgun) A.Rodgers pass short middle to D.Adams to BUF 20 for 10 yards (E.Yarbrough; S.Lawson) [M.Milano]. BUF-E.Yarbrough was injured during the play.	P18				
2-10-BUF 39	(13:12) (No Huddle, Shotgun) A.Rodgers pass short middle to D.Adams to BUF 30 for 9 yards (T.White).					
1-10-BUF 39	(13:16) (No Huddle, Shotgun) A.Rodgers pass incomplete short right to G.Allison.					
2-2-GB 44	(13:48) (No Huddle) A.Rodgers pass short right to G.Allison ran ob at BUF 39 for 17 yards (J.Poyer).	P17				
<u>1-10-GB 36</u>	(14:27) (Shotgun) A.Rodgers pass short right to G.Allison to GB 44 for 8 yards (M.Milano).					
1-10-GB 25	(14:59) A.Jones right tackle to GB 36 for 11 yards (J.Poyer).	R16				

# BUF 0 GB 19, $\,10$ plays, 57 yards, $\,3.47$ drive, $\,3.47$ elapsed

M.Crosby kicks 65 yards from GB 35 to end zone, Touchback.

Buffalo	Bills	at	11:13
---------	-------	----	-------

1-10-BUF 25	(11:13) L.McCoy up the middle to BUF 36 for 11 yards (C.Matthews, A.Morrison).
<u>1-10-BUF 36</u>	(11:13) PENALTY on BUF-K.Lee, False Start, 5 yards, enforced at BUF 36 - No Play.
1-15-BUF 31	(10:19) J.Allen pass short left to A.Holmes to BUF 34 for 3 yards (T.Williams).
2-12-BUF 34	(9:39) (Shotgun) J.Allen pass short right to K.Lee to BUF 39 for 5 yards (B.Martinez).
3-7-BUF 39	(8:56) (Shotgun) J.Allen pass short middle to C.Clay to GB 44 for 17 yards (H.Clinton-Dix).
<u>1-10-GB 44</u>	(8:08) J.Allen pass short left to L.McCoy pushed ob at GB 31 for 13 yards (R.Gilbert).
	PENALTY on BUF-K.Lee, Offensive Holding, 10 yards, enforced at GB 44 - No Play.
1-20-BUF 46	(7:42) (Shotgun) J.Allen left end to BUF 46 for no gain (D.Lowry, B.Martinez).
2-20-BUF 46	(7:00) (Shotgun) J.Allen scrambles up the middle to BUF 49 for 3 yards (K.Fackrell).
3-17-BUF 49	(6:14) (Shotgun) J.Allen pass deep left intended for K.Benjamin INTERCEPTED by H.Clinton-Dix at GB 30. H.Clinton-Dix to GB 30 for no gain (K.Benjamin). BUF-K.Benjamin was injured during the play.
Green Bay Packers a	at 6:05

R5

P6

#### Green Bay Packers at 6:05

1-10-GB 30	(6:05) A.Rodgers pass deep middle to G.Allison to BUF 43 for 27 yards (R.Lewis).	P19
<u>1-10-BUF 43</u>	(5:23) (Shotgun) J.Williams up the middle to BUF 36 for 7 yards (S.Lotulelei, N.Orchard).	
2-3-BUF 36	(4:47) (Shotgun) A.Rodgers pass incomplete short middle to J.Graham (T.White).	
3-3-BUF 36	(4:43) (Shotgun) A.Rodgers pass incomplete deep right to G.Allison.	

# 4-3-BUF 36 **Buffalo Bills at 4:31**

1-10-BUF 36	(4:31) (Shotgun) L.McCoy up the middle to BUF 38 for 2 yards (B.Martinez).
2-8-BUF 38	(4:09) (No Huddle, Shotgun) J.Allen pass short left to L.McCoy ran ob at BUF 42 for 4 yards (H.Clinton-Dix).
3-4-BUF 42	(3:37) (Shotgun) J.Allen sacked at BUF 35 for -7 yards (R.Gilbert).
4-11-BUF 35	(2:50) C.Bojorquez punts 49 yards to GB 16, Center-R.Ferguson. T.Williams to GB 19 for 3 yards (L.Alexander).
	Penalty on GB-J.Jones, Defensive Offside, declined.

(4:35) (Shotgun) A.Rodgers pass incomplete short right to M.Valdes-Scantling (R.Lewis).

#### Green Bay Packers at 2:40

1-10-GB 19	(2:40) A.Rodgers pass incomplete deep left to D.Adams (T.White).
2-10-GB 19	(2:32) (Shotgun) T.Montgomery up the middle to GB 18 for -1 yards (J.Hughes, H.Phillips).
3-11-GB 18	(1:50) (Shotgun) A.Rodgers pass incomplete short right to G.Allison. GB-G.Allison was injured during the play.
4-11-GB 18	(1:41) J.Scott punts 43 yards to BUF 39, Center-H.Bradley. R.McCloud to BUF 38 for -1 yards (R.Gilbert).

#### **Buffalo Bills at 1:32**

1-10-BUF 38	(1:32) (Shotgun) J.Allen right end to BUF 44 for 6 yards (O.Burks).
2-4-BUF 44	(:54) C.Ivory right end to BUF 45 for 1 yard (C.Matthews).
3 3 BHE 45	(:13) (Shotgun) I Allan sacked at RHE 20 for 16 yards (I Whitehead)

END OF QUARTER		Time	F	irst D	owns		Efficiencies	
	Score	Poss	R	P	$\mathbf{X}$	T	3 Down	4 Down
Buffalo Bills	0	8:31	1	1	0	2	1/4	0/0
Green Bay Packers	19	6:29	1	3	0	4	1/4	0/1

Buffalo Bills vs Green Bay Packers at Lambeau Field **Fourth Quarter** Play By Play 9/30/2018 Buffalo Bills continued. 4-19-BUF 29 (15:00) C.Bojorquez punts 39 yards to GB 32, Center-R.Ferguson. T.Williams to GB 33 for 1 yard (T.Jones). Green Bay Packers at 14:48 1-10-GB 33 (14:48) A.Rodgers pass incomplete short right to D.Adams. 2-10-GB 33 (14:45) (Shotgun) A.Jones up the middle to GB 37 for 4 yards (R.Bush; L.Alexander). P20 3-6-GB 37 (14:03) (Shotgun) A.Rodgers pass short middle to J.Graham to 50 for 13 yards (T.Edmunds). 1-10-50 (13:21) (Shotgun) A.Rodgers pass short right to D.Adams to BUF 46 for 4 yards (T.White). 2-6-BUF 46 (12:38) A.Jones right end to BUF 46 for no gain (J.Poyer). 3-6-BUF 46 (11:51) (Shotgun) A.Rodgers sacked at GB 47 for -7 yards (T.Johnson). FUMBLES (T.Johnson) [T.Johnson], RECOVERED by BUF-K.Williams at GB 48. K. Williams to GB 48 for no gain (D. Bakhtiari). **Buffalo Bills at 11:45** 1-10-GB 48 (11:45) J.Allen sacked at BUF 44 for -8 yards (B.Martinez). 2-18-BUF 44 (11:02) (Shotgun) J.Allen sacked at BUF 34 for -10 yards (K.Fackrell). 3-28-BUF 34 (10:07) (Shotgun) J.Allen pass incomplete deep left to Z.Jones (J.Jackson). 4-28-BUF 34 (10:00) C.Bojorquez punts 47 yards to GB 19, Center-R.Ferguson, out of bounds. Green Bay Packers at 9:51 1-10-GB 19 (9:51) (Shotgun) A.Jones right end to GB 19 for no gain (E.Yarbrough, T.Murphy). 2-10-GB 19 (9:11) A.Jones up the middle to GB 28 for 9 yards (T.White). P21 3-1-GB 28 (8:26) A.Rodgers pass short right to L.Kendricks ran ob at GB 33 for 5 yards (R.Bush). 1-10-GB 33 (7:48) J.Williams left end to GB 33 for no gain (R.Humber, L.Alexander). 2-10-GB 33 (7:03) (Shotgun) A.Rodgers pass incomplete deep left to D.Adams. 3-10-GB 33 (6:56) (Shotgun) A.Rodgers pass short middle to D.Adams to GB 42 for 9 yards (T.Edmunds; T.Johnson). 4-1-GB 42 (6:11) J.Scott punts 42 yards to BUF 16, Center-H.Bradley, fair catch by R.McCloud. **Buffalo Bills at 6:02** 1-10-BUF 16 (6:02) (Shotgun) J.Allen pass short left to Z.Jones ran ob at BUF 23 for 7 yards (T.Williams). 2-3-BUF 23 (5:34) (Shotgun) J.Allen pass short right to C.Clay to BUF 31 for 8 yards (B.Martinez). P7 (5:11) (No Huddle, Shotgun) J.Allen pass short right to Z.Jones to BUF 36 for 5 yards (J.Jackson; O.Burks). 1-10-BUF 31 X8 PENALTY on GB-J.Jackson, Unnecessary Roughness, 15 yards, enforced at BUF 36. P9 1-10-GB 49 (4:57) (No Huddle, Shotgun) J.Allen pass short middle to Z.Jones to GB 34 for 15 yards (J.Jackson). 1-10-GB 34 (4:38) (No Huddle, Shotgun) J.Allen pass short right to C.Clay pushed ob at GB 29 for 5 yards (O.Burks). 2-5-GB 29 (4:34) (Shotgun) J.Allen pass incomplete short right to L.McCoy. 3-5-GB 29 (4:27) (Shotgun) J.Allen scrambles right end to GB 27 for 2 yards (K.Clark). FUMBLES (K.Clark), RECOVERED by GB-K.Clark at GB 27. K.Clark to GB 27 for no gain (J.Allen). The Replay Official reviewed the fumble ruling, and the play was Upheld. The ruling on the field stands. Green Bay Packers at 4:21 1-10-GB 27 (4:21) T.Montgomery left end to GB 33 for 6 yards (T.Edmunds). Timeout #1 by BUF at 04:15. 2-4-GB 33 (4:15) T.Montgomery right guard to GB 33 for no gain (R.Lewis). FUMBLES (R.Lewis), recovered by GB-L.Kendricks at GB 34. L.Kendricks to GB 34 for no gain (N.Orchard). Timeout #2 by BUF at 04:09. 3-3-GB 34 (4:09) (Shotgun) A.Rodgers pass deep right to M.Valdes-Scantling to BUF 28 for 38 yards (R.Lewis). P22 1-10-BUF 28 (3:21) J.Williams up the middle to BUF 28 for no gain (H.Phillips; J.Poyer). Timeout #3 by BUF at 03:17. 2-10-BUF 28 (3:17) PENALTY on GB-J.Graham, False Start, 5 yards, enforced at BUF 28 - No Play.

# 3-18-BUF 36 Two-Minute Warning

2-15-BUF 33

4-16-BUF 34 (2:00) M.Crosby 52 yard field goal is GOOD, Center-H.Bradley, Holder-J.Scott.

(3:17) J. Williams left end to BUF 36 for -3 yards (S.Lawson, M.Milano).

(2:32) (Shotgun) A.Rodgers scrambles right end to BUF 34 for 2 yards (K.Williams).

#### BUF 0 GB 22, 7 plays, 39 yards, 2:26 drive, 13:05 elapsed

M.Crosby kicks 65 yards from GB 35 to end zone, Touchback.

#### **Buffalo Bills at 1:55**

1-10-BUF 25 (1:55) (Shotgun) J.Allen pass short middle to Z.Jones to BUF 36 for 11 yards (J.Jackson).

P10

1-10-BUF 36 (1:34) (No Huddle, Shotgun) J.Allen pass incomplete short middle to C.Clay.

PENALTY on GB-J.Jackson, Face Mask (15 Yards), 15 yards, enforced at BUF 36 - No Play.

1-10-GB 49 (1:29) (Shotgun) J.Allen sacked at BUF 45 for -6 yards (K.Fackrell). BUF-J.Mills was injured during the play.

2-16-BUF 45 (:55) (Shotgun) J.Allen pass short middle to J.Croom to GB 42 for 13 yards (K.Brice).

3-3-GB 42 (:33) (No Huddle, Shotgun) J.Allen sacked at 50 for -8 yards (K.Fackrell).

END OF QUARTER		Time	First Downs				Efficiencies		
	Score	Poss	R	P	X	T	3 Down	4 Down	
Buffalo Bills	0	5:42	0	3	2	5	0/3	0/0	
Green Bay Packers	22	9:18	0	3	0	3	3/6	0/0	

X11

# **Miscellaneous Statistics Report**

# Buffalo Bills vs Green Bay Packers 9/30/2018 at Lambeau Field

# **Ten Longest Plays for Buffalo Bills**

Yards	Qtr	Play Start	Play Description
34	2	3-10-BUF 41	(1:51) (Shotgun) J.Allen pass deep left to K.Benjamin to GB 25 for 34 yards (J.Alexander, T.Williams).
23	2	3-12-BUF 18	(2:29) (Shotgun) J.Allen scrambles right end to BUF 26 for 8 yards (B.Martinez; C.Matthews). PENALTY on GB-B.Martinez, Unsportsmanlike Conduct, 15 yards, enforced at BUF 26.
20	4	1-10-BUF 31	(5:11) (No Huddle, Shotgun) J.Allen pass short right to Z.Jones to BUF 36 for 5 yards (J.Jackson; O.Burks). PENALTY on GB-J.Jackson, Unnecessary Roughness, 15 yards, enforced at BUF 36.
17	3	3-7-BUF 39	(8:56) (Shotgun) J.Allen pass short middle to C.Clay to GB 44 for 17 yards (H.Clinton-Dix).
15	4	1-10-GB 49	(4:57) (No Huddle, Shotgun) J.Allen pass short middle to Z.Jones to GB 34 for 15 yards (J.Jackson).
13	4	2-16-BUF 45	(:55) (Shotgun) J.Allen pass short middle to J.Croom to GB 42 for 13 yards (K.Brice).
11	3	1-10-BUF 25	(11:13) L.McCoy up the middle to BUF 36 for 11 yards (C.Matthews, A.Morrison).
11	4	1-10-BUF 25	(1:55) (Shotgun) J.Allen pass short middle to Z.Jones to BUF 36 for 11 yards (J.Jackson).
10	1	3-8-BUF 38	(3:10) (Shotgun) J.Allen pass short middle to C.Clay to BUF 48 for 10 yards (J.Jackson).
8	4	2-3-BUF 23	(5:34) (Shotgun) J.Allen pass short right to C.Clay to BUF 31 for 8 yards (B.Martinez).

# **Ten Longest Plays for Green Bay Packers**

ards/	Qtr	Play Start	Play Description
43	1	3-4-50	(6:48) (Shotgun) A.Rodgers pass deep left to T.Montgomery to BUF 7 for 43 yards (J.Poyer). BUF-M.Hyde was injured during
38	4	3-3-GB 34	(4:09) (Shotgun) A.Rodgers pass deep right to M.Valdes-Scantling to BUF 28 for 38 yards (R.Lewis).
30	1	1-10-GB 31	(:38) A.Jones left end to BUF 39 for 30 yards (R.Bush).
27	3	1-10-GB 30	(6:05) A.Rodgers pass deep middle to G.Allison to BUF 43 for 27 yards (R.Lewis).
25	2	3-4-GB 27	(4:46) (Shotgun) A.Rodgers pass short middle to D.Adams ran ob at BUF 48 for 25 yards (R.Lewis).
17	2	2-13-BUF 30	(13:08) (Shotgun) A.Rodgers pass short right to A.Jones to BUF 13 for 17 yards (S.Lotulelei).
17	3	2-2-GB 44	(13:48) (No Huddle) A.Rodgers pass short right to G.Allison ran ob at BUF 39 for 17 yards (J.Poyer).
15	2	3-10-BUF 49	(:16) (Shotgun) A.Rodgers scrambles left end pushed ob at BUF 34 for 15 yards (L.Alexander).
13	2	1-10-GB 26	(:43) (Shotgun) A.Rodgers pass short middle to T.Montgomery ran ob at GB 39 for 13 yards (L.Pitts).
13	4	3-6-GB 37	(14:03) (Shotgun) A.Rodgers pass short middle to J.Graham to 50 for 13 yards (T.Edmunds).

Touchdown Sco	ring Information	Offense	Defense	<b>Special Teams</b>
VISITOR	Buffalo Bills	0	0	0
HOME	Green Bay Packers	2	0	0

# **Player Scoring Information**

Club	Player	TD	Rush	Rec K	O TD	Punt In	t TD	Fum	Misc	FG	ΧP	2Pt	2Pt	Sfty	Points	
			TD	TD		TD		TD	TD			Rush	Rec			
GB	M.Crosby	0	0	0	0	0	0	0	0	3	1	0	0	0	10	
GB	A.Jones	0	1	0	0	0	0	0	0	0	0	0	0	0	6	
GB	J.Graham	0	0	1	0	0	0	0	0	0	0	0	0	0	6	

Possession Detail	First Ha	alf	Second I	Half	Game		
	Visitor	Home	Visitor	Home	Visitor	Home	
Largest Lead	0	16	0	22	0	22	
Drives Leading	0	4	0	6	0	10	
Time of Possession Leading	0:00	11:44	0:00	15:47	0:00	27:31	
Largest Deficit	-16	0	-22	0	-22	0	
Drives Trailing	4	0	6	0	10	0	
Time of Possession Trailing	8:31	0:00	14:13	0:00	22:44	0:00	
Times Score Tied Up		0		0		0	
Lead Changes		1		0		1	

# **Playtime Percentage**

Percent of playtime per player on offense, defense and special teams

Percent of playtime per player on offense, defense and special teams  Buffalo Bills  Green Bay Packers											
Offense						Offense	Defense	Special Teams			
J Allen	QB	58 100%				B Bulaga	Т	76 100%		- 5	22%
D Dawkins	T	58 100%				B Bell	G	76 100%		5	22%
R Bodine	С	58 100%				D Bakhtiari	Т	76 100%		5	22%
J Miller	G	58 100%				L Taylor	G	76 100%		5	22%
V Ducasse	G	58 100%				D Adams	WR	76 100%			
J Mills	Т	56 97%				A Rodgers	QB	76 100%			
Z Jones	WR	53 91%				C Linsley	C	76 100%			
C Clay	TE	43 74%				G Allison	WR	56 74%		4	17%
L McCoy	RB	35 60%				M Valdes-Scantling	WR	54 71%		14	61%
K Benjamin	WR	35 60%				J Graham	TE	54 71%			
A Holmes	WR	29 50%		17	74%	L Kendricks	TE	35 46%		4	17%
C Ivory	RB	22 38%				A Jones	RB	29 38%		1	4%
R Foster	WR	21 36%		3	13%	J Williams	RB	28 37%		-	170
R McCloud	WR	20 34%		3	13%	T Montgomery	RB	20 26%		4	17%
J Croom	TE	13 22%		5	22%	M Lewis	TE	17 22%		5	22%
K Lee	TE	13 22%		5	22%	J Moore	WR	11 14%		3	22 /0
P DiMarco	FB	4 7%		14	61%	T Williams	CB	11 1470	58 100%	9	39%
C McDermott	Т	3 5%				H Clinton-Dix	FS		58 100%	1	4%
T Jones	RB	1 2%		17	74%	K Brice	FS		58 100%	1	4%
J Poyer	FS		76 100%	6	26%	B Martinez					4%
T White	СВ		76 100%	6	26%		LB CB		58 100% 49 84%	1 13	4% 57%
T Edmunds	LB		76 100%	6	26%	J Jackson	NT				57% 4%
T Johnson	СВ		70 92%	4	17%	K Clark				1	
R Bush	SS		69 91%	11	48%	J Whitehead	FS		39 67%	18	78%
R Lewis	CB		67 88%	5	22%	J Alexander	СВ		37 64%	5	22%
M Milano	LB		55 72%	14	61%	C Matthews	LB		37 64%	1	4%
T Murphy	DE		50 66%	6	26%	D Lowry	DE		36 62%	5	22%
J Hughes	DE		50 66%	1	4%	M Daniels	DE		35 60%	1	4%
K Williams	DT		48 63%	6	26%	N Perry	LB		33 57%	1	4%
S Lotulelei	DT		38 50%	6	26%	K Fackrell	LB		26 45%	11	48%
L Alexander	LB		34 45%	14	61%	R Gilbert	LB		25 43%	5	22%
H Phillips	DT		25 33%	5	22%	O Burks	LB		20 34%	6	26%
S Lawson	DE		25 33%			A Morrison	LB		10 17%	17	74%
R Humber	LB		21 28%	17	74%	M Adams	NT		5 9%	40	<b>53</b> 07
E Yarbrough	DE		19 25%	3	13%	T Brown	DB		3 5%	12	52%
N Orchard	DE		15 20%			K Toomer	LB		3 5%	5	22%
M Hyde	SS		11 14%	1	4%	J Crawford	LB		1 2%	14	61%
L Pitts	CB		9 12%	18	78%	J Jones	SS			15	65%
S Neal	SS		2 3%	9	39%	R Greene	FS			12	52%
J Stanford	LB			17	74%	M Crosby	K			10	43%
D Lacey	LB			17	74%	R Tonyan	TE			9	39%
R Ferguson	LS			8	35%		Р			9	39%
C Bojorquez	Р			8	35%		LS			9	39%
S Hauschka	K			1	4%		Т			5	22%
						L Patrick	G			5	22%