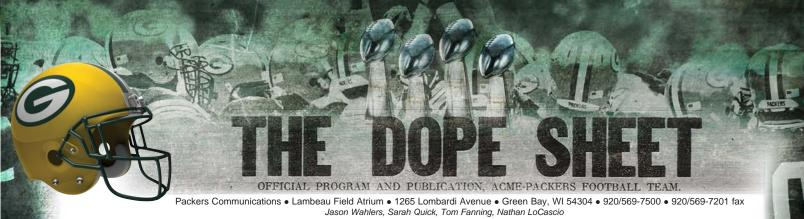


# WEEKLY MEDIA INFORMATION PACKET

GREEN BAY PACKERS VS. CHICAGO BEARS SUNDAY, DEC. 15, 2019 @ 12 PM CST - LAMBEAU FIELD





VOL. XXI; NO. 21

GREEN BAY (10-3) VS. CHICAGO (7-6) Sunday, Dec. 15 ● Lambeau Field ● 12 p.m. CST

### PACKERS FACE THE BEARS AT LAMBEAU

Green Bay will take on division foe Chicago this Sunday at Lambeau Field.

Sunday will mark game No. 200 in the NFL's oldest rivalry. The Packers hold a 98-95-6 edge in the series, which includes two playoff games (1-1).

Green Bay looks to sweep the regular-season series between the two teams for the 15th time in the last 26 years (since 1994) and the seventh time in the last 11 seasons.

► The Packers have won nine of the last 11 meetings against the Bears at Lambeau Field.

► Green Bay has won six of the last seven contests against Chicago.

Each of the last four matchups between the two teams has been decided by a touchdown or less.

It is the first time since 2008 that the Packers and Bears will play at noon CT at Lambeau Field.

▶ It will be the sixth game Green Bay has played at noon CT this season, having won the previous five contests.

It is the first time since 1998 that the Packers and Bears have played in Week 15 at Lambeau Field.

Sunday is the start of a run of three straight divisional games to finish the regular season for the third time for the Packers since the NFC North was formed in 2002 (2006, 2016).

► QB Aaron Rodgers has a career passer rating of 110.7 in regularseason home games in Dec.-Jan., ranking No. 1 in NFL history (min. 200 pass att.) according to the Elias Sports Bureau.

# **RODGERS AND THE BEARS**

► With Aaron Rodgers as the starting quarterback, Green Bay is 18-5 (including playoffs) against the Bears, with one loss coming in 2013 after Rodgers left the game with an injury after the first series.

▶ In the 23 games against Chicago, Rodgers has an overall passer rating of 103.2 and has posted a 100-plus passer rating in six of the last 10 matchups, including a rating of 130.7 at Lambeau last year.

► Of the players that have attempted 250 or more passes against the Bears (including playoffs), Rodgers' 103.2 passer rating is **No. 1 in league history** (No. 2 - Drew Brees, 95.4).

► Rodgers has six games with a passer rating of 125-plus against the Bears, the most by any QB against the Bears in NFL history (min. 15 att.). Rodgers has three more than any other QB.

#### **KEEPING IT GOING**

- ► Green Bay has won 10 of its first 13 games, marking the seventh time the Packers have won at least 10 of their first 13 games of the regular season since 1970 (13-0 in 2011, 11-2 in 2007 and 10-3 in 2014, 2002, 1997 and 1996).
- With a win over Washington last week, Head Coach Matt LaFleur (10-3) passed Mike Holmgren and Mike Sherman (9-7) for the most NFL wins by a Packer head coach in their first season.
- Green Bay is one of six NFL teams with at least 10 wins this season, with four of those teams residing in the NFC.
- ► The Packers are 8-2 this season in Sunday games, an .800 winning percentage that ranks **No. 3 in the NFL** in 2019.
- Green Bay is 7-2 against NFC teams this season with a .778 winning percentage that is **tied for No. 2 among NFC teams**. The Packers' seven wins against NFC teams are **tied for the third most in the NFL** this season.

#### **REGULAR-SEASON WEEK 15**

- ▶The Packers have started 3-0 in the NFC North for the first time since 2012 and for just the fourth time (2011 and 2002) since the division was formed in 2002.
- ► Green Bay joins Dallas, Kansas City and New England (all are 4-0) as the only teams to be undefeated in division games this season.

### WITH THE CALL

FOX Sports, now in its 26th season as an NFL network television partner, will broadcast the game.



▶ Play-by-play man Kevin Burkhardt joins analyst Charles Davis and sideline reporter Pam Oliver.

▶ Milwaukee's WTMJ (620 AM), airing Green Bay games since November 1929, heads up the Packers Radio Network that is made up of 50 stations in four states. Wayne Larrivee (play-by-play), two-time Packers Pro Bowler Larry McCarren (analyst) and three-time Packers Pro Bowler and two-time All-Pro John Kuhn (sideline) will call the action. McCarren first joined the team's broadcasts in 1995 and enters his 25th season calling Packers games. After originally being paired together in 1999, McCarren and Larrivee enter their 21st season of broadcasts together. They surpassed Jim Irwin and Max McGee for the most regular-season and postseason games broadcast for the Packers with 313 at the 2018 season opener against Chicago.

►The broadcast is also available on Sirius Satellite Radio (WTMJ feed).

► Compass Media Networks will broadcast the game nationally on the radio with **Bill Rosinski** (play-by-play) and **Brian Baldinger** (analyst) calling the action.

► DIRECTV subscribers can watch the game on Channel 712.

#### **REGULAR SEASON**

Date	Opponent	Time (CT) TV	
Thu., Sept. 5	at Chicago Bears		
Sun., Sept. 15	MINNESOTA VIKINGS	W, 21-16 78,416	
Sun., Sept. 22	DENVER BRONCOS (Gold Pkg.) .	W, 27-16 78,078	
Thu., Sept. 26	PHILADELPHIA EAGLES	L, 27-34 77,509	
Sun., Oct. 6	at Dallas Cowboys	W, 34-24 93,024	
Mon., Oct. 14	DETROIT LIONS	W, 23-22 76,947	
Sun., Oct. 20	OAKLAND RAIDERS (Gold Pkg.).	W, 42-24 78,160	
Sun., Oct. 27	at Kansas City Chiefs	W, 31-24 73,558	
Sun., Nov. 3	at Los Angeles Chargers	L, 11-26 25,435	
Sun., Nov. 10	CAROLINA PANTHERS	W, 24-16 78,090	
Sun., Nov. 17	BYE		
Sun., Nov. 24	at San Francisco 49ers	L, 8-37 71,500	
Sun., Dec. 1	at New York Giants	W, 31-13 75,950	
Sun., Dec. 8	WASHINGTON REDSKINS	W, 20-15 77,296	
Sun., Dec. 15	CHICAGO BEARS	12 p.m. FOX	
Mon., Dec. 23	at Minnesota Vikings		
Sun., Dec. 29	at Detroit Lions	*12 p.m. FOX	

\*—Start time and broadcast may shift due to NFL flexible scheduling

#### NFL POSTSEASON DATES

Jan. 4-5	AFC and NFC Wild Card Playoffs
Jan. 11-12	AFC and NFC Divisional Playoffs
Jan. 19	AFC and NFC Championship Games
Jan. 26	. Pro Bowl, Camping World Stadium, Orlando, Fla.
Feb. 2	Super Bowl LIV, Hard Rock Stadium, Miami







#### **HOME SWEET HOME**

Green Bay has a long tradition of playing well at Lambeau Field, and it has continued this season with a 6-1 record at home, an .857 winning percentage that is **No. 2 in the NFL**:

<u>Team</u>	Record At Home (2019)	Pct.
<ol> <li>Minnesota</li> </ol>	6-0	1.000
2. Green Bay	6-1	.857
3t. Three teams	5-1	.833

- ▶ Dating back to 2018, the Packers are 11-3-1 at home during the regular season, a .767 winning percentage that is **No. 4** in the **NFL** over that span. Green Bay's three losses are **tied for the second fewest** at home in the NFL since 2018.
- ► Green Bay has 232 victories at Lambeau Field, the most home wins by any franchise at one stadium in NFL history.
- ► The victory over Oakland in Week 7 was the 15th in the last 18 games the Packers have played against an AFC team at Lambeau Field.
- ► With the win over the Minnesota Vikings in Week 2 of 2019, Green Bay has won seven straight home openers (2013-19). Since 2007, the Packers are 12-1 in their first game of the season at Lambeau Field.
- ► Green Bay will finish with a record of .500 or better at home for the 13th consecutive season:

Season	Home Record
2019	6-1
2018	5-2-1
2017	4-4
2016	6-2
2015	5-3
2014	8-0
2013	4-3-1
2012	7-1
2011	8-0
2010	7-1
2009	6-2
2008	4-4
2007	7-1

► Since 2007, Green Bay ranks **No. 2 in the NFL** at home during the regular season:

<u>Team</u>	Record At	Home (Since	e 2007) Pct.
1. New Engla	ınd	89-13	.881
2. Green B	ay	77-24-2	.755
<ol><li>Pittsburgh</li></ol>		75-28	.728
4. Baltimore		74-28	.725
5t. Minnesota	a	70-32	.686
5t. Seattle		70-32	.686

► Since the start of 2014, Green Bay ranks in the top five in winning percentage at home during the regular season:

<u>Team</u>	Record At Home (Since 2014)	Pct.
1. New England	d 39-7	.848
2t. Kansas City	34-12	.739
2t. Minnesota	34-12	.739
4. Green Bay	/ 34-12-1	.734
5. Pittsburgh	34-13	.723

- ► The Packers are 38-11-1 (.770, **No. 2 in the NFL**) at home in the second half of the season since 2007 with a plus-579 point differential that ranks **No. 2 in the NFL** over that span (pro-football-reference.com).
- ► Green Bay ranks **No. 3 in the NFL** in points scored at home this season:

<u>Team</u>	Points Scored At Home (2019)
<ol> <li>San Francisco</li> </ol>	203
2. New Orleans	193
3. Green Bay	184
4. Houston	175
5. Seattle	171
6. Baltimore	169

- ► The Packers are **tied for No. 3 in the NFL** in sacks allowed at home (11) this season.
- ▶ QB Aaron Rodgers has started 85 home games during the regular season for Green Bay, with the Packers holding a 67-17-1 record in those contests. He has completed 1,907 of 2,884 passes (66.1 pct.) for 23,110 yards (271.9 per game), 194 touchdowns, 35 interceptions and a passer rating of 107.9.
- ► Rodgers ranks **No. 1 in the NFL** since 1970 in passer rating at home as a starter (min. 500 pass att.), according to Sportradar:

<u>Player</u>	Passer Rating At Home (Since 1970)		
1. Aaron Ro	dgers, GB	107.9	
2. Deshaun W	atson, HOU	107.1	
3. Russell Wil	son, SEA	103.8	
4. Drew Brees	s, SD/NO	103.5	
5. Kirk Cousin	is, WAS/MIN	101.1	

- ► Rodgers has a passer rating of 104.7 at home this season, **No. 5 in the NFL** (min. 100 pass att., Sportradar).
- ▶ Rodgers has led Green Bay to a 17-3-1 record in his last 21 starts at home, recording a passer rating of 100-plus in 11 of those games, including the first perfect passer rating (158.3) of his career in a Week 7 win over Oakland this season.
- ► RB Aaron Jones ranks No. 1 in the NFL in both rushing TDs (eight) and total TDs (nine) at home this season.
- ▶ Jones has played in 18 home games in his career and has scored 17 touchdowns (16 rushing and one receiving).
- ► Jones ranks in the top five in the NFL in games with a TD and rushing TDs at home since 2017:

<u>Player</u>	Home Gam	nes With A TD	Since 2017)
1. Todd Gurley	, LAR	15	
2t. Aaron Jor	es, GB	13	
2t. Derrick Hen	ry, TEN	13	
2t. DeAndre Ho	pkins, HOU	13	
5. Zach Ertz, Pl	HI	12	

<u>Player</u> Ru	shing TDs At Home (Since 2017)
1t. Todd Gurley, LAF	18
1t. Derrick Henry, TE	N 18
3. Aaron Jones, G	B 16
4. Mark Ingram, NO/	BAL 14
5. Latavius Murray, I	MIN/NO 13



# PACKERS VS. BEARS - WEEK 15

### JONES JUMPS TO THE FRONT

►RB **Aaron Jones** ranks near the top of the NFL in rushing TDs and total TDs this season:

<u>Player</u>	Rushing TDs (2019)
1t. Dalvin Cook, MIN	13
1t. Derrick Henry, TEN	13
3t. Aaron Jones, GB	12
3t. Christian McCaffrey, CAR	12
5t. Three players	9

<u>Player</u>	Total TDs (2019)
1. Christian McCaffrey, CAR	16
2t. Aaron Jones, GB	15
2t. Derrick Henry, TEN	15
4. Dalvin Cook, MIN	13
5. Mark Ingram, BAL	12

► Jones' career-best 12 rushing TDs are tied for the fifth most in a single season in Packers history:

<u>Packer</u>	Rushing TDs
1. Jim Taylor, 1962	19
2t. Ahman Green, 2003	15
2t. Jim Taylor, 1961	15
4. Paul Hornung, 1960	13
5t. Aaron Jones, 2019	12
5t. Jim Taylor, 1964	12

- ► Jones' career-best 15 total TDs are **tied for the sixth most** in a single season in franchise history (according to Sportradar).
- ▶Jones (2019) joins Jim Taylor (1961, 1962, 1964) and Ahman Green (2003) as the **only running backs in franchise history** to post 1,200-plus yards from scrimmage and 15-plus TDs in a single season.
- ►In Week 10, Jones recorded three rushing TDs, marking the second time this season that Jones recorded three-plus rushing TDs in a game (four at Dallas).
- ► Dating back to 1950, Jones' two games with three-plus rushing TDs are tied with Taylor (1960) for the second most in a season by a Packer behind Taylor's three games in 1962.
- ► Jones is the only player in the NFL this season with multiple games with three-plus rushing TDs:

Player  1. Aaron Jones, GB  2t. Nick Chubb, CLE	Games With Three-Plus Rushing TDs (2019) 2 1
2t. Tevin Coleman, SF 2t. Chase Edmonds, ARI	1 1
2t. Mark Ingram, BAL 2t. Sony Michel, NE	1 1

► Since entering the NFL in 2017, Jones ranks in the top five in yards per carry (min. 200 att.) among running backs:

Running Back	Rushing Average (Since 2017)
1. Gus Edwards, BAL	5.16
2. Nick Chubb, CLE	5.12
3. Matt Breida, SF	5.04
4. Aaron Jones, GB	5.03
5. Phillip Lindsay, DEN	4.98

- ▶In the win over Washington in Week 14, Jones posted 192 yards from scrimmage (134 rushing, 58 receiving) on 22 touches, joining WR Don Hutson (1942) as the **only players in franchise history** to register two games in a season with 190-plus yards from scrimmage on 25 or fewer touches (per the Elias Sports Bureau).
- ►Also in Week 14, Jones became **the first Packer** with 130-plus rushing yards (134), an average of 8.3-plus yards per carry (8.4) and 50-plus receiving yards (58) in a game since Taylor (at L.A. Rams, Dec. 13, 1964).
- ► Week 14 also marked Jones' second game since 2018 with 15-plus rushing attempts and an average of 8.3-plus yards per carry, joining Tennessee Titan Derrick Henry are the only two RBs in the league with two games since 2018.
- ►In Week 8, Jones posted a career-high 159 receiving yards and two TDs on seven receptions (22.7 avg.), the second-most receiving yards in a game by a RB in franchise history behind only Andy Uram (174 yards, vs. Chicago Cardinals on Nov. 1, 1942).
- ▶Jones added 67 rushing yards on 13 carries (5.2 avg.), giving him a career-best 226 yards from scrimmage, the **fourth-best single-game total in team annals** and the best mark since Green's 227-yard game vs. Denver on Dec. 28, 2003.
- ▶Jones' average of 11.3 yards per touch set a single-game franchise mark among RBs with 200-plus yards from scrimmage (Elias Sports Bureau):

Packers RB	Scimm. Yds./1	Touch (min. 200 yds	<u>.)</u>
1. Aaron Jones,	Oct. 27, 2019	11.3	
2. Ahman Green, D	ec. 28, 2003	10.8	
3. Jim Taylor, Dec.	13, 1964	10.5	

- ▶ Jones joined Rams RB Todd Gurley (at Tennessee on Dec. 24, 2017) as the **only NFL players since 1950** to have 65-plus rushing yards, 150-plus receiving yards, seven-plus receptions and two receiving TDs in a single game.
- ► Jones had two receptions of 50-plus yards in Week 8, the first Green Bay RB to do so since Paul Hornung at Baltimore on Dec. 12, 1965.
- ► Jones totaled 182 scrimmage yards (107 on 19 carries, 5.6 avg. and 75 yards on seven receptions, 10.7 avg.) and a **franchise-record-tying** four rushing touchdowns in a Week 5 win at Dallas. He was the first Packer to record four rushing TDs in a game since Dorsey Levens tallied four in a win over the Arizona Cardinals on Jan. 2, 2000.
- ▶ Jones recorded a rushing TD in four consecutive games (Weeks 2-5) this season, the second-longest streak of his career (five games in 2018, Weeks 10-14).
- ▶Jones was named NFC Offensive Player of the Week for his performance in Dallas (Week 5), becoming the first Packer RB to earn the honor since Eddie Lacy in 2014 (Week 12).
- ► Jones has three multi-rushing TD performances this season (Weeks 3, 5 and 10) to tie for the most in the NFL:

Diama	Games With Multiple
<u>Player</u>	Rushing TDs (2019)
1t. Aaron Jones, GB	3
1t. Derrick Henry, TEN	3
1t. Josh Jacobs, OAK	3
1t. Christian McCaffrey, CAR	3
5t. Six players	2

- ▶ Jones had nine plays from scrimmage of 10-plus yards in Week 5 at Dallas (six runs, three catches), the most by a Packer since WR Javon Walker on Dec. 19, 2004.
- ▶Jones posted a rushing TD in six straight home games (2018-19) to surpass Taylor (1964) and Green (2003) for the longest streak in franchise history.
- ►In Week 2, Jones set a career high with 23 carries for 116 yards (5.0 avg.) and a TD.





### **VERSATILE BACKS**

The Packers' backfield trio of RBs **Aaron Jones** and **Jamaal Williams** and FB **Danny Vitale** combines skill sets in the run and pass game.

- ► Jones (45) and Williams (36) are the **only RB duo in the league** to have 35-plus receptions each this season.
- ► They are the first Packers RB duo to each have 30-plus receptions since Ryan Grant (30) and Vernand Morency (30) in 2007.
- ► Green Bay has rushed for over 115 yards in seven games this season, tied for No. 7 in the NFL.
- ► Against Washington in Week 14, the Packers rushed for a season high 178 yards on 28 carries (6.2 avg.), marking Green Bay's third game since 2018 with 170-plus rushing yards on fewer than 30 rushing attempts, which is tied with San Francisco for the most in the NFL over that span.
- ▶In Week 10, the Packers posted 163 rushing yards and three TDs on 27 carries (6.0 avg.), just the **fifth time** since the 1970 AFL-NFL merger that the team registered 160-plus rushing yards and three-plus rushing TDs on 30 or fewer attempts. Jones (93 yards on 13 att.) and Williams (63 yards on 13 att.) became the **first Green Bay duo** to rush for 60-plus yards each on 15 or fewer carries each in the same game since RB Paul Ott Carruth and FB Gerry Ellis did so vs. Minnesota on Dec. 7, 1986.
- ► Green Bay has 14 rushing TDs this season, tied for No. 7 in the NFL.
- ► The Packers' RBs/FBs rank near the top of the league in a few receiving categories this season:

RBs/FBs	Receptions
1. L.A. Chargers	110
2. New Orleans	105
3. New England	102
4t. Green Bay	92
4t. Carolina	92

RBs/FBs	Rec. Yards
1. L.A. Chargers	1,048
2. New England	920
3. Green Bay	767

RBs/FBs	Rec. Touchdowns
1. L.A. Chargers	10
2. Green Bay	8
3t. Arizona/San Francisco	5

▶Jones (three) and Williams (five) are the **only RB tandem in the NFL** to both have at least three receiving TDs this season. The last time the Packers had two RBs/FBs with three-plus TD receptions in a season was 2003 when Ahman Green had five and William Henderson had three.

RBs/FBs	Rec. Touchdowns
1. Austin Ekeler, LAC	8
2. Jamaal Williams, GB	5
3t. David Johnson, ARI	4
3t. Christian McCaffrey, CAR	4
5t. Aaron Jones, GB, six of	hers 3

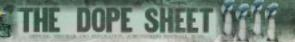
- ► Williams is the **first Packer** to post 400-plus rushing yards and 200-plus receiving yards in each of his first three seasons in the NFL (according to the Elias Sports Bureau).
- ►Williams has registered 200-plus receiving yards in each of his first three seasons in the league to tie Jessie Clark (1983-85) for the most consecutive seasons with 200-plus yards by a Packers RB to start their career (according to the Elias Sports Bureau).
- ► Williams registered a receiving TD in four straight games (Weeks 6-9), joining Green (2003) as the only RBs in Packers history to have a TD catch in four consecutive games in a single season.
- ►In Week 8, Jones had two receiving TDs and Williams had one, marking the first time the Packers have had three TD receptions in a game by RBs since Nov. 12, 1995, vs. Chicago (Edgar Bennett with two, Dorsey Levens with one).
- ► Among fullbacks/running backs with five-plus receptions (seven), Vitale ranks No. 2 in the league in yards per catch:

RBs/FBs	Yards Per Catch (min. five rec.)
1. Kerryon Johnson, D	ET 14.0
2. Danny Vitale, GE	3 13.9
3. Raheem Mostert, SI	13.3
4. Brandon Bolden, NE	12.3
5. D'Ernest Johnson, (	CLE 11.8

- ►Vitale has three receptions for 20-plus yards, tied for No. 13 in the NFL among RBs/FBs.
- ▶The Packers rushed for 120-plus yards in Weeks 5-6 on fewer than 30 attempts. It was only the **fourth time since the 1970 AFL-NFL merger** that the Packers had posted back-to-back games with 120-plus rushing yards on fewer than 30 attempts and the first time since 2006.
- ▶Week 6 marked the fifth time since 2017 that the Packers posted 150-plus rushing yards on fewer than 30 attempts, which is tied for the most in the league over that span (Kansas City, San Francisco). Green Bay is also the only team in the league to have at least one of those games in each of the last three seasons (2017-19).
- ► Jones tied a franchise record with four rushing TDs in Week 5. It was the Packers' first game with four rushing TDs since Dec. 23, 2012, vs. Tennessee.
- ▶The Packers rushed for 170 yards on 29 carries (5.9 avg.) in Week 6. They were led by Williams, who posted 104 rushing yards on just 14 attempts (7.4 avg.), the fewest carries needed by a Packer in a 100-yard rushing game since RB James Starks (10-112) vs. San Diego on Oct. 18, 2015. Williams recorded a career-long 45-yard run, the longest by a Packer this season.
- ▶Jones (107 yards in Week 5) and Williams (104 yards in Week 6) going back-to-back with 100-plus-yard rushing games marked the first time Green Bay has had different RBs post a 100-yard game in back-to-back weeks since Weeks 2-3 in 2013 (Starks in Week 2, Johnathan Franklin in Week 3).

## **ODDS AND ENDS**

- ▶ In his first game with the Packers (Week 14) RB **Tyler Ervin** returned all four punts for 10-plus yards (10, 12, 18, 11), marking the **first time** a **Packer had four punt returns of 10-plus yards in a game** since Derrick Mayes posted four at Minnesota on Dec. 1, 1997 (according to the Elias Sports Bureau).
- ►S Adrian Amos posted his first sack in a Green Bay uniform when he brought down Washington QB Dwayne Haskins Jr. for a 4-yard loss. Amos added an interception in the second quarter, the first time a Green Bay defensive back has registered a sack and an interception in a game since Micah Hyde at Minnesota on Nov. 23, 2014.



# PACKERS VS. BEARS - WEEK 15

#### OFFSEASON ADDITIONS ENHANCE DEFENSE

Packers General Manager **Brian Gutekunst** and his staff made numerous moves to strengthen the roster this offseason including bringing the Smiths to Green Bay.

►The Packers are the only team in the league to have two players with 10-plus sacks this season:

Player	Sacks (2019)
1. Shaquil Barrett, TB	15.0
2. Chandler Jones, ARI	14.0
3. Cameron Jordan, NO	13.5
4t. Danielle Hunter, MIN	12.5
4t. T.J. Watt, PIT	12.5
6. Preston Smith, GB	11.5
7. Aaron Donald, LAR	11.0
8. Joey Bosa, LAC	10.5
9t. Za'Darius Smith, GB	10.0
9t. Arik Armstead, SF	10.0
9t. Myles Garrett, CLE	10.0

- ► The Smiths are only the **second tandem in Packers history** (since 1982) to each have 10-plus sacks in a season (Reggie White, 13.0 and Bryce Paup, 11.0 in 1993).
- ▶LB Preston Smith is the only player in the NFL with 25-plus sacks (36.0), five-plus INTs (five) and five-plus forced fumbles (five) since 2015.
- ▶P. Smith has already set a career high with 11.5 sacks this season. He matched his single-game career high set on Dec. 26, 2015, at Philadelphia with three sacks in Week 3 vs. Denver.
- ▶ P. Smith registered 1.5 sacks in Week 1, including taking down Trubisky on fourth down to seal the victory. It was the third time in his career that Smith recorded at least one sack in Week 1. He followed it up by picking off QB Kirk Cousins in Week 2.
- ►LB **Za'Darius** (zuh-DARE-ee-us) **Smith's** 10.0 sacks have surpassed his career high of 8.5 that he set last season.
- ►For the third year in a row, Z. Smith registered a sack in the season opener. He is **one of six NFL players** to record a sack in Week 1 each of the last three seasons (2017-19).
- ▶P. Smith has registered a sack in seven games this season, tied for No. 10 in the NFL.
- ▶In the Week 5 win at Dallas, Preston (one) and Za'Darius (two) combined for three sacks and tied for the team lead with three QB pressures. They followed it up in Week 6 by combining for 2.5 sacks (Preston, 1.5 and Za'Darius, one).
- ▶ P. Smith and Z. Smith are **tied for No. 1 in the NFL** this season in games with at least 1.5 sacks (pro-football-reference.com):
- ►P. Smith has seven sacks on third down this season to rank at the top of the NFL:

<u>Player</u>	Third-Down Sacks (2019)
1t. Preston Smith, WAS/GE	3 7.0
1t. Benson Mayowa, OAK	7.0
3. Joey Bosa, LAC	6.5
4t. Four players	5.5

► As a team, the Packers have 16.0 sacks on third down this season, tied for No. 5 in the NFL.

►Both of the Smiths rank in the top 10 among NFL linebackers this season in total pressures and QB hits, according to Sportradar:

<u>Linebacker</u>	QB Hits (2019)
1t. Za'Darius Smith, GB	29
1t. Shaquil Barrett, TB	29
1t. T.J. Watt, PIT	29
4. Matt Judon, BAL	28
5. Preston Smith, GB	22

<u>Linebacker</u>	Total Pressures (2019)
1. T.J. Watt, PIT	47.0
2. Khalil Mack, CHI	42.0
3. Za'Darius Smith, GB	41.0
4. Shaquil Barrett, TB	37.0
5. Preston Smith, GB	33.0

▶ Dating back to 2017, Z. Smith and P. Smith both rank in the top five among NFL linebackers in QB hits over that span (according to Sportradar):

<u>Linebacker</u>	QB Hits (Since 2017)
1. Za'Darius Smith, BAL/GB	70
2. Matt Judon, BAL	66
3t. Von Miller, DEN	63
3t. T.J. Watt, PIT	63
5. Preston Smith, WAS/GB	59

▶ Dating back to 2015, both Smiths also rank in the top 10 among NFL linebackers in QB hits, according to Sportradar:

<u>Linebacker</u>	QB Hits (Since 2015)
1. Von Miller, DEN	120
2. Ryan Kerrigan, WAS	83
3t. Preston Smith, WAS/GB	81
3t. Za'Darius Smith, BAL/GB	81
3t. Khalil Mack, CHI	81

## **KENNY KEEPS IMPROVING**

In 2016, DL **Kenny Clark** became the youngest player to appear in a season opener for the Packers since Arnie Herber (20 years old) in 1930. After starting two of 16 games played as a rookie, Clark has started 40 games since the start of the 2017 season.

- ► Clark is **one of seven players** classified as a DT by pro-football-reference.com to register three-plus sacks in each of the last three seasons (2017-19).
- ► According to NFL Next Gen Stats, Clark ranks in the top five in the NFL this season in QB pressures among players that play at least 75 percent of their snaps on the interior defensive line:

Interior Def. Lineman	QB Pressures (2019)
1. Aaron Donald, LAR	60
2. Cameron Heyward, PIT	36
3t. Kenny Clark, GB	35
3t. Gerald McCoy, CAR	35
5. Ndamukong Suh, TB	34

► Among among players that play at least 75 percent of their snaps on the interior defensive line (NFL Next Gen Stats), Clark is **tied for No. 3 in the NFL** with 38 disruptions (the combined total of hurries, pressures or sacks - one per play) this season.



# THE DOPE ON THIS WEEK'S OPPONENT:

Packers vs. Bears:

Regular season, all-time:

97-94-6

All-time, postseason:

1-1

All-time, in Green Bay:

47-42-4

**Streaks:** The Packers have won 14 of the last 17 regular-season games against Chicago and three straight matchups in Green Bay.

Last meeting, regular season:

Sept. 5, 2019, Soldier Field, Packers won, 10-3

### **COACHES CAPSULES**

Matt LaFleur: 10-3, .769; 1st NFL season

Matt Nagy: 19-11, .633, (incl. 0-1 postseason); 2nd NFL season

Head to Head: 1-0

vs. Opponent: LaFleur 1-0 vs. Bears; Nagy 1-2 vs. Packers

MATT LaFLEUR...In his first season as the Packers' 15th head coach.

- ► In his 11th season in the NFL, having served as an offensive coordinator for two seasons (Los Angeles Rams, 2017; Tennessee Titans, 2018), a quarterbacks coach for six seasons (Washington Redskins, 2010-13; Atlanta Falcons, 2015-16), and an offensive assistant for two seasons (Houston Texans, 2008-09).
- ► Guided the Titans' offense in 2018 to a No. 7 league ranking in rushing (126.4 ypg) as Tennessee registered 11 games with 100-plus rushing yards, tied for No. 2 in the NFL.
- ► Helped the Rams lead the league in scoring with an average of 29.9 points per game in 2017, more than doubling their average from 2016 (14.0 ppg).
- ► Tutored QB Matt Ryan, who led the league in passer rating (117.1) in 2016 on his way to being named NFL Most Valuable Player by *The Associated Press*.
- Coached rookie QB Robert Griffin III with the Redskins in 2012, who became the first QB in team history to win AP Offensive Rookie of the Year.

MATT NAGY...In his second year as the Bears' 16th head coach.

- ► Led the Bears to a 12-4 regular-season record in his first season as head coach, earning a postseason appearance and taking home Associated Press and PFWA Coach of the Year honors in 2018.
- ► Guided a Chiefs offense that ranked No. 5 in the NFL in total offense with 375.4 yards per game and finished sixth in the league in points per game (25.9) in 2017.
- ➤ Owns 11 seasons of NFL coaching experience, serving on the Philadelphia Eagles' staff from 2008-12 and working with the Kansas City Chiefs from 2013-17, including one year (2017) as offensive coordinator.
- ▶ Played six seasons at quarterback in the Arena Football League, completing 65.5 percent of his passes for 18,866 yards, 374 touchdowns and a quarterback rating of 115.1.

#### THE PACKERS-BEARS SERIES

- One of the most storied rivalries in professional sports, Sunday's game will be the 200th matchup between these two teams - the most in NFL history.
- ➤ Starting in 1923, the clubs met for 59 straight years until both games in 1982 were canceled as part of a strike-shortened season.
- ► Have only met in the postseason twice, with the last meeting coming following the 2010 season. With a berth in Super Bowl XLV on the line, the Packers emerged victorious, 21-14, at Soldier Field.
- ▶ With two wins over the Bears in 2017, Green Bay took and maintained the advantage in the series for the first time since leading 11-10-4 following the 1932 season
- Green Bay is 18-5 against Chicago with QB Aaron Rodgers as the starter.

## NOTABLE CONNECTIONS

Packers S Adrian Amos was drafted by Chicago in 2015 and spent the previous four seasons with the Bears...Packers head coach Matt LaFleur worked with Bears offensive line coach Harry Hiestand at Notre Dame in 2014... Packers assistant offensive line coach Luke Butkus is from Bloom Township, Illinois, and attended the University of Illinois. Butkus, who was signed as a rookie free agent by the Bears in 2002, is the nephew of Hall of Fame linebacker Dick Butkus. Butkus was the offensive line coach at his alma mater (2012, 2016-18) and served as the Bears' assistant offensive line coach (2007-09)...Bears defensive assistant Chris Jackson appeared in two games for the Packers at wide receiver from 2002-2003...Packers S Will Redmond was coached by Chicago's secondary coach Deshea Townsend at Mississippi State...Bears DB Ha Ha Clinton-Dix was selected in the first round of the 2014 NFL Draft by Green Bay and played for the Packers for five seasons... Green Bay players with connections to Illinois include: WR Geronimo Allison (Illinois), T Bryan Bulaga (Woodstock), S Ibraheim Campbell (Northwestern), WR Jake Kumerow (Bartlett), DL Dean Lowry (Rockford, Northwestern), DL Tyler Lancaster (Plainfield, Northwestern), TE Robert Tonyan (McHenry) and Danny Vitale (Wheaton, Northwestern)...Packers president/CEO Mark Murphy was the athletic director at Northwestern from 2003-07...Packers personnel executive Lee Gissendaner played wide receiver at Northwestern (1990-93)... Packers assistant chief of staff Joe McKillip served as a football operations graduate assistant (2011) and then as the assistant director of football operations and on-campus recruiting coordinator (2012) at Northern Illinois... Chicago assistant offensive line coach Donovan Raiola played for the Wisconsin Badgers from 2002-05...Bears director of player engagement Lamar Campbell also played collegiately at Wisconsin (1994-97)...Chicago general manager Ryan Pace was the director of pro scouting for New Orleans when the club drafted Packers TE Jimmy Graham in the third round of the 2010 draft...During Pace's tenure working for the Saints from 2001-14, Packers executive vice president/director of football operations Russ Ball served on the New Orleans staff...Graham teamed with Bears QB Chase Daniel (2010-12) and DL Akiem Hicks (2012-14) in New Orleans. Graham also played alongside Chicago OL Bradley Sowell (2016) and LB Kevin Pierre-Louis (2016) while in Seattle... Packers LB Za'Darius Smith and Bears DB Brent Urban played four seasons together in Baltimore (2015-18)...Packers defensive coordinator Mike Pettine, assistant defensive backs coach Ryan Downard and Chicago special teams coordinator Chris Tabor coached together for the Browns from 2014-15... Tabor and Packers special teams coordinator Shawn Mennenga worked together in Cleveland for seven seasons (2011-17)...Green Bay TE Marcedes Lewis played with Chicago DB Prince Amukamara and WR Allen Robinson II in Jacksonville...Packers secondary coach Jason Simmons was teammates with Chicago quarterbacks coach Dave Ragone on the Houston Texans from 2003-05...Packers outside linebackers coach Mike Smith and Bears head coach Matt Nagy were on the Kansas City coaching staff together for two seasons (2016-17)...Packers K Mason Crosby played at Colorado in 2006 while Bears offensive coordinator Mark Helfrich served in the same role...Bears wide receivers coach Matt Furrey played for Washington when both LaFleur and Packers inside linebackers coach Kirk Olivadotti were on the staff (2010)...Bears WR Taylor Gabriel signed as an undrafted free agent with Cleveland in 2014 when Pettine was the head coach...Gabriel and Bears DT Nick Williams played for the Falcons when LaFleur was quarterbacks coach...Bears DB Buster Skrine was also coached by Pettine on the Browns in 2014...Pettine also worked with Bears defensive coordinator Chuck Pagano in Baltimore (2008)...Bears OL Cornelius Lucas was on the Los Angeles Rams' roster while LaFleur was the offensive coordinator...Former college teammates include: Packers CB Tony Brown, P JK Scott and Bears DB Eddie Jackson (Alabama); Packers CB Josh Jackson and Bears OL James Daniels (Iowa); Packers S Darnell Savage and Bears LB Josh Woods (Maryland); Amos and Bears WR Allen Robinson II (Penn State); Packers RB Tyler Ervin and Bears LB Isaiah Irving (San Jose State); Packers RB Aaron Jones and Bears DE Roy Robertson-Harris (Texas-El Paso); Packers LB Kyler Fackrell and Bears LS Patrick Scales (Utah State).

## LAST MEETING, REGULAR SEASON

Sept. 5, 2019, Soldier Field, Packers won, 10-3

- ▶ Packers QB Aaron Rodgers completed 18 of 30 passes for 203 yards and one TD.
- ► Packers TE Jimmy Graham scored the lone touchdown of the game an 8-yard TD catch from Rodgers early in the second quarter.
- ► With an opportunity to tie the game late in the fourth quarter, Bears QB Mitchell Trubisky threw an interception to Packers S Adrian Amos, who had played the previous four seasons with Chicago.
- Newly acquired linebackers Preston and Za'Darius Smith each recorded at least one sack in their Packers debuts.

THE DOPE SHEET

# PACKERS VS. BEARS - WEEK 15

#### **NEW LEADER**

The Green Bay Packers named **Matt LaFleur** (la-flew-er) the 15th head coach in franchise history on Jan. 8, 2019.

- ▶In Week 14, LaFleur (10-3) passed Mike Holmgren and Mike Sherman (9-7) for the most NFL wins by a Packer head coach in their first season.
- ►He is the first head coach in franchise history to win seven of his first eight NFL games and the first to win his first three road NFL contests.
- ► LaFleur is the 19th NFL head coach and the first since Jim Harbaugh in 2011 to win at least seven of his first eight games (Elias Sports Bureau).
- ► He joined Vince Lombardi (3-0) as the only head coaches in franchise history to win their first three NFL games.
- ►It was the first time since 2015 and just the third time (2011) in the last 12 seasons that Green Bay has started 3-0.
- ►According to the Elias Sports Bureau, LaFleur joined John Harbaugh (2008) and Don Coryell (1973) as the only head coaches since the merger (1970) to win each of their first two games, both against divisional opponents.
- ►With a win at Chicago in Week 1, LaFleur became the sixth head coach in franchise history to win his first game, joining Curly Lambeau, Vince Lombardi, Phil Bengston, Forrest Gregg and Ray Rhodes. He joins Lombardi as the only Packers head coaches to beat the Bears in their first game.
- ► LaFleur became only the second coach to make his head-coaching debut in the NFL's primetime kickoff game (since 2002), joining Jim Zorn, who made his debut with Washington in a losing effort against the New York Giants (16-7) in 2008.
- ▶ LaFleur is in his 11th season in the NFL in 2019, having served as an offensive coordinator for two seasons (Los Angeles Rams, 2017; Tennessee Titans, 2018), a quarterbacks coach for six seasons (Washington Redskins, 2010-13; Atlanta Falcons, 2015-16) and an offensive assistant for two seasons (Houston Texans, 2008-09).
- ▶ During his first 10 seasons in the NFL, LaFleur was a part of offensive staffs that helped their teams rank in the top 10 in the league in total yards seven times (2008-09, 2012-13, 2015-17). In three of his last six seasons in the NFL, he was on a staff that helped its offense finish in the top five in the league in scoring, highlighted by No. 1 rankings in 2016 with the Falcons and in 2017 with the Rams.
- ▶The former quarterback began his coaching career in 2003 at his alma mater, Saginaw Valley State. LaFleur has six seasons of coaching experience at the collegiate level.

#### THE NEW STAFF

LaFleur explored various avenues to compile his coaching staff, bringing in new coaches and retaining some from the 2018 staff.

- ▶ Offensive coordinator Nathaniel Hackett brings 10 years of NFL experience to Green Bay, including five as an offensive coordinator (Buffalo, 2013-14; Jacksonville, 2016-18). In 2017, he guided the Jaguars to a No. 1 league ranking in rushing (141.4 ypg) for the first time in team history on their way to an appearance in the AFC Championship Game.
- ▶ Defensive coordinator **Mike Pettine** was retained after a 2018 season that featured 16 different players with at least a half-sack, the second most in team history (since 1982) behind only the 1987 campaign (strike season) that saw 17 players register a half-sack or more. The defense finished 2018 tied for No. 8 in the league in sacks (44), the most by Green Bay since 2013, and No. 12 in the NFL in pass defense (234.5 ypg) after finishing No. 23 in the category in 2017.
- ► Special teams coordinator **Shawn Mennenga** (MEN-in-guh) begins his eighth season in the NFL and returns to the league after leading the special teams at Vanderbilt last season. From 2011-17, he served as the special teams assistant for the Cleveland Browns, assisting Chris Tabor as the team ranked No. 7 in the league over that span in both punt return average (9.9) and opponent kickoff return average (21.8).
- ▶ Chris Gizzí, who served as a strength and conditioning assistant from 2014-18, was promoted to strength and conditioning coordinator. As a player, he appeared in 23 games for the Packers as a linebacker in 2000-01, ranking No. 5 on the team with eight tackles on special teams in 2000. Gizzi will lead a staff that consists of Mark Lovat, Thadeus Jackson and Grant Thorne.
- ▶ Quarterbacks coach Luke Getsy returns to the Packers after spending last season as the offensive coordinator/wide receivers coach for Mississippi State. Over his last two seasons in Green Bay (2016-17), Getsy worked as the wide receivers coach after originally joining the

- Packers in 2014 as the offensive quality control coach.
- ▶ Defensive line coach **Jerry Montgomery** is entering his fifth season with the Packers and second as defensive line coach. He worked as the defensive front assistant for Green Bay from 2015-17. Montgomery has helped with the development of DL Kenny Clark, who recorded 10.5 sacks in 2017-18, the most among Packers defensive linemen.
- ▶ Inside linebackers coach **Kirk Olivadotti** (ah-luh-vuh-DOT-ee) joins the Packers after coaching for the Washington Redskins for 16 seasons. He is one of 11 members of the Redskins' assistant coach honor roll, which recognizes coaches with at least 10 seasons of service as an assistant in Washington. During his time with the Redskins, Washington ranked in the top 10 in the NFL in overall defense eight times.
- ▶ Tight ends coach **Justin Outten** (OW-ten) was the offensive assistant for the Atlanta Falcons the past two seasons (2017-18). He began with the Falcons as an offensive intern in 2016. Over the last three seasons, Atlanta averaged 27.2 points per game (No. 4 in the NFL over that span) and 389.9 yards per game (No. 3 in the league over that span).
- ▶ Defensive backs coach **Jason Simmons** is entering his ninth season with the Packers having worked in various roles (secondary in 2018, assistant special teams coach from 2015-17, defensive/special teams assistant in 2014 and a coaching administrator from 2011-13). Before coaching, he played for 10 years in the NFL as a defensive back and was a standout on special teams during his career.
- ▶ Running backs coach **Ben Sirmans** is entering his fourth season in that position for the Packers. From 2016-18, Green Bay led the NFL with an average of 4.66 yards per carry, including an average of 5.01 yards per carry in 2018 (No. 2 in the NFL) that was the second-best single-season mark in team history. He joined the Packers after spending the previous four seasons (2012-15) as the running backs coach for the St. Louis Rams.
- ▶ Outside linebackers coach **Mike Smith** joins the Packers after spending the last three seasons with the Kansas City Chiefs, first as the assistant defensive line coach in 2016-17 and then coaching outside linebackers last season. In 2018, Smith coached Dee Ford, who was selected to his first Pro Bowl after tying for the NFL lead with seven forced fumbles and tying for No. 2 among NFL linebackers with a career-high 13 sacks.
- ▶Offensive line coach Adam Stenavich (STEN-uh-vitch) comes to the Packers after serving as the assistant offensive line coach for the San Francisco 49ers the last two seasons. He helped coach a line that cleared the way for RB Matt Breida to average 4.96 yards per carry in 2016-17, ranking No. 5 in the NFL over that span (min. 200 att.). The Marshfield, Wis., native played left tackle at Michigan (2002-05) and was named first-team All-Big Ten in 2004-05. Following his collegiate career, Stenavich spent time with a few NFL teams, including a stint on the Packers' practice squad in 2006.
- ► Wide receivers coach Alvis Whitted (WHITT-id), who played wide receiver for nine seasons in the NFL, worked for the last seven years as the wide receivers coach at Colorado State. During his tenure at CSU, Whitted mentored three All-America wide receivers, including two consensus first-team All-Americans who also were finalists for the Biletnikoff Award (Michael Gallup in 2017 and Rashard Higgins in 2014).
- Assistant offensive line coach **Luke Butkus** comes to Green Bay after serving as the offensive line coach for the University of Illinois for the past three seasons (2016-18), a position he also held for the Fighting Illini in 2012. Between the two stints at his alma mater, he was the assistant offensive line coach for the Jacksonville Jaguars (2013-15).
- ► Assistant defensive backs coach **Ryan Downard** begins his second season in Green Bay after serving as the defensive quality control coach last year. He came to Green Bay after working at Bowling Green for two seasons, serving as the safeties coach in 2017 and the director of football operations in 2016.
- ► Assistant special teams coach **Maurice Drayton** was retained and is entering his fourth season coaching in the NFL. He worked as the assistant special teams coach for each of the past three seasons (Green Bay in 2018 and the Indianapolis Colts in 2016-17).
- ► Offensive assistant Jason Vrable enters his seventh season as an assistant coach in the NFL, previously working for the New York Jets (2017-18) and Buffalo Bills (2013-16).
- The staff also consists of four quality control coaches: Wendel Davis (defense), Kevin Koger (offense), Christian Parker (defense) and Rayna Stewart (special teams).





## TAKING HIS PLACE AMONG THE GAME'S BEST

QB **Aaron Rodgers** surpassed the 1,500-attempt plateau for his career in 2010, the benchmark to qualify for passer rating in the NFL record book.

▶ Rodgers ranks **No. 1 in NFL history** in career passer rating:

Quarterback 1. Aaron Rodgers, GB	Career Passer Rating 103.0
2. Russell Wilson, SEA	101.2
3. Drew Brees, NO	98.0
4. Tom Brady, NE	97.1

- ▶In Week 7, Rodgers set a single-game franchise record with a perfect 158.3 passer rating after connecting on 25 of 31 passes for 429 yards and five TDs with no INTs. It eclipsed the previous single-game team record of 155.4 by Rodgers at Cleveland on Oct. 25, 2009.
- ▶Rodgers also posted a rushing TD in Week 7, making him just the second QB in NFL history (Redskins QB Mark Rypien; Nov. 10, 1991) to throw for 400-plus yards with five-plus passing TDs, a rushing TD and no INTs.
- ▶ Dating back to 1950, Rodgers is just the sixth NFL QB to register 400plus passing yards and a perfect passer rating in a game, according to pro-football-reference.com.
- ▶Rodgers' average of 13.84 yards per attempt in Week 7 was a single-game career high (min. 15 att.) and was the best by a Green Bay QB since Brett Favre registered a 14.52-yard average (363 yards on 25 att.) at Indianapolis on Nov. 16, 1997. Rodgers' 13.84-yard average was the best in team history in a game with 30-plus attempts.
- ► Weeks 7-8 marked the sixth time in his career that Rodgers has had two or more consecutive games with 300-plus passing yards, three-plus passing TDs and no INTs. No other QB in team history has done it once.
- ► A look at where Rodgers ranks among active NFL quarterbacks since he took over as the starter in 2008 (min. 1,500 attempts):

e took over as the starter in 2008 (min. 1,500 attempts):	
Quarterback 1. Drew Brees, NO 2. Aaron Rodgers, GB 3. Philip Rivers, SD/LAC	Passing TDs (Since 2008) 403 360 350
Quarterback 1. Aaron Rodgers, GB 2. Drew Brees, NO 3. Russell Wilson, SEA	Passer Rating (Since 2008) 103.3 102.3 101.2
Quarterback 1. Philip Rivers, SD/LAC 2. Russell Wilson, SEA 3. Drew Brees, NO 4. Aaron Rodgers, GB	Yards/Attempt (Since 2008) 7.94 7.89 7.86 7.81
Quarterback 1. Aaron Rodgers, GB 2. Tom Brady, NE 3. Alex Smith, SF/KC/WAS	1.5
Quarterback 1. Aaron Rodgers, GB 2. Russell Wilson, SEA	Pass TD Pct. (Since 2008) 6.1 6.0
Quarterback 1. Drew Brees, NO 2. Philip Rivers, SD/LAC 3. Matt Ryan, ATL 4. Tom Brady, NE 5. Aaron Rodgers, GB	Passing Yards (Since 2008) 55,388 51,716 50,279 47,581 45,875

45,152

6. Eli Manning, NYG

- ▶ Rodgers reached 40,000 passing yards in his 154th career game (Week 5 at Detroit, 2018). At the time, he had 323 passing TDs, becoming the first quarterback in NFL history to reach 40,000 passing yards and 300 TD passes in fewer than 157 games, the number in which both Peyton Manning and Dan Marino reached the two marks.
- ▶ Rodgers tied Manning for the fourth-fewest games to reach 40,000 passing yards, trailing Matt Ryan (151), Drew Brees (152) and Marino (153), according to the Elias Sports Bureau.
- ► Rodgers threw for 400-plus yards in Week 7 to extend his **franchise record** to nine 400-plus-yard games. No other quarterback in franchise annals has more than one 400-yard passing game (four QBs with one).
- ►In Week 4, Rodgers passed Hall of Fame QB Fran Tarkenton (342) to rank **No. 9 in NFL history** in touchdown passes. He (361) trails Steelers QB Ben Roethlisberger (363) for the No. 8 spot and Giants QB Eli Manning (364) for No. 7 in NFL history.
- ▶Rodgers reached 5,000 career attempts in Week 3 of 2018. At the time of his 5,000th career attempt, he had 319 TD passes and 78 INTs, setting the record for the most (Johnny Unitas, 284) and fewest (Donovan McNabb, 107) in each category in NFL history at the time of the 5,000th attempt.
- ▶ Rodgers is tied for No. 9 in the NFL this season in completions (284). He finished the 2018 season with 372 completions, tied for the second most in a season in team history behind his franchise mark of 401 (2016).
- ▶ Rodgers finished 2018 with 4,442 passing yards, 25 passing touch-downs and just two interceptions, marking his sixth season with 4,000-plus passing yards, 25-plus passing TDs and 10 or fewer interceptions, the most by an NFL player since 1920, according to pro-football-reference.com:

<u>Player</u>	Seasons With 4 25-Plus TD Pa		Passing Yards/ r Fewer INTs
1. Aaron l	Rodgers, GB	6	
2. Tom Brad	dy, NE	5	
3. Peyton M	lanning, IND/DEN	4	
4t. Philip Ri	vers, SD/LAC	2	
4t. Tony Ro	mo, DAL	2	
4t. Matt Rya	an, ATL	2	

► A look at where Rodgers ranks among active players in the NFL in several categories **since 2014** (min. 1,500 attempts):

<b>Quarterback</b>	Passer Rating (Since 2014)
1. Drew Brees, NO	103.7
2. Russell Wilson, SEA	101.3
3. Aaron Rodgers, GE	3 101.2
4. Tom Brady, NE	99.5
5. Kirk Cousins, MIN	99.2

<b>Quarterback</b>	TD Passes (Since 2014)
1. Tom Brady, NE	177
2. Drew Brees, NO	174
3t. Aaron Rodgers, GB	173
3t. Philip Rivers, SD/LAC	173
5. Russell Wilson, SEA	170

<b>Quarterback</b>	TD Percentage (Since 2014)
<ol> <li>Russell Wilson, SEA</li> </ol>	5.9
2. Aaron Rodgers, GB	5.8
3. Tom Brady, NE	5.3

Quarterback	INT Percentage (Since 2014)
1. Aaron Rodgers, GB	3 1.0
2. Tom Brady, NE	1.3

# THE DOPE SHEET (1977)

# PACKERS VS. BEARS - WEEK 15

# **RODGERS AND TOUCHDOWNS**

QB **Aaron Rodgers** has found the end zone a lot in his career and that has continued this season.

- ▶ Rodgers is the **only QB in the NFL** with 15-plus passing TDs (23) and fewer than three interceptions (two) this season:
- ▶ Rodgers has thrown a TD pass in 11 games this season, tied for No. 4 in the NFL:

<u>Player</u>	Games With A TD Pass (2019)	
1t. Carson Wentz, I	PHI 12	
1t. Russell Wilson,	SEA 12	
1t. Jameis Winston	, TB 12	
4t. Aaron Rodge	4t. Aaron Rodgers, GB, five others 11	

- ▶Rodgers ranks No. 8 in the NFL in TD passes (23) this season.
- ▶ Dating back to 2018, Rodgers has thrown 48 TDs and just four interceptions. He is the **only player in the NFL** to throw 20-plus TDs and fewer than nine interceptions since 2018.
- ▶ Last season was the first time in his career that Rodgers registered 25-plus touchdowns and two or fewer interceptions in a season (25/2). Dating back to 1920, he was the **third player in the NFL** with 25-plus TDs and two or fewer INTs in a single season (Tom Brady, 28/2 in 2016 and Nick Foles, 27/2 in 2013), according to pro-football-reference.com.
- ► With his fourth TD pass in Week 7, Rodgers became the ninth player in NFL history to throw 350 career TD passes. He reached 350 TD passes in his 172nd game, surpassing Saints QB Drew Brees (180 games) as the fastest to 350 TD passes in league history.
- ► Rodgers is **tied for No. 2 in the NFL** in games with four-plus TD passes and zero interceptions this season:

	Games With Four-Plus TD	
<u>Player</u>	Passes and Zero INTs (2019)	
1. Lamar Jackson, BAL	. 3	
2t. Aaron Rodgers,	GB 2	
2t. Daniel Jones, NYG	2	
2t. Russell Wilson, SEA	A 2	

► Rodgers has thrown four-plus touchdowns in a game a franchise-record 23 times. That is tied for the fourth most in the NFL since 1950 and ranks No. 3 among active quarterbacks (according to pro-football-reference.com):

Player (Active) Games	W/ Four-Plus TD Passes
1. Drew Brees, SD/NO	35
2. Tom Brady, NE	29
3. Aaron Rodgers, GB	23
4. Ben Roethlisberger, PIT	15
5. Eli Manning, NYG	14
6. Matthew Stafford, DET	12

- ▶ Dating back to 2014, Rodgers is No. 1 in the NFL in games with fourplus TD passes (11).
- ▶In Week 7, Rodgers completed TD passes to two different running backs (Aaron Jones and Jamaal Williams) in a game for the first time in his career. It was the first time the Packers had two different RBs/FBs catch a TD pass in the same game since Nov. 14, 2004, vs. Minnesota (RB Tony Fisher and FB William Henderson). Rodgers, Jones and Williams duplicated the effort in Week 8.

- ► With a league-best 40 passing TDs during the 2016 regular season, Rodgers became just the fourth QB in NFL history to record two seasons (also 2011) with 40-plus TD passes (Marino, Manning, Brees). It was his franchise-record fourth season (2011-12, 2014, 2016) with 35-plus TD passes (Brett Favre, three, 1995-97).
- ► Rodgers has five seasons with 4,000-plus passing yards and 30-plus passing TDs (2009, 2011-12, 2014, 2016), the most in team history.
- ► Rodgers has thrown 38-plus TD passes four times in his career, the most in NFL history:

<u>Player</u>	Seasons Witl	n 38-Plus P	assing TDs
1. Aaron Roo	lgers, GB	4	
2t. Drew Brees,	SD/NO	3	
2t. Peyton Manning, IND/DEN		3	
4t. Four players	3	2	

- ▶Rodgers recorded three-plus passing TDs in Games 7-8, one of nine NFL QBs to register consecutive games with three-plus passing TDs this season.
- ▶Rodgers has registered three-plus passing touchdowns in at least three consecutive games in a single season six times (five: Games 6-10 in 2011 / four: Games 4-7 in 2012 and 2014 / three: Games 14-16 in 2012, Games 6-8 in 2016 and Games 3-5, 2017).
- ▶ Rodgers is tied for No. 4 in the NFL in games with three-plus passing touchdowns since 2016:

	Games With Three-Plus
<u>Player</u>	TD Passes (Since 2016)
1. Tom Brady, NE	21
2. Drew Brees, NO	20
3. Russell Wilson, SEA	19
4t. Aaron Rodgers, G	B 17
4t. Matt Ryan, ATL	17

▶ Rodgers is tied for No. 4 in the NFL in games with three-plus passing touchdowns and zero interceptions this season:

	Games With Three-Plus TD
<u>Player</u>	Passes and Zero INTs (2019)
1t. Lamar Jackson, BA	L 4
1t. Patrick Mahomes, k	CC 4
1t. Deshaun Watson, H	OU 4
4t. Aaron Rodgers,	GB, two others 3

► Rodgers ranks No. 1 in franchise history and No. 4 in the NFL since 1950 in games with three-plus touchdown passes and zero interceptions.

	Games	With Three-Plu	s TD
<u>Player</u>	Passes and	l Zero INTs (Sin	ce 1950)
1. Tom Brady, NE		58	
2. Peyton Manning,	IND/DEN	51	
3. Drew Brees, SD/I	OV	50	
4. Aaron Rodger	s, GB	46	
5. Brett Favre, ATL/	GB/NYJ/MIN	36	

► The Week 1 comeback win over Chicago last season marked the first time in Rodgers' career that he threw three TDs in the fourth quarter.



# PACKERS VS. BEARS - WEEK 15

#### RACKING UP THE YARDS

- ► QB Aaron Rodgers ranks No. 11 in the NFL in passing yards (3,260) this season.
- ► Rodgers (two) is the only player that ranks in the top 30 in the NFL in passing yards to throw fewer than three interceptions this season:

Player	INTs	Passing Yards (Rk.)
Aaron Rodgers, GB	2	3,260 (11)
Patrick Mahomes, KC	3	3,266 (10)
Kirk Cousins, MIN	4	3,274 (9)
Drew Brees, NO	4	2,140 (28)
Matthew Stafford, DET	5	2,499 (23)
Gardner Minshew, JAX	5	2,594 (21)
Joe Flacco, DEN	5	1,822 (30)
Russell Wilson, SEA	5	3,422 (8)
Ryan Tannehill, TEN	5	1,993 (29)

► Rodgers has thrown for 400-plus yards twice this season (Weeks 4 and 7) to tie for No. 2 in the league:

	Games With 400-Plus
<u>Player</u>	Passing Yards
1. Dak Prescott, DAL	3
2t. Aaron Rodgers, GB	2
2t. Jared Goff, LAR	2
2t. Patrick Mahomes, KC	2
2t. Jameis Winston, TB	2

▶ Rodgers is **one of seven NFL quarterbacks** to throw for 400-plus yards and zero interceptions in a game this season. Dating back to 2014, he is **tied for the league lead** in games (four) with 400-plus passing yards and zero interceptions.

	Games With 400-Plus Passing		
<u>Player</u>	Yards A	and Zero INTs (Since 2014)	
1t. Aaron Rodger	s, GB	4	
1t. Ben Roethlisberg	er, PIT	4	
3t. Tom Brady, NE		3	
3t. Drew Brees, NO		3	
3t. Jared Goff, LAR		3	

► Since 2018, Rodgers ranks No. 1 in the NFL in 400-yard passing games:

<u>Player</u>	Games With 400-Plus Passing Yards (Since 2018)
1. Aaron Rodgers, GB	5
2t. Ryan Fitzpatrick, TB/MI	A 4
2t. Jared Goff, LAR	4
2t. Dak Prescott, DAL	4
5. Patrick Mahomes, KC	3

► Rodgers is **tied for No. 8 in the NFL** in games with 300-plus passing yards and zero interceptions this season.

#### **GOING DEEP**

▶ QB Aaron Rodgers is tied for No. 4 in the NFL this season with two TD passes of 60-plus yards and ranks No. 1 in the NFL in 60-plus-yard TD passes since 2008 (Sportradar):

	TD Passes of 60-Plus
<u>Player</u>	Yards (Since 2008)
1. Aaron Rodgers, GB	31
2. Eli Manning, NYG	28
3. Matt Ryan, ATL	21

- ▶ In Week 8, Rodgers connected with RB **Aaron Jones** for a 60-yard reception and a 67-yard TD reception, making Jones the only RB in the league to have two receptions of 50-plus yards in a game this season.
- ► Rodgers' 74-yard TD pass to WR Marquez Valdes-Scantling in Week 7 was his first 70-plus yard TD pass of 2019 (tied for No. 1 in the NFL) and his 18th of 70-plus yards since 2008, the most in the NFL over that span:

Player  1. Aaron Rodgers, GB  2. Eli Manning, NYG  3. Matt Ryan, ATL	TD Passes of 70-Plus Yards (Since 2008)  18 17 15 13
4. Drew Brees, NO	13
5. Ben Roethlisberger, PIT	12

► Rodgers ranks in the top 10 this season in 40-plus-yard pass plays and 40-plus-yard TD passes, according to Sportradar:

<u>Player</u>	40-Plus-Yard Pass Plays (2019)
1. Patrick Mahomes, K	C 13
2t. Dak Prescott, DAL	12
2t. Philip Rivers, LAC	12
2t. Jameis Winston, TB	12
5. Aaron Rodgers,	GB 11

<u>Player</u>	40-Plus-Yard Pass TDs (2019)
1. Patrick Mahomes, KO	8
2t. Kirk Cousins, MIN	5
2t. Dak Prescott, DAL	5
4t. Lamar Jackson, BAL	_ 4
4t. Philip Rivers, LAC	4
4t. Matthew Stafford, D	ET 4
4t. Russell Wilson, SEA	4
8t. Aaron Rodgers, GB, eight others 3	

- ▶ Dating back to 2008, Rodgers **leads the NFL** in 40-plus-yard pass TDs (55) and 40-plus-yard pass plays (134), according to Sportradar.
- ▶ Rodgers threw a 74-yard TD pass in the fourth quarter of Week 7 and a 67-yard TD pass in the fourth quarter of Week 8 to become the **first** Packer since Arnie Herber in 1935 to throw a TD pass of 65-plus yards in the fourth quarter in back-to-back games (Elias Sports Bureau).
- ▶Rodgers ranks No. 10 in the NFL this season in 20-plus-yard completions (44), according to Sportradar.
- ► Green Bay had six different players register a reception of 20-plus yards in Week 7, the first time the Packers did so since Dec. 12, 1983, at Tampa Bay (also six players).
- ► The Packers had nine passing plays of 20-plus yards in Week 7, the most by the Packers in a game since Dec. 22, 2003, at Oakland (nine).

# PACKERS VS. BEARS - WEEK 15

## **TAKING CARE OF THE BALL**

►The Packers are **tied for No. 3 in the NFL** in turnover differential this season:

<u>Team</u>	Turnover Differential
1. New England	+19
2. Pittsburgh	+12
3t. Green Bay	+11
3t. New Orleans	+11
3t. Seattle	+11

► Green Bay is **No. 2 in the NFL** this season in giveaways:

<u>Team</u>	<u>Giveaways</u>
1. New Orleans	8
2. Green Bay	9
3t. Three teams	12

►The Packers are **No. 1** in the **NFL** in games with zero turnovers this season. Green Bay is 7-1 when it doesn't turn the ball over.

<u>Team</u> 1. Green Bay	Games With Zero Turnovers 8
2t. Arizona	6
2t. Baltimore	6
2t. Buffalo	6

► Green Bay has **tied the franchise record** for the most zero-turnover gmes in a season (according to the Elias Sports Bureau):

<u>Season</u>	Games With Zero Turnovers
1t. 2019	8
1t. 2016	8
1t. 2015	8
1t. 2009	8

- ► The Packers have one giveaway in six road games this season, the **fewest in the league**.
- ► The Packers did not turn the ball over in four straight games (Games 7-10). According to the Elias Sports Bureau, it tied (2014, 2016) for the most consecutive games without a turnover by the Packers since 1933, the first year turnovers were tracked.
- ► Green Bay did not fumble in four straight games (Games 7-10) for the first time in a single season since 1967 (Oct. 15-Nov. 5).
- ►QB Aaron Rodgers ranks No. 1 in the NFL in zero-INT games this season (min. 15 att.):

<u>Player</u>	Games With Zero INTs (2019)
1. Aaron Rodgers, GE	3 11
2. Lamar Jackson, BAL	10
3. Kirk Cousins, MIN	9
3t. Russell Wilson, SEA	8

- ►Rodgers has not throw an interception in seven straight games (Games 7-13), bringing his streak of attempts without an INT to 232, the **third-longest streak of his career** (402 in 2018, 251 in 2016-17).
- ▶ Rodgers' seven straight games without an INT is the longest active streak in the NFL and ties Baltimore QB Lamar Jackson for the longest streak this season, min. 15 pass att. (pro-football-reference.com).
- ► Since 1932, Rodgers ranks No. 1 in the NFL in touchdown/interception ratio, according to Sportradar (min. 1,500 att.):

<u>Quarterback</u>	TD/INT Ratio (Since 1932)
1. Aaron Rodgers, GB	4.4 (361/82)
2. Russell Wilson, SEA	3.3 (222/68)
3. Tom Brady, NE	3.0 (536/178)

#### **TAKING THE BALL AWAY**

Green Bay's defense is **tied for No. 6 in the NFL** with 20 takeaways this season. The Packers are 9-0 this season when forcing a turnover.

►The Packers rank in the top five of the NFL in a few other takeaway categories this season:

<u>Team</u>	Games With Three-Plus Takeaways
1. Pittsburgh	7
2. Seattle	6
3. New England	5
4t. Green Bay	4
4t. San Francisco	4

<u>Team</u>	Games With Multiple Takeaways
1. Pittsburgh	11
2t. New England	8
2t. Seattle	8
4. Baltimore	7
5t. Green Bay, f	ive others 6

▶Green Bay has 13 interceptions this season, tied for No. 3 in the NFL.

#### **ALL-PRO TACKLE**

- ▶T **David Bakhtiari** was named first-team All-Pro by *The Associated Press* in 2018. It was the first time he was named to the first team but the third year in a row he was named All-Pro by the *AP*.
- ► Bakhtiari was the first Packers offensive tackle to earn first-team honors since Forrest Gregg in 1967.
- ▶ Bakhtiari was also named to the All-NFL team by the Pro Football Writers of America.

#### **RACKING UP POINTS**

- K Mason Crosby continues to move his way up the record books.
- ► Crosby hit a game-winning field goal in Week 6 to give him a game-winning field goal in each of the last four seasons (2016 at Chicago, 2017 vs. Cincinnati, 2018 vs. San Francisco).
- ▶In Week 5, Crosby became the **24th player in league history** to reach 1,500 career points. He is **one of four active players** to have 1,500-plus career points.
- ► Crosby has made 16 of 17 field goals this season, ranking No. 3 in the NFL with a .941 FG percentage (min. 10 att.).
- ▶In Week 14 of 2018, Crosby connected on the 300th regular-season field goal of his career, becoming the 32nd player in league history with 300-plus career field goals (323).
- ► Crosby has played in 205 straight games for the Packers, the **second** most all-time behind only QB Brett Favre (255).
- ► Crosby has been named NFC Special Teams Player of the Week a teamrecord seven times in his career, including in 2018 after hitting a gamewinning field goal in Week 6.
- ► Crosby finished **No. 10 in the NFL** in scoring in 2018 with 124 points.
- ► Crosby hit five field goals of 50-plus yards in 2018, which tied his career high (2013) and **tied for No. 3 in the NFL** in 2018 (Baltimore Ravens K Justin Tucker) behind the six made by New York Jets K Jason Myers and and Dallas Cowboys K Brett Maher. It was the **second most in a season in team history** behind only K Chris Jacke, who made six in 1993.
- ► Crosby passed Longwell in Week 2 of the 2015 season to become the franchise career points leader:

<u>Player</u>	Career Points
1. Mason Crosby, 2007-19	1,552
2. Ryan Longwell, 1997-2004	1,054
3. Don Hutson, 1935-45	823





### RISING UP IN THE RED ZONE

► The Packers' defense ranks in the top five of the NFL in a few red-zone categories:

<u>Team</u>	Opp. Red-Zone Passer Rating
1. New England	48.5
2. Green Bay	68.7
3. Denver	76.0
3. Kansas City	80.3
5. L.A. Rams	83.8

<u>Team</u>	Red-Zone Takeaways
1t. Green Bay	5
1t. Kansas City	5
1t. Pittsburgh	5

<u>Team</u>	Red-Zone Interceptions
1. Green Bay	4
2t. Kansas City	3
2t. New England	3

<u>Team</u>	Red-Zone Defense/Scoring Efficiency
1. San Francisc	73.3
2. Buffalo	76.4
3. Green Bay	78.6
4. New England	0.08
5. Minnesota	81.6

- ► The Packers are **tied for No. 6 in the NFL** in opponent red-zone touchdown percentage (50.0%, Sportradar).
- ► Green Bay (seven) ranks **No. 1 in the NFL** in opponent red-zone drives that result in a giveaway (fumble or INT or turnover on downs).

#### **HIGHLY RATED**

▶QB Aaron Rodgers has three games with a passer rating of 125.0-plus this season (Weeks 7-8, 13), tied for No. 6 in the NFL (min. 15 pass att.).

<u>Player</u>	Games With	125.0-Plus Pas	ser Rating
1. Russell Wils	son, SEA	5	
2t. Kirk Cousir	ns, MIN	4	
2t. Jimmy Gar	oppolo, SF	4	
2t. Lamar Jack	kson, BAL	4	
2t. Ryan Tann	ehill, TEN	4	
6t. Aaron Ro	dgers, GB, two	others 3	

- ▶ This is the sixth time in the last 10 seasons that Rodgers has registered at least three games in a season with a passer rating of 125.0-plus (six in 2011, five in 2014 and 2016, four in 2010 and 2012).
- ► Rodgers' 34 games with a passer rating of 125.0-plus since 2010 lead the NFL (min. 15 pass att.):

<u>Player</u>	Games With 125.0-Plus Passer Rating (Since 2010)
1. Aaron Rodgers, (	GB 34
2t. Drew Brees, NO	28
2t. Russell Wilson, SE	EA 28
4. Tom Brady, NE	25
5. Philip Rivers, SD/L	AC 24

### **STARTING FAST**

The Packers have started fast in games this season, ranking near the top of the league in numerous categories:

<u>Team</u>	First-Quarter Points
<ol> <li>Baltimore</li> </ol>	109
2. New England	104
3. Green Bay	98
4. San Francisco	93
5. Detroit	92

<u>Team</u>	First-Quarter Scoring Margin
1. Baltimore	+78
2. New England	+74
3. Green Bay	+52
4. Denver	+48
5. Detroit	+41

<u>Team</u>	Total Points On First Possessions
1. Baltimore	54
2. Green Bay	49
3. San Francisco	48
4. Indianapolis	41
5. Oakland	40
6. Cleveland	39

- ▶In Week 4, Green Bay scored a TD on its opening drive for the third consecutive game, the Packers' longest streak since a four-game streak in 2017 (Weeks 2-5).
- ► QB Aaron Rodgers ranks near the top of the NFL this season in a few passing categories in the first quarter (min. 50 pass att.):

<u>Player</u> <u>First-C</u>	uarter Passer Rating
1. Aaron Rodgers, GB	136.1
2. Matthew Stafford, DET	134.2
3. Lamar Jackson, BAL	127.1
4. Kirk Cousins, MIN	127.0

<u>Player</u>	First-Quarter Passing Yards	
1. Aaron Rodgers,	GB 988	
2. Patrick Mahomes, K	C 955	
3. Tom Brady, NE	872	
4. Jameis Winston, TB	865	
5. Baker Mayfield, CLE	835	

<u>Player</u>	First-Quarter Completion Pct.
1. Drew Brees, NO	82.2
2. Sam Darnold, NYJ	77.5
3. Aaron Rodgers,	GB 76.0
4. Joe Flacco, DEN	75.4
5. Kirk Cousins, MIN	74.2

- ► Rodgers is **tied for No. 1 in the NFL** this season with eight first-quarter passing TDs.
- ▶ Rodgers has thrown for 13 TDs and zero interceptions in the first half this season, making him the only player in the league this season with at least 10 passing TDs and zero interceptions in the first half.

# PACKERS VS. BEARS - WEEK 15

#### ON THE ROAD AGAIN

Green Bay went 7-1 away from Lambeau Field in 2011, with the seven road wins setting a single-season franchise record.

- ▶ Dating back to 2000, the Packers have been able to stay above the .500 mark on the road, a notable achievement in the National Football League.
- ► Since 2000, Green Bay is one of only six NFL teams to have a regularseason road record above .500.

<u>Team</u>	W-L Record	Pct.
1. New England	106-53-0	.667
2. Pittsburgh	92-65-1	.585
<ol><li>Philadelphia</li></ol>	91-66-1	.579
4t. Indianapolis	88-70-0	.557
4t. New Orleans	88-70-0	.557
6. Green Bay	81-77-0	.513
7t. Dallas	77-82-0	.484
7t. Denver	77-82-0	.484
9. N.Y. Giants	76-83-0	.478
10. Seattle	73-85-1	.462

#### 349 AND COUNTING

Another packed house at Lambeau Field against the Washington Redskins in Week 14 of 2019 brought the stadium's consecutive-sellouts streak to 349 regular-season games (not including replacement games).

- ▶The league's longest-tenured stadium, Lambeau Field is hosting its 63rd season of football in 2019. For the victory over Dallas in the Divisional round of the 2014 playoffs, Packers fans set a new Lambeau Field paid-attendance record (79,704).
- ► Across American professional sports, only Boston's Fenway Park (1912) and Chicago's Wrigley Field (1914) have longer tenures.

#### THE LAMBEAU ADVANTAGE

The crown jewel of the National Football League, Lambeau Field has long been known as one of the tougher venues to play in, particularly during the harsh Wisconsin winter.

- ▶ Re-establishing home-field advantage after a 4-4 mark in 2008 was one of the goals of 2009, and with the Packers finishing 6-2 at home, they accomplished that goal. Green Bay followed that up with a 7-1 mark at Lambeau Field in 2010, a perfect 8-0 record in 2011, the first undefeated home mark since 2002, and a 7-1 mark in 2012. The Packers were one of two teams to finish undefeated at home during the 2014 regular season (Denver).
- ► Green Bay was 5-2-1 (.786) at home in 2018, marking the eighth time in the last 10 seasons that the Packers won five-plus games at home.
- ► Since Ron Wolf and Mike Holmgren began the revitalization of the franchise in 1992, Green Bay owns the best home record in the NFL. A look at the top regular-season home W-L records since the '92 season:

Team	Home W-L Record	Pct.
1. Green Bay	167-54-2	.753
2. New England	164-58-0	.739
3. Pittsburgh	160-62-1	.720

#### **HOT AT HOME**

Since the start of 2009, the Packers have been one of the best teams in the league at home during the regular season:

Team 1. New England 2. Green Bay 3. Baltimore	76-10-0 <b>66-19-2</b> 64-22-0	.884 <b>.770</b> .744
3. Baitimore 4. Pittsburgh	64-22-0 62-25-0	.744 .713
5. Seattle 6. New Orleans	62-25-0 61-25-0 60-27-0	.713 .709 .690

## **IN THE FREE-AGENCY ERA**

Talk of unrestricted free agency in the early '90s led many to forecast tough times for the small-town Green Bay Packers.

- ► However, Green Bay has remained among the most successful teams since the advent of free agency in 1993. The Packers have won 10 or more games 17 times since '93 and captured 10 division crowns.
- ► A look at the most successful teams in the free-agency era:

<u>Team</u>	W-L Since '93	Pct.	Playoff Berths
1. New England	294-135-0	.685	20
2. Pittsburgh	271-156-2	.634	17
3. Green Bay	268-159-2	.627	19
4. Denver	249-180-0	.580	13
5. Indianapolis	245-184-0	.571	17

# IN THE LEAGUE RANKINGS REGULAR SEASON







GREEN BAY (Team)			CHICAGO (Team)	
<u>Category</u> NF	FC	<u>NFL</u>	<u>Category</u> <u>NFC</u>	<u>NFL</u>
Turnover Margin (+11)	.1t	3t	Turnover Margin (+2)	14t
Points Scored (23.8)	. 8	13	Points Scored (18.7) 15	26
Points Allowed (20.8)	. 6	13	Points Allowed (17.8) 2	4
Total Offense (340.1)	12	23	Total Offense (289.5) 15	29
Rushing (107.0)	. 9	17	Rushing (84.8) 15	29
Passing (233.1)	10	16	Passing (204.6) 15	28
Total Defense (376.9)	11	22	Total Defense (326.5) 4	10
vs. Rush (122.8)	14	25	vs. Rush (96.3)4	7
vs. Pass (245.1)	10	21	vs. Pass (230.2)5	13
Third-Down Offense (35.7%)	11	20	Third-Down Offense (33.3%) 14	28
Third-Down Defense (39.3%) .	10	18	Third-Down Defense (35.1%)4	7
Red-Zone Offense (68.2%)	.1t	2t	Red-Zone Offense (59.5%)7	12
Red-Zone Defense (50.0%) $\ .\ .$	.3t	6t	Red-Zone Defense (55.8%)8	17
GREEN BAY (Individual)			CHICAGO (Individual)	
<u>Category</u> <u>NF</u>	FC	<u>NFL</u>	<u>Category</u> <u>NFC</u>	NFL
Passing: Rodgers (102.0)	. 6	9	Passing: Trubisky (86.9) 12t	20t
Rushing: Jones (779)	. 5	15	Rushing: Montgomery (680)8	18
Rec.: D.Adams (56)	21t	37t	Rec.: Robinson II (76) 7	10
Rec. Yds.: D.Adams (685)	21	37	Rec. Yds.: Robinson II (898) 12	20
INTs: King (4)	.1t	3t	INTs: Fuller (3)	16t
Sacks: P.Smith (11.5)	. 5	6	Sacks: Mack (7.5)17t	26t

# THE DOPE SHEET

# SCHEDULE NOTES

2019 OPP(	ONFNTS		
		NFL Rai	nk (2019) <u>Defens</u>
	at Chicago Bears(7-6)	29	10
	Minnesota Vikings(9-4)	11	14
	Denver Broncos(5-8)	27	12
	Philadelphia Eagles(6-7)	17	11
	at Dallas Cowboys(6-7)	1	9
	Detroit Lions(3-9-1)	13	29
	Oakland Raiders(6-7)	14	28
	at Kansas City Chiefs(9-4)	6	20
	at L.A. Chargers(5-8)	10	4
	Carolina Panthers(5-8)	21	24
	at San Francisco 49ers(11-2)	4	2
The state of the s	at N.Y. Giants(2-11)	26	27
	Washington Redskins(3-10)	32	18

#### A LOOK AT THE SCHEDULE

The Green Bay Packers' 2019 NFL regular-season schedule – highlighted by five prime-time contests (subject to flexible scheduling) on the original schedule for the sixth straight year (2014-19) – was released April 17 by the National Football League.

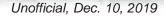
- ► The Packers will face 2018 playoff teams in six games this season (Chicago, Philadelphia, Dallas, Kansas City, L.A. Chargers), with four of those contests taking place on the road.
- ► The Packers opened the season at the Chicago Bears in the NFL's Thursday night regular-season opener. It marked the fourth time in team history that Green Bay opened at Chicago (1979, 1981, 2015).
- ►The Packers opened their home slate in Week 2 against the Minnesota Vikings, marking just the fourth time (2003, 2008, 2018) since the NFC North was formed in 2002 that Green Bay has played division opponents in both of the first two games.
- ► Green Bay stayed at home both of the next two weeks, the first time the Packers have played three straight at home in September since 1990 (Weeks 1-3). They hosted the Denver Broncos in Week 3 and the Philadelphia Eagles in a Thursday night matchup in Week 4.
- ► The Packers traveled to take on the Dallas Cowboys in Week 5. It was the seventh matchup between the two teams (including postseason) since 2013, and Green Bay improved to 6-1 with a win.
- ► For the second time in three seasons, the Packers hosted the Detroit Lions on *Monday Night Football*, this time in Week 6. It was the fourth matchup on *Monday Night Football* between the two clubs (1971, 1972, 2017).
- ► A home game against the Oakland Raiders in Week 7 was the Packers' fifth at Lambeau in 2019, marking the most home contests for Green Bay in the first seven games of a season since 1978 when it also played five at home (not including the 1987 strike year).
- ▶In Week 8, Green Bay was at Kansas City for a Sunday night matchup.
- ►In Week 9, Green Bay traveled to Los Angeles to take on the Chargers. While it was the first time the Packers played the Chargers since they moved to Los Angeles, it is the seventh away game against the Chargers.
- ▶In Week 10, the Packers hosted the Carolina Panthers in the fourth contest between the two teams in the last six years (2014, 2015, 2017).
- ► Green Bay had its first Week 11 bye and the latest for the team since the bye was reintroduced in 1990.
- ►Over the next two weeks, Green Bay crisscrossed the country. They played at the San Francisco 49ers in Week 12 and visited the New York Giants in Week 13.
- ▶In Week 14, the Packers took on the Washington Redskins in the third matchup between the two teams in the last five years (including the postseason), but the first in Green Bay since 2013.
- ► Week 15 has the Bears coming to Green Bay. The Packers are 10-2 all-time at home against the Bears in December/January games.
- ►The Packers close out the regular season with two road games for the first time since 2004 when they played at Minnesota and Chicago.
- ► In Week 16, Green Bay is at the Vikings and on MNF for the second time on the season. The Packers last played two Monday games in the same regular season in 2009.
- ► Green Bay will close out the regular season against the Lions for the fourth straight year and the fifth time in the last six seasons.

# THE DOPE SHEET (YET)

	AND A STREET OF THE PARTY OF TH	TANKS THE PARTY OF				NFL		
No	ALPHABETICAL ROSTER	RPos	Ht	Wt	Birthdate	Exp	College Hig	h School Hometown
17	Adams, Davante	WR	6-1	215	12/24/92	6	Fresno State	Palo Alto, Calif.
90	Adams, Montravius	DL	6-4	304	7/24/95	3	Auburn	Vienna, Ga.
23	Alexander, Jaire	CB	5-10	196	2/9/97	2	Louisville	Charlotte, N.C.
81	Allison, Geronimo		6-3	202	1/18/94	4	Illinois	Riverview, Fla.
31	Amos, Adrian		6-0	214	4/29/93	5	Penn State	Baltimore, Md.
69	Bakhtiari, David	т	6-4	310	9/30/91	7	Colorado	San Mateo, Calif.
	Dakiilidii, Daviu	I				<u> </u>		
8	Boyle, Tim	<u>UB</u>	6-4	232	10/3/94	2	Eastern Kentucky	Middletown, Conn.
43	Bradley, Hunter	LS	6-3	241	5/21/94	2	Mississippi State	Collierville, Tenn.
28	Brown, Tony	CB	6-0	199	7/13/95	2	Alabama	Beaumont, Texas
75	Bulaga, Bryan	T	6-5	314	3/21/89	10	lowa	Woodstock, III.
42	Burks, Oren	LB	6-3	233	3/21/95	2	Vanderbilt	Lorton, Va.
35	Campbell, Ibraheim	S	5-11	210	5/13/92	5	Northwestern	Philadelphia, Pa.
97	Clark, Kenny	DL	6-3	314	10/4/95	4	UCLA	Rialto, Calif.
2	Crosby, Mason	K	6-1	207	9/3/84	13	Colorado	Georgetown, Texas
32	Ervin, Tyler	RR	5-10	192	10/7/93	4	San Jose State	Colton, Calif.
51	Fackrell, Kyler	I B	6-5	245	11/25/91	4	Utah State	Mesa, Ariz.
52	Gary, Rashan	I B	6-5	277	12/3/97	R	Michigan	Paramus, N.J.
93	Coodoon D. I	I D	6-1	242	5/29/93	4	Clemson	Lamar, S.C.
	Goodson, B.J.	<u>LD</u>						
80	Graham, Jimmy	IE	6-7	265	11/24/86	10	Miami	Wilson, N.C.
11	Grant, Ryan	WR	6-0	190	12/19/90	6	<u>Tulane</u>	Beaumont, Texas
29	Hollman, Ka'dar	CB	6-0	196	9/18/94	R	Toledo	Burlington, N.J.
37	Jackson, Josh	CB	6-0	196	4/3/96	2	lowa	Corinth, Texas
74	Jenkins, Elgton	G	6-5	311	12/26/95	R	Mississippi State	Clarksdale, Miss.
33	Jones, Aaron	RB	5-9	208	12/2/94	3	Texas-El Paso	El Paso, Texas
96	Keke, Kingsley	DL	6-3	288	9/26/96	R	Texas A&M	Richmond, Texas
20	King, Kevin	CB	6-3	200	5/5/95	3	Washington	Oakland, Calif.
16	Kumerow, Jake	WR	6-4	209	2/17/92	2	Wisconsin-Whitewater	Bartlett, III.
95	Lancaster, Tyler	DI	6-3	313	11/4/94	2	Northwestern	Plainfield, III.
13	Lazard, Allen	WR	6-5	227	12/11/95	1	Iowa State	Urbandale, Iowa
89	Lewis, Marcedes	TF	6-6	267	5/19/84	14	UCLA	Long Beach, Calif.
70	Light, Alex	T/G	6-5	309	5/2/96	2	Richmond	Salem, Va.
63	Linsley, Corey	1/u	6-3	301	7/27/91	6	Ohio State	Boardman, Ohio
94	Loury Doop	U	6-6	296	6/9/94	4	Northwestern	Rockford, III.
	Lowry, Dean	DL			1/9/94			
50	Martinez, Blake	LB	6-2	237		4	Stanford Viscoin Tools	Oro Valley, Ariz.
<u>73</u>	Nijman, Yos <mark>h</mark>		6-7	314	1/2/96	R	Virginia Tech	Ma <mark>pl</mark> ewood, N.J.
62	Patrick, Luc <mark>as</mark>	G	6-3	313	7/30/93	3	Duke	Brentwood, Tenn.
25	Redmond, W <mark>ill</mark>	S	5-11	186	12/28/93	4	Mississippi State	Memphis, Tenn.
12	Rodgers, Aar <mark>on</mark>	QB	6-2	225	12/2/83	15	California	Chico, Calif.
26	Savage, Darnell	S	5-11	198	7/30/97	R	Maryland	Bear, Del.
6	Scott, JK	P	6-6	208	10/30/95	2	Alabama	Denver, Colo.
91	Smith, Preston	LB	6-5	265	11/17/92	5	Mississippi State	Stone Mountain, Ga.
55	Smith, Za'Darius	LB	6-4	272	9/8/92	5	Kentucky	Greenville, Ala.
87	Sternberger, Jace	TE	6-4	251	6/26/96	R	Texas A&M	Kingfisher, Okla.
39	Sullivan, Chandon	CB	5-11	189	8/7/96	2	Georgia State	Winder, Ga.
44	Summers, Ty		6-1	241	12/31/95	R	TCU	San Antonio, Texas
85	Tonyan, Robert		6-5	237	4/30/94	2	Indiana State	McHenry, III.
77	Turner, Billy	G/T	6-5	310	10/17/91	6	North Dakota State	Arden Hills, Minn.
83	Valdes-Scantling, Marquez	W/D	6-4	206	10/10/94	2	South Florida	St. Petersburg, Fla.
	Valdbaar Jarad	VV N						
68	Veldheer, Jared	l	6-8	321	6/14/87	10	Hillsdale	Grand Rapids, MI
<u>45</u>	Vitale, Danny	FB	6-0	239	10/26/93	4	Northwestern	Wheaton, III.
22	Williams, Dexter	<u>KB</u>	5-11	212	1/6/97	<u>R</u>	Notre Dame	Winter Garden, Fla.
30	Williams, Jamaal		6-0	213	4/3/95	3	Brigham Young	<u>Fontana, Calif.</u>
38	Williams, Tramon	CB	5-11	191	3/16/83	13	Louisiana Tech	Houma, La.
BE								
	TICE SQUAD							
88	Baylis, Evan	TE	6-5	250	11/18/93	1	Oregon	Aurora, Colo.
64	Conway, Cody	T	6-6	307	7/9/96	R	Syracuse	Plainfield, III.
34	Crockett, Damarea	RB	5-11	224	12/22/97	R	Missouri	Little Rock, Ark.
48	Ento, Kabion	CB	6-1	187	1/3/96	R	Colorado	Pine Bluff, Ark.
49	Looney, James	TE	6-3	287	5/15/95	2	California	Lake Worth, Fla.
56	Ramsey, Randy	I B	6-3	238	9/7/95	R	Arkansas	Fort Lauderdale, Fla.
10	Shepherd, Darrius	WR	5-11	186	11/1/95	R	North Dakota State	Blue Springs, Mo.
86	Taylor, Malik	WR	6-3	220	12/21/95	R	Ferris State	Flint, Mich.
18	Wilkins, Manny	OR	6-2	193	11/5/95	R	Arizona State	Novato, Calif.
47	Williams, Tim		6-3	244	11/12/93	3	Alabama	Baton Rouge, La.
4/	willians, mill	LD	0-3	244	11/12/93	<u> </u>	Aldudilla	Baluii huuye, La.
DECE		TO DE	DEODM					
	RVE/PHYSICALLY UNABLE	I I O PEI		050	0.104.100	ь.	D. I.	No de de Te
57	Roberts, Greg	LB	6-5	258	3/21/96	R	Baylor	Nacogdoches, Texas
DECE:								
	RVE/INJURED				46.46	-	011.1	
40	Bolton, Curtis	L <u>B</u>	6-0	228	12/18/95	<u>R</u>	Oklahoma	Murrieta, Calif.
24	Greene, Raven	S	5-11	197	2/2/95	2	James Madison	Virginia Beach, Va.
46	Johnson, Malcolm	FB	6-1	231	8/11/92	3	Mississippi State	Tuscaloosa, Ala.
61	Madison, Cole	G	6-5	308	12/20/94	1	Washington State	Burien, Wash.
78	Spriggs, Jason	T	6-6	301	5/17/94	4	Indiana	Elkhart, Ind.
19	St. Brown, Equanimeous	WR	6-5	214	9/30/96	2	Notre Dame	Anaheim, Calif.
65	Taylor, Lane		6-3	324	11/22/89	7	Oklahoma State	Arlington, Texas

# THE DOPE SHEET

	N/R/W		-		O POT	NFL		How R	Reg. season
No	NUMERICAL ROSTER	Pos	Ht	Wt	Age		College	Acquired GP	/GS/DNP/IA
2	Mason Crosby	K	6-1	207	35	13	Colorado	D6c-07	13/0/0/0
6	JK Scott	Р	6-6	208	24	2	Alabama	D5b-18	13/0/0/0
8	Tim Boyle	QB	6-4	232	25	2	Eastern Kentucky	FA-18	3/0/10/0
11	Ryan Grant	WR	6-0	194	28	6	Tulane	FA-19	0/0/0/7
12	Aaron Rodgers	QB	6-2	225	36	15	California	D1-05	13/13/0/0
13	Allen Lazard	WR	6-5	227	24	1	Iowa State	FA-18 (PS-Jax.)	13/1/0/0
16	Jake Kumerow	WR	6-4	209	27	2	Wisconsin-Whitewater	FA-17	11/4/0/2
17	Davante Adams	WR	6-1	215	26	6	Fresno State	D2-14	9/9/0/4
20	Kevin King	CB	6-3	200	24	3	Washington	D2a-17	12/11/0/1
22	Dexter Williams	RB	5-11	212	22	R	Notre Dame	D6b-19	3/0/0/10
23	Jaire Alexander	CB	5-10	196	22	2	Louisville	D1-18	13/13/0/0
25	Will Redmond	S	5-11	186	25	4	Mississippi State	FA-18	11/4/0/2
26	Darnell Savage	S	5-11	198	22	R	Maryland	D1b-19	11/11/0/2
28	Tony Brown	CB	6-0	199	24	2	Alabama	FA-18	9/0/0/4
29	Ka'dar Hollman	CB	6-0	196	25	<u>R</u>	Toledo	D6a-19	4/0/0/9
30	Jamaal Williams	RB	6-0	213	24	3	Brigham Young	D4b-17	12/2/0/1
31	Adrian Amos	<u>S</u>	6-0	214	26	5	Penn State	UFA (Chi.)-19	13/13/0/0
32	Tyler Ervin	RB	5-10	192	26	4	San Jose State	W (Jax.)- 19	1/0/0/0
33	Aaron Jones	RB	5-9	208	25	3	Texas-El Paso	D5b-17	13/13/0/0
<u>35</u>	Ibraheim Campbell	<u>S</u>	5-11	210	27	5	Northwestern	FA-19	4/1/0/0
37	Josh Jackson	CB	6-0	196	23	2	lowa	D2-18	11/0/0/2
38	Tramon Williams	CB	5-11	191	36	13	Louisiana Tech	UFA (Ari.)-18	13/5/0/0
39	Chandon Sullivan	СВ	5-11	189	23	2	Georgia State	FA-19	13/0/0/0
42	Oren Burks	LB	6-3	233	24	2	Vanderbilt	D3-18	9/0/0/4
43	Hunter Bradley	LS	6-3	241	25	2	Mississippi State	D7b-18	13/0/0/0
44	Ty Summers	LB	6-1	241	23	R	TCU	D7-19	13/0/0/0
<u>45</u>	Danny Vitale	FB	6-0	239	26	4	Northwestern	FA-18	13/4/0/0
<u>50</u> 51	Blake Martinez Kyler Fackrell	LB LB	6-2	237	25 28	4	Stanford Utah State	D4a-16 D3-16	13/13/0/0 13/0/0/0
	Rashan Gary	LB	6-5 6-5	245 277	22	<del>4</del> R		D1a-19	13/0/0/0
<u>52</u> 55	Za'Darius Smith	LB	6-4	272	<u>22</u> 27	<u> </u>	Michigan Kentucky	UFA (Bal.)-19	13/13/0/0
62	Lucas Patrick	G	6-3	313	26	3	Duke	FA-16	11/0/1/1
63	Corey Linsley	C	6-3	301	28	<u> </u>	Ohio State	D5a-14	13/13/0/0
68	Jared Veldheer	T	6-8	321	32	10	Hillsdale	W (NE)- 19	0/0/0/0
69	David Bakht <mark>ia</mark> ri	Ť	6-4	310	28	7	Colorado	D4a-13	13/13/0/0
70	Alex Light	T/G	6-5	309	23	2	Richmond	FA-18	12/0/0/1
73	Yosh Nijman	T T	6-7	314	23	R	Virginia Tech	FA-19	0/0/0/2
74	Elgton Jenki <mark>ns</mark>	G	6-5	311	23	R	Mississippi State	D2-19	13/11/0/0
75	Bryan Bulaga	T	6-5	314	30	10	lowa	D1-10	13/13/0/0
77	Billy Turner	G/T	6-5	310	28	6	North Dakota State	UFA (Den.)-19	13/13/0/0
80	Jimmy Graham	TE	6-7	265	33	10	Miami	UFA (Sea.)-18	13/7/0/0
81	Geronimo Allison	WR	6-3	202	25	4	Illinois	FA-16	13/6/0/0
83	Marguez Valdes-Scantling	WR	6-4	206	25	2	South Florida	D5c-18	13/8/0/0
85	Robert Tonyan	TE	6-5	237	25	2	Indiana State	FA-17	8/1/0/5
87	Jace Sternberger	TE	6-4	251	23	R	Texas A&M	D3-19	4/1/0/1
89	Marcedes Lewis	TE	6-6	267	35	14	UCLA	FA-18	13/9/0/0
90	Montravius Adams	DL	6-4	304	24	3	Auburn	D3-17	11/2/0/2
91	Preston Smith	LB	6-5	265	27	5	Mississippi State	UFA (Was.)-19	
93	B.J. Goodson	LB	6-1	242	26	4	Clemson	T (NYG)- 19	13/8/0/0
94	Dean Lowry	DL	6-6	296	25	4	Northwestern	D4b-16	13/13/0/0
95	Tyler Lancaster	DL	6-3	313	25	2	Northwestern	FA-18	13/9/0/0
96	Kingsley Keke	DL	6-3	288	23	R	Texas A&M	D5-19	11/0/0/2
97	Kenny Clark	DL	6-3	314	24	4	UCLA	D1-16	13/13/0/0
<b>PRAC</b>	TICE SQUAD								
10	Darrius Shepherd	WR	5-11	186	24	R	North Dakota State	FA-19	6/0/0/2
18	Manny Wilkins	QB	6-2	193	24	R	Arizona State	FA-19	0/0/0/0
34	Damarea Crockett	RB	5-11	224	21	R	Missouri	FA-19	0/0/0/0
47	Tim Williams	LB	6-3	244	25	3	Alabama	W (Bal.)- 19	1/0/0/4
48	Kabion Ento	CB	6-1	187	23	R	Colorado	FA-19	0/0/0/0
49	James Looney	TE	6-3	287	24	2	California	D7a-18	0/0/0/0
56	Randy Ramsey	LB	6-3	238	24	R	Arkansas	FA-19	0/0/0/0
64	Cody Conway	T	6-6	307	23	R	Syracuse	FA-19	0/0/0/0
86	Malik Taylor	WR	6-3	220	23	R	Ferris State	FA-19	0/0/0/0
88	Evan Baylis	TE	6-5	250	25	1	Oregon	FA-18	5/0/0/0
RESE	RVE/PHYSICALLY UNABL	<u>.E TO PEF</u>	<u>RFORM</u>						
57	Greg Roberts	LB	6-5	258	23	R	Baylor	FA-19	0/0/0/0
	RVE/INJURED								
19	Equanimeous St. Brown	WR	6-5	214	23	2	Notre Dame	D6-18	0/0/0/0
24	Raven Greene	S	5-11	197	24	2	James Madison	FA-18	2/1/0/0
40	Curtis Bolton	LB	6-0	228	23	R	Oklahoma	FA-19	0/0/0/0
46	Malcolm Johnson	FB	6-1	231	27	3	Mississippi State	FA-18	0/0/0/0
61	Cole Madison	<u>G</u>	6-5	308	24	1	Washington State	D5a-18	0/0/0/10
<u>65</u>	Lane Taylor	<u> </u>	6-3	324	30	7	Oklahoma State	FA-13	2/2/0/0
78	Jason Spriggs	T	6-6	301	25	4	Indiana	D2-16	0/0/0/0



# THE DOPE SHEET (1919)

				OFFENSE		Unomicia
WR:	17	Davante Adams	16	Jake Kumerow	13	Allen Lazard
LT:	69	David Bakhtiari	70	Alex Light	<u>73</u>	Yosh Nijman
LG:	<u>74</u>	Elgton Jenkins	62	Lucas Patrick		
C:	63	Corey Linsley	62	Lucas Patrick		
RG:	77	Billy Turner	62	Lucas Patrick		
RT:	75	Bryan Bulaga	70	Alex Light	<u>73</u>	Yosh Nijman
TE:	80	Jimmy Graham	89	Marcedes Lewis	85	Robert Tonyan
					<u>87</u>	Jace Sternberger
WR:	83	Marquez Valdes-Scantling	81	Geronimo Allison	11	Ryan Grant
QB:	12	Aaron Rodgers	8	Tim Boyle		
RB:	33	Aaron Jones	30	Jamaal Williams	<u>22</u>	<u>Dexter Williams</u>
					32	Tyler Ervin
FB:	45	Danny Vitale				
				DEFENOE		
				DEFENSE		
DE:	94	Dean Lowry	90	Montravius Adams		
NT:	97	Kenny Clark	90	Montravius Adams		
DE:	95	Tyler Lancaster	<u>96</u>	Kingsley Keke		
OLB:	91	Preston Smith	51	Kyler Fackrell		
ILB:	50	Blake Martinez	<u>44</u>	Ty Summers		
ILB:	93	B.J. Goodson	42	Oren Burks		
OLB:	55	Za'Darius Smith	<u>52</u>	Rashan Gary		
CB:	23	Jaire Alexander	39	Chandon Sullivan	37	Josh Jackson
					<u>29</u>	<u>Ka'dar Hollman</u>
CB:	20	Kevin King	38	Tramon Williams	28	Tony Brown
S:	31	Adrian Amos	25	Will Redmond		
S:	<u>26</u>	Darnell Savage	35	Ibraheim Campbell		
			S	SPECIAL TEAMS		
K:	2	Mason Crosby				
P:	6	JK Scott				
H:	6	JK Scott				
PR:	32	Tyler Ervin	38	Tramon Williams		
KR:	32	Tyler Ervin	39	Chandon Sullivan		
LS:	43	Hunter Bradley				
## Roo	kies ar	e underlined ##				

# **COACH LOCATIONS**

- ▶ Coaches' Box: Luke Butkus (assistant offensive line), Wendel Davis (defensive quality control), Ryan Downard (assistant defensive backs), Nathaniel Hackett (offensive coordinator), Christian Parker (defensive quality control), Rayna Stewart (special teams quality control) and Jason Vrable (offensive assistant).
- ▶ Sideline: Maurice Drayton (assistant special teams), Luke Getsy (quarterbacks), Kevin Koger (offensive quality control), Shawn Mennenga (special teams coordinator), Jerry Montgomery (defensive line), Kirk Olivadotti (inside linebackers), Justin Outten (tight ends), Mike Pettine (defensive coordinator), Jason Simmons (defensive backs), Ben Sirmans (running backs), Mike Smith (outside linebackers), Adam Stenavich (offensive line) and Alvis Whitted (wide receivers).

# ROSTER BY POSITION

# **QUARTERBACK (2)**

Tim Boyle Aaron Rodgers

# **RUNNING BACK (4)**

Tyler Ervin
Aaron Jones
Dexter Williams
Jamaal Williams

# FULLBACK (1)

Danny Vitale

# **WIDE RECEIVER (6)**

Davante Adams
Geronimo Allison
Ryan Grant
Jake Kumerow
Allen Lazard
Marquez Valdes-Scantling

# TIGHT END (4)

Jimmy Graham Marcedes Lewis <u>Jace Sternberger</u> Robert Tonyan

# **OFFENSIVE LINE (9)**

David Bakhtiari
Bryan Bulaga
Elgton Jenkins
Alex Light
Corey Linsley
Yosh Nijman
Lucas Patrick
Billy Turner
Jared Veldheer

# **DEFENSIVE LINE (5)**

Montravius Adams Kenny Clark <u>Kingsley Keke</u> Tyler Lancaster Dean Lowry

Rookies are underlined

# **LINEBACKER (8)**

Oren Burks
Kyler Fackrell
Rashan Gary
B.J. Goodson
Blake Martinez
Preston Smith
Za'Darius Smith
Ty Summers

# **CORNERBACK (7)**

Jaire Alexander
Tony Brown
Ka'Dar Hollman
Josh Jackson
Kevin King
Chandon Sullivan
Tramon Williams

# SAFETY (4)

Adrian Amos Ibraheim Campbell Will Redmond Darnell Savage

# **SPECIALIST (3)**

Hunter Bradley Mason Crosby JK Scott

### **PRONUNCIATION GUIDE**

<u>PLAYERS</u>	
Montravius Adams	mon-TRAY-vee-us
Jaire Alexander	
Adrian Amos	A-miss
David Bakhtiari	bock-tee-R-ee
Bryan Bulaga	buh-LAH-guh
Ibraheim Campbell	
Damarea Crockett	
Kabion Ento	
Kyler Fackrell	
Ka'dar Hollman	
Elgton Jenkins	EL-ton
Kingsley Keke	
Jake Kumerow	KOO-mer-o
Allen Lazard	luh-ZARD
Yosh Nijman	(rhymes with Josh) NY-man
Za'Darius Smith	
Equanimeous St. Brown	
laca Ctarphargar	IAVCE

Chandon Sullivan	CHAN-din
Marquez Valdes-Scantling	mar-KWEZ
Jared Veldheer	
Danny Vitale	vi-TAL-ee
Tramon Williams	truh-MON

#### **COACHES**

TO THE TOTAL PROPERTY OF THE TOTAL PROPERTY	
Wendel Davis	
Ryan Downard	DOWN-erd
Kévin Koger	KO-ger
Matt LaFleur	
Mark Lovat	luh-VOTT
Shawn Mennenga	MEN-in-guh
Kirk Olivadotti	ah-luh-vuh-DOŤ-ee
Justin Outten	OW-ten
Mike Pettine	PETT-in
Adam Stenavich	STEN-uh-vitch
Rayna Stewart	ruh-NAY
Alvic Whittod	WHITT: A



# HOW THE PACKERS WERE BUILT

Year	Record	Draft (28)	Waivers (3)	Free Agents (21)
2005	4-12	QB Aaron Rodgers D1		
2007	13-3	K Mason Crosby D6c		
2010	10-6	T Bryan Bulaga D1		
2013	8-7-1	T David Bakhtiari D4a		
2014	12-4	WR Davante Adams D2		
		C Corey Linsley D5a		
2016	10-6	DL Kenny Clark D1		WR Geronimo Allison
		LB Kyler Fackrell D3		G Lucas Patrick
		LB Blake Martinez D4a		
		DL Dean Lowry D4b		
2017	7-9	CB Kevin King D2a		WR Jake Kumerow
		DL Montravius Adams D3		TE Robert Tonyan
		RB Jamaal Williams D4b		
		RB Aaron Jones D5b		
2018	6-9-1	CB Jaire Alexander D1	S Ibraheim Campbell (NYJ)	QB Tim Boyle
		CB Josh Jackson D2		CB Tony Brown
		LB Oren Burks D3		TE Jimmy Graham (UFA-Sea.)
		P JK Scott D5b		DL Tyler Lancaster
		WR Marquez Valdes-Scantling D	5c	WR Allen Lazard
		LS Hunter Bradley D7b		TE Marcedes Lewis
				T/G Alex Light
				S Will Redmond
				FB Danny Vitale
				CB Tramon Williams (UFA-Ari.)
2019	10-3	LB Rashan Gary D1a	RB Tyler Ervin (JAX)	S Adrian Amos (UFA-Chi.)
		S Darnell Savage D1b	T Jared Veldheer (NE)	WR Ryan Grant
		G Elgton Jenkins D2		T Yosh Nijman
		TE Jace Sternberger D3		LB Preston Smith (UFA-Was.)
		DL Kingsley Keke D5		LB Za'Darius Smith (UFA-Bal.)
		CB Ka'dar Hollman D6a		CB Chandon Sullivan
		RB Dexter Williams D6b		G/T Billy Turner (UFA-Den.)
		LB Ty Summers D7		

Trades (1): LB B.J. Goodson (from New York Giants), 2019

# THE DOPE SHEET (Y

# 2019 REGULAR-SEASON STATISTICS

		J KLGC		LASON STATIS	1100	,				
		<b>Opponents</b>		<u>IVING</u>		No	Yds	Avg	Long	
TOTAL FIRST DOWNS				e Adams		56	685	12.2	58 67t	
Rushing				Jones		45 36	425 227	9.4 6.3	67t 17	3 5
Passing				Graham		32	382	11.9	48	3
Penalty				mo Allison		29	251	8.7	31	2
3rd Down Pct			1 '	azard		24	349	14.5	43	2
4th Down: Made/Att			1 '	ez Valdes-Scantling		23	427	18.6	74t	
4th Down Pct				des Lewis		12	136	11.3	25	1
POSSESSION AVG.				umerow		10	163	16.3	37t	•
TOTAL NET YARDS				Vitale		7	97	13.9	27	0
Avg. Per Game				Tonyan		7	86	12.3	28	1
Total Plays				rson		4	18	4.5	8	
Avg. Per Play				Davis		1	28	28.0	28	0
NET YARDS RUSHING				Shepherd		1	1	1.0	1	0
Avg. Per Game				ERS		287	3275	11.4	74t	23
Total Rushes			: OPPO	NENTS		268	3419	12.8	66	16
NET YARDS PASSING			1:							
Avg. Per Game	. 233.	245.1	INTE	RCEPTIONS		NI-	Vala	A		TD
Sacked/Yards Lost		32/233				No	Yds	Avg	Long	
Gross Yards	. 3275	3419		King		4	26	6.5	15	
Att./Completions	445/287	431/268		Savage		2	28	14.0	28	
Completion Pct	. 64.5	62.2		Amos		2	3	1.5	3	0
HAD INTERCEPTED			1 '	n Williams		2	-4 27	-2.0	0	0
PUNTS/AVERAGE		48/44.1		lexander		1	37	37.0	37	-
Net Punting Avg		48/42.4		on Sullivan		1	7 5	7.0 5.0	7 5	
PENALTIES/YARDS	85/627	86/853	1 '	n Smith						-
FUMBLES/BALL LOST	. 10/7	7 17/7	1 .	ERS		13 2	102 77	7.8	37 55	
TOUCHDOWNS	. 37	7 30	: OPPC	NENTS	• •	2	"	38.5	ວວ	U
Rushing	. 14	14								
Passing	. 23	3 16	: PUN	T <b>ING</b> No	Yds	s Avg	Net	ТВ	In 20 LG	Blk
Returns	. (	0		itt 60					23 66	
ACCRE BY REPLODE			_ : bvcr	ERS 60					23 66	
SCORE BY PERIODS Q1 Q2 Q3	Q4	OT PI	S : Opp	NENTS 48					22 59	
PACKERS 98 74 72	65		9 .	MEINIO	, 2110	,	72.7	-	22 00	
DPPONENTS 46 96 64	64	0 2	0							
			: PUN	RETURNS	Ret	FC	Yds	Avg	Long	TD
SCORING TD -Ru -Pa - Rt K-PA		0 07	Tyler E	rvin	4	2	51	12.8	18	0
SCURING TD -Ru -Pa - Rt K-PA Aaron Jones	FG	<b>S P1</b>	Tremo	n Smith	4	3	0	0.0	3	0
Mason Crosby	16/17			Davis	3	7	1	0.3	1	0
lamaal Williams 6 1 5 0	10/17			Shepherd	2	11	-9	-4.5	0	0
Davante Adams			•	ERS	13	23	43			
limmy Graham				NENTS	22	18	180			
Geronimo Allison 2 0 2 0			2					0.2		•
Allen Lazard 2 0 2 0			2 : VICE	OEE DETUDNE			V 1.			
Marquez Valdes-Scantling 2 0 2 0		0		OFF RETURNS		No	Yds	Avg	Long	TD
Aaron Rodgers		0		n Smith		13	303	23.3	36	0
lake Kumerow		0		Shepherd		9	147	16.3	21	0
Robert Tonyan		0	, Onland	on Sullivan		3	48	16.0	19	0
PACKERS	16/17	0 30	, Jaillaa	Williams		1	9	9.0	9	0
OPPONENTS 30 14 16 0 24/27		0 2	n : PAU	ERS		26	507	19.5	36	0
2-Pt Conversions: D.Adams, A.Rodgers, Packers 2-2,	Opponent	s <i>0-3</i>	OPPO	NENTS	• •	27	658	24.4	67	0
			:							
<b>SACKS:</b> Preston Smith 11.5, Za'Darius Smith 10, Kenny Clark	3, Blake Mai	tinez 2, Tyler	FIFI	GOALS	1-19	20-	29 '	30-39	40-49	50+
ancaster 1.5, Adrian Amos 1, Kyler Fackrell 1, Rashan Gary 1, I	evin King 1,	PACKERS 32,		Crosby	0/0		2/2	8/8	5/6	1/1
OPPONENTS 31				ŒRS	0/0		2/2	8/8	5/6	1/1
				NENTS	0/0		7/7	5/6	6/8	4/6
RUSHING No Yds	A	Lana TD	: 0		0,0		··	0,0	0,0	-1,0
RUSHING         No         Yds           Jaron Jones         175         779	<b>Avg</b> 4.5	42 12	: Crosby	r: (39G) () (42G,41G,45N) (30G,3	1G) (200	G 38G) (	37G 48G	23G) () (	(35G) (54G)	(47G)
lamaal Williams	4.3	45 1		(32G,33G)	(20	a,00a, (	,,,,,,,,,,,,,,,,,,,,,,,,,,,,,,,,,,,,,,,	,_00, () (	(000)	., ( ~, (
Aaron Rodgers	4.3	15 1		ents: (38G) (47N,31G) (30G) () (	54N 36G	33N) (2	6G 22G (	41G 51G	54G) (45G)	)
Allen Lazard	21.0	21 (		8G) (29G,40G,34G,43G,44N) (50						,
ra Carson 6 14	2.3	7	. (3014,2	56, (256,756,076,756,44N) (50	J (230	,_, u,400	., (210,4	Ju) (J20	^/	
Marquez Valdes-Scantling 2 9	4.5	9 (	÷							
eronimo Allison	7.0	7 (	•							
Danny Vitale	3.0	3 (								
Dexter Williams	0.7	2 (								
Tim Boyle	-1.4	0 (								
PACKERS	4.3 4.7	45 14 75t 14								
JEFONENTS	4.7	<i>1</i> 5t 14								
ONSSING	V-I-	0	Valada :	TD TD0/		0/		01"		D. C
PASSING Att Cmp	Yds	Cmp%	Yds/Att	TD TD% Int	Int		Long	Sack/L		Rating
Aaron Rodgers	3260	64.4	7.39	23 5.2 2	0.5		74t	31/24		102.0
im Boyle	15	75.0 <b>64.5</b>	3.75	0 0.0 0 23 5.2 2	0.0		7	0/		80.2
PACKERS	3275		7.36	45 59 9	0.4		74t			
OPPONENTS 431 268	3419	62.2	7.93	16 3.7 13	3.0		66	31/24 32/23		101.8 86.8



# **2019 REGULAR-SEASON DEFENSIVE STATISTICS**

Official totals – based on coaches' film review, through Week 14 vs. Washington

	Total			Sacks/	Int/	Fum	For	Pass
Player	<b>Tackles</b>	Solo	Asst	Yards	<b>Yards</b>	Rec	<u>Fum</u>	Def
Blake Martinez	. 168	107	61	2.0/13.0	0/0	0	1	1
Adrian Amos		56	22	1.0/4.0	2/3	0	0	8
Kenny Clark		38	32	3.0/21.5	0/0	0	1	0
Preston Smith		39	25	11.5/86.0	1/5	0	1	2
Za'Darius Smith	. 64	36	28	10.0/80.5	0/0	0	1	0
Dean Lowry		29	22	0.0/0.0	0/0	1	0	0
Darnell Savage	. 50	36	14	0.0/0.0	2/28	0	2	6
Kevin King		38	11	1.0/2.0	4/26	0	1	16
Jaire Alexander		30	19	0.0/0.0	1/37	1	1	19
B.J. Goodson		21	21	0.0/0.0	0/0	0	0	1
Tramon Williams		11	21	0.0/0.0	2/-4	1	1	9
Tyler Lancaster		14	17	1.5/9.0	0/0	1	1	0
Will Redmond		23	7	0.0/0.0	0/0	0	0	1
Kyler Fackrell	. 27	9	18	1.0/10.0	0/0	0	0	0
Rashan Gary	. 25	11	14	1.0/7.0	0/0	1	0	0
Chandon Sullivan		13	7	0.0/0/0	1/7	0	0	4
Montravius Adams	. 19	14	5	0.0/0.0	0/0	1	0	3
Ibraheim Campbell	. 12	7	5	0.0/0.0	0/0	0	1	0
Kingsley Keke		6	4	0.0/0.0	0/0	0	0	0
Tony Brown	. 9	5	4	0.0/0.0	0/0	0	0	0
Oren Burks		4	4	0.0/0.0	0/0	0	0	0
Raven Greene		4	3	0.0/0.0	0/0	0	0	1
Josh Jackson	. 4	2	2	0.0/0.0	0/0	0	0	0
Fadol Brown		0	1	0.0/0.0	0/0	0	0	0
Totals		553	367	32.0/233.0	13/102	6	11	71

# **MISCELLANEOUS**

<u>Player</u>	<b>Tackles</b>
Davante Adams	. 1
David Bakhtiari	. 1
Bryan Bulaga	. 1
Jake Kumerow	
Marcedes Lewis	
Corey Linsley	. 1
Darrius Shepherd	. 1
Marguez Valdes-Scantling	
Totals	8

# **SPECIAL TEAMS**

Player	TT	FR	FF
Will Redmond	9	0	0
Oren Burks	7	0	0
Danny Vitale	7	0	0
Allen Lazard	7	0	0
Ty Summers	6	0	0
Josh Jackson	4	0	0
Jamaal Williams	4	0	0
Adrian Amos	3	0	0
Evan Baylis	3	0	0
Kyler Fackrell	3	0	0
B.J. Goodson	3	0	0
Jake Kumerow	3	0	0
Tremon Smith	3	0	0
Tony Brown	2	0	0
Mason Crosby	2	0	0
Jace Sternberger	2	0	0
Chandon Sullivan	2	0	0
Geronimo Allison	1	0	0
Hunter Bradley	1	0	0
Ibraheim Campbell	1	0	0
Tra Carson	1	0	0
Robert Tonyan	1	0	0
Totals	75	0	0

# **BLOCKED KICKS**

<u>Player</u>	PAT	FG	<u>P</u>
Tony Brown	1	0	0
Totals	1	0	0

# **TEAM STATISTICS/STARTERS**

OF	E	NSE						Fire	st Do	own	าร	Thir	l Fourth	т Т	otal Off	ense	Net	Rushi	ng	Net	Pass	ing			QB	Punts	Punts	Pen	Fumbles	2-pt	
Date/0	рр		1	2	3	4 0	Т	Tot	Ru	Pa	Pe	Dow	s Downs	s PI	Yds	Avg	Att	Yds	TD	Att-0	Com-	Int	Yds	TD S	Sacked	No/Avg	NetAvg	No/Yds	No/Lost	Conv	Poss
9/5	at	Chi	0	7	0	3	0	13	1	10	) 2	2-12	0-0	57	213	3.7	22	47	0	30	18	0	166	1	5	9/47.6	43.6	10/71	1/0	0-0	13
9/15		Min	14	7	0	0	0	20	7	12	2 1	5-15	0-1	69	335	4.9	33	144	1	34	22	0	191	2	2	8/47.6	42.0	6/35	2/2	0-0	14
9/22		Den	7	10	7	3	0	16	7	8	3 1	2-9	0-0	52	312	6.0	23	77	2	29	17	0	235	1	0	4/53.0	47.3	7/53	0/0	0-0	11
9/26		Phi	7	13	7	0	0	31	4	19	9 8	6-11	0-1	74	491	6.6	20	77	1	53	34	1	414	2	1	2/41.5	41.5	5/50	1/1	0-0	10
10/6	at	Dal	14	3	14	3	0	24	11	9	9 4	3-12	0-0	65	335	5.2	29	120	4	34	22	0	215	0	2	6/49.5	46.5	9/78	0/0	0-0	13
10/14		Det	0	10	3	10	0	22	4	13	3 5	4-12	0-0	69	447	6.5	29	170	0	39	24	1	277	2	1	3/51.7	51.7	6/48	2/2	0-0	10
10/20		Oak	7	14	14	7	0	22	5	15	5 2	6-10	0-0	55	481	8.7	23	60	1	31	25	0	421	5	1	3/55.3	39.7	3/20	0/0	0-0	10
10/27	at	KC	14	0	3	14	0	21	5	15	5 1	8-13	0-0	64	374	5.8	26	118	1	33	23	0	256	3	5	3/35.3	29.3	4/25	0/0	0-0	10
11/3	at	LAC	0	0	3	8	0	13	1	11	1	2-10	0-1	49	184	3.8	11	45	0	35	23	0	139	1	3	5/37.6	37.4	8/45	0/0	1-1	8
11/10		Car	7	7	10	0	0	23	10	9	9 4	4-9	0-0	58	388	6.7	27	163	3	29	17	0	225	0	2	4/35.3	35.3	10/64	0/0	0-0	9
11/24	at	SF	0	0	8	0	0	19	5	8	3 6	1-15	1-3	70	198	2.8	28	117	0	37	23	0	81	1	5	6/37.2	34.8	5/50	1/1	1-1	11
12/1	at	NYG	14	3	0	14	0	19	2	13	3 4	7-13	1-1	59	322	5.5	26	79	0	33	21	0	243	4	0	3/46.7	42.7	7/54	2/0	0-0	9
12/8		Was	14	0	3	3	0	18	9	9	9 (	5-13	2-2	60	341	5.7	28	174	1	28	18	0	167	1	4	4/40.3	33.8	5/34	1/1	0-0	11
12/15		Chi																													
12/23	at	Min																													
12/29	at	Det																													
SEAS	SON		98	74	72	65	0	261	71	151	1 39	55-1	54 4-9	801	4421	5.5	325	1391	14	445	287	2	3030	23	31	60/44.7	40.7	85/627	7 10/7	2-2	139
DE	EI	<b>NSE</b>						Firs	st Do	own	าร	Thir	d Fourth	То	tal Offe	nse	Net	Rushi	na	Net	Pass	ina			QB	Punts	Punts	Pen	Fumbles	2-pt	
DEF Date/0	1 <b>3</b>	NSE	1	2	3	4 0	т					Thir Dow				nse Avg		Rushi Yds			Pass		Yds	TD :	QB Sacked				Fumbles No/Lost	2-pt Conv	Poss
DEI Date/0	Ppp at	Chi		<b>2</b>	<b>3</b>	<b>4 O</b>	<b>T</b>				Pe	Dow	s Downs										<b>Yds</b> 208	<b>TD</b> :		Punts No/Avg					Poss 12
Date/0	<b>E</b> I Opp at		1					Tot	Ru	Pa	Pe	Dow	Downs 0-2	s PI	Yds	Avg	Att	Yds	TD	Att-0	Com-				Sacked	No/Avg	NetAvg	No/Yds	No/Lost	Conv	
Date/0 9/5	pp at	Chi	1	0	0		0	<b>Tot</b> 16	Ru 3	<b>Pa</b>	Pe 3	3-1: 4-1:	0-2 0-0	65	<b>Yds</b> 254	<b>Avg</b> 3.9	<b>Att</b>	<b>Yds</b> 46	TD	<b>Att-0</b>	26	Int 1	208		Sacked	No/Avg 8/42.6	NetAvg 42.5	No/Yds 10/107	No/Lost 0/0	Conv 0-0	12
9/5 9/15	Ppp at	Chi Min	1	0 10	0		0	<b>Tot</b> 16 15	<b>Ru</b> 3 8	10 6	Pe Pe	3-1: 4-1:	0-2 0-0	65 60	254 421	3.9 7.0	Att 15 27	<b>Yds</b> 46 198	0 1	45 32	26 14	Int 1	208 223	0 1	Sacked 5 1	No/Avg 8/42.6 6/44.0	42.5 44.0	No/Yds 10/107 8/100	0/0 5/2	0-0 0-0	12 15
9/5 9/15 9/22	Ppp at at	Chi Min Den	1	0 10	0		0 0 0	Tot 16 15 20	<b>Ru</b> 3 8 8	10 6 12	a Pe	3-1: 4-1: 8-1:	0-2 0-0 1-2	65 60 73	254 421 310	3.9 7.0 4.2	15 27 38	46 198 149	0 1 2	45 32 29	26 14 20	1 2 1	208 223 161	0 1 0	Sacked 5 1 6	No/Avg 8/42.6 6/44.0 3/49.3	42.5 44.0 42.7	No/Yds 10/107 8/100 3/27	0/0 5/2 2/2	0-0 0-0 0-0 0-0	12 15 11
9/5 9/15 9/22 9/26	<b>Opp</b> at	Chi Min Den Phi	3 0 0 0	0 10	0		0 0 0 0	16 15 20 24	3 8 8 10	10 6 12 12	Pe P	3-1: 4-1: 8-1: 5-9 2-8	0-2 0-0 1-2 0-0	65 60 73 60	254 421 310 336	3.9 7.0 4.2 5.6	15 27 38 33	46 198 149 176	0 1 2	45 32 29 27	26 14 20 16	1 2 1 0	208 223 161 160	0 1 0 3	5 1 6 0	No/Avg 8/42.6 6/44.0 3/49.3 4/41.8	42.5 44.0 42.7 41.8	No/Yds 10/107 8/100 3/27 9/93	0/0 5/2 2/2 0/0	0-0 0-0 0-0 0-1	12 15 11 11
9/5 9/15 9/22 9/26 10/6	<b>Opp</b> at	Chi Min Den Phi Dal	3 0 0 0 0	0 10	0		0 0 0 0	Tot 16 15 20 24 32	8 8 8 10 9	10 6 12 12 19	Pe P	3-1: 4-1: 8-1: 5-9 2-8 3-1:	0-2 0-0 1-2 0-0 0-0 0-0	65 60 73 60 68	254 421 310 336 563	3.9 7.0 4.2 5.6 8.3	Att 15 27 38 33 21	46 198 149 176 122	0 1 2	45 32 29 27 44	26 14 20 16 27	1 2 1 0 3	208 223 161 160 441	0 1 0 3 2	5 1 6 0 3	No/Avg 8/42.6 6/44.0 3/49.3 4/41.8 3/33.3	42.5 44.0 42.7 41.8 33.3	No/Yds 10/107 8/100 3/27 9/93 11/124	0/0 5/2 2/2 0/0 1/0	0-0 0-0 0-0 0-0 0-1 0-0	12 15 11 11 13
9/5 9/15 9/22 9/26 10/6 10/14	<b>Opp</b> at	Chi Min Den Phi Dal Det	3 0 0 0 0	0 10	0		0 0 0 0 0	Tot 16 15 20 24 32 13	8 8 8 10 9	Pa 10 6 12 12 19	Pe P	3-1: 4-1: 8-1: 5-9 2-8 3-1:	0-2 0-0 1-2 0-0 0-0 0-0 1-1	65 60 73 60 68 55	254 421 310 336 563 299	3.9 7.0 4.2 5.6 8.3 5.4	Att 15 27 38 33 21 20	46 198 149 176 122 56	0 1 2 2 1 1	45 32 29 27 44 32	26 14 20 16 27 18	1 2 1 0 3	208 223 161 160 441 243	0 1 0 3 2	5 1 6 0 3 3	No/Avg 8/42.6 6/44.0 3/49.3 4/41.8 3/33.3 4/46.5	42.5 44.0 42.7 41.8 33.3 48.8	No/Yds 10/107 8/100 3/27 9/93 11/124 8/50	No/Lost 0/0 5/2 2/2 0/0 1/0 1/0	0-0 0-0 0-0 0-1 0-0 0-0	12 15 11 11 13
9/5 9/15 9/22 9/26 10/6 10/14 10/20	at at	Chi Min Den Phi Dal Det Oak	3 0 0 0 0	0 10	0		0 0 0 0 0	Tot 16 15 20 24 32 13 21	8 8 8 10 9	Pa 10 6 12 12 19 10 16	Pe P	8-15 5-9 2-8 3-15 7-1	0-2 0-0 0-0 1-2 0-0 0-0 1-1 0-1	65 60 73 60 68 55 62	254 421 310 336 563 299 484	3.9 7.0 4.2 5.6 8.3 5.4 7.8	Att   15   27   38   33   21   20   31	46 198 149 176 122 56 155	0 1 2 2 1 1	45 32 29 27 44 32 31	26 14 20 16 27 18 24	1 2 1 0 3 0	208 223 161 160 441 243 329	0 1 0 3 2	5 1 6 0 3 3 0	No/Avg 8/42.6 6/44.0 3/49.3 4/41.8 3/33.3 4/46.5 2/53.0	NetAvg 42.5 44.0 42.7 41.8 33.3 48.8 53.0	No/Yds 10/107 8/100 3/27 9/93 11/124 8/50 8/97	No/Lost 0/0 5/2 2/2 0/0 1/0 1/0 1/1	0-0 0-0 0-0 0-1 0-0 0-0 0-0	12 15 11 11 13 11 10
Date/0 9/5 9/15 9/22 9/26 10/6 10/14 10/20 10/27	at at	Chi Min Den Phi Dal Det Oak KC	3 0 0 0 0	0 10	0		0 0 0 0 0 0	Tot 16 15 20 24 32 13 21 21	8 8 8 10 9	10 6 12 12 19 10 16	Pe P	9 Dow 3-1; 4-1; 8-1; 5-9 2-8 3-1; 7-1 6-1	0-2 0-0 1-2 0-0 0-0 1-1 0-1 0-1	65 60 73 60 68 55 62 58	Yds 254 421 310 336 563 299 484 337	3.9 7.0 4.2 5.6 8.3 5.4 7.8 5.8	Att   15   27   38   33   21   20   31   20	46 198 149 176 122 56 155 88	0 1 2 2 1 1 0 1	45 32 29 27 44 32 31 36	26 14 20 16 27 18 24 24	1 2 1 0 3 0 1 0	208 223 161 160 441 243 329 249	0 1 0 3 2 0 3 2	5 1 6 0 3 3 0 2	No/Avg 8/42.6 6/44.0 3/49.3 4/41.8 3/33.3 4/46.5 2/53.0 3/51.3	NetAvg 42.5 44.0 42.7 41.8 33.3 48.8 53.0 51.3	No/Yds 10/107 8/100 3/27 9/93 11/124 8/50 8/97 3/30	No/Lost 0/0 5/2 2/2 0/0 1/0 1/0 1/1 1/1	0-0 0-0 0-0 0-1 0-0 0-0 0-0 0-0	12 15 11 11 13 11 10 9
Date/0 9/5 9/15 9/22 9/26 10/6 10/14 10/20 10/27 11/3	at at	Chi Min Den Phi Dal Det Oak KC LAC	3 0 0 0 0	0 10	0		0 0 0 0 0 0 0	Tot 16 15 20 24 32 13 21 21 24	8 8 10 9 3 5 4 11	10 6 12 12 19 10 16 16	Pe P	2 Dow 3-18 4-13 8-18 5-9 2-8 3-13 7-1 6-1 5-1	0-2 0-0 1-2 0-0 0-0 1-1 0-1 0-1 0-0 1-1	65 PI 65 60 73 60 68 55 62 58 68	Yds 254 421 310 336 563 299 484 337 442	3.9 7.0 4.2 5.6 8.3 5.4 7.8 5.8 6.5	Att   15   27   38   33   21   20   31   20   38	Yds 46 198 149 176 122 56 155 88 159	0 1 2 2 1 1 0 1	Att-6 45 32 29 27 44 32 31 36 28	26 14 20 16 27 18 24 24 21	1 2 1 0 3 0 1 0	208 223 161 160 441 243 329 249 283	0 1 0 3 2 0 3 2	5 1 6 0 3 3 0 2 2	No/Avg 8/42.6 6/44.0 3/49.3 4/41.8 3/33.3 4/46.5 2/53.0 3/51.3 1/38.0	NetAvg 42.5 44.0 42.7 41.8 33.3 48.8 53.0 51.3 38.0	No/Yds 10/107 8/100 3/27 9/93 11/124 8/50 8/97 3/30 5/45	No/Lost  0/0  5/2  2/2  0/0  1/0  1/0  1/1  1/1  0/0	0-0 0-0 0-0 0-1 0-0 0-0 0-0 0-0 0-0	12 15 11 11 13 11 10 9
Date/0 9/5 9/15 9/22 9/26 10/6 10/14 10/20 10/27 11/3 11/10	at at at at	Chi Min Den Phi Dal Det Oak KC LAC Car	1 3 0 0 0 0 10 3 0 6 7	0 10 10 21 0 3 7 17 3 3	0		0 0 0 0 0 0 0 0	Tot 16 15 20 24 32 13 21 21 24 26	8 8 10 9 3 5 4 11 6	10 6 12 12 19 10 16 16 13	Pe P	2 Dow 3-1! 4-1: 8-1! 5-9 2-8 3-1: 7-1: 6-1: 5-1: 4-10	0-2 0-0 1-2 0-0 0-0 1-1 0-1 0-0 1-1 1-1	65 PI 65 60 60 68 55 62 58 68 69	Yds 254 421 310 336 563 299 484 337 442 401	3.9 7.0 4.2 5.6 8.3 5.4 7.8 5.8 6.5 5.8	Att   15   27   38   33   21   20   31   20   38   23	Yds 46 198 149 176 122 56 155 88 159 120	0 1 2 2 1 1 0 1 2	45 32 29 27 44 32 31 36 28 43	26 14 20 16 27 18 24 24 21 28	1 2 1 0 3 0 1 0 0 1	208 223 161 160 441 243 329 249 283 281	0 1 0 3 2 0 3 2 0 1	5 1 6 0 3 3 0 2 2 3	No/Avg 8/42.6 6/44.0 3/49.3 4/41.8 3/33.3 4/46.5 2/53.0 3/51.3 1/38.0 3/40.7	42.5 44.0 42.7 41.8 33.3 48.8 53.0 51.3 38.0 34.0	No/Yds 10/107 8/100 3/27 9/93 11/124 8/50 8/97 3/30 5/45 5/46	No/Lost  0/0  5/2  2/2  0/0  1/0  1/0  1/1  1/1  0/0  2/1	0-0 0-0 0-0 0-1 0-0 0-0 0-0 0-0 0-0 0-0	12 15 11 11 13 11 10 9
9/5 9/15 9/22 9/26 10/6 10/14 10/20 10/27 11/3 11/10 11/24	at at at at at	Chi Min Den Phi Dal Det Oak KC LAC Car SF	1 3 0 0 0 0 10 3 0 6 7	0 10 10 21 0 3 7 17 3 3	0		0 0 0 0 0 0 0 0	Tot 16 15 20 24 32 13 21 21 24 26 16	8 8 10 9 3 5 4 11 6	10 6 12 12 19 10 16 16 13 19 9	Per	2 Dow 3-19 4-13 4-13 5-9 2-8 3-13 7-1 6-1 5-1 4-10 3-9 5-1	0-2 0-0 1-2 0-0 0-0 1-1 0-1 0-1 0-0 1-1 1-1	65 PI 65 60 73 60 68 55 62 58 68 69 45	Yds 254 421 310 336 563 299 484 337 442 401 339	3.9 7.0 4.2 5.6 8.3 5.4 7.8 5.8 6.5 5.8 7.5	Att   15   27   38   33   21   20   31   20   38   23   22	Yds 46 198 149 176 122 56 155 88 159 120 112	0 1 2 2 1 1 0 1 2 1 2	Att-6 45 32 29 27 44 32 31 36 28 43 20	26 14 20 16 27 18 24 24 21 28 14	1 2 1 0 3 0 1 0 0 1 0 0 0 1 0	208 223 161 160 441 243 329 249 283 281 227	0 1 0 3 2 0 3 2 0 1	5 1 6 0 3 3 0 2 2 2 3 3	No/Avg 8/42.6 6/44.0 3/49.3 4/41.8 3/33.3 4/46.5 2/53.0 3/51.3 1/38.0 3/40.7 4/45.5	42.5 44.0 42.7 41.8 33.3 48.8 53.0 51.3 38.0 34.0 46.3	No/Yds 10/107 8/100 3/27 9/93 11/124 8/50 8/97 3/30 5/45 5/46 9/78	No/Lost  0/0  5/2  2/2  0/0  1/0  1/0  1/1  1/1  0/0  2/1  1/0	0-0 0-0 0-0 0-0 0-1 0-0 0-0 0-0 0-0 0-0	12 15 11 11 13 11 10 9 9
9/5 9/15 9/22 9/26 10/6 10/14 10/20 10/27 11/3 11/10 11/24 12/1	at at at at at	Chi Min Den Phi Dal Det Oak KC LAC Car SF NYG	1 3 0 0 0 0 10 3 0 6 7	0 10 10 21 0 3 7 17 3 3	0 6 6 6 10 6 7 0 10 0 7 3	0 0 0 7 14 3 7 7 7 6 7	0   0   0   0   0   0   0   0   0   0	Tot 16 15 20 24 32 13 21 21 24 26 16 20	8 8 10 9 3 5 4 11 6 6 7	Pa 10 6 12 12 19 10 16 16 13 19 9	Per	2 Dow 3-19 4-13 4-13 5-9 2-8 3-13 7-1 6-1 5-1 4-10 3-9 5-1	0-2 0-0 1-2 0-0 0-0 1-1 0-1 0-1 0-0 1-1 1-1 0-0 3-4	65 60 60 73 60 68 55 62 58 68 69 45 64	Yds 254 421 310 336 563 299 484 337 442 401 339 335	3.9 7.0 4.2 5.6 8.3 5.4 7.8 5.8 6.5 5.8 7.5 5.2	Att	46 198 149 176 122 56 155 88 159 120 112 95	0 1 2 2 1 1 0 1 2 1 2	Att-6 45 32 29 27 44 32 31 36 28 43 20 37	26 14 20 16 27 18 24 24 21 28 14 20	1 2 1 0 3 0 1 0 0 1 0 0 0 1 0	208 223 161 160 441 243 329 249 283 281 227 240	0 1 0 3 2 0 3 2 0 1	5 1 6 0 3 3 0 2 2 2 3 3 0	No/Avg 8/42.6 6/44.0 3/49.3 4/41.8 3/33.3 4/46.5 2/53.0 3/51.3 1/38.0 3/40.7 4/45.5 1/47.0	42.5 44.0 42.7 41.8 33.3 48.8 53.0 51.3 38.0 34.0 46.3 44.0	No/Yds 10/107 8/100 3/27 9/93 11/124 8/50 8/97 3/30 5/45 5/46 9/78 4/31	No/Lost  0/0  5/2  2/2  0/0  1/0  1/0  1/1  1/1  0/0  2/1  1/0  1/0	0-0 0-0 0-0 0-0 0-1 0-0 0-0 0-0 0-0 0-0	12 15 11 11 13 11 10 9 9 9
Date/0 9/5 9/15 9/22 9/26 10/6 10/14 10/20 10/27 11/3 11/10 11/24 12/1 12/8	at at at at at	Chi Min Den Phi Dal Det Oak KC LAC Car SF NYG Was	1 3 0 0 0 0 10 3 0 6 7	0 10 10 21 0 3 7 17 3 3	0 6 6 6 10 6 7 0 10 0 7 3	0 0 0 7 14 3 7 7 7 6 7	0   0   0   0   0   0   0   0   0   0	Tot 16 15 20 24 32 13 21 21 24 26 16 20	8 8 10 9 3 5 4 11 6 6 7	Pa 10 6 12 12 19 10 16 16 13 19 9	Per	2 Dow 3-19 4-13 4-13 5-9 2-8 3-13 7-1 6-1 5-1 4-10 3-9 5-1	0-2 0-0 1-2 0-0 0-0 1-1 0-1 0-1 0-0 1-1 1-1 0-0 3-4	65 60 60 73 60 68 55 62 58 68 69 45 64	Yds 254 421 310 336 563 299 484 337 442 401 339 335	3.9 7.0 4.2 5.6 8.3 5.4 7.8 5.8 6.5 5.8 7.5 5.2	Att	Yds 46 198 149 176 122 56 155 88 159 120 112 95	0 1 2 2 1 1 0 1 2 1 2	Att-6 45 32 29 27 44 32 31 36 28 43 20 37	26 14 20 16 27 18 24 24 21 28 14 20	1 2 1 0 3 0 1 0 0 1 0 0 0 1 0	208 223 161 160 441 243 329 249 283 281 227 240	0 1 0 3 2 0 3 2 0 1	5 1 6 0 3 3 0 2 2 2 3 3 0	No/Avg 8/42.6 6/44.0 3/49.3 4/41.8 3/33.3 4/46.5 2/53.0 3/51.3 1/38.0 3/40.7 4/45.5 1/47.0	42.5 44.0 42.7 41.8 33.3 48.8 53.0 51.3 38.0 34.0 46.3 44.0	No/Yds 10/107 8/100 3/27 9/93 11/124 8/50 8/97 3/30 5/45 5/46 9/78 4/31	No/Lost  0/0  5/2  2/2  0/0  1/0  1/0  1/1  1/1  0/0  2/1  1/0  1/0	0-0 0-0 0-0 0-0 0-1 0-0 0-0 0-0 0-0 0-0	12 15 11 11 13 11 10 9 9 9
Date/0 9/5 9/15 9/22 9/26 10/6 10/14 10/20 10/27 11/3 11/10 11/24 12/1 12/8 12/15	at at at at at at	Chi Min Den Phi Dal Det Oak KC LAC Car SF NYG Was Chi	1 3 0 0 0 0 10 3 0 6 7	0 10 10 21 0 3 7 17 3 3	0 6 6 6 10 6 7 0 10 0 7 3	0 0 0 7 14 3 7 7 7 6 7	0   0   0   0   0   0   0   0   0   0	Tot 16 15 20 24 32 13 21 21 24 26 16 20	8 8 10 9 3 5 4 11 6 6 7	Pa 10 6 12 12 19 10 16 16 13 19 9	Per	2 Dow 3-19 4-13 4-13 5-9 2-8 3-13 7-1 6-1 5-1 4-10 3-9 5-1	0-2 0-0 1-2 0-0 0-0 1-1 0-1 0-1 0-0 1-1 1-1 0-0 3-4	65 60 60 73 60 68 55 62 58 68 69 45 64	Yds 254 421 310 336 563 299 484 337 442 401 339 335	3.9 7.0 4.2 5.6 8.3 5.4 7.8 5.8 6.5 5.8 7.5 5.2	Att	Yds 46 198 149 176 122 56 155 88 159 120 112 95	0 1 2 2 1 1 0 1 2 1 2	Att-6 45 32 29 27 44 32 31 36 28 43 20 37	26 14 20 16 27 18 24 24 21 28 14 20	1 2 1 0 3 0 1 0 0 1 0 0 0 1 0	208 223 161 160 441 243 329 249 283 281 227 240	0 1 0 3 2 0 3 2 0 1	5 1 6 0 3 3 0 2 2 2 3 3 0	No/Avg 8/42.6 6/44.0 3/49.3 4/41.8 3/33.3 4/46.5 2/53.0 3/51.3 1/38.0 3/40.7 4/45.5 1/47.0	42.5 44.0 42.7 41.8 33.3 48.8 53.0 51.3 38.0 34.0 46.3 44.0	No/Yds 10/107 8/100 3/27 9/93 11/124 8/50 8/97 3/30 5/45 5/46 9/78 4/31	No/Lost  0/0  5/2  2/2  0/0  1/0  1/0  1/1  1/1  0/0  2/1  1/0  1/0	0-0 0-0 0-0 0-0 0-1 0-0 0-0 0-0 0-0 0-0	12 15 11 11 13 11 10 9 9 9
Date/0 9/5 9/15 9/25 9/26 10/6 10/14 10/20 10/27 11/3 11/10 11/24 12/1 12/8 12/15 12/23	at	Chi Min Den Phi Dal Det Oak KC LAC Car SF NYG Was Chi Min Det	1 3 0 0 0 0 10 3 0 6 7 10 7	0 10 10 21 0 3 7 17 3 3 13 3 6	0 6 6 6 10 6 7 0 10 0 7 3 3	0 0 0 7 14 3 7 7 7 6 7 0 6	0 0 0 0 0 0 0 0 0 0	Tot 16 15 20 24 32 13 21 21 24 26 16 20 18	8 8 8 10 9 3 5 4 11 6 6 7 5	Pa 10 6 12 12 19 10 16 13 19 9 12 11	Per	3-1; 4-1; 4-1; 5-9 2-8 3-1; 7-1 6-1 5-1; 4-10 3-9 5-1; 4-1	0-2 0-0 1-2 0-0 0-0 1-1 0-1 0-1 0-0 1-1 1-1 0-0 3-4	65 PI 65 60 73 60 68 55 62 58 68 69 45 64	Yds 254 421 310 336 563 299 484 337 442 401 339 335	3.9 7.0 4.2 5.6 8.3 5.4 7.8 6.5 5.8 7.5 5.2 4.4	Att  15 27 38 33 21 20 31 20 38 23 22 27 28	Yds 46 198 149 176 122 56 155 88 159 120 112 95	TD 0 1 2 2 1 1 0 1 2 2 1 2 0 1 1	45 32 29 27 44 32 31 36 28 43 20 37 27	26 14 20 16 27 18 24 24 21 28 14 20 16	1 2 1 0 3 0 1 0 0 1 0 3 1 1	208 223 161 160 441 243 329 249 283 281 227 240	0 1 0 3 2 0 3 2 0 1 2 1	Sacked 5 1 6 0 3 3 3 0 2 2 2 3 3 0 4	No/Avg 8/42.6 6/44.0 3/49.3 4/41.8 3/33.3 4/46.5 2/53.0 3/51.3 1/38.0 3/40.7 4/45.5 1/47.0	42.5 44.0 42.7 41.8 33.3 48.8 53.0 51.3 38.0 34.0 46.3 44.0 35.5	No/Yds 10/107 8/100 3/27 9/93 11/124 8/50 8/97 3/30 5/45 5/46 9/78 4/31	No/Lost 0/0 5/2 2/2 2/2 0/0 1/0 1/0 1/1 1/1 1/1 0/0 2/1 1/0 2/0	0-0 0-0 0-0 0-0 0-1 0-0 0-0 0-0 0-0 0-0	12 15 11 11 13 11 10 9 9 9

OFFE	NSI	/E ST	ARTERS														
9/5 9/15 9/22 9/26 10/6 10/14 10/20 10/27 11/3 11/10 11/24	at at at at	Chi Min Den Phi Dal Det Oak KC LAC	WR D.Adams D.Adams D.Adams D.Adams G.Allison G.Allison G.Allison G.Allison D.Adams D.Adams D.Adams	MR M.Valdes-Scantling M.Valdes-Scantling M.Valdes-Scantling M.Valdes-Scantling M.Valdes-Scantling A.Lazard M.Valdes-Scantling M.Valdes-Scantling G.Allison G.Allison	M.Lewis J.Graham J.Graham M.Lewis J.Graham J.Graham J.Graham J.Graham J.Graham	D.Bakhtiari D.Bakhtiari D.Bakhtiari	E.Jenkins E.Jenkins E.Jenkins E.Jenkins E.Jenkins E.Jenkins E.Jenkins	C.Linsley C.Linsley C.Linsley C.Linsley C.Linsley C.Linsley C.Linsley C.Linsley	B.Turner	B.Bulaga B.Bulaga B.Bulaga B.Bulaga B.Bulaga B.Bulaga B.Bulaga B.Bulaga B.Bulaga	R.Tonyan  M.Lewis  M.Lewis	J.Kumerow	ARodgers A.Rodgers	A.Jones A.Jones A.Jones A.Jones A.Jones A.Jones A.Jones A.Jones A.Jones	FB D.Vitale D.Vitale D.Vitale	2nd RB  J.Williams	3rd TE
12/1 12/8 12/15 12/23 12/29	at at at		D.Adams D.Adams	J.Kumerow		D.Bakhtiari D.Bakhtiari	E.Jenkins E.Jenkins		B.Turner B.Turner				A.Rodgers A.Rodgers		D.Vitale		J.Sternberger
DEFE	NSI	/E ST	ARTERS DE	NT [	DΕ	OLB	<u>ILB</u>	ILB		OLB	СВ	СВ	<u>s</u>	<u>s</u>	3rd	СВ	3rd S
9/5 9/15 9/22	at	Chi Min Den	M.Adams M.Adams T.Lancaste	K.Clark E K.Clark E	).Lowry ).Lowry ).Lowry	Z.Smith Z.Smith Z.Smith	B.Martin B.Martin B.Martin	ez ez B.Go	odson F	P.Smith P.Smith	J.Alexander J.Alexander J.Alexander	T.Williams K.King	A.Amos A.Amos A.Amos	D.Savage D.Savage D.Savage			R.Greene
9/26 10/6 10/14 10/20	at	Phi Dal Det Oak	T.Lancaste T.Lancaste T.Lancaste T.Lancaste	er K.Clark E er K.Clark E er K.Clark E	).Lowry ).Lowry ).Lowry ).Lowry	Z.Smith Z.Smith Z.Smith Z.Smith	B.Martin B.Martin B.Martin B.Martin	ez ez B.Go ez B.Go	lodson F odson F	P.Smith P.Smith P.Smith	J.Alexander J.Alexander	K.King K.King K.King	A.Amos A.Amos A.Amos A.Amos	D.Savage D.Savage W.Redmon W.Redmon			W.Redmond
10/27 11/3 11/10	at at	KC LAC Car	D.Lowry T.Lancaste T.Lancaste	K.Clark er K.Clark E er K.Clark E	).Lowry ).Lowry	Z.Smith Z.Smith Z.Smith	B.Martin B.Martin B.Martin	ez ez ez B.Go	l I odson f	P.Smith P.Smith P.Smith	J.Alexander J.Alexander J.Alexander	K.King K.King K.King	A.Amos A.Amos A.Amos	D.Savage D.Savage D.Savage	T.Wi	lliams Iliams	W.Redmond
11/24 12/1 12/8 12/15 12/23 12/29	at at at at	SF NYG Was Chi Min Det		K.Clark	).Lowry	Z.Smith Z.Smith Z.Smith	B.Martin B.Martin B.Martin	ez	I	P.Smith	J.Alexander	K.King	A.Amos A.Amos A.Amos	D.Savage D.Savage D.Savage	T.Wi	lliams	I.Campbell

<b>RUSHING</b>	A.J	ones				J.W	/illian	ns			A.R	odge	ers		:
	No	Yds	Avg	Lg	TD :	No	Yds	Avg	Lg	TD: N	No.	Yds	Avg	Lg	<u>TD</u> :
9/5 at Chi	13	39	3.0	9	0	5	0	0.0	5	0 :	3	8	2.7	10	0 :
9/15 Min	23	116	5.0	15	1 :	9	28	3.1	10	0:	1	0	0.0	0	0:
9/22 Den	10	19	1.9	7t	2	12	59	4.9	12	0 :	1	-1	-1.0	-1	0 :
9/26 Phi	13	21	1.6	7	1	0	0			0 :	5	46	9.2	14	0:
10/6 at Dal	19	107	5.6	18t	4		(1	nactive	e)	:	4	-1	-0.3	3	0:
10/14 Det	11	47	4.3	9	0	14	104	7.4	45	0 :	3	10	3.3	12	0 :
10/20 Oak	12	50	4.2	15	0	3	5	1.7	3	0:	2	6	3.0	3t	1:
10/27 at KC	13	67	5.2	9	0	7	22	3.1	14	1:	6	29	4.8	15	1:
11/3 at LAC	8	30	3.8	7	0	2	10	5.0	5	0:	1	5	5.0	5	0:
11/10 Car	13	93	7.2	28	3	13	63	4.8	16	0 :	1	7	7.0	7	0:
11/24 at SF	13	38	2.9	11	0	11	45	4.1	12	0 :	3	13	4.3	5	0:
12/1 at NYG	11	18	1.6	9	0	10	41	4.1	9	0 :	3	24	8.0	15	0:
12/8 Was	16	134	8.4	42	1	7	24	3.4	7	0:	5	16	3.2	13	0:
12/15 Chi															•
12/23 at Min										:					:
12/29 at Det										:					
SEASON	175	779	4.5	42	12	93	401	4.3	45	1 :	38	162	4.3	15	1:
CAREER	389	1955	5.0	67	24	367	1421	3.9	45	8:6	06 3	3101	5.1	35	28

ADDITIONAL REGULAR-SEASON RUSHING: T.Carson 6-14, M.Valdes-Scantling 2-9, A.Lazard 1-21, G.Allison 1-7, D.Vitale 1-3. D.Williams 3-2, T.Boyle 5-(-7).

<u>PASSING</u>	Α	.Ro	dgers							
	<u>A</u>	tt	Com	Pct	Yds	Sk/Yd	TD	Lg	<u>Int</u>	Rtng
9/5 at Chi	3	0	18	60.0	203	5/37	1	47	0	91.4
9/15 Mir	. 3	4	22	64.7	209	2/18	2	39	0	101.2
9/22 Dei	1 2	9	17	58.6	235	0/0	1	40t	0	96.2
9/26 Phi	5	3	34	64.2	422	1/8	2	58	1	93.4
10/6 at Dal	3	4	22	64.7	238	2/23	0	23	0	85.2
10/14 Det	3	9	24	61.5	283	1/6	2	46	1	90.0
10/20 Oal	3	1	25	80.6	429	1/8	5	74t	0	158.3
10/27 at KC	3	3	23	69.7	305	5/49	3	67t	0	129.0
11/3 at LA	3	5	23	65.7	161	3/22	1	17	0	85.5
11/10 Car	2	9	17	58.6	233	2/8	0	48	0	84.4
11/24 at SF	3	3	20	60.6	104	5/38	1	15	0	75.8
12/1 at NY	G 3	3	21	63.6	243	0/0	4	43	0	125.4
12/8 Wa	s 2	8.	18	64.3	195	4/28	1	25	0	96.6
12/15 Chi										
12/23 at Mir										
12/29 at Det										
SEASON	44	11	284	64.4	3260	31/245	23	74t	2	102.0
CAREER	593	33	3844	64.8	46204	443/2929	361	93t	82	103.0

**ADDITIONAL REGULAR-SEASON PASSING:** T.Boyle 3-4, 15 yards.

RECEIVING	3 D./	Adan	ns		:	М.\	/alde	s-Sc	antli	ng	J.G	iraha	m		:	G.A	Alliso	n		:	M.L	.ewis	;		:	R.T	Tonyan		
	No	Yds	Avg	Lg	TD:	No	Yds	Avg	Lg	ΤĎ	<u>No</u>	Yds	Avg	Lg	TD:	No	<u>Yds</u>	Avg	Lg	TD :	<u>No</u>	<u>Yds</u>	Avg	Lg	TD:	<u>No</u>	Yds Avg	Lg ]	ΓD
9/5 at Chi	4	36	9.0	11	0 :	4	52	13.0	47	0	: 3	30	10.0	16	1 :	0	0	0.0	Ō	0:	2	14	7.0	9	0:	1	28 28.0	28	0
9/15 Min	7	106	15.1	39	0 :	3	19	6.3	14	0	: 0	0			0 :	4	25	6.3	12t	1 :	0	0			0:	0	0		0
9/22 Den	4	56	14.0	22	0 :	6	99	16.5	40	1	. 0	0			0 :	1	-1	-1.0	-1	0:	1	19	19.0	19	0 :	1	4 4.0	4	0
9/26 Phi	10	180	18.0	58	0 :	3	47	15.7	26	0	: 6	61	10.2	15	1:	3	52	17.3	31	1:	2	19	9.5	10	0:	1	11 11.0	11	0
10/6 at Dal		(	Inactiv	e)	:	1	18	18.0	18	0	: 3	41	13.7	23	0 :	2	28	14.0	22	0:	2	17	8.5	15	0 :	1	23 23.0	23	0
10/14 Det		(	Inactiv	e)	:	2	48	24.0	46	0	: 2	17	8.5	9	0:	3	40	13.3	21	0:	2	50	25.0	25	0:		(Inactive	e)	
10/20 Oak		(	Inactiv	e)	:	2	133	66.5	74t	1	: 4	65	16.3	29	1 :	4	33	8.3	15	0 :	0	0			0:		(Inactive	e)	
10/27 at KC		(	Inactiv	e)	:	1	4	4.0	4	0	3	20	6.7	11	0 :	1	7	7.0	7	0 :	1	11	11.0	11	0 :		(Inactive	e)	
11/3 at LAC	7	41	5.9	9	0 :	0	0			0	: 4	17	4.3	7	0 :	2	21	10.5	13	0 :	0	0			0:		(Inactive	e)	
10/10 Car	7	118	16.9	38	0 :	0	0			0	: 2	59	29.5	48	0 :	3	6	2.0	4	0 :	0	0			0 :		(Inactive	e)	
11/24 at SF	7	43	6.1	14	1:	1	7	7.0	7	0	: 1	7	7.0	7	0:	3	9	3.0	4	0 :	0	0			0:	2	8 4.0	5	0
12/1 at NYG	6	64	10.7	25	2 :	0	0			0	: 1	16	16.0	16	0 :	2	20	10.0	15	0:	1	1	1.0	1t	1:	0	0		0
12/8 Was	4	41	10.3	15	0 :	0	0			0	3	49	16.3	25	0 :	1	11	11.0	11	0 :	1	5	5.0	5	0 :	1	12 12.0	12t	1
12/15 Chi					:						:				:					:					:				
12/23 at Min					:						:				:					:					:				
12/29 at Det											:									:					:				
SEASON	56	685	12.2	58	3 :	23	427	18.6	74t	2	: 32	382	11.9	48	3 :	29	251	8.7	31	2:	12	136	11.3	25	1:	7	86 12.3	28	_1
CAREER	404	4882	12.1	66t	42	61	1008	16.5	74t	4	643	7818	12.2	59	74	84	1009	12.0	72	6	390	4677	12.0	63t	34	11	163 14.8	54t	2

RECEIVI	NG	J.W	/illiar	ns		:	A.J	ones	3			J.K	ume	row			. D.V	/itale	•			A.L	.azar	d		:
		<u>No</u>	<u>Yds</u>	Avg	Lg	TD :	No	<u>Yds</u>	Avg	Lg	<u>TD</u>	<u>No</u>	<u>Yds</u>	Avg	Lg	<u>TD</u>	<u>No</u>	Yds	Avg	Lg	TD	<u>No</u>	Yds	Avg	Lg	TD:
9/5 at Ch	ni	2	15	7.5	10	0 :	1	0	0.0	0	0	: 0	0			0	. 0	0			0	. 0	0			0:
9/15 Mi	in	3	13	4.3	15t	1	4	34	8.5	15	0	: 1	12	12.0	12	0	. 0	0			0	. 0	0			0 :
9/22 De	en	2	27	13.5	17	0 :	1	4	4.0	4	0	:	(1	Inactive	e)		: 1	27	27.0	27	0	. 0	0			0 :
9/26 Ph	ni	1	0	0.0	0	0	6	37	6.2	14	0	:	(1	Inactive	e)		2	15	7.5	8	0	: 0	0			0 :
10/6 at Da	al		(1	nactive	e)	:	7	75	10.7	22	0	: 1	9	9.0	9	0	: 1	9	9.0	9	0	. 0	0			0 :
10/14 De	et	4	32	8.0	16	1 :	4	13	3.3	9	0	: 2	17	8.5	10	0	: 0	0			0	: 4	65	16.3	35t	1:
10/20 Oa	ak	4	26	6.5	9	1	4	33	8.3	21t	1	: 2	54	27.0	37t	1	2	43	21.5	22	0	: 3	42	14.0	26	0 :
10/27 at KC	)	3	14	4.7	7	1	7	159	22.7	67t	2	: 2	48	24.0	34	0	: 0	0			0	: 5	42	8.4	14	0 :
11/3 at LA	/C	6	39	6.5	10t	1	1	-1	-1.0	-1	0	: 0	0			0	. 0	0			0	: 3	44	14.7	17	0 :
10/10 Ca	ar	0	0			0 :	0	0			0	: 2	23	11.5	12	0	: 0	0			0	: 3	27	9.0	19	0 :
11/24 at SF		7	35	5.0	15	0	0	0			0	: 0	0			0	1	3	3.0	3	0	1	7	7.0	7	0:
12/1 at NY	ΥG	4	26	6.5	10	0	4	13	3.3	7	0	: 0	0			0	: 0	0			0	: 3	103	34.3	43	1 :
12/8 Wa	as	0	0			0 :	6	58	9.7	25	0	: 0	0			0	. 0	0			0	2	19	9.5	17	0 :
12/15 Ch	ni											:					:					:				:
12/23 at Mi	in					:						:					:					:				:
12/29 at De	et											:					:					:				:
SEASON		36	227	6.3	17	5	45	425	9.4	67t	3	: 10	163	16.3	37t	1	: 7	97	13.9	27	0	: 24	349	14.5	43	2 :
CAREER		88	699	8.0	54t	7	80	653	8.2	67t	4	18	266	14.8	49t	2	15	145	9.7	27	0	25	356	14.2	43	2

<u>ADDITIONAL REGULAR-SEASON RECEIVING:</u> T.Carson 4-18, T.Davis 1-28, D.Shepherd 1-1.

<b>RUSHING</b>	A.Jones		J.Williams	A.Rodgers
	First Half	Second Half/OT	First Half	Second Half/OT First Half Second Half/OT
	No Yds Avg Lg	TD No Yds Avg Lg TD	No Yds Avg Lg TD	No Yds Avg Lg TD No Yds Avg Lg TD No Yds Avg Lg TD
9/5 at Chi	3 3 1.0 3	0 10 36 3.6 9 0	0: 2 4 2.0 5 0	3 -4 -1.3 0 0:00 0 3 8 2.7 10 0
9/15 Min	14 63 4.5 15	1 9 53 5.9 13 0	0 4 16 4.0 10 0	5 12 12.0 3 0 0 0 0 1 0 0.0 0 0
9/22 Den	6 12 2.0 7t	1 4 7 1.8 4 1	1 : 5 23 4.6 12 0	7 36 5.1 12 0: 1 -1 -1.0 -1 0 0 0 0
9/26 Phi	7 16 2.3 7	1 6 5 0.8 4 0	0: 0 0 0	0 0 0 2 7 3.5 4 0 3 39 13.0 14 0
10/6 at Dal	9 66 7.3 18t	2 10 41 4.1 15 2	2 : (Inactiv	ive) : 0 0 0 4 -1 -0.3 3 0
10/14 Det	6 22 3.7 8		0: 8 79 9.9 45 0	6 25 4.1 8 0: 0 0 0 3 10 3.3 12 0
10/20 Oak	8 38 4.8 15	0 4 12 3.0 7 0	0 1 0 0.0 0 0	0 2 5 2.5 3 0 1 3 3.0 3 0 1 3 3.0 3t 1
10/27 at KC	4 21 5.3 8	0 9 46 5.1 9 0	0: 4 6 1.5 3 1	3 16 5.3 14 0: 1 8 8.0 8 0 5 21 4.2 15 0
11/3 at LAC	5 21 4.2 7	0 3 9 3.0 7 0	0 2 10 5.0 5 0	0 0 0 0 0 0 1 5 5.0 5 0
10/10 Car	7 25 3.6 9	2 6 68 11.3 28 1	1 : 8 22 2.8 8 0	5 41 8.2 16 0: 1 7 7.0 7 0 0 0 0
11/24 at SF	6 17 2.8 11	0 7 21 3.0 8 0	0: 3 9 3.0 8 0	8 36 4.5 12 0 1 4 4.0 4 0 2 9 4.5 5 0
12/1 at NYG	3 18 6.0 9		0 5 19 3.8 9 0	5 22 4.4 6 0 2 19 9.5 15 0 1 5 5.0 5 0
12/8 Was	7 73 10.4 42	1 9 61 6.8 23 0	0: 2 6 3.0 6 0	5 18 3.6 7 0 2 12 6.0 13 0 3 4 1.3 6 0
12/15 Chi			:	
12/23 at Min			:	;
1 <u>2/29 at Det</u>			<u>:</u>	<u>:</u>
SEASON	85 395 4.7 42	8 90 384 4.3 28 4	4:44 194 4.4 45 1	49 207 4.2 16 0 11 59 5.4 15 0 27 103 3.8 15 1

PASS	SIN	G	A	.Rodg	jers															
			F	irst H	alf								Second	Half/0	тс					
			Att	Com	Pct	<u>Yds</u>	Sk/Yd	<u>TD</u>	Lg	<u>Int</u>	Rtng	Att	Com	Pct	<u>Yds</u>	Sk/Yd	TD	Lg	<u>Int</u>	Rtng
9/5	at	Chi	20	13	65.0	137	3/25	1	47	0	101.5	10	5	50.0	66	2/12	0	28	0	71.2
9/15		Min	22	16	72.7	151	0/0	2	39	0	121.6	12	6	50.0	58	2/18	0	15	0	63.9
9/22		Den	14	8	57.1	141	0/0	1	40t	0	115.5	15	9	60.0	94	0/0	0	27	0	78.2
9/26		Phi	22	16	72.7	241	1/8	1	58	0	123.5	31	18	58.1	181	0/0	1	26	1	72.1
, -	at	Dal	21	12	57.1	138	0/0	0	23	0	77.1	13	10	76.9	100	2/23	0	22	0	98.2
10/14		Det	20	12	60.0	99	0/0	1	21	0	89.4	19	12	63.2	184	1/6	1	46	1	90.7
10/20		0ak	19	15	78.9	201	1/8	3	37t	0	150.3	12	10	83.3	228	0/0	2	74t	0	158.3
,	at	KC	20	13	65.0	163	3/39	1	50	0	106.9	13	10	76.9	142	2/10	2	67t	0	151.3
	at	LAC	9	6	66.7	35	2/16	0	13	0	73.8	26	17	65.4	126	1/6	1	17	0	89.6
11/10		Car	16	9	56.3	143	0/0	0	48	0	86.2	13	8	61.5	90	2/8	0	38	0	82.2
,	at	SF	20	10	50.0	41	3/32	0	10	0	56.2	13	10	76.9	63	2/6	1	15	0	112.0
, .	at	NYG	13	9	69.2	129	0/0	2	43	0	129.0	20	12	60.0	114	0/0	2	25	0	109.2
12/8		Was	15	10	66.7	124	3/22	1	25	0	114.3	13	8	61.5	71	1/6	0	25	0	76.1
12/15		Chi																		
,	at	Min																		
	at	Det																		
SEASO	N		231	149	64.5	1743	16/150	13	58	0	106.0	210	135	64.3	1517	15/95	10	74t	2	97.7

RECEI	VIN	<u>G</u> D.	Ada	ms								М.	Valdes-S	cant	ling						J.(	Graham							
		Fire	st H	alf			Se	cond	d Hal	f/OT	•	Fir	rst Half			Se	con	d Ha	If/OT		Fir	st Half			Se	econ	ıd Ha	If/O1	Ī
		No	Yds	Avg	Lg	TD	No	Yds	Avg	Lg	TD	No	Yds Avg	Lg	TD	No	Yds	Avg	Lg	TD	No	Yds Avg	Lg	TD	No	<u>Yds</u>	Avg	Lg	TD
9/5 at	Chi	3	26	8.7	11	0	1	10	10.0	10	0	3	57 19.0	47	0	1	-5	-5.0	Ō	0	3	30 10.0	16	1	0	0			0
9/15	Min	5	87	17.4	39	0	2	19	9.5	12	0	2	11 5.5	14	0	1	8	8.0	8	0	0	0		0	0	0			0
9/22	Den	3	42	14.0	22	0	1	14	14.0	14	0	3	76 25.3	40t	1	3	23	7.7	10	0	0	0		0	0	0			0
9/26	Phi	8	158	19.8	58	0	2	22	11.0	13	0	1	4 4.0	4	0	2	43	21.5	26	0 :	1	8 8.0	8	0	5	53	10.6	15	1
10/6 at	Dal				(1	nactiv	e)					1	18 18.0	18	0	0	0			0	2	35 17.5	23	0	1	6	6.0	6	0
10/14	Det					nactiv						0	0		0	2	48	24.0	46	0	0	0		0	2	17	8.5	9	0
10/20	0ak					nactiv						0	0		0	2	133	66.5	74t	1 :	1	29 29.0	29	0	3	36	12.0	25	1
10/27 at	KC				(1	nactiv	e)					1	4 4.0	4	0	0	0			0	1	7 7.0	7	0	2	13	13.0	11	0
11/3 at	LAC	2	16	8.0	8	0	5	25	5.0	9	0	0	0		0	0	0			0	1	1 1.0	1	0	3	16	5.3	7	0
11/10	Car	3	61	20.3	37	0	4	57	14.3	38	0	0	0		0	0	0			0	1	48 48.0	48	0	1	11	11.0	11	0
11/24 at	SF	2	17	8.5	10	0	5	26	5.2	14	1	1	7 7.0	7	0	0	0			0	1	7 7.0	7	0	0	0			0
12/1 at	NYG	3	16	5.3	10	1	3	48	16.0	25	1	0	0		0	0	0			0 :	1	16 16.0	16	0	0	0			0
12/8	Was	3	36	12.0	25	0	1	5	5.0	5	0	0	0		0	0	0			0	2	45 22.5	25	0	1	4	4.0	4	0
12/15	Chi																												
12/23 at	Min																												
12/29 at	Det																												
SEASON		32	459	14.3	58	1	24	226	9.4	38	2	12	177 14.8	47	1	11	250	35.7	74t	1 :	14	226 16.1	48	1	18	156	8.7	25	0

<b>RECEIVING</b>	M.L	ewi	is								<b>R</b> .1	Γonyan								G.	Allis	on							
	First	t Ha	alf			Se	cond	d Hal	f/OT		Fir	st Half			Se	con	d Ha	f/OT		: Fir	rst Ha	alf			Se	con	d Ha	If/OT	
<u> </u>	No Yo	ds /	Avg	Lg	TD	No	<u>Yds</u>	Avg	Lg	TD	<u>No</u>	Yds Avg	Lg	TD	No	Yds	Avg	Lg	TD	<u>No</u>	Yds .	Avg	Lg	TD	No	Yds	Avg	Lg	TD
9/5 at Chi	1	9	9.0	9	0	1	5	5.0	5	0	0	0		0	1	28	28.0	28	0	: 0	0			0	0	0			0
9/15 Min	0	0			0	0	0			0	: 0	0		0	0	0			0	: 4	25	6.3	12t	1	0	0			0
9/22 Den	1 :	19	19.0	19	0	0	0			0	0	0		0	1	4	4.0	4	0	: 0	0			0	1	-1	-1.0	-1	0
9/26 Phi	2	19	9.5	10	0	0	0			0	: 0	0		0	1	11	11.0	11	0	: 3	52	17.3	31	1	0	0			0
10/6 at Dal	1	2	2.0	0	0	1	15	15.0	15	0	: 1	23 23.0	23	0	0	0			0	: 1	6	6.0	6	0	1	22	22.0	22	0
10/14 Det	0	0			0	2	50	25.0	25	0	:			(lı	nactive	9)				: 3	40	13.3	21	0	0	0			0
10/20 Oak	0	0			0	0	0			0	:			(lı	nactive	9)				: 3	29	9.7	15	0	1	4	4.0	4	0
10/27 at KC	0	0			0	1	11	11.0	11	0	:			(lı	nactive	9)				: 0	0			0	1	7	7.0	7	0
11/3 at LAC	0	0			0	0	0			0	:			(lı	nactive	9)				: 1	13	13.0	13	0	1	8	8.0	8	0
11/10 Car	0	0			0	0	0			0	:			(lı	nactive	9)				: 2	2	1.0	3	0	1	4	4.0	4	0
11/24 at SF	0	0			0	0	0			0	: 0	0		0	2	8	4.0	5	0	: 3	9	3.0	4	0	0	0			0
12/1 at NYG	0	0			0	1	1	1.0	1t	1	0	0		0	0	0			0	: 0	0			0	2	20	10.0	15	0
12/8 Was	0	0			0	1	5	5.0	5	0	: 1	12 12.0	12t	1	0	0			0	: 0	0			0	1	11	11.0	11	0
12/15 Chi											:									:									
12/23 at Min											:									:									
12/29 at Det											:									:									
SEASON	5	49	9.8	19	0	7	87	12.4	25	1	2	35 17.5	23	1	5	51	10.2	28	0	20	176	8.8	31	2	9	75	8.3	22	0

<b>RECEI</b>	VINC	<u>3</u> A.	Jon	es								J.\	Nillia	ams								D.	Vital	е							
		Fir	st H	alf			Se	con	d Hal	f/OT		Fi	rst H	alf			Se	con	d Ha	If/OT	г :	Fir	st H	alf			Se	con	d Ha	If/OT	
		No	<u>Yds</u>	Avg	Lg	<u>TD</u>	No	<u>Yds</u>	Avg	Lg	<u>TD</u>	No	<u>Yds</u>	Avg	Lg	<u>TD</u>	<u>No</u>	<u>Yds</u>	Avg	Lg	TD	No	<u>Yds</u>	Avg	Lg	<u>TD</u>	No	<u>Yds</u>	Avg	Lg	<u>TD</u>
9/5 at	Chi	1	0	0.0	0	0	0	0			0	2	15	7.5	10	0	0	0			0	0	0			0	0	0			0
9/15	Min	3	19	6.3	7	0	1	15	15.0	15	0	: 2	9	4.5	15t	1	1	4	4.0	4	0	0	0			0	0	0			0
9/22	Den	1	4	4.0	4	0	0	0			0	. 0	0			0	2	27	27.0	17	0	0	0			0	1	27	27.0	27	0
9/26	Phi	0	0			0	6	37	6.2	14	0	: 1	0	0.0	0	0	0	0			0	0	0			0	2	15	7.5	8	0
10/6 at	Dal	4	48	12.0	22	0	3	27	9.0	12	0	:			(1	Inactiv	e)					0	0			0	1	9	9.0	9	0
10/14	Det	3	13	4.3	9	0	1	0	0.0	0	0	: 3	28	9.3	16	1	1	4	4.0	4	0	0	0			0	0	0			0
10/20	0ak	3	29	9.7	21t	1	1	4	4.0	4	0	: 3	18	6.0	9	1	1	8	8.0	8	0	2	43	21.5	22	0	0	0			0
10/27 at	KC	4	73	18.3	50	1	3	86	28.7	67t	1	: 2	11	5.5	7	0	1	3	3.0	3	1	0	0			0	0	0			0
11/3 at	LAC	2	1	-1.0	-1	0	0	0			0	: 1	6	6.0	6	0	5	33	6.6	10t	1 :	0	0			0	0	0			0
11/10	Car	0	0			0	0	0			0	: 0	0			0	0	0			0	0	0			0	0	0			0
11/24 at	SF	0	0			0	0	0			0	: 3	1	0.3	4	0	4	34	8.5	15	0	0	0			0	1	3	3.0	3	0
12/1 at	NYG	2	11	5.5	7	0	2	2	1.0	5	0	: 1	6	6.0	6	0	3	20	6.7	10	0	0	0			0	0	0			0
12/8	Was	2	12	6.0	9	0	4	46	11.5	25	0	: 0	0			0	0	0			0	0	0			0	0	0			0
12/15	Chi											:																			
12/23 at	Min											:																			
12/29 at	Det											:										:									
SEASON		24	208	8.7	50	2	21	217	10.3	67	1	: 18	94	5.2	16	3	18	133	7.4	17	2	2	43	21.5	22	0	5	54	10.8	27	0

RECEI	VINC	<u>3</u> J.K	Cume	erow	,							<b>A.</b> l	Lazar	d							
		Fire	st Ha	alf			Se	cond	d Hal	f/OT	•	Fir	st Ha	ılf			Se	cond	Half/0	TC	
		No Y	Yds /	Avg	Lg	<u>TD</u>	<u>No</u>	<u>Yds</u>	Avg	<u>Lg</u>	<u>TD</u>	: No	Yds	Avg	Lg	TD	No	<u>Yds</u>	Avg	Lg	<u>TD</u>
9/5 at	Chi	0	0			0	0	0			0	: 0	0			0	0	0			0
9/15	Min	0	0			0	1	12	12.0	12	0	: 0	0			0	0	0			0
9/22	Den					nactiv						: 0	0			0	0	0			0
9/26	Phi				(1	nactiv	e)					: 0	0			0	0	0			0
10/6 at	Dal	0	0			0	1	9	9.0	9	0	: 0	0			0	0	0			0
10/14	Det	2	17	8.5	10	0	0	0			0	: 0	0			0	4	65	16.3	35t	1
10/20	Oak	1	37 3	37.0	37t	1	1	17	17.0	17	0	: 2	16	8.0	9	0	1	26	26.0	26	0
10/27 at	KC	2	48 2	24.0	34	0	0	0			0	: 3	20	6.7	9	0	2	22	11.0	14	0
11/3 at	LAC	0	0			0	0	0			0	: 0	0			0	3	44	14.7	17	0
11/10	Car	1	11 :	11.0	11	0	1	12	12.0	12	0	: 2	21	10.5	19	0	1	6	6.0	6	0
11/24 at	SF	0	0			0	0	0			0	: 0	0			0	1	7	7.0	7	0
12/1 at	NYG	0	0			0	0	0			0	: 2	80	40.0	43	1	1	23	23.0	23	0
12/8	Was	0	0			0	0	0			0	: 2	19	9.5	17	0	0	0			0
12/15	Chi											:									
12/23 at	Min											:									
12/29 at	Det											:									
SEASON		6	113 1	18.8	37t	1	4	50	12.5	17	0	; 1	1 156	14.2	43	1	13	193	14.8	35t	1

			M.A	\dan	ns			: J	Ale	kander		:	A.A	٩mo	s			K.C	lark	(			D.L	.owr	у		:	B.W	larti	nez		
9/5	at	Chi	<u>UT</u> 2	<u><b>A</b></u> 2	<u>Sk</u> 0-0	<u>Int</u> 0	<u>PD</u> 0	U	<u>Γ</u> .	<u>Sk</u> 4 0-0	<u>Int</u> 0	<u>PD</u> :		<u><b>A</b></u>	<u>Sk</u> 0-0	<u>Int</u> 1	<u>PD</u>	<u>UT</u>	<u><b>A</b></u> 5	<b>Sk</b> 0.5-0	<u>Int</u> 0	<b>PD</b> 0	<u>UT</u> 1	<u><b>A</b></u> 3	<u>Sk</u> 0-0	<u>Int</u> 0	<b>PD</b> 0	<u>UT</u> 6	<u><b>A</b></u> 7	<u>Sk</u> 1-6	<u>Int</u> 0	<b>PD</b> 0
9/15		Min	1	0	0-0	0	0	: :	3	2 0-0	0	4 :	4	0	0-0	0	0	4	3	1-7	0	0	1	2	0-0	0	0:	14	3	0-0	0	0
9/22		Den		(1	nactive	)		: (	, (	0-0	0	2:	7	3	0-0	0	0	3	3	0-0	0	0	5	4	0-0	0	0:	10	5	0-0	0	0
9/26		Phi		(1	nactive	)		: -		1 0-0	0	0 :	5	2	0-0	0	0	3	4	0-0	0	0	3	0	0-0	0	0:	13	4	0-0	0	0
10/6	at	Dal	2	0	0-0	0	0	: 2		1 0-0	1	3:	4	0	0-0	0	0	0	3	0-0	0	0	2	0	0-0	0	0:	8	3	0-0	0	0
10/14		Det	0	0	0-0	0	1	: 2	2	0-0	0	2:	2	2	0-0	0	0	2	0	0-0	0	0	4	0	0-0	0	0:	4	2	0-0	0	0
10/20		0ak	3	1	0-0	0	0	: .		2 0-0	0	0:	5	1	0-0	0	2	5	4	0-0	0	0	2	0	0-0	0	0:	10	10	0-0	0	0
10/27	at	KC	0	0	0-0	0	1	: 4		1 0-0	0	1:	4	3	0-0	0	1	3	1	0-0	0	0	2	1	0-0	0	0:	4	5	0-0	0	0
11/3	at	LAC	5	0	0-0	0	0	: .		1 0-0	0	1:	7	0	0-0	0	0	3	1	0-0	0	0	0	3	0-0	0	0:	8	5	0-0	0	0
11/10		Car	0	1	0-0	0	1	: !	;	2 0-0	0	1:	3	4	0-0	0	1	3	2	0-0	0	0	3	2	0-0	0	0:	8	4	0-0	0	0
11/24	at	SF	0	1	0-0	0	0	: (	) ;	3 0-0	0	1 :	3	1	0-0	0	0	3	0	0-0	0	0	1	1	0-0	0	0:	5	3	1-7	0	0
12/1	at	NYG	1	0	0-0	0	0	: 2	2	0-0	0	1	5	1	0-0	0	1	4	2	0-0	0	0	4	2	0-0	0	0:	7	4	0-0	0	0
12/8		Was	0	0	0-0	0	0	: :		2 0-0	0	1 :	4	3	1-4	1	2	2	4	1.5-14.5	0	0	1	4	0-0	0	0:	10	6	0-0	0	1
12/15		Chi						:																			:					
12/23	at	Min						:				:															:					
12/29	at	Det						:				:											:									
SEAS	ON		14	5	0-0	0	3	: 3	0 19	9 0-0	1	19	56	22	1-4	2	8	38	32 3	3-21.5	0	0	29	22	0-0	0	0 :	107	61	2-13	0	1
CARE	ER		32	18 1	1.5-3.5	0	3	. 9	1 34	4 0.5-3	2	34	300	83	3-13	5	25	137	1171	3.5-91	0	5	101	59	7-63	0	7 :	363	172	9-60	2	21

		D.S	avaç	ge			. P.	Smit	h		:	z.s	mit	h		:	Tr.\	Villi	ams			т.в	row	n		:	O.B	urks	3		
0/E at 0	Ch:	<u>UT</u>	<u>A</u>	<u>Sk</u> 0-0	<u>Int</u>	PD  1	UŢ	A	<u>Sk</u> 1.5-11	<u>Int</u>	<u>PD</u> ∶	<u>UT</u>	A	Sk	<u>Int</u>	<u>PD</u> :	<u>UT</u>	<u><b>A</b></u>	<u>Sk</u> 0-0	<u>Int</u>	<u>PD</u>	ΠŢ	<u>A</u>	<u>Sk</u> 0-0	<u>Int</u> 0	<u>PD</u>	<u>UT</u>	<u>A</u> ,,		<u>Int</u>	PD
	Chi Min	S	1	0-0	0	1	. ა : ა	1	0-0	1	1:	9	1	0-0	0	0 :	ა ი	0	0-0	0	0		0	0-0	0	0:			nactive) nactive)		
		0	0		4	4		0		0	1:	0	4		0	0 :	0	0		0	0	. 0	0		0	٠.			,		
	Den	b	2	0-0	ı	ı	: 4	2	3-23	0	0 :	2	3	2-22	0	Ŭ:	U	2	0-0	U	U :	: "	U	0-0	U	0 :			nactive)		
	Phi	3	Ü	0-0	0	0	: 1	2	0-0	0	0:	0	1	0-0	0	0 :	1	2	0-0	0	0	: 0	0	0-0	U	0 :		. (1	nactive)		
	Dal	0	4	0-0	0	0	: 3	1	1-3	0	0 :	3	1	2-19	0	0 :	1	3	0-0	0	2			nactive)		:	1	1	0-0	0	0
	Det		(Ir	nactive)			: 2	3	1.5-12.5	0	0:	3	4	1-5	0	0:	1	1	0-0	0	1 :	:	(lı	nactive)		:	1	1	0-0	0	0
	0ak		(Ir	nactive)			: 1	1	0-0	0	0 :	2	2	0-0	0	0 :	0	0	0-0	0	0	0	0	0-0	0	0 :	1	2	0-0	0	0
10/27 at k	KC	5	0	0-0	0	0	: 4	1	0-0	0	0:	2	1	2-18	0	0:	1	1	0-0	0	0	: 0	0	0-0	0	0 :	0	0	0-0	0	0
11/3 at L	LAC	3	1	0-0	0	0	: 6	3	1-9	0	0 :	5	5	0.5-1	0	0 :	- 1	5	0-0	0	0	3	2	0-0	0	0 :	0	0	0-0	0	0
11/10 C	Car	4	3	0-0	0	1	: 7	2	2-18	0	0:	1	1	0-0	0	0 :	2	0	0-0	1	1	0	0	0-0	0	0 :	0	0	0-0	0	0
11/24 at S	SF	4	2	0-0	0	0	: 2	2	0.5-4.5	0	0 :	5	21	.5-14.5	0	0:	0	2	0-0	0	1	: 0	0	0-0	0	0:	0	0	0-0	0	0
	NYG	2	1	0-0	1	1	: 1	1	0-0	Ô	0:	2	2	0-0	Ō	0 :	Ō	3	0-0	1	2		- (lı	nactive)		-	1	ñ	0-0	ñ	n
	Was	1	'n	0-0	'n	'n	. ;	- i	1-5	0	'n:	4	1	0-0	0	ň:	1	2	0-0	'n	n :	:		nactive)		:	'n	0	0-0	0	n
	Chi		U	0 0	U	U	: -		1 0	O	• :	7		0 0	0	٠:		_	0 0	U		:	(11	iluotivoj		:	U	U	0 0	U	U
	Min						:				:					:										:					
	Det										:					:						:				:					
	שטט	00	4.4		_	_		05.	14 5 00	-	:	00	004	0.00 5	_	:	-44	04		_	_	_	-		_	:	-	-		_	
SEASON		36	14	0-0	2	6	: 39		11.5-86	1_	2:			0-80.5	0	0		21	0-0		9	5	4	0-0	0	0 :		4	0-0	0	0_
CAREER		36	14	0-0	2	6	142	85	36-267.5	5	15:	102	712	8.5-197	0	5 :	546 1	52 4	1.5-29.5	34 1	179	: 31	8	0-0	0	5 :	17	7	0-0	0	0

	K	(.Ki	ng				: K	Fac	krell		:	R.G	ary			;	В.0	Goo	dson					son		:	T.La	anca	aster		
9/5 at 0	Chi	<u>JT</u> 5	<u><b>A</b></u>	<u>Sk</u> 1-2	<u>Int</u> 0	<u>PD</u>	<u>U</u>	<u>A</u> 1	<b>Sk</b> 0-0	<u>Int</u> 0	<b>PD</b> :	<u>UT</u>	<u><b>A</b></u>	<u>Sk</u> 0-0	<u>Int</u> 0	<u>PD</u> 0	<u>UT</u>	<u><b>A</b></u>	<u>Sk</u> 0-0	<u>Int</u> 0	<b>PD</b> 0	<u>UT</u>	<u><b>A</b></u>	<u>Sk</u> 0-0	<u>Int</u> 0	<b>PD</b> 0	<u>UT</u>	<u><b>A</b></u>	<u>Sk</u> 0-0	<u>Int</u> 0	<b>PD</b> 0
9/15 N	Min	0	2	0-0	1	1	: (	) 1	0-0	0	0:	0	1	0-0	0	0	2	3	0-0	0	0	0	0	0-0	0	0 :	1	0	0-0	0	0
9/22	Den	8	0	0-0	0	0	: -	1	0-0	0	0:	1	5	1-7	0	0	1	4	0-0	0	0	0	2	0-0	0	0:	4	4	0-0	0	0
9/26 F	Phi	1	0	0-0	0	4	: (	) (	0-0	0	0:	0	2	0-0	0	0	2	0	0-0	0	1	0	0	0-0	0	0 :	0	2	0-0	0	0
10/6 at E	Dal	5	1	0-0	1	2	: (	) 1	0-0	0	0 :	2	2	0-0	0	0	3	1	0-0	0	0	0	0	0-0	0	0 :	1	1	0-0	0	0
10/14 E	Det	2	2	0-0	0	1	: 2	! 1	0.5-4.5	0	0:	0	0	0-0	0	0	4	3	0-0	0	0	0	0	0-0	0	0:	0	2	0-0	0	0
10/20	0ak	1	4	0-0	1	1	: -	2	0-0	0	0 :	1	3	0-0	0	0	0	4	0-0	0	0	0	0	0-0	0	0 :	2	1	0-0	0	0
10/27 at k	KC	4	0	0-0	0	0	: -	1	0-0	0	0:	1	0	0-0	0	0	0	0	0-0	0	0	: 0	0	0-0	0	0:	0	1	0-0	0	0
11/3 at L	LAC	2	0	0-0	0	1	: 2	. 2	0-0	0	0	2	1	0-0	0	0	2	0	0-0	0	0		(1	nactive)		:	0	1	0.5-1	0	0
11/10 C	Car	5	1	0-0	0	3	: (	) 2	0-0	0	0:	0	0	0-0	0	0	2	2	0-0	0	0	:	(1	nactive)		:	1	1	1-8	0	0
11/24 at S	SF	3	1	0-0	0	0	: (	) 1	0-0	0	0:	0	0	0-0	0	0	1	1	0-0	0	0	0	0	0-0	0	0 :	0	0	0-0	0	0
12/1 at N	NYG	2	0	0-0	1	2	: -	2	0-0	0	0:	1	0	0-0	0	0	2	1	0-0	0	0	1	0	0-0	0	0 :	1	1	0-0	0	0
12/8 V	Was		(In	active)	)		: (	) 3	0.5-5.5	0	0:	3	0	0-0	0	0	2	2	0-0	0	0	1	0	0-0	0	0:	4	3	0-0	0	0
12/15 C	Chi						:				:											:				:					
12/23 at N	Min						:				:															:					
12/29 at E	Det						:				:															:					
SEASON	- ;	38	11	1-2	4	16	: [	18	3 1-10	0	0:	11	14	1-7	0	0	21	21	0-0	0	1	2	2	0-0	0	0 :	14	17	1.5-9	0	0
CAREER		77	25	1-2	5	27	. 7	3 44	116.5-106.5	0	3	11	14	1-7	0	0	102	55	0.5-4	1	7	39	24	0-0	0	13 :	35	29	1.5-9	0	0

							:					:										
		W.F	Redn	nond			; C.	Sulli	van			K.k	(ek	е			R.Greene	I.Ca	amp	bell		
0./5	O	<u>UT</u>	<u><b>A</b></u>	Sk	<u>Int</u>	PD	: UŢ	<u><b>A</b></u>	<u>Sk</u> 0-0	<u>Int</u>	PD	<u>UT</u>	<u>A</u> ,	Sk	<u>Int</u>	PD	UT A Sk Int PD 1	UT	<u>A</u>			PD:
9/5 at	Chi	U		0-0	0	0	: 0	-		0	0		,	Inactive	,					rve/PU		:
9/15	Min	0	0	0-0	0	0	: 0	0	0-0	0	0	:	(	Inactive	:)		0 1 0-0 0 0			rve/PU		:
9/22	Den	2	2	0-0	0	0	: 0	0	0-0	0	0	0	0	0-0	0	0	(Injured Reserve)	. (	Rese	rve/PU	P)	:
9/26	Phi	7	1	0-0	0	0	: 0	0	0-0	0	0	. 0	0	0-0	0	0	(Injured Reserve)	: (	Rese	rve/PU	P)	:
10/6 at	Dal	5	0	0-0	0	0	: 2	1	0-0	1	1	: 0	0	0-0	0	0	(Injured Reserve)	. (	Rese	rve/PU	P)	:
10/14	Det	1	1	0-0	0	1	: 2	0	0-0	0	0	0	0	0-0	0	0	: (Injured Reserve)	: (	Rese	rve/PU	P)	:
10/20	Oak	6	2	0-0	0	0	: 2	0	0-0	0	0	: 2	0	0-0	0	0	(Injured Reserve)			rve/PU		:
10/27 at	KC	0	0	0-0	0	0	: 0	0	0-0	0	1	. 0	0	0-0	0	0	(Injured Reserve)			rve/PU		:
11/3 at	LAC	2	1	0-0	0	Ō	: 1	3	0-0	Ō	Ò	: 1	3	0-0	Ō	0	(Injured Reserve)			rve/PU		:
11/10	Car	0	'n	0-0	Ô	ñ	: 0	ñ	0-0	Õ	ñ	1	ñ	0-0	ñ	ñ	(Injured Reserve)	5	1	0-0	· /0	n:
11/24 at	SF	•	(lı	nactive)		Ü	: 2	2	0-0	0	ñ	: 'n	1	0-0	ñ	ñ	(Injured Reserve)	. 1	1	0-0	0	0 :
12/1 at	NYG			nactive)			: 5	1	0-0	Ô	1	1	'n	0-0	n	n	: (Injured Reserve)	'n	3	0-0	0	0 :
12/8	Was		0,,,	0-0	'n	0	: 2	'n	0-0	n	1	: ;	0	0-0	n	0	(Injured Reserve)	. 1	0	0-0	0	ñ:
12/0	Chi	U	U	0-0	U	U	: -	U	0-0	U	'	: '	U	0-0	U	U	(III)ureu Neserve)	'	U	0-0	U	٠:
							:										•	:				:
12/23 at	Min						:					:					•	:				:
12/29 at	Det						:										•					:
SEASON		23	7	0-0	0	1	: 13	7	0-0	1	4	: 6	4	0-0	0	0	4 3 0-0 0 1	7	5	0-0	0	0:
CAREER		23	7	0-0	0	1	: 22	11	0-0	1	5	6	4	0-0	0	0	6 4 1-12 0 2	74	26	0-0	0	2

# **DEFENSIVE FUMBLE STATISTICS**

## **FORCED FUMBLES (11)**

K.Clark - (1) vs. Minnesota, Sept. 15 (K.Cousins)
D.Savage - (1) vs. Minnesota, Sept. 15 (K.Cousins)
T.Williams - (1) vs. Minnesota, Sept. 15 (S.Diggs)
P.Smith - (1) vs. Denver, Sept. 22 (J.Flacco)
J.Alexander - (1) vs. Denver, Sept. 22 (N.Fant)
K.King - (1) at Dallas, Oct. 6 (T.Austin) B.Martinez - (1) vs. Oakland, Oct. 20 (D.Carr) T.Lancaster - (1) at Kansas City, Oct. 27 (L.McCoy) I.Campbell - (1) vs. Carolina, Nov. 10 (C.McCaffrey) Z.Smith - (1) vs. Washington, Dec. 8 (A.Peterson) D.Savage - (1) vs. Washington, Dec. 8 (C.Thompson)

FUMBLE RECOVERIES (6)
D.Lowry - (1) vs. Minnesota, Sept. 15 (K.Cousins)
Tr.Williams - (1) vs. Minnesota, Sept. 15 (S.Diggs)
R.Gary - (1) vs. Denver, Sept. 22 (J.Flacco)
J.Alexander - (1) vs. Denver, Sept. 22 (N.Fant)
T.Lancaster - (1) at Kansas City, Oct. 27 (L.McCoy)
M.Adams - (1) vs. Carolina, Nov. 10 (K.Allen)

## **QUARTERBACK SACKS (32-233)**

```
9/5
9/15
                                      (5-20)
                                                P.Smith 1.5-11, K.King 1-2, B.Martinez 1-6, Z.Smith 1-1, K.Clark 0.5-0
                    Chicago:
                                      (1-7)
(6-52)
                    Minnesota:
                                                K.Clark 1-7
9/22
                    Denver:
                                                P.Smith 3-23, Z.Smith 2-22, R.Gary 1-7
9/26
                    Philadelphia:
                                      (0-0)
                                                None
                                      (3-22)
(3-22)
10/6
                                                Z.Smith 2-19, P.Smith 1-3
                    Dallas:
            at
10/14
                    Detroit:
                                                P.Smith 1.5-12.5, Z.Smith 1-5, K.Fackrell 0.5-4.5
10/20
                    Oakland:
                                      (0-0)
10/27
                    Kansas City:
                                      (2-18)
                                                Z.Smith 2-18
            at
11/3
                    L.A. Chargers:
                                      (2-11)
                                                P.Smith 1-9, T.Lancaster 0.5-1, Z.Smith 0.5-1.
            at
                                      (3-26)
(3-26)
11/10
                                                P.Smith 2-18, T.Lancaster 1-8.
                    Carolina:
                                                Z.Smith 1.5-14.5, B.Martinez 1-7, P.Smith 0.5-4.5
11/24
            at
                    San Francisco:
12/1
                    N.Y. Giants:
                                      (0-0)
            at
                    Washington:
12/8
                                      (4-29)
                                                K.Clark 1.5-14.5, A.Amos 1-4, P.Smith 1-5, K.Fackrell 0.5-5.5
12/15
                    Chicago:
12/23
            at
                    Minnesota:
12/29
                    Detroit:
```

SEASON TOTALS: (32-233): P.Smith 11.5-86, Z.Smith 10-80.5, K.Clark 3-21.5, B.Martinez 2-13, T.Lancaster 1.5-9, A.Amos 1-4, K.Fackrell 1-10, R.Gary 1-7, K.King 1-2

# **QUARTERBACK HITS (130)**

```
at
                            Chicago:
                                                                 Z.Smith 6, P.Smith 5, R.Gary 1, D.Lowry 1, D.Savage 1
                                                                 K.Clark 5, K.Fackrell 3, P.Smith 3, Z.Smith 2, B.Goodson 1, D.Lowry 1
9/15
                            Minnesota:
                                                    (15)
9/22
9/26
                                                                 K.Fackrell 2, Z.Smith 2, K.Clark 1, R.Gary 1, D.Lowry 1, P.Śmith 1
P.Smith 3, D.Lowry 2, Z. Smith 1, Tr.Williams 1
Z.Smith 6, K.Clark 5. P.Smith 4, K.Fackrell 3, A.Amos 1, D.Lowry 1
                            Denver:
                            Philadelphia:
10/6
                                                    (20)
               at
                            Dallas:
                                                                 Z.Smith 3, K.Fackrell 1, P.Smith 1, Tr.Williams 1 P.Smith 1, Z.Smith 1
10/14
                            Detroit:
10/20
10/27
                            Oakland:
                                                                 Z.Smith 3, K.Fackrell 2, D.Lowry 2, P.Smith 2, K.Clark 1, R.Gary 1
                            Kansas City:
               at
                                                     (11)
                                                                 K.Clark 2, Z.Smith 2, K.Fackrell 1, D.Lowry 1
Z.Smith 8, K.Clark 4, K.Fackrell 2, P.Smith 2, M.Adams 1, T.Lancaster 1
                                                    (6)
(18)
11/3
               at
                            L.A. Chargers:
11/10
                            Carolina:
                                                                 K.Clark 1, K.Fackrell 1, Z.Smith 1
Z.Smith 6, K.Clark 2, K.Fackrell 2, P.Smith 2, R.Gary 1
P.Smith 3, Z.Smith 2, K.Clark 1, R.Gary 1
11/24
12/1
                            San Francisco:
               at
                                                    (3)
                            N.Y. Giants:
                                                    (13)
               at
12/8
                            Washington:
12/15
                            Chicago:
12/23
                            Minnesota:
               at
12/29
                            Detroit:
```

SEASON TOTALS: (130): Z.Smith 43, P.Smith 27, K.Clark 22, K.Fackrell 17, D.Lowry 9, R.Gary 5, Tr.Williams 2, M.Adams 1, A.Amos 1, B.Goodson 1, T.Lancaster 1, D.Savage 1

# **PASSES DEFENSED (71)**

```
9/5
                                                      J.Alexander 2, Tr.Williams 2, A.Amos 1, R.Greene 1, K.King 1, D.Savage 1, P.Smith 1
             at
                       Chicago:
9/15
                                                      J.Alexander 4, D.Savage 2, K.King 1, P.Smith 1
J.Alexander 2, D.Savage 1
                       Minnesota:
                                            (8)
9/22
9/26
                       Denver:
                                           (3)
(5)
(8)
(6)
(3)
                       Philadelphia:
                                                      K.King 4, B.Goodson 1
                                                      J.Alexander 3, K.King 2, Tr.Williams 2, C.Sullivan 1
J.Alexander 2, M.Adams 1, K.King 1, W.Redmond 1, Tr.Williams 1
10/6
             at
                       Dallas:
10/0
10/14
10/20
                       Detroit:
                                                      A.Amos 2, K.King 1
                       Oakland:
10/27
             at
                       Kansas City:
                                           (4)
(2)
(8)
(2)
                                                      M.Adams 1, J.Alexander, A.Amos 1, C.Sullivan 1
                                                      J.Alexander 1, K.King 1
K.King 3, M.Adams 1, J.Alexander 1, A.Amos 1, D.Savage 1, Tr.Williams 1.
11/3
                       L.A. Chargers:
             at
11/10
                       Carolina:
11/24
                       San Francisco:
                                                      J.Alexander 1, Tr.Williams 1
             at
12/1
                       N.Y. Giants:
                                                       K.King 2, Tr.Williams 2, J.Alexander 1, A.Amos 1, D.Savage 1, C.Sullivan 1
12/8
                       Washington:
                                                      A.Amos 2, J.Alexander 1, B.Martinez 1, C.Sullivan 1
12/15
                       Chicago:
                       Minnesota:
12/23
             at
12/29
                       Detroit:
```

SEASON TOTALS: (71): J.Alexander 19, K.King 16, Tr.Williams 9, A.Amos 8, D.Savage 6, C.Sullivan 4, M.Adams 3, P.Smith 2, B.Goodson 1, R.Greene 1, B.Martinez 1, W.Redmond 1

# **INDIVIDUAL STATISTICS, SPECIAL TEAMS**

<b>PUNTIN</b>	NG J	l.Scott						
	No	<u>Yds</u>	Avg	TB	<u>In20</u>	Lg	Bk	Net
9/5 at 0	Chi 9	9 428	47.6	0	5	63	0	43.6
9/15 N	√lin 8	381	47.6	1	1	59	0	42.0
9/22	Den 4	1 212	53.0	1	3	66	0	47.3
9/26 F	Phi 2	2 83	41.5	0	1	52	0	41.5
10/6 at [	Dal 6	3 297	49.5	0	2	58	0	46.5
10/14	Det 3	3 155	51.7	0	1	53	0	51.7
10/20	Dak 3	3 166	55.3	0	1	57	0	39.7
10/27 at k	(C 3	3 106	35.3	0	1	43	0	29.3
11/3 at L	LAC 5	188	37.6	0	2	52	0	37.4
11/10	Car 4	141	35.3	0	2	41	0	35.3
11/24 at 5	SF 6	223	37.2	0	0	41	0	34.8
12/1 a N	NYG 3	3 140	46.7	0	2	47	0	42.7
12/8 V	Nas 4	161	40.3	1	2	44	0	33.8
12/15	Chi							
12/23 at N	Min							
12/29 at [	Det							
SEASON	60	0 2681	44.7	3	23	66	0	40.7
CAREER	13	1 5857	44.7	12	42	67	1	39.6

<u>KICKI</u>	<u>NG</u>	M.	Crosby					
			_			Kick		
					No.		TB	
		FG	PAT	<u>Pts</u>	Ret	<u>TB</u>	Pct	<u>OB</u>
9/5 at	Chi	1/1	1/1	4	0	3	100.0	0
9/15	Min	0/0	3/3	3	0	4	100.0	0
9/22	Den	2/3	3/3	9	1	5	83.3	0
9/26	Phi	2/2	3/3	9	2	3	50.0	1
10/6 at	Dal	2/2	4/4	10	3	4	57.1	0
10/14	Det	3/3	2/2	11	2	3	60.0	0
10/20	0ak	0/0	6/6	6	2	5	71.4	0
10/27 at	KC	1/1	4/4	7	4	2	33.3	0
11/3 at	LAC	1/1	0/0	3	2	1	33.3	0
11/10	Car	1/1	3/3	6	4	1	20.0	0
11/24 at	SF	0/0	0/0	0	0	2	100.0	0
12/1 at	NYG	1/1	4/4	7	6	0	0.0	0
12/8	Was	2/2	2/2	8	1	4	80.0	0
12/15	Chi							
12/23 at	Min							
12/29 at	Det							
SEASON		16/17	35/35	83	27	37	56.9	1_
CAREER	3	23/399	583/594	1,552	678	386	35.8	17

ADDITIONAL KICKOFFS:

KIC	KO	FF	D.SI	nephe	erd			T.Smith				
RE1	ΓUF	<u>INS</u>	No	<u>Yds</u>	Avg	Lg	<u>TD</u>	No	<u>Yds</u>	Avg	Lg	<u>TD</u>
9/5	at	Chi		(lı	nactive)				(N	lot with	Team)	
9/15		Min		(lı	nactive)			:	(1)	lot with 7	Team)	
9/22		Den	0	0			0	0	0			0
9/26		Phi	0	0			0	2	45	22.5	25	0
10/6	at	Dal	0	0			0	1	23	23.0	23	0
10/14		Det	5	87	17.4	21	0		(1)	lot with	Team)	
10/20		Oak	4	60	15.0	20	0		(P	ractice S	Squad)	
10/27	at	KC	0	0			0		(P	ractice S	Squad)	
11/3	at	LAC		(F	ractice	Squad)		5	123	24.6	36	0
11/10		Car		(P	ractice	Squad)		0	0			0
11/24	at	SF		(P	ractice :	Squad)		2	40	20.0	21	0
12/1	at	NYG		(F	ractice	Squad)		3	72	24.0	33	0
12/8		Was		(P	ractice	Squad)			(1)	lot with	Team)	
12/15		Chi										
12/23	at	Min										
12/29	at	Det						:				
SEAS	SON		9	147	16.3	21	0	13	303	23.3	36	0
CAR	EER		9	147	16.3	21	0	46	1189	25.8	97	0

ADDITIONAL KICKOFF RETURNS: C.Sullivan 3-48, J.Williams 1-9

<b>PUN</b>	IT		D.S	hephe	rd				T.Ervi	in				
RĚT	<b>UR</b>	NS <sub></sub>	No	Yds		FC	Lg	TD	No	Yds	Avg	FC	Lg	TD
9/5	at	Chi		(1	nactive	)	-		:	(	(Not wit	h Tean	n) _	
9/15		Min		(1	nactive	)			:	(	Not wit	h Tean	n)	
9/22		Den	0	0		1		0	:	(	Not wit	h Tean	n)	
9/26		Phi	1	0	0.0	3	0	0	:		Not wit			
10/6	at	Dal	0	0		1		0	:	Ì	Not wit	h Tean	n)	
10/14		Det	1	-9	-9.0	2	0	0	:		Not wit			
10/20		Oak	0	Ö		2		Ō	:		Not wit			
10/27	at	KC	0	0		2		0	:		Not wit			
1/3	at	LAC		(F	ractice	Squad)			:		Not wit			
1/10		Car				Squad)			:		Not wit			
11/24	at	SF				Squad)			:		Not wit			
2/1	at	NYG				Squad)			:		Not wit			
12/8		Was				Squad)			: 4		12.8	2	18	0
2/15		Chi		,		- 4 ,			:					
12/23	at	Min							:					
12/29	at	Det							:					
SEAS			2	-9	-4.5	11	0	0	: 4	51	12.8	2	18	0
CARE	ER		2	-9	-4.5	11	0	0	65	556	8.6	36	57	0

ADDITIONAL PUNT RETURNS: T.Smith 4-0, T.Davis 3-1

# **ONSIDE KICK RECOVERIES**

OWN KICKS (0)

**OPPONENT KICKS (0)** 

# **SPECIAL TEAMS FUMBLE STATISTICS**

FORCED FUMBLES (0)

**FUMBLE RECOVERIES (0)** 

# **BLOCKED KICKS**

PACKERS (1)

**BLOCKED PUNTS** 

**BLOCKED FIELD GOALS** 

**BLOCKED PATs** 

T.Brown - (1) vs. Minnesota, Sept. 15 (D.Bailey)

**OPPONENTS (0)** 

# **DRIVE STATISTICS**

# PACKERS SCORING DRIVES (game-by-game)

D-4-	^	DI	Vende	Time		O	O In Di O	
	<u>Opponent</u>		<u>Yards</u>		Result	<u>Qtr</u>		arterback
9/5	at Chicago	4	74	1:35	TD	2	A.Rodgers 8 pass to J.Graham	A.Rodgers
9/5	at Chicago	10	73	6:33	<u>FG</u>	4	M.Crosby 39 field goal	A.Rodgers
9/15	Minnesota	4	75	2:10	TD	1	A.Rodgers 15 pass to J.Williams	A.Rodgers
9/15	Minnesota	11	63	5:58	TD	1	A.Rodgers 12 pass to G.Allison	A.Rodgers
9/15	Minnesota	4	33	2:00	TD	2	A.Jones 2 run	A.Rodgers
9/22	Denver	5	75	2:44	TD	1	A.Rodgers 40 pass to M.Valdes-Scantling	
9/22	Denver	7	51	2:59	FG	2	M.Crosby 42 field goal	A.Rodgers
9/22	Denver	2	5	0:21	TD	2	A.Jones 7 run	A.Rodgers
9/22	Denver	4	37	1:35	TD	3	A.Jones 1 run	A.Rodgers
9/22	Denver	7	51	2:59	FG	4	M.Crosby 41 field goal	A.Rodgers
9/26	Philadelphia	5	89	2:18	TD	1	A.Jones 3 run	A.Rodgers
9/26	Philadelphia	15	78	8:01	FG	2	M.Crosby 30 field goal	A.Rodgers
9/26	Philadelphia	7	63	3:24	FG	2	M.Crosby 31 field goal	A.Rodgers
9/26	Philadelphia	7	70	0:50	TD	2	A.Rodgers 19 pass to G.Allison	A.Rodgers
9/26	Philadelphia	8	72	3:34	TD	3	A.Rodgers 14 pass to J.Graham	A.Rodgers
10/6	at Dallas	5	47	1:29	TD	1	AJones 18 run	A.Rodgers
10/6	at Dallas	9	89	5:20	TD	1	A.Jones 3 run	A.Rodgers
10/6	at Dallas	12	79	6:03	FG	2	M.Crosby 20 field goal	A.Rodgers
10/6	at Dallas	7	58	3:53	TD	3	A.Jones 5 run	A.Rodgers
10/6	at Dallas	4	79	2:24	TD	3	A.Jones 1 run	A.Rodgers
10/6	at Dallas	4	9	2:14	FG	4	M.Crosby 38 field goal	A.Rodgers
10/14	Detroit	14	60	5:57	TD	2	A.Rodgers 5 pass to J.Williams	A.Rodgers
10/14	Detroit	13	75	4:27	FG	2	M.Crosby 37 field goal	A.Rodgers
10/14	Detroit	5	48	2:25	FG	3	M.Crosby 48 field goal	A.Rodgers
10/14	Detroit	7	79	3:14	TD	4	A.Rodgers 35 pass to A.Lazard	A.Rodgers
10/14	Detroit	14	77	6:46	TD	4	M.Crosby 23 field goal	A.Rodgers
10/20	Oakland	6	75	2:39	TD	1	A.Rodgers 21 pass to A.Jones	A.Rodgers
10/20	Oakland	11	82	8:06	TD	2	A.Rodgers 2 pass to J.Williams	A.Rodgers
10/20	Oakland	8	80	1:37	TD	2	A.Rodgers 37 pass to J.Kumerow	A.Rodgers
10/20	Oakland	5	78	2:56	TD	3	A.Rodgers 3 run	A.Rodgers
10/20	Oakland	8	85	4:35	TD	3	A.Rodgers 3 pass to J.Graham	A.Rodgers
10/20	Oakland	3	80	1:41	TD	4	A.Rodgers 74 pass to M.Valdes-Scantling	
10/27	at Kansas City	10	74	6:17	TD	1	A.Rodgers 4 pass to M.Valdes-Scanting  A.Rodgers 4 pass to A.Jones	A.Rodgers
10/27		4	60	2:02	TD	1		
10/27	at Kansas City		72	8:33	FG	3	J.Williams 1 run	A.Rodgers
	at Kansas City	15					M.Crosby 35 field goal	A.Rodgers
10/27	at Kansas City	5	27	2:22	TD	4	A.Rodgers 3 pass to J.Williams	A.Rodgers
10/27	at Kansas City	2	75	0:59	TD	4	A.Rodgers 67 pass to A.Jones	A.Rodgers
11/3	at L.A. Chargers	8	24	3:10	FG	3	M.Crosby 54 field goal	A.Rodgers
11/3	at L.A. Chargers	9	75	5:14	<u>TD</u>	4	A.Rodgers 10 pass to J.Williams	A.Rodgers
11/10	Carolina	7	75	3:43	TD	1	A.Jones 5 run	A.Rodgers
11/10	Carolina	6	52	3:20	TD	2	A.Jones 1 run	A.Rodgers
11/10	Carolina	5	75	3:10	TD	3	A.Jones 13 run	A.Rodgers
11/10	Carolina	11	51	5:49	FG	3	M.Crosby 47 field goal	A.Rodgers
11/24	at San Francisco	13	65	3:47	TD	3	A.Rodgers 2 pass to D.Adams	A.Rodgers
12/1	at N.Y. Giants	7	72	3:54	TD	1	A.Rodgers 8 pass to D.Adams	A.Rodgers
12/1	at N.Y. Giants	5	66	2:01	TD	1	A.Rodgers 37 pass to A.Lazard	A.Rodgers
12/1	at N.Y. Giants	7	24	2:36	FG	2	M.Crosby 47 field goal	A.Rodgers
12/1	at N.Y. Giants	14	75	7:15	TD	4	A.Rodgers 17 pass to D.Adams	A.Rodgers
12/1	at N.Y. Giants	8	38	3:55	TD	4	A.Rodgers 1 pass to M.Lewis	A.Rodgers
12/8	Washington	7	50	3:44	TD	1	A.Jones 4 run	A.Rodgers
12/8	Washington	5	57	3:06	TD	1	A.Rodgers 12 pass to R.Tonyan	A.Rodgers
12/8	Washington	10	60	4:52	FG	3	M.Crosby 32 field goal	A.Rodgers
12/8	Washington	14	74	7:24	FG	4	M.Crosby 33 field goal	A.Rodgers
	-						• •	•

# Scoring-Drive Length, Regular Season Packers Opponent

	i ac	RCIO	Obb	OHEHL
Length	TD	FG	TD	FG
(minus)	0	0	0	0
0—9	1	1	1	2
10—19	0	0	1	1
20-29	1	2	1	1
30-39	3	0	1	2
40-49	1	1	2	3
50-59	4	3	1	5
60-69	5	2	4	5
70—79	16	7	15	2
80-89	6	0	3	1
90-99	0	0	1	0
SEVSON	27	16	30	22

### Possessions at a glance

		Avg.	*3-Plays	Snaps/
Reg. Season	No.	<u>Snaps</u>	& Out	TD
Packers	139	5.8	33	21.6
Opponent	140	5.8	24	26.9
*—less if turnove	er, no fir	st downs or so	ore	

# **Game-Opening Drives**

			Pa	acker	s	Op	Opponent					
Gam	e		<u>Pts</u>	FD	<u>Yds</u>	Pts	FD	Yds				
9/5	at	Chi	0	0	-10	0	2	12				
9/15		Min	7	3	75	0	3	46				
9/22		Den	7	3	75	0	0	-4				
9/26		Phi	7	3	89	0	1	23				
10/6	at	Dal	0	0	1	0	2	37				
10/14		Det	0	0	6	3	1	69				
10/20		Oak	7	3	75	3	2	56				
10/27	at	KC	7	4	74	0	0	9				
11/3	at	LAC	0	0	-7	3	6	84				
11/10		Car	0	0	7	0	1	23				
11/24	at	SF	0	1	-13	7	1	2				
12/1	at	NYG	7	3	72	0	0	6				
12/8		Was	7	3	50	0	0	-10				
12/15		Chi										
12/23	at	Min										
12/29	at	Det										
SEAS	ON		49	23	494	16	19	353				

## **Second-Half Opening Drives**

			P	acke	rs		Op	pone	ent			
Gam	e		Pts Pts	FD	<u>Yds</u>		Pts Pts	FD	<u>Yds</u>			
9/5	at	Chi	0	1	19		0	0	2			
9/15		Min	0	1	17		0	0	9			
9/22		Den	7	2	37		0	0	12			
9/26		Phi	0	1	20		7	4	76			
10/6	at	Dal	7	4	58		0	0	6			
10/14		Det	3	2	48		0	0	-8			
10/20		Oak	7	3	78		7	5	75			
10/27	at	KC	3	6	72		0	2	16			
11/3	at	LAC	0	0	2		3	2	52			
11/10		Car	7	4	75		0	5	81			
11/24	at	SF	8	6	65		0	0	-13			
12/1	at	NYG	0	1	17		3	2	52			
12/8		Was	3	3	60		0	0	-9			
12/15		Chi										
12/23	at	Min										
12/29	at	Det										
SEAS	ON		45	34	568		20	20	351			

# **DRIVE STATISTICS**

# YARDS-GAINED ANALYSIS, REGULAR SEASON

	1st	Down.		2nd Down		3rd Down		4th Down		Season		By Quarter				By Half						
	<u>Att</u>	<u>Yds</u>	Avg	Att	<u>Yds</u>	Avg	<u>Att</u>	<u>Yds</u>	Avg	Att	Yds	Avg	<u>Att</u>	<u>Yds</u>	Avg	<u>1st</u>	2nd	3rd	<u>4th</u>	<u>1st</u>	2nd	OT
Packers	356	1854	5.2	282	1663	5.9	154	864	5.6	9	40	4.4	801	4421	5.5	1182	1104	1031	1104	2286	2135	
Opponents	371	2390	6.4	273	1664	6.1	150	716	4.8	12	13	1.1	806	4783	5.9	1082	1335	1216	1150	2417	2366	

# **DRIVE ENGINEERING, REGULAR SEASON**

	Drives	Drives e	Drives ended by										
<u>QB</u>	Started	<u>TD</u>	FG	MFG	<u>PUNT</u>	BLK	DOWN	TO	SAF	CLK	<u>Yielded</u>		
A.Rodgers	135	37	16	1	59	0	5	8	0	9	309		
T.Boyle	4	0	0	0	1	0	0	0	0	3	0		
Packers	139	37	16	1	60	0	5	8	0	12	309		
Opponents	140	30	22	5	48	0	5	20	0	10	270		

# **RED-ZONE EFFICIENCY**

	-	Season Opponent
Times Penetrated Opponent 20	44	42
Total Scores	38	33
Touchdowns	30	21
Field Goals-Attempts	8-8	12-13
Touchdown Percentage	682	.500
Scoring Percentage	864	.786
Turnovers	2	5
Downs	1	2
Missed Field Goals	0	1
Time Ran Out	3	1
Ended Not Trying To Score	2	0
Scores From Outside The 20	15	19
Touchdowns	7	9
Field Goals	8	10

# **AVERAGE FIELD POSITION**

	Regular	Season
	<b>Packers</b>	Opponent
Drives Started	139	140
Average Field Position	. GB28	OPP28
Drives Started in Plus Territory	13	11
Scores	7	9
Touchdowns	6	6
Field Goals	1	3
Missed Field Goals	0	1
Blocked Field Goals	0	0
Punts	0	1
Turnovers	0	0
Turnover on Downs	1	0
Ran Out Clock	1	0
Did Not Attempt to Score	3	0
Drives Started Inside Own 20	30	32

# **GOAL-TO-GO SITUATIONS. REGULAR SEASON**

	Summary							GTG Plays			
	Total	TD	Pct	FG	MFG	TO	CLK	DOWN	Plays	<u>TD</u>	<u>Pct</u>
Packers	28	21	.750	3	0	1	2	1	62	22	.355
Opponents	24	14	583	6	0	2	1	1	56	14	250

## **2019 SUPERLATIVES**

# **LONGEST REGULAR-SEASON RETURNS**

<u>Yards</u>	Opp, Date	Player
37	at Dal, Oct. 6	J.Alexander
36	at LAC, Nov. 3	T.Smith
33	at NYG, Dec. 1	T.Smith
28	at NYG, Dec. 1	D.Savage
27	at LAC, Nov. 3	T.Smith
25	vs. Phi, Sept. 26	T.Smith
24	at LAC, Nov. 3	T.Smith
23	at Dal, Oct. 6	T.Smith
21	vs. Det, Oct. 14	D.Shepherd
21	at SF, Nov. 24	T.Smith
20	vs. Phi, Sept. 26	T.Smith
20	at LAC, Nov. 3	T.Smith
20	at NYG, Dec. 1	T.Smith
	37 36 33 28 27 25 24 23 21 21 20 20	37 at Dal, Oct. 6 36 at LAC, Nov. 3 33 at NYG, Dec. 1 28 at NYG, Dec. 1 27 at LAC, Nov. 3 25 vs. Phi, Sept. 26 24 at LAC, Nov. 3 23 at Dal, Oct. 6 21 vs. Det, Oct. 14 21 at SF, Nov. 24 20 vs. Phi, Sept. 26 20 at LAC, Nov. 3

No. of returns 20-plus yards in length: 13 No. of returns 40-plus yards in length: 0

#### Opponent

Type Kickoff	<b>Yards</b>	Opp, Date	<u>Player</u>
Kickoff	67	vs. Phi, Sept. 26	M.Sanders
Kickoff	60	vs. Den, Sept. 22	D.Spencer
Interception	55	vs. Det, Oct. 14	J.Coleman
Kickoff <sup>*</sup>	36	vs. Car, Nov. 10	D.White
Kickoff	34	vs. Oak, Oct. 20	T.Davis
Punt	32	vs. Oak, Oct. 20	T.Davis
Kickoff	28	at Dal, Oct. 6	T.Pollard
Kickoff	28	vs. Det, Oct. 14	J.Agnew
Kickoff	27	vs. Det, Oct. 14	J.Agnew
Kickoff	27	at KC, Oct. 27	D.Thompson
Kickoff	26	at KC, Oct. 27	M.Hardman
Kickoff	23	at Dal, Oct. 6	T.Pollard
Kickoff	23	at NYG, Dec. 1	C.Latimer
Interception	22	vs. Phi, Sept. 26	N.Bradham

No. of returns 20-plus yards in length: 18 No. of returns 40-plus yards in length: 3

# **LONGEST REGULAR-SEASON PLAYS FROM SCRIMMAGE**

Packe Yards		Dlav	Oppor Yards		Play
74t	ve Oak	Play A.Rodgers to M.Valdes-Scantling	75t	<u>Opp.</u> vs. Min	D.Cook run
67t	at KC	A.Rodgers to A.Jones	66	vs. Det	M.Stafford to K.Golladay
59		A.Rodgers to M.Valdes-Scantling	61	vs. Min	K.Cousins to C.Beebe
58		A.Rodgers to D.Adams	61t	at SF	J.Garoppolo to G.Kittle
50		A.Rodgers to A.Jones	58	vs. Det	M.Stafford to M.Hall
48		A.Rodgers to J.Graham	56	at LAC	P.Rivers to M.Williams
	vs. Gal	A.Rodgers to M.Valdes-Scantling	50 53t		
47				at Dal	D.Prescott to A.Cooper
46		A.Rodgers to M.Valdes-Scantling	52	vs. Den	J.Flacco to C.Sutton
45		J.Williams run	48	vs. Oak	D.Carr to D.Waller
43	at NYG	A.Rodgers to A.Lazard	46	at Dal	D.Prescott to A.Cooper
42	vs. Was	A.Jones run	46	at LAC	P.Rivers to M.Williams
40t	vs. Den	A.Rodgers to M.Valdes-Scantling	45t	vs. Min	K.Cousins to S.Diaas
40		A.Rodgers to D.Adams			

	J.Williams
	A.Lazard
at Dal	A.Jones
at Dal	A.Jones
vs. Car	J.Williams
vs. Was	A.Jones
vs. Min	A.Jones
at Dal	A.Jones
at Dal	A.Jones
at KC	A.Rodgers
vs Car	J.Williams
al IVIU	A.Rodgers
	vs. Was vs. Car vs. Was at SF at Dal at Dal vs. Car vs. Was vs. Min at Dal at Dal

No. plays 20-plus yards: 50 No. plays 40-plus yards: 13

#### Long run: 75t 42 vs. Min D.Cook vs. Oak J.Jacobs 30 27 25 23 18 16 vs. Phi M.Sanders vs. Oak J.Jacobs J.Wilson at SF vs. Was D.Guice vs. Car C.McCaffrey at LAC A.Ekeler at LAC M.Gordon 16 15 at NYG at SF S.Barkley R.Mostert at SF R.Mostert vs. Min A.Mattison at Dal D.Prescott 14 14

No. plays 20-plus yards: 52 No. plays 40-plus yards: 19

vs. Was A.Peterson

# **MISCELLANEOUS**

# **WEEKLY INACTIVES**

9/5	at	Chicago:	O.Burks, K.Hollman, K.Keke, A.Light, C.Madison, D.Shepherd, D.Williams
9/15		Minnesota:	O.Burks, K.Hollman, K.Keke, C.Madison, L.Patrick, D.Shepherd, D.Williams
9/22		Denver:	M.Adams, O.Burks, K.Hollman, J.Kumerow, C.Madison, A.Pankey, D.Williams
9/26		Philadelphia:	M.Adams, O.Burks, K.Hollman, J.Kumerow, C.Madison, A.Pankey, D.Williams
10/6	at	Dallas:	D.Adams, T.Brown, C.Madison, A.Pankey, D.Williams, J.Williams, Ti.Williams
10/14		Detroit:	D.Adams, T.Brown, C.Madison, A.Pankey, D.Savage, R.Tonyan, D.Williams
10/20		Oakland:	D.Adams, R.Grant, C.Madison, A.Pankey, D.Savage, R.Tonyan, Ti.Williams
10/27	at	Kansas City:	D.Adams, R.Grant, K.Hollman, C.Madison, A.Pankey, R.Tonyan, Ti.Williams
11/3	at	L.A. Chargers:	R.Grant, K.Hollman, J.Jackson, C.Madison, A.Pankey, R.Tonyan, Ti.Williams
11/10		Carolina:	R.Grant, K.Hollman, J.Jackson, C.Madison, A.Pankey, R.Tonyan, D.Williams
11/24	at	San Francisco:	R.Grant, K.Hollman, A.Pankey, W.Redmond, J.Sternberger, D.Williams
12/1	at	N.Y. Giants:	T.Brown, R.Grant, K.Hollman, Y.Nijman, A.Pankey, W.Redmond, D.Williams
12/8		Washington:	T.Brown, R.Grant, K.Hollman, K.King, Y.Nijman, A.Pankey, D.Williams
12/15		Chicago:	
12/23	at	Minnesota:	
12/29	at	Detroit:	

SEASON TOTALS: A.Pankey (11), K.Hollman (10), C.Madison (10), D.Williams (10), R.Grant (7), R.Tonyan (5), D.Adams (4), T.Brown (4), O.Burks (4), Ti.Williams (4), M.Adams (2), J.Jackson (2), K.Keke (2), J.Kumerow (2), Y.Nijman (2), W.Redmond (2), D.Savage (2), D.Shepherd (2), K.King (1), A.Light (1), L.Patrick (1), J.Sternberger (1), J.Williams (1).

#### <u>Det.....</u> 12/29 at 3:46:27 SEASON . . . . . 7:32:15 SEASON AVG......34:47

TIME SPENT IN THE LEAD

Opponent.....In Lead Trailing

Chi..... 43:08

Min.....57:50

Den.....52:23

Phi..... 22:46

Det..... 0:00

0ak......46:36

KC..... 30:27

LAC..... 0:00

Car..... 39:20

SF..... 0:00

NYG.....51:42

Was.....54:06

Chi.....

Min....

Packers Packers

28:42

0:00

47:19

10:45

14:25

51:56

9:18

58:02

0:00

0:00

# **NON-OFFENSIVE SCORES**

REGULAR SEASON Packers (0): Opponent (0):

# TWO-POINT CONVERSIONS

REGULAR SEASON

9/5

9/22

9/26

10/6

10/14

10/20

10/27

11/3

11/10 11/24 at

12/1

12/8

12/15

12/23 at

at

at 9/15

Packers (2-2): A.Rodgers run at LAC (Nov. 3), A.Rodgers-D.Adams pass at SF (Nov. 24)

Opponent (0-3):

### PENALTIES AND REPLAY CHALLENGES

### **PENALTY STATISTICS**

Regula	r Season
<u>Packers</u>	<b>Opponent</b>
Times Penalized after Offensive Gain	12
Gains Wiped Out, Offensive Penalties 128	184
Touchdowns Cost	3
Field Goals Cost	1
First Downs Lost8	2
Intentional-Grounding Penalties 0	0
Defensive Pass Interference, Times Flagged	8
Yards Given Up20	158
Defensive 3rd-4th-Down Flags (kept drive alive) . 7	11
Kick/Punt Return Penalties 6	6
Return Yards Wiped Out	81

Touchdowns nullified — GREEN BAY (2): A.Jones 11-yard run vs. KC (Oct. 27), A.Jones 4-yard run vs. NYG (Dec. 1)

OPPONENTS (2): K.Cousins 3-yard pass to S.Diggs vs. Min (Sept.15), R.Freeman 18-yard run vs. Den (Sept. 22)

### **2019 REGULAR-SEASON REPLAY CHALLENGES**

PACKERS (4/8)

Date, Opp.	Initial Ruling	Ruling
9/5, at Chi.	M.Trubisky pass complete (no offensive pass interference)	Upheld
9/5, at Chi.	M.Trubisky pass complete to T.Gabriel	Reversed
9/15, vs. Min.	K.Cousins pass complete to A.Thielen	Upheld
9/22, vs. Den.	J.Flacco pass incomplete (no D.Savage interception)	Reversed
9/26, vs. Phi.	A.Rodgers pass incomplete (no defense pass interference)	Upheld
10/14, vs. Det.	M.Stafford pass complete to K.Johnson	Reversed
10/27, vs. KC	M.Moore pass complete to S.Watkins (first down)	Reversed
12/1, at NYG	D.Jones pass complete to D.Slayton (first down)	Upheld

### **OPPONENTS (1/5)**

Date, Opp.	Initial Ruling	Ruling
9/22, vs. Den.	A.Rodgers pass complete to D.Adams	Upheld
9/26, vs. Phi.	C.Wentz pass incomplete (no defensive pass interference)	Upheld
10/6, at Dal.	D.Prescott pass incomplete to A.Cooper	Reversed
10/20, vs. Oak.	T.Davis pass interference	Upheld
10/27, vs. KC	A.Rodgers pass complete to J.Kumerow	Upheld

### **REPLAY ASSISTANT (6/10)**

### Last two minutes of the half, overtime, turnovers and scoring plays

Date, Opp.	Initial Ruling	Ruling
9/15, vs. Min.	No offensive pass interference on S.Diggs	Reversed
9/26, vs. Phi.	Z.Ertz offensive pass interference	Reversed
9/26, vs. Phi.	C.Wentz fumble	Reversed
10/6, at Dal.	A.Rodgers fumble	Reversed
10/20, vs. 0ak.	D.Carr 2-yd. rush (no fumble)	Reversed
10/20, vs. 0ak.	G.Allison touchdown	Reversed
10/27, at KC	A.Jones touchdown	Reversed
11/10, vs. Car	J.Graham touchdown	Reversed
11/10, vs. Car.	C.McCaffrey down at 1-yard line	Upheld
12/8, vs. Was.	S.Sims fumble	Reversed
12/8, vs. Was.	G.Allison fumble	Reversed

### **2019 REGULAR-SEASON PENALTIES ACCEPTED (85)**

OFFENSE (54)

False Start (19) — A.Rodgers vs. Chi (Sept. 5), T.Davis vs. Chi (Sept. 5), C.Linsley vs. Min (Sept. 15), D.Adams vs. Min (Sept. 15), E.Jenkins vs. Den (Sept. 22), D.Bakhtiari vs. Den (Sept. 22), B.Bulaga vs. Phi (Sept. 26), D.Bakhtiari vs. Phi (Sept. 26), D.Bakhtiari at Dal (Oct. 6), E.Jenkins vs. Det (Oct. 14), B.Turner vs. Oak (Oct. 20), B.Bulaga at LAC (Nov. 3), E.Jenkins at LAC (Nov. 3), D.Bakhtiari at LAC (Nov. 3), J.Graham vs. Car (Nov. 10), J.Williams vs. Car (Nov. 10), D.Bakhtiari at NYG (Dec. 1), M.Lewis vs. Was (Dec. 8), A.Lazard vs. Was (Dec. 8)

Holding (17) — D.Bakhtiari vs. Chi (Sept. 5), D.Bakhtiari vs. Chi (Sept. 5), C.Linsley vs. Den (Sept. 22), J.Graham vs. Den (Sept. 22), D.Bakhtiari at Dal (Oct. 6), E.Jenkins at Dal (Oct. 4), E.Jenkins vs. Det (Oct. 14), G.Allison vs. Det (Oct. 14), D.Bakhtiari at KC (Oct. 27), B.Bulaga vs. Car (Nov. 10), D.Bakhtiari at SF (Nov. 24), E.Jenkins at NYG (Dec. 1), R.Tonyan at NYG (Dec. 1), R.Tonyan at NYG (Dec. 1)

Delay of Game (9) — Team vs. Chi (Sept. 5), Team vs. Min (Sept. 15), Team vs. Den (Sept. 22), Team at Dal (Oct. 6), Team at KC (Oct. 27), Team at LAC (Nov. 3), Team vs. Car (Nov. 10), Team vs. Car (Nov. 10)

Pass Interference (4) — J.Graham vs. Min (Sept. 15), M.Valdes-Scantling vs. Phi (Sept. 26), J.Kumerow vs. Oak (Oct. 20), A.Lazard vs. Car (Nov. 10)

**Illegal Block (2)** — A.Lazard at LAC (Nov. 3), G.Allison at SF (Nov. 24)

Too Many Men on the Field (1) — Team vs. Min (Sept. 15)

Illegal Use of the Hands (1) — D.Bakhtiari vs. Car (Nov. 10)

Unsportsmanlike Conduct (1) — D.Adams at SF (Nov. 24)

**DEFENSE (23)** 

Offsides (4) — K.Clark vs. Det (Oct. 14), T.Brown at LAC (Nov. 3), P.Smith vs. Car (Nov. 10), P.Smith at NYG (Dec. 1)

Illegal Use of the Hands (3) — Z.Smith at Dal (Oct. 6), Tr.Williams at KC (Oct. 27), K.King at SF (Nov. 24)

Neutral-Zone Infraction (3) — Z.Smith vs. Car (Nov. 10), Z.Smith at NYG (Dec. 1), K.Fackrell vs. Was (Dec. 8)

Unnecessary Roughness (3) — Tr.Williams vs. Chi (Sept. 5), Z.Smith at Dal (Oct. 6), B.Martinez at NYG (Dec. 1)

**Holding (2)** — K.Clark vs. Chi (Sept. 5), K.Clark vs. Min (Sept. 15)

Pass Interference (2) — Tr.Williams vs. Chi (Sept. 5), Tr.Williams vs. Was (Dec. 8)

Roughing the Passer (2) — K.Clark vs. Phi (Sept. 26), R.Gary at Dal (Oct. 6)

Illegal Substitution (1) — Team vs. Was (Dec. 8)

Face Mask (1) — D.Lowry vs. Phi (Sept. 26)

Too Many Men on the Field (1) — Team vs. Oak (Oct. 20)

Unsportsmanlike Conduct (1) — K.Clark at Dal (Oct. 6)

**SPECIAL TEAMS (8)** 

Holding (2) — J.Jackson vs. Det (Oct. 14), Z.Smith vs. Car (Nov. 10)

Player Out of Bounds (1) — T.Brown vs. Chi (Sept. 5)

**Illegal Blindside Block (1)** — T.Brown vs. Chi (Sept. 5)

Fair-Catch Interference (1) — T.Brown vs. Den (Sept. 22)

Illegal Formation (1) — J.Jackson vs. Den (Sept. 22)

Illegal Double-Team Block (1) — J.Williams at LAC (Nov. 3)

Offsides on Free Kick (1) — T.Brown at LAC (Nov. 3)

### WEEKLY INDIVIDUAL STATISTICAL LEADERS

### **REGULAR-SEASON PACKERS WEEKLY LEADERS**

									Rush				Receiving				
			Scoring		Passing		Carries		<b>Yards</b>		Reception	ns :	<u>Yards</u>	Tackles	(Solo)	Sacks	
9/8	at	Chicago:	J.Graham	6	: A.Rodgers	203	: A.Jones	13	: A.Jones	39	2 tied	4:	M.Valdes-Scantling 52	: B.Martinez	13 (6)	: P.Smith	1.5
9/15		Minnesota:	3 tied	6	: A.Rodgers	209	A.Jones	23	: A.Jones	116	D.Adams	7:	D.Adams 106	<ul> <li>B.Martinez</li> </ul>	17 (14)	K.Clark	1
9/22		Denver:	A.Jones	12	: A.Rodgers	235	J.Williams	12	J.Williams	59	M.Valdes-Scantling	6:	M.Valdes-Scantling 99	: B.Martinez	12 (8)	: P.Smith	3
9/26		Philadelphia:			: A.Rodgers				: A.Rodgers	46	D.Adams	10:		B.Martinez	17 (13)	None	
10/6	at	Dallas:	A.Jones	24	: A.Rodgers	238	A.Jones	19	: A.Jones	107	A.Jones	7:	A.Jones 75	B.Martinez	11 (8)	. Z.Smith	2
10/14		Detroit:	M.Crosby	11	: A.Rodgers	283	: J.Williams	14	: J.Williams	104	3 tied	4:	A.Lazard 65	: 2 tied	7 (3)	: P.Smith	1.5
10/20		Oakland:			: A.Rodgers				: A.Jones	50	4 tied		M.Valdes-Scantling 133		20 (10)	None	
10/27	at	Kansas City:	2 tied	12	: A.Rodgers	305	: A.Jones	13	: A.Jones	67	A.Jones	7:	A.Jones 159	: B.Martinez	9 (4)	: Z.Smith	2
11/3	at	L.A. Chargers:	J.Williams	6	: A.Rodgers	161	: A.Jones	8	: A.Jones	30	D.Adams	7:	A.Lazard 44	B.Martinez	13 (8)	: P.Smith	1
11/10		Carolina:			: A.Rodgers				: A.Jones		D.Adams			B.Martinez	12 (8)	P.Smith	2
11/24	at	San Francisco:	D.Adams	8	: A.Rodgers	104	: A.Jones	13	: J.Williams		: 2 tied	7:	D.Adams 43	: B.Martinez	8 (5)	: Z.Smith	1.5
12/1	at	N.Y. Giants:	D.Adams	12	: A.Rodgers	243	A.Jones	11	J.Williams	41	D.Adams	6	A.Lazard 103	<ul> <li>B.Martinez</li> </ul>	11 (7)	None	
12/8		Washington:	M.Crosby	8	: A.Rodgers	195	: A.Jones	16	: A.Jones	134	A.Jones	6:	A.Jones 58	: B.Martinez	16 (10)	: K.Clark	1.5
12/15		Chicago:			:		:		:			:		:		:	
12/23	at	Minnesota:			:		:		:			:		•		:	
12/29	at	Detroit:			:		:		:					:		:	

### **REGULAR-SEASON OPPONENTS WEEKLY LEADERS**

		0	<del>, , , , , , , , , , , , , , , , , , , </del>	<u> </u>											
							Rush				Receivin	g			
			Scoring	Passing	Carries		: Yards	:	Reception	าร	Yards	:	Tackles (	Solo)	Sacks
9/8	at	Chicago:	E.Pineiro 3	M.Trubisky 228	D.Montgome	ry 6	M.Davis	19:	T.Cohen	8	A.Robinson	102	K.Fuller	6 (6)	Floyd 2
9/15		Minnesota:	2 tied 6	K.Cousins 230	D.Cook	20	D.Cook	154 :	A.Thielen	5	A.Thielen	75	D.Hunter	9 (6)	2 tied 1
9/22		Denver:	P.Lindsay 12	J.Flacco 213	P.Lindsay	21	: P.Lindsay	81:	C.Sutton		C.Sutton		J.Jewell	6 (5)	: None
9/26		Philadelphia:	J.Howard 18	C.Wentz 160	J.Howard	15	J.Howard	87 :	Z.Ertz	7	Z.Ertz	65	R.McLeod	9 (6)	D.Barnett 1
10/6	at	Dallas:	4 tied 6	D.Prescott 463	E.Elliott	12	: E.Elliott	62	A.Cooper	11:	A.Cooper	226:	J.Smith	9 (5)	: 2 tied 1
10/14		Detroit:	M.Prater 16	M.Stafford 265	K.Johnson	13			K.Golladay	5 :	K.Golladay	121	2 tied	7 (5)	D.Harrison 1
10/20		Oakland:	D.Waller 12	D.Carr 293	J.Jacobs	21	J.Jacobs	124 :	D.Waller	7 :	D.Waller	126 :	T.Whitehead	8 (5)	: M.Crosby 1
10/27	at	Kansas City:	4 tied 6	: M.Moore 267	: L.McCoy	9	: L.McCoy	40:	T.Hill	6:	T.Hill	76:	A.Hitchens	7 (2)	: T.Kpassagnon 2
11/3	at	L.A. Chargers:	M.Badgley 14	P.Rivers 294	M.Gordon	20	M.Gordon	80 :	H.Henry	7	M.Williams	111	2 tied	5 (5)	2 tied 1.5
11/10		Carolina:	2 tied 6	K.Allen 307	C.McCaffrey	/ 20	: C.McCaffrey	108:	D.Moore	9:	D.Moore	120:	E.Reid	8 (4)	: V.Butker 1
11/24	at	San Francisco:	C.McLaughlin 13	J.Garoppolo 253	T.Coleman	11	R.Mostert	45 :	G.Kittle	6	G.Kittle	129	F.Warner	11 (11)	: A.Armstead 2
12/1	at	N.Y. Giants:			S.Barkley				2 tied		K.Smith		A.Ogletree	9 (5)	None
12/8		Washington:	2 tied 6	D.Haskins 170	: A.Peterson	20	A.Peterson	76 :	C.Thompson	7	T.McLaurin	57	2 tied	7 (6)	: 4 tied 1
12/15		Chicago:					:	:		:		:			:
12/23	at	Minnesota:		:	:			:				:			:
12/29	at	Detroit:					:	:		:		:			:
				:	:		:	:				:			:
				:	:		:	:				:			:

### **TURNOVER STATISTICS AND NOTES**

TUF	TURNOVER ANALYSIS											
	Р	acker										
		Take			Give							
		Aways		1 4	Aways		l		NFC	NFL		
		<u>Fum</u>	<u>Tot</u>	<u>Int</u>				<u>Cum</u>	Rank	Rank		
CHI	1	0	1	0	0	0	+1	+1	6t	11t		
MIN	2	2	4	0	2	2	+2	+3	1	3t		
DEN	1	2	3	0	0	0	+3	+6	1	1		
PHI	0	0	0	1	1	2	-2	+4	2	4t		
DAL	3	0	3	0	0	0	+3	+7	1	1t		
DET	0	0	0	1	2	3	-3	+4	4	7t		
OAK	1	1	2	0	0	0	+2	+6	1t	3t		
KC	0	1	1	0	0	0	+1	+7	1t	3t		
LAC	0	0	0	0	0	0	0	+7	1t	3t		
CAR	1	1	2	0	0	0	+2	+9	1	3		
BYE	-	-	-	-	-	-	-	+9	1	2t		
SF	0	0	0	0	1	1	-1	+8	2t	4t		
NYG	3	0	3	0	0	0	+3	+11	1t	2t		
WSH	1	0	1	0	1	1	+0	+11	1t	3t		
CHI												
MIN												
DET												
Total	13	7	20	2	7	9	+11	+11	1t	3t		
номе	E G	AMES	IN B	OLD								

Takeaway Breakdown	
l	Opponent
Total	 9
Interceptions	2
Fumble Rec	29
Touchdowns	 3
Field Goals.	3
Didn't attempt score	 2
TOUCHDOWN RETURNS	
Packers (0):	
Opponent (0):	

<b>2019 RECORD</b>	WHEN
When	Record
+4 turnover margin	0-0
+3 turnover margin	3-0
+2 turnover margin	3-0
+1 turnover margin	
even turnover margin	1-1
-1 turnover margin	
-2 turnover margin	
-3 turnover margin	
-4 turnover margin	0-0
recording 0 takeaways	
recording 1 takeaway	
recording 2 takeaways	
recording 3 takeaways	
recording 4 takeaways	
recording 5 takeaways	
recording 0 giveaways	
recording 1 giveaway	
recording 2 giveaways	
recording 3 giveaways	
recording 4 giveaways	
recording 5 giveaways	
recording 0 interceptions	
recording 1 interception .	
recording 2 interceptions	
recording 3 interceptions	
recording 4 interceptions	
surrendering 0 interception	
surrendering 1 interception	
surrendering 2 interception	
surrendering 3 interception	
recovering 0 fumbles	
recovering 1 fumble	
recovering 2 fumbles	
recovering 3 fumbles	
losing 0 fumbles	
	1-2
	2-0
losing 3 fumbles	U-U

### **TAKEAWAY SUMMARY (20)**

			<u> </u>
9/5	at	Chicago:	A.Amos (interception).
9/15		Minnesota:	K.King (interception), D.Lowry (fumble recovery), P.Smith (interception), Tr.Williams (fumble recovery).
9/22		Denver:	J.Alexander (fumble recovery), R.Gary (fumble recovery), D.Savage (interception).
9/26		Philadelphia:	None.
10/6	at	Dallas:	J.Alexander (interception), K.King (interception), C.Sullivan (interception).
10/14		Detroit:	None.
10/20		Oakland:	Fumble out of bounds in end zone, K.King (interception).
10/27	at	Kansas City:	T.Lancaster (fumble recovery).
11/3	at	L.A. Chargers:	None.
11/10		Carolina:	M.Adams (fumble recovery), Tr.Williams (interception).
11/24	at	San Francisco:	None.
12/1	at	N.Y. Giants:	K.King (interception), D.Savage (interception), Tr.Williams (interception).
12/8		Washington:	A.Amos (interception)
12/15		Chicago:	
12/23	at	Minnesota:	

SEASON TOTALS: K.King 4 (four interceptions), Tr.Williams 3 (two interceptions, fumble recovery), J.Alexander 2 (fumble recovery, interception), A.Amos 2 (two interceptions), D.Savage 2 (two interceptions), M.Adams 1 (fumble recovery), R.Gary 1 (fumble recovery), T.Lancaster 1 (fumble recovery), D.Lowry 1 (fumble recovery), P.Smith 1 (interception), C.Sullivan 1 (interception), fumble out of bounds in end zone (1).

Note: Only fumbles lost are credited. Fumbles in which the team maintained possession are not included.

### **GIVEAWAY SUMMARY (9)**

12/29 at Detroit:

9/5	at	Chicago:	None.
9/15		Minnesota:	G.Allison (fumble), A.Rodgers (fumble).
9/22		Denver:	None.
9/26		Philadelphia:	A.Rodgers (fumble), A.Rodgers (interception).
10/6	at	Dallas:	None.
10/14		Detroit:	A.Jones (fumble), A.Rodgers (interception), D.Shepherd (fumble).
10/20		Oakland:	None.
10/27	at	Kansas City:	None.
11/3	at	L.A. Chargers:	None.
11/10		Carolina:	None.
11/24	at	San Francisco:	A.Rodgers (fumble).
12/1	at	N.Y. Giants:	None.
12/8		Washington:	A.Rodgers (fumble).
12/15		Chicago:	
12/23	at	Minnesota:	
12/29	at	Detroit:	

SEASON TOTALS: A.Rodgers 6 (four fumbles, two interceptions), G.Allison 1 (fumble), A.Jones 1 (fumble), D.Shepherd 1 (fumble).

### **TAKEAWAY POINTS**

### Packers (72)

· uoix		,		
<b>Date</b>	Opp.	<b>Turnover</b>	Result	<b>Points</b>
9/15	vs. Min.	Fumble	TD	7
9/22	vs. Den.	Fumble	TD	7
9/22	vs. Den.	Fumble	TD	7
10/6	at Dal.	Interception	TD	7
10/6	at Dal.	Interception	FG	3
10/20	vs. Oak.	Fumble	TD	7
10/20	vs. Oak.	Interception	TD	7
10/27	at KC	Fumble	TD	7
11/10	vs. Car.	Fumble	TD	7
11/10	vs. Car.	Interception	FG	3
12/1	at NYG	Interception	FG	3
12/1	at NYG	Interception	TD	7

### Opponent (29)

<b>Date</b>	Opp.	<u>Turnover</u>	Result	Points
9/15	vs. Min.	Fumble	TD	6
9/26	vs. Phi.	Fumble	TD	7
10/14	vs. Det.	Fumble	FG	3
10/14	vs. Det.	Fumble	FG	3
10/14	vs. Det.	Interception	FG	3
11/24	at SF	Fumble	TD	7

### **REGULAR-SEASON PLAYER PARTICIPATION**

NFL WEEK	1	2	3	4	5	6	7	8	9	10	12	13	14	15	16 17	— Season Totals —
<u>Player</u>	at CHI	MIN	DEN	<u>PHI</u>	at DAL	DET	OAK	at KC	at LAC	CAR	at SF	at NYG	WSH	CHI	at MIN at DET	GP GS DNP INA
Adams, Davante Adams, Montravius	WR DE	WR DE	WR INA	WR INA	INA SUB	INA SUB	INA SUB	INA SUB	WR SUB	WR SUB	WR SUB	WR SUB	WR SUB			9 9 0 4 11 2 0 2
Alexander, Jaire	CB	СВ	CB	СВ	СВ	CB	CB	СВ	CB	CB	CB	CB	СВ			13 13 0 0
Allison, Geronimo Amos, Adrian	SUB S	SUB S	SUB S	SUB S	WR S	WR S	WR S	WR S	SUB S	WR S	WR S	SUB <b>S</b>	SUB S			13 6 0 0 13 13 0 0
Bakhtiari, David	LT	LT	LT	LT	LT	LT	LT	LT	LT	LT	LT	LT	LT			13 13 0 0
Baylis, Evan Braden, Ben	PS 	PS PS	SUB PS	SUB PS	PS PS	SUB PS	SUB PS	SUB	PS PS	PS 	PS 	PS 	PS 			$ \begin{array}{cccccccccccccccccccccccccccccccccccc$
Bolton, Curtis	IR	IR	IR	IR	IR	IR	IR	PS IR	IR	IR	IR	IR	IR			0 0 0 0
Boyle, Tim	DNP	DNP	DNP	DNP	DNP	DNP	SUB	DNP	DNP	DNP	SUB	SUB	SUB			3 0 10 0
Bradley, Hunter Brown, Fadol	SUB SUB	SUB SUB	SUB SUB	SUB SUB	SUB 	SUB	SUB	SUB 	SUB	SUB	SUB	SUB 	SUB			13 0 0 0 4 0 0 0
Brown, Tony	SUB	SUB	SUB	SUB	INA	INA	SUB	SUB	SUB	SUB	SUB	INA	INA			9 0 0 4
Bulaga, Bryan Burks, Oren	RT INA	RT INA	RT INA	RT INA	RT SUB	RT SUB	RT SUB	RT SUB	RT SUB	RT SUB	RT SUB	RT SUB	RT SUB			13 13 0 0 9 0 0 4
Campbell, Ibraheim	PUP	PUP	PUP	PUP	PUP	PUP	PUP	PUP	PUP	SUB	SUB	3S	SUB			4 1 0 0
Carson, Tra Clark, Kenny	PS <b>NT</b>	PS <b>NT</b>	PS <b>NT</b>	PS NT	SUB NT	SUB <b>NT</b>	NT	NT	NT	NT	NT	NT	NT			2 0 0 0 13 13 0 0
Crosby, Mason	SUB	SUB	SUB	SUB	SUB	SUB	SUB	SUB	SUB	SUB	SUB	SUB	SUB			13 0 0 0
Davis, Trevor Ento, Kabion	SUB PS	SUB PS	PS	PS	PS	PS	PS	PS	PS	PS	PS	PS	PS			$\begin{array}{cccccccccccccccccccccccccccccccccccc$
Ervin, Tyler													SUB			1 0 0 0
Fackrell, Kyler Gary, Rashan	SUB SUB	SUB SUB	SUB SUB	SUB SUB	SUB SUB	SUB SUB	SUB SUB	SUB SUB	SUB	SUB SUB	SUB SUB	SUB SUB	SUB SUB			13 0 0 0 13 0 0 0
Goodson, B.J.	SUB	ILB	ILB	SUB	ILB	ILB	ILB	SUB	SUB	ILB	ILB	SUB	ILB			13 8 0 0
Graham, Jimmy Grant, Ryan	SUB	SUB	SUB	TE	TE	SUB	SUB INA	TE INA	INA	TE INA	TE INA	SUB INA	TE INA			13 7 0 0 0 0 0 7
Greene, Raven	3S	SUB	IR	IR	IR	IR	IR	IR	IR	IR	IR	IR	IR			2 1 0 0
Hollman, Ka'dar Jackson, Josh	INA SUB	INA SUB	INA SUB	INA SUB	SUB SUB	SUB SUB	SUB SUB	INA SUB	INA INA	INA INA	INA SUB	INA SUB	INA SUB			3 0 0 10 11 0 0 2
Jenkins, Elgton	SUB	SUB	LG	LG	LG	LG	LG	LG	LG	LG	LG	LG	LG			13 11 0 0
Johnson, Malcolm Jones, Aaron	IR <b>RB</b>	IR <b>RB</b>	IR <b>RB</b>	IR <b>RB</b>	IR <b>RB</b>	IR <b>RB</b>	IR <b>RB</b>	IR <b>RB</b>	IR <b>RB</b>	IR <b>RB</b>	IR <b>RB</b>	IR <b>RB</b>	IR <b>RB</b>			0 0 0 0 13 13 0 0
Keke, Kingsley	INA	INA	SUB	SUB	SUB	SUB	SUB	SUB	SUB	SUB	SUB	SUB	SUB			11 0 0 2
King, Kevin Kumerow, Jake	SUB SUB	CB SUB	CB INA	CB INA	CB 3WR	CB 3WR	CB 3WR	CB SUB	CB SUB	CB SUB	CB SUB	CB WR	INA SUB			12 11 0 1 11 4 0 2
Lancaster, Tyler	SUB	SUB	DE	DE	DE	DE	DE	SUB	DE	DE	DE	SUB	DE			13 9 0 0
Lazard, Allen Lewis, Marcedes	SUB TE	SUB TE	SUB TE	SUB SUB	SUB SUB	SUB SUB	WR TE	SUB 2TE	SUB	SUB 2TE	SUB 2TE	SUB TE	SUB 2TE			13 1 0 0 13 9 0 0
Light, Alex	INA	SUB	SUB	SUB	SUB	SUB	SUB	SUB	SUB	SUB	SUB	SUB	SUB			12 0 0 1
Linsley, Corey Looney, James	<b>C</b> PS	<b>C</b> PS	<b>C</b> PS	<b>C</b> PS	PS	<b>C</b> PS	<b>C</b> PS	<b>C</b> PS	PS	<b>C</b> PS	<b>C</b> PS	<b>C</b> PS	<b>C</b> PS			13 13 0 0 0 0 0 0
Lowry, Dean	DE	DE	DE	DE	DE	DE	DE	DE	DE	DE	DE	DE	DE			13 13 0 0
Madison, Cole Martinez, Blake	INA ILB	INA ILB	INA ILB	INA ILB	INA ILB	INA ILB	INA ILB	INA ILB	INA ILB	INA ILB	IR <b>ILB</b>	IR ILB	IR ILB			0 0 0 10 13 13 0 0
Nijman, Yosh	PS 	PS 	PS	PS	PS	PS	PS	PS	PS	PS	PS	INA	INA			0 0 0 2
Pankey, Adam Patrick, Lucas	SUB	INA	INA SUB	INA SUB	INA SUB	INA SUB	INA SUB	INA SUB	INA SUB	INA SUB	INA DNP	INA SUB	INA SUB			0 0 0 11 11 0 1 1
Ramsey, Randy Redmond, Will	PS SUB	PS SUB	PS SUB	PS <b>3S</b>	PS SUB	PS <b>S</b>	PS <b>S</b>	PS <b>3S</b>	PS SUB	PS SUB	PS INA	PS INA	PS SUB			$ \begin{array}{cccccccccccccccccccccccccccccccccccc$
Roberts, Greg	PUP	PUP	PUP	PUP	PUP	PUP	PUP	PUP	PUP	PUP	PUP	PUP	PUP			0 0 0 0
Rodgers, Aaron Savage, Darnell	QB S	QB S	QB S	QB S	QB S	<b>QB</b> INA	<b>QB</b> INA	QB S	QB S	QB S	QB S	QB S	QB S			13 13 0 0 11 11 0 2
Scott, JK	SUB	SUB	SUB	SUB	SUB	SUB	SUB	SUB	SUB	SUB	SUB	SUB	SUB			13 0 0 0
Sheldon, Brady Shepherd, Darrius	PS INA	PS INA	PS SUB	PS SUB	SUB	SUB	SUB	SUB	PS	PS	PS	PS	PS			$ \begin{array}{cccccccccccccccccccccccccccccccccccc$
Smith, Preston	OLB	OLB	OLB	OLB	OLB	OLB	OLB	OLB	OLB	OLB	OLB	OLB	OLB			13 13 0 0
Smith, Tremon Smith, Za'Darius	OLB	OLB	SUB OLB	SUB OLB	SUB OLB	OLB	PS OLB	PS OLB	SUB OLB	SUB OLB	SUB OLB	SUB OLB	OLB			6 0 0 0 13 13 0 0
Spriggs, Jason	IR	IR	IR	IR	IR	IR	IR	IR	IR	IR	IR	IR	IR			0 0 0 0
St. Brown, Equanimeo Sternberger, Jace	us ir Ir	IR IR	IR IR	IR IR	IR IR	IR IR	IR IR	IR IR	IR SUB	IR SUB	IR INA	IR SUB	IR <b>3TE</b>			0 0 0 0 4 1 0 1
Sullivan, Chandon	SUB	SUB	SUB	SUB	SUB	SUB	SUB	SUB	SUB	SUB	SUB	SUB	SUB			13 0 0 0
Summers, Ty Taylor, Lane	SUB L <b>G</b>	SUB <b>LG</b>	SUB IR	SUB IR	SUB IR	SUB IR	SUB IR	SUB IR	SUB IR	SUB IR	SUB IR	SUB IR	SUB IR			13 0 0 0 2 2 0 0
Taylor, Malik	PS	PS	PS	PS	PS	PS	PS	PS	PS	PS	PS	PS	PS			0 0 0 0
Tonyan, Robert Turner, Billy	SUB RG	2TE RG	SUB RG	SUB RG	SUB RG	INA RG	INA RG	INA RG	INA <b>RG</b>	INA RG	SUB <b>RG</b>	SUB RG	SUB RG			8 1 0 5 13 13 0 0
Valdes-Scantling, Marquez		WR	WR	WR	WR	WR	SUB	WR	WR	SUB	SUB	SUB	SUB			13 8 0 0
Veldheer, Jared Vitale, Danny	FB	SUB	FB	SUB	SUB	FB	SUB	SUB	SUB	SUB	SUB	E/CP <b>FB</b>	E/CP SUB			0 0 0 0 13 4 0 0
Wilkins, Manny Williams, Dexter	PS INA	PS INA	PS INA	PS INA	PS INA	PS INA	PS SUB	PS SUB	PS SUB	PS INA	PS INA	PS INA	PS INA			0 0 0 0 0 3 0 10
Williams, Jamaal	SUB	SUB	SUB	2RB	INA	SUB	SUB	SUB	2RB	SUB	SUB	SUB	SUB			12 2 0 1
Williams, Tim Williams, Tramon	CB	SUB	SUB	SUB	INA SUB	SUB SUB	INA SUB	INA 3CB	INA 3CB	PS SUB	PS SUB	PS <b>3CB</b>	PS <b>CB</b>			1 0 0 4 13 5 0 0
vimanio, mamon	- 25	OOD	OOD	OOD	000	000	000	000	, 555	OOD	300	000	_ UD_			10 0 0 0

STARTERS IN BOLD AT POSITION; DNP — Did not play; INA — Inactive; IR — Injured reserve; PS — Practice squad; PUP — Reserve/Physically Unable to Perform; SUB — Substitute; 3S— Started as third safety; 2TE— Started as second tight end, 2RB— Started as second running back; 3WR— Started as third wide receiver; 3CB— Started as third cornerback; 3TE— Started as third tight end; E/CP — Exempt/Commissioner's Permission.

### SEASON HIGHS/W-L BREAKDOWN

### **INDIVIDUAL**

Longest Scoring Run — 18, A.Jones, Oct. 6 at Dallas Longest Non-Scoring Run — 45, J.Williams, Oct. 14 vs. Detroit

Longest Scoring Pass — 74, A.Rodgers to M.Valdes-Scantling, Oct. 20 vs. Oakland Longest Non-Scoring Pass — 59, A.Rodgers to M.Valdes-Scantling, Oct. 20 vs. Oakland

Longest Kickoff Return — 36. T.Smith, Nov. 3 at L.A. Chargers
Longest Punt Return — 18, T.Ervin, Dec. 8 vs. Washington
Longest Interception Return — 37, J.Alexander, Oct. 6 at Dallas
Longest Fumble Return — 0, six tied, most recently M.Adams, Nov. 10 vs. Carolina

Longest Punt — 66, J.Scott, Sept. 22 vs. Denver

Longest Field Goal — 54, M.Crosby, Nov. 3 at L.A. Chargers
Most Field Goals Attempted — 3, M.Crosby, two times, most recently Oct. 14 vs. Detroit
Most Field Goals Made — 3, M.Crosby, Oct. 14 vs. Detroit

Most Touchdowns — 4, A.Jones, Oct. 6 at Dallas Most Rushing Attempts — 23, A.Jones, Sept. 15 vs. Minnesota Most Rushing Yards — 134, A.Jones, Dec. 8 vs. Washington

Most Passing Attempts — 53, A.Rodgers, Sept. 26 vs. Philadelphia Most Completions — 34, A.Rodgers, Sept. 26 vs. Philadelphia Most Passing Yards — 429, A.Rodgers, Oct. 20 vs. Oakland Most Touchdown Passes — 5, A.Rodgers, Oct. 20 vs. Oakland

Most Receptions — 10, D.Adams, Sept. 26 vs, Philadelphia Most Receiving Yards — 180, D.Adams, Sept. 26 vs, Philadelphia

Most Total Yards from Scrimmage — 226, A.Jones, Oct. 27 at Kansas City

Most Defensive Interceptions — 1, 13 tied, most recently A.Amos, Dec. 8 vs. Washington Most Tackles — 20, B.Martinez, Oct. 20 vs. Oakland Most Solo Tackles — 14, B.Martinez, Sept. 15 vs. Minnesota Most Sacks — 3, P.Smith, Sept. 22 vs. Denver Most Passes Defensed — 4, two tied, most recently K.King, Sept. 26 vs. Philadelphia

### <u>TEAM</u>

Offensive Most..

First Downs — 31, Sept. 26 vs. Philadelphia
Rushing Attempts — 33, Sept. 15 vs. Minnesota
Rushing Yards — 174, Dec. 8 vs. Washington
Pass Attempts — 53, Sept. 26 vs. Philadelphia
Completions — 34, Sept. 26 vs. Philadelphia
TDs Thrown — 5, Oct. 20 vs. Oakland
Ints. Thrown — 1, twice, most recently Oct. 14 vs. Detroit
Net Passing Yards — 421, Oct. 20 vs. Oakland
Offensive Plays — 74, Sept. 26 vs. Philadelphia
Total Offense — 491, Sept. 26 vs. Philadelphia
Time of Possession — 36:43, Oct. 6 at Dallas
Turnovers — 3, Oct. 14 vs. Detroit
Fumbles — 2, twice, most recently Dec. 1 at N.Y. Giants
Fumbles Lost — 2, twice, most recently Oct. 14 vs. Detroit

Longest Scoring Drives

Plays — 15, Sept. 26 vs. Philadelphia
Yards — 89, twice, most recently Oct. 6 at Dallas
Time — 8:34, Nov. 24 at San Francisco
Shortest Scoring Drives
Plays — 2, twice, most recently Oct. 27 at Kansas City
Yards — 5, Sept. 22 vs. Denver
Time — 0:21, Sept. 22 vs. Denver

Defensive Fewest...

First Downs Allowed — 13, Oct. 14 vs. Detroit
Rushing Att. Allowed — 15, Sept. 5 at Chicago
Rushing Yards Allowed — 46, Sept. 5 at Chicago
Pass Att. Allowed — 20, Nov. 24 at San Francisco
Pass Comp. Allowed — 14, twice, most recently Nov. 24 at San Francisco
Net Passing Yards Allowed — 141, Dec. 8 vs. Washington
Total Plays Allowed — 45, Nov. 24 at San Francisco
Total Yards Allowed — 254, Sept. 15 vs. Minnesota

Defensive Most..

Takeaways — 4, Sept. 15 vs. Minnesota
Interceptions — 3, twice, most recently Dec. 1 at N.Y. Giants
Fumbles Forced — 3, Sept. 15 vs. Minnesota
Fumbles Recovered — 2, Sept. 22 vs. Denver
Passes Defensed — 9, Sept. 5 at Chicago
Sacks — 6, Sept. 22 vs. Denver

	2019	regular se	ason	2018	regular se	ason		2017 r	egular sea	son	1992-	present	
	<u>Home</u>	Road	Overall:	<u>Home</u>	Road	<u>Overall</u>	:	<u>Home</u>	Road	<u>Overall</u>	<u>Home</u>	Road	<u>Overall</u>
Overall	6-1	4-2	10-3	5-2-1	1-7	6-9-1	:	4-4	3-5	7-9	:167-54-2	110-112	276-166-2
On Grass	6-1	2-2	8-3	5-2-1	1-5	6-7-1	:	4-4	2-2	6-6	:167-54-2	64-47	230-102-2
On Artificial Surfaces	0-0	2-0	2-0 :	0-0	0-2	0-2	:	0-0	1-3	1-3	: 0-0	47-66	47-66
In Open-Air Stadiums	6-1	3-2	9-3 :	5-2-1	1-5	6-7-1	:	4-4	2-3	6-7	:167-54-2	72-71	240-125-2
In Indoor Stadiums	0-0	1-0	1-0 :	0-0	0-2	0-2	:	0-0	1-2	1-2	: 0-0	38-41	38-41
vs. Division Opponents	2-0	1-0	3-0	1-1-1	0-3	1-4-1	:	1-2	1-2	2-4	71-20-2	50-42	121-62-2
vs. NFC	4-1	3-1	7-2	3-2-1	0-6	3-8-1	:	3-3	2-4	5-7	127-38-2	84-83	210-121-2
vs. AFC	2-0	1-1	3-1 :	2-0	1-1	3-1	:	1-1	1-1	1-2	40-16	27-29	67-46
When scoring first	3-1	3-0	6-1	2-1-1	0-3	2-4-1	:	1-1	2-1	3-2	116-22-2	68-40	184-62-2
When Opponent scored first	3-0	1-2	4-2	3-1	1-4	4-5	÷	3-3	1-4	4-7	: 50-32	42-72	92-104
In overtime	0-0	0-0	0-0	0-0-1	1-0	1-0-1	:	2-0	1-0	3-0	7-3-2	3-5	10-8-2
When leading after first quarter	4-1	3-0	7-1	3-0	0-2	3-2	:	1-1	0-1	1-2	:102-16-1	57-27	159-43-1
When leading at halftime	5-0	3-0	8-0	3-1-1	0-2	3-3-1	:	2-1	1-1	3-2	:131-11-2	83-30	214-41-2
When leading after third quarter	5-0	3-0	8-0	3-0-1	0-1	3-1-1	:	3-0	1-0	4-0	: 137-5-2	96-23	233-28-2
When trailing after first quarter	1-0	1-2	2-2 :	1-1	1-4	2-5	:	1-2	1-0	2-2	29-27	21-53	50-80
When trailing at halftime	1-1	1-2	2-3	2-1	1-4	3-5	:	2-3	2-3	3-6	: 27-37-1	23-70	50-107-1
When trailing after third quarter	1-0	0-2	1-2	2-2	1-4	3-6	:	1-4	2-4	3-8	: 20-45-1	10-86	30-130-1
When tied at halftime	0-0	0-0	0-0 :	0-0	0-1	0-1	:	0-0	0-1	0-1	9-6	4-11	13-17
On Thursday	0-1	1-0	1-1	0-0	0-1	0-1	:	1-0	0-0	1-0	: 6-2	6-8	12-10
On Friday	0-0	0-0	0-0 :	0-0	0-0	0-0	:	0-0	0-0	0-0	: 0-0	1-0	1-0
On Saturday	0-0	0-0	0-0 :	0-0	0-0	0-0	:	0-1	0-0	0-1	<u>2-1</u>	2-0	4-1
On Sunday/Early Games	4-0	1-0	5-0	2-2-1	1-3	3-5-1	:	1-2	2-3	3-5	99-29-2	51-53	150-82-2
On Sunday/Late-Afternoon Games	1-0	1-1	2-1	1-0	0-1	1-1	:	2-0	1-0	3-0	32-13	25-24	57-37
On Sunday/Night Games	0-0	1-1	1-1	1-0	0-2	1-2	:	0-0	0-2	0-2	14-3	12-12	26-15
On Monday	1-0	0-0	1-0	1-0	0-0	1-0	:	0-1	0-0	0-1	: 14-7	12-13	26-20
When Packers had 100-yard rusher	3-0	1-0	4-0	1-0	0-0	1-0	:	1-1	1-0	2-1	: 44-11-1	32-9	76-20-1
When Packers had 100-yard receiver	3-1	2-0	5-1	2-0	0-5	2-5	:	1-1	0-0	1-1	81-18	47-39	128-57
When Packers had 300-yard passer	1-1	1-0	2-1	1-0	1-2	2-2	:	2-0	0-1	2-1	42-14	35-25	77-39
When Opponent had 100-yard rusher	3-0	0-0	3-0 :	0-0	0-2	0-2	:	1-1	2-0	3-1	29-22-1	22-32	51-54-1
When Opponent had 100-yard receiver	3-0	2-2	5-2 :	2-1-1	1-2	3-3-1	:	1-2	0-4	1-5	54-19-2	32-45	86-64-2
When Opponent had 300-yard passer	1-0	1-0	2-0 :	0-0-1	1-1	1-1-1	:	2-0	3-1	5-1	26-9-2	20-23	46-32-2
			:				:						

### TRANSACTIONS BY DATE

3/12	Released LB Nick Perry.	8/11	Claimed CB Derrick Jones off waivers from	9/4	Signed WR Allen Lazard to the active ros-	11/5	Activated S Ibraheim Campbell from
3/14	Signed S Adrian Amos, LB Preston Smith, LB Za'Darius Smith and G/T Billy Turner.	8/12	the New York Jets. Signed FB Tommy Bohanon: Waived CB	9/12	ter from the practice squad. Signed G Ben Braden to the practice		reserve/physically unable to perform; Released LB Tim Williams.
3/18	Signed TE Marcedes Lewis.		Derrick Jones.		squad.	11/7	Signed LB Tim Williams to the practice
4/15	Claimed K Sam Ficken off waivers from the Seattle Seahawks.	8/24 8/25	Released RB Darrin Hall.	9/16 9/17	Placed S Raven Greene on injured reserve. Claimed CB Tremon Smith off waivers		squad; Released G Ben Braden from the
4/29	Released G Nico Siragusa and S Jason	8/25	Signed LB James Folston and CB Jocquez Kalili: Waived S Josh Jones	9/17	from the Kansas City Chiefs.	11/23	practice squad. Placed G Cole Madison on injured reserve.
	Thompson.	8/26	Signed CB Jackson Porter; Placed S Mike	9/19	Traded WR Trevor Davis to the Oakland	11/26	Signed T Yosh Nijman to the active roster
5/3	Signed LB Curtis Bolton, WR Matthew Eaton, CB Kabion Ento, CB Javien	8/29	Tyson on injured reserve. Signed G Dejon Allen.		Raiders for an undisclosed draft pick;		from the practice squad; Signed T Cody
	Hamilton, TE Davis Koppenhaver, T Yosh	8/31	Released G Dejon Allen, TE Evan Baylis,		Signed TE Evan Baylis to the active roster from the practice squad; Signed WR	11/29	Conway to the practice squad.  Claimed T Jared Veldheer off waivers from
	Niiman, LB Randy Ramsey, LB Greg		FB Tommy Bohanon, RB Tra Carson,		Keon Hatcher to the practice squad		the New England Patriots and placed on
	Róberts, CB Nydáir Rouse, QB Manny Wilkins, G Larry Williams, LB Rashan		G Anthony Coyle, T Gerhard de Beer, CB Kabion Ento. K Sam Ficken, LB	9/21	Signed G/T Adam Pankey from the Tennessee Titans' practice squad; Placed	12/2	exempt/commissioner permission list. Released CB Tremon Smith.
	Gary, S Darnell Savage, DL Kingsley		James Folston, RB Keith Ford, S Natrell		G Lane Taylor on injured reserve.	12/2	Claimed RB Tyler Ervin off waivers from
	Keke, CB Ka'dar Hollman, RB Dexter		Jamerson, LB Markus Jones, CB	10/1	Signed LB B.J. Bello to the practice squad;		the Jacksonville Jaguars.
5/6	Williams and LB Ty Summers. Signed CB Chandon Sullivan and WR		Jocquez Kalili, QB DeShone Kizer, WR Allen Lazard, DL James Looney, S Tray		Released LB Brady Sheldon from the practice squad.	12/9	Activated T Jared Veldheer from exempt/ commissioner permission list to the
3/0	Darrius Shepherd; Released RB Lavon		Matthews, TE Pharoah McKever, WR	10/3	Claimed LB Tim Williams off waivers from		active roster; Released G/T Adam Pankey
F /7	Coleman.		J'Mon Moore, T Yosh Nijman, G/T Adam		the Baltimore Ravens; Released TE Evan		
5/7	Claimed WR Jawill Davis off waivers from the N.Y. Giants.		Pankey, CB Jackson Porter LB Randy Ramsey, WR Teo Redding, CB Nydair	10/4	Baylis. Signed TE Evan Baylis to the practice		
5/13	Signed G Elgton Jenkins; Claimed S Mike		Rouse, DL Olive Sagapolu, LB Brady	10, 1	squad; Released LB B.J. Bello from the		
	Tyson off waivers from the Houston Texans: Released WR Matthew Eaton.		Sheldon, DL Deon Šimon, WR Malik Taylor and QB Manny Wilkins; Traded	10/5	practice squad. Signed RB Tra Carson to the active roster		
5/30	Placed TE Davis Koppenhaver on reserve/		LB Reggie Gilbert to the Tennessee	10/3	from the practice squad; Released DL		
0/40	retired list.		Titans for an undisclosed draft choice;	40/0	Fadol Brown.		
6/10 6/11	Signed TE Jace Sternberger. Claimed TE Pharoah McKever off of waiv-		Traded G Justin McCray to the Cleveland Browns for an undisclosed draft choice:	10/8	Signed TE Ethan Wolf to the practice squad.		
	ers from the Jacksonville Jaquars.		Placed S Ibraheim Campbell and LB Greg	10/14	Signed TE Evan Baylis to the active roster		
7/19 7/26	Signed WR Malik Taylor. Signed RB Corey Grant and DL Olive		Roberts on reserve/physically unable to perform list; Placed WR Equanimeous St.		from the practice squad; Released CB Tremon Smith.		
1/20	Sagapolu; Released DL Eric Cotton.		Brown, LB Curtis Bolton and FB Malcolm	10/16	Signed WR Ryan Grant; Released RB Tra		
7/27	Claimed RB Darrin Hall off waivers from		Johnson on injured reserve.		Carson; Signed RB Damarea Crockett and		
	the Cincinnati Bengals; Released G Larry Williams.	9/1	Signed TE Evan Baylis, RB Tra Carson, CB Kabion Ento, WR Allen Lazard, DL		CB Tremon Smith to the practice squad; Released TE Ethan Wolf from the practice		
7/31	Claimed LB Markus Jones off waivers from		James Looney, T Yosh Nijman, LB Randy		squad.		
	the Baltimore Ravens; Placed CB Javien Hamilton on injured reserve.		Ramsey, LB Brady Sheldon, WR Malik Taylor and QB Manny Wilkins to the	10/29	Signed CB Tremon Smith to thr active ros- ter from the practice squad: Released TE		
8/6	Claimed RB Keith Ford off waivers from		practice squad.		Evan Baylis and WR Darrius Shepherd.		
-, -	the Indianapolis Colts; Placed T Jason	9/2	Released LB James Crawford; Released S	10/31	Signed TE Evan Baylis and WR Darrius		
8/8	Spriggs on injured reserve. Signed S Ibraheim Campbell; Placed LB	9/3	Mike Tyson from injured reserve. Acquired LB B.J. Goodson via trade with		Shepherd to the practice squad; Released WR Keon Hatcher from the practice		
0/0	Kendall Donnerson on injured reserve;	3/3	N.Y. Giants for an undisclosed draft pick;		squad.		
0/40	Released RB Corey Grant.		Placed TE Jace Sternberger on injured	11/2	Activated TE Jace Sternberger from injured		
8/10	Released WR Jawill Davis		reserve.		reserve; designated for return.		

### TRANSACTIONS BY PLAYER

```
Allen, Dejon - G
8/29/19 Signed
8/31/19 Release
                                                                                                                                              Ervin, Tyler - RB
12/3/19 Claimed off waivers from JAX
Ficken, Sam - K
                                                                                                                                                                                                                                                                                          Lewis, Marcedes - TE
3/18/19 Signed
Looney, James - DL
8/31/19 Released
9/1/19 Signed to the practice squad
Madison, Cole - G
11/23/19 Placed on injured reserve
Matthews, Tray - S
8/31/19 Released
McCray, Justin - G
8/31/19 Traded to CLE
McKever, Pharoah - TE
6/11/19 Claimed off waivers from JAX
8/31/19 Released
Moore, J'Moon - WR
                                                                                                                                                                                                                                                                                                                                                                                                                                        Smith, Tremon - CB
9/17/19 Claimed off waivers from KC
10/14/19 Released
                                                                                                                                                                                                                                                                                           Lewis, Marcedes - TE
                                                                                                                                                                                                                                                                                                                                                                                                                                                                            Signed to the practice squad
Signed to the active roster
Released
                                       Released
                                                                                                                                              4/15/19 Claimed of 8/31/19 Released Folston, James - LB 8/25/19 Signed 8/31/19 Released
  Amos, Adrian - S
3/14/19 Sig
                                                                                                                                                                                   Claimed off waivers from SFA
                                                                                                                                                                                                                                                                                                                                                                                                                                                10/16/19
                                                                                                                                                                                                                                                                                                                                                                                                                                       10/16/19 Signed to the practice squi
10/29/19 Signed to the active roster
12/3/19 Released
Smith, Za'Darius - LB
3/14/19 Signed
Spriggs, Jason - T
8/6/19 Placed on injured reserve
St. Brown, Equanimeous - WR
8/31/19 Placed on injured reserve
Sternberger, Jace - TE
6/10/19 Signed
  3/14/19 Signed
Baylis, Evan - TE
           8/31/19
                                       Released
                                       Signed to the practice squad 
Signed to the active roster
             9/1/19
                                                                                                                                               Ford, Keith - RB
8/6/19 Claimed off waivers from IND
8/31/19 Released
           9/19/19
10/3/19
                                       Released
                                       Signed to the practice squad
           10/4/19
                                                                                                                                             8/31/19 Released
Gary, Rashan - LB
5/3/19 Signed
Gilbert, Reggie - DL
8/31/19 Traded to TEN
Goodson, B.J. - LB
9/3/19 Acquired via trade with NYG
Grant, Corey - RB
7/26/19 Signed
8/8/19 Released
Grant, Ryan - WIR
10/16/19 Signed to the active roster
                                       Signed to the practice squad
Signed to the active roster
Released
Signed to the practice squad
         10/14/19
10/29/19
          10/31/19
                                                                                                                                                                                                                                                                                                                                                                                                                                                                            Signed
Placed on injured reserve
                                                                                                                                                                                                                                                                                           Moore, J'Mon - WR
8/31/19 Released
Nijman, Yosh - T
5/3/19 Signed
8/31/19 Released
   Bello. B.J. - LB
                                                                                                                                                                                                                                                                                                                                                                                                                                                     9/3/19
            10/1/19
10/4/19
                                      Signed to the practice squad
Released from the practice squad
                                                                                                                                                                                                                                                                                                                                                                                                                                        11/2/19 Activated from injured reserve; designated for return

Sullivan, Chandon - CB
                                                                                                                                                                                                                                                                                         Released
9/1/19 Signed to the practice squad
11/26/19 Signed to the active roster
Pankey, Adam - 6/T
8/31/19 Released
9/21/19 Signed 1
12/9/10 Signed 1
 8/12/19 Signed
8/31/19 Signed
8/31/19 Released
Bolton, Curtis - LB
5/3/19 Signed
8/31/19 Placed or
                                                                                                                                                                                                                                                                                                                                                                                                                                       Sullivan, Chandon - CB
5/6/9 Signed
Summers, Ty - LB
5/3/19 Signed
Taylor, Lane - G
9/21/19 Placed on injured reserve
Taylor, Malik - WR
7/19/19 Signed
8/31/19 Released
                                                                                                                                             10/16/19 Signed to the active roster

Greene, Raven - S

9/16/19 Placed on injured reserve

Hall, Darrin - RB
                                  Signed
Placed on injured reserve
                                                                                                                                                                                                                                                                                                                                Released
Signed from TEN practice squad
Released
 8/31/19 Placed on injured reserve
Braden, Ben - G
9/12/19 Signed to the practice squad
11/7/19 Signed to the practice squad
Brown, Fadol - DL
10/5/19 Released
Carson, Tra - RB
                                                                                                                                                                                                                                                                                         12/9/19 Released
Perry, Nick - LB
3/12/19 Released
Porter, Jackson - CB
8/26/19 Signed
8/31/19 Released
Ramsey, Randy - LB
5/3/19 Signed
8/31/19 Released
9/1/19 Signed
9/1/19 Signed
                                                                                                                                               Hall, Darrin - HB
7/27/19 Claimed off waivers from CIN
8/24/19 Released
Hamilton, Javien - CB
                                                                                                                                                                                                                                                                                                                                                                                                                                         9/1/19 Signed to the practice squad

Thompson, Jason - S

4/29/19 Released
                                                                                                                                               7,31/19 Signed
7,31/19 Placed on injured reserve
Hatcher, Keon - WR
9,19/19 Signed to the practice squad
10,31/19 Released from the practice squad
            8/31/19
9/1/19
10/5/19
                                      Released
Signed to the practice squad
Signed to the active roster
                                                                                                                                                                                                                                                                                                                                                                                                                                        Turner, Billy - G/T
3/14/19 Signed
Tyson, Mike - S
                                                                                                                                                                                                                                                                                                                                                                                                                                                  5/13/19
8/26/19
8/26/19
                                                                                                                                                                                                                                                                                                                                                                                                                                                                             Claimed off waivers from HOLL
         10/16/19
                                      Released
  Campbell, Ibraheim - S
8/8/19 Signed
8/31/19 Placed on reserve/PUP
11/5/19 Activated from reserve/
                                                                                                                                               Hollman, Ka'dar - CB
5/3/19 Signed
Jamerson, Natrell - S
                                                                                                                                                                                                                                                                                           9/1/19 Signed to the practice squad

Redding, Teo - WR
8/31/19 Released
                                                                                                                                                                                                                                                                                                                                                                                                                                                                            Placed on injured reserve
Released from injured/reserve
8/31/19 Placed on reserve/PUP
11/5/19 Activated from reserve/PUP
Coleman, Lavon - RB
5/6/19 Released
Conway, Cody - T
11/26/19 Signed to the practice squad
Cotton, Eric - DL
7/26/19 Released
Coyle, Anthony - DL
8/31/19 Released
Crawford, James - LB
9/2/19 Released
Crockett, Damarea - RB
                                                                                                                                                                                                                                                                                                                                                                                                                                         Veldheer, Jared - T
                                                                                                                                                                                                                                                                                                                                                                                                                                                11/29/19 Claimed off waivers from NE; placed on
                                                                                                                                                                                                                                                                                           Roberts, Greg - LB
5/3/19 Signed
8/31/19 Placed on reserve/PUP list
                                                                                                                                               8/31/19 Released
Jenkins, Elgton - G
5/13/19 Signed
Johnson, Malcolm - FB
                                                                                                                                                                                                                                                                                                                                                                                                                                                                            exempt/commissioner permission list
Activated from exempt/commissioner
                                                                                                                                                                                                                                                                                                                                                                                                                                                   12/9/19
                                                                                                                                                                                                                                                                                           Rouse, Nydair - CB
                                                                                                                                                                                                                                                                                                                                                                                                                                                                             permission list
                                                                                                                                                                                                                                                                                                                                                                                                                                        Wilkins, Manny - QB
5/3/19 Signed
8/31/19 Released
                                                                                                                                               8/31/19 Placed on injured reserve
Jones, Derrick - CB
8/11/19 Claimed off waivers from NYJ
8/12/19 Waived
                                                                                                                                                                                                                                                                                           5/3/19 Signed
8/31/19 Released
Sagapolu, Olive - DL
                                                                                                                                                                                                                                                                                                                                                                                                                                       Williams, Dexter - RB
5/3/19 Signed to the practice squad
Williams, Dexter - RB
5/3/19 Signed
Williams, Larry - G
5/3/19 Signed
7/2/7/0 Pair -
                                                                                                                                                                                                                                                                                          Sagapolit, Ulive - DL
7/26/19 Signed
8/31/19 Released
Savage, Darnell - S
5/3/19 Signed
Sheldon, Brady - LB
8/31/19 Released
9/1/19 Signed to the practice squad
8/31/19 Released from the practice squad
                                                                                                                                               8/12/19 Waived
Jones, Josh - S
8/25/19 Waived
Jones, Markus - LB
7/31/19 Claimed off waivers from BAL
8/31/19 Released
Kalili, Jocquez - CB
8/25/14 Ciriond
                                                                                                                                                                                                                                                                                                                                                                                                                                         5/3/19 Signed
7/27/19 Released
Williams, Tim - LB
   Crockett Damarea - BB
  10/16/19 Signed to the practice squad Davis, Jawill - WR
            5/7/19 Claimed off waivers from NYG
8/10/19 Released
                                                                                                                                                                                                                                                                                                                                                                                                                                                  10/3/19 Claimed off waivers from BAL
11/5/19 Released
                                                                                                                                                        8/25/19 Signed
8/31/19 Released
                                                                                                                                                                                                                                                                                           Shepherd, Darrius - WR
5/6/19 Signed
10/29/19 Released
 8/10/19 Released

Davis, Trevor - WR
9/19/19 Traded to OAK

de Beer. Gerhard - T
8/31/19 Released

Donnerson, Kendall - LB
8/8/19 Placed on injured reserve

Eaton, Matthew - WR
5/3/19 Signed
5/13/19 Released

Fint Kabiion - CR
                                                                                                                                               Keke, Kingsley - DL
5/3/19 Signed
Kizer, DeShone - QB
                                                                                                                                                                                                                                                                                                                                                                                                                                         Wolf, Ethan - TE
                                                                                                                                                                                                                                                                                                                                                                                                                                              10/8/19 Signed to the practice squad
10/16/19 Released from the practice squad
                                                                                                                                                                                                                                                                                           10/31/19 Heleased
10/31/19 Signed to the practice squad
Simon, Deon - DL
8/31/19 Released
Siragusa, Nico - G
4/29/19 Released
                                                                                                                                               KIZER, DESIGNE - QU
8/31/19 Released
Koppenhaver, Davis - TE
5/3/19 Signed
5/30/19 Placed on reserve/retired list
```

Smith, Preston - LB 3/14/19 Signed

8/31/19 9/1/19

Ento. Kabion - CB

Released Signed to the practice squad

8/31/19 9/1/19

- WR Released

Signed to the practice squad

Signed to the active roster

### THE LAST TIME

Regular-Season Games Only

**RUSHING** 

200 Yards Rushing, Individual

BY PACKERS — Ahman Green, Dec. 28, 2003, vs. Denver (218 yards) BY OPPONENT — Adrian Peterson, Dec. 2, 2012, vs. Minnesota (210 yards)

100 Yards Rushing, Individual
BY PACKERS — Aaron Jones, Dec. 8, 2019, vs. Washington (134 yards)
BY OPPONENT — Christian McCaffrey, Nov. 10, 2019, vs. Carolina (108 yards)

100 Yards Rushing, Individual, One Half
BY PACKERS — Aaron Jones, Nov. 11, 2018, vs. Miami (101 yards in first half)
BY OPPONENT — Dalvin Cook, Sept. 15, 2019, vs. Minnesota (105 yards in first

100 Yards Rushing and Receiving, Individual
BY PACKERS — Never
BY OPPONENT — Darrin Nelson, Nov. 13, 1983, at Minnesota (119 yards rushing, 137 receiving)

Two 100-Yard Rushers
BY PACKERS — Ryan Grant (106 yards) and DeShawn Wynn (106 yards), Dec. 28, 2008, vs. Detroit

BY OPPONENT — Tony Dorsett (149 yards) and Robert Newhouse (101 yards), Nov. 12, 1978, vs. Dallas at Milw.

Two 100-Yard Rushers and Two 100-Yard Receivers

BY PACKERS — Ryan Grant (106 yards) and DeShawn Wynn (106), Dec. 28, 2008, vs. Detroit, Donald Driver (111 yards) and Greg Jennings (101 yards), Dec. 28, 2008, vs. Detroit\*

BY OPPONENT — Never

\*First time in NFL history

Four Touchdowns Rushing, Individual
BY PACKERS — Aaron Jones, Oct. 6, 2019, at Dallas (18, 3, 5, 1 yards)
BY OPPONENT — DeAngelo Williams, Nov. 30, 2008, vs. Carolina (1, 1, 1, 1 yards)

Three Touchdowns Rushing, Individual
BY PACKERS — Aaron Jones, Nov. 10, 2019, vs. Carolna (5, 1, 13 yards)
BY OPPONENT — Robert Kelley, Nov. 20, 2016, at Washington (10, 1, 4 yards)

Two Touchdowns Rushing, Individual
BY PACKERS — Aaron Jones, Nov. 10, 2019, vs. Carolna (5, 1, 13 yards)
BY OPPONENT — Melvin Gordon, Nov. 3, 2019, at L.A. Chargers (1, 1 yards)

**PASSING** 

400 Yards Passing, Individual

BY PACKERS — Aaron Rodgers, Oct. 20, 2019, vs. Oakland (429 yards) BY OPPONENT — Dak Prescott, Oct. 6, 2019, at Dallas (463 yards)

300 Yards Passing, Individual
BY PACKERS — Aaron Rodgers, Oct. 27, 2019, at Kansas City (305 yards)
BY OPPONENT — Kyle Allen, Nov. 10, 2019, vs. Carolina (307 yards)

Six Touchdown Passes, Individual
BY PACKERS — Aaron Rodgers, Nov. 9, 2014, vs. Chicago (1, 4, 73, 40, 56, 18 yards) BY OPPONENT — Tommy Kramer, Sept. 28, 1986, at Minnesota (23, 13, 36, 2,

17, 7 yards)

Five Touchdown Passes, Individual
BY PACKERS — Aaron Rodgers, Oct. 20, 2019, vs. Oakland (21, 2, 37, 3, 74

BY OPPONENT — Matthew Stafford, Jan. 1, 2012, vs. Detroit (8, 13, 2, 5, 12 yards)

Four Touchdown Passes, Individual
BY PACKERS — Aaron Rodgers, Dec. 1, 2019, at N.Y. Giants (8, 37, 17, 1 yards)
BY OPPONENT — Kirk Cousins, Sept. 16, 2018, vs. Minnesota (14, 3, 75, 22 yards)

Three Touchdown Passes, Individual
BY PACKERS — Aaron Rodgers, Dec. 1, 2019, at N.Y. Giants (8, 37, 17, 1 yards)
BY OPPONENT — Carson Wentz, Sept. 26, 2019, vs. Philadelphia (6, 3, 20 yards)

Six Interceptions Thrown, Individual
BY PACKERS — Tom O'Malley, Sept. 17, 1950, vs. Detroit
BY OPPONENT — Don Horn, Sept. 26, 1971, vs. Denver at Milw.

Five Interceptions Thrown, Individual
BY PACKERS — Brett Favre, Oct. 30, 2005, at Cincinnati
BY OPPONENT — Russell Wilson, Dec. 11, 2016, vs. Seattle

Four Interceptions Thrown, Individual
BY PACKERS — Brett Favre, Dec. 25, 2005, vs. Chicago
BY OPPONENT — Russell Wilson, Dec. 11, 2016, vs. Seattle

### **RFCFIVING**

10 or More Receptions, Individual

BY PACKERS — Davante Adams, Sept. 26, 2019, vs. Philadelphia (10 recep-

BY OPPÓNENT — Amari Cooper, Oct. 6, 2019, at Dallas (11 receptions)

**200 Yards Receiving, Individual**BY PACKERS — Jordy Nelson, Sept. 14, 2014, vs. N.Y. Jets (209 yards)
BY OPPONENT — Amari Cooper, Oct. 6, 2019, at Dallas (226 yards)

100 Yards Receiving, Individual
BY PACKERS — Allen Lazard, Dec. 1, 2019, at N.Y. Giants (103 yards)
BY OPPONENT — George Kittle, Nov. 24, 2019, at San Francisco (129 yards)

100 Yards Receiving, One Half, Individual BY PACKERS — Davante Adams, Sept. 26, 2019, vs. Philadelphia (158 yards in

BY OPPONENT — Kenny Golladay, Oct. 14, 2019, vs. Detroit (105 yards in first

Two 100-Yard Receivers
BY PACKERS — Davante Adams (132 yards), Jimmy Graham (104 yards) and Marquez Valdes-Scantling (103 yards), Oct. 15, 2018, vs. San Francisco BY OPPONENT — Amari Cooper (226 yards) and Michael Gallup (113 yards), Oct. 6, 2019, at Dallas

Four Touchdown Receptions, Individual
BY PACKERS — Sterling Sharpe, Nov. 24, 1994, at Dallas (1, 36, 30, 5 yards)
BY OPPONENT — Never

Three Touchdown Receptions, Individual
BY PACKERS — Randall Cobb, Sept. 28, 2015, vs. Kansas City (3, 4, 4 yards)
BY OPPONENT — Vincent Jackson, Nov. 6, 2011, at San Diego (23, 5, 29 yards)

Two Touchdown Receptions, Individual
BY PACKERS — Davante Adams, Dec. 1, 2019, at N.Y. Giants (8, 17 yards)
BY OPPONENT — Darren Waller, Oct. 20, 2019, vs. Oakland (7, 17 yards)

### INTERCEPTIONS

Four Interceptions, Individual

BY PACKERS — Willie Buchanon, Sept. 24, 1978, at San Diego BY OPPONENT — Never

Three Interceptions, Individual

BY PACKERS — Tom Flynn, Oct. 28, 1984, vs. Detroit BY OPPONENT — Vencie Glenn, Dec. 27, 1992, at Minnesota

Two Interceptions, Individual
BY PACKERS — Ha Ha Clinton-Dix, Dec. 18, 2016, at Chicago
BY OPPONENT — Harrison Smith, Dec. 23, 2017, vs. Minnesota

Interception Returned for Touchdown
BY PACKERS — Bashaud Breeland, Dec. 9, 2018, vs. Atlanta (22 yards)
BY OPPONENT — Khalil Mack, Sept. 9, 2018, vs. Chicago (27 yards)

### **TOUCHDOWNS**

Five Touchdowns, Individual
BY PACKERS — Paul Hornung, Dec. 12, 1965, at Baltimore (2-, 9-, 3-yard runs; 50-, 65-yard receptions) BY OPPONENT — Never

Four Touchdowns, Individual
BY PACKERS — Aaron Jones, Oct. 6, at Dallas (18-, 3-, 5-, 1-yard runs)
BY OPPONENT — DeAngelo Williams, Nov. 30, 2008, vs. Carolina (1-, 1-, 1-, 1-vard runs)

Three Touchdowns, Individual

BY PACKERS — Aaron Jones, Nov. 10, 2019, vs. Carolna (5-, 1-, 13- yard runs) BY OPPONENT — Jordan Howard, Sept. 26, 2019, vs. Philadelphia (1-, 2-yard runs; 20-yard reception)

### THE LAST TIME

### FIELD GOALS/PATs

Five Field Goals Made, Individual

BY PACKERS — Mason Crosby, Sept. 16, 2018, vs. Minnesota (37, 40, 31, 48, 36 yards)

BY OPPONENT — Matt Prater, Oct. 14, 2019, vs. Detroit (26, 22, 41, 51, 54

Four Field Goals Made, Individual BY PACKERS — Mason Crosby, Oct. 15, 2018, vs. San Francisco (29, 39, 51, 27

BY OPPONENT — Michael Badgley, Nov. 3, 2019, at L.A. Chargers (29, 40, 34, 43 yards)

**60-Yard Field Goal**BY PACKERS — Never
BY OPPONENT — David Akers, Sept. 9, 2012, vs. San Francisco (63 yards)

<u>50-Yard Field Goal</u>
BY PACKERS — Mason Crosby, Nov. 3, 2019, at L.A. Chargers (54 yards)
BY OPPONENT — Dustin Hopkins, Dec. 8, 2019, vs. Washington (52 yards)

**Blocked Field-Goal Attempt** 

BY PACKERS — Datone Jones, Oct. 11, 2015, vs. St. Louis (50-yard Greg Zuerlein attempt)
BY OPPONENT — A'Shawn Robinson, Nov. 6, 2017, vs. Detroit (38-yard Mason

Crosby attempt)

### **Two-Point Conversion**

BY PACKERS — Davante Adams, Nov. 24, 2019, at San Francisco (pass from

Aaron Rodgers)
BY OPPONENT — Todd Gurley, Oct. 28, 2018, at L.A. Rams (pass from Jared Goff)

Point After Touchdown Missed
BY PACKERS — Mason Crosby, Oct. 7, 2018, at Detroit (first attempt, hit left

BY OPPONENT — Dustin Hopkins, Dec. 8, 2019, vs. Washington (first attempt, wide right)

BIOCKED Point After Touchdown
BY PACKERS — Tony Brown, Sept. 15, 2019, vs. Minnesota (Dan Bailey, second attempt, blocked)

BY OPPONENT — Ra'Shede Hageman, Dec. 8, 2014, vs. Atlanta (Mason Crosby, fifth attempt)

### **PUNTING**

**70-Yard Punt**BY PACKERS — Tim Masthay, Dec. 18, 2011, at Kansas City (71 yards)
BY OPPONENT — Jon Ryan, Sept. 24, 2012, at Seattle (73 yards)

**60-Yard Punt**BY PACKERS — JK Scott, Sept. 22, 2019, vs. Denver (66 yards)
BY OPPONENT — Andy Lee, Dec. 2, 2018, vs. Arizona (64 yards)

BY PACKERS — Geronimo Allison, Sept. 16, 2018, vs. Chicago (Matt Wile,

BY OPPONENT — Brandon Bolden, Nov. 11, 2018, vs. Miami (JK Scott, punter)

10 Punts, Individual
BY PACKERS — Jon Ryan, Nov. 19, 2006, vs. New England (10 punts; 459 yards)
BY OPPONENT — Chris Kluwe, Dec. 21, 2006, vs. Minnesota (10 punts; 434 yards)

No Punts
BY PACKERS — Oct. 7, 2018, at Detroit
BY OPPONENT — Nov. 6, 2017, vs. Detroit

**OTHER SPECIAL TEAMS** 

Kickoff Returned for Touchdown
BY PACKERS — Randall Cobb, Sept. 8, 2011, vs. New Orleans (108 yards)
BY OPPONENT — Andre Roberts, Dec. 23, 2018, at N.Y. Jets (99 yards)

Punt Returned for Touchdown
BY PACKERS — Micah Hyde, Dec. 28, 2014, vs. Detroit (55 yards)
BY OPPONENT — Marcus Thigpen, Dec. 14, 2014, at Buffalo (75 yards)

Blocked (Opponent) Field Goal Returned for Touchdown
BY PACKERS — Willie Buchanon, Dec. 17, 1972, at New Orleans (57 yards)
BY OPPONENT — Shawn Springs, Nov. 1, 1999, vs. Seattle (61 yards)

BIOCKED Punt Returned for Touchdown
BY PACKERS — Josh Jackson, Sept. 16, 2018, vs. Minnesota (0 yards; Matt Wile,

BY OPPONENT — DeVier Posey, Oct. 14, 2012, at Houston (0 yards; Tim Masthay, punter)

Recovered Own Onside Kick Attempt

BY PACKERS — Jermaine Whitehead, Dec. 31, 2017, at Detroit (Mason Crosby,

BY OPPONENT — Jayron Kearse, Dec. 24, 2016, vs. Minnesota (Kai Forbath, kicker)

### OTHER DEFENSE

Shutout Posted
BY PACKERS — Sept. 30, 2018, vs. Buffalo (22-0)
BY OPPONENT — Dec. 30, 2018, vs. Detroit (31-0)

Fumble Returned for Touchdown
BY PACKERS — Dean Lowry, Dec. 3, 2017, vs. Tampa Bay (62 yards)
BY OPPONENT — Desmond Trufant, Sept. 17, 2017, at Atlanta (15 yards)

Safety Scored BY PACKERS — Team, Dec. 28, 2014, vs. Detroit (Matthew Stafford penalized

for intentional grounding in end zone)
BY OPPONENT — Mark Barron, Oct. 28, 2018, at L.A. Rams (Aaron Jones tackled in end zone)

<u>Five Sacks, Individual</u>
BY PACKERS — Vonnie Holliday, Dec. 22, 2002, vs. Buffalo
BY OPPONENT — Antwan Odom, Sept. 20, 2009, vs. Cincinnati

Four Sacks, Individual
BY PACKERS — Kabeer Gbaja-Biamila, Jan. 2, 2005, at Chicago
BY OPPONENT — Chris Clemons, Sept. 24, 2012, at Seattle

Three Sacks, Individual

BY PACKERS — Preston Smith, Sept. 22, 2019, vs. Denver BY OPPONENT — Ezekiel Ansah, Dec. 31, 2017, at Detroit

### **MISCELLANEOUS**

No Penalties
BY PACKERS — Nov. 4, 2013, vs. Chicago
BY OPPONENT — Dec. 14, 1997, at Carolina

Game Without Touchdown

BY PACKERS — Dec. 30, 2018, vs. Detroit BY OPPONENT — Sept. 5, 2019, at Chicago

50 Points, Game

BY PACKERS — 53, Nov. 16, 2014, vs. Philadelphia BY OPPONENT — 51, Nov. 24, 2008, at New Orleans

40 Points, Game
BY PACKERS — 42, Oct. 20, 2019, vs. Oakland
BY OPPONENT — 42, Nov. 20, 2016, at Washington

**500 Yards Total Offense**BY PACKERS — 540, Dec. 23, 2018, at N.Y. Jets
BY OPPONENT — 563, Oct. 6, 2019, at Dallas

Tie Game

Green Bay 29, Minnesota 29, Sept. 16, 2018



CHICAGO (AP) — The Green Bay Packers beat the Chicago Bears by on Thursday night, 10-3. And while it was ugly on offense, likely in great part due to the lack of action so many regulars on that side of the ball got in the preseason, it was a thing of beauty for the defenders in green, gold and white. On this night, the Packers were the Monsters of the Midway.

There was plenty of noise heading into Soldier Field about Chicago's D, which was dominant in 2018 as the Bears won the NFC North. And it played quite well against Aaron Rodgers and the Pack, sacking Rodgers the times and yielding only 213 yards.

But the Packers were stingler.

The Packers defense totaled five sacks on a clearly befuddled Mitchell Trubisky. The only turnover of the game was a fourth-quarter

A.Jones A.Rodgers J.Williams M.Valdes-Scantling Total

3.0 2.7 0.0 0.0 2.1

20020

M.Davis D.Montgomery M.Trubisky C.Patterson Total

Chicago Bears
ATT YDS
5 19
6 18
3 11

8 - 7 - 6 8 **G** 

....**j** 

RUSHING

**PASSING** A.Rodgers Total

38 38 4

CMP 18

203 203 5/37 5/37

--**∃** 

<sub>47</sub>45

oo 91.4 91.4

**PASSING** M.Trubisky Total

45 45 45

26 26

228 228 228

ood

27 27

--**≥** 

62.1 62.1

pick in the end zone by former Bears safety Adrian Amos.

Green Bay went into the end zone on an 8-yard jump-ball reception by tight end Jimmny Graham — a former college basketball player who boxed out to perfection on the play. That was the difference, thanks to the stingy Packers D.

The game also was marked by sloppy offense and penalties. But the Packers made the fewest mistakes and now lead the league's longest series 98-95-6. Green Bay has won 16 of the last 19 regular-season meetings, and Rodgers is 17-5.

Chicago's defense hardly slacked, getting five sacks — tying the most it has had against Rodgers. But it could do little with the ball and

Trubisky never found his stride. He even was sacked on Chicago's final offensive play.

Mason Crosby made a 39-yard field goal in the final period for Green Bay, while Chicago got a 38-yarder from Eddy Pineiro. Bears fans rejoiced in relief on the first score of the season: Pineiro's first-quarter field goal. The last such kick on Soldier Field was Cody Parkey's double-doink off the goalpost and crossbar that sent Chicago home from the wild-card round.

Each team had 10 penalties, there was a total of 467 yards of only offense, and several drops. At one point, Chicago had three straight penalties to put it in a first-and-40. No, the Bears didn't convert.

It was a rough staff in the opening series for Green Bay, A run and a pass netted zero yards, then Rodgers was sacked heavily by Royenson-Harris for a 10-yard loss. Rodgers was sacked again on the next three-and-out and Chicago took over at the Packers 36 after a punt. Chicago had forced 17 yards in losses on those series, and the Packers had minus-12 yards through one period.

Rodgers got it going at the start of the second quarter, launching a 47-yard completion to Marquez Valdes-Scantling. Two more completions got the Pack to the 8, and Graham then scored.

By halftime, Green Bay had outgained Chicago 119 yards to 98.

PASS RECEIVING
M.Valdes-Scantling
D.Adams
J.Graham
J.Williams
M.Lewis
T.Davis
R.Tonyan

1811123344**8** 

47 47 47 47 47

-00000-00**5** 

PASS RECEIVING
T.Cohen
A.Robinson
M.Davis
T.Gabriel
D.Montgomery
A.Shaheen
C.Patterson

102 17 17 24 27 27 3

ສຸດ 3 ດ 27 27 9 **ດ** 3 ດ 27 27 9 **ດ** 

**5**......

INTERCEPTIONS A.Amos Total

៰៰៰

**6**00

INTERCEPTIONS

LG 27

0

Total

Total

PUNTING J.Scott Total

9 **0** 

**YDS** 428 428

43.6 43.6

00**B** 

**N20** 

කුසු දි

**PUNTING** P.O'Donnell Total

∞ ∞ **8** 

42.5 42.5

00**TB** 

ι**Ν20** ω ω

555 **G** 

**OFFICIALS** — Referee: Tony Corrente (99); Umpire: Bill Schuster (129); Down Judge: Dana McKenzie (8); Line Judge: Tim Podraza (47); Field Judge: Anthony Jeffries (36); Side Judge: Boris Cheek (41); Back Judge: Todd Prukop (30); Replay Official: Charles Stewart

STARTING LINEUPS

Team Bears Packers Packers	VISITOR HOME:	M.Crosby	R.Gary, F.Brown C.Madis	GREEN W.Redm	RB	₽	8	WR	류	꼭	BG	C	LG	5	₩R		
		V	G 62 L.Pa . <b>DID NC</b> on, T/G 7/	I BAYS		45 D.Vitale	12 A.Rc	83 M.Va	89 M.Lewis	75 B.Bulaga	77 B.Turner	63 C.Linsley	65 L.Taylor	69 D.Ba	17 D.Adams	Offense	
Otr Time 1 4:09 2 13:08 4 5:15	Green E Chicago		trick, 6 72 T PLAY D A.Light,	UBSTITU 28 T.Brow	nes	ale	A.Rodgers	M.Valdes-Scantling	SiWis	laga	rner	ısley	ylor	D.Bakhtiari	ams	Ф	Green B
	Green Bay Packers Chicago Bears	(39)	R.Gary, G 62 L.Patrick, G 74 E.Jenkins, TI F.Brown. <b>DID NOT PLAY</b> — QB 8 T.Bo C.Madison, T/G 70 A.Light, DL 96 K.Keke.	n, RB 30	S	S	S	tling CB	СВ	0LB	Е	0LB	DE	Z	R		Green Bay Packers
Descrip eiro 38 yd ham 8 yd. osby 39 y	S	_	s, TE 80 J Γ.Boyle. LI (eke.	— K 2 M.( J.Williams		26 D	31 A	38 T	23 J.	91 P	50 B	55 Z	94 D	97 K	90 N	Defense	ers
tion (Ext Field Go. pass fror J. Field Go		Ħ	.Graham, <b>JACTIVE</b>	cB 37 J.	R.Greene	D.Savage	A.Amos	「.Williams	J.Alexander	P.Smith	B.Martinez	Z.Smith	D.Lowry	K.Clark	M.Adams	ř	
Play Description (Extra Point) (Drive Info) E Pineiro 38 yt. Field Goal (6-16, 344) J.Graham 8 yt. pass from A. Rodgers (M. Crosby kick) (4-74, 1.35) M. Crosby 39 yd. Field Goal (10-73, 6.33)		FIELD GOALS (made () & missed) E.Pineiro	WR 81 G S — WR	6 J.Scott, Jackson, (													
(Control of the control of the contr		LS (mad	Allison, TE 10 D.Shep	WR 11 T.I CB 39 C.S.													
Info) sby kick)	30 <b>⊢</b>	e()&m	: 85 R.Tor bherd, RB	Davis, WF Jllivan, LS	R	RB	æ	Q	_	æ	æ	C	LG LG	_	_		
(4-74, 1:3		<b>nissed)</b> E.Pineiro	ıyan, LB 9 22 D.Will	13 A.Laz 43 H.Bra		B 32	B 29	B 1(	E 85	T 7(	G 75	68	G 65	T 7:	E 87		
35). 	0 7 10		93 B.Go liams, C	zard, WI adley, LI			<ol><li>T.Cohen</li></ol>	0 M.Tr		) B.Massie	5 K.Long	3 J.Daniels		2 C.Leno		Offe	
111	00 <b>6</b>		odson, DL B 29 K.Hol	3 16 J.Kum 3 44 T.Sum	Ivis	D.Montgomery	nen	M.Trubisky	well	ssie	ng	niels	C.Whitehair	0	A.Shaheen	Offense	Chic
Visitor 0 7 7 10	<b>4</b> I&O	(3	3.Gary, G 62 L.Patrick, G 74 E.Jenkins, TE 80 J.Graham, WR 81 G.Allison, TE 85 R.Tonyan, LB 93 B.Goodson, DL 95 T.Lancaster, DL 98 :Brown. <b>DID NOT PLAY</b> — 08 8 T.Boyle. <b>INACTIVES</b> — WR 10 D.Shepherd, RB 22 D.Williams, CB 29 K.Hollman, LB 42 O.Burks, G 61 : Madison, T/G 70 A.Light, DL 96 K.Keke.	GREEN BAY SUBSTITUTIONS — K 2 M.Crosby, P 6 J.Scott, WR 11 T.Davis, WR 13 A.Lazard, WR 16 J.Kumerow, CB 20 K.King, S 25 W.Redmond, CB 28 T.Brown, RB 30 J.Williams, CB 37 J.Jackson, CB 39 C.Suilivan, LS 43 H.Bradley, LB 44 T.Summers, LB 51 K.Fackrell, LB	СВ	S	S	СВ	OLB	EB	ILB	OLB	유	4	믜		Chicago Bears
Visitor	9	8)	ster, DL 9 2 O.Burks,	0 K.King, 1 K.Fackr	20 P.A	39 E.J	21 H.C	23 K.Fuller	94 L.Floyd			52 K.Mack	98 B.N	91 E.Goldman	96 A.Hicks	Defense	Ś
Mr Home 3 7 3 0 3 7 3 0 3	Tota		6 61	S 25 ell, LB 52	20 P.Amukamara	E.Jackson	H.Clinton-Dix	uller	oyd	D.Trevathan	R.Smith	lack	B.Nichols	oldman	icks	se	
		_		To					Д,	÷,c	<u> 2</u>	5	Re	(oг	(do	Ξ.	D
By Rushing 10 10 By Passing 2 3 By Penalty 2 3 THIRD-DOWN EFFICIENCY 2-12-17% 3-15-20%	TOTAL FIRST DOWNS			Total	FUMBLES				Returns	t'hack)	VICY DELOTING		Returns	out of bounds)	(downed)	Davis	PUNT RETURNS
By Rushing By Passing By Penalty BrD-DOWN EFFI	IRST DO									lus)	ONIO			ds)			IIRNS I
FICIEN	SNAM			0	nLost R	o			0-		- č	5	_	_	2		S <
ς				0 0	FumLost Rec Yds TD FF Rec Yds TDBds	'n			0	00	ان د		_	0	0		
2-1	:			0 0	TO FF				0.0	0.0			1.0	0.0	0.0	0	ร์
1 10 2 2	Packers	Visitor		0	Rec Yo	Opp			0	00	5 -	3	4	0	0	) 4	.;; -
3 10 3 3-15-20%	Bears 16	Home		0 0	ls TDB	0			0	00	ءٰ -	,	_	0	0	⊸ ;	T C
		.  <u> </u>		0 1		두			- -	_	> C	j —	0 F	0	0		_ 
Net Pun TOTAL I No. au No. au	FGs - P			A.Jones Total	FUMBLES				Returns	נ שנה)	ALCA REIORNO		Returns		(downed) 2	Cohen	INT RE
Net Punting Average . TOTAL RETURN YARD No. and Yards Punt Re No. and Yards Kickoff I	FGs - PATs had block										OHNO						TIIRNS
<b>'erage</b> N YARI N YARI Punt Ri Kickoff	1 block				FumLos				0	c	٥	5	4		2	٠	S

FumLost Rec

o #

Rec

Out

YDS 0

O C

್ಕ

0

9.0 0.0 9.0

م<sup>1</sup>4

		0	Had Blocked	
	••	8-42.6	PUNTS Number and Average9-47.6	
28:57	TIME OF POSSESSION	2-1-1	KICKOFFS Number-In EZ-Touchbacks 3-3-3	42 34 7 76 5-20 14 0 0 1-0 9
ω	FINAL SCORE 10	4.2	Average gain per pass play	0 0 0 0 0-0 1 0 0 0-0 0
0	SAFETIES 0	45-26-1	PASS ATT-COMP-INT	1 1 0 2 0-0 0 0 0 0-0 0
0-0-0%	: GOAL-TO-GO EFFICIENCY1-2-50%	228	Gross yards passing 203	3 0 0 3 0-0 0 0 0 0-0 2
0-1-0%	RED-ZONE EFFICIENCY 1-2-50%	5-20	Times thrown - yards lost att. to pass 5-37	3 0 0 4 0 0 1 0 0 0 0 0
<u>;</u>	: FIELD GOALS Made-Attempts1-1	208	NET YARDS PASSING 166	
0-0	Kicking Made-Attempts1-1	1-2	Tackles for a loss-number and yards	2 2 0 4 0-0 0 0 0 0-0 0
0-0	EXTRA POINTS Made-Attempts1-1	3.1	Average gain per rushing play2.1	UT A TELTT SCK QBH EF EB INT PD
0	Passing	15	Total Rushing Plays	(OIIICIAI)
0	Rushing0	46	NET YARDS RUSHING 47	
0	: TOUCHDOWNS1	3.9	Average gain per offensive play3.7	
0-0	FUMBLES Number and Lost1-0	65	Total Offensive Plays	
10-107	PENALTIES Number and Yards10-71	254	TOTAL NET YARDS	
0-0	No. and Yards Interception Returns	0-2-0%	FOURTH-DOWN EFFICIENCY0-0-0-0%	
0-0	No. and Yards Kickoff Returns	3-15-20%	THIRD-DOWN EFFICIENCY 2-12-17% 3-15-20%	
4-36	: No. and Yards Punt Returns	ω	By Penalty	1.35)
36	TOTAL RETURN YARDS (not inc. kickoffs)1	10	By Passing	3
42.5	: Net Punting Average	ω	By Rushing	Visitor Home
0-0	FGs - PATs had blocked0-0	16	TOTAL FIRST DOWNS 13	0 0 0 3
Bears	Packers	Bears	Packers	
Home	Visitor	Home	Visitor	3 4 01 1242
				(38)

B.Martinez
K.Clark
P.Smith
R.Greene
J.Alexander
K.King
Z.Smith

뒫

Sck QBH FF 3 1-6 0 0

ooooo∄

T.Brown

D.Lowry D.Savage

R.Gary K.Fackrell T.Williams **GREEN BAY DEFENSIVE STATISTICS** 

GREEN BAY, Wis. (AP) — All that mattered to Aaron Rodgers on Sunday was that the Packers won.

Rodgers threw two early touchdowns and Green Bay held on for a 21-16 victory over the Minnesota Vikings.

On a day when the Packers honored late hall of Fame Bart Starr at haftime, Rodgers but on quite a show — particularly early. Rodgers completed nine of his first 10 passes for 134 yards and two touchdowns and had a perfect 158.3 rating through the first quarter. He finished 22 of 34 for 209 yards.

Rodgers and new coach Mart LaFleur experimented with Rodgers wearing a playcall wristband in the hope that it would speed up the play-calling

process and get the offense out of the huddle quicker.

After scoring on each of its first three possessions, Green Bay's offense failed to muster another point. But the hot start was enough to win.

The Packers remained unbeaten under LaFleur after opening the NFL's 100th season with a victory at rival Chicago. They also beat the Vikings (1-1) for the fifth time in the past seven games at Lambeau Field.

Minnesota's Dalvin Cook had a career-high 154 yards and a touchdown on 20 carries. It was the third-year pro's second consecutive game with

over 100 yards rushing. Cook also had 37 yards receiving in the loss.

After throwing the ball just 10 times in the opener against Atlanta, Kirk Cousins finished 14 of 32 with 230 yards, a touchdown and two interceptions. Cousins was picked of by Kevin King in the end zone late in the fourth quarter.

The Vikings are 5-2-1 in last their eight meetings against Green Bay.

Rodgers and Davante Adams connected on a 35-yard completion on the Packers first offensive play. Rodgers found running back Jamaal Williams for a 15-yard touchdown to cap a four-play. Z5-yard drive.

Adams finished with 106 yards on seven catches.

A.Th D.Co K.Ru C.Be S.Di I.Sm Tota

K.Co Total

D.Co A.Mi A.Ab Tota

It took Green Bay's offense all of 12 minutes to score more points (14) than it did in the season opener at Chicago (10).

After a missed field goal by Minnesota, receiver Geronimo Allison, who did not see a single pass against the Bears, gave the Packers a two-score

advantage on a 12-yard strike from Rodgers.

Green Bay took over at the Vikings' 33 after defensive lineman Kenny Clark sacked Cousins, forcing a fumble. Dean Lowry recovered the loose ball. The Packers took a commanding 21-0 lead two minutes into the second quarter on a 2-yard run by Aaron Jones.

After rushing for 111 yards and two touchdowns in a win last week against the Falcons, Cook broke out for a 75-yard score following a missed.

tackle by rookie safety Darnell Savage.
Stefon Diggs scored the Vikings' other touchdown with a 45-yard grab with 9:12 to play in the third. Minnesota had eight penalties for 100 yards.

OFFICIALS — Referee: John Hussey (35); Umpire: Alan Eck (76); Down Judge: Kevin Codey (16); Line Judge: Carl Johnson (101); Field Judge: Alen Baynes (56); Side Judge: Jabir Walker (26); Back Judge: Brad Freeman (88); Replay Official: Terri Valenti

### UT 71 Rhelff LG 78 D.Dozier C 56 G.Bradbury RE 97 E.Griffen C 56 G.Bradbury RE 97 E.Griffen RG 64 J.Kline RT 75 B.Dubaga RT 75 Offense 14 S.Diggs 71 R.Reiff 78 D.Dozier 56 G.Bradbury 64 J.Kline 75 B.O'Neill 82 K.Rudolph 84 I.Smith 19 A.Thielen 8 K.Cousins 33 D.Cook Minnesota Vikings STARTING LINEUPS Offense D.Adams D.Bakhtiari Green Bay Packers C.Be C.Be K.Co S.Di I.Sm I.Sm H.Sr H.M C.Be Cout (t'ba Retu Ret S

21	16			:55)	1) (3-42, 0:	S.Diggs 45 yd. pass from K.Cousins (kick blocked) (3-42, 0:55)	3 9:12		Vikings
2	10					D.Bailey 31 yd. Field Goal (6-60,	0:51	<b>N</b> 2	Vikings
21	7					D.Cook 75 yc		<b>6</b> 2	Vikings
21	0		3, 2:00)			A.Jones 2 yd. run (M.Crosby kick) (4-3		2	Packers
14				33, 5:58) .	kick) (11-6	G.Allison 12 yd. pass from A.Rodgers (	3:18	_	Packers
. ~	0		(M.Crosby kick) (4-75, 2:10)	75, 2:10) .	/ kick) (4-7	J.Williams 15 yd. pass from A.Rodgers		_	Packers
Home	Visitor					Play Description (Extra Point) (D		Ę,	Team
21	0	0	0	7	14	Green Bay Packers	Green		HOME:
<b>Total</b>	<b>.</b>	0 <b> 4</b>	ත <b> ය</b>	<b>1</b> ≥0	o <b>-</b>	sota Vikings	Minne		VISITOR:
						4/WL (31)			<b>D.</b> Вапеу

D.Lowry	P.Smith	A.Amos	B.Goodson	J.Alexander	Z.Smith	K.Clark	D.Savage	B.Martinez		
_	ω	4	2	ω	ω	4	6	14	Ľ	
2	_	0	ω	2	4	ω	_	ω	Þ	
_	0	2	0	0	0	_	0	0	뒫	
ω	4	4	5	5	7	7	7	17	Ϊ	
0-0	0-0	0-0	0-0	0-0	<u>-</u> 0	1-7	0-0	0-0	Sck	GRE
_	ယ	0	_	0	2	5	0			EEN
0	0	0	0	0	0	_	_	0	Ŧ	ΒA
_	0	0	0	0	0	0	0	0	$\mathbb{F}$	40
0-0	5	0-0	0-0	0-0	9	0-0	0-0			EFE
0	_	0	0	4	0	0	2	0	В	SN
Totals	T.Williams	R.Greene	R.Gary	K.Fackrell	F.Brown	T.Lancaster	M.Adams	K.King		VE STATISTIC
42	0	0	0	0	0	_	_	0	F	S (official)
25	0	_	_	_	_	0	0	2	Þ	cial
4	0	0	0	0	0	0	0	0	Ħ	_
67	0	_	_	_	_	_	_	2	Ξ	
1-7	9	9	9	9	9	9	9	9	Sck	
15	0	0	0	ω	0	0	0	0	QBI	
ω	_	0	0	0	0	0	0	0	Ħ	
2	_	0	0	0	0	0	0	0	Ŧ	
2-5	0-0	0-0	0-0	0-0	0-0	0-0	0-0	1-0	Int P	
7	0	0	0	0	0	0	0	0	D	

Had Blocked

0

WBLES Facebe Seebe Sousins Solitings Mith Smith Smith Wata'afa tal	NT RETURNS eebe eebe eebe of tof bounds) ack) urns CK RETURNS aack) turns	TERCEPTIONS al NTING N olquitt	SSING AT a cousins 3 al 3 al 3 al 3 al 3 al 3 al 5 al 5 al	ISHING Sook Mattison Cousins Sudullah
'um Lc 2 2 2 0 0 0 0 0 0 0 0 0 0 0 0 0 0 0 0	0 0 0 4 1 1 0 4 0 4 0	თთ <b>Ō</b>	ATT C 32 32 32 NG	=
Own Lost Rec 0 1 1 0 1 1 0 0 0 0 0 0 2 2 2	YDS 25 0 0 25 25 25 0	NO 0 YDS 264 264	NOY	Minnesota Vikings  ATT YDS / 20 154 20 25 4 25 2 17 1 2 27 198
r Yds		YDS 0 <b>AVG</b> 44.0 44.0	YDS SKJ 230 1/ 230 1/ 230 1/ 75 75 37 9 61 49 49 230	ota Vik YDS 154 25 17 17
0000000 <b>T</b>	<b>AVG</b> 0.0 0.0 0.0 0.0	<b>2</b> 44	777	Vikings DS / 154 25 17 17
FF Rec 0 0 0 0 0 0 0 0 0 0 0 0 0 0 0 0 0 0 0	FC 2002C	G	TO 1 1 1 1 1 1 1 1 1 1 1 1 1 1 1 1 1 1 1	8 7.7 6.3 8.5 2.0 7.3
≾	155 156 157	LG B IN20	61 61 61 30 30 451 451 61	<b>LG</b> 75t 14 11 2 75
000000 <b>v</b>	00 1500 15 <b>0</b>	80 °	22 <b>2</b>	0.10 —
Bds 1	0000 TD	0 0 52 52 52	7D 52.9 52.9 0 0 0 1	-0001 <b>D</b>
FUMBLES G.Allison A.Rodgers T.Williams K.Clark D.Savage D.Lowry Total	PUNT RETURNS T.Davis (downed) Returns KICK RETURNS (*back) Returns	INTERCEPT P.Smith K.King Total PUNTING J.Scott Total	PASSING AT A Rodgers 3 Total 3 PASS RECEIVING D.Adams G.Allison M.Valdes-Scantling J.Kulmerow Total	RUSHING A.Jones J.Williams A.Rodgers
Fum	RNS NO	NO 8 8 8	<b>-</b> 44	
Own Lost Rec 1 0 0 0 0 0 0 0 2 0	YDS 0 0 1	NO 1 1 2 7 1 2 7 1 381 381	CMP 22 22 22 NO 7 4 4 4 3 3 3 3 3 22 22	33
00000000000000000000000000000000000000		<b>AVG</b> 47.6 47.6	YDS \$ 209 209 11	Bay F YI
000000 <b>T</b>	<b>AVG</b> 0.0  0.0 <b>AVG</b> 0.0	<b>Ö</b> roor <b>S</b> 44	SKYD 2/18 2/18 2/18 7/DS 106 34 34 25 19 13 12 209	ATT YDS A ATT YDS A 23 16 28 1 0 33 144
Opp 0 0 0 0 1 1 1 0 1 0 1 0 1 0 3 2	- π - ο ο ο ο ο ο ο ο ο ο ο ο ο ο ο ο ο ο ο	AVG 5.0 0.0 2.5 NET 42.0 42.0	22 2 2 2 2 2 2 2 2 2 2 2 2 2 2 2 2 2 2	% AVG 5.0 3.1 0.0
2 1 0 0 1 0 1 0 0 1 0 0 0 0 0 0 0 0 0 0		LG 5 1 1 1 1 1 1 1 1 1 1 1 1 1 1 1 1 1 1	39 39 15 122 123 124 124 124 125 123 39	
0 0 0 0 0 0 0 0 0 0 0 0 0 0 0 0 0 0 0	٥ و و و و	LG 5 5 1	00 <b>Z</b>	15 10 0
Out	<b>6</b> 0 <b>6</b> 0 0 0 0 0 0 0 0 0 0 0 0 0 0 0 0 0 0 0	10 0 0 0 59 59	7D 0 0 0 0 0 0 0 0 0 0 0 0 0 0 0 0 0 0 0	1 0 1 TD

B.Co Tota Tota Ξ

VISITOR	ноте	. VISITOR	Home
Vikings	Packers	Vikings	Packers
TOTAL FIRST DOWNS	20	: FGs - PATs had blocked	0-0
By Rushing	7	Net Punting Average	42.0
By Passing	12	TOTAL RETURN YARDS (not inc. kickoffs)25	σı
	_	No. and Yards Punt Returns	2-0
THIRD-DOWN EFFICIENCY 4-13-31%	5-15-33%	No. and Yards Kickoff Returns	0-0
FOURTH-DOWN EFFICIENCY0-0-0-0%	0-1-0%	No. and Yards Interception Returns	2-5
TOTAL NET YARDS421	335	PENALTIES Number and Yards 8-100	6-35
Total Offensive Plays	69	FUMBLES Number and Lost5-2	2-2
play		TOUCHDOWNS 2	ω
NET YARDS RUSHING 198		Rushing1	_
Total Rushing Plays		: Passing	2
Average gain per rushing play7.3		EXTRA POINTS Made-Attempts	<u>မ</u> မ
:	3-5	Kicking Made-Attempts1-2	သ မ
<b>NET YARDS PASSING</b> 223	191	FIELD GOALS Made-Attempts1-2	0-0
Times thrown - yards lost att. to pass	2-18	RED-ZONE EFFICIENCY 0-2-0% 3-3-100%	3-3-100%
Gross yards passing 230	209	: GOAL-TO-GO EFFICIENCY0-2-0% 2-2-100%	2-2-100%
PASS ATT-COMP-INT	34-22-0	SAFETIES	0
Average gain per pass play 6.8		FINAL SCORE	21
acks	4-4-4	TIME OF POSSESSION	34:06
PUNTS Number and Average6-44.0	8-47.6	• • •	



GREEN BAY, Wis. (AP) — Aaron Rodgers thought his jersey never looked so clean following a game.

The offensive line kept Rodgers upright, the two-time MVP threw for 235 yards and a touchdown, and Aaron Jones tied a career high by running for two scores to lead the Green Bay Packers to a 27-16 victory over the Denver Broncos on Sunday.

For the third straight game, Von Miller, Bradley Chubb and the Denver defense failed to record a sack or force a turnover.

The Broncos (0-3) fell to 0-6-1 all-time on the road against the Packers.

While Rodgers stayed clean, Joe Flacco did not. Preston Smitt matched a career high with three sacks as Green Bay got to Flacco six times and forced three turnovers to lead the Packers (3-0) to the win despite being dominated in time of possession, 35:34 to 24:26.

Flacco was 20 of 29 for 213 yards with an interception and no touchdowns.

Rodgers found Marquez Valdes-Scantling on a 40-yard strike on the opening drive and finished 17 of 29. Jones' touchdown runs came from 7

yards and 1 yard out.
Following Valdes-Scantling's first score of the season, Flacco and the Broncos' offense spoiled a 60-yard kickoff return by Diontae Spencer, going

more than eight minutes three-and-out on their first possession. But Denver tied it at 7 on a 1-yard run by Phillip Lindsay at the start of the second quarter. The score capped a 15-play, 75-yard drive that ate up

Mason Crosby put the Packers ahead on a 42-yard field goal with 11:19 to go in the first half. The Broncos answered about eight minutes later with a field goal of their own.

Green Bay's new-look defense continued its impressive start to the season. After a sack by Za'Darius Smith, who finished the day with two, fellow newcomer Smith followed with one of his three sacks. Flacco coughed up the ball and Rashan Gary recovered it at the Broncos' 5. Jones ran it in from the 7 and Green Bay took a 17-10 lead into the locker room.

Packers comerback Jaire Alexander opened the third quarter by recording his first career forced fumble recovery after stripping Noah Fant on a 4-yard completion. Green Bay took advantage as Rodgers hit fullback Damy Vitale for a 27-yard gain that put the ball on the 1 before Jones ran it in for his second touchdown to make it 24-10. It was Jones' second career multi-touchdown game. The third-year running back also had two

rushing touchdowns last season against the Dolphins.

Lindsay cut it to 24-16 on a 1-yard run with about six minutes left in the third. Brandon McManus missed the extra point.

recorded his first career sack Crosby added a 41-yard field goal in the fourth quarter to make it a two-possession game.
The Packers drafted both Gary and safety Darnell Savage in the first round in April. Savage had his first career interception Sunday, while Gary

OFFICIALS — Referee: Bradley Rogers (126); Umpire: Tony Michalek (115); Down Judge: Kent Payne (79); Line Judge: Julian Mapp (10); Field Judge: Aaron Santi (50); Side Judge: Don Willard (58); Back Judge: Gregory Steed (12); Replay Official: John McGrath

STARTING LINEUPS

Green Bay Packers

Denver Broncos

Martinez	Team         Out Time         Play Description (Extra Point) (Drive Info)         Visitor         Home         Hy Penalty           Packers         1 12:16         M. Valdes-Scantling 40 yt. pass from A. Rodgers (M. Crosby kick) (5-75, 2:44)         0         7 </th <th>(30) FIELD GOALS (made ( ) &amp; missed)  M.Crosby (42) (41) 45WR  Total (42) Packers (7 10 7 3 0 27</th> <th>EEN BAY SUBSTITUTIONS — K 2 M.Crosby, P 6 J.Scott, WR 10 D.Shepherd, WR 13 A.Lazard, S 25 W.Redmond, CB 27 1. Erown, RB 30 J.Williams, CB 37 J.Jackson, CB 38 T.Williams, CB 39 C.Sullivan, LS 43 H.Bradley, LB 44 T.Summers, LB 51 K.F. (Sany, G 62 L.Patrick, T/G 70 A.Light, TE 80 J.Graham, WR 81 G.Allison, TE 85 R.Tonyan, TE 88 E.Baylis, DL 96 K.Keke, DL 98 T. PLAY — QB 8 T.Boyle, INACTIVES — WR 16 J.Kumerow, RB 22 D.Williams, CB 29 K.Hollman, LB 42 O.Burks, G 61 C.Mankey, DL 90 M.Adams.</th> <th>  Son II.B 47 J.Jewell</th> <th>72 G.Bolles         NT         96 S.Harris         LT         69 D.Bakhtlari         NT         97 K.Clark           66 D.Risner         DE         95 D.Wolfe         LG         74 E.Jenkfins         DE         95 T.Lancaster           60 C.McGovern         SLB         58 D.Wubb         C         63 C.Linsley         OLB         91 P.Smith           65 R.Leary         WLB         58 V.Miller         RG         77 B.Turner         ILB         50 B.Martinez</th> <th>Offense Defense Offense 10 E.Sanders DE 99 A.Gottsis WR 17 D.Adams</th>	(30) FIELD GOALS (made ( ) & missed)  M.Crosby (42) (41) 45WR  Total (42) Packers (7 10 7 3 0 27	EEN BAY SUBSTITUTIONS — K 2 M.Crosby, P 6 J.Scott, WR 10 D.Shepherd, WR 13 A.Lazard, S 25 W.Redmond, CB 27 1. Erown, RB 30 J.Williams, CB 37 J.Jackson, CB 38 T.Williams, CB 39 C.Sullivan, LS 43 H.Bradley, LB 44 T.Summers, LB 51 K.F. (Sany, G 62 L.Patrick, T/G 70 A.Light, TE 80 J.Graham, WR 81 G.Allison, TE 85 R.Tonyan, TE 88 E.Baylis, DL 96 K.Keke, DL 98 T. PLAY — QB 8 T.Boyle, INACTIVES — WR 16 J.Kumerow, RB 22 D.Williams, CB 29 K.Hollman, LB 42 O.Burks, G 61 C.Mankey, DL 90 M.Adams.	Son II.B 47 J.Jewell	72 G.Bolles         NT         96 S.Harris         LT         69 D.Bakhtlari         NT         97 K.Clark           66 D.Risner         DE         95 D.Wolfe         LG         74 E.Jenkfins         DE         95 T.Lancaster           60 C.McGovern         SLB         58 D.Wubb         C         63 C.Linsley         OLB         91 P.Smith           65 R.Leary         WLB         58 V.Miller         RG         77 B.Turner         ILB         50 B.Martinez	Offense Defense Offense 10 E.Sanders DE 99 A.Gottsis WR 17 D.Adams
Tackles for a loss-number and yards  NET YARDS PASSING  Times thrown - yards lost att. to pass.  Gross yards passing  PASS ATT-COMP-INT  Average gain per pass play  KICKOFFS Number-In EZ-Touchbacks  PUNTS Number and Average  Had Blocked	N. JOJI		'	ES FumLos	KICK RETURNS         NO         YDS         AVG         FC         LG         TD           1, Depender         1         60         60.0         0         60         0           (Tback)         5         0         0         0         0         0         0           Returns         1         60         60.0         0         60         0         0	Returns 1 3 3.0 2 3 0
Kicking Made-Attern FIELD GOALS Made RED-ZONE EFFICIE GOAL-TO-GO EFFIC SAFETIES FINAL SCORE TIME OF POSSESSI	No. and Yards Punt No. and Yards Kicko No. and Yards Intere PENALTIES Number of TOUCHDOWNS Rushing Passing	FGs - PATs had blo Net Punting Averag	otal	FUMBLES Fum Lo J.Alexander 0 P.Smith 0 R.Gary 0	KICK RETURNS NO (†back) 4  Returns 0	(ťback) 1 Returns 0

FUMBLES N.Fant J.Flacco Total	KICK RETURNS D.Spencer (t'back) Returns	PUNT RETURNS D.Spencer (t'back) Returns	<b>PUNTING</b> C.Wadman Total	INTERCEPTIONS Total	Total	PASS RECEIVING C.Sutton P.Lindsay R. Freeman N.Fant J.Heuerman E.Sanders	PASSING J.Flacco Total	RUSHING P.Lindsay R.Freeman J.Flacco Total
Fum	RNS NO	RNS NO	ωω <b>δ</b>	SNOI		IVING	ATT C	
Own Fum Lost Rec 1 1 0 1 1 0 2 2 0	≤	YDS 0	<b>YDS</b> 148 148	0 <b>N</b>	20	<b>δ</b>	20 20 20	Denver ATT 21 15 2 38
n 0 0 0 0			<b>AVG</b> 49.3 49.3	YDS 0	213	YDS 87 49 10 37 20 10	YDS SH 213 6 213 6	er Brond YDS 81 63 5 149
0 0 <b>TD</b>	<b>AVG</b> 60.0 60.0	<b>AVG</b> 3.0 0.0	<b>NET</b> 42.7 42.7				<b>SK/YD</b> 6/52 6/52	òs
Opp FF Rec 0 0 0 0	7 0000	70 02 2	.7.7 <b>T</b>	<b>AVG</b>	10.7	<b>AVG</b> 17.4 12.3 2.5 12.3 10.0	- -	<b>AVG</b> 3.9 4.2 2.5 3.9
0 Yds	<sub>60</sub> စ <b>်</b>	<b>င်</b> ၁ ၁ ၁ ၁	B 1 1	<sub>0</sub>	52	52 36 17 10 6	525 <b>6</b>	13.33.9 <b>G</b>
<b>6</b> 00	QGOG	ω οω <b>Ω</b>					1 1 <b>Z</b>	
Out Bds 0 0	000 <b>T</b>	6 oo	59 59	0 <b>T</b>	0		<b>75.8</b>	2002
FUMBLES J.Alexander P.Smith R.Gary Total	(t'back) Returns	PUNT RETUR D.Shepherd (out of bounds) (t'back) Returns	PUNTING J.Scott Total	INTERCEPTION D. Savage	G.Allison Total	PASS RECEI M.Valdes-Scan D.Adams J.Williams D.Vitale M.Lewis R.Tonyan A.Jones	PASSING A.Rodgers Total	RUSHING J.Williams A.Jones A.Rodgers Total
nder h	RETURNS	RETURNS erd ounds)	PUNTING NO J.Scott 4 Total 4	INTERCEPTIONS D.Savage Total	G.Allison Total	PASS RECEIVING M. Valdes-Scantling D. Adams J. Williams D. Vitale M. Lewis R. Tonyan A. Jones	>	RUSHING J.Williams A.Jones A.Rodgers Total
LES Fum nder 0 h 0	RETURNS NO 4	NS NO	N 0 4 4		G.Allison Total	-Scantling s	ATT 29 29 29	ω
LES FumLost Rec nder 0 0 h 0 0 0 h 0 0 0	RETURNS NO	S	NO YDS 4 212 4 212	0	G.Allison 1 Total 17	Scantling NO Scantling 6 Scantling 4 S S 1 1 1 1 1	>	Green ATT 12 10 10 23
LES Fum nder 0 h 0	RETURNS NO YDS 4 0	NS NO YDS	NO YDS AVG 4 212 53.0 4 212 53.0		G.Allison 1 -1 Total 17 235	-Scantling s	ATT CMP YDS 29 17 235 29 17 235	Green ATT 12 10 10 23
Own Own Ider 0 0 0 0 1 0 0 0 0 1 0 0 0 0 0 1 0 0 0 0	RETURNS NO YDS AVG 4 0 0.0 0 0 0.0	NS NO YDS AVG	NO YDS 4 212 4 212	0	1 -1 -1 17 235 13	Scantling NO Scantling 6 Scantling 4 S S 1 1 1 1 1	ATT CMP YDS S 29 17 235 29 17 235	Green Ba) 3 ATT 12 10 1 23
Own Opp LES FumLost Rec Yds TD FF Rec nder 0 0 0 0 1 1 0 0 0 0 0 1 1 0 0 0 0 0 1 1 0 0 0 0	RETURNS NO YDS 4 0	NS NO YDS AVG FC	NO YDS AVG NET TB 4 212 53.0 47.3 1 4 212 53.0 47.3 1	NO YDS AVG 1 0 0.0 1 0 0.0	1 -1 -1.0 17 235 13.8	ECEIVING NO YDS AVG -Scantling 6 99 16.5 8 14.0 9 17.0 1 19 19.0 1 4 4.0	ATT CMP YDS SK/YD 29 17 235 0/0 29 17 235 0/0	Green Bay Packers  ATT YDS AVG 12 59 4.9 10 19 1.9 1 -1 -1.0 23 77 3.3
Own Own Ider 0 0 0 0 1 0 0 0 0 1 0 0 0 0 0 1 0 0 0 0	RETURNS NO YDS AVG 4 0 0.0 0 0 0.0	NS NO YDS AVG	NO YDS AVG NET T 4 212 53.0 47.3 4 212 53.0 47.3	NO YDS	1 -1 17 235	ECEIVING NO VDS AVG L Scantling 6 99 16.5 4 56 14.0 2 27 13.5 27 27.0 1 19 19.0 1 1 1 1 1 1 1 1 1 1 1 1 1 1 1 1 1 1 1	ATT CMP YDS SK/YD TD 29 17 235 0/0 1 29 17 235 0/0 1	Green Bay Packe 3 ATT YDS 12 59 10 10 1 1 -1 23 77

Visitor	Home	Visitor	Home
Broncos	<b>Packers</b>	Broncos	<b>Packers</b>
TOTAL FIRST DOWNS 20	16	FGs - PATs had blocked0-0	0-0
By Rushing	7	Net Punting Average	47.3
By Passing	<b>∞</b>	TOTAL RETURN YARDS (not inc. kickoffs)3	0
By Penalty	_	No. and Yards Punt Returns	0-0
CY 8-15-53%	2-9-22%	No. and Yards Kickoff Returns	0-0
FOURTH-DOWN EFFICIENCY 1-2-50%	0-0-0%	: No. and Yards Interception Returns	1-0
TOTAL NET YARDS310	312	PENALTIES Number and Yards3-27	7-53
Total Offensive Plays73	52	FUMBLES Number and Lost2-2	0-0
Average gain per offensive play4.2	6.0	TOUCHDOWNS 2	ω
	77	Rushing	2
Total Rushing Plays	23	: Passing	_
Average gain per rushing play3.9	3. 3.	EXTRA POINTS Made-Attempts	3-3
Tackles for a loss-number and yards	4-9	: Kicking Made-Attempts1-2	3-3
<b>NET YARDS PASSING</b> 161	235	FIELD GOALS Made-Attempts1-1	2-3
Times thrown - yards lost att. to pass 6-52	0-0	RED-ZONE EFFICIENCY 2-3-67%	2-2-100%
Gross yards passing 213	235	: GOAL-TO-GO EFFICIENCY2-3-67% 2-2-100%	2-2-100%
PASS ATT-COMP-INT29-20-1	29-17-0	SAFETIES	0
Average gain per pass play	8.1	FINAL SCORE	27
S	6-6-5	TIME OF POSSESSION	24:26
PUNTS Number and Average 3-49.3	4-53.0	•••	

Philadelphia Eagles

Green Bay Packers

RREEN BAY, Wis. (AP) — The short-handed Philadelphia Eagles promoted Graig James, the second-year undrafted cornerback to the active roster two days before the prime-time matchup in Green Bay, James responded by making the game-winning play in the 34-27 win over the Packers on Thursday night.

With 25 seconds left, James ij jumped a quick slam by Marquez Valdes-Scantling and tipped Aaron Rodgers pass into the end zone where Nigel Bradham collected it and sealed the victory.

Combrate it and seated the victory.

Londain Howard gained Green Bay for his second career three-touchdown game and the Eagles (2-2) ended a two-game losing streak.

Howard finished with 87 yards on 15 carters and two bucchdowns rushing and one receiving, Carson Wentz went 16 for 27 for 180 yards, three scores and no turnowers, and the Eagles rebunded after losing consecutive games by a combined seven points.

Rodgars started 10 for 10 and finished 34 for 53 for 422 yards, two for the field for the Packers (3-1) on the last drive because of a toe injury. Adams was for the field for the Packers (3-1) on the last drive because of a toe injury. Adams was for the field on a stretcher late in the fourth quarter, which forced coach houg Peelsson to turn to James.

Rodgars had first-and-goal from the 1 after the delay and threw four straight incompletions.

After puriting on its first two drives and falling behind 10-0, Philadelphia scored on four straight possessions against a defense that had only given up 35 hough the first three games.

Sacked six times in the previous two games, Wentz managed to stay upright. Zach Ertz had a team-high seven catches for 65 yards, and Alshon Jeffery, who is sacked six times in the previous two games, Wentz managed to stay upright. Zach Ertz had a team-high seven catches for 65 yards, and Alshon Jeffery, who is sacked six times in the previous two games. Wentz managed to stay upright. Zach Ertz had a team-high seven catches for 65 yards, and Alshon Jeffery, who is sacked six times in the previous two games. Wentz managed to stay upright. Zach Ertz had a team-high seven catches for 65 yards, and Alshon Jeffery, who is sacked six times in the previous two games. Wentz managed to stay upright. Zach Ertz had a team-high seven catches for 65 yards, and Alshon Jeffery, who is sacked six times in the previous two games. Wentz managed to stay upright. Zach Ertz had a team-high seven catches for 65 yards, and Alshon Jeffery. Who is a first two for the hird consecutive game as two years and d

OFFICIALS — Referee: Clay Martin (19); Umpire: Fred Bryan (11); Down Judge: Jerod Phillips (6); Line Judge: Gary Arthur (108); Field Judge: Nathan Jones (42); Side Judge: Greg Gautreaux (80); Back Judge: Gregory Wilson (119); Replay Official: Tom Sifferman

### STARTING LINEUPS

GREEN BAY SUBSTITUTIONS — K 2 M.Crosby, P 6 J.Scott, WR 10 D.Shepherd, WR 13 A.Lazard, CB 27 T.Smith, CB 28 T.Brown, CB 37	11 C.Wentz S		13 N.Agholor S	88 D.Goedert CB	86 Z.Ertz CB	65 L.Johnson OLB	79 B.Brooks MLB	62 J.Kelce					Philadelphia Eagles	
M.Crosby, P 6 J.Scott, WR 10 D.Shepherd	42 A.Sendejo F							B.Graham	F.Cox L	H.Ridgeway L	D.Barnett V	Defense		STARTING LINEUPS
WR 13	В 3	RB 3	В 1	R 8	 &	T 7	G 7	6	3 7	6	R 1			(O)
A.Lazard, CB 27 T.Smi	0 J.Williams	3 A.Jones	2 A.Rodgers	3 M.Valdes-Scantling	0 J.Graham	5 B.Bulaga	7 B.Turner	3 C.Linsley	4 E.Jenkins	9 D.Bakhtiari	7 D.Adams	Offense	Green Ba	
th, CB 28	S	S	S					OLB		N	유		Bay Packers	
T.B	26	25	∽	20	23	55	50	91	95	97	94	De	ers	
rown, CB 37	26 D.Savage	25 W.Redmond	A.Amos	K.King	J.Alexander	Z.Smith	B.Martinez	P.Smith	T.Lancaster	K.Clark	D.Lowry	Defense		
Total	B.Gra	D Bar	E			Retur	(+,pac	M.Sai	SS			Retur	(out o	PUN

J.Jackson, CB 38 T.Williams, CB 39 C.Sullivan, LS 43 H.Bradley, LB 44 T.Summers, FB 45 D.Vitale, LB 51 K.Fackrell, LB 52 R.Bady, G 62 L.Patrick, T/G 70 A.Light, WR 81 G.Allison, TE 85 R.Tonyan, TE 88 E.Baylis, TE 89 M.Lewis, LB 93 B.Goodson, DL 96 K.Keka, DL 98 F.Brown. **DID NOT PLAY** — 0B 8 T.Boyle. **INACTIVES** — WR 16 J.Kumerow, RB 22 D.Williams, CB 29 K.Hollman, LB 42 O.Burks, G 61 C.Madison, G/T 67 A.Pankey, DL 90 M.Adams.

## FIELD GOALS (made () & missed)

T.Williams	P.Smith	D.Lowry	K.Clark	A.Amos	W.Redmond	B.Martinez			Eagles	Packers	Eagles	Packers	Eagles	Eagles	Packers	Eagles	Packers	Packers	Team		HOMF:	VISITOR:		
1 2	_	. ω . o	3 4	5 2	7 1	13 4				3 3:16										9	Green Bay Packers	Philadelp		
0	<b>-</b>	0	_	_	0	0	뒾		ے	ے.	ے	G	ے	0	<	Α	<	A	0		₹ Pa	hia E		
ယ	ມເ	ာ ယ	7			17			.HOW	.Grah	.How	Allis	How	.Goe	I.Cro	.Jeffe	1.Cro	.Jone	lay	9	ckers	agles		
0-0							CO.	മ	ard 2	am 1	ard 2	on 19	ard 1	dert 3	sby 3	Į 6	A.Crosby 30	S V S	Desc			0,		
						0	2	GREEN BAY DEFENSIVE S	a z ya. run (J.EIIIOtt K	4 yd.	U yd.	yd.		yd. F	yd.	yd. pa	0 yd.	d. rur	ripti					
0 0							Ĩ	Ë	nn (	pass	pass	pass fron	run (J.Elliot	pass from C.Wentz (	d. Field Goal	oass fr	Field	(M	9					
						0	דו דו	₹		Trom	mon	from	Ellio	from	Goal	rom C.Wentz	Field Goal	Crost	Extra					
						,		ᇛ	II KIC	A.R	C	A.Ro	# Kic	C.W	$\overline{}$	.Wer	(15-78,	by Kic	Po					
0-0							D. P	買	K) (0-	odge	entz	dger	Σ 4	Zine	7-63, 3:24)	J 7	78, 8	Š G	E					
0	0	0	0	0	0	0	0	3	, ,	7, (M	(pass	s (M	(4-17, (	Ē	24)	E	8.01)	89	Driv					
Gala	Totals	K.King	T.Lancaster	R.Gary	J.Alexander	B.Goodson		E STATISTIC	(ICK) (8-75, 4:U3)	(M.Crosby Kick) (8-72	d 20 yd. pass from C.Wentz (pass failed) (8-76, 3:43)	Crosby kick) (7-70	):54)	ott kick) (11-60, 5:39)		tt kick) (5-34, 2:13)		2:18)	e Info)		7	0	_	M.Cros
							_	လ (၀	-	3.3	) ·	0:50	:	39)		:		i			3	21	v	ģ
						2	7	(official	:	£ :	:	:		1	1	1	:	1						
						0		<u>a</u>	:	1	:	1	1	1	1	1	:	i						
						0			:	:	1	1	1	1	1	1	:	1		-	7	<b>ග</b> (	ω	
	<u> </u>					2			:	1	1	i	1	1	1	1	1	1						
5						임			:	i	:	1	:	:	:	:	:	:		,	_	~ 10	_	(3
-	7 -	0	0	0	0	0	BH		:	:	:	:	:	:	:	:	:	:			_	41		(30)(31)
c	<b>o</b> c	0	0	0	0	0	H		:	2/	:	:	:	:	:	:	:	:	Visitor			L	_	=
•	<b>o</b>	0	0	0	0	0	H		4	2 7	7	22	2 2	24			I C		or		>	0	7	
9	<b>)</b>	0-0	0-0	0-0	0-0	음!	<u>=</u>												ᅜ	:		ŀ	-	
(		4 0					B		17	77	20	022	3 2	5 2	5 2	5	10	; ~	Home	į	97	4	<u> </u>	

FUMBLES D.Barnett B.Graham Total	KICK RETURNS M.Sanders (out of bounds) (t'back) Returns	PUNT RETURNS D.Sproles (out of bounds) Returns	<b>PUNTING</b> C.Johnston Total	INTERCEPTIONS N.Bradham Total	Total	PASS RECEIVING Z.Ertz A.Jeffery J.Howard D.Goedert M.Hollins	PASSING C.Wentz Total	RUSHING J.Howard M.Sanders C.Wentz D.Sproles Total
Fum L	NS NO	NS NO	<b>S</b> 044	SNO		/NG	<b>ATT</b> 1 27 27 27	_
Own Lost Rec 0 0 0 0	777	YDS	<b>YDS</b> 167 167	0 N	16	12337 <b>0</b>	CMP YI 16 1	ATT 15 33 1 5 33 1 5 3 5 5 5 5 5 5 5 5 5 5
in C Yds 7		0.00 0.00 0.00	<b>AVG</b> 41.8 41.8	YDS 22 22 22	160	YDS 65 38 28 16 13	YDS SK/YD 160 0/0 160 0/0	YDS 87 72 13 4 176
0 0 1 <del> </del> 1 0 1 <del> </del> 1	AVG 38.5 0.0 38.5		41.8 41.8	<b>AVG</b> 22.0 22.0	10.0	<b>AVG</b> 9.3 12.7 9.3 8.0 13.0	% d 0 0 0 0 0 0 0 0 0 0 0 0 0 0 0 0 0 0	AVG 5.8 6.5 2.2 4.0 5.3
Rec 1	0000 <b>0</b>	-0- <b>C</b>	00 <b>H</b>				20t 20t	
Yds TD 0 0 4 0 4 0	67 0 0 67	٥٥٥٥ <b>ت</b>	<b>Ν20</b> ωω	222 <b>6</b>	20	14 16 16 13 13	00 <b>Z</b>	30 30 30
Out	00000	6 o o o	51 51 51	00 <b>T</b>	ω	00 <b>T</b>	<b>RT</b> 113.2 113.2	20002
<b>FUMBLES</b> A.Rodgers Total	KICK RETURNS T.Smith (t'back) Returns	PUNT RETURNS D.Shepherd Returns	<b>PUNTING</b> J.Scott Total	INTERCEPTIONS Total	M.Lewis D.Vitale R.Tonyan J.Williams Total	PASS RECEIVING D.Adams J.Graham A.Jones G.Allison M.Valdes-Scantling	PASSING A.Rodgers Total	A.Rodgers A.Allison G.Allison D.Vitale Total
Eum-L	NS NO	NS NO	N N	SNS		ing Ing	ATT 6	
Own Fum Lost Rec 1 1 0	<b>YDS</b> 45	<b>YDS</b>	<b>888</b>	o <b>o</b>	34-1-22		CMP YI 34 4 34 4	ATT 13 13 20 20
<b>Yds</b> .	AVG 5 22.5 0 0.0	>	<b>AVG</b> 41.5 41.5	YDS 0	15 11 0 422	YDS 180 61 37 52 47	YDS SKYD 422 1/8 422 1/8	YDS 46 21 7 7
0 0 <del>1</del> 0			<b>NET</b> 41.5 41.5	<b>AVG</b>	7.5 11.0 0.0	AVG 18.0 10.2 17.3 15.7	% To	9.2 1.6 7.0 3.0 3.9
Rec V	0 00 <b>C</b>	ಎ ಎ <b>೧</b>	<b>Тв</b>		010004		58 58 58	_
Yds TE 0 (	25 0 25	၀ <b>င်</b> ၀	0 0	0 و	580118	58 15 14 14 15	<b>-Ξ</b>	14 7 7 14 14
Out TDBds 0 0	<b>d</b> 000	0 0 T	52 52	0 <b>T</b>	N000C	, <sub>0</sub> , <sub>0</sub> , <sub>0</sub> , <sub>0</sub>	<b>RT</b> 93.4 93.4	-00-0 <b>T</b>

32:21	27:39	TIME OF POSSESSION	2-41.5	PUNTS Number and Average 4-41.8
27	34	FINAL SCORE		KICKOFFS Number-In EZ-Touchbacks 6-5-4
0	0	SAFETIES	7.7	Average gain per pass play
1-3-33%	4-4-100%	GOAL-TO-GO EFFICIENCY	57	PASS ATT-COMP-INT27-16-0
3-7-43%	4-4-100%	RED-ZONE EFFICIENCY	422	Gross yards passing 160
2-2	0-1	FIELD GOALS Made-Attempts		Times thrown - yards lost att. to pass
0-0	0-1	: Passing Made-Attempts		<b>NET YARDS PASSING</b>
3-3	4-4	Kicking Made-Attempts		Tackles for a loss-number and yards 0-0
3-3	4-5	EXTRA POINTS Made-Attempts	3.9	
2		: Passing		Total Rushing Plays
_	2	Rushing	77	<b>NET YARDS RUSHING</b> 176
ω	5	TOUCHDOWNS	6.6	Average gain per offensive play5.6
<u>-</u>		FUMBLES Number and Lost	74	Total Offensive Plays
5-50	9-93	PENALTIES Number and Yards	491	TOTAL NET YARDS
0-0	1-22	<ul> <li>No. and Yards Interception Returns</li> </ul>	0-1-0%	FOURTH-DOWN EFFICIENCY0-0-0%
2-45	2-77	No. and Yards Kickoff Returns	6-11-55%	EFFICIENCY 5-9-56%
1-0	0-0	: No. and Yards Punt Returns	00	By Penalty
0	cickoffs)22	TOTAL RETURN YARDS (not inc. kickoffs)22	19	By Passing
	41.8	Net Punting Average	4	By Rushing
0-0	0-0	FGs - PATs had blocked	31	TOTAL FIRST DOWNS 24
Packers	Eagles	•••	Packers	Eagles
Home	Visitor	••	Home	Visitor

ARLINGTON, Texas — The "Aarons" were quite comfortable in a 34-24 victory over the Cowboys on Sunday — Aaron Rodgers because he won again at AT&T Stadium nine years after his first victory in the retractable-roof stadium was the 2011 Super Bowl, Aaron Jones because the West Texas kid felt right at home.

Rodgers sipped a sidewinding toss to Robert Tonyan in tight coverage along the sideline to fix one broken play, flipped a left-hander to Tra Carson to rescue ther, and helped Green Bay improve to 5-0 at AT&T Stadium. The first three Green Bay wins over the Cowboys at their 10-year-old stadium were all dramatic, highlighted by Rodgers' improbable 35-yard completion to

The first three Green Bay wins over the Cowboys at their 10-year-old stadium were all dramatic, highlighted by Rodgers' improbable 35-yard completion to Jared Cook to set up a winning field goal on the final play of a 34-31 divisional-round playoff win three years ago.

Not quite the same drama this time after the Packers (4-1) built a 31-3 lead, although Dak Prescott (463 yards passing) and Amari Cooper (226 yards receiving) set career highs trying to keep things interesting in the fourth quarter.

The last hope for Dallas ended with 1:41 left when Brett Maher missed his second field goal — a 33-yarder that would have given the Cowboys a shot at

A.Ro Tota Tota A.R.C.

an onside kick down seven.

An onside kick down seven.

An onside kick down seven.

Missing his biggest threat in Davante Adams because of a toe injury. Rodgers threw for 238 yards without an interception — to the delight of a large contingent of Green Bay fans that pulled off several "Go Pack Go" chains without much resistance from the home crowd.

Prescott, on the other hand, matched a career high with three interceptions, although the first was a drop by Cooper on what should have been a big play early.

The Cowboys (3-2) lost their second straight game and dropped into a tie with Philadelphia atop the NFC East after winning their first three, just as the Packers had done.

Total

Green Bay, Also coming off its frist loss, took sole possession of first in the NFC North with Chicago's 24-21 loss to Dakland. The Packers opened the season with a vin over the Bears.

Jones had a career-high 182 scrimmage yards — 107 rushing and 75 receiving — and opened the scoring with an 18-yard run after being held to 19 and 21 yards sushing the previous two weeks. His four rushing touchdowns led a Cereen Bay franchise record.

On the touchdown that surpassed his previous career high of two and gave Green Bay a 24-0 lead early in the second half. Aaron Jones gestured toward byron Jones while beating him to the plylon on a 5-yard run. The fourth 1D was a 1-yard plungt.

Jones had exactly twice as many scrimmage yards as two-time rushing champion Ezeklei Elliott, who finished with 62 yards on the ground after the Cowboys had to abandon the part of the game their offense is built on to try to erase the four-touchdown deficit.

Cooper had a 53-yard touchdown among his 11 catches and Michael Gallup had 113 yards receiving with a 40-yard score. Prescott, who had never lost when throwing for more than 275 yards, was 27 of 44.

The Cowboys finished with 563 yards, the most they we ever had in a loss. It topped the 554 yards they had in a 26-21 loss to Detroit in 1985. Not long after Cooper's miscue landed in Jaire Alexander's arms in a scoreless game early, the Cowboys were behind for good.

OFFICIALS — Referee: Ronald Torbert (62); Umpire: Terry Killens Jr. (77); Down Judge: Sarah Thomas (53); Line Judge: Mark Steinkerchner (84); Field Judge: Ryan Dickson (25); Side Judge: Scott Edwards (3); Back Judge: Anthony Josselyn (67); Replay Official: Saleem Choudhry

RB WAR

GREEN BAY SUBSTITUTIONS — K 2 M.Crosdy, r to J.Scott, win to U.S. Diphas, LS 43 H.Bradley, LB 44 T.Summers, H8 49 29 K.Hollman, B 32 T.Carson, CB 37 J.Jackson, CB 38 Tr.Williams, CB 39 G.Sullivan, LB 42 O.Burks, LS 43 H.Bradley, LB 44 T.Summers, H8 40 D.Vitale, LB 51 K.Fackrell, LB 52 R.Gary, G 62 L.Patrick, T/G 70 A.Light, TE 55 R.Tonyan, TE 89 M.Lewis, DL 90 M.Adams, DL 96 K.Keke, DID NOT PLAY — 08 8 T.Boyle, INACTIVES — WR 17 D.Adams, RB 22 D.Williams, CB 28 T.Brown, RB 30 J.Williams, LB 53 Ti.Williams, G 61 C.Madison, G/T 67 A.Pankey.

a 주

24	34			5, 0:21)	kick) (2-7	+	4	Cowboys
1	. 34						4	Packers
17						т	4	Cowboys
10				5, 1:30)	(ick) (6-75	2:00 M.Gallup 40 yd. pass from D.Prescott (B.Maher kick) (6-75, 1:30)		Cowboys
i cu						Þ	ω	Packers
ω	24		24					Cowboys
00	24					A.Jones 5 yd. run (M.Crosby kick) (7-58, 3:53)	ω	Packers
	17			:		M.Crosby 20 yd. Field Goal (12-79, 6:03)	2	Packers
00	14					ъ	_	Packers
00						A.Jones 18 yd. run (M.Crosby kick) (5-4		Packers
Home	Visitor				_	Play Description (Extra Point) (Drive	Q	Team
24	0	14	10	0	0	Dallas Cowboys	Da	HOME:
34	_ C	ωH	7 K	ωľ	14	een Bay Packers	Gr	VISITOR:
Total	2	4	۵	s	_			
	33WR	54WR (36) 33WF		her	B.Mahe	(20) (38)		M.Crosby
				ed)	& miss	FIELD GOALS (made ( ) & missed		

SCK QBH FF	GREEN
	I BAY
Int PD	DEFENSIV
	/E STATISTICS
	1
	(official)
≝	₽

												0	0-0			0	0-0	4	0	4	0	D.Savage
Ha Ha	8	3-59			20		88				Totals	2	9			0	0-0	4	0	ω	_	Tr.Williams
. 0	0	0-0			ω		_				K.Fackrell	0	0-0			0	0-0	4	0	2	2	R.Gary
2 2	0	0-0			0		2				T.Lancaster	0	0-0			6	2-19	4	2	_	ω	Z.Smith
5 2	0				0		2				0.Burks	0	9			4	<u>ا</u> ۔	4	_			P.Smith
Δ.	0				_		2				D.Lowry	0	9			0	0-0	4	0			B.Goodson
PAS	0				0		2				M.Adams	0				_	0-0	4	0			A.Amos
ē.	0	0-0	0	0	S	9	ω	0	ω	0	K.Clark	0	0-0	0	0	0	0-0	5	_	0	5	W.Redmond
=!	_				0		ω				C.Sullivan	2				0	0-0	6	0			K.King
NET	ω				0		ω				J.Alexander	0				0	0-0	=	0			B.Martinez
Ta	ŏ				QBH		I					ö				QBH	Sck	Η	뒫			

JSHING Jones Jarson Podgers tal
Green ATT 19 6 4 29
Bay Packers YDS A 107 14 -1 120
AVG 5.6 2.3 -0.3
<b>Ի</b> 18t 7 3
<b>TD</b> 0 0 4
RUSHING E.Elliott D.Prescott T.Pollard T.Austin Total
Dallas ATT 12 4 4 21
Cowboy: YDS 62 27 19 14 122
ဂ
Cowboys YDS 62 27 19 14 122
_

TO.S.A.A.

Visitor	Home	Visitor	Home
Packers Cowboys	Cowboys	Packers (	Cowboys
TOTAL FIRST DOWNS 24	32	FGs - PATs had blocked0-0	0-0
By Rushing	9	Net Punting Average	33.3
By Passing9	19	TOTAL RETURN YARDS (not inc. kickoffs)59	18
By Penalty	4	: No. and Yards Punt Returns	3-18
THIRD-DOWN EFFICIENCY 3-12-25%	2-8-25%	No. and Yards Kickoff Returns	3-73
FOURTH-DOWN EFFICIENCY0-0-0-0%	0-0-0%	No. and Yards Interception Returns	0-0
TOTAL NET YARDS	563	PENALTIES Number and Yards9-78	11-124
Total Offensive Plays	68	FUMBLES Number and Lost0-0	1-0
Average gain per offensive play5.2	8.3	: TOUCHDOWNS 4	ω
NET YARDS RUSHING 120	122	Rushing4	_
Total Rushing Plays29	21	Passing	2
Average gain per rushing play4.1		EXTRA POINTS Made-Attempts	3-3
Tackles for a loss-number and yards 4-16	1-2	Kicking Made-Attempts4-4	3- 3-
<b>NET YARDS PASSING</b>	441	: FIELD GOALS Made-Attempts2-2	<del>1</del> -3
Times thrown - yards lost att. to pass	3-22	RED-ZONE EFFICIENCY 4-5-80%	1-3-33%
Gross yards passing 238	463	GOAL-TO-GO EFFICIENCY3-4-75%	1-2-50%
PASS ATT-COMP-INT	44-27-3	SAFETIES	0
Average gain per pass play 6.0	9.4	FINAL SCORE 34	24
KICKOFFS Number-In EZ-Touchbacks 7-7-4	5-5-4	: TIME OF POSSESSION	23:17
PUNTS Number and Average 6-49.5	3-33.3		
Had Blocked	0		

Detroit Lions, 23-22, on Monday night GREEN BAY, Wis. (AP) — It took Mason Crosby 13 seasons to perform his first Lambeau Leap.

The 35-year-old kicker nailed a 23-yard field goal as time expired and jumped into the crowd with a boost from long snapper Hunter Bradley after he finished off a rally for the Green Bay Packers, who benefited from some questionable officiating to edge the

Aaron Rodgers, in his second straight game without top target Davante Adams, completed 24 of 39 passes for 283 yards and two touchdowns, including a beautiful 35-yard throw to Allen Lazard for the first-year pro's first career score.

Rodgers linked up with Jamaal Williams for the other TD. Williams finished with 104 yards on 14 carries and four catches for 32 yards for Green Bay (5-1), which captured its first win in five tries against its NFC North rival.

The Packers, who are off to their first 3-0 start in the NFC North since 2012, might not have pulled it off if not for two fourth-quarter penalties for illegal hands to the face against Detroit 8 Trey Flowers, both of them on third down. The first set up Lazard's touchdown, and the second allowed Green Bay to run the clock down to two seconds before Crosby's game-winner. In both cases, replays showed Flowers' hands on the neck or shoulder — not the face — of a Packers lineman.

Referee Clete Blakeman said each of the calls was made by umpire Jeff Rice, and he discussed the last one with him. Matt Prater was good from 26, 22, 41, 51 and 54 yards for the Lions (2-2-1), who fell to 0-2 under Matt Patricia on Monday night. Detroit lost its last Monday night game to the Jets, 48-17, last year.

Matthew Stafford finished 18 of 32 for 265 yards and was sacked three times.

Kerryon Johnson scored the lone touchdown for the Lions from 1 yard out in the first quarter.

Preston Smith and Za'Darius Smith each had a sack for Green Bay, Preston Smith and Kyler Fackrell combined for the other.

Rodgers was sacked once by Damon Harrison Sr. and threw an interception that bounced off the facemask of an open Darrius Shepherd near the goal line. James Coleman snagged the ball and returned it 55 yards, setting up Prater's last field goal that made it 22-13.

OFFICIALS — Referee: Clete Blakeman (34); Umpire: Jeff Rice (44); Down Judge: Jerry Bergman (91); Line Judge: Thomas Symonette (100); Field Judge: Joe Larrew (73); Side Judge: Jimmy Buchanan (86); Back Judge: Perry Paganelli (46); Replay Official: Matthew Sumstine

STARTING LINEUPS

**Green Bay Packers** 

Detroit Lions

Team         Ott Time         Play Description (Extra Point) (Drive Info)         Visit           Lions         1 12.41         M. Prater 26 yd. Field Goal (5-69, 2:19)         M. Prater 22 yd. Field Goal (7-64, 437)         M. Prater 22 yd. Field Goal (11-64, 5:02)         M. Prater 22 yd. Field Goal (13-75, 4:27)         M. Crosby 48 yd. Field Goal (13-75, 4:27)         M. Crosby 48 yd. Field Goal (13-75, 4:27)         M. Crosby 48 yd. Field Goal (13-75, 4:27)         M. Prater 41 yd. Field Goal (14-2, 0:38)         M. Prater 51 yd. Fi	M.Prater (26) (22) (41) (51) (54)  W.Grosby VISITOR: Detroit Lions HOME: Green Bay Packers  Detroit Since FIELU GUALS (made ( ) & missed) M.Grosby 1 2 3 10 3 10	GREEN BAY SUBSTITUTIONS — K 2 M.Grosby, P 6 J.Scott, WR 10 D.Shepherd, WR 13 A.Lazard, CB 29 K.Hollman, RB 30 J.Williams, RB 32 T.Carson, CB 37 J.Jackson, CB 37 T.Williams, CB 39 C.Suliwan, LB 42 O.Burks, LS 43 H.Bradley, LB 44 T.Summers, LB 47 T.Williams, LB 51 K.Fackrell, LB 52 R.Gay, 6 62 L.Patrick, T/67 OA.Light, T.E 80 J.Garbam, TE 88 E.Baylis, TE 89 M.Lewis, D.L. 19 0.M.Adams, D.L. 68 K.Keke, DID NOT PLAY — QB 8 T.Boyle, INACTIVES — WR 17 D.Adams, RB 22 D.Williams, S 26 D.Savage, CB 28 T.Brown, G 61 C.Madison, G/T 67 A.Pankey, TE 85 R.Tonyan.	9 M.Stafford         CB         29 R.Melvin         QB         12           33 K.Johnson         SS         32 T.Wilson         RB         33           46 N.Bawden         FS         21 T.Walker         FB         45	82 L.Thomas CB 23 D.Slay WR 16 88 T.Hockenson CB 27 J.Coleman WR 83	F.Ragnow OLB 42 D.Kennard C 63 G.G.lasgow MLB 40 J.Davis RG 77 B.Wanner OLB 52 C.Iones RT 75	Offense  19 K Golladay DE 90 T.Flowers 68 T.Decker DT 98 D.Harisson 68 I.Decker DT 91 A Rabinson
Visitor Home  10 10 10 10 10 10 10 10 11 10 11 11 11	(37) (48) (23)  3 4 OI Total 6 3 0 22 3 10 0 23	CB 29 K.Hollman, RB 30 J.Milliams, RB 44 T.Summers, LB 47 Tr. Williams, LB wis, DL 90 K.Keke <b>DID</b> 28 T.Brown, G 61 C.Madison, G/T 67	Ŝ	ow OLB 55 -Scantling CB 23	OLB 91	⊒. ~
By Passing.  By Penally.  THIRD-DOWN EFFICIENC FOURTH-DOWN EFFICIENC FOURTH-DOWN EFFICIENC TOTAL NET YARDS.  Total Offensive Plays  Average gain per offensive Plays  NET YARDS RUSHING.  Total Rushing Plays.	TOTAL FIRST DOWNS By Rushing	A.Robinson D.Virgin C.Jones T.Wilson Total	FUMBLES Fur M.Stafford	Returns	KICK RETURNS J.Agnew (t'back)	(downed) Returns
FICIEN FICIEN FICIEN FICIEN FICH FICH FICH FICH FICH FICH FICH FICH	SNWC	1000	Ov 1 0	2	ω ~ <mark>δ</mark>	020
ENCY e play.		0 0 0 0 1 -5	wn 1 -5	55	55 c	000
3.0		00000	0 <b>T</b>	27.5	<b>AVG</b> 27.5 0.0	0.00
10 .00 .00 .00 .00 .00 .00 .00 .00 .00	Visitor Lions	1 0 1 0 1 2 2 2 2 2 2	P Rec	0	00 <b>0</b>	-0-
4-12-3 0-0-	r Home Packers 22 4	0000	<b>Yds TD</b>	28	28 0	000
13 5 5 83% 447 69 6.5 6.5 7170 5.9	me ≱rss 22	00000	Out Bds 0	0	00 <b>T</b>	000
TOTAL RETUR No. and Yards PENALTIES Nu TOUCHDOWN RUMBLES Nu FUMBLES Nu F	FGs - PATs ha	D.Shepherd Total	FUMBLES F	(t'back) Returns	KICK RETURNS D.Shepherd J.Williams	(downed) Returns

C.Jones C.Jones T.Wilson Total	FUMBLES M.Stafford A.Robinson	KICK RETU J.Agnew (t'back) Returns	J.Agnew (downed) Returns	<b>PUNTING</b> S.Martin Total	INTERCEPT J.Coleman Total	PASS RECE K. Golladay T. Hockenson K. Johnson M. Jones J. McKissic M. Hall J. James D. Armendola Total	PASSING M.Stafford Total	RUSHING K.Johnson M.Stafford J.Agnew J.McKissic Total
1000	Fum -		z	S 044	SNOI	GIVING	ATT 0	
0000	Owr	≤		<b>YDS</b> 186 186	0 N	N 0 0 0 0 0 0 0 0 0		ATT 133 200 200 200 200 200 200 200 200 200 2
4000	Yds T			<b>AVG</b> 46.5 46.5	<b>YDS</b> 55	YDS 121 21 27 17 7 58 8 8 6		Detroit Lions TT YDS 13 34 3 9 1 9 1 9 20 56
200-	0 <del> </del>			48.8 48.8	<b>AVG</b> 55.0 55.0	AVG 24.2 5.3 13.5 8.5 58.0 6.0 14.7	6°°	AVG 2.6 3.0 9.0 1.3 2.8
N -1 -1 C	<del>`</del>			00 <b>TB</b>	aa E		666 <b>6</b>	
0000		28 28 28	ဝဝဝြ	22 <b>0</b>	ଔ <b>ଧ</b>	<b>Q</b> õVÕ-48800 õ	○○ <b>코</b>	10 10 10 10
0000	Bds	0 0 0	<b>6</b> 000	27 <b>6</b>	00 <b>T</b>	o oooooooo	3.5.5 <b>7</b>	-000- <b>J</b>
Total	FUMBLES AJones D.Shepherd	KICK RETUR D.Shepherd J.Williams (t'back) Returns	PUNT RETUR D.Shepherd (downed) Returns	<b>PUNTING</b> J.Scott Total	INTERCEPTION Total	PASS RECEIVAL A.Lazard J.Williams A.Jones A.Jones G.Allison M.Lewis M.Valdes-Scant J.Graham J.Kumerow D.Shepherd Total	PASSING A.Rodgers Total	J.Williams A.Jones A.Rodgers M.Valdes-Scantling
2	Fum L	NS NO	NS NC	ωω <b>δ</b>	SNC	VING	39 39	ling
2	Owr	98	_	<b>YDS</b> 155 155	o <b>0</b>	24 24 22 22 22 24 44		ATT 14 11 3 3 29
0	Yds T			<b>AVG</b> 51.7 51.7	YDS 0	YDS 65 32 13 40 50 48 17 17 17 283	S	Bay Packers YDS A 104 47 10 10 9 170
0 0				<b>NET</b> 51.7 51.7	<b>AVG</b>	AVG 16.3 16.3 13.3 13.3 225.0 24.0 24.0 11.8	2 2 2 2 2 2 2 2 2 2 2 2 2 2 2 2 2 2 2	<b>cers AVG</b> 7.4 4.3 3.3 9.0 5.9
0	ec Yd			0 <b>TB</b>	_		<b>م</b> 46 66	45 9 12 45
0 0	0 <b>15</b>	21 9 21 21	ဝဝဖ <b>်</b>		O O	ಀ⊸೦ೲಀೣೲ⊸ೲಀೄ಄	<b>₹</b>	លាលលល់ល្ <b>ថា</b>
0	Out 0 0	6000 <b>5</b>	<b>6</b> 000	53 <b>-</b> 6	0	2000000117		<b>j</b>
	1 0 0 0 0 0 1 0 0 0 0 0 0 0 0 0 0 0 0 0	Own         Opp         Out         FUMBLES         FumLost Rec Yds TD FF Rec Yds TDBds         FUMBLES         FumLost Rec Yds TD FF Rec Yds TDBds         FUMBLES         FumLost Rec Yds TD FF Rec Yds TDBds         FUMBLES         FumLost Rec Yds TD FF Rec Yds TDBd         PF Rec Yds TDBd <th< th=""><th>  No</th><th>  RETURNS NO</th><th>  A</th><th>  NO   YDS   AVG   NET   TB   IN20   LG   TD   TOtal   NO   YDS   AVG   NET   TB   IN20   LG   TD   TOtal   NO   YDS   AVG   NET   TB   IN20   LG   TD   TOtal   NO   YDS   AVG   NET   TB   IN20   LG   TD   TOtal   NO   YDS   AVG   NET   TB   IN20   LG   TD   TOtal   NO   YDS   AVG   NET   TB   IN20   LG   TD   TOtal   NO   YDS   AVG   NET   TB   IN20   LG   TD   TOTAL   NO   YDS   AVG   NET   TB   IN20   LG   TD   TOTAL   NO   YDS   AVG   NET   TB   IN20   TOTAL   NO   YDS   AVG   NET   TB   IN20   TOTAL   TOTAL   NO   YDS   AVG   NET   TB   IN20   TOTAL   TOT</th><th>  PASS RECEIVING   NO   YDS   AVG   LG   TD   AVG   ALazard   Son   Son</th><th>  CAPTICMP VDS SKYU TD   LG   IN   RT   MASSING   ATT CMP VDS SKYU TD   LG   IN   RT   MASSING   MASSING  </th></th<>	No	RETURNS NO	A	NO   YDS   AVG   NET   TB   IN20   LG   TD   TOtal   NO   YDS   AVG   NET   TB   IN20   LG   TD   TOtal   NO   YDS   AVG   NET   TB   IN20   LG   TD   TOtal   NO   YDS   AVG   NET   TB   IN20   LG   TD   TOtal   NO   YDS   AVG   NET   TB   IN20   LG   TD   TOtal   NO   YDS   AVG   NET   TB   IN20   LG   TD   TOtal   NO   YDS   AVG   NET   TB   IN20   LG   TD   TOTAL   NO   YDS   AVG   NET   TB   IN20   LG   TD   TOTAL   NO   YDS   AVG   NET   TB   IN20   TOTAL   NO   YDS   AVG   NET   TB   IN20   TOTAL   TOTAL   NO   YDS   AVG   NET   TB   IN20   TOTAL   TOT	PASS RECEIVING   NO   YDS   AVG   LG   TD   AVG   ALazard   Son   Son	CAPTICMP VDS SKYU TD   LG   IN   RT   MASSING   ATT CMP VDS SKYU TD   LG   IN   RT   MASSING   MASSING

3) (23)  OI Total  0 22 0 23	TOTAL FIRST DOWNS	Lions Pa	Home Packers 22 4	FGs - PATs had blocked	<b>Lions</b> 0-0	Packers 0-0 51.7
Visitor Home	By Passing	10	5 3	TOTAL RETURN YARDS (not inc. kickoffs)55  No. and Yards Punt Returns0-0	ffs)55	19
: : : : ಪರ	ENCY	3-13-23% 4-12-33%	2-33%	No. and Yards Kickoff Returns	2-55	6-96
13	FOURTH-DOWN EFFICIENCY	1-1-100% (	0-0-0%	No. and Yards Interception Returns	1-55	0-0
13 10	TOTAL NET YARDS	299	447	PENALTIES Number and Yards	8-50	6-48
5 5	Total Offensive Plays	55	69	FUMBLES Number and Lost	1-0	2-2
19	Average gain per offensive play	5.4	6.5	TOUCHDOWNS	1	2
22 13	NET YARDS RUSHING	56	170	Rushing	: 1	0
22 23	Total Rushing Plays	20	29	Passing	0	2
	Average gain per rushing play	2.8	5.9	EXTRA POINTS Made-Attempts	1-1	2-2
	Tackles for a loss-number and yards	0-0	0-0	Kicking Made-Attempts	:	2-2
SH FF FR Int PD	NET YARDS PASSING	243	277	FIELD GOALS Made-Attempts	5-5	ა -ა
	Times thrown - yards lost att. to pass	3-22	1-6	RED-ZONE EFFICIENCY	. 1-3-33%	1-4-25%
0 0 0-0 0	Gross yards passing	265	283	GOAL-TO-GO EFFICIENCY	1-2-50%	1-2-50%
0 0 0-0 0	PASS ATT-COMP-INT	32-18-0 3	39-24-1	SAFETIES	0	0
0 0 0-0 1	Average gain per pass play	6.9	6.9	FINAL SCORE	22	23
0 0 0-0 1	KICKOFFS Number-In EZ-Touchbacks	7-1-0	5-5-3	TIME OF POSSESSION	26:56	33:04
	PUNTS Number and Average	4-46.5	3-51.7			
0 0 0 0 0 0 0 0 0 0 0 0 0 0 0 0 0 0 0 0	Had Blocked	0	0			

B.Goodson Z.Smith B.Martinez P.Smith D.Lowry A.Amos K.King K.Fackrell

201000000

K.Clark
C.Sullivan
O.Burks
W.Redmond
Tr.Williams

32 0 0 1 1 1 2 2 **5** 

600-000 W

T.Lancaster M.Adams

GREEN BAY DEFENSIVE STATISTICS (official)

J.Jac D.Wa J.Ric D.Ca

with Aaron Rodgers at the helm. And it was scary. GREEN BAY, Wis. (AP) — The Green Bay Packers gave the rest of the NFL its first true glimpse of what Matt LaFleur's offense can look like

Rodgers had his best game by far under the new Packers coach, throwing for 429 yards and five touchdowns and running for another as Green Bay beat the Oakland Raiders, 42-24, on Sunday.

Rodgers completed 25 of 31 passes to eight different targets and finished with the first perfect passer rating of his career, leading LaFleur's

offense to a season high in points

Even with top target Daviante Adams sidelined for the third straight game with turf toe, Rodgers threw for his most touchdowns in a game since Sept. 28, 2015, against the Chiefs.

Derek Carr finished 22-07-07-28 for 283 yards, two touchdowns and two costly turnovers for the Raiders (3-3), who lost their eighth straight against Green Bay, dating back to 1990. The Packers (6-1) have scored 30-plus points in each of their last five games against the Raiders. Green Bay took the lead for good on a 2-yard touchdown from Rodgers to Jamal Williams with 3:27 to go in the first half. The score capped an 11-play, 82-yard drive that took up 8:06— the Packers' longest drive of the season— and madeit 14-10.

Carr put the Raiders in position to retake the lead with a 48-yard completion down the middle to Darren Waller, giving Oakland first and goal at the 3.0 n second down, as Carr scrambled for the pylon, Blake Martinez for ceal a fumble and the ball went through the end zone for a touchback. Rodgers made Oakland pay, finding Jake Kumerow for a 37-yard touchdown to make it 21-10 at halftime.

The Raiders had seven penalties for 87 yards in the first half. They finished with eight penalties for 97 yards.

Rodgers opened the second half with a 59-yard completion to Marquez Valdes-Scantling. Four plays later, Rodgers crossed the goal line on a 2-yard touchback.

PAS D.Ca M.GI Total

D.Wa K.Do J.Jac T.Dav F.Mo D.Ca H.Re M.At D.Wa J.Ric Total

a 3-yard run.

Carr and Waller connected on a 7-yard score to cut the Green Bay lead to 28-17.

Carr and Waller connected on a 7-yard score to cut the Green Bay lead to 28-17.

Jimmy Graham got into the action, scoring his third touchdown of the season on a 3-yard pass from Rodgers before the end of the third. Jimmy Graham got into the action, scoring his third touchdown of the season on a 3-yard pass from Rodgers before the end of the third. Kevin King picked off Carr in the end zone with 8:09 to play. That led to Rodgers' sixth score of the day, a 74-yard pass to Valdes-Scantling, who finished with the two catches for 133 yards. Valdes-Scantling was a game-time decision after suffering knee and ankle injuries on Monday night against the Lions. Geronimo Allson, who was also listed as questionable, had four catches for 33 yards.

Mike Glennon relieved Carr late in the fourth and found Waller for a 17-yard score for the Raiders.

**OFFICIALS** — Referee: Alex Kemp (55); Umpire: Richard Hall (49); Down Judge: Mike Carr (63); Line Judge: Jeff Bergman (32); Field Judge: John Jenkins (117); Side Judge: Dale Shaw (104); Back Judge: Steve Freeman (133); Replay Official: Michael Chase

### STARTING LINEUPS

A.Co Total

Total

N

T.Da Retu

T.Da Retu

	Oakland Offense	Raiders I	Defe	Defense			reen	Bay Packers	De	<u></u>
₽	11 T.Davis		96	C.Ferrell	WR	8	G.Allison	品		94 D.Lowry
7	74 K.Miller		92	P.Hall	<u>-</u>	69	D.Bakhtiari	2		
E E	64 R.Incognito		90	J.Hankins	LG	74	E.Jenkins	묘		
С	61 R.Hudson		97	J.Mauro	C	යි	C.Linsley	은		
RG	66 G.Jackson		59	T.Whitehead	RG	77	B.Turner	Ξ		
끅	72 D.Sharpe		50	N.Morrow	RT	75	B.Bulaga	ᇤ		
H	83 D.Waller		20	D.Worley	WR	89	M.Lewis	OLB		
H	85 D.Carrier		21	G.Conley	WR	16	J.Kumerow	СВ		
Ħ	87 F.Moreau		29	L.Joyner	QB	3	A.Lazard	CE		
QB	4 D.Carr	SS	42	42 K.Joseph	RB	12	A.Rodgers	S		
B	28 J.Jacobs		25	E.Harris	FB	ၽ	A.Jones	S		

GREEN BAY SUBSTITUTIONS — K 2 M.Crosby, P 6 J.Scott, OB 8 T.Boyle, WR 10 D.Shepherd, RB 22 D.Williams, CB 28 T.Brown, CB 29 K.Hollman, RB 30 J.Williams, CB 37 J.Jackson, CB 38 Tr.Williams, CB 37 S.Julivan, LB 42 O.Burks, LS 43 H.Bradley, LB 44 T.Summers, RB 45 D.Witale, LB 51 K.Fackrell, LB 52 R.Gary, G 62 L.Patrick, TIG 70 A.Light, TE 80 J.Graham, WR 83 M.Valdes-Scantling, TE 88 E.Bayils, DL 90 M.Adams, DL 96 K.Keke, INACTIVES — WR 11 R.Grant, WR 17 D.Adams, S 26 D.Savage, LB 47 T.Williams, G 61 C.Madison, G/T 67 A.Pankey, TE 85 R.Tonyan.

D.Ca Tota

## FIELD GOALS (made ( ) & missed)

Team Raiders Packers Raiders Raiders Packers Packers Packers Packers Packers Raiders Raiders Packers	VISITOR: HOME:	D.Carlson
Ott Time 1 12:21 1 9:42 2 11:33 2 3:27 2 0:12 3 12:04 3 6:28 4 1:32	Oakland Raiders Green Bay Packers	
Play Description (Extra Point) (Drive Int Dictions) (Drive Int Dictions) (Prof. 239).  A.Jones 21 yd. pass from A Rodgers (McCrosb) F. Moreau 10 yd. pass from D. Carr (D. Carlson Kd. L. Williams 2 yd. pass from A Rodgers (M. Crosb. J. Williams 2 yd. pass from A Rodgers (M. Crosb. J. Kumerow 37 yd. pass from A Rodgers (M. Crosb. A Rodgers 3 yd. run (M. Crosby kick) (5-78. 2:5 D. Waller 7 yd. pass from D. Carr (D. Carlson Kick) J. Graham 3 yd. pass from A Rodgers (M. Crosb) M. Valdes-Scanting 74 yd. pass from M. Glennon (D. Carlson D. Waller 17 yd. pass from M. Glennon (D. Carlson D. Waller 17 yd. pass from M. Glennon (D. Carlson D. Waller 17 yd. pass from M. Glennon (D. Carlson D. Waller 17 yd. pass from M. Glennon (D. Carlson D. Waller 17 yd. pass from M. Glennon (D. Carlson D. Waller 17 yd. pass from M. Glennon (D. Carlson D. Waller 17 yd. pass from M. Glennon (D. Carlson D. Waller 17 yd. pass from M. Glennon (D. Carlson D. Waller 17 yd. pass from M. Glennon (D. Carlson D. Waller 17 yd. pass from M. Glennon (D. Carlson D. Waller 17 yd. pass from M. Glennon (D. Carlson D. Waller 17 yd. pass from M. Glennon (D. Carlson D. Waller 17 yd. pass from M. Glennon (D. Carlson D. Waller 17 yd. pass from M. Glennon (D. Carlson D. Waller 17 yd. pass from M. Glennon (D. Carlson D. Waller 17 yd. pass from M. Glennon (D. Carlson D. Waller 17 yd. pass from M. Glennon (D. Carlson D. Waller 17 yd. pass from M. Glennon (D. Carlson D. Waller 18 yd. pass from M. Glennon (D. Carlson D. Waller 18 yd. pass from M. Glennon (D. Carlson D. Waller 18 yd. pass from M. Glennon (D. Carlson D. Waller 18 yd. pass from D. Waller 18 yd. pass from M. Glennon (D. Carlson D. Waller 18 yd. pass from D. Pass	aiders Packers	(45)
by kick) (6-7) (6-7) (6-7) (7-8) (14-86) (14-86) (15-75) (16-7	73 <b>1</b>	
Visitor       ck) (6-75, 2:39)     3       ck) (14-86, 8:28)     10       cick) (1-82, 8:06)     10       ck) (7-80, 1:37)     10       v kick) (7-80, 1:37)     17       11-75, 5:23)     17       cick) (8-85, 4:35)     17       cick) (8-85, 4:35)     17       cick) (4-40, 0:37)     24	14 7 14	
1:41)	14 7	
Visitor 3 3 3 3 1 1 1 1 1 1 1 1 1 1 1 1 1 1 1 1	7 7 <b>4</b>	
Visitor 3 3 10 10 10 10 17 17 17 17 17 17 17 17 17 17 17 17 17	00	
Home 0 7 7 14 21 28 28 35 42 42	<b>Total</b> 24 42	

# GREEN BAY DEFENSIVE STATISTICS (official)

			Ħ	Ħ		QB	Ŧ	$\Xi$	Ħ	B						Sck	먪		H		6
B.Martinez	10	10	0	20	0-0	0	_	0	0-0	0	T.Lancaster	2	_	0	ω	0-0	0	0	0	0-0	0
K.Clark			0	9		0	0	0	9	0	J.Alexander					0-0	0		0		0
W.Redmond			0	00		0	0	0	9	0	0.Burks					0-0	0		0		0
A.Amos			0	6		0	0	0	9	2	K.Fackrell					0-0	0		0		0
K.King			0	ر ت		0	0	0	<del>1</del>	_	K.Keke					0-0	0		0		0
M.Adams			0	4		0	0	0	9	0	D.Lowry					0-0	0		0		0
Z.Smith			0	4		_	0	0	9	0	C.Sullivan					0-0	0		0		0
R.Gary			0	4		0	0	0	9	0	P.Smith					0-0	_		0		0
B.Goodson			0	4		0	0	0	0-0	0	Totals					2	2		0		ω

Had Blocked

0

BBNSKB

MBLES Fi arr al	OK RETURNS lavis ack) urns	NT RETURNS avis urns	NTING NOIS	TERCEPTIONS	oreau oreau arrier enfrow vteman vteman (chard	SS RECEIVING /aller oss cobs	SSING A: arr ilennon	<u>a.</u>	SHING tcobs Vashington ichard
Fum Lo:	25 20	2 2 <b>N</b>	22 <b>0</b>	3,		០	TT CMP 28 22 3 2 31 24		
Own Lost Rec 1 0 1 0	YDS 49 0 49	YDS 47 47	106 A	o <b>o</b>	24-1-12221	.ωω√ <b>δ</b>	WIP YDS 22 293 2 36 2 36 24 329	31 ,	<b>ATT</b> 21 6 27
Yds TE	<b>AVG</b> 24.5 0.0 24.5 24.5	<b>AVG</b> 23.5 23.5	<b>AVG</b> 53.0 53.0	YDS 0	224 224 126 329 329	126 54 10	S SKYD	155	Oakland Raiders  ATT YDS 21 124 6 29 2 2
0	000 <b>C</b>	C	53.0 53.0	AVG	12.0 11.0 7.0 36.0 12.0 13.7	18.0 18.0 18.0	о 3 – 2 д	5.0	78 5.9 4.8 1.0
Opp Rec Y			00 <b>TB</b>	_			<b>م</b> 48 1988		
Yds TD 0 0 0 0	34 34 34	32 32	<b>IN20</b> 2 2	<sub>0</sub>	48 48	31 84 84 84 84	-0- <b>Z</b>	42	្នុ 42 42 42
Out TDBds 0 1 0 1	000 <b>T</b>	600	59 59	o <b>1</b>	ω00000-0	0002 <b>T</b>	<b>RT</b> 119.2 147.2 129.6	0 0	<b>.J</b>
FUMBLES B.Martinez Total	KICK RETURNS D.Shepherd (t'back) Returns	PUNT RETURNS D.Shepherd Returns	<b>PUNTING</b> J.Scott Total	INTERCEPTIONS K.King Total	J. Williams A. Lazard A. Lazard M. Valdes-Scantling J. Kumerow D. Vitale Total	PASS RECEIVING J.Graham G.Allison A.Jones	<b>PASSING</b> A.Rodgers Total	T.Boyle Total	RUSHING A.Jones A.Rodgers A.Roliliams
Fum Lost 0 0 0 0 0 0		SK SK		2	≣	≤			
	6	N O	ಎ ಎ 🕇	Ø	g	NG	31 Si		
Owr ost Red 0	NO YD:	NO YDS	<b>YDS</b> 166	o	g 25 25 25	z	25 25	23 33 3	Green E ATT 12 2 3
Own ost Rec Yds T 0 0 0 0 0 0	00 00 00 00 00 00	YDS 0				N 04444	CMP YDS 25 429 25 429		Green Bay Pac ATT YDS 12 50 2 6 3 5
Own Rec Yds TD FF 0 0 0 1 0 0 0 1	YDS AVG 15.0 10 0.0 1 60 15.0	YDS AVG 0 0.0 0 0.0	<b>YDS</b> 166	NO YDS	25 429 24 429	NO YDS 4 4 4 4 4 4 4 4 4 4 4 4 4 4 4 4 4 4 4	CMP YDS SK/YD 25 429 1/8 25 429 1/8	60-3.1	n Bay Packe r YDS 2 50 2 6 2 6
Own Opp Rec Yds TD FF Rec 0 0 1 0 0 0 1 1	00 00 00 00 00 00	YDS 0	YDS AVG 166 55.3 166 55.3	0	2 22234	NO YDS 4 4 4 4 4 4 4 4 4 4 4 4 4 4 4 4 4 4 4	CMP YDS SK/YD TD 25 429 1/8 5 25 429 1/8 5	60-3.	Green Bay Packers  ATT YDS AVG 12 50 4.2 2 6 3.0 2 6 1.7 3 2 0.7
Own Rec Yds TD FF 0 0 0 1 0 0 0 1	YDS AVG 15.0 10 0.0 1 60 15.0	YDS AVG 0 0.0 0 0.0	YDS AVG NET 166 55.3 39.7 166 55.3 39.7	NO YDS	3 4 4 14.0 3 12.0 13.0 66.5 2 5.3 27.0 2 43 21.5 25 429 17.2	NO YDS 4 4 4 4 4 4 4 4 4 4 4 4 4 4 4 4 4 4 4	CMP YDS SK/YD TD 25 429 1/8 5 25 429 1/8 5	-3 -1.0 60 2.6	Green Bay Packers  ATT YDS AVG 12 50 4.2 15 2 6 3.0 3t 3 5 1.7 3 3 7 0.7 7

Visitor	Home	Visitor	Home
Raiders	Packers	Raiders	Packers
TOTAL FIRST DOWNS 21	22	FGs - PATs had blocked0-0	0-0
By Rushing	ڻ ت	Net Punting Average53.0	39.7
By Passing	15	TOTAL RETURN YARDS (not inc. kickoffs)47	0
By Penalty	2	No. and Yards Punt Returns	0-0
I EFFICIENCY 7-11-64%	6-10-60%	No. and Yards Kickoff Returns	4-60
FOURTH-DOWN EFFICIENCY0-1-0%	0-0-0%	: No. and Yards Interception Returns	1-0
TOTAL NET YARDS	481	PENALTIES Number and Yards8-97	3-20
Total Offensive Plays		FUMBLES Number and Lost1-1	
Average gain per offensive play7.8	8.7	TOUCHDOWNS 3	6
<b>NET YARDS RUSHING</b> 155	60	Rushing0	_
Total Rushing Plays31	23	Passing	Δı
Average gain per rushing play5.0		EXTRA POINTS Made-Attempts	6-6
S		Kicking Made-Attempts3-3	6-6
<b>NET YARDS PASSING</b> 329	421	: FIELD GOALS Made-Attempts1-1	0-0
Times thrown - yards lost att. to pass 0-0	1-8	RED-ZONE EFFICIENCY 3-6-50% 3	3-3-100%
Gross yards passing	429	: GOAL-TO-GO EFFICIENCY0-2-0% 3-3-100%	3-3-100%
PASS ATT-COMP-INT	31-25-0	SAFETIES 0	0
Average gain per pass play	13.2	FINAL SCORE 24	42
KICKOFFS Number-In EZ-Touchbacks 5-2-1	7-6-5	TIME OF POSSESSION	30:24
PUNTS Number and Average2-53.0	3-55.3	• • •	
	,		

KANSAS CITY, Mo. G R

It was supposed to be a prime-time showdown between the Green Bay Packers and Kansas City Chiefs, division leaders each led by two

of the most talented and exciting quarterbacks in the INFL.

Aaron Rodgers and the Packers lived up to the billing, Patrick Mahomes never got the chance.

Radgers threw for 365 yards and three touchdowns, two of them to Aaron Jones on a big night for the Green Bay running back, and the Packers held off fill-in quarterback Matt Moore and the rest of the banged-up Chiefs for a 31-24 victory Sunday night.

Jones had seven catches for 159 yards and added 67 on the ground — a big chunk of them in the closing minutes, when the Packers (7-1) sealed their first win at Arrowhead Stadium since Nov. 4, 2007.

The Chiefs (5-3) hoped Mahomes could make a miraculous recovery 10 days after dislocation his kneecap in Denver in time to play. But after the league MVP was limited all week in pactice, coach Andy Reid amnounced Friday his franchise quarterback would be inactive for the game.

Moore took the relies of the high-powered offense and fared well, throwing for 267 yards with two touchdowns and no picks in the ex-high school coach's first text in once them housens. start in more than two years.

It wasn't the folgers Malonnes matchup everyone wanted, but Moore and Co. made sure it was still an entertaining game between teams with Super Bowl aspirations. It started like most outside the walls of 1 Arrowhead Drive expected, with Rodgers slicing up the defense and Green Bay marching for two quick touchdowns. But after a slady start by Mohore, the journeyman quarterback found a groove. He led the Chiefs on an 89-yard drive that ended with a make-il-rain 29-yard outshown pass to Travil's Keipe, then found Mecole Hardman on a 30-yard pitch-and-catch to knot the game.

The Chiefs led 17-14 at halftime, raising some eyebrows across the league.

Packers head coach Mart Lafetur made a couple adjustments, though, and Rodgers and Co. began to move the hall once more. They used a 15-play drive that saaked up more than half the third quarter to get a tying field goal, then got the ball back when LeSean McCoy fumbled on the very next play.

The players later. Prodgers conjurted up more of his magic.

With third down at the 3, he dropped back and was flushed from the pocket. He rolled to his right and threw a blind pass to the back comer of the end zone, where Lenal Williams somehow took the ball away from Chiefs inebacker Ben Niemann while tapping both feet inbounds.

Rodgers was tying flat on his back, staring at the sky, as the official signaled touchdown.

The Chiefs answered with another long drive, and just when it appeared they had finally been stopped, the Packers' Tramon Williams was flagged for illegal use of hands. That gave Kansas City the ball inside the 5, and bannen Williams scored on the next play to te it again.

It took the Packers all of 56 seconds to score the eventual winner.

Rodgers again found Jones out of the backfield, and this time he found a lane through the entire Kansas City secondary, It was a foot race from there, and the Speedy running back hop-skipped over the goal line to finish of the Parket of buchdown reception.

The Chiefs were forced to punt on the ensuing possession and never g

ICIALS — Referee: Bı Judge: Mearl Robin	ill Vinovio	h (52 ; Side	); Umpire: Bruce Strite Judge: Gary Cavaletto	ICIALS — Referee: Bill Vinovich (52); Umpire: Bruce Stritesky (102); Down Judge: Phil McKinnely (110); Line Judge: Mark Perlman (9); Field Judge: Mearl Robinson (31); Side Judge: Gary Cavaletto (60); Back Judge: Steve Patrick (17); Replay Official: Mark Butterworth	atrick	Kinnely (110); Line (17); Replay Officia	Judge: M. I: Mark Bı		PUNTING J.Scott Total	ωω <b>δ</b>
Green Bav Packers	Packer	o,	STAF	STARTING LINEUPS		Kansas City Chiefs	Xtv Chi		i i	
Offense		Defense	nse			Offense	•	Defense	D Shanhard	ر 2
81 G.Allison	PE	94	D.Lowry	WR	10	T.H	듄	97 A.Okafor	(downed)	
69 D.Bakhtiari	N	97	97 K.Clark	디	75	C.Erving	RDT	99 K.Saunders	Returns	_
74 E.Jenkins	0LB	9	P.Smith	LG	74	M.Rankin		91 D.Nnadi		
63 C.Linsley	Е	50	B.Martinez	C	62	A.Reiter	RDE	90 E.Ogbah		
77 B.Turner	0LB	55	Z.Smith	RG	76	L.Duvernay-Tardif	MLB	53 A.Hitchens	KICK RETURNS	N.
75 B.Bulaga	СВ	38	Tr.Williams	RT	71	M.Schwartz	SLB	54 D.Wilson	(t'hack)	
80 J.Graham	СВ	23	J.Alexander	류	87	T.Kelce	WLB	59 R.Ragland	(r back)	
89 M.Lewis	CB	20	K.King	WR	14	S.Watkins	RCB	35 C.Ward	Returns	
83 M.Valdes-Scantlin	ng S	25	W.Redmond	RB	25	L.McCoy	LCB	21 B.Breeland		
12 A.Rodgers	S	뜨	A.Amos	QB	œ	M.Moore	FS	22 J.Thornhill		
33 A.Jones	S	26	26 D.Savage	WR	=	11 D.Robinson	SS	32 T.Mathieu	FUMBLES	FumL
N BAY SUBSTITUTI	- SNOI	K 2 N	M.Crosby, P 6 J.Scott,	<b>EN BAY SUBSTITUTIONS</b> — K 2 M.Crosby, P 6 J.Scott, WR 10 D.Shepherd, WR 13 A.Lazard, WR 16 J.Kumerow, RB 22 D.Williams,	3 A.I	azard, WR 16 J.Ku	nerow, R	B 22 D.Williams,	T.Lancaster	0

RB WATER RB C LG WA

GREEN BAY SUBSTITUTIONS — K 2 M.Crosby, P 6 J.Scott, WH 10 U.Snephieru, Wn 13 A.Lazaru, Wn 14 A. Lazaru, Wn 15 A.Lazaru, Wn 15 A.Lazaru, Wn 16 A.Lazaru, Wn 16 A.Lazaru, Wn 17 W.C. Whilliams, CB 37 J.Jackson, CB 39 C.Sullivan, LB 42 D.Burks, LS 43 H.Bradley, LB 44 T.Summers, EB 45 D.Vitale, LB 51 K.Fackrell, LB 52 R.Gary, G 62 L.Patrick, T/G 70 A.Light, TE 88 E.Baylis, DL 90 M.Adams, LB 93 B.Goodson, DL 95 T.Lancaster, DL 96 K.Keke. D. NOT PLAY — 0.88 T.Bayle, D.WACTIVES — WR 11 R.Grant, WR 17 D.Adams, CB 29 K.Hollman, LB 47 T.Williams, G 61 C.Madison, G/T 67 A.Pankey, TE 85 R.Tonyan. DID

Green Bay Packers Kansas City Chiefs Kansas City Chiefs  Authorise 4 yd. pass from A.Rodgers (M.Cr. 1 2.99  J.Williams 1 yd. run (M.Crosby kick) (4-66  1 2.99  J.Williams 1 yd. run (M.Crosby kick) (4-66  2 10.55  T.Kelce 2 yd. pass from M.Moore (H.B. 1 2.93)  M.Hardman 30 yd. pass from M.Rodgers (M.Cr. 1 2.93)  J.Williams 3 yd. pass from A.Rodgers (M. 1 4 901)  Dam.Williams 3 yd. pass from A.Rodgers (M. 1 4 802)  A.Jones 67 yd. pass from A.Rodgers (M. 1 4 802)  A.Jones 67 yd. pass from A.Rodgers (M. 1 4 802)	(35)  FIELD 63  Green Bay Packers  Alonse A yd. pass from A Roog  2-09  LWilliams 1 yd. run (M.Crosby)  10:55  T. Kelce 29 yd. pass from M.Moc  6:14  M.Hardman 30 yd. pass from M.  Moc  6:14  M. Grosby 35 yd. Field Goal (11-7)  13:57  J.Williams 3 yd. pass from A Roo  9:01  Dam.Williams 3 yd. run (H.Burks  8:02  A.Jones 67 yd. pass from A Roo  9:01  A.Jones 65 yd. pass from A Roo	Time Bay Packers  Vansas City Chiefs  Vansas City Chiefs  Valones 4 yd. pass from Afsodg  Valones 1 yd. run (McGrosby)  Valones 1 yd. pass from Mago  Valones 2 yd. pass from Mago  Valones 2 yd. pass yd. pass from Afsod  Valones 3 yd. run (H Butke  Valones 67 yd. pass from Afso	Time Bay Packers  Vansas City Chiefs  Vansas City Chiefs  Valones 4 yd. pass from Afsodg  Valones 1 yd. run (McGrosby)  Valones 1 yd. pass from Mago  Valones 2 yd. pass from Mago  Valones 2 yd. pass yd. pass from Afsod  Valones 3 yd. run (H Butke  Valones 67 yd. pass from Afso	Time Bay Packers  Vansas City Chiefs  Vansas City Chiefs  Valones 4 yd. pass from Afsodg  Valones 1 yd. run (McGrosby)  Valones 1 yd. pass from Mago  Valones 2 yd. pass from Mago  Valones 2 yd. pass yd. pass from Afsod  Valones 3 yd. run (H Butke  Valones 67 yd. pass from Afso	### August 1.5   Hell GOALS (made ( ) & missed)
Description (Extra Poi baseription (Extra Poi sans 1 yd. unn (M.Crosb)) se 29 yd. pass from M. Mod dran 30 yd. pass from M. Mod dran 30 yd. pass from M. Mod man 30 yd. Field Goal (115- sby 35 yd. Field Goal (15- bly 35 yd. Field Goal (15- bly 35 yd. Field Goal (15- kl) yd. pass from A.Pod Williams 3 yd. nun (H.Butk	PIELD G:  Description (Extra Poi ps 4yd. pass from A.Rodg man 1 yd. un (M.Crosb.) g 29 yd. pass from M.Moc dman 30 yd. pass from M.Mo dman 30 yd. pass from M. er 28 yd. Field Goal (15- sby 35 yd. Field Goal (15- sby 35 yd. Field Goal (15- mans 3 yd. pass from A.Ro williams 4	Description (Extra Poi baseription (Extra Poi sans 1 yd. un (M.Crosb.) se 29 yd. pass from M.Moc dran 30 yd. pass from M.Moc dran 30 yd. pass from M.Moc dran 30 yd. Field Goal (115- sb.) 35 yd. Field Goal (15- williams 3 yd. pass from A.Ro Williams 3 yd. pass from A.Ro Williams 3 yd. pass from A.Ro	Description (Extra Poi baseription (Extra Poi sans 1 yd. un (M.Crosb.) se 29 yd. pass from M.Moc dran 30 yd. pass from M.Moc dran 30 yd. pass from M.Moc dran 30 yd. Field Goal (115- sb.) 35 yd. Field Goal (15- williams 3 yd. pass from A.Ro Williams 3 yd. pass from A.Ro Williams 3 yd. pass from A.Ro	Description (Extra Poi baseription (Extra Poi sans 1 yd. un (M.Crosb.) se 29 yd. pass from M.Moc dran 30 yd. pass from M.Moc dran 30 yd. pass from M.Moc dran 30 yd. Field Goal (115- sb.) 35 yd. Field Goal (15- williams 3 yd. pass from A.Ro Williams 3 yd. pass from A.Ro Williams 3 yd. pass from A.Ro	PIELD G:  Description (Extra Poi ps 4yd. pass from A.Rodg man 1 yd. un (M.Crosb.) g 29 yd. pass from M.Moc dman 30 yd. pass from M.Mo dman 30 yd. pass from M. er 28 yd. Field Goal (15- sby 35 yd. Field Goal (15- sby 35 yd. Field Goal (15- mans 3 yd. pass from A.Ro williams 4
	Ide ( ) & misse H. Butk 1 1 1 1 1 1 1 1 1 1 1 1 1	H.Butker  H.Butker  1 2 0 17  14 0 17  Sby Kick) (10-74, 6:17)  2:02)  2:02)  Butker Kick) (5-62, 1:50)  7:05, 4:56)  17:05, 4:56)  18:05, 6:44)  18:05, 6:44)  18:05, 6:45,	H.Butker H.Butker 1, 4 missed) H.Butker 1, 2 3 1, 4 0 3 17 0 17 0 17 0 17 0 17 0 17 0 18 mick) (10-74, 6:17) 18 mick) (12-89, 6:14) 19 mick) (12-89, 6:14) 19 mick) (12-89, 6:14) 19 mick) (5-62, 1:50) 19 mick) (6:62, 7:5, 0:59) 19 mick) (6:75, 0:59)	H.Butker   50WL (2)     H.Butker   2   3   4     14   0   17   0   7     15   16   0   17   0     17   17   0   7     18   18   19   19     19   19   19   19     19   19	H.Butker 50WL (28) H.Butker 50WL (28) H.Butker 2 3 4 0T 14 0 3 14 0 0 7 0 0 17 0 7  Sby Kick) (10-74, 6:17) 14 17 0 7  Strick) (12-89, 6:14) 15 16 17  17 17  18 17  18 18 18 18 18 18 18 18 18 18 18 18 18 1

K.King K.Clark D.Lowry

B.Martinez A.Amos D.Savage J.Alexander P.Smith

0000-000

Sck OBH FF

20000E 00001010

> K.Fackrell Tr.Williams R.Gary

00012**月** - 223H

**PUNTS Number and Average** 

.....0

3-51.3 0

Had Blocked

Totals C.Sullivan M.Adams T.Lancaster Z.Smith

**GREEN BAY DEFENSIVE STATISTICS (official)** 

26:47	33:13		2	TIME OF POSSESSION		2-7-5		NICKOFFS Number-in E2-Touchbacks 6-5-2	ouchbac	-In EZ-10	Number	NICKOFF
24	31			ORE	FINAL SCORE	6.6		6.7		ss play	Average gain per pass play .	Average
0	0		CIENCY	SAFETIES	SAFETIES	36-24-0		33-23-0		<b>4</b>	PASS ATT-COMP-INT	PASS AT
1-2-50%	3-4-75%		NCY	RED-ZONE EFFICIENCY	RED-ZON	2-18	1 0	5-49	to pass	ls lost att.	Times thrown - yards lost att. to pass	Times th
1-2	4	\$	յինՏ ≱-Attemp	FIELD GOALS Made-Attempts	: FIELD GO	249	o c	256	yarus	NG	NET YARDS PASSING yards	NET YAR
ာ မှ မ	4-4	pts	de-Attem	EXTRA POINTS Made-Attempts	EXTRA P	4.4	9 (5)	4.5		shing play	Average gain per rushing play	Average
2				- 0	Passing	20	6	26			Total Rushing Plays	Total Ru
				CWING	Bushing	œ .	∞ c	118		NG	NET YARDS RUSHING	NET YAR
. <u>-</u>	0-0		and Lost	FUMBLES Number and Lost	FUMBLE	л 50 80	ά α			S	Total Offensive Plays	Total Of
3-30	4-25	rds	r and Ya	PENALTIES Number and Yards	PENALTI	337		374			TOTAL NET YARDS	TOTAL N
0-0	0-0	turns	ception Re	No. and Yards Interception Returns	No. and	0-0-0%		0-0-0%	¥	FICIENC	FOURTH-DOWN EFFICIENCY	FOURTH
4-95	3-48		off Returns	No. and Yards Kickoff Returns	No. and	6-11-55%		8-13-62%		CIENCY	THIRD-DOWN EFFICIENCY	THIRD-DOWN
1 10	οπ <b>s)</b> 0	inc. Kick	Dotumo	No and Varde Bunt Beturns	. IOIAL R	- 6	ں ب	10			īg	By Passing
51.3	29.3		e	Net Punting Average	: Net Punti	4 6	ו טו				By Rushing	By Rush
0-0	0-0		cked	FGs - PATs had blocked.	FGs - PA	21		21		NS	TOTAL FIRST DOWNS	TOTAL F
Chiefs	Packers				• • • •	Chiefs		Packers				
	Vi pito							Violito				
0 0	00	00	00	<u> </u>	Total	00	00		00	00	00	Total
	Opp	, <b>T</b>	Own	FumLost	FUMBLES	B O		Opp FF Rec	Yds	Dwn	FumL	FUMBLES
27 0		23.8	95	4.	Returns	0	19	0	16.0	48	ω	Returns
<b>LG TD</b> 26 0 0 0 0 0 0 0 0 0 0 0 0 0 0 0 0 0 0	, , , , , , , , , , , , , , , , , , ,	<b>AVG</b> 22.7 27.0	್ಲ್ಯಕ	URNS NO	KICK RETURNS M.Hardman D.Thompson	<b>0</b> 000	19 0	000	<b>AVG</b> 16.0 0.0	48 0	JRNS NO	KICK RETURNS C.Sullivan (t'back)
18 0 10 0 0 0 0 0 0 0 0 0 0 0 0 0 0 0 0	0000	<b>AVG</b> 18.0 0.0 18.0	18 18	URNS NO 1 ds) 2 1	PUNT RETURNS M.Hardman (out of bounds) Returns	<b>T</b>	۵۰۰۰	70 20 C	<b>AVG</b> 0.0 0.0	YDS	JRNS NO	PUNT RETURNS D.Shepherd (downed) Returns
1 <b>N20 LG</b> 3 58 3 58	0 0	AVG NET 51.3 51.3 51.3 51.3	YDS A 154 5 154 5	ωω <b>Ν</b>	<b>PUNTING</b> D.Colquitt Total	გგ <b>ნ</b>	N20	<b>NET TB</b> 29.3 0 29.3 0	<b>AVG N</b> 35.3 2 35.3 2	YDS 106	ωω <b>Ο</b>	<b>PUNTING</b> J.Scott Total
LG TD	AVG L	YDS /	0 <b>0</b>	SNOIT	INTERCEPTIONS Total	٥ <b>٦</b>	<sub>0</sub>	<b>AVG</b> 0.0	YDS 0	0 <b>0</b>	TIONS	INTERCEPTIONS Total
30 2	11.1	267	24		Total	ως	67	13.3	305	23	9	Total
25 25 29 10 10 10 10 10 10 10 10 10 10 10 10 10	15.8 5.8 27.5 3.1 2.0 3.1	-1 65 55 55	1004455		S. Watkins T. Kelce L. McCoy M. Hardman D. Robinson D. Thompson	000-00	347114	0.0 0.7 0.7 11.0 0.7 11.0 0.7	114 148 1118	NWWG	5 	A.Lazard J.Graham J.Williams J.Kumerow M.Lewis G.Alliag
ລະ ວ <b>ີ</b>			N O	EIVING	PASS RECEIVING	o <mark>T</mark>	67±	<b>AVG</b>	<b>YDS</b>	√ <sub>N</sub>	EIVING	PASS RECEIVING
<b>IN</b> 0 107.1 0 107.1	7D LG 2 30t 2 30t	<b>SKYT</b> 2/18 2/18 2/18	CMP YDS 24 267 24 267	ATT 0	PASSING M.Moore Total	<b>IN RT</b> 0 129.0 0 129.0		<b>TD LG</b> 3 67t 3 67t	S SK/YD 15 5/49 15 5/49	CMP YDS 23 305 23 305	ATT 0	<b>PASSING</b> A.Rodgers Total
-00		8 w c	20		M.Moore Total	<u> </u>	15	4.5	118	26		Total
<b>Γ</b> Ω <b>1</b> D	<b>2</b> 4.4.50	hie	Kansas C ATT 9 7 2	_	RUSHING L.McCoy Dam.Williams D.Williams	-00 <b>T</b>	၂၈ 15 14	78 AVG 5.2 4.8 3.1	Green Bay Packers  ATT YDS A  13 67 6 29 7 22	ATT 13 6 7		RUSHING A.Jones A.Rodgers J.Williams

。。。**ਰ** 

RUSHING M.Gordon A.Ekeler J.Jackson M.Williams P.Rivers Total

Los Angeles Chargers

ATT VDS AVG
20 80 4.0
12 70 5.8
1 2 70 5.8
1 2 2.0
3 0 0.0
38 159 4.2

200002

PASSING P.Rivers Total

**A**11 28 28

21 21

YDS 294 294

**SK/YD** 2/11 2/11

00d

56 56

00**Z** 

108.3 108.3

Just when the Los Angeles Chargers' season looked lost, they put together their best game of the year against one of the

GREEN BAY SUBSTITUTIONS — K 2 M.Grosby, P 6 J.Scott, WR 13 A.Lazard, WR 16 J.Kumerow, RB 22 D.Williams, S 25 W.Redmond, DB 27 T.Smith, CB 28 T.Brown, CB 39 C.Sullivan, LB 42 G.Durks, LS 43 H.Bradley, LB 44 T.Summers, FB 45 D.Vitale, LB 51 K.Fackrell, LB 52 R.Gary G 62 L.Patrick, T/G 70 A.Light, WR 81 G.Allison, TE 87 J.Stemberger, TE 89 M.Lewis, DL 90 M.Adams, LB 93 B.Goodson, DL 96 K.Keke. DID NOT PLAY — QB 81 T.Boyle. INACTIVES — WR 11 R.Grant, CB 29 K.Hollman, CB 37 J.Jackson, LB 47 TI.Williams, G 61 C.Madison, G/T 67 A.Pankey, TE 85 R.Tonyan.	33 A.Jones S 26	J.Williams S 31	13 A Rodgers CR 38	80 J.Graham CB 23	75 B.Bulaga OLB 55	63 C.Linsley OLB	74 E.Jenkins DE 95	69 D.Bakhtiari NT 97	Offense Defense  WR 17 D Adams DF 94 D Lowery	Green Bay Packers	OFFICIALS — Reteree: Adrian Hill (29); Umpire: Roy Ellison (81); Down Judge: David Oliver (24); Line Judge: Mark Stewe Land Clark (130); Side Judge: Jim Quirk (5); Back Judge: Greg Meyer (78); Replay Official: Paul Weidner	Los Angeles dominated the first half on both sides of the ball but could not get into the end zone as Budgley supplied all the points with field goals from 29, 40 and 34 yards. The Chargers gained 250 yards in the first half and had a pair of scoring drives that started inside their 10. They gave up only 50 yards defensively, the first time since 2011 they had allowed that tew in the first half.  It was only the second time under Rodgers — and the first time since 2009 — that the Packers have had 50 yards or fewer in the first half.	Hodgers got most of his yards in the final 15 minutes after he was held to a career-low 61 yards through three quarters. He found a wide-open Jamaal Williams for a 10-yard touchdown with 6:21 remaining and then ran it in for the two-point conversion. Packers running back Aaron Jones came in averaging 137.8 Serimmage yards in his past four games but was held to 29 yards (30 rushing, minus-1 receiving). Pharaity adarses had easien executions for 41 yards effect mission that his back four concess persuase of that for some	Defensively, the Chargers pressured Rodgers all day with minimal bilizing and sacked him three times as Rodgers completed 23 of 35 passes Joey Bosa and Melvin Ingram each had 1½ sacks. Bosa has 5½ sacks in his past three games.	of the garne when he hurdled over Green Bay defensive back Chandon Sullivan during a 16-yard gain in the third quarter. Philip Rivers completed 21 of 28 passes for 294 yards, and Mike Williams had the first 100-yard receiving day in his three-year career with three receptions for 111 yards.	Most of Gordon's carries came in the second half, including a pair of 1-yard TDs off left guard in the	and averaged 6.5 years by the Architecture of	the Packers out of the end zone until midway through the fourth quarter. Michael Badgley kicked four field goals in his first game back from injury.  Steichen with was promoted after Ken Whisenhint was fired lest Monday called a nondrame as the Charges half the half for nearly 38 minutes.	For the first time this year, the Chargers (4-5) looked like a team that won 12 games and made the playoffs last season. The offense was balanced and moved the ball consistently in Shane Steichen's first name as coordinator, and the de	the Packers on Sunday, winning 26-11. Green Bay came in as the second-best team in the NFC but had its four-game winning streak snapped to fall to 7-2.	Melvin Gordon scored two touchdowns and the defense held Green Bay's Aaron Rodgers to one of his worst outings as the Chargers dominated	leagule's ton teams.
rd, WR 16 J.Kumerow, RB 22 D.Williams, S 25 W.Redmond, DB 84 T.Summers, FB 45 D.Vitale, LB 51 K.Fackrell, LB 52 R.Gary, wis, DL 90 M.Adams, LB 93 B.Goodson, DL 96 K.Keke. <b>DID</b> , wis DL 31 J.Jackson, LB 47 Ti.Williams, G 61 C.Madison, G/T 67	25 M.Gordon CB	17 P.Rivers S 27	16 A Patton S 22	86 H.Henry CB 20	LB 52	61 S.Quessenberry	66 D.Feeney NT 71	76 R.Okung DT 99	WR 13 KAllen DF 97 I Rosa	Los Angeles Chargers	Referee: Adrian Hill (29); Umpire: Roy Ellison (81); Down Judge: David Oliver (24); Line Judge: Mark Stewart (75); Field Judge: V. Land Clark (130); Side Judge: Jim Quirk (5); Back Judge: Greg Meyer (78); Replay Official: Paul Weidner  STARTING LINEUPS	so you gaines because or our loc. Into the end zone as Badgley supplied all the points with field goals into the end zone as Badgley supplied all the points with field goals d a pair of scoring drives that started inside their 10. They gave up the first half.  — that the Packers have had 50 yards or fewer in the first half.	career-low 61 yards through three quarters. He tound a wide-open for the two-point conversion. In his past four games but was held to 29 yards (30 rushing, minus-1 or four games hecuise of that he	d sacked him three times as Rodgers completed 23 of 35 passes. three games.	ring a 16-yard gain in the third quarter. I the first 100-yard receiving day in his three-year career with three	is off left guard in the third and fourth quarters. He also had the play	of its nine passessions and only had to purit once.  of its nine passessions and only had to purit once.  of its nine passessions and only had to purit once.  ess, had a season-high 159 yards. Gordon, who came in averaging	Badgley kicked four field goals in his first game back from injury.	games and made the playoffs last season. In's first game as coordinator, and the defense kept Rodgers and	winning streak snapped to fall to 7-2.	on Rodgers to one of his worst outings as the Chargers dominated	
lotal	FUMBLES			Returns	T.Smith	KICK RETURNS		Returns	T.Smith	PUNT RETURNS	<b>PUNTING</b> J.Scott Total	INTERCEPTIONS	G.Allison A.Jones Total	J.Graham A.Lazard	PASS RECEIVING D.Adams J.Williams		PASSING A.Rodgers Total	Total		J.Williams A.Rodgers	A.Jones	
0	FumLost Rec	0		တ၊ -	<b>-</b> ∪	NS NO 1		_	_;	Ö	NO YDS 5 188 5 188	NO SNC	2		7	;	ATT CMP 35 23 35 23	===			2	
c	Sp	)wn		123 2	123 2	YDS AV		0 0	0.0		<b>AVG</b> 3 37.6 3 37.6	O YDS	2 21 1 -1 23 161	3 44	7 YDS 6 41 39		YDS SK/ 161 3/2	1 45		1 10 5.0 5 5.0	8 30	֡
0	TD FF Rec	စု			24.6 0			1.0 0	0.0		<b>NET T</b> 37.4 37.4	<b>AVG</b> 0.0	-1.0 7.0	4.3 14.7	8 <b>V</b> 6 5.9		<sup>322</sup> <b>6</b> <b>-</b> ∃ -	4.1		5.0 5.0	3.00	
	ec Yds 7	ŏ			36			0	0		<b>TB IN20</b> 0 2 0 2 0 2	<sub>0</sub> ရ	17 -13			:	17 <b>៤</b> 0 <b>៧</b>	7		ហ ហ	75	

				,	
	•	0	Had Blocked	0-0 0	0
35:51	TIME OF POSSESSION24:09	1-38.0	PUNTS Number and Average5-37.6	0-0 1	0 0
26	FINAL SCORE	6-2-1	KICKOFFS Number-In EZ-Touchbacks 3-2-1	0-0-0	
0	SAFETIES	9.4	Average gain per pass play		
2-3-67%	GOAL-TO-GO EFFICIENCY1-1-100%	28-21-0	PASS ATT-COMP-INT		
2-5-40%	RED-ZONE EFFICIENCY 1-1-100%	294	Gross yards passing	0-0	0
4-5	FIELD GOALS Made-Attempts1-1	2-11	Times thrown - yards lost att. to pass3-22	0-0 0	0 0
0-0	: Rushing Made-Attempts	283	NET YARDS PASSING	0-0 0	0 0
2-2	Kicking Made-Attempts0-0	0-0	Tackles for a loss-number and yards1-3	nt PD	TE ER
2-2	EXTRA POINTS Made-Attempts1-1	4.2	Average gain per rushing play4.1		
0	Passing	38	Total Rushing Plays11		
2	Rushing0	159	NET YARDS RUSHING 45		
2	TOUCHDOWNS1	6.5	Average gain per offensive play3.8		
0-0	FUMBLES Number and Lost0-0	68	Total Offensive Plays49	26	± ;
5-45	PENALTIES Number and Yards8-45	442	TOTAL NET YARDS	26	
0-0	No. and Yards Interception Returns	1-1-0%	FOURTH-DOWN EFFICIENCY 0-1-0%	19	0
2-34	No. and Yards Kickoff Returns	5-11-45%	THIRD-DOWN EFFICIENCY 2-10-20%	12	0
2-1	No. and Yards Punt Returns	0	By Penalty	٥٥	
_	TOTAL RETURN YARDS (not inc. kickoffs)0	13	By Passing11		0
38.0	Net Punting Average	⇉	By Rushing	Home	Visitor
0-0	FGs - PATs had blocked0-0	24	TOTAL FIRST DOWNS 13	26	0
Chargers	Packers (	Chargers	Packers		ع د
Home	Visitor	Home	Visitor		1 to 1
					1/1/1/12/1

B.Martinez Z.Smith P.Smith A.Amos Tr.Williams M.Adams T.Brown K.Clark D.Savage K.Fackrell

0000--0

000000

000000 🖫 20000000 000000000000000

C.Sullivan
R.Gary
W.Redmond
D.Lowry
B.Goodson

**54** 

. . . . . . . <del>]</del>

2222 000-000

K.King J.Alexander

T.Lancaster

9

".TI Sck 13 0-0 10 0.5-1

GREEN BAY DEFENSIVE STATISTICS (official)

Team
Chargers
Chargers
Chargers
Chargers
Chargers
Chargers
Chargers
Packers
Chargers

9-------

Time 6:56 1:04 0:00 9:41 3:56 0:46 10:32 6:21

e Play Description (Extra Point) (Drive Info)
M.Badgiey 29 yd. Field Goal (15-84, 804)
M.Badgiey 30 yd. Field Goal (5-37, 309)
M.Badgiey 34 yd. Field Goal (3-76, 4/21)
M.Badgiey 34 yd. Field Goal (3-76, 4/21)
M.Badgiey 43 yd. Field Goal (8-82, 336)
M.Gordon 1 yd. run (M.Badgiey Kick) (6-27, 3-20)
M.Gosby 54 yd. Field Goal (8-24, 3-10)
M.Gosby 54 yd. Field Goal (8-24,

VISITOR: HOME: M.Crosby

Green Bay Packers Los Angeles Chargers

(54)

FIELD GOALS (made () & missed)
M.Badgley

60H

ದೆ ಬ**ಬ** 

(29) (40) (34)

Out TD Bds

FUMBLES Total

FumLost Rec Yds

о**Т** 

Opp Rec

**Yds** 

Out TDBds

----**i** 

KICK RETURNS
D.King
(t'back)
Returns

2 1 2 **8** 

34 0 34 34

<del>آ</del>

21 21 21

0 ಿಕ

PUNT RETURNS
D.King
(out of bounds)
Returns

\_\_\_\_

S

525**6** 

PUNTING T.Long Total

\_\_8

**YDS** 

00**E** 

N20

‱**್ದ** 

್ಟ

INTERCEPTIONS
Total

٥<mark>٥</mark>

**YDS** 

**AVG** 

ូ៤

ୃଧ

-0000-0**7** 

PASS RECEIVING
H. Henry
A. Ekeler
M. Williams
K. Allen
M. Gordon
J. Jackson
Total

21-333470

294

56 7 13 25 8 19 **5** 

**5**000000

GREEN BAY, Wis. (AP) — A matchup featuring two MVP candidates turned into a stage for a third player to make his case to be included in the

We conversation.

Me conversation. Smith and Green Bay's defense stopped Me Praceduate Christian McCaffrey at the goal line as time expired and the Packers defeated the Carolina Panthers. 24-16, on a story Sunday at Lambeau Field.

Aaron Jones scored three rushing touchdowns for the second time this season to lead Green Bay (8-2), which improved to 5-2 all-time against the Panthers at home, Jones is the first Green Bay running back since. July 18-24-16, on a story Sunday at Lambeau Field.

Aaron Jones scored three rushing touchdowns for the second time this season to lead Green Bay (8-2), which improved to 5-2 all-time against the Panthers at home, Jones is also the first Backers player since Sterling Starpe in 1994 with multiple three-rushing-touchdown games in a season, Jones is also the first Backers player since Sterling Starpe in 1994 with multiple three-rushing-touchdown games in a season, Jones is also the first Backers player since Sterling Starpe in 1994 with multiple three-rushing-touchdown games in a season, Jones is also the first Backers player since Sterling Starpe in 1994 with multiple three-rushing-touchdown games in a season, Jones is also the first Backers player since Sterling Starpe in 1994 with multiple three-rushing-touchdown games in a season, Jones is also the first Backers player since Sterling Starpe in 1994 with multiple three-rushing-touchdown games in a season, Jones is also the first Backers player since Sterling Starpe in 1994 with multiple three-rushing-touchdown games in a season, Jones is also the first Backers and the converse in the Machers and the converse in the Machers also benefited for an offsides penalty with 19 seconds ermaining to convert another fourth down. After Allen three wan incompleted 17 of 29 passes for 233 yards, including 118 yards to Davante Adams of 1994 with 1994 passes for 233 yards, including 118 yards to Davante Adams of 1994 passes for 233 yards, including 118 yards to Davante Adams of 1994 passes for 233 yards, including 118 yards to Davante Adams o

OFFICIALS — Referee: Jerome Boger (23); Umpire: Carl Paganelli (124); Down Judge: Patrick Holt (106); Line Judge: Rusty Baynes Judge: David Meslow (118); Side Judge: Jonah Monroe (120); Back Judge: Tony Steratore (112); Replay Official: Roddy Ames (59); Field

### STARTING LINEUPS

	Carolina	Panthers	•				reen	Bay Packers	er's	
	Offense		Defense	nse			Offense		De	fense
WR.	12 D.Moore		93	G.McCoy	WR	17	D.Adams		94	D.Low
5	65 D.Daley		95	D.Poe	디	69	D.Bakhtiari		97	K.Clark
LG	73 G.Van Roten		92	V.Butler	LG	74	E.Jenkins		95	T.Lanc
C	61 M.Paradis		97	M.Addison	C	63	C.Linsley		91	P.Smit
RG	70 T.Turner		54	S.Thompson	RG	77	B.Turner	Е	50	B.Mart
꼭	72 T.Moton		59	L.Kuechly	RT	75	B.Bulaga		93	B.Good
류	88 G.Olsen		55	B.Irvin	TE	80	J.Graham		55	Z.Smitl
류	82 C.Manhertz		26	D.Jackson	TE	89	M.Lewis		23	J.Alexa
QB	7 K.Allen		47	R.Cockrell	WR	∽	G.Allison		20	K.King
æ	40 A.Armah		25	E.Reid	QB	12	A.Rodgers		<u>ى</u>	A.Amos
8	22 C.McCaffrey	FS	33	33 T.Boston	RB	33	A.Jones	S	26	26 D.Savage

GREEN BAY SUBSTITUTIONS — K 2 M.Crosby, P 6 J.Scott, WR 13 A.Lazard, WR 16 J.Kumerow, S 25 W.Redmond, GB 27 T.Smith, CB 28 T.Brown, RB 30 J.Williams, S 33 (Edmpbell, CB 38 T.KWilliams, CB 32 C.Sullivan, LB 42 O.Burks, LS 43 H.Bradley, LB 44 T.Summers, RB 4 D. D.Witale, LB 51 K.Fackrell, LB 52 R.Gay, G 52 L.Patrick, T/G 70 A.Light, WR 83 M.Valdes-Scantling, TE 87 J.Sternberger, DL 90 M.Adams, DL 96 K.Keke. DID NOT PLAY — 08 8 T.Boyle, INACTIVES — WR 11 R.Grant, RB 22 D.Williams, CB 29 K.Holiman, CB 37 J.Jackson, G 61 C.Madison, G/T 67 A.Pankey, TE 85 R.Tonyan.

Panthers Packers Packers Packers Packers Packers Packers	VISITOR: HOME:	J.Slye
7 7:18 1 7:18 2 14:55 2 9:20 3 11:50 3 1:21 4 11:58	. 🖭 🖸	
C.Samuel 2 yd. nan (K.Alien (J.Stye kick) (5-53, 2:34)  A.Jones 5 yd. run (M.Crosby kick) (7-75, 3:43)  J.Stye 50 yd. Felid Goal (8-43, 3:40)  A.Jones 1 yd. run (M.Crosby kick) (6-52, 3:20)  A.Jones 1 yd. run (M.Crosby kick) (6-57, 3:10)  M.Crosby 47 yd. Field Goal (1-15, 15:49)  C.McCaffrey 3 yd. run (pass failed) (10-82, 4:23)	anthers Packers (Extra Point)	(50)
(J.Style Rick) (5-53, 2:34) 77 (7-75, 3:43) 70 (7-75, 3:42) 71 (6-52, 3:20) 71 (6-52, 3:20) 71 (6-52, 3:20) 71 (10-82, 4:23) 71 (10-82, 4:23) 72	1 2 7 3 7 7 7 7	.s (made ( ) & missed) M.Crosby
2:34)	100 <b>⊌</b>	
	064	(47)
1000077	OI O	

Total
16
24
Home
0
7
14
21
21
21
24
21
24

# **GREEN BAY DEFENSIVE STATISTICS (official)**

D.Lowry	K.Clark	K.King	I.Campbell	A.Amos	D.Savage	J.Alexander	P.Smith	B.Martinez	
ω	ω	5	5		4				T
2	2	_	_		ω				Þ
0	0	_	0	0	0	0	2	0	뒾
5	5	6	6	7	7	7	9	12	Ä
0-0	0-0	0-0	0-0	0-0	0-0	0-0	2-18	0-0	Sck
0	4	0	0	0	0	0	2	0	QBI
0	0	0	_	0	0	0	0	0	Ŧ
0	0	0	0	0	0	0	0	0	$\mathbb{F}$
0-0	0-0	0-0	9	9	9	0-0			
0	0	ω	0	_	_	_	0	0	В
	Totals	M.Adams	K.Keke	K.Fackrell	Z.Smith	T.Lancaster	Tr.Williams	B.Goodson	
	50	0	_	0	_		s 2	2	
	50	0 1	1 0	0 2	<u>-</u>	1 1	s 2 0	2 2	⊳
	50	0 1	1 0 0	0 2 0	1 1 0	1 1 1	s 2 0 0	2 2 0	A IEL
	50 28 4 78	0 1 0 1	1 0 0 1	0 2 0 2	1 1 0 2	ır 1 1 1 2	s 2 0 0 2	2 2 0 4	A IFLII
	50 28 4	0 1 0 1 0-0	1 0 0 1 0-0	0 2 0 2 0-0	1 1 0 2 0-0	ır 1 1 1 2 1-8	s 2 0 0 2 0-0	1 2 2 0 4 0-0	A IFLII Sck
	50 28 4 78	0 1 0 1 0-0 1	1 0 0 1 0-0 0	0 2 0 2 0-0 2	1 1 0 2 0-0 8	ır 1 1 1 2 1-8 1	s 2 0 0 2 0-0 0	2 2 0 4 0-0 0	A TELTI Sck QBH
	50 28 4 78 3-26 18 1	0 1 0 1 0-0 1 0	1 0 0 1 0-0 0 0	0 2 0 2 0-0 2 0	1 1 0 2 0-0 8 0	ır 1 1 1 2 1-8 1 0	s 2 0 0 2 0-0 0 0	2 2 0 4 0-0 0 0	A IFLII Sck QBH FF
	50 28 4 78 3-26 18 1	0 1 0 1 0-0 1	1 0 0 1 0-0 0 0	0 2 0 2 0-0 2 0	1 1 0 2 0-0 8 0	ır 1 1 1 2 1-8 1 0	s 2 0 0 2 0-0 0 0	2 2 0 4 0-0 0	A IFLII Sck QBH FF
	50 28 4 78 3-26 18 1 1	0 1 0 1 0-0 1 0	1 0 0 1 0-0 0 0 0	0 2 0 2 0-0 2 0 0	1 1 0 2 0-0 8 0 0	ir 1 1 1 2 1-8 1 0 0	s 2 0 0 2 0-0 0 0 0	1 2 2 0 4 0-0 0 0 0	A IELII Sck QBH EE EB
	50 28 4 78 3-26 18 1 1	0 1 0 1 0-0 1 0 1	1 0 0 1 0-0 0 0 0	0 2 0 2 0-0 2 0 0	1 1 0 2 0-0 8 0 0	ir 1 1 1 2 1-8 1 0 0	s 2 0 0 2 0-0 0 0 0	1 2 2 0 4 0-0 0 0 0	A IELII Sck QBH EE EB

		7 00-			1, 000==	-1	
FUMBLES C.McCaffrey K.Allen G.Van Roten Total	KICK RETURNS D.White (t'back) Returns	PUNT RETURNS D.Moore (out of bounds) Returns	<b>PUNTING</b> M.Palardy Total	INTERCEPTIONS Total	PASS RECEIVING D.Moore G.Olsen C.McCaffrey C.Samuel J.Wright Total	PASSING K.Allen Total	RUSHING C.McCaffrey K.Allen Total
Fum. 1	NS NO 4 L A	Z	ωω <b>δ</b>	Š	'ING	<b>A</b> 43	
Own FumLost Rec 1 0 0 1 1 0 0 0 1 2 1 1			YDS 122 122	0 <b>N</b>	28 28 28 14 28	CMP 1	Carolir ATT 20 3 3 23
l ≾	<b>YDS</b> 80 80	<b>YDS</b> 0	<b>AVG</b> 40.7 40.7		_	YDS 9 307 307	lina P
<b>is TD</b> -2 0 -2 0	AVG 20.0 0.0 20.0 20.0	<b>AVG</b> 0.0 0.0		YDS 0	YDS 120 98 33 35 21	SK/YD 3/26 3/26	Carolina Panthers  ATT YDS / 20 108 3 12 23 120
000 H	000 <b>0</b>	ა ია <mark>ი</mark>	34.0 34.0	AVG	AVG 13.3 12.3 5.5 8.8 21.0	<del>-</del> 4	78 AVG 5.4 4.0 5.2
Rec Yo			B	<sub>0</sub>		ಜಜ <b>್</b>	
Yds TD 0 0 0 0 0 0	36 O S <b>G</b>	。 。 。		۵ ٥	382151188 <b>6</b>	<b>Z</b>	18 8 18
Out Out OUT	o o d	<b>6</b> 00 0	م 48 48	<b>T</b>	-0-000 <b>TD</b>	<b>RT</b> 84.2 84.2	<b>T</b>
FUMBLES I.Campbell M.Adams Total	KICK RETURNS (t'back)	PUNT RETURNS T.Smith (downed) (t'back) Returns	<b>PUNTING</b> J.Scott Total	INTERCEPTIONS T.Williams Total	PASS RECEIVING D.Adams A.Lazard G.Allison J.Graham J.Kumerow Total	PASSING A.Rodgers Total	A.Jones J.Williams A.Rodgers Total
Fum Lo	RNS NO	RNS NO	<b>S</b> 044	SNO	IVING	ATT C	0
Own Fum Lost Rec 0 0 0 0 0 0	YDS	ď	<b>YDS</b> 141 141	~~ <u>N</u>	N 7 3 3 17	CMP YI 17 2 17 2	ATT 13 13 13 27
Yds .	>	S AVG 0.0	<b>AVG</b> 35.3 35.3	<b>YDS</b>	YDS 118 27 6 59 23 233	YDS SK/YD 233 2/8 233 2/8	Green Bay Packers ATT YDS A 13 93 13 63 1 7 1 7 27 163
7D FF 0 1 0 1	0.0		35.3 35.3	AVG 0.0	<b>AVG</b> 16.9 9.0 29.5 11.5 13.7	% TD	ckers AVG 7.2 4.8 7.0 6.0
<b>Opp Rec</b> 1	0 OF	-00-C	00 <b>TB</b>	<b>آه</b>	្តសភ <u>ិ</u> ភិទ្ធិ	0 <b>L</b> G	<b>^ ^ ^ ^ ^ ^ ^ ^ ^ ^</b>
<b>Yds T</b> 0 0	0 و0 دو	٥٥٥٥٥ <b>١</b>	IN20 2 2	္ 0 0	38 19 48 12 48	00 <b>Z</b>	<b>LG</b> 28 16 7 28
Out TDBds 0 0 0 0	<b>.</b>	<b>T</b>	են 41 41	<b>T</b>	<b></b>	84.4 84.4	აიია <b>ქ</b>
0 00##							

Visitor	Home	Visitor	itor	Home
Panthers	<b>Packers</b>	Panthers		Packers
TOTAL FIRST DOWNS	23	: FGs - PATs had blocked	.0-0	0-0
By Rushing 6	10	Net Punting Average34.0	34.0	35.3
By Passing	9	TOTAL RETURN YARDS (not inc. kickoffs)0	.0	
By Penalty	4	No. and Yards Punt Returns	.0-0	o
THIRD-DOWN EFFICIENCY 4-10-40%	4-9-44%	No. and Yards Kickoff Returns	1-80	o
FOURTH-DOWN EFFICIENCY 1-1-100%	0-0-0%	: No. and Yards Interception Returns	.0-0	2-
TOTAL NET YARDS401	388	PENALTIES Number and Yards 5-46	5-46	10-64
Total Offensive Plays	58	FUMBLES Number and Lost2-1	.2-1	0-0
Average gain per offensive play5.8	6.7	TOUCHDOWNS 2	: 2	
:	163	Rushing	:_	
Total Rushing Plays23	27	: Passing	:_	
Average gain per rushing play5.2	6.0	EXTRA POINTS Made-Attempts	.1-2	ω
Tackles for a loss-number and yards 0-0	2-6	Kicking Made-Attempts1-1	<u>-</u>	3-3
NET YARDS PASSING 281	225	Passing Made-Attempts0-1	.0-1	0-0
Times thrown - yards lost att. to pass 3-26	2-8	FIELD GOALS Made-Attempts1-1	<u>-</u>	<u> </u>
Gross yards passing	233	: RED-ZONE EFFICIENCY 2-4-50%		3-4-75%
PASS ATT-COMP-INT	29-17-0	GOAL-TO-GO EFFICIENCY1-2-50%		2-3-67%
Average gain per pass play 6.1	7.3	SAFETIES	. 0	_
ichbacks	5-3-1	FINAL SCORE	. 16	2,
PUNTS Number and Average 3-40.7	4-35.3	TIME OF POSSESSION	8:38	31:22
Had Blocked	0	•••		



SANTA CLARA, Calif. — A strip sack on the opening drive that set up a touchdown got the San Francisco 49ers off to a rousing start. A near flawless performance by Jimmy Garoppolo and a dominant performance by the defense finished off Aaron Rodgers and the Green Bay

Packers.
Garcopolo threw two long touchdown passes and the San Francisco defense harassed Rodgers into one of the worst performances of his brilliant career, leading the 49ers to a 37-8 victory over the Packers on Sunday.
Garcopolo connected on a 42-yard touchdown strike to Deebo Samuel in the second quarter and a 61-yarder to George Kittle in the third to start this stretch for San Francisco (10-1) off on a high note.
Rodgers lost a fumble on the opening drive on one of the five sacks he took and failed to convert a single third down on 13 tries before getting pulled late in the fourth quarter. He finished 20 for 33 for 104 yards and Green Bay averaged an anemic 1.7 yards per pass play when he was in the

game.
San Francisco allowed 198 yards on 70 plays, didn't allow a single completion longer than 15 yards and got a key stop against Aaron Jones on a fourth-and-1 run in the first half when the outcome was still in doubt.

Garoppolo then put it away with the two long touchdowns, part of a day when he went 14 for 20 for 253 yards and most importantly committed no turnovers.

He was helped by the return of Kittle, who had six catches for 129 yards in his first game back after missing the past two contests with injuries

to his knee and ankle.

The 49ers broke it open late in the first half after forcing the Packers to punt following the two-minute warning. Garoppolo threw a 42-yard TD pass to Samuel to cap a three-play drive that made it 20-0. The Niners then forced a three-and-out and took over at their 48 with 24 seconds left. Garoppolo completed a 22-yard pass to Kittle that set up Chase McLaughlin's 48-yard field goal.

The Packers got into an early hole when Fred Warner sacked Rodgers on the opening drive, forcing a fumble that Nick Bosa recovered at the 2. Tevin Coleman ran it in on the next play.

When the Packers finally got something going offensively with a touchdown drive taking 8:34 in the third quarter on Rodgers' 2-yard pass to Davante Adams, things quickly fell apart defensively with the blown coverage on Kittle's long touchdown.

**OFFICIALS** — Referee: Carl Cheffers (51); Umpire: Mark Pellis (131); Down Judge: Danny Short (113); Line Judge: Jeff Seeman (45); Field Judge: Michael Banks (72); Side Judge: Eugene Hall (103); Back Judge: Matthew Edwards (96); Replay Official: Billy Smith

STARTING LINEUPS

Otr Time         Play Description (Extra Point) (Drive Info)         Visite           1         13:02         Chelman 2 yd. run (C.McLaughlin kck) (1-2,0:05)	### FIELD GOALS (made ( ) & missed)  C.McLaughlin  Green Bay Packers  Green Bay Packers  1 2 0 0 0 0 13	GREEN BAY SUBSTITUTIONS — K 2 M.Crosby, P 6 J.Scott, 0B 8 T.Boyle, WR 13 A.Lazard, WR 16 J.Kumerow, C8 27 T.Smith, CB 28 T.Bowwn, RB 30 J.Williams, S 35 I.Campbell, CB 37 J.Jackson, CB 38 Tr.Williams, CB 39 C.Sullivan, LB 42 O.Burks, LS 43 H.Badley, LB 44 T.Summers, FB 45 D.Vitale, LB 51 K.Fackrell, LB 52 R.Gary, T/G 70 A.Light, WR 83 M.Valdes-Scantling, TE 85 R.Tonyan, DL 90 M.Adams, DL 96 K.Kake, DID NOT PLAY — G 62 L.Patrick. INACTIVES — WR 11 R.Grant, RB 22 D.Williams, S 25 W.Redmond, CB 29 K.Hollman, G/T 67 A.Pankey, TE 87 J.Sternberger.	CB 20 K.King RB 26 rs S 31 A.Amos FB 44 S 26 D.Savage QB 10	ILB 93 B.Goodson RT 69 1 OLB 55 Z.Smith TE 85 CB 23 J.Alexander WR 13	Ut 95 I.Lancaster LG 75 OLB 91 P.Smith C 58 ILB 50 B.Martinez RG 68	Defense  94 D.Lowry  11 97 K.Clark  12 97 T. Clark	reen Bay Packers
Visitor     Home       7     7       0     10       13     13       0.58)     0     20       -65, 8:34)     8     23       77)     8     37	(29) (27) (48)  3	l6 J.Kumerow, CB 27 T.Smith, CB 28 42 O.Burks, LS 43 H.Bradley, LB 44 TE 85 R.Tonyan, DL 90 M.Adams, DL 96 M.Redmond, CB 29 K.Hollman, G/T 87	RCB 41 SS 29 FS 20	chey Ir.	L.Iomlinson KDI 99 D.Buckner W.Richburg RDE 97 N.Bosa M.Person SAM 51 A.Al-Shaair	E DE 91 93 93 93 93 93 93 93 93 93 93 93 93 93	San Francisco 49ers
By Rushing By Passing By Passing By Passing By Penalty THIRD-DOWN EFFICIEN FOURTH-DOWN EFFICIEN TOTAL NET YARDS Total Offensive Plays Total of offensive Plays	TOTAL FIRST DOWNS	A.Rodgers Total	FUMBLES	(t'back) Returns	KICK RETUR	T.Smith 2	PUNT RETUR
By Rushing	ST DOWNS		FumLost	2501		. ~	NS NO
		0 0	Own t Rec Yo	400	<b>YD</b> S ∴		SUA
		0 0	ds TD	20.0	AVG		ΔVG
5 6 6 WCY 1-15-7% 11-3-33% 198 198	Visitor Packers	0 0	Own Opp Out Rec Yds TD FF Rec Yds TDBds	000	<b>⊼</b> ∾	0 NO	F <sub>C</sub>
		0 0	Yds TI	210	្តត <u>-</u>	5 - ا	_ G
6 9 3-9-33% 0-0-0% 45	Home 49ers	0 0	Out DBds	000	<b>.</b> 5	;	đ
32R 38	ក្ខ	J.Garoppolo T.Coleman F.Warner N.Bosa Total	FUM	Returns	KICK F	R.Jam (down	
Net Punting Averag TOTAL RETURN YA No. and Yards Punt No. and Yards Kick No. and Yards Kick No. and Yards Kick Ro. and Yards Index PENALTIES Numbe FUMBLES Number TOHICHONNAS	FGs - PATs had blo	ppolo man ier	FUMBLES	15 S	KICK RETURNS NO	R.James Jr. (downed) (out of bounds)	RETIER

	<b>—</b>	70.75	- JD -	<b>⊣</b> 72	⊣⊆≖		чг	#UJOESJA		To		777	- T
Total	<b>FUMBLES</b> A.Rodgers	KICK RETURNS T.Smith (t'back) Returns	Returns	PUNT RETURNS T.Smith	<b>PUNTING</b> J.Scott Total	INTERCEPTIONS Total	D.Vitale Total	PASS RECEIVING D.Adams J.Williams G.Allison R.Tonyan M.Vlades-Scantling J.Graham A.Lazard	Total	PASSING A.Rodgers	Total	A.Jones A.Lazard A.Rodgers	<b>RUSHING</b> J.Williams
_	<b>1BL</b> dger	ā S 를 <b>ਨ</b>	Su.	<b>₹</b>	∄	:RC	ale	ams liams son yan ldes-ham	à	iger:		nes ard dger	iam E
	SE	필		Ę	മ	Ÿ		s ECI		∞ ດ		S	ี ดิ
	_	R		RN		Š		ntlin <b>EIVI</b>					
	. F				<b>8</b> 00	S		g NG	37	¥≊.			
_	Own Fum Lost Rec	252 <b>0</b>	2 1	∾ <b>N</b>									ត្ន
_	_ ₩ O	~		≾	YDS 223 223	0 0	23	1112377 <b>0</b>	23		28	ω_ <u></u>	Green ATT
0	Own Rec	<b>YDS</b> 40 40	ယ် င	YDS ن	ωω <b>&gt;</b>			533 4 4 9	11:0	<b>20Y</b>	-	2 - 30	Ba
0	Yds 0				<b>AVG</b> 37.2 37.2	YDS 0	⇉	YDS 43 35 7 7			117	121	Bay Packers YDS A
0	0 <b>T</b>	<b>AVG</b> 20.0 20.0 20.0	<u>.</u> 55 - 5	-1.5		οØ	ωω	~~~∞∞‱ѿ <b>ѿ</b>	5/38	<b>SKYD</b> 5/38	7	2728	S SCK
_	o ₹	2002			34.8 34.8	<b>AVG</b> 0.0	(D(c)	AVG 5.0 3.0 4.0 7.0 7.0			_	. 2	
0	Opp F Rec	, <del>,</del>	2 1	2 2		ວິ <b>ດ</b>	2.0	۵ <u>ــــــــــــــــــــــــــــــــــــ</u>	_		4.2	2.9 21.0 4.3	่≟ดิ
0					00 <b>B</b>				15 ~	<sub>2</sub> ក្ន			
0	<b>Yds</b>	21 21 21		- <u>-</u> -G	N20 0	္ပင္	<del>1</del> 5ω	<b>م</b> 151 154 154		_	21	5211	± <b>เ</b> ด
0		707 <b>(</b> )		2,	00 <b>0</b>					00 <b>Z</b>			
_	Out TD Bds	<b>J</b>	0 0	ь	ត្ន±	٥ <b>٦</b>	-1.0	000000 <b>1</b>	76.3	75.8 30.3		000	ຼ≓່
0	o <b>v ∓</b>	0000	_ (			0	-0	<b>_</b>			0	500	_ <b>_</b>
F.V N.E Tot	 J.C D.T.		Red Red		Tot.\		Tot	E.R.J.K.D.G.F.	Tot	J.G	Tot.	J.J.C.	
F.Warn N.Bosa Total	FUMB J.Garop T.Colen	Returns	(downe (out of Returns	PUNT	PUNTI M.Wish Total	INTER Total	Total	G.Kittle D.Samu K.Bourr T.Colem R.Mosta E.Sande	Total	J.Garop	Total	T.Colen J.Wilso J.Garop	R.Most
F.Warner N.Bosa Total	FUMBLES J.Garoppolo T.Coleman	KICK RET (t'back) Returns	(downed) (out of bour Returns	PUNT RE	<b>PUNTING</b> M.Wishnow Total	Total	Total	G.Kittle D.Samuel K.Bourne T.Coleman R.Mostert E.Sanders	Total	PASSING J.Garoppolo	Total	T.Coleman J.Wilson J.Garoppolo	R.Mostert
F.Warner N.Bosa Total	FUMBLES J.Garoppolo T.Coleman	KICK RETURI (ťback) Returns	(downed) (out of bounds) Returns	PUNT RETUR	<b>PUNTING</b> M.Wishnowsky Total	INTERCEPTIC Total	Total	G.Kittle D.Samuel K.Bourne T.Coleman R.Mostert E.Sanders	Total	PASSING J.Garoppolo	Total	T.Coleman J.Wilson J.Garoppolo	RUSHING R.Mostert
F.Warner N.Bosa Total	77	RETURNS	(downed) (out of bounds) Returns	TURNS		INTERCEPTIONS Total	Total	PASS RECEIVING G.Kittle D.Samuel K.Bourne T.Coleman R.Mostert E.Sanders			Total	T.Coleman J.Wilson J.Garoppolo	RUSHING R Mostert
er	Fum	RETURNS	ounds)	TURNS	PUNTING NO M.Wishnowsky 4 Total 4	INTERCEPTIONS Total	Total	PASS RECEIVING G. Kittle D. Samuel K. Bourne T. Coleman R. Mostert E. Sanders	Total 20	<b>ATT</b> 20	Total	T.Coleman J.Wilson J.Garoppolo	
er 1 1 0	Fum	RETURNS NO 2	(downed) 2 (out of bounds) 1 Returns 3	TURNS NO	8 0 4 4	ERCEPTIONS			20	<b>ATT</b> 20		T.Coleman J.Wilson J.Garoppolo	
er 1 1 0	Fum	RETURNS NO 2	ounds) 1	TURNS NO	NO YDS 4 182 4 182	Total 0	Total 14	PASS RECEIVING NO G.Kittle 2 Commercial Commercial Colored Research Researc	20 14	<b>ATT CMP</b> 20 14	Total 22	T.Coleman 11 J.Wilson 2 J.Garoppolo 2	
er 1 1 0	Own FumLost Rec 1 0 0 0 0 1	RETURNS	ounds) 1	TURNS	NO YDS 4 182 4 182	ERCEPTIONS NO	14		20	ATT CMP YDS 20 14 253	22 .	1227	
er 1 1 0	Fum	RETURNS NO YDS 2 0 0 0	ounds) 1 0	TURNS NO YDS	8 0 4 4	ERCEPTIONS			20 14 253	ATT CMP YDS 20 14 253		1227	
er 1 1 0	Own FumLost Rec Yds TD 1 0 0 -1 0 0 0 1 0 0	RETURNS NO 2	ounds) 1 0	TURNS NO YDS A	NO YDS AVG 4 182 45.5 4 182 45.5	ERCEPTIONS NO YDS	14 253	NO YDS	20 14	ATT CMP YDS SK/YD 20 14 253 3/26	22 112	22 27 27 27 27 27 27	San Francisco 49 ATT YDS 6 45
er 0 0 0 0 0 1 0 0 0 0 0 0 0 0 0 0 0 0 0	Own FumLost Rec Yds TD FF 1 0 0 -1 0 0 0 0 1 0 0 0	RETURNS NO YDS AVG 2 0 0.0 0 0 0.0	ounds) 1 0 0.0 0 0.0 3 14 4.7	TURNS NO YDS AVG	NO YDS 4 182 4 182	ERCEPTIONS NO	14		20 14 253	ATT CMP YDS 20 14 253	22 112	22 27 27 27 27 27 27	San Francisco 49 ATT YDS 6 45
er 0 0 0 0 0 1 0 0 0 0 0 0 0 0 0 0 0 0 0	Own FumLost Rec Yds TD 1 0 0 -1 0 0 0 1 0 0	RETURNS NO YDS 2 0 0 0	ounds) 1 0	TURNS NO YDS AVG	NO YDS AVG 4 182 45.5 4 182 45.5	ERCEPTIONS NO YDS	14 253	NO YDS	20 14 253 3/26 2	ATT CMP YDS SK/YD TD 20 14 253 3/26 2	22 112	1227	San Francisco 49 ATT YDS 6 45
er 0 0 0 0 1 0 1 1 1 1 1 1 1 1 1 1 1 1 1	Own Opp FumLost Rec Yds TD FF Rec 1 0 0 -1 0 0 0 0 0 1 0 0 0	RETURNS NO YDS AVG FC 0.0 0.0 0 0.0 0	ounds) 2 0 0.0 0 0 0 0 0 0 0 0 0 0 0 0 0 0 0 0	TURNS NO YDS AVG FC	NO         VDS         AVG         NET         TB           4         182         45.5         46.3         0           4         182         45.5         46.3         0	RCEPTIONS NO YDS AVG	14 253 18.1	NO YDS AVG 6 129 21.5 2 25 25.0 2 27 13.5 2 10 5.0 1 22 22.0 1 15 15.0	20 14 253 3/26	ATT CMP YDS SK/YD 20 14 253 3/26	22 112 5.1	11 22 27 13.5 13.5	San Francisco 49ers ATT YDS AVG 6 45 7.5
er 0 0 0 0 0 1 0 0 0 0 0 0 0 0 0 0 0 0 0	Own Opp FumLost Rec Yds TD FF Rec Yds : 1 0 0 -1 0 0 0 0 0 0 1 0 0 0 0 0	RETURNS NO YDS AVG 2 0 0.0 0 0 0.0	ounds) 2 0 0.0 0 0 0 0 0 0 0 0 0 0 0 0 0 0 0 0	TURNS NO YDS AVG	NO YDS AVG NET . 4 182 45.5 46.3 4 182 45.5 46.3	ERCEPTIONS NO YDS	14 253	NO YDS	20 14 253 3/26 2 61t 0	ATT CMP YDS SK/YD TD LG IN 20 14 253 3/26 2 61t 0	22 112 5.1	22 27 27 27 27 27 27	San Francisco 49ers ATT YDS AVG 6 45 7.5
er 0 0 0 0 1 0 0 1 6 1 6 1 6 1 6 1 6 1 6 1	Own Opp FumLost Rec Yds TD FF Rec 1 0 0 -1 0 0 0 0 0 1 0 0 0	RETURNS NO YDS AVG FC 0.0 0.0 0 0.0 0	ounds) 2 0 0.0 0 0 0 0 0 0 0 0 0 0 0 0 0 0 0 0	TURNS NO YDS AVG FC LG .	NO         VDS         AVG         NET         TB           4         182         45.5         46.3         0           4         182         45.5         46.3         0	RCEPTIONS NO YDS AVG	14 253 18.1	NO YDS AVG 6 129 21.5 2 25 25.0 2 27 13.5 2 10 5.0 1 22 22.0 1 15 15.0	20 14 253 3/26 2 61t	ATT CMP YDS SK/YD TD LG 20 14 253 3/26 2 61t	22 112 5.1	11 22 27 13.5 13.5	San Francisco 49ers ATT YDS AVG 6 45 7.5

	•••	0	Had Blocked
24:44	TIME OF POSSESSION	4-45.5	PUNTS Number and Average6-37.2
37	FINAL SCORE 8	7-5-5	KICKOFFS Number-In EZ-Touchbacks 2-2-2
0	<b>SAFETIES</b> 0	9.9	Average gain per pass play
1-1-100%	GOAL-TO-GO EFFICIENCY1-1-100% 1-1-100%	20-14-0	PASS ATT-COMP-INT
2-4-50%	: RED-ZONE EFFICIENCY 1-2-50%	253	Gross yards passing 119
3-3	FIELD GOALS Made-Attempts0-0	3-26	Times thrown - yards lost att. to pass
0-0	: Rushing Made-Attempts		
4-4	Kicking Made-Attempts0-0		Tackles for a loss-number and yards
4-4	EXTRA POINTS Made-Attempts		<i>.</i>
2	Passing		Total Rushing Plays 28
2	Rushing0	112	NET YARDS RUSHING117
4	: TOUCHDOWNS1	7.5	Average gain per offensive play2.8
1-0	FUMBLES Number and Lost	45	Total Offensive Plays70
9-78	PENALTIES Number and Yards5-50	339	TOTAL NET YARDS198
0-0	No. and Yards Interception Returns	0-0-0%	FOURTH-DOWN EFFICIENCY 1-3-33%
0-0	No. and Yards Kickoff Returns	3-9-33%	THIRD-DOWN EFFICIENCY 1-15-7%
3-14	: No. and Yards Punt Returns	_	By Penalty
14	TOTAL RETURN YARDS (not inc. kickoffs)3	9	By Passing
46.3	Net Punting Average34.8	6	By Rushing
0-0	FGs - PATs had blocked	16	TOTAL FIRST DOWNS
49ers	Packers	49ers	Packers
Home	Visitor	Home	Visitor

B.Martinez Z.Smith D.Savage A.Amos K.King P.Smith C.Sullivan K.Clark

0 - 0 0 0 0 0 2 -

7 1.5-14.5 6 0-0 4 0-0 4 0-0

00000000

2222222**E** - 0 0 0 0 0 0 0 **0** 

D.Lowry
Tr.Williams
M.Adams
K.Fackrell K.Keke Totals

30 0 0 0 1 1 1 **F** 

o o o o o o o o 🖫

00000 \_ 2 2 2 2 H Sck 3 0 1 0 0 0 0 BH

B.Goodson I.Campbell

4 0.5-4.5 4 0-0 3 0-0 3 0-0

뒫

**GREEN BAY DEFENSIVE STATISTICS (official)** 

EAST RUTHERFORD, N.J. — The Green Bay Packers had everything they needed to bounce back from a dismal West Coast performance: Lambeau Field weather on the road, a struggling young opponent and, of course, Aaron Rodgers.

Rodgers they four four-bridown passes in the snow and the Packers (9-3) rebounded from a 29-point loss to San Francisco and beat the New York Glants, 31-13, on Sunday.

Rodgers hit Davante Adams on touchdown passes of 8 and 17 yards, found a wide-open Allen Lazard for 37 yards and capped the performance with a 1-yarder to Marcedes Lewis. The Packers also intercepted rooke Daniel Jones three times, with the picks setting up 10 points.

The loss sent the Glants (2-10) to their eighth straight loss, their worst skid since 2004.

Aldrick Rossa added field goals of 27 and 45 yards for New York, which has a 7-21 mark since Pat Shurmur took over last season.

A light snow started falling before game time and it quickly covered the field, forcing work crews to shovel the yardage lines during breaks. It also made it look like Wisconsin, and the Packers had no problem in beating New York for the third straight time.

The last time was in the NFC wild-card game in January 2017. Rodgers also threw four four-thown passes in that one, a game that started New York on a three-year run that has seen it win 10 games and change coaches and general managers.

The Packers scored the first three times they had the ball, with the first two drives ending on touchdown passes by Rodgers. The first covered 8 yards to Adams and the second was the strike to Lazard on a crossing pattern.

The between the scores, Jones had an 18-yard touchdown pass to Shepard, who recently missed five games with his second concussion of

the season.

Kevin King, beaten on the Shepard catch, got revenge quickly, intercepting Jones' pass at the Green Bay 36. It set up a 47-yard field goal by Mason Crosby and pushed the lead to 17-7 early in the second quarter.

On the ensuing possession, the Giants had the ball for 9:31 before settling for a 27-yard field goal by Rosas. He would add a 45-yarder midway through the third quarter to cut the deficit to four points.

Rodgers responded, leading the Packers on a 14-play, 75-yard march. It ended with him taking a quick snap with the Giants having too many defenders on the field and finding Adams in the end zone for a 24-13 lead.

OFFICIALS — Referee: Craig Wrolstad (4); Umpire: Steven Woods (54); Down Judge: Patrick Turner (13); Line Judge: Tripp Sutter (37); Field Judge: Terry Brown (43); Side Judge: Jeff Lamberth (21); Back Judge: Scott Helverson (93); Replay Official: Darryll Lewis

STARTING LINEUPS

FOURTH-DOWN EFFI TOTAL NET YARDS. Total Offensive Plays Average gain per offen	By Rushing	TOTAL FIRST DOWN		2	D.Adams 1 T.Smith 1	FUMBLES FumLos				CK)	ilin	KICK RETURNS N			ms		i .	PUNT RETURNS NO
3335 -	Home 0 7 7	Total 31 13		Total	•	_		ins		(I Dack)				=	inson Returns		T Smith	P
17	Visitor 7 7 14	- P	5)	Goodson, DI lman, G/T 67	ams, CB 37 , T/G 70 A.L	41 A.Bethea	24 J.Love				55 D.Mayo	47 A.Ogletree		97 D.Lawrence	94 D.Tomlinson	99 L.Williams	Defense	•
		0 14 14 0	(27) (45	s, LB 93 B.( B 29 K.Holl	3 30 J.Willia 32 L.Patrick		SS	RCB				ILB ,	≤		믿	DL .		New Loly Glains
		ယ <b>ျယ</b>		)L 90 M.Adam: 28 T.Brown, C	27 T.Smith, RE 52 R.Gary, G 6	ırkley	nes	S.Shepard	D.Slavton	nith	M.Remmers	itler	lapio	W.Hernandez	older	ott	Offense	INCM IC
7:15)	.54) .27) .201)	ωω <b>Ν</b>	_	ond, CB 2	ard, CB 2	26 S.Barkley	8 D.Jones	87 S.Sh		82 K.Smith	74 M.Re	70 K.Zeitler	75 J.Halapio	71 W.H	76 N.Solder	18 D.Scott	Offe	
k) (14-75 (8-38, 3:	) (7-72, 3:54) (11-71, 5:27) k) (5-66, 2:01	744	missed, A.Rosas	W.Redm	13 A.Laz 51 K.Facl	RB	œ:	NR :	₩R		꼭	RG		LG	7	₩R		
M.Lousby 44 yd., Field total (1-24, 2-35) ARosas 27 yd. Field Goal (18-66, 931) ARosas 45 yd. Field Goal (10-52, 5:11) D.Adams 17 yd. pass from A.Rodgers (M.Crosby kick) (14-75, 7:15) M.Lewis 1 yd. pass from A.Rodgers (M.Crosby kick) (6-38, 3:55).	Play Description (Extra Point) (Drive Info) Dadams 8 yd. pass from A.Rodgers (M. Crosby Kick) D.Adams 8 yd. pass from Johnes (A.Rosas Kick) (T. S.Shepard 18 yd. pass from A.Rodgers (M.Crosby Kick) M. Crast 37 yd. pass from A.Rodgers (M.Crosby Kick) M. Crast 37 yd. pass from A.Rodgers (M.Crosby Kick)		FIELD GOALS (made ( ) & missed; A.Rosas	IL BU J.Graham, WK 81 G.Alison, WK 83 M.Valdes-Scanting, IL 85 H. Ionyan, IL 87 J.Stemberger, DL 90 M.Adams, LB 93 B.Goodson, DL 95 I.Lancaster, DL 96 K.Keke. <u>INACTIVES</u> — WR 11 R.Grant, RB 22 D.Williams, S 25 W.Redmond, CB 28 T.Brown, CB 29 K.Holiman, G/T 67 A.Pankey, T 73 Y.Nijman.	GREEN BAY SUBSTITUTIONS — K 2 M.Crosby, P 6 J.Scott, QB 8 T.Boyle, WR 13 A.Lazard, CB 27 T.Smith, RB 30 J.Williams, CB 37 J.Smith, RB 30 J.Williams, CB 37 J.Smith, RB 30 J.Williams, CB 37 A.Light, J. Carlon, Carlon													
Field Goal (7-24) Field Goal (18-66, Field Goal (10-52, I. pass from A.Rodge	Play Description (Extra Point) (Drive Info) DAdams 8 yd. pass from A.Rodgers (M. Crosby K S.Shepard 18 yd. pass from D.Jones (A. Rosas kik S.Shepard 18 yd. pass from A.Rodgers (M. Crosby M. Crosby Yd. pass from A.Rodgers (M. Crosby		FIELD GO	R 11 R.Grant, RB 2	Crosby, P 6 J.Scott	l.Campbell	D.Savage	A.Amos	Tr.Williams	K.Kina	J.Alexander	Z.Smith	B.Martinez	P.Smith	K.Clark	D.Lowry	ĕ	
sas 27 yd. sas 27 yd. sas 45 yd. ams 17 yd wis 1 yd. I	Descrip ams 8 yd. epard 18 y zard 37 yd.	ľS	ێ	/ES — WI	— K 2 M.C .Burks, LS	35 I.	26 D	<u>ය</u> ;	38	20	23	55	50	91 P.	97 K	94 D	Defense	
30//3		Green Bay Packers New York Giants	(47)	INACTIV	LB 42 0	S	S	s i	CB	CB	CB	OLB	Ш	0LB	N	PE		uy i uois
2 2:31 2 2:31 3 6:37 4 14:22 4 7:05	H	Green B New Yo		TE 80 J.Granam, WK 81 G. <i>F</i> T.Lancaster, DL 96 K.Keke. A.Pankey, T 73 Y.Nijman.	SUBSTITU 39 C.Sullivan	D.Vitale	A.Jones	A.Rodaers	J.Kumerow	M.Lewis	B.Bulaga	B.Turner	C.Linsley	E.Jenkins	D.Bakhtiari	D.Adams	nse	Ci con Day i doncie
S S S	ers surger	EF OR:	osby	caster, DI key, T 73	EN BAY		33 A			89 N	75 B	77 B	63 C	74 E	69 D	17 D	Offense	
Packers Giants Giants Packers Packers	Team Packers Giants Packers	VISITOR: HOME:	M.Crosby	T.Lan A.Pan	J.Jac	₩	공 8	8	₽	ᆏ	끅	RG	C	ြ	=	₽		

Total	FUMBLES D.Adams T.Smith	KICK RETURNS T.Smith (t'back) Returns	PUNT RETURNS NO T.Smith 1	D.Savage K.King T.Williams Total PUNTING J.Scott Total	INTERCEPTIONS	PASS RECEIVING D.Adams J.Williams A.Jones A.Lazard G.Allison J.Graham J.Graham	<b>PASSING</b> A.Rodgers Total	RUSHING J.Williams A.Rodgers A.Jones T.Boyle Total
2	FumLost 1 0 1 0	JRNS NO	JRNS NO	ωω <b>δ</b>	CIONS	EIVING	ATT C	G
0 0	Rec 0	YDS 72 0 72	YDS 3	YDS /	NO 21	0 0 0 0 0 0 0 0 0 0 0 0 0 0 0 0 0 0 0	CMP YDS 21 243 21 243	Green B: ATT 10 3 11 2 26
0	Yds TD	<b>AVG</b> 24.0 24.0	<b>AVG</b> 3.0	11 -4 35 <b>AVG</b> 46.7 46.7	243 YDS	YDS 64 103 103 103	S SKYD	Bay Packers YDS A 41 24 18 -4 79
0	o o #	0000 F	0 00		11.6 AVG	AVG 10.7 6.5 3.3 34.3 10.0 16.0	0 64 4	AVG 4.1 8.0 1.6 -2.0 3.0
0	Opp Rec Yds	30 3 <b>6</b>	ພ ພ <b>ົດ</b>	111 -4 28 <b>TB IN20</b> 0 2	යි යි	25 10 10 15 143 166	<b>ನಿ</b> ಪಿಹಿ	<b>LG</b> 9 15 9 -1 15
0 2	Out TD Bds 0 1 0 1	000 <b>T</b>	<b>6</b> 0	20 LG 27 47 27 47	<b>T</b>	.1001002 <b>D</b>	<b>IN RT</b> 0 125.4 0 125.4	<b>TD</b>
J.Tauaefa Total	FUMBLES D.Jones D.Scott	KICK RETUI C.Latimer Returns	PUNT RETU D.Scott (downed) Returns	Total <b>PUNTING</b> R.Dixon Total	Total	PASS RECE K.Smith D.Slayton S.Shepard S.Barkley C.Latimer D.Scott	PASSING D.Jones Total	RUSHING S.Barkley D.Jones J.Allen E.Penny Total
efa	iLES Fum	RETURNS NO	ETURNS	Total  PUNTING NO R.Dixon 1 Total 1	INTERCEPTIONS	PASS RECEIVING K.Smith D.Slayton S.Shepard S.Barkley C.Latimer D.Scott	VG ATT	RUSHING S.Barkley D.Jones J.Allen E.Penny Total
efa 0	iLES Fum	<sub>σ σ</sub> δ	ETURNS NO	0 NO YDS 1 47 1 47	Total 20 INTERCEPTIONS NO	-	NG ATT CMP 37 20 37 20	New ATT 19 5 1 1 2 27 27
efa 0	iLES FumLost	NO YDS 6 116 6 116	ETURNS NO YDS 1 12 1 0 1 12	0 0 NO YDS AVG 1 47 47.0 1 47 47.0	ERCEPTIONS	S	NG ATT CMP YDS 37 20 240 37 20 240	New ATT 19 5 1 1 2 27 27
efa 0	Own SILES FumLost Rec Yds TD FF S 1 0 -8 0 0 t 0 1 0 0 1	NO YDS AVG 6 116 19.3 6 116 19.3	ETURNS NO	0 0.0 NO YDS AVG NET 1 47 47.0 44.0 1 47 47.0 44.0	ERCEPTIONS NO	NO YDS 70 444 444 444 444 444 444 444 444 444	NG ATT CMP 37 20 37 20	New Yorl NG ATT 19 5 1 1 2 27
efa 0 0 0 0 0 0 0 0 0 0 0 0 0 0 0 0 0 0 0	Own  LES FumLost Rec  1 0 0  1 0 0 0	NO YDS AVG FC 6 116 193 0 6 116 19.3 0	ETURNS NO YDS AVG FC 1 12 12.0 1 1 0 0.0 0 1 12 12.0 1	0 0.0 NO YDS AVG NET TB 1 47 47.0 44.0 0 1 47 47.0 44.0 0	ERCEPTIONS NO YDS /	NO YDS AVG 6 70 11.7 6 44 7.3 3 40 13.3 3 32 10.7 1 43 11.0	AG ATT CMP YDS SKYD TD LG 37 20 240 0/0 1 43 37 20 240 0/0 1 43	New York Giants ATT YDS A y 15 6 1 4 2 27 95
sfa 0 0 0 0 0 0 0 0 0 0 0 0 0 0 0 0 0 0 0	Own Opp ILES FumLost Rec Yds TD FF Rec S 1 0 0 -8 0 0 0 0 0 0 0 0 0 0 0 0 0 0 0 0	NO YDS AVG FC 1 6 116 19.3 0 6 116 19.3 0	ETURNS NO YDS AVG 1 12 12.0 1 0 0.0 1 12 12.1 1 12 12.0	0 0 0.0 NO YDS AVG NET TB II 1 47 47.0 44.0 0 1 47 47.0 44.0 0	ERCEPTIONS NO YDS AVG	NO YDS AVG 6 70 11.7 6 44 7.3 3 40 13.3 3 2 10.7 1 43 43.0 1 11.0	NG ATT CMP YDS SK/YD TD 37 20 240 0/0 1 37 20 240 0/0 1	New York Giants ATT YDS AVG 4.7 19 8 1.2 5 6 1.2 1 4 4.0 2 2 1.0 27 95 3.5

		0	Had Blocked	
	•••	1-47.0	PUNTS Number and Average 3-46.7	33.0
31:17	TIME OF POSSESSION	4-1-1	KICKOFFS Number-In EZ-Touchbacks 6-0-0	000
13	FINAL SCORE 31		Average gain per pass play	
0	<b>SAFETIES</b> 0	37-20-3	PASS ATT-COMP-INT	0-0
0-1-0%	: GOAL-TO-GO EFFICIENCY 3-3-100%		Gross yards passing 243	0-0
1-3-33%	RED-ZONE EFFICIENCY 3-3-100%	0-0	Times thrown - yards lost att. to pass0-0	0-0 0
2-2	: FIELD GOALS Made-Attempts1-1		NET YARDS PASSING 243	0-0 0
ī	Kicking Made-Attempts4-4	3-9	Tackles for a loss-number and yards3-9	1-11 2
<u>-</u>	EXTRA POINTS Made-Attempts	3.5	Average gain per rushing play3.0	- -
_	Passing	27	Total Rushing Plays	Int PD
0	Rushing0	95	NET YARDS RUSHING 79	
_	TOUCHDOWNS 4	5.2	Average gain per offensive play5.5	
1-0	FUMBLES Number and Lost2-0	64	Total Offensive Plays59	13
4-31	PENALTIES Number and Yards7-54	335	TOTAL NET YARDS322	ភ្នំដ
0-0	No. and Yards Interception Returns	3-4-75%	FOURTH-DOWN EFFICIENCY 1-1-100%	<del>.</del> 10
		5-14-36%	<b>IENCY</b> 7-13-54%	7
	: No. and Yards Punt Returns	_	By Penalty	7~
	TOTAL RETURN YARDS (not inc. kickoffs)38	12		10
	Net Punting Average42.7	7	By Rushing	Home
0-0	FGs - PATs had blocked	20	TOTAL FIRST DOWNS 19	13
Giants	Packers	Giants	Packers	31 31
Home	Visitor	Home	Visitor	1

K.Fackrell I.Campbell Tr.Williams

B.Martinez
A.Amos
K.Clark
D.Lowry
Z.Smith
B.Goodson
D.Savage
C.Sullivan

000000---00

. . . . . . . . . . . . . . . . <u>.</u>

9-0 0-0 0-0 0-0 0-0 0-0 200 H

T.Lancaster P.Smith M.Adams O.Burks R.Gary J.Jackson K.Keke

±Ϊ

**GREEN BAY DEFENSIVE STATISTICS (official)** 

K.King J.Alexander

GREEN BAY, Wis. (AP) — Aaron Jones rushed for a season-high 134 yards and a touchdown on just 16 carries, Aaron Rodgers threw for 195 yards and the Green Bay Packers did enough to beat the Washington Redskins, 20-15, on Sunday.

Jones had his third 100-yard rushing game of the season and hauled in six catches for 58 yards. With fewer than three minutes left in the game, the third-year running back had more total yards (192) than the Redskins (187).

Dwayne Haskins completed 16 of 27 passes for 170 yards and a touchdown with an interception for Washington (3-10), which was officially

eliminated from playoff contention. The rookie quarterback was sacked four times.

Adrian Peterson became just the sixth back in NFL history to reach the 14,000-yard mark, running for 76 yards and a score. He now has 14,036 yards in a 13-year career. Curis Martin is fifth all-time with 14,101 yards.

Derrius Guice exited after only five carries with a knee injury.

Kenny Clark and Kyler Fackrell combined for a sack of Háskins on Washington's opening drive for an 11-yard loss. Haskins and the Redskins started the day with three straight three-and-outs in the franchise's first-verver December trip to Lambeau Field.

Jones scored from 4 yards out on the Packres' opening drive. It was Jones' 12th rushing touchdown and 15th TD of the season. Rodgers found Robert Tonyan for a 12-yard touchdown on Green Bay's other first-quarter score.

Haskins led Washington on an 11-play, 95-yard drive that was capped by a 2-yard score by Peterson with 3:44 to play in the first quarter. Dustin Hopkins missed the extra point.

Green Bay (10-3) led 14-6 at halftime.

After Mason Crosby's field goal, Hopkins nailed a 52-yarder to cut it to 17-9 before the end of the third. Crosby was good on a 33-yard attempt with 2:34 to go to seal the win.

Haskins linked up with Terry McLaurin on a 13-yard score late. Haskins was stopped by Blake Martinez on the two-point conversion.

OFFICIALS — Referee: Clay Martin (19); Umpire: Fred Bryan (11); Down Judge: Jerod Phillips (6); Line Judge: Gary Arthur (108); Field Judge: Nathan Jones (42); Side Judge: Greg Gautreaux (80); Back Judge: Gregory Wilson (119); Replay Official: Tom Sifferman

STARTING LINEUPS

Green Bay Packers

Washington Redskins

No. and Yar PENALTIES IN FUMBLES NO.	9 0 0 88% 00% 341 341	5-13-3 2-2-10			CY	FFICIEN  FFICIEN  BFFICIE  BOS  Plays  Offensive	By Passing By Penalty HIRD-DOWN EFFICIENCY FOURTH-DOWN EFFICIEN TOTAL NET YARDS Total Offensive Plays Alverage pain ner offensive of	By Pax By Per THIRD-I FOURTH TOTAL   Total C	or Home 7 14 6 17 6 17 9 17 9 20 15 20	<u>Visitor</u>		ve Info)     Visitor       3.44)     0       0.3.744)     0       0.3.7549     6       -95, 5.46)     6       6     6       9     6       9     9       (run failed) (8-75, 1:17)     9	57, 3:06)	ifo) sby kick) (5- 5:46)	vick) (Drive In kick) (7-50, 3:44; Rodgers (M.Cros ed, wr) (11-95, 5 0-60, 4:52) 12-46, 6:34) 12-474, 7:24) D.Haskins (run fa	Play Description (Extra Point) (Drive Info)         Visito           A. Jones 4 yd. run (M.Crosby Kick) (7-50, 3:44)         (7-80, 3:44)           A. Jones 4 yd. run (M.Crosby Kick) (5-57, 3:06)         (8-70, 3:06)           R. Tomyan 12 yd. pass from A.Rodgers (M.Crosby Kick) (5-57, 3:06)         (9-70, 3:06)           A. Peterson 2 yd. run (Kick failed. wr) (11-95, 5:46)         (9-70, 3:06)           M.Crosby 32 yd. Field Goal (10-60, 4:52)         (9-70, 3:06)           D. Hopkins 52 yd. Field Goal (12-46, 6:34)         (9-70, 3:06)           M.Crosby 33 yd. Field Goal (14-74, 7:24)         (9-70, 3:06)           T.McLaurin 13 yd. pass from D.Haskins (run failed) (8-75, 1:17)         15	Play Des A.Jones 4 A.Jones 4 R.Tonyan A.Peterso M.Crosby D.Hopkin M.Crosby T.McLaur	Qtr Time 1 9:06 1 0:34 2 3:44 3 10:08 3 0:11 4 2:34 4 1:17	Team Packers Packers Redskins Redskins Packers Redskins Redskins Redskins	
FGs - PATs F	18 in e	r Home s Packers 8 18	Visitor Redskins18			OWNS.	TOTAL FIRST DOWNS By Rushing	TOTAL By Rus	Total 0 15 0 20	(33) <b>OI</b>	(32) (33) 4 6 3	ယ <b>ယ</b>	2 0	M.Crosby	M.Crosby 0 14		(52) Washington Redskins Green Bay Packers	Washing Green Ba	D.Hopkins VISITOR: HOME:	
Z.Smith Total	0000	0000		0000	2010	200-	3 2	T.McLaurin R.Anderson Total	illiams, , LB 51 is, DL 96 K.Hollman,	B 30 J.Wi 5 D.Vitale, 5 M.Adam 1, CB 29 F	admond, RE ners, FB 45 yan, DL 90 28 T.Brown	row, S 25 W.Re /, LB 44 T.Sumi ng, TE 85 R.Ton D.Williams, CB	3 J.Kume H.Bradley H.Scantlir RB 22 I	azard, WR 10 urks, LS 43 I 83 M.Valdes CB 20 K.King	cott, WR 13 A.La livan, LB 42 O.Bu 11 G.Allison, WR WR 11 R.Grant, C	GRREEN BAY SUBSTITUTIONS — K 2 M.Crosby, P 6 J.Scott, WR 13 A.Lazard, WR 16 L.Kumerow, S 25 W.Redmond, RB 30 J.Williams, 18 32 T.Ervin, S 35 I.Campbell, CB 37 J.Jackson, CB 39 C.Sullivan, LB 42 O.Burks, LS 43 H.Bradley, LB 44 T.Summers, FB 45 D.Vitale, LB 51 K.Fackrell, LB 52 R.Gary, G 62 L.Patrick, T/G 70 A.Light, WR 81 G.Allison, WR 83 M.Valdes-Scantling, TE 85 R.Tonyan, DL 90 M.Adams, DL 96 K.Keke DID NOT PLAY — OB 8 T.Boyle, INACTIVES — WR 11 R.Grant, CB 20 K.King, RB 22 D.Williams, CB 28 T.Brown, CB 29 K.Hollman ST 67 A.Pankey, T 73 Y.Nijman.	rions — K ell, CB 37 J.J 22 L.Patrick, T - QB 8 T.Boyl nan.	GREEN BAY SUBSTITUTIO RE 32 T.Ervin, S. 35. I.Campbell, I.K.Fackrell, LB 52 R.Gary, G 62 L.K.Fackrell, LB 52 R.Gary, G 62 L.K.Keke, <b>DID NOT PLAY</b> — QB	GREEN B. RB 32 T.Erv K.Fackrell, L K.Keke. DIC G/T 67 A.Pa	
FUMBLES A.Rodgers	Out TD Bds	Yds TD	F Rec	. o <b>T</b>	Own Rec Yds	Own FumLost Rec		FUMBLES A.Peterson	J.Alexander Tr.Williams A.Amos D.Savage	38 Tr.1 31 A.A 26 D.S	s s CB C	J.Sternberger A.Rodgers A.Jones	87 J 12 A 33 A	RB TE		39 J.Reaves 20 L.Collins 35 M.Nicholson		D.Haskins A.Peterson M.Burton	OB 7 RB 26 FB 45	
(t'back) Returns	00 <b>T</b>	19 19 19	0000	<b>AVG</b> 19.0 0.0 19.0	YDS / 19 0 19	0 0 4 -4-	TURNS	KICK RETURNS S.Sims (t'back) Returns	P.Smith B.Martinez B.Goodson Z.Smith			C.Linsley B.Turner B.Bulaga J.Graham		컴퓨지 RG C			MLB SLB		C RG 73 RT 76 OL 66	
T.Ervin Returns	0000	೧೦೦೧	-00-	6.000	6006		nds)	S.Sims (out of bounds) (t'back) Returns	yfense D.Lowry K.Clark T.Lancaster	<b>Defense</b> 94 D.Lowry 97 K.Clark 95 T.Lanca		Offense D.Adams D.Bakhtiari E.Jenkins	17 E 69 E 74 E	LT LG		<u> </u>	_ :		-1-1	

	FUMBLES A.Peterson C.Thompson T.McLaurin R.Anderson Total	KICK RETURNS S.Sims (t'back) Returns	PUNT RETURNS S.Sims (out of bounds) (t'back) Returns	<b>PUNTING</b> T.Way Total	INTERCEPTIONS Total	Total	PASS RECEIVING C.Thompson T.McLaurin S.Sims K.Harmon	<b>PASSING</b> D.Haskins Total	A.Peterson D.Guice W.Smallwood D.Haskins Total
	Own Fum Lost Rec 1 0 1 1 0 0 0 0 0 0 0 0 2 0 2	NS NO	NS NO	660	SNS		/ING	ATT C	W
	Own  ost Rec  1  0  1  0  1  0  1  0  2	ĭ	<b>YDS</b>	YDS 264 264 264	o <b>8</b>	16	<b>S</b> 0∨44∟	CMP Y	ashing ATT 20 5 2 1 2 28
l	7 Yds			<b>AVG</b> 44.0 44.0	<b>YDS</b>	170	YDS 43 57 30	YDS SH 170 4 170 4	Washington Redskins ATT YDS AV ATT YDS AV 50 76 8 20 42 8 2 4 2 1 -1 -1 28 121
l	<b>7</b> 0000	<b>AVG</b> 19.0 0.0 19.0	<b>AVG</b> 6.0 0.0 6.0	35.5 35.5				<b>SK/YD</b> 1 4/29 4/29	edskin
l	Opp FF Rec 0 0 0 0 0 0 1 1 1 1	, T	-00- <b>F</b>	.5 <b>TB</b>	AVG 0	10.6	AVG 6.1 14.3 10.0 30.0	∃ ∃	3.8 <b>AVG</b> 3.8 2.0 -1.0 4.3
	Yds	၂၅ ၂၅ ၂၅	۵۵ ۵۵ ۵۵	3 IN20 2 2 2 2 2	٥ ۾	30	14 21 13 30	30 II	13 23 24 23
	Out TD Bds 0 0 0 0 0 0 0 0 0 0	0 <b>T</b>	<b>6</b> 0000	54 54	0 <b>TD</b>	_	00-0 <b>T</b>	<b>RT</b> 74.6	-000- <b>T</b>
ł									
	FUMBLES ARodgers D.Savage Z.Smith Total	KICK RETUR (t'back) Returns	PUNT RETUI T.Ervin Returns	<b>PUNTING</b> J.Scott Total	INTERCEPTI A.Amos Total	G.Allison M.Lewis Total	PASS RECE A.Jones D.Adams J.Graham A.Lazard R.Tonyan	PASSING A.Rodgers Total	A.Jones J.Williams A.Rodgers
	e IZ	KICK RETURNS NO (†back) 3  Returns 0	PUNT RETURNS NO T.Ervin 4 Returns 4	NG NO 4 4 4 4 4 4 4 4 4 4 4 4 4 4 4 4 4 4	INTERCEPTIONS A.Amos Total	G.Allison M.Lewis Total	PASS RECEIVING A.Jones D.Adams J.Graham A.Lazard R.Tonyan	ATT 28 28	_
	e IZ	RETURNS NO 3	о О 4 4	NG NO YDS 4 161 4 161	INTERCEPTIONS NO A.Amos 1 Total 1	G.Allison 1 M.Lewis 1 Total 18	PASS RECEIVING NO A.Jones 6 D.Adams 4 J.Graham 3 A.Lazard 2 R.Tonyan 1	ATT CMP 1 28 18 28 18	_
	Own LES FumLost Rec Vds . 1 1 0 0 6 0 0 0 0 1 1 1 0 0	RETURNS NO YDS	NO YDS 4 51 4 51	NG NO 4 4 4 4 4 4 4 4 4 4 4 4 4 4 4 4 4 4	RCEPTIONS NO	<del>1</del> 8-1-1	ECEIVING	ATT CMP YDS 28 18 195 28 18 195	_
	Own LES FumLost Rec Yds TD FF 1 1 0 0 0 1 6 0 0 0 0 1 1 1 0 0 0 2	RETURNS NO YDS AVG 3 0 0.0 0 0 0.0	NO YDS AVG 4 51 12.8 4 51 12.8	NG NO YDS 4 161 4 161	RCEPTIONS NO YDS 0S 1 3 1 3	1 1 1 1 1 1 1 1 1 1 1 1 1 1 1 1 1 1 1	ECEIVING NO YDS 6 58 4 41 3 49 2 19 1 12	ATT CMP YDS SK/YD 28 18 195 4/28 28 18 195 4/28	Green Bay Packe ATT VDS 16 134 7 24 5 16 28 174
	Own Opp  ES FumLost Rec Yds TD FF Rec  ITS 1 1 0 0 0 1 0  0 0 0 0 1 0  1 1 0 0 0 2 0	RETURNS NO YDS	NO YDS 4 51 4 51	NG NO YDS AVG 4 161 40.3 4 161 40.3	RCEPTIONS NO	1 1 1 1 1 1 1 1 1 1 1 1 1 1 1 1 1 1 1	ECEIVING NO YI	ATT CMP YDS 28 18 195 28 18 195	_
	Own Opp Opp IES FumLost Rec Yds TD FF Rec Yds 1 If 1 0 0 0 0 0 0 0 0 0 1 0 0 0 0 0 0 0 1 0 0 1 1 0 0 0 2 0 0	RETURNS NO YDS AVG 3 0 0.0 0 0 0.0	NO YDS AVG 4 51 12.8 4 51 12.8	NG NO YDS AVG NET . 4 161 40.3 33.8 4 161 40.3 33.8	RCEPTIONS NO YDS 0S 1 3 1 3	1 1 1 1 1 1 1 1 1 1 1 1 1 1 1 1 1 1 1	ECEIVING NO YDS AVG 6 58 9.7 6 41 10.3 3 49 16.3 2 19 9.5 1 12 12.0	ATT CMP YDS SK/YD TD 28 18 195 4/28 1 28 18 195 4/28 1	Green Bay Packe ATT VDS 16 134 7 24 5 16 28 174
	Own Opp  ES FumLost Rec Yds TD FF Rec  ITS 1 1 0 0 0 1 0  0 0 0 0 1 0  1 1 0 0 0 2 0	RETURNS NO YDS AVG FC 0 0 0 0 0 0 0	NO YDS AVG FC 12.8 2	NG NO YDS AVG NET TB 4 161 40.3 33.8 1 4 161 40.3 33.8 1	IRCEPTIONS NO YDS AVG 0S 1 3 3.0 1 3 3.0	1 11 11.0 1 5 5.0 18 195 10.8	ECEIVING NO YDS AVG 6 58 97 6 4 103 3 49 163 2 19 9.5 1 12 12.0	ATT CMP YDS SK/YD TD LG 28 18 195 4/28 1 25 28 18 195 4/28 1 25	Green Bay Packers ATT VDS AVG 16 134 8.4 7 24 3.4 5 16 3.2 28 174 6.2

(32) (33)		Home		Home
3 4 OI Total	Heaskins Packers	Kers	Hedskins	Packers
3 6 0 15	TOTAL FIRST DOWNS 18	18	FGs - PATs had blocked0-0	0-0
3 3 0 20	By Rushing	9	Net Punting Average35.5	33.8
<u>Visitor</u> Home		9	TOTAL RETURN YARDS (not inc. kickoffs)6	54
0 7		0	No. and Yards Punt Returns	4-51
6 14	THIRD-DOWN EFFICIENCY 4-11-36% 5-13-38%	-38%	No. and Yards Kickoff Returns	0-0
6 17	FOURTH-DOWN EFFICIENCY 0-0-0% 2-2-100%	100% :	No. and Yards Interception Returns	1-3
9 1/	TOTAL NET YARDS	341	PENALTIES Number and Yards3-25	5-34
15 20	Total Offensive Plays59	60	FUMBLES Number and Lost2-0	<u>-</u> 1
	4.4	5.7	TOUCHDOWNS 2	2
	121	174	Rushing1	_
	Total Rushing Plays28	28 :	Passing	_
		6.2	EXTRA POINTS Made-Attempts0-2	2-2
A TELTI SCK OBH EF EB INT PD		1-5 	Kicking Made-Attempts0-1	2-2
0		167 :	Passing Made-Attempts0-1	0-0
3 0 3 0 5 5 5 0 0 0 0 0 0 0		4-28	FIELD GOALS Made-Attempts1-1	2-2
	_	195 :	RED-ZONE EFFICIENCY 2-2-100%	2-4-50%
000		-18-0	GOAL-TO-GO EFFICIENCY1-1-100%	0-0-0%
0 0 0	Average gain per pass play	5.2	SAFETIES 0	0
0 0 0		5-5-4	FINAL SCORE 15	20
0 0 1 0-0 0 1 0 0-0 0	PUNTS Number and Average 6-44.0 4-4	-40.3	TIME OF POSSESSION	30:24
31 6 71 4-29 7 2 0 1-3 5	Had Blocked	0		

B.Martinez
A.Amos
T.Lancaster
K.Clark
Z.Smith
D.Lowry
B.Goodson
R.Gary
P.Smith

... E

I.Campbell J.Jackson K.Keke D.Savage Totals

Tr.Williams K.Fackrell C.Sullivan

J.Alexander

**GREEN BAY DEFENSIVE STATISTICS (official)** 



### 17 Davante Adams, WR, 6th Year, Fresno State

- Led the team with a career-high 111 receptions in 2018, the second most in team history behind only WR Sterling Sharpe's 112 in 1993, for a career-best 1,386 yards (12.5 avg.) and a career-high 13 TDs on his way to earning Pro Bowl honors for the second straight year, his first as an original selection.
- Was the only player in the NFL with 70-plus receptions and 10-plus TD catches in each of the last three seasons (2016-18). Joins Sharpe (1992-94) as the only players in team history to accomplish the feat in three straight seasons.
- Has 38 receiving TDs since 2016, No. 1 in the league over that span. Has caught at least one TD pass in 30 games since '16, tops in the NFL over that span.
- Was the lone player in the league to have 10-plus receiving TDs each of the past three seasons (2016-18). Joins WR Don Hutson (1941-43) and Sharpe (1992-94) as the only players in team history to do so in three straight seasons.
- Leads the league with 29 receiving TDs in the red zone since 2016.
- Has posted eight games in his career with 10-plus catches, the most in franchise history (Sharpe and Donald Driver, seven each).
- **2019 SEASON:** Has started all eight games he has appeared in and leads the team with 56 receptions for 685 yards (12.2 avg.) and three TDs...Has posted a team-high three 100-yard receiving games and leads the team with eight receptions of 20-plus yards...Was inactive (toe) for four contests (Weeks 5-8).
- ►At Chicago (Sept. 5): Started and appeared on 62 of 64 snaps, tying for the team lead with four receptions for 36 yards (9.0 avg.), with three of the catches picking up first downs.
- ▶Vs. Minnesota (Sept. 15): Started and played 71 of 74 snaps, pacing the team with 106 yards receiving on seven catches (15.1 avg.)...Posted 81 receiving yards in the first quarter, the second most in his career in a first quarter behind only the 90 yards he registered vs. New England in 2014...On the first play from scrimmage, found an opening near midfield to make the catch and take it down the sideline for a 39-yard gain to the Minnesota 36...On Green Bay's second series, came out of the slot to free himself from S Jayron Kearse for a 21-yard pickup to the Minnesota 19... With just under two minutes remaining in the game and the Packers holding a 21-16 lead, made a 7-yard catch over the middle on a second-and-6 to move the chains.
- ▶Vs. Denver (Sept. 22): Started and played 52 of 57 snaps, finishing with four receptions for 56 yards (14.0 avg.)...Early in the second quarter, made a back-shoulder catch near the sideline for 22 yards to the Denver 28 against CB Chris Harris.
- ▶Vs. Philadelphia (Sept. 26): Started and played 57 of 81 snaps, posting a career-high 180 receiving yards on 10 receptions (18.0 avg.)... It marked his eighth career game with 10-plus receptions as he moved past Sharpe and Driver (seven each) to set a new team record...Joined Hutson as the only players in team history to post two games with 10-plus catches and 165-plus receiving yards...Racked up 107 receiving yards on six catches (17.8 avg.) in the first quarter, the most receiving yards in a first guarter by a Packer since WR Javon Walker registered 121 yards at Indianapolis in the first guarter on Sept. 26, 2004...Finished the first half with 158 receiving yards, the most by a Packer in a first half since WR Antonio Freeman had 169 yards vs. Tennessee on Dec. 20, 1998...Posted two receptions of 40-plus yards for just the third time in his career (Weeks 8 and 11, 2018)...On the Packers' third play from scrimmage, beat CB Sidney Jones down the sideline for a 58-yard gain to the Philadelphia 7 to set up RB Aaron Jones' 3-yard TD run two plays later...Made a 40-yard catch on a third-and-10 in the second guarter, spinning away from CB Avante Maddox to take it down the sideline to the Philadelphia 36...Made a 13-yard catch on a third-and-6 with a little more than 10 minutes remaining in the game, but sustained a toe injury on the play and did not return.
- ►At Dallas (Oct. 6): Inactive (toe).
- ►Vs. Detroit (Oct. 14): Inactive (toe).

- ▶Vs. Oakland (Oct. 20): Inactive (toe).
- ► At Kansas City (Oct. 27): Inactive (toe).
- ►At L.A. Chargers (Nov. 3): Returned to action after missing four games, starting and appearing on 45 of 54 snaps...Led the team with seven receptions for 41 yards (5.9 avg.).
- ▶Vs. Carolina (Nov. 10): Started and played 54 snaps, pacing the team with seven receptions for 118 yards (16.9 avg.)...Early in the second quarter, beat CB Ross Cockrell down the right sideline to catch a 37-yard pass to the Carolina 10, setting up RB Aaron Jones' 1-yard TD run four plays later...On the opening drive of the second half, made an inside move on CB Donte Jackson before taking it up the sideline to find an opening for a 38-yard catch to the Green Bay 47 on second-and-26.
- ▶ At San Francisco (Nov. 24): Started and played 60 of 80 snaps, tying for the team lead with seven receptions for 43 yards (6.1 avg.) and a TD...Late in the third quarter, came in motion and caught a 2-yard TD pass from Rodgers on a jet flip...Beat CB K'Waun Williams on the following play, hauling in a pass from Rodgers in the back corner of the end zone for the two-point conversion,the fourth of his career as he surpassed Rodgers and WR Greg Jennings (three) for the most in team history (since 1994).
- ► At N.Y. Giants (Dec. 1): Started and played 52 of 67 snaps, posting a team-high six receptions for 64 yards (10.7 avg.) and two TDs...On Green Bay's opening drive, found an opening over the middle to make an 8-yard TD catch...Early in the fourth quarter, made an inside move to free himself from CB Sam Beal to make a 17-yard TD grab after the Giants were caught with 12 men on the field.
- ►Vs. Washington (Dec. 8): Started and played 52 of 62 snaps, finishing with four catches for 41 yards (10.3 avg.)...Recovered a Dustin Hopkins onside kick with 1:17 remaining to seal the 20-15 win.

### 90 Montravius Adams, DL, 3rd Year, Auburn

- Played in all 16 games with one start in 2018, seeing action on defense and special teams. Posted 26 tackles (17 solo), 1½ sacks, six tackles for a loss, a forced fumble and three quarterback pressures.
- After a foot injury sidelined him for most of training camp and the first two regular-season games, saw action in seven games as a rookie in 2017, recording five tackles (one solo) and a QB hit.
- Earned first-team All-Southeastern Conference honors from *The Associated Press* as a senior at Auburn in 2016 after recording 44 tackles (26 solo), 8½ tackles for a loss, 4½ sacks, a forced fumble, two fumble recoveries (one for a TD) and an interception.
- **2019 SEASON:** Has appeared in 11 games with two starts and has posted 19 tackles (14 solo), a fumble recovery, three passes defensed and a QB pressure...Was inactive (shoulder) for two contests.
- ►At Chicago (Sept. 5): Started and appeared on 22 snaps, posting four tackles (two solo).
- ►Vs. Minnesota (Sept. 15): Started and played 19 snaps, recording a solo tackle.
- ►Vs. Denver (Sept. 22): Inactive (shoulder).
- ►Vs. Philadelphia (Sept. 26): Inactive (shoulder).
- ►At Dallas (Oct. 6): Returned to action, appearing on 23 plays on defense and nine on special teams...Recorded two tackles (both solo) and a QB pressure.
- ▶Vs. Detroit (Oct. 14): Appeared on 13 plays on defense and posted a pass defensed...Broke up QB Matthew Stafford's short pass over the middle intended for RB J.D. McKissic early in the second quarter...Also played six snaps on special teams.
- ▶Vs. Oakland (Oct. 20): Played 27 snaps on defense and recorded four tackles (three solo).
- ► At Kansas City (Oct. 27): Appeared on 14 plays on defense and five on special teams...Late in the first half, got a hand up to break up QB Matt Moore's pass intended for TE Travis Kelce.
- ► At L.A. Chargers (Nov. 3): Played 24 snaps on defense and eight on special teams...Registered a season-high five tackles (career-high five

solo).

- ▶Vs. Carolina (Nov. 10): Appeared on 15 plays on defense and two on special teams...Posted an assisted tackle, a fumble recovery and a pass defensed...Early in the second quarter, posted his first career fumble recovery when he recovered QB Kyle Allen's fumble at the Green Bay 48... Got a piece of an Allen pass intended for WR DJ Moore in the third quarter that was broken up by CB Kevin King.
- ► At San Francisco (Nov. 24): Played six snaps on defense and seven on special teams...Registered an assisted tackle on defense.
- ►At N.Y. Giants (Dec. 1): Appeared on six plays on defense and eight on special teams...Registered a solo tackle on defense.
- ►Vs. Washington (Dec. 8): Played six snaps on defense and five on special teams.

### 23 Jaire Alexander, CB, 2nd Year, Louisville

- Was named to the PFWA's All-Rookie team after leading the team with 15 passes defensed. Became just the second Packers CB to be honored since 1974 (CB Casey Hayward, 2012).
- Appeared in 13 games with 11 starts as a rookie and ranked No. 2 on the team with 76 tackles (61 solo) while adding a half-sack, three tackles for a loss, an interception and a QB pressure.
- In Week 8 at the Los Angeles Rams, finished with five passes defensed, the most by a Green Bay defender during the 2018 season.
- Earned second-team All-Atlantic Coast Conference recognition as a sophomore in 2016 after posting a team-high five interceptions (tied for No. 11 in the country) along with a career-best 39 tackles (31 solo) and 14 passes defensed.
- **2019 SEASON:** Has started all 13 games and has registered 49 tackles (30 solo), an interception, a forced fumble, a fumble recovery and a teamhigh 19 passes defensed.
- ►At Chicago (Sept. 5): Started and played all 73 snaps, finishing with six tackles (two solo) and two passes defensed...Late in the first quarter, got his right hand in to break up a pass from QB Mitchell Trubisky intended for WR Taylor Gabriel...Late in the fourth quarter with the Packers holding a 10-3 lead and the Bears driving, broke up a pass from Trubisky intended for TE Adam Shaheen near the sideline at the Green Bay 10.
- ▶Vs. Minnesota (Sept. 15): Started and played all 65 snaps, recording five tackles (three solo) and a team-high four passes defensed...Early in the second quarter, came up to break up a pass in the flat intended for FB C.J. Ham...Late in the first half, broke up a QB Kirk Cousins pass over the middle in the end zone intended for WR Stefon Diggs on second-and-goal from the 13.
- ▶Vs. Denver (Sept. 22): Started and played all 73 snaps, posting six tackles (all solo), a forced fumble, a fumble recovery and two passes defensed...On a first-and-goal from the 7 late in the first half, made a leaping deflection of QB Joe Flacco's pass intended for WR Emmanuel Sanders toward the back of the end zone...Registered his first forced fumble and fumble recovery as a pro on the same play early in the third quarter when he came up to rip the ball away from TE Noah Fant at the end of his 4-yard reception, giving the Packers the ball at the Denver 37...Late in the fourth quarter, drilled Sanders from behind to break up another pass.
- ►Vs. Philadelphia (Sept. 26): Started and played all 62 snaps, registering two tackles (one solo).
- ▶At Dallas (Oct. 6): Started and appeared on 70 of 72 snaps, finishing with three tackles (two solo), his first interception of the season and a team-high three passes defensed...On the Cowboys' opening drive, intercepted a QB Dak Prescott pass that went off the hands of Amari Cooper, hauling in the ball at the Green Bay 16 and returning it 37 yards to the Dallas 47, a turnover that would lead to seven points for the Packers...On the Cowboys' opening drive of the second half, broke up Prescott's pass intended for Cooper on a slant to force a three-and-out...Broke up another pass in the third guarter, this time a slant to WR Michael Gallup.
- ▶Vs. Detroit (Oct. 14): Started and played 58 of 59 snaps, finishing with two tackles (both solo) and two passes defensed...With the Packers trailing, 22-20, broke up QB Matthew Stafford's third-down pass over the

- middle intended for WR Marvin Jones to force a Detroit punt, giving Green Bay possession for what would turn out to be the game-winning drive.
- ▶Vs. Oakland (Oct. 20): Started and played all 62 snaps, one of four Green Bay defensive players to do so, and registered three tackles (one solo)...On a fourth-and-goal from the Green Bay 1 early in the fourth quarter, came in to hit RB Josh Jacobs as he was upended for no gain as the Packers forced a turnover on downs.
- ▶ At Kansas City (Oct. 27): Started and played all 59 snaps, posting five tackles (four solo), including one for a loss, and a pass defensed... On Kansas City's opening drive of the game, tackled WR Sammy Watkins just short of the marker after he made a catch on third-and-2 to force a three-and-out for the Chiefs...Early in the second half, came up to drill RB Darwin Thompson for a 1-yard loss on a swing pass near the sideline... Midway through the fourth quarter, got his left hand in to break up a pass intended for TE Travis Kelce.
- ► At L.A. Chargers (Nov. 3): Started and appeared on 68 of 71 snaps, finishing with two tackles (one solo) and a pass defensed.
- ▶Vs. Carolina (Nov. 10): Started and played all 73 snaps, posting seven tackles (five solo) and a pass defensed...With just over two minutes remaining in the game, nearly picked off a QB Kyle Allen pass near the sideline, breaking up the throw intended for WR Curtis Samuel.
- ▶At San Francisco (Nov. 24): Started and played all 48 snaps, recording three tackles (all assisted) and a pass defensed...Broke up a QB Jimmy Garoppolo pass intended for RB Raheem Mostert in the first quarter.
- ▶At N.Y. Giants (Dec. 1): Started and played all 67 snaps, posting two tackles (both solo) and a pass defensed...On the Giants' second drive, got his right hand in to break up a QB Daniel Jones pass intended for WR Darius Slayton on third down.
- ▶Vs. Washington (Dec. 8): Started and played 63 of 65 snaps, finishing with three tackles (one solo) and a pass defensed.

### 81 Geronimo Allison, WR, 4th Year, Illinois

- Was the only player on the Packers to have a catch of 60-plus yards in both of the last two seasons (72-yarder in 2017, 64-yard touchdown in 2018).
- Despite being limited to just five games due to injury in 2018, registered a career-best 303 yards receiving and matched his career high with two receiving TDs on 20 receptions (15.2 avg.)
- Led the team with a career-high 122 receiving yards on a career-best six catches (20.3 avg.) in Week 3 vs. Cincinnati in 2017, highlighted by his career-long 72-yard grab in overtime that set up K Mason Crosby's gamewinning 27-yard field goal.
- **2019 SEASON:** Has appeared in all 13 games with six starts and has posted 29 receptions for 251 yards (8.7 avg.) and two TDs along with one carry for 7 yards...Has registered one tackle on special teams.
- ► At Chicago (Sept. 5): Appeared on 32 plays on offense.
- ▶Vs. Minnesota (Sept. 15): Played 34 snaps and hauled in four passes for 25 yards (6.3 avg.) and a TD...On Green Bay's second possession, made a leaping catch over CB Nate Meadors in the end zone on a pass from QB Aaron Rodgers for a 12-yard TD.
- ►Vs. Denver (Sept. 22): Appeared on 26 plays and had one reception for a loss of 1 yard.
- ▶Vs. Philadelphia (Sept. 26): Played 64 of 81 snaps and posted a season-high 52 receiving yards and a TD on three receptions (17.3 avg.)... With under a minute remaining in the first half, made a leaping grab over the middle, absorbing a hit from S Johnathan Cyprien after making the catch for 31 yards to the Philadelphia 19...Two plays later, found an opening in the end zone to make a 19-yard TD catch from Rodgers with 14 seconds remaining in the half...Added a 7-yard carry and a tackle on special teams.
- ► At Dallas (Oct. 6): Started in place of injured WR Davante Adams and played 64 of 74 snaps...Caught two passes for 28 yards (14.0 avg.), including a 22-yarder down to the Dallas 10 early in the third quarter that helped set up RB Aaron Jones' 5-vard TD run two plays later.

- ▶Vs. Detroit (Oct. 14): Started and appeared on 32 snaps before sustaining a head/chest injury on the first play from scrimmage in the third quarter on a helmet-to-helmet hit by DB Tracy Walker...Posted three catches for 40 yards (13.3 avg.), highlighted by a 21-yarder early in the second quarter when he created separation from CB Justin Coleman to make the grab near the sideline out to the Detroit 49.
- ▶Vs. Oakland (Oct. 20): Started and played 34 snaps, tying for the team lead with four receptions for 33 yards (8.3 avg.)...Midway through the second quarter, found an opening over the middle to make a 15-yard catch that converted a third-and-8.
- ►At Kansas City (Oct. 27): Started and played 44 snaps, hauling in a 7-vard reception in the third quarter.
- ►At L.A. Chargers (Nov. 3): Played 35 snaps on offense and caught two passes for 21 yards (10.5 avg.).
- ►Vs. Carolina (Nov. 10): Started and played 42 snaps, posting three receptions for 6 yards (2.0 avg.).
- ►At San Francisco (Nov. 24): Started and appeared on 54 plays, recording three catches for 9 yards (3.0 avg.).
- ►At N.Y. Giants (Dec. 1): Played 42 snaps and had two catches for 20 yards (10.0 avg.), including a 15-yard reception to the New York 20 on fourth-and-10 late in the third quarter on a drive that would be capped off by WR Davante Adams' TD catch.
- ►Vs. Washington (Dec. 8): Appeared on 36 plays and posted an 11-yard reception in the fourth quarter.

### 31 Adrian Amos, S, 5th Year, Penn State

- Played in 60 games with 56 starts for the Chicago Bears over four seasons (2015-18), recording 305 tackles (244 solo), 17 passes defensed, three interceptions, three forced fumbles, three fumble recoveries, 13 tackles for a loss, two sacks and seven tackles on special teams.
- Was one of four NFL safeties (Malcolm Jenkins, Eddie Jackson, Mike Adams) to register at least three INTs, three forced fumbles and three fumble recoveries from 2016-18, according to pro-football-reference.com.
- Started all 16 games on a defense that finished No. 1 in the NFL in 2018 in points allowed per game (17.7), yards per play (4.78), takeaways (36) and interceptions (27), and set career highs in passes defensed (eight) and interceptions (two).
- Named to PFWA's All-Rookie team in 2015 after he became the first Bears rookie to lead the team in tackles (based on coaches review) since LB Brian Urlacher in 2000.
- **2019 SEASON:** Has started all 13 games and ranks No. 2 on the team with 78 tackles (56 solo), five tackles for a loss, a sack, two interceptions, eight passes defensed, a QB hit and a QB pressure...Is the only defensive player to appear on every snap for the Packers this season...Has posted three tackles on special teams.
- ▶At Chicago (Sept. 5): Started and played all 73 snaps, recording five tackles (three solo), a tackle for a loss and an interception...On a third-and-1 play early in the second quarter, teamed with DL Kenny Clark to stuff WR Cordarrelle Patterson in the backfield for a 2-yard loss to force a three-and-out...With just over two minutes remaining in the game and the Packers holding a 10-3 lead, came over the top to intercept a QB Mitchell Trubisky pass intended for WR Allen Robinson in the end zone on a third-and-10 play from the 16...Became the first player to register an INT in his first game with the Packers since CB Bryant Westbrook did so at New England on Oct. 13, 2002...Also led the team with two tackles on special teams.
- ▶Vs. Minnesota (Sept. 15): Started and played all 65 snaps... Registered four solo tackles, including two tackles for a loss...Late in the third quarter, came up to bring down TE Irv Smith Jr. for a 1-yard loss on a pass in the flat...Added a tackle on special teams.
- ►Vs. Denver (Sept. 22): Started and played all 73 snaps, recording a season-high 10 tackles (seven solo) and a QB pressure.
- ►Vs. Philadelphia (Sept. 26): Started and appeared on all 62 snaps, finishing with seven tackles (five solo), including a tackle for a loss.
- ►At Dallas (Oct. 6): Started and was one of two defensive players (LB

- Blake Martinez) to play all 72 snaps, posting four tackles (all solo) and a QB hit...On third-and-5 at the Green Bay 36 with 50 seconds remaining in the first half, came on a blitz and drilled QB Dak Prescott just as he released the ball, forcing an incompletion as the Cowboys were forced to settle for a 54-yard FG that they missed.
- ►Vs. Detroit (Oct. 14): Started and played all 59 snaps, joining Martinez as the only Green Bay defenders to appear on every play...Posted four tackles (two solo).
- ▶Vs. Oakland (Oct. 20): Started and played all 62 snaps, one of four Green Bay defensive players to do so, and recorded six tackles (five solo) and a season-high two passes defensed...Broke up a pass from QB Derek Carr intended for TE Derek Carrier inside the Green Bay 10-yard line midway through the third quarter...Midway through the fourth quarter, made a leaping deflection of Carr's pass intended for TE Darren Waller into the end zone that was picked off by CB Kevin King.
- ▶ At Kansas City (Oct. 27): Started and played all 59 snaps, leading the secondary with seven tackles (four solo) while adding a pass defensed...Late in the first quarter, sprinted down the field to make a perfectly timed breakup of a deep pass from QB Matt Moore to WR Tyreek Hill.
- ►At L.A. Chargers (Nov. 3): Started and played all 71 snaps, joining S Darnell Savage as the only Green Bay defenders to do so…Led the secondary with seven tackles (all solo).
- ▶Vs. Carolina (Nov. 10): Started and appeared on all 73 snaps, posting seven tackles (three solo) and a pass defensed...Midway through the third quarter, nearly picked off a QB Kyle Allen pass in the end zone, but his deflection went into the arms of CB Tramon Williams for the interception.
- ► At San Francisco (Nov. 24): Started and played all 48 snaps, finishing with four tackles (three solo).
- ▶ At N.Y. Giants (Dec. 1): Started and played all 67 snaps, pacing the secondary with six tackles (five solo) along with a pass defensed...On third-and-goal from the 9 late in the second quarter, came over to make a leaping breakup of QB Daniel Jones' pass intended for WR Sterling Shepard in the end zone to force the Giants to settle for a field goal.
- ▶Vs. Washington (Dec. 8): Started and played all 65 snaps, posting seven tackles (four solo), a sack, an interception and two passes defensed...On the first play of Washington's second drive, came free up the middle on a blitz to bring down QB Dwayne Haskins Jr. for a 4-yard sack... In the closing seconds of the first half, got in front of WR Kelvin Harmon near the sideline to intercept Haskins' pass at the Green Bay 24, returning it 3 yards...Became the first Green Bay DB to post a sack and an interception in a game since DB Micah Hyde at Minnesota on Nov. 23, 2014.

### 69 David Bakhtiari, T, 7th Year, Colorado

- Earned first-team All-Pro honors from *The Associated Press* in 2018, the first Packers offensive tackle to earn first-team recognition since Forrest Gregg in 1967.
- Was a second-team *AP* All-Pro selection in 2016 and 2017, making him one of only two Green Bay tackles (Gregg, 1962-67) to earn *AP* All-Pro honors in three consecutive seasons. Joined Chiefs RT Mitchell Schwartz as the only tackles in the league to earn *AP* All-Pro honors in each of the last three seasons (2016-18).
- Was selected to his first career Pro Bowl in 2016, having initially been named a first alternate before being selected as an injury replacement for Eagles T Jason Peters. Was also named a Pro Bowl alternate in 2014 and 2017-18.
- Has started all 103 regular-season games he has appeared in at LT since entering the league in 2013. Opened all 16 regular-season games in four of his first six seasons in the NFL.
- **2019 SEASON:** Has started all 13 games at LT...Part of an offense that ranks tied for No. 2 in the league in red-zone TD percentage (68.2), No. 1 in zero-turnover games (eight) and No. 2 in giveaways (eight)...Has helped the offense register 14 rushing TDs this season (tied for No. 7 in the NFL).
- ► At Chicago (Sept. 5): Started at LT and played all 64 snaps, helping to protect QB Aaron Rodgers as he connected on 18 of 30 passes for 203 yards and a TD with no INTs for a 91.4 rating.

- ▶Vs. Minnesota (Sept. 15): Started at LT and played all 74 snaps despite being limited during the week due to a back injury...Helped the offense rack up 144 yards on the ground on 33 attempts (4.4 avg.), highlighted by RB Aaron Jones' season-high 116 yards and a TD on 23 carries (5.0 avg.).
- ▶Vs. Denver (Sept. 22): Started at LT and appeared on all 57 snaps, helping the Packers post their first game with zero sacks allowed since Nov. 28, 2016, at Philadelphia...Helped provide time for Rodgers to complete 17 of 29 passes for 235 yards and a TD for a 96.2 rating.
- ▶Vs. Philadelphia (Sept. 26): Started at LT and played all 81 snaps, helping to protect Rodgers as he threw for 422 yards and two TDs on 34-of-53 passing...Part of an offense that registered season highs for total net yards (491) and first downs (31)...Part of a line that allowed one sack/zero sacks in back-to-back games for the first time since a three-game streak in 2016 (Weeks 12-14)...Helped the offense control the clock for 36:43, the Packers' top mark in 60-minute game since Week 1 of 2017 vs. Seattle (39:13).
- ▶At Dallas (Oct. 6): Started at LT and played all 74 snaps, helping to clear the way for Jones' career-high 182 yards from scrimmage (107 rushing, career-best 75 receiving) along with four rushing TDs as Jones matched the single-game franchise record for rushing TDs...Helped the offense control the clock for 36:43, the Packers' top mark in a 60-minute game since Week 1 of 2017 vs. Seattle (39:13).
- ▶Vs. Detroit (Oct. 14): Started at LT and played all 74 snaps, helping to clear the way for the offense to rack up 170 rushing yards on 29 carries (5.9 avg.), highlighted by RB Jamaal Williams' 104 yards on 14 attempts (7.4 avg.), the fewest carries needed by a Packer in a 100-yard rushing game since RB James Starks (10-112) vs. San Diego on Oct. 18, 2015.
- ▶Vs. Oakland (Oct. 20): Started at LT and played all 60 snaps, helping the offense register a season-high 42 points and 481 total yards, highlighted by Rodgers' season-high 429 passing yards and five TDs with no INTs on 25-of-31 passing as he set a single-game franchise record with a perfect 158.3 passer rating...Helped the offense average 8.75 yards per play, the best average by the Packers since Nov. 16, 1997, at Indianapolis (10.02)...Part of a line that allowed just one sack, giving the Packers a streak of six consecutive games with two or fewer sacks allowed, the longest single-season streak by Green Bay since a 10-game streak in 2007.
- ▶ At Kansas City (Oct. 27): Started at LT and played 66 of 69 snaps, departing the game briefly in the third quarter due to injury before returning...Helped protect Rodgers as he threw for 305 yards and three TDs with no INTs on 23-of-33 passing for a 129.0 rating...Also blocked for Jones, who racked up a career-best 226 yards from scrimmage (67 rushing, 159 receiving), the fourth-best mark in team history and the top total since RB Ahman Green registered 227 scrimmage yards vs. Denver on Dec. 28, 2003...Had a key block of LB Damien Wilson on Jones' 67-yard TD catch on a screen pass midway through the fourth quarter.
- ▶ At L.A. Chargers (Nov. 3): Started at LT and played all 54 snaps. ▶ Vs. Carolina (Nov. 10): Started at LT and played all 68 snaps, helping the offense rush for 163 yards and three TDs on 27 carries (6.0 avg.)... Cleared holes for Jones (13-93) and Williams (13-63), the first Green Bay duo to both rush for 60-plus yards on 15 or fewer carries since RB Paul Ott Carruth and FB Gerry Ellis did so vs. Minnesota on Dec. 7, 1986... Blocked for Jones as he scored three rushing TDs, his second game this season with three-plus rushing TDs as he became the first Packer to do so since FB Jim Taylor in 1962...Part of a line that allowed only two sacks to a Carolina defense that entered the game ranked No. 1 in the league in sacks.
- ► At San Francisco (Nov. 24): Started at LT and played all 80 snaps. ► At N.Y. Giants (Dec. 1): Started at LT and played all 67 snaps as the line did not allow a sack and protected Rodgers as he threw for 243 yards and four TDs on 21-of-33 passing.
- ▶Vs. Washington (Dec. 8): Started at LT and played all 62 snaps, helping to clear the way for the Packers' season-high 174 yards rushing on 28 carries (8.4), highlighted by Jones' season-best 134 yards and a TD on just 16 attempts (8.4 avg.).

### 8 Tim Boyle, QB, 2nd Year, Eastern Kentucky

- Spent his entire rookie season on the Packers' active roster in 2018. Was listed as a gameday inactive for every game with the exception of Week 2 vs. Minnesota (Sept. 16) when he was active but did not play.
- Started 19 of 36 games played over four seasons at Eastern Kentucky (2017) and Connecticut (2013-15).
- Led the Ohio Valley Conference with 2,134 passing yards as a redshirt senior in 2017, good for No. 5 in a single season in school history.
- **2019 SEASON:** Has served as the backup QB for all 13 games and has appeared in three contests...Dressed, but did not play in the first six games of the season, and in Weeks 8-10 and Week 13.
- ►Vs. Oakland (Oct. 20): Made his regular-season NFL debut, taking over at QB for the final two series with the Packers holding a 42-17 lead.
- ► At San Francisco (Nov. 24): Threw the first passes of his career in the regular season, connecting on 3 of 4 attempts for 15 yards as he took over at QB for the final series of the game...Posted his first career completion with a 5-yard pass to TE Robert Tonyan on his first snap.
- ▶ At N.Y. Giants (Dec. 1): Took over at QB for the final drive with the Packers leading, 31-13...Handed the ball off once to RB Jamaal Williams and took a knee for the final two plays to run out the clock in the win.

### 43 Hunter Bradley, LS, 2nd Year, Mississippi State

- As a rookie, handled snapping duties in all 16 games and had one tackle on special teams.
- Played in 41 career games at Mississippi State, serving as the primary long snapper since Week 2 of the 2015 season.
- Entered college as a tight end, but suffered two knee injuries in his first two years and moved to long snapper.
- **2019 SEASON:** Has handled snapping duties in all 13 games and has registered a tackle on special teams.
- ▶At Chicago (Sept. 5): Handled snapping duties on all punts and placements, helping P JK Scott register a career-high five punts inside the 20.
- ►Vs. Minnesota (Sept. 15): Snapped for K Mason Crosby's three extra points and Scott's eight punts (47.6-yard gross average, 42.0-yard net average)...Recorded a tackle on special teams.
- ▶Vs. Denver (Sept. 22): Helped Scott register single-game career highs (min. four attempts) for gross punting average (53.0) and net punting average (47.3) with three of his four punts landing inside the 20.
- ► Vs. Philadelphia (Sept. 26): Snapped for Scott's two punts and Crosby's two field goals/three extra points.
- ► At Dallas (Oct. 6): Snapped for Scott's six punts (49.5-yard gross average, 46.5-yard net average) and Crosby's two field goals/four extra points.
- ▶Vs. Detroit (Oct. 14): Snapped for Crosby's three field goals, including his 23-yard game winner as time expired, and Scott's three punts (51.7-yard gross and net average).
- ►Vs. Oakland (Oct. 20): Snapped for Crosby's six extra points and Scott's three punts (55.3-yard gross average, 39.7-yard net average).
- ►At Kansas City (Oct. 27): Snapped for Crosby's 35-yard FG and four extra points as well as Scott's three punts (35.3-yard gross average, 29.3-yard net average).
- ▶ At L.A. Chargers (Nov. 3): Snapped for Crosby's 54-yard field goal and Scott's five punts (37.6-yard gross average, 37.4-yard net average).
- ► Vs. Carolina (Nov. 10): Snapped for Crosby's 47-yard field goal and Scott's four punts (35.3-yard gross and net average).
- ► At San Francisco (Nov. 24): Snapped for Scott's six punts (37.2-yard gross average, 34.8-yard net average).
- ► At N.Y. Giants (Dec. 1): Snapped for Crosby's 47-yard field goal and four extra points and for Scott's three punts (46.7-yard gross average, 42.7-yard net average).
- ▶Vs. Washington (Dec. 8): Snapped for Crosy's two field goals (32, 33) and two extra points and Scott's four punts (40.3-yard gross average, 33.8-yard net average).

### 28 Tony Brown, CB, 2nd Year, Alabama

- Spent the first three weeks of the season on Green Bay's practice squad before being elevated to the active roster and appearing in 11 games with three starts.
- Posted 30 tackles (26 solo), two tackles for a loss, a team-high two forced fumbles and five passes defensed as a rookie, adding six tackles on special teams (tied for No. 3 on the team).
- Entered the NFL as an undrafted free agent with the Los Angeles Chargers in May 2018.
- **2019 SEASON:** Has appeared in nine games and has registered nine tackles (five solo)...Has blocked an extra point and has posted two tackles on special teams...Has been inactive for four contests.
- ►At Chicago (Sept. 5): Appeared on 27 snaps on defense, posting four tackles (two solo).
- ►Vs. Minnesota (Sept. 15): Played 20 snaps on special teams and registered a tackle...Blocked a K Dan Bailey extra point in the third quarter, Green Bay's first blocked extra point since DL Kenny Clark posted one vs. New Orleans on Oct. 22, 2017.
- ►Vs. Denver (Sept. 22): Played 16 snaps on special teams and one on defense.
- ►Vs. Philadelphia (Sept. 26): Appeared on four snaps on special teams before departing the game due to a hamstring injury.
- ►At Dallas (Oct. 6): Inactive (hamstring).
- ►Vs. Detroit (Oct. 14): Inactive (hamstring).
- ►Vs. Oakland (Oct. 20): Played 15 snaps on special teams and one on defense.
- ► At Kansas City (Oct. 27): Played 15 snaps on special teams.
- ►At L.A. Chargers (Nov. 3): Appeared on 19 plays on defense and 18 on special teams...Registered five tackles (three solo).
- ►Vs. Carolina (Nov. 10): Played 14 snaps on special teams and posted a tackle.
- ►At San Francisco (Nov. 24): Appeared on 24 plays on special teams.
- ► At N.Y. Giants (Dec. 1): Inactive (heel).
- ▶Vs. Washington (Dec. 8): Inactive (heel).

### 75 Bryan Bulaga, T, 10th Year, Iowa

- Has played in 112 career regular-season games with 108 starts at right tackle, the most games played and started among offensive linemen on Green Bay's current roster.
- Started all 14 games he appeared in last season, helping the Packers rank No. 2 in the NFL in yards per carry (5.01) as RB Aaron Jones became the first Packer to lead the league in yards per carry (5.47) since the NFL went to a 16-game schedule in 1978.
- Started a career-high 16 games in 2016 and helped the offense rank in the top 10 in the NFL in several categories, including points per game (No. 4, 27.0), yards per game (No. 8, 368.8) and first downs (No. 7, 349).
- Opened the final 12 games of 2010 and the entire postseason at RT after taking over for injured veteran Mark Tauscher (shoulder), the most regular-season starts by a Packers rookie tackle since Tauscher's 14 in 2000, and was named to the *Pro Football Weekly*/PFWA All-Rookie team.
- **2019 SEASON:** Has started all 13 games at RT...Part of an offense that ranks tied for No. 2 in the league in red-zone TD percentage (68.2), No. 1 in zero-turnover games (eight) and No. 2 in giveaways (eight)...Has helped the offense register 14 rushing TDs this season (tied for No. 7 in the NFL).
- ► At Chicago (Sept. 5): Started at RT and played all 64 snaps, helping to protect QB Aaron Rodgers as he connected on 18 of 30 passes for 203 yards and a TD with no INTs for a 91.4 rating.
- ▶Vs. Minnesota (Sept. 15): Started at RT and played all 74 snaps, helping the offense rack up 144 yards on the ground on 33 attempts (4.4 avg.), highlighted by RB Aaron Jones' season-high 116 yards and a TD on 23 carries (5.0 avg.).
- ▶Vs. Denver (Sept. 22): Started at RT and appeared on all 57 snaps, helping the Packers post their first game with zero sacks allowed since Nov. 28, 2016, at Philadelphia...Helped provide time for Rodgers to complete 17 of 29 passes for 235 yards and a TD for a 96.2 rating.

- ►Vs. Philadelphia (Sept. 26): Started at RT and played the first 30 offensive snaps before departing the game due to a shoulder injury.
- ▶At Dallas (Oct. 6): Started at RT and played all 74 snaps, the 100th regular-season start of his career...Helped to clear the way for Jones' career-high 182 yards from scrimmage (107 rushing, career-best 75 receiving) along with four rushing TDs as Jones matched the single-game franchise record for rushing TDs...Helped the offense control the clock for 36:43, the Packers' top mark in a 60-minute game since Week 1 of 2017 vs. Seattle (39:13).
- ▶Vs. Detroit (Oct. 14): Started at RT and played all 74 snaps, helping to clear the way for the offense to rack up 170 rushing yards on 29 carries (5.9 avg.), highlighted by RB Jamaal Williams' 104 yards on 14 attempts (7.4 avg.), the fewest carries needed by a Packer in a 100-yard rushing game since RB James Starks (10-112) vs. San Diego on Oct. 18, 2015.
- ▶Vs. Oakland (Oct. 20): Started at RT and played 54 of 60 snaps, coming out of the game for the final two series with the Packers holding a 42-17 lead...Helped the offense register a season-high 42 points and 481 total yards, highlighted by Rodgers' season-high 429 passing yards and five TDs with no INTs on 25-of-31 passing as he set a single-game franchise record with a perfect 158.3 passer rating...Part of a line that allowed just one sack, giving the Packers a streak of six consecutive games with two or fewer sacks allowed, the longest single-season streak by Green Bay since a 10-game streak in 2007.
- ▶ At Kansas City (Oct. 27): Started at RT and played 56 of 69 snaps, missing the final 13 snaps on offense due to a finger injury...Helped protect Rodgers as he threw for 305 yards and three TDs with no INTs on 23-of-33 passing for a 129.0 rating...Also blocked for Jones, who racked up a career-best 226 yards from scrimmage (67 rushing, 159 receiving), the fourth-best mark in team history and the top total since RB Ahman Green registered 227 scrimmage yards vs. Denver on Dec. 28, 2003.
- ▶ At L.A. Chargers (Nov. 3): Started at RT and played all 54 snaps. ▶ Vs. Carolina (Nov. 10): Started at RT and played all 68 snaps, helping the offense rush for 163 yards and three TDs on 27 carries (6.0 avg.)... Cleared holes for Jones (13-93) and Williams (13-63), the first Green Bay duo to both rush for 60-plus yards on 15 or fewer carries since RB Paul Ott Carruth and FB Gerry Ellis did so vs. Minnesota on Dec. 7, 1986... Blocked for Jones as he scored three rushing TDs, his second game this season with three-plus rushing TDs as he became the first Packer to do so since FB Jim Taylor in 1962...Part of a line that allowed only two sacks to a Carolina defense that entered the game ranked No. 1 in the league in sacks. ▶ At San Francisco (Nov. 24): Started, but left the game after just nine snaps (first play of the third series) due to a knee injury, and did not
- ▶At N.Y. Giants (Dec. 1): Returned to action despite sustaining a knee injury in the previous game, one that limited him in practice during the week...Started at RT and played all 67 snaps as the line did not allow a sack and protected Rodgers as he threw for 243 yards and four TDs on 21-of-33 passing.
- ▶Vs. Washington (Dec. 8): Started at RT and played 60 of 62 snaps, helping to clear the way for the Packers' season-high 174 yards rushing on 28 carries (8.4), highlighted by Jones' season-best 134 yards and a TD on just 16 attempts (8.4 avg.)...Did not play the final two snaps of the game as the Packers ran out the clock on kneeldowns.

### 42 Oren Burks, LB, 2nd Year, Vanderbilt

- Played in the final 14 contests with four starts and posted 16 tackles (13 solo) on defense as a rookie. Ranked No. 2 on the team with 10 tackles on special teams.
- Played in 45 games with 40 starts in four seasons with the Commodores and registered 237 tackles (136 solo), 15½ tackles for a loss, 4½ sacks, five interceptions, 27 passes defensed, two forced fumbles and three fumble recoveries. Played various positions throughout his collegiate career: inside linebacker in 2017, linebacker/safety hybrid in 2016, free safety in 2015 and safety in 2014.
- Was named to the Butkus Award watch list in 2017 and went on to post career highs in tackles (82), solo tackles (45) and tackles for a loss (seven)

in his first season at inside linebacker.

2019 SEASON: Has played in nine contests and has posted eight tackles (four solo) on defense along with seven tackles on special teams (tied for No. 2 on the team)...Was inactive (chest) for the first four games of the season

- ►At Dallas (Oct. 6): Made his season debut, appearing on 11 plays on defense and 20 on special teams...Registered two tackles on defense (one solo) and two tackles on special teams.
- ►Vs. Detroit (Oct. 14): Appeared on five plays on defense and 23 on special teams, finishing with two tackles (one solo) on defense.
- ▶Vs. Oakland (Oct. 20): Played 14 snaps on defense and 19 on special teams, recording three tackles (one solo on defense)...Added a tackle on special teams, drilling WR Trevor Davis on the opening kickoff at the Oakland 18.
- ►At Kansas City (Oct. 27): Appeared on 20 plays on special teams and posted two tackles.
- ►At L.A. Chargers (Nov. 3): Played eight snaps on defense and 25 on special teams (tied for the most on the team).
- ►Vs. Carolina (Nov. 10): Appeared on four plays on defense and 16 on special teams.
- ► At San Francisco (Nov. 24): Played 26 snaps on special teams, tied for the team lead, and one on defense.
- ►At N.Y. Giants (Dec. 1): Appeared on eight plays on defense and 17 on special teams...Was tied for the team lead with two tackles on special teams and registered a solo tackle on defense.
- ▶Vs. Washington (Dec. 8): Played 19 snaps on special teams.

### 35 Ibraheim Campbell, S, 5th Year, Northwestern

- Played in three games with one start for the Packers in 2018 and registered 20 tackles (16 solo), a tackle for a loss, a forced fumble and a pass defensed.
- Prior to joining the Packers last season, played in 43 games with 11 starts in four sesasons with the Cleveland Browns (2015-17), Houston Texans (2017), Dallas Cowboys (2018) and N.Y. Jets (2018).
- Was originally selected in the fourth round (No. 115 overall) by the Cleveland Browns in 2015.
- **2019 SEASON:** Has played in four games with one start and has posted 12 tackles (seven solo) and a forced fumble...Has registered a tackle on special teams...Was activated from reserve/physically unable to perform on Nov. 5...Re-signed with the Packers on Aug. 8 and was placed on reserve/PUP on Sept. 3.
- ▶Vs. Carolina (Nov. 10): Appeared on 42 snaps on defense in his season debut, recording six tackles (five solo) and a forced fumble...Midway through the third quarter, forced a fumble on a RB Christian McCaffrey run, one that Carolina recovered...Also played 15 snaps on special teams.
- ►At San Francisco (Nov. 24): Played 21 snaps on defense and 21 on special teams...Registered two tackles (one solo) on defense.
- ►At N.Y. Giants (Dec. 1): Started as the third safety, appearing on 33 snaps and recording three tackles (all assisted)...Also appeared on 14 plays on special teams.
- ►Vs. Washington (Dec. 8): Appeared on 15 plays on defense and 17 on special teams...Posted a solo tackle on defense and a tackle on special teams.

### 97 Kenny Clark, DL, 4th Year, UCLA

- Named a Pro Bowl alternate in 2018 after recording a career-high six sacks (No. 2 on the team) and finishing No. 3 on the team with 73 tackles (36 solo) despite missing three games.
- In 2017, started all 15 games he appeared in, leading the Green Bay defensive line in tackles (78) and ranking No. 2 in both sacks ( $4\frac{1}{2}$ ) and solo tackles (39).
- Played in all 16 games with two starts as a rookie (2016) and became the youngest player to appear in a season opener for the Packers since Arnie Herber (20 years old) in 1930.
- 2019 SEASON: Has started all 13 games and ranks No. 3 on the team

- with 70 tackles (38 solo)...Has registered three sacks, a forced fumble, six tackles for a loss, 22 QB hits (No. 3 on the team) and 28 QB pressures (No. 3 on the team).
- ▶At Chicago (Sept. 5): Started at NT and played 56 snaps, leading the defensive line with eight tackles (three solo), a half-sack, a tackle for a loss and two QB pressures...On a third-and-1 play early in the second quarter, blew past C James Daniels to stuff WR Cordarrelle Patterson in the backfield for a 2-yard loss to force a three-and-out...Early in the third quarter, shed Daniels to get to Trubisky for a shared zero-yard sack with LB Preston Smith to force a three-and-out...Helped limit the Bears to just 46 rushing yards on 15 carries (3.1 avg.) with a long rush of 8 yards.
- ▶Vs. Minnesota (Sept. 15): Started at NT and played 56 snaps, finishing with seven tackles (four solo), a sack, a forced fumble, five QB hits and two QB pressures...Late in the first quarter, shed a block by C Garrett Bradbury to get to QB Kirk Cousins for the sack, forcing a fumble on the play that was recovered by DL Dean Lowry at the Minnesota 33... The sack gave him at least one sack in each of his last four games against the Vikings as he brought his total to five sacks in the last four games vs. Minnesota.
- ►Vs. Denver (Sept. 22): Started at NT and played 56 snaps, posting six tackles (three solo), a QB pressure and a QB hit.
- ▶Vs. Philadelphia (Sept. 26): Started at NT and played 60 of 62 snaps, leading the defensive line with seven tackles (three solo), including a tackle for a loss, and a QB pressure.
- ► At Dallas (Oct. 6): Started at NT and played 64 of 72 snaps, recording three tackles (all assisted) and five QB hits.
- ▶Vs. Detroit (Oct. 14): Started at NT and played 54 of 59 snaps, posting two tackles (both solo) and two QB pressures as he helped limit the Lions to just 56 rushing yards on 20 attempts (2.8 avg.) with a long run of 10 yards.
- ►Vs. Oakland (Oct. 20): Started at NT and played 46 snaps, ranking No. 2 on the team with nine tackles (five solo) along with two QB pressures...Left the game briefly during the second quarter due to a shin injury, but did return.
- ► At Kansas City (Oct. 27): Started at NT and played 50 of 59 snaps, posting four tackles (three solo), a team-high four QB pressures and a QB hit.
- ► At L.A. Chargers (Nov. 3): Started at NT and played 55 of 71 snaps, recording four tackles (three solo), two QB hits and two QB pressures.
- ►Vs. Carolina (Nov. 10): Started at NT and played 63 of 73 snaps, registering five tackles (three solo), four QB hits and six QB pressures.
- ▶ At San Francisco (Nov. 24): Started at NT and played 42 snaps, posting three tackles (all solo), a tackle for a loss, a QB hit and a QB pressure...Drilled RB Tevin Coleman for a 2-yard loss on a third-quarter run.
- ►At N.Y. Giants (Dec. 1): Started at NT and played 52 of 67 snaps, finishing with six tackles (four solo), including a tackle for a loss, four QB pressures and two QB hits...On the opening drive of the game, got into the backfield to tackle RB Saquon Barkley for a 3-yard loss on third-and-1 to force a three-and-out.
- ▶Vs. Washington (Dec. 8): Started at NT and played 56 of 65 snaps, posting six tackles (two solo), 1½ sacks, a QB pressure and a QB hit... On Washington's opening drive, got past C Chase Roullier to bring down QB Dwayne Haskins Jr. for a shared 11-yard sack with LB Kyler Fackrell to force a three-and-out...Midway through the third quarter, shed blocks from Roullier and G Brandon Scherff to sack Haskins for a 9-yard loss on third down.

### 2 Mason Crosby, K, 13th Year, Colorado

- With 1,552 career points, ranks No. 1 on the all-time franchise scoring list, having surpassed K Ryan Longwell (1,054) in 2015.
- Is the all-time franchise leader in field goals (323), 50-yard field goals (35) and extra points (583).
- Has kicked the seven longest field goals in franchise history (58-yarder in 2011, two 57-yarders in 2013, 56-yarders in 2010, 2011 and 2015, 55-yarder in 2014).

- Has not missed a game in his career, playing in 205 straight contests in the regular season, the second-longest streak in franchise history (QB Brett Favre, 255).
- Registered a franchise-record 10 straight 100-point seasons (2007-16), one of only three players in NFL history to register 100-plus points in 10-plus consecutive seasons (Jason Elam, 16, 1993-2008; Adam Vinatieri, 13, 1996-2008).
- Set a franchise record with 23 consecutive field goals made (2010-11), topping K Chris Jacke's mark of 17 straight in 1993.
- Holds the NFL postseason record for most consecutive FGs made with 23 straight from 2010-16.
- **2019 SEASON:** Has played in all 13 games and has made 16 of 17 field-goal attempts and all 33 extra points...Ranks No. 3 in the league in FG percentage (94.1)...Has recorded touchbacks on 37 of 65 kickoffs (56.9 percent) and has posted two tackles on special teams.
- ▶At Chicago (Sept. 5): Connected on his lone FG attempt of the evening, a 39-yarder with just over five minutes remaining in the game to extend the Packers' lead to 10-3, the eventual final score...Registered touchbacks on all three of his kickoffs.
- ▶Vs. Minnesota (Sept. 15): Made all three of his extra points and posted touchbacks on all four of his kickoffs.
- ▶Vs. Denver (Sept. 22): Connected on two field goals (42, 41) and all three extra points...Registered touchbacks on five of his six kickoffs.
- ▶Vs. Philadelphia (Sept. 26): Made both of his field-goal attempts (30, 31) and all three extra points...Recorded touchbacks on three of his six kickoffs and a tackle on special teams.
- ▶At Dallas (Oct. 6): Connected on both of his field-goal attempts (20, 38) and all four extra points...Posted touchbacks on four of his seven kickoffs and registered a tackle when he upended RB Tony Pollard on a first-quarter kickoff return.
- ▶Vs. Detroit (Oct. 14): Registered a season-high three field goals (37, 48, 23), with the 23-yarder coming as time expired to give Green Bay the 23-22 win...It marked his fourth straight season (2016-19) that he connected on a game-winning FG...Recorded a touchback on three of his five kickoffs.
- ▶Vs. Oakland (Oct. 20): Connected on all six of his extra points and posted a touchback on five of seven kickoffs.
- ►At Kansas City (Oct. 27): Appearing in his 200th career regularseason game, made all four of his extra points and a 35-yard FG...Posted touchbacks on two of his six kickoffs.
- ►At L.A. Chargers (Nov. 3): Connected on his lone FG attempt of the day, a 54-yarder late in the third quarter, and posted one touchback on three kickoffs.
- ►Vs. Carolina (Nov. 10): Made a 47-yard field goal late in the third quarter and all three of his extra points...Posted one touchback on five kickoffs.
- ►At San Francisco (Nov. 24): Posted touchbacks on both of his kickoffs.
- ►At N.Y. Giants (Dec. 1): Made his lone FG of the afternoon, a 47-yarder early in the second quarter, and all four extra points.
- ▶Vs. Washington (Dec. 8): Connected on both of his field-goal attempts (32, 33 yards) and both extra points and registered a touchback on four of his five kickoffs.

### 32 Tyler Ervin, RB, 4th Year, San Jose State

- Was originally selected by the Houston Texans in the fourth round (No. 119 overall) of the 2016 NFL Draft.
- Before joining the Packers, played in 31 regular-season games and two postseason contests for the Texans (2016-18) and Jacksonville Jaguars (2019)
- **2019 SEASON:** Has played in one game for the Packers and has four punt returns for 51 yards (12.8 avg.)...Was claimed off waivers by Green Bay from Jacksonville on Dec. 3...Played in six contests for the Jaguars and had five punt returns for 9 yards (1.8 avg.) and five kickoff returns for 107 yards (21.4 avg.)
- ▶Vs. Washington (Dec. 8): Had four punt returns for 51 yards (12.8

avg.) in his Green Bay debut, the most punt-return yards by a Packer since WR Trevor Davis recorded 63 yards at Cleveland on Dec. 10, 2017... All four of his punt returns went for 10-plus yards (10, 12, 18, 11), the first time a Packer had four punt returns of 10-plus yards in a game since Derrick Mayes posted four at Minnesota on Dec. 1, 1997.

### 51 Kyler Fackrell, LB, 4th Year, Utah State

- Set career highs in starts (seven), sacks (team-best 10½), tackles (52) and solo tackles (37) in 2018 while playing in all 16 games. Also tied for the team lead with 13 tackles for a loss.
- Among linebackers, ranked No. 7 in the league in 2018 in sacks.
- Was one of only three players in the league (Steelers LB T.J. Watt, Rams DT Aaron Donald) to have two three-sack games during the 2018 season.
- Played in all 16 games and made his first two career starts in 2017, seeing time on defense and special teams for the second straight season. Was tied for No. 2 on the team with 20 quarterback pressures.
- **2019 SEASON:** Has played in all 13 games and has posted 27 tackles (nine solo), a sack, three tackles for a loss, 17 QB hits (No. 4 on the team) and 23 QB pressures (No. 4 on the team)...Has added three tackles on special teams.
- ►At Chicago (Sept. 5): Played 23 snaps on defense and posted two tackles (one solo) and two QB pressures...Also registered a tackle on special teams.
- ►Vs. Minnesota (Sept. 15): Appeared on 21 plays on defense and a team-high 25 on special teams...Recorded an assisted tackle, three QB hits and two QB pressures.
- ►Vs. Denver (Sept. 22): Played 24 snaps on defense and posted two tackles (one solo), two QB pressures and two QB hits.
- ►Vs. Philadelphia (Sept. 26): Appeared on 13 plays on defense and three on special teams...Registered a QB pressure.
- ►At Dallas (Oct. 6): Played 29 snaps on defense and 14 on special teams...Recorded an assisted tackle, three QB hits and a QB pressure.
- ▶Vs. Detroit (Oct. 14): Appeared on 17 plays on defense and posted three tackles (two solo), half-sack, two QB pressures and a QB hit...Early in the third quarter, beat RT Rick Wagner to sack QB Matthew Stafford along with LB Preston Smith for a 9-yard loss to force a three-and-out for the Lions...Also played eight snaps on special teams.
- ▶Vs. Oakland (Oct. 20): Played 28 snaps on defense and 11 on special teams...Posted three tackles (one solo) on defense, including a stop of RB Jalen Richard for a 2-yard loss on a third-and-2 run in the fourth quarter... Added a QB pressure.
- ► At Kansas City (Oct. 27): Appeared on 33 plays on defense and 14 on special teams, recording two tackles (one solo), including one for a loss, and two QB hits...Tripped up WR Sammy Watkins for a 2-yard loss on a screen pass in the first quarter...Added a tackle on special teams.
- ►At L.A. Chargers (Nov. 3): Played 24 snaps on defense and 10 on special teams...Posted four tackles (two solo), a tackle for a loss and a QB hit.
- ▶Vs. Carolina (Nov. 10): Played 29 snaps on defense and 12 on special teams...Recorded two assisted tackles, two QB hits and a QB pressure...On the final play of the game, made the initial hit on RB Christian McCaffrey in the backfield before he was tackled by LB Preston Smith for just a 1-yard gain on second-and-goal from the 2.
- ► At San Francisco (Nov. 24): Played 19 snaps on defense and eight on special teams... Posted an assisted tackle and a QB hit.
- ► At N.Y. Giants (Dec. 1): Appeared on 28 plays on defense and registered three tackles (one solo), a team-high six QB pressures and two QB hits...Also added a tackle on special teams.
- ▶Vs. Washington (Dec. 8): Played 33 snaps on defense and posted three tackles (all assisted), a half-sack and a team-high five QB pressures... On Washington's opening drive, fought off a block from T Morgan Moses to bring down QB Dwayne Haskins Jr. for a shared 11-yard sack with DL Kenny Clark to force a three-and-out...Also appeared on 10 plays on special teams.

### 52 Rashan Gary, LB, Rookie, Michigan

- Earned first-team All-Big Ten recognition from the league's coaches as a sophomore and as a junior, also earning second-team honors from *The* Associated Press in both of those seasons.
- Was part of Michigan defenses that ranked in the top five in the country in total defense in all three of his seasons with the Wolverines (No. 2 in 2018, No. 3 in 2017, No. 1 in 2016).
- Was named to the watch lists for the Walter Camp Player of the Year, Bronko Nagurski Trophy, Chuck Bednarik Award and Ted Hendricks Award in 2018.
- Started all nine games he appeared in as a junior at defensive end in 2018 and registered 44 tackles (18 solo), 3½ sacks, seven tackles for a loss and five QB hits.
- **2019 SEASON:** Has played in all 13 games and has posted 25 tackles (11 solo), a sack, two tackles for a loss, a fumble recovery, five QB hits and 14 QB pressures.
- ►At Chicago (Sept. 5): Appeared on six plays on defense and registered a QB pressure and a QB hit.
- ►Vs. Minnesota (Sept. 15): Played 14 snaps on defense and four on special teams...Posted an assisted tackle and two QB pressures.
- ▶Vs. Denver (Sept. 22): Played 26 snaps and registered a season-high six tackles (one solo), a sack, a fumble recovery, two QB pressures and a QB hit...Posted his first fumble recovery as a pro when he recovered QB Joe Flacco's fumble forced on LB Preston Smith's sack, giving Green Bay the ball at the Denver 5 to set up a TD...Late in the fourth quarter, shed a block by RT Elijah Wilkinson to bring down Flacco for a 7-yard loss, the first sack of his career.
- ▶Vs. Philadelphia (Sept. 26): Appeared on 18 plays on defense and two on special teams...Registered two tackles (both assisted) and a QB pressure.
- ►At Dallas (Oct. 6): Played 22 snaps on defense and three on special teams...Posted four tackles (two solo) and two QB pressures.
- ►Vs. Detroit (Oct. 14): Appeared on nine plays on defense and posted a QB pressure...Also played two snaps on special teams.
- ▶Vs. Oakland (Oct. 20): Played 18 snaps on defense and three on special teams, recording four tackles (one solo) and two QB pressures.
- ► At Kansas City (Oct. 27): Appeared on 14 plays on defense and two on special teams...Posted a solo tackle, a QB hit and a QB pressure.
- ► At L.A. Chargers (Nov. 3): Played 18 snaps on defense and three on special teams...Recorded three tackles (two solo).
- ►Vs. Carolina (Nov. 10): Appeared on 16 plays on defense and one on special teams...Registered a QB pressure.
- ►At San Francisco (Nov. 24): Played 13 snaps on defense and two on special teams.
- ►At N.Y. Giants (Dec. 1): Appeared on 12 plays on defense and recorded a solo tackle, a QB hit and a QB pressure.
- ▶Vs. Washington (Dec. 8): Played 13 snaps on defense and two on special teams...Posted three tackles (all solo) and a QB hit, including a tackle for a loss in the second quarter of RB Adrian Peterson (3-yard loss) after LB Za'Darius Smith forced a Peterson fumble.

### 93 B.J. Goodson, LB, 4th Year, Clemson

- Was acquired by the Packers in a trade with the N.Y. Giants on Sept. 3, 2019.
- Was selected by the Giants in the fourth round (No. 109 overall) of the 2016 NFL Draft and went on to play in 37 games with 20 starts during his three seasons with New York.
- Appeared in 15 games with a career-high 13 starts in 2018 and posted career bests in tackles (60, No. 5 on the team), solo tackles (43) and passes defensed (four), and registered the first two interceptions and the first fumble recovery of his career.
- **2019 SEASON:** Has played in all 13 games with eight starts and has registered 42 tackles (21 solo), a QB hit, a QB pressure and a pass defensed... Has registered three tackles on special teams.
- ►At Chicago (Sept. 5): Appeared on three plays on special teams in

his Packers debut.

- ►Vs. Minnesota (Sept. 15): Made his first start in a Green Bay uniform, opening at ILB and appearing on 38 snaps...Recorded five tackles (two solo) and a QB hit.
- ►Vs. Denver (Sept. 22): Started and appeared on 25 snaps, posting five tackles (one solo) and a QB pressure...Also played 18 snaps on special teams
- ▶Vs. Philadelphia (Sept. 26): Played seven snaps on defense and 21 on special teams...Posted two tackles (both solo) and a pass defensed on defense and a tackle on special teams.
- ► At Dallas (Oct. 6): Started and appeared on 19 defensive plays, finishing with four tackles (three solo)...Also played 21 snaps on special teams.
- ►Vs. Detroit (Oct. 14): Started and played 34 snaps, tying for the team lead with a season-high seven tackles (four solo)...Also appeared on eight plays on special teams and registered a tackle.
- ►Vs. Oakland (Oct. 20): Started and appeared on 40 plays on defense, finishing with four tackles (all assisted)...Also played 12 snaps on special teams and recorded a tackle.
- ►At Kansas City (Oct. 27): Played three snaps on defense and four on special teams.
- ►At L.A. Chargers (Nov. 3): Appeared on 13 plays on defense and six on special teams...Registered two tackles (both solo).
- ►Vs. Carolina (Nov. 10): Started and played 20 snaps on defense, posting four tackles (two solo)...Also appeared on 10 plays on special teams.
- ► At San Francisco (Nov. 24): Started and played 13 snaps, recording two tackles (one solo)...Also appeared on eight plays on special teams.
- ► At N.Y. Giants (Dec. 1): Played 15 snaps on defense and three on special teams...Registered three tackles (two solo) on defense.
- ►Vs. Washington (Dec. 8): Started and played 14 snaps on defense, posting four tackles (two solo)...Also appeared on four plays on special teams.

### 80 Jimmy Graham, TE, 10th Year, Miami

- Is the only tight end in league history to have two seasons with 1,200-plus receiving yards and 10-plus receiving touchdowns (2011, 2013) and is the only TE to register four consecutive seasons with 85-plus catches (2011-14).
- Ranks No. 4 in NFL history among tight ends with 74 career TD catches and ranks No. 3 in the league (No. 1 among active players) in TD receptions among all players since entering the NFL in 2010.
- Has been selected to five career Pro Bowls (2011, 2013-14, 2016-17) and earned first-team All-Pro honors from *The Associated Press* in 2013. Has posted four seasons with 10-plus TD catches, tied for No. 2 in league annals among TEs behind only Patriots TE Rob Gronkowski (five).
- Registered 1,310 receiving yards with the New Orleans Saints in 2011, the second most in NFL history by a TE to that point behind only Gronkowski (1,327 in 2011), and posted 16 TD catches in 2013, No. 2 in a season among TEs behind only Gronkowski (17 in 2011).
- Appeared in 137 games with 101 starts during his first nine NFL seasons, playing in 15 or 16 games in eight of his first nine years in the league.
- **2019 SEASON:** Has played in all 13 games with seven starts and has caught 32 passes for 382 yards (11.9 avg.) and three TDs...Ranks No. 3 on the team with six receptions of 20-plus yards.
- ▶ At Chicago (Sept. 5): Played 35 snaps and caught three passes for 30 yards (10.0 avg.), highlighted by his 8-yard TD catch in the second quarter that proved to be the game-winning score...Hauled in the TD over DB Deon Bush on a jump-ball throw from QB Aaron Rodgers...Also drew a 38-yard pass-interference penalty on LB Roquan Smith on a deep pass down the middle in the third quarter.
- ▶Vs. Minnesota (Sept. 15): Appeared on 54 snaps on offense.
- ▶Vs. Denver (Sept. 22): Played 24 snaps on offense.
- ▶Vs. Philadelphia (Sept. 26): Started and played 57 snaps, finishing with a season-high six receptions for 61 yards and a TD...Late in the third quarter, made an out-and-up move on S Andrew Sendejo to free himself for a 14-yard TD catch that tied the game.

- ▶At Dallas (Oct. 6): Started and appeared on 52 plays, hauling in three passes for 41 yards (13.7 avg.)...In the first quarter, found an opening down the sideline to haul in a 23-yard catch from a scrambling Rodgers... In the second quarter, came out of the slot on third-and-7 to beat S Jeff Heath on a crossing route for a 12-yard gain to the Dallas 12.
- ►Vs. Detroit (Oct. 14): Played 54 snaps and caught two passes for 17 yards (8.5 avg.), including a 9-yard reception to pick up a first down on second-and-7 on Green Bay's game-winning drive.
- ▶Vs. Oakland (Oct. 20): Appeared on 33 plays and was tied for the team lead with four receptions for a season-high 65 yards (16.3 avg.) and a TD...Posted two receptions of 25-plus yards (29, 25) for his second time in a Green Bay uniform (vs. Minnesota, Week 2 in 2018)...On Green Bay's opening drive, came out of the slot and across the field to make a catch near the sideline for 29 yards to the Oakland 21 on third-and-7...Midway through the third quarter, caught a pass near the sideline and then made S Lamarcus Joyner and LB Tahir Whitehead miss on his way to a 25-yard pickup to the Green Bay 40...Late in the third quarter, came across the field to beat S Erik Harris for a 3-yard TD catch that extended Green Bay's lead to 35-17.
- ►At Kansas City (Oct. 27): Started and played 42 snaps, posting three receptions for 20 yards (6.7 avg.)...Had a key block of LB Anthony Hitchens on RB Aaron Jones' 67-yard TD catch on a screen pass midway through the fourth guarter.
- ►At L.A. Chargers (Nov. 3): Started and played 35 snaps, hauling in four passes for 17 yards (4.3 avg.).
- ▶Vs. Carolina (Nov. 10): Started and appeared on 44 plays, posting two receptions for 59 yards (29.5 avg.)...Late in the first half, came out of the slot and found an opening in the middle of the field, making the catch and then breaking a tackle attempt by S Eric Reid to pick up extra yardage for a 48-yard reception to the Carolina 26, his longest catch of the season... Became the first Packers TE to post a reception of 45-plus yards in back-to-back seasons (54-yarder vs. San Francisco in 2018) since Ron Kramer did it in four straight seasons (1961-64).
- ►At San Francisco (Nov. 24): Started and played 38 snaps, posting a 7-yard reception.
- ►At N.Y. Giants (Dec. 1): Appeared on 28 plays and posted a 16-yard reception over the middle to the New York 31 on third-and-4.
- ▶Vs. Washington (Dec. 8): Started and played 32 snaps, ranking No. 2 on the team with 49 receiving yards on three catches (16.3 avg.)...Posted a pair of 20-plus-yard receptions, hauling in a 20-yarder from Rodgers on Green Bay's first play from scrimmage to the Washington 30 and then a 25-yarder late in the first quarter to the Washington 32.

### 11 Ryan Grant, WR, 6th Year, Tulane

- Prior to joining the Packers, had appeared in 80 games with 26 starts, registering 123 receptions for 1,333 yards (10.8 avg.) and seven TDs.
- Started 17 of the 30 games he played in from 2017-18 and posted 80 receptions for 907 yards (11.3 avg.) and five TDs.
- Was drafted by Washington in the fifth round (No. 142 overall) of the 2014 NFL Draft and played four seasons (2014-17) for the Redskins.
- **2019 SEASON:** Has been inactive for seven games (Weeks 7-10, 12-14) as a healthy scratch...Signed with Green Bay on Oct. 16...Was with the Oakland Raiders earlier in the season, appearing in three games (Weeks 1-3) and catching four passes for 14 yards (3.5 avg.).

### 24 Raven Greene, S, 2nd Year, James Madison

- Played in eight games as a rookie before being placed on injured reserve (ankle) on Dec. 8. Registered three tackles (two solo), a sack and a pass defensed on defense as well as contributing on special teams with five tackles, a forced fumble and a 26-yard carry on a fake punt.
- Started 39 of 58 games played in five years for James Madison, amassing 292 tackles (161 solo) and five tackles for a loss. Posted 34 passes defensed as well as 14 interceptions for 258 yards, both school records.
- Was a first-team All-Colonial Athletic Association honoree as a fifth-year senior in 2017 after posting 82 tackles (44 solo), five interceptions, 12

passes defensed, a forced fumble and a fumble recovery.

- **2019 SEASON:** Has played in two games with one start and has posted seven tackles (four solo) and a pass defensed...Was placed on injured reserve (ankle) on Sept. 16.
- ▶ At Chicago (Sept. 5): Made his first career start, opening as the third safety and appearing on 56 snaps...Recorded a career-high six tackles (four solo) and a pass defensed...With just over two minutes remaining in the game and the Packers holding a 10-3 lead, broke up a pass from QB Mitchell Trubisky intended for RB Mike Davis near the goal line.
- ►Vs. Minnesota (Sept. 15): Played 15 snaps on defense and six on special teams before leaving the game due to an ankle injury sustained on the first play from scrimmage in the third quarter.

### 29 Ka'dar Hollman, CB, Rookie, Toledo

- Played in 42 games with 35 starts at the University of Toledo, totaling 114 tackles (85 solo), two interceptions, 29 passes defensed, a forced fumble and a fumble recovery. Started all 27 games over his final two seasons (2017-18).
- As a senior in 2018, started all 13 games and set career highs in tackles (43), solo tackles (33) and passes defensed (13, tied for No. 1 in the Mid-American Conference).
- Began his collegiate career as a walk-on, earning a scholarship after the 2016 season. Was awarded the team's Binder Memorial Award as the team's top walk-on in 2016, and was UT's 2018 nominee for the Burlsworth Trophy, awarded annually to the best player in the nation who began his career as a walk-on.
- **2019 SEASON:** Has played in three games, seeing time on special teams and defense...Has been inactive for 10 contests (Weeks 1-2 with neck injury, Weeks 3-4, 8-10, 12-14 as healthy scratch).
- ►At Dallas (Oct. 6): Made his NFL debut, appearing on five plays on special teams.
- ▶ Vs. Detroit (Oct. 14): Appeared on eight plays on special teams.
- ►Vs. Oakland (Oct. 20): Saw the first action of his career on defense, appearing on four plays, and also played five snaps on special teams.

### 37 Josh Jackson, CB, 2nd Year, Iowa

- Played in all 16 games with 10 starts as a rookie and posted 59 tackles (37 solo), a tackle for a loss, a QB pressure and 13 passes defensed (No. 2 on the team). Added three tackles on special teams and a recovery of a blocked punt for a TD.
- Named a permanent team captain on defense for Iowa in 2017 and was a consensus first-team All-American as well as first-team All-Big Ten by the league's coaches and media.
- Set career highs as a junior in '17 in games started (13), tackles (48), solo tackles (34), passes defensed (26, No. 1 in the nation), interception return yards (168, No. 2 in the nation) and forced fumbles (one), while his career-best eight interceptions led the nation and tied the single-season school record.
- **2019 SEASON:** Has played in 11 games and has posted four tackles (two solo) on defense and four tackles on special teams...Has been inactive for two contests.
- ►At Chicago (Sept. 5): Appeared on three plays on defense and eight on special teams.
- ►Vs. Minnesota (Sept. 15): Played one snap on defense and 12 on special teams.
- ►Vs. Denver (Sept. 22): Played 15 snaps and registered two tackles (both assisted) on defense...Also appeared on 13 plays on special teams,
- ►Vs. Philadelphia (Sept. 26): Appeared on 10 plays on defense and 19 on special teams.
- ►At Dallas (Oct. 6): Played 35 snaps on defense and 19 on special teams
- ►Vs. Detroit (Oct. 14): Appeared on 25 plays on special teams, tied for the team high, and registered a tackle.
- ►Vs. Oakland (Oct. 20): Played five snaps on defense and 18 on special teams.

- ► At Kansas City (Oct. 27): Appeared on 13 plays on special teams.
- ► At L.A. Chargers (Nov. 3): Inactive (healthy scratch).
- ►Vs. Carolina (Nov. 10): Inactive (healthy scratch).
- ►At San Francisco (Nov. 24): Played 10 snaps on special teams and led the team with two tackles.
- ►At N.Y. Giants (Dec. 1): Appeared on eight plays on defense and 13 on special teams...Registered a solo tackle on defense and a tackle on special teams.
- ►Vs. Washington (Dec. 8): Played 26 snaps on defense and recorded a solo tackle...Also appeared on 17 plays on special teams.

### 74 Elgton Jenkins, G, Rookie, Mississippi State

- Played in 49 career contests with 34 starts at Mississippi State, opening games at four different positions on the offensive line (26 at center, five at left tackle, two at left guard, one at right tackle).
- Helped the Bulldogs rank in the top 20 in the country in rushing offense as a junior (No. 11, 251.7 ypg) and as a senior (No. 20, 223.6 ypg).
- Earned first-team All-America honors from The Athletic and fourth-team honors from *Phil Steele's College Football* as a senior in 2018. Was also the recipient of the Kent Hull Trophy, awarded annually to the top offensive lineman in the state of Mississippi.
- As a senior, led an offensive line that helped the Bulldogs rank No. 2 in the Southeastern Conference in both rushing yards (223.6 ypg) and yards per carry (5.66 avg., No. 12 in nation).
- **2019 SEASON:** Has appeared in all 13 games with 11 starts at LG (Weeks 3-10, 12-13)...Part of an offense that ranks tied for No. 2 in the league in red-zone TD percentage (68.2), No. 1 in zero-turnover games (eight) and No. 2 in giveaways (eight)...Has helped the offense register 14 rushing TDs this season (tied for No. 7 in the NFL).
- ► At Chicago (Sept. 5): Appeared on two plays on special teams.
- ▶Vs. Minnesota (Sept. 15): Saw the first action of his NFL career on offense, appearing on 18 snaps at LG as he rotated in periodically for Lane Taylor.
- ▶Vs. Denver (Sept. 22): Made his first NFL start, opening at LG and playing all 57 snaps...Helped the Packers post their first game with zero sacks allowed since Nov. 28, 2016, at Philadelphia, and provided time for QB Aaron Rodgers to complete 17 of 29 passes for 235 yards and a TD for a 96.2 rating.
- ▶Vs. Philadelphia (Sept. 26): Started at LG and played all 81 snaps, helping to protect Rodgers as he threw for 422 yards and two TDs on 34-of-53 passing...Part of an offense that registered season highs for total net yards (491) and first downs (31)...Part of a line that allowed one sack/zero sacks in back-to-back games for the first time since a three-game streak in 2016 (Weeks 12-14).
- ▶At Dallas (Oct. 6): Started at LG and played all 74 snaps, helping to clear the way for RB Aaron Jones' career-high 182 yards from scrimmage (107 rushing, career-best 75 receiving) along with four rushing TDs as Jones matched the single-game franchise record for rushing TDs...Helped the offense control the clock for 36:43, the Packers' top mark in 60-minute game since Week 1 of 2017 vs. Seattle (39:13).
- ▶Vs. Detroit (Oct. 14): Started at LG and played all 74 snaps, helping to clear the way for the offense to rack up 170 rushing yards on 29 carries (5.9 avg.), highlighted by RB Jamaal Williams' 104 yards on 14 attempts (7.4 avg.), the fewest carries needed by a Packer in a 100-yard rushing game since RB James Starks (10-112) vs. San Diego on Oct. 18, 2015.
- ▶Vs. Oakland (Oct. 20): Started at LG and played all 60 snaps, helping the offense register a season-high 42 points and 481 total yards, highlighted by Rodgers' season-high 429 passing yards and five TDs with no INTs on 25-of-31 passing as he set a single-game franchise record with a perfect 158.3 passer rating...Part of a line that allowed just one sack, giving the Packers a streak of six consecutive games with two or fewer sacks allowed, the longest single-season streak by Green Bay since a 10-game streak in 2007.
- ▶ At Kansas City (Oct. 27): Started at LG and played all 69 snaps, helping to protect Rodgers as he threw for 305 yards and three TDs with

- no INTs on 23-of-33 passing for a 129.0 rating...Also blocked for Jones, who racked up a career-best 226 yards from scrimmage (67 rushing, 159 receiving), the fourth-best mark in team history and the top total since RB Ahman Green registered 227 scrimmage yards vs. Denver on Dec. 28, 2003
- ▶ At L.A. Chargers (Nov. 3): Started at LG and played all 54 snaps. ▶ Vs. Carolina (Nov. 10): Started at LG and played all 68 snaps, helping the offense rush for 163 yards and three TDs on 27 carries (6.0 avg.)... Cleared holes for Jones (13-93) and Williams (13-63), the first Green Bay duo to both rush for 60-plus yards on 15 or fewer carries since RB Paul Ott Carruth and FB Gerry Ellis did so vs. Minnesota on Dec. 7, 1986... Blocked for Jones as he scored three rushing TDs, his second game this season with three-plus rushing TDs as he became the first Packer to do so since FB Jim Taylor in 1962...Part of a line that allowed only two sacks to a Carolina defense that entered the game ranked No. 1 in the league in sacks.
- ► At San Francisco (Nov. 24): Started at LG and played all 80 snaps. ► At N.Y. Giants (Dec. 1): Started at LG and played all 67 snaps as the line did not allow a sack and protected Rodgers as he threw for 243 yards and four TDs on 21-of-33 passing.
- ►Vs. Washington (Dec. 8): Started at LG and played all 62 snaps, helping to clear the way for the Packers' season-high 174 yards rushing on 28 carries (8.4), highlighted by Jones' season-best 134 yards and a TD on just 16 attempts (8.4 avg.).

### 33 Aaron Jones, RB, 3rd Year, Texas-El Paso

- Since entering the NFL in 2017, ranks No. 4 in the league (min. 200 att.) among running backs with an average of 5.04 yards per carry.
- Ranked No. 1 in the league in yards per carry (5.47) in 2018, the first Packer to lead the league in the category since the NFL went to a 16-game schedule in 1978.
- His average of 5.47 yards per carry last season was the second-best single-season mark in franchise history among Packers with 100-plus carries behind only FB Gerry Ellis (5.49 in 1985).
- Is the only RB in team history to post 75-plus carries with an average of 5.45 yards per carry or better in both of his first two seasons in the NFL.
- **2019 SEASON:** Has started all 13 games and leads the team with a career-high 779 yards and a career-best 12 TDs on a career-high 175 carries (4.5 avg.)...Is tied for No. 3 in the NFL in rushing TDs and ranks tied for No. 2 in total TDs (15)...Is the only player in the league this season to have two games with three-plus rushing TDs...With his 12 rushing TDs, is currently tied with FB Jim Taylor (1964) for the fifth most in a season in team history...Ranks No. 2 on the team with a career-high 45 receptions for a career-best 425 yards (9.4 avg.) and a career-best three TDs...Among running backs, ranks No. 7 in the league in receiving yards and tied for No. 5 in receiving TDs...Is tied for No. 6 in team annals for the most total TDs in a season with 16...Leads the team with 1,204 yards from scrimmage, the most by a Packers RB since Eddie Lacy (1,566) in 2014...Joins Taylor (1961, 1962, 1964) and Ahman Green (2003) as the only running backs in franchise history to post 1,200-plus yards from scrimmage and 15-plus TDs in a single season.
- ► At Chicago (Sept. 5): Led the team with 39 rushing yards on 13 carries (3.0 avg.) and added one reception for 0 yards.
- ▶Vs. Minnesota (Sept. 15): Paced the team with 116 rushing yards on a career-high 23 carries (5.0 avg.)...Had a 15-yard run around the right end to the Minnesota 15 on Green Bay's opening drive to set up RB Jamaal Williams' 15-yard TD catch on a screen on the next play...On Green Bay's third drive, scored on a 2-yard run to give the Packers a 21-0 lead...Picked up six first downs on the ground and added four receptions for 34 yards (8.5 avg.), giving him 150 yards from scrimmage, the second-highest single-game total of his career to that point (172 vs. Miami, Nov. 11, 2018).
- ▶Vs. Denver (Sept. 22): Posted two rushing TDs (vs. Miami, Nov. 11, 2018) and recorded a rushing TD in his fifth straight home game, matching the longest streak in team history (Taylor, 1964; Green, 2003)...Scored on a 7-yard run up the middle with just under two minutes remaining in the first half and then scored on a 1-yard run early in the third guarter when

he bounced it out to the right for the score...Finished with 19 yards rushing on 10 carries (1.9 avg.) and added a 4-vard reception.

▶Vs. Philadelphia (Sept. 26): Started and posted 21 yards and a TD on 13 carries (1.6 avg.) along with six catches for 37 yards (6.2 avg.)... Scored from 3 yards out on Green Bay's opening drive of the game, giving him a rushing TD in his sixth straight home game, the longest streak in franchise history as he surpassed Taylor and Green.

► At Dallas (Oct. 6): Posted 182 yards from scrimmage (107 rushing, 75 receiving) and tied a single-game franchise record with four rushing TDs (18, 3, 5, 1), becoming the first Packer to do so since Dorsey Levens (Jan. 2, 2000, vs. Arizona)...Became just the fourth NFL player since 1950 to post 100-plus rushing yards, 75-plus receiving yards and four rushing TDs in a game as he joined Gale Sayers, Dub Jones and Shaun Alexander as the only players to accomplish that feat...Became the first NFL player to register four rushing TDs in a game against the Dallas Cowboys...Led the team with a career-high seven receptions for a career-best 75 yards receiving (10.7 avg.)...His 182 yards from scrimmage were the most by a Packer since RB Eddie Lacy recorded the same total at New Orleans on Oct. 26, 2014...Matched his career highs with six carries of 10-plus yards (vs. Miami, Nov. 11, 2018) and three receptions of 10-plus yards (at Seattle, Nov. 15, 2018), setting a career high with nine plays from scrimmage of 10-plus vards, the most by a Packer since WR Javon Walker posted nine vs. Jacksonville on Dec. 19, 2004...Earned NFC Offensive Player of the Week honors for his performance, his first time winning the award, as he became the first Green Bay RB to earn the honor since Lacy in 2014 (Week 12 at Minnesota).

►Vs. Detroit (Oct. 14): Rushed for 47 yards on 11 carries (4.3 avg.) and caught four passes for 13 yards (3.3 avg.).

▶Vs. Oakland (Oct. 20): Led the team with 50 yards rushing on 12 carries (4.2 avg.) and was tied for the team lead with four receptions for 33 yards (8.3 avg.), highlighted by his 21-yard TD catch in the first quarter... On Green Bay's opening drive, came out of the backfield to make the TD catch in the end zone with LB Nicholas Morrow in coverage, making an adjustment at the last second before hauling in the reception...Had a key block on S Karl Joseph near midfield to help spring WR Marquez Valdes-Scantling on his 74-yard TD catch in the fourth quarter.

▶ At Kansas City (Oct. 27): Posted a career-high 159 receiving yards and two TDs on seven receptions (22.7 avg.), the second-most receiving yards in a game by a RB in franchise history behind only Andy Uram (174) vards, vs. Chicago Cardinals on Nov. 1, 1942)...Added 67 rushing vards on 13 carries (5.2 avg.), giving him a career-best 226 yards from scrimmage, the fourth-best single-game total in team annals and the best mark since Green's 227-yard game vs. Denver on Dec. 28, 2003...His average of 11.3 yards per touch set a single-game franchise mark among RBs with 200-plus yards from scrimmage...Joined Rams RB Todd Gurley (at Tennessee on Dec. 24, 2017) as the only NFL players since 1950 to have 65-plus rushing yards, 150-plus receiving yards, seven-plus receptions and two receiving TDs in a single game...Had two receptions of 50-plus yards, the first Green Bay RB to do so in a game since Paul Hornung at Baltimore on Dec. 12, 1965 (TD receptions of 65 and 50 yards)...Posted five receiving first downs, the most by a Green Bay RB since Green had five vs. Minnesota on Sept. 7. 2003...On the Packers' opening drive, came in motion and caught a guick flip from Rodgers before taking it in for a 4-yard TD catch...Later in the first quarter, was split out wide to the left and beat LB Anthony Hitchens down the sideline for a 50-yard catch to the Kansas City 10, setting up RB Jamaal Williams 1-yard TD run two plays later... Earned NFC Offensive Player of the Week honors for his performance for the second time this season.

►At L.A. Chargers (Nov. 3): Started and led the team with 30 yards rushing on eight carries (3.8 avg.)...Added one reception for a loss of a yard.

▶Vs. Carolina (Nov. 10): Started and led the team with 93 rushing yards and three TDs (5, 1, 13 yards) on just 13 carries (7.2 avg.)...It marked his second game of the season with three-plus rushing TDs (also Week 5 at Dallas) as he became the first Packer to have multiple games in

a season with three-plus rushing TDs since Taylor (three games) in 1962... Had three runs of 10-plus yards, highlighted by his season-long 28-yard pickup on Green Bay's opening drive of the second half to the Carolina 25... Two plays later, scored on a 13-yard run, his third TD of the day, to give the Packers a 21-10 lead.

►At San Francisco (Nov. 24): Started and rushed for 38 yards on 13 carries (2.9 avg.).

► At N.Y. Giants (Dec. 1): Started and rushed for 18 yards on 11 carries (1.6 avg.) along with four receptions for 13 yards (3.3 avg.).

▶Vs. Washington (Dec. 8): Started and posted a season-high 134 vards rushing and a TD on just 16 carries (8.4 avg.), his second game since 2018 with 15-plus rushing attempts and an average of 8.3-plus yards per carry, tied with Titans RB Derrick Henry for No. 1 in the league over that span...Added a team-high 58 yards receiving on a team-best six catches (9.7 avg.), giving him his second game of the season with 190plus vards from scrimmage on 25 or fewer touches, tied for the most in franchise history with WR Don Hutson (two in 1942)...Became the first Packer to post 130-plus rushing yards, an average of 8.3-plus yards per carry and 50-plus receiving yards in a game since Taylor did so at the Los Angeles Rams on Dec. 13, 1964...Scored on a 4-yard run up the middle to cap Green Bay's opening drive and later added his long run of the season on a 42-vard pickup early in the second quarter...Had a key reception midway through the fourth quarter, coming out of the slot and getting behind CB Fabian Moreau to make a 25-yard reception to the Green Bay 32 to convert a third-and-14.

### 96 Kingsley Keke, DL, Rookie, Texas A&M

- Played in all 52 games with 35 starts in his four seasons with the Aggies, recording 150 tackles (57 solo), 21 tackles for a loss, 12 sacks, seven passes defensed, three fumble recoveries and a forced fumble.
- Started all 13 games as a senior in 2018 and led the team with a careerhigh seven sacks. Ranked No. 2 on the team with a career-best 11 tackles for a loss
- Helped the A&M defense finish No. 3 in the country in run defense in 2018 with an average of 95.2 yards allowed per game, the best mark posted by the Aggies since 1994 (92.4 ypg).
- Started all 13 contests as a junior in 2017 and registered a career-high 54 tackles (21 solo), 2½ tackles for a loss, a sack, two passes defensed and two fumble recoveries.

**2019 SEASON:** Has played in 11 games and was inactive for two contests (healthy scratch)...Has posted 10 tackles (six solo) and a QB pressure.

► At Chicago (Sept. 5): Inactive (healthy scratch).

►Vs. Minnesota (Sept. 15): Inactive (healthy scratch).

►Vs. Denver (Sept. 22): Made his NFL debut, appearing on 12 snaps on defense.

▶Vs. Philadelphia (Sept. 26): Played seven snaps on defense.

►At Dallas (Oct. 6): Appeared on seven plays on defense and one on special teams.

▶Vs. Detroit (Oct. 14): Played two snaps on special teams.

▶ Vs. Oakland (Oct. 20): Appeared on seven plays on defense and two on special teams...Registered two tackles (both solo) on defense along with a QB pressure.

► At Kansas City (Oct. 27): Played two snaps on defense and one on special teams.

► At L.A. Chargers (Nov. 3): Appeared on 11 plays on defense and one on special teams... Posted a career-high four tackles (one solo).

►Vs. Carolina (Nov. 10): Played 11 snaps on defense and registered a solo tackle.

►At San Francisco (Nov. 24): Appeared on eight plays on defense and recorded an assisted tackle.

►At N.Y. Giants (Dec. 1): Played 15 snaps on defense and posted a solo tackle.

►Vs. Washington (Dec. 8): Appeared on three plays on defense and registered a solo tackle.

### 20 Kevin King, CB, 3rd Year, Washington

tions...Was inactive (shoulder) for one contest.

- In 2018, started all six games he appeared in during a season shortened by groin and hamstring injuries. Recorded 22 tackles (16 solo), a tackle for a loss, an interception, a fumble recovery and a pass defensed.
- Appeared in nine games with five starts as a rookie in 2017, registering 31 tackles (23 solo), a tackle for a loss and eight passes defensed before being placed on injured reserve (shoulder) on Dec. 6.
- Played in all 48 games with 35 starts in his four seasons at Washington and registered 165 tackles (107 solo), 8½ tackles for a loss, six interceptions, 28 passes defensed, two forced fumbles and two fumble recoveries. Earned honorable mention All-Pacific-12 recognition as a junior and senior. **2019 SEASON:** Has appeared in 12 games with 11 starts and has posted 49 tackles (38 solo), a sack, a team-high four interceptions and 16 passes defensed (No. 2 on the team)...Is tied for No. 3 in the league in interceptions
- ►At Chicago (Sept. 5): Appeared on 42 plays on defense and posted five tackles (all solo), a sack and a pass defensed...On the first play of the second quarter, nearly intercepted a QB Mitchell Trubisky pass intended for WR Cordarrelle Patterson on third down, breaking up the pass to force a punt...Posted his first career sack when he tripped up Trubisky as he scrambled toward the sideline for a 2-yard loss with less than a minute remaining in the first half.
- ▶Vs. Minnesota (Sept. 15): Started and played 64 of 65 snaps, finishing with two assisted tackles and an interception...With just over five minutes remaining in the game and the Packers holding a 21-16 lead, made a leaping interception of a QB Kirk Cousins pass intended for WR Stefon Diggs in the back of the end zone on a first-and-goal play from the 8.
- ►Vs. Denver (Sept. 22): Started and played 68 of 73 snaps, matching his career high with eight tackles (career-high eight solo).
- ▶Vs. Philadelphia (Sept. 26): Started and played 55 of 62 snaps before departing the game in the fourth quarter (groin)...Led the team with a career-best four passes defensed and added a solo tackle.
- ▶At Dallas (Oct. 6): Started and played 37 snaps despite being limited during the week due to a groin injury, leading the secondary with six tackles (five solo) along with an interception, a forced fumble and two passes defensed...Early in the second quarter, drilled WR Tavon Austin at the end of his 14-yard run, forcing a fumble that Austin recovered...Midway through the third quarter, broke up QB Dak Prescott's pass over the middle intended for WR Michael Gallup, nearly interepting the pass...Posted an interception with just under 10:30 remaining in the fourth quarter, blanketing Gallup in coverage before picking Prescott off at the Dallas 44 and returning it 15 yards to the Dallas 29 to help set up a Mason Crosby FG that extended the Packers' lead to 34-17.
- ▶Vs. Detroit (Oct. 14): Started and played 58 of 59 snaps, finishing with four tackles (two solo) and a pass defensed...Midway through the third quarter, broke up a third-down pass from QB Matthew Stafford intended for WR Kenny Golladay near the end zone to force the Lions to settle for a field goal.
- ▶Vs. Oakland (Oct. 20): Started and played 58 of 62 snaps, posting five tackles (one solo) and an interception...Midway through the fourth quarter, made a leaping interception in the end zone on a QB Derek Carr pass intended for TE Darren Waller, a turnover that led to seven points with QB Aaron Rodgers finding WR Marquez Valdes-Scantling for a 74-yard TD pass three plays later.
- ► At Kansas City (Oct. 27): Started and played all 59 snaps, recording four tackles (all solo).
- ►At L.A. Chargers (Nov. 3): Started, but was limited to just 20 snaps on the afternoon...Registered two tackles (both solo), including one tackle for a loss, and a pass defensed.
- ▶Vs. Carolina (Nov. 10): Started and played all 73 snaps, finishing with six tackles (five solo), a tackle for a loss and a team-high three passes defensed...On Carolina's opening drive, brought down CB Curtis Samuel near the sideline after he made a 3-yard catch on third-and-6...Midway through the second quarter, brought down WR DJ Moore for a 1-yard loss on a screen pass...Broke up a QB Kyle Allen pass intended for Moore in the

third quarter that was deflected at the line by DL Montravius Adams...On the Panthers' final drive with the Packers leading, 24-16, made a leaping deflection of an Allen pass intended for Moore in the end zone with just over a minute remaining.

- ►At San Francisco (Nov. 24): Started and played 34 of 48 snaps, posting four tackles (three solo).
- ► At N.Y. Giants (Dec. 1): Started and played 48 of 67 snaps, recording two tackles (both solo), an interception and two passes defensed... Early in the second quarter, turned at just the right time to make an interception of a QB Daniel Jones pass intended for WR Darius Slayton, returning the pick 11 yards to the Green Bay 47.
- ►Vs. Washington (Dec. 8): Inactive (shoulder).

### 16 Jake Kumerow, WR, 2nd Year, Wisconsin-Whitewater

- Appeared in five games for the Packers in 2018, including a pair of starts (Weeks 16-17) that saw him record six receptions for 87 yards (14.5 avg.), highlighted by a 49-yard TD catch at the N.Y. Jets in Week 16.
- Spent the first 12 weeks of the 2018 season on injured reserve due to a shoulder injury he sustained on an 82-yard TD catch vs. Pittsburgh in the preseason.
- Entered the NFL with the Cincinnati Bengals as an undrafted free agent in 2015 and spent the entire season and the first 16 weeks of the 2016 season on Cincinnati's practice squad before being elevated to the active roster for the season finale.
- **2019 SEASON:** Has appeared in 11 games with four starts, seeing time on offense and special teams...Has registered 10 receptions for 163 yards (16.3 avg.) and a TD...Has added three tackles on special teams...Was inactive for two contests (shoulder).
- ►At Chicago (Sept. 5): Appeared on one play on offense and 12 on special teams.
- ►Vs. Minnesota (Sept. 15): Played six snaps on offense and five on special teams...Posted a 12-yard reception.
- ▶Vs. Denver (Sept. 22): Inactive (shoulder).
- ►Vs. Philadelphia (Sept. 26): Inactive (shoulder).
- ► At Dallas (Oct. 6): Started and played 50 snaps on offense, posting a 9-yard reception late in the third quarter down to the Dallas 1 to set up an Aaron Jones TD run on the next play.
- ►Vs. Detroit (Oct. 14): Started and appeared on a season-high 65 snaps, hauling in two passes for 17 yards (8.5 avg.)...His catches came on back-to-back plays in the second quarter, including a 7-yarder to convert a third-and-6.
- ▶Vs. Oakland (Oct. 20): Started and played 43 snaps, hauling in two passes for 54 yards (27.0 avg.), highlighted by his 37-yard TD grab at the end of the first half...Beat CB Daryl Worley down the sideline and hauled in the pass from QB Aaron Rodgers near the Oakland 10-yard line before keeping his feet in bounds and extending the ball to the pylon for the TD.
- ► At Kansas City (Oct. 27): Played 35 snaps and caught two passes for 48 yards (24.0 avg.), highlighted by a 34-yard grab in the first quarter... On Green Bay's opening drive, made a diving catch for 34 yards down to the Kansas City 11 with S Daniel Sorensen in tight coverage to convert a third-and-9.
- ►At L.A. Chargers (Nov. 3): Played 13 snaps on offense and 10 on special teams...Posted a tackle on special teams.
- ►Vs. Carolina (Nov. 10): Played 23 snaps on offense and caught two passes for 23 yards (11.5 avg.)...Also appeared on 10 plays on special teams and registered a tackle.
- ►At San Francisco (Nov. 24): Appeared on 22 plays on offense and 12 on special teams.
- ► At N.Y. Giants (Dec. 1): Started and played 14 snaps on offense along with 11 snaps on special teams...Recorded a tackle on special teams.
- ▶Vs. Washington (Dec. 8): Played seven snaps on offense and 13 on special teams...Made a key block on S Landon Collins to help spring Jones on his season-long 42-yard run in the second quarter.

### 95 Tyler Lancaster, DL, 2nd Year, Northwestern

- Started his rookie season on Green Bay's practice squad before being signed to the active roster on Oct. 6. Played in the final 12 games with his five starts coming in the final six weeks of the season, posting 33 tackles (21 solo), a tackle for a loss, four QB pressures and two QB hits.
- Started and played a career-high 51 snaps on defense in Week 15 at Chicago, leading the team with a career-high 10 tackles (six solo).
- Played in 40 games over four seasons at Northwestern, starting the final 39 contests for the Wildcats. Racked up 101 tackles (46 solo), 18½ tackles for a loss, 3½ sacks, three passes defensed and two forced fumbles.
- **2019 SEASON:** Has appeared in all 13 games with nine starts and has posted 31 tackles (14 solo), 1½ sacks, four tackles for a loss, a forced fumble, a fumble recovery, a QB hit and two QB pressures.
- ► At Chicago (Sept. 5): Played 14 snaps on defense.
- ►Vs. Minnesota (Sept. 15): Appeared on 32 plays on defense and seven on special teams...Recorded a solo tackle on defense.
- ►Vs. Denver (Sept. 22): Started at DE in place of an injured Montravius Adams (shoulder) and played 38 snaps, recording eight tackles (four solo), including a tackle for a loss.
- ►Vs. Philadelphia (Sept. 26): Started at DE and played 30 snaps, posting two tackles (both assisted).
- ►At Dallas (Oct. 6): Started at DE and appeared on 16 defensive plays, recording two tackles (one solo).
- ►Vs. Detroit (Oct. 14): Started at DE and played 58 snaps, posting two assisted tackles and a QB pressure.
- ►Vs. Oakland (Oct. 20): Started at DE and played 33 snaps, recording three tackles (two solo) and a QB pressure.
- ▶At Kansas City (Oct. 27): Played just 11 snaps on defense, but had one of the key plays of the game late in the third quarter when he posted his first career forced fumble and his first career fumble recovery...With the game tied at 17 and the Chiefs taking over at their own 25-yard line, punched the ball out from RB LeSean McCoy on a run up the middle, a fumble that he also recovered at the Kansas City 27, field position that the Packers would use to go ahead five plays later on a 3-yard TD pass from QB Aaron Rodgers to RB Jamaal Williams...Added an assisted tackle.
- ▶At L.A. Chargers (Nov. 3): Appeared on 29 plays on defense and nine on special teams...On the Chargers' opening drive on second-and-goal from the 9, fought off a block from C Scott Quessenberry to get to QB Philip Rivers for a shared 2-yard sack with LB Za'Darius Smith, the first sack of his career.
- ▶Vs. Carolina (Nov. 10): Started at DE and played 19 snaps on defense, posting two tackles (one solo), a sack and a QB hit...Late in the third quarter, shed a block from LG Greg Van Roten to bring down QB Kyle Allen for an 8-yard loss, the first full sack of his career.
- ► At San Francisco (Nov. 24): Started at DE and played 21 snaps. ► At N.Y. Giants (Dec. 1): Played 23 snaps on defense and registered two tackles (one solo).
- ►Vs. Washington (Dec. 8): Started at DE and appeared on 23 plays, recording seven tackles (four solo), including a stop of RB Adrian Peterson for a 1-yard loss on a run early in the second quarter.

### 13 Allen Lazard, WR, 1st Year, Iowa State

- Played in one game for the Packers last season and registered a 7-yard catch. Was signed to Green Bay's active roster from the Jacksonville Jaguars' practice squad on Dec. 18 after spending the first 15 weeks of the season on Jacksonville's practice squad.
- Entered the NFL as an undrafted free agent with the Jacksonville Jaguars in May 2018.
- Appeared in 48 games at Iowa State, finishing as the school's career leader in receptions (241), receiving yards (3,360) and 100-yard receiving games (12). Earned first-team All-Big 12 honors in 2016 and 2017.
- **2019 SEASON:** Has appeared in all 13 games with one start, seeing time on offense and special teams...Has caught 24 passes for 349 yards (14.5 avg.) and two TDs...Has one carry for 21 yards...Is tied for No. 2 on the team with seven tackles on special teams.

- ► At Chicago (Sept. 5): Appeared on 10 plays on special teams.
- ►Vs. Minnesota (Sept. 15): Played one snap on offense and nine on special teams.
- ►Vs. Denver (Sept. 22): Appeared on five snaps on offense and 12 on special teams.
- ►Vs. Philadelphia (Sept. 26): Played 14 snaps on offense and 13 on special teams.
- ► At Dallas (Oct. 6): Appeared on 17 plays on special teams and one on offense... Posted a tackle on special teams.
- ▶Vs. Detroit (Oct. 14): Saw his most significant action of the season, leading the team with a career-high four receptions for a career-best 65 yards (16.3 avg.) and a TD, with all of his catches coming in the fourth quarter...With just over nine minutes remaining in the game, made a 35-yard TD catch with CB Justin Coleman in tight coverage, hauling in the pass from QB Aaron Rodgers in the end zone for his first NFL touchdown... Added three receptions (12, 3, 15) on the Packers' game-winning drive, with the 12- and 15-yarders picking up first downs...Added a tackle on special teams.
- ▶Vs. Oakland (Oct. 20): Made his first career start, opening the game as the Packers started with three WRs, and played a career-high 51 snaps...Caught three passes for 42-yards (14.0 avg.), highlighted by a leaping 26-yard reception over CB Daryl Worley in the third quarter down to the Oakland 3-yard line, setting up a TD pass from QB Aaron Rodgers to TE Jimmy Graham on the next play.
- ►At Kansas City (Oct. 27): Played 46 snaps on offense and caught five passes for 42 yards (8.4 avg.).
- ▶At L.A. Chargers (Nov. 3): Appeared on 25 plays on offense and posted a team-high 44 yards receiving on three catches (14.7 avg.)... Added a career-best two tackles on special teams.
- ▶Vs. Carolina (Nov. 10): Played 30 snaps on offense and 11 on special teams, posting three receptions for 27 yards (9.0 avg.), his fifth straight game with three-plus catches...With just under five minutes remaining in the first quarter, made a diving catch over the middle to pick up 19 yards to the Carolina 20 on third-and-9...Added a tackle on special teams.
- ▶ At San Francisco (Nov. 24): Played 52 snaps on offense and nine on special teams...Registered a 7-yard reception and picked up 21 yards on an end around early in the second quarter on the first carry of his career.
- ▶ At N.Y. Giants (Dec. 1): Played 37 snaps and posted the first 100-yard receiving outing of his career, pacing the team with 103 yards and a TD on three receptions (34.3 avg.)...Became the first Packer to post three receptions of 20-plus yards in a game this season...On Green Bay's second play from scrimmage, came in motion and beat CB Janoris Jenkins to make a sliding catch at the New York 22 for a career-long 43-yard catch... Capped off Green Bay's second drive with a 37-yard TD catch, beating S Antoine Bethea to make the grab in the end zone...On the opening drive of the second half, found an opening over the middle to make a 23-yard grab...Also tied for the team lead with two tackles on special teams.
- ►Vs. Washington (Dec. 8): Played 34 snaps and caught two passes for 19 yards (9.5 avg.), including a 17-yard catch over the middle late in the first half on a third-and-8.

### 89 Marcedes Lewis, TE, 14th Year, UCLA

- Has played in 199 games since entering the NFL in 2006, the second most among tight ends over that span behind only Jason Witten (205).
- Appeared in 170 contests for the Jacksonville Jaguars during his 12 seasons with the team (2006-17), the third most in franchise history. Played in either 15 or 16 regular-season games in nine of his seasons in Jacksonville.
- Finished his career with the Jaguars ranked No. 3 in team history in receiving yards (4,502) and receptions (375) and No. 2 in receiving TDs (33), tops among tight ends in all three categories.
- Was named to the Pro Bowl in 2010, the first tight end in team history to be honored, after posting career highs in receptions (58), receiving yards (700) and receiving TDs (10).
- Helped block for the top four single-season rushing-yardage totals in franchise history (2006-07, 2010, 2017). In 2017, helped the Jaguars lead

the league in rushing (141.4 ypg) for the first time in franchise history.

**2019 SEASON:** Has played in all 13 games with nine starts and has posted 12 receptions for 136 yards (11.3 avg.) and a TD.

- ►At Chicago (Sept. 5): Started and played 34 snaps, hauling in two passes for 14 yards (7.0 avg.).
- ►Vs. Minnesota (Sept. 15): Started and appeared on 31 plays, helping block for the Packers' 144 rushing yards on 33 attempts (4.4 avg.).
- ►Vs. Denver (Sept. 22): Started and played 31 snaps, posting a 19-yard reception on Green Bay's opening drive of the game to the Denver 44.
- ▶Vs. Philadelphia (Sept. 26): Played 18 snaps and caught two passes for 19 yards (9.5 avg.).
- ►At Dallas (Oct. 6): Appeared on 34 plays on offense and posted two receptions for 17 yards (8.5 avg.).
- ▶Vs. Detroit (Oct. 14): Played 29 snaps and caught two passes for 50 yards (25.0 avg.), a pair of 25-yard grabs...It marked the first time he had posted two receptions of 25-plus yards in a game since Dec. 29, 2013 (at Indianapolis) when he played for the Jacksonville Jaguars...Early in the third quarter, got behind S Tavon Wilson to make a diving grab to the Detroit 38...Early in the fourth quarter, turned his route up the field and beat LB Jahlani Tavai down the sideline as he hauled in the 25-yard pass from a scrambling Aaron Rodgers to the Detroit 45.
- ►Vs. Oakland (Oct. 20): Started, appearing on 24 plays on offense and seven on special teams.
- ►At Kansas City (Oct. 27): Started and played 43 snaps, posting an 11-yard reception.
- ►At L.A. Chargers (Nov. 3): Played 19 snaps on offense and one on special teams.
- ►Vs. Carolina (Nov. 10): Started and played 38 snaps, helping to clear holes for the Packers' 163 rushing yards and three TDs on 27 carries (6.0 avg.).
- ▶ At San Francisco (Nov. 24): Appeared on 28 plays on offense.
- ►At N.Y. Giants (Dec. 1): Started and played 27 snaps, posting his first TD in a Green Bay uniform...Midway through the fourth quarter, hauled in a 1-yard pass from QB Aaron Rodgers for the score with LB Deone Bucannon in coverage.
- ▶Vs. Washington (Dec. 8): Started and played 39 snaps, making a 5-yard catch and helping to block for Green Bay's 174 yards rushing on just 28 carries (6.2 avg.).

### 70 Alex Light, T/G, 2nd Year, Richmond

- Played in three games as a rookie in 2018, seeing limited action on offense and special teams. Was inactive for 12 games (healthy scratch) and was on the reserve/suspended list for one contest.
- Saw his most significant action vs. Detroit (Dec. 30), appearing on 23 snaps at right guard in the second half.
- Started 38 of 44 games played in four seasons (2014-17) for Richmond. Was a first-team All-Colonial Athletic Association honoree as a senior in 2017.
- **2019 SEASON:** Has played in 12 games, seeing time on offense and special teams...Was inactive (healthy scratch) for one contest.
- ► At Chicago (Sept. 5): Inactive (healthy scratch).
- ▶Vs. Minnesota (Sept. 15): Played three snaps on special teams.
- ▶Vs. Denver (Sept. 22): Appeared on six plays on special teams.
- ▶Vs. Philadelphia (Sept. 26): Saw the most significant action of his career to that point on offense, appearing on the final 51 snaps at RT after starting T Bryan Bulaga departed the game in the second quarter due to a shoulder injury...Helped to protect QB Aaron Rodgers as he threw for 422 yards and two TDs on 34-of-53 passing while only being sacked once on the evening...Part of an offense that registered season highs for total net yards (491) and first downs (31).
- ► At Dallas (Oct. 6): Appeared on two plays on offense as an extra lineman and six plays on special teams.
- ►Vs. Detroit (Oct. 14): Played seven snaps on special teams and appeared on one play on offense as an extra lineman.
- ▶Vs. Oakland (Oct. 20): Took over at RT for Bulaga for the final six

- snaps of the game with the Packers holding a 42-17 lead.
- ►At Kansas City (Oct. 27): Played 16 snaps on offense, taking over for injured LT David Bakhtiari for three snaps midway through the third quarter and then for an injured Bulaga at RT for the final 13 plays.
- ► At L.A. Chargers (Nov. 3): Appeared on one play on special teams. ► Vs. Carolina (Nov. 10): Played five snaps on special teams.
- ►At San Francisco (Nov. 24): Played a career-high 71 snaps on offense, taking over at RT for Bulaga (knee) on the third series of the game.
- ►At N.Y. Giants (Dec. 1): Took over at RT for the final three snaps of the game with the Packers running out the clock...Also appeared on five plays on special teams.
- ►Vs. Washington (Dec. 8): Played the final two snaps of the game at RT as the Packers took a knee to run out the block...Also appeared on four plays on special teams.

### 63 Corey Linsley, C, 6th Year, Ohio State

- Has started at center in all 83 contests he played in since entering the league in 2014.
- Was the only player on offense to play every snap for the Packers in 2018, the third time in his career that he played 100 percent of the offensive snaps in a season (2014, 2017).
- Helped the offense average 4.51 yards per carry from 2014-18, which ranked No. 4 in the league over that span.
- Started all 16 games in 2018 and was named a Pro Bowl alternate for the first time in his career as he helped the Packers rank No. 2 in the NFL in yards per carry (5.01) and giveaways (15) and No. 1 in rushing first-down percentage (29.4).
- Started every game in 2014, becoming the first rookie center to open every game for the Packers since the league went to a 16-game schedule in 1978. Was named to the PFWA's All-Rookie team, the first Green Bay center to be honored since its inception in 1974.
- **2019 SEASON:** Has started all 13 games at C...Part of an offense that ranks tied for No. 2 in the league in red-zone TD percentage (68.2), No. 1 in zero-turnover games (eight) and No. 2 in giveaways (eight)...Has helped the offense register 14 rushing TDs this season (tied for No. 7 in the NFL).
- ► At Chicago (Sept. 5): Started at C and played all 64 snaps, helping to protect QB Aaron Rodgers as he connected on 18 of 30 passes for 203 yards and a TD with no INTs for a 91.4 rating.
- ▶ Vs. Minnesota (Sept. 15): Started at C and played all 74 snaps, helping the offense rack up 144 yards on the ground on 33 attempts (4.4 avg.), highlighted by RB Aaron Jones' 116 yards and a TD on 23 carries (5.0 avg.).
- ▶Vs. Denver (Sept. 22): Started at C and appeared on all 57 snaps, helping the Packers post their first game with zero sacks allowed since Nov. 28, 2016, at Philadelphia...Helped provide time for Rodgers to complete 17 of 29 passes for 235 yards and a TD for a 96.2 rating.
- ▶Vs. Philadelphia (Sept. 26): Started at C and played all 81 snaps, helping to protect Rodgers as he threw for 422 yards and two TDs on 34-of-53 passing...Part of an offense that registered season highs for total net yards (491) and first downs (31)...Part of a line that allowed one sack/zero sacks in back-to-back games for the first time since a three-game streak in 2016 (Weeks 12-14).
- ▶ At Dallas (Oct. 6): Started at C, but departed the game after 19 snaps due to a concussion sustained on the third offensive series, the first time he had missed a regular-season snap since Week 15 of 2016 at Chicago (missed one snap due to an equipment issue).
- ▶Vs. Detroit (Oct. 14): Started at C and played all 74 snaps, helping to clear the way for the offense to rack up a season-high 170 rushing yards on 29 carries (5.9 avg.), highlighted by RB Jamaal Williams' 104 yards on 14 attempts (7.4 avg.), the fewest carries needed by a Packer in a 100-yard rushing game since RB James Starks (10-112) vs. San Diego on Oct. 18, 2015.
- ►Vs. Oakland (Oct. 20): Started at C and played 54 of 60 snaps, coming out of the game for the final two series with the Packers holding a 42-17 lead...Helped the offense register a season-high 481 total yards.

highlighted by Rodgers' season-high 429 passing yards and five TDs with no INTs on 25-of-31 passing as he set a single-game franchise record with a perfect 158.3 passer rating...Part of a line that allowed just one sack, giving the Packers a streak of six consecutive games with two or fewer sacks allowed, the longest single-season streak by Green Bay since a 10-game streak in 2007.

▶At Kansas City (Oct. 27): Started at C and played all 69 snaps, helping to protect Rodgers as he threw for 305 yards and three TDs with no INTs on 23-of-33 passing for a 129.0 rating...Also blocked for Jones, who racked up a career-best 226 yards from scrimmage (67 rushing, 159 receiving), the fourth-best mark in team history and the top total since RB Ahman Green registered 227 scrimmage yards vs. Denver on Dec. 28, 2003.

►At L.A. Chargers (Nov. 3): Started at C and played all 54 snaps.

►Vs. Carolina (Nov. 10): Started at C and played all 68 snaps, helping the offense rush for 163 yards and three TDs on 27 carries (6.0 avg.)... Cleared holes for Jones (13-93) and Williams (13-63), the first Green Bay duo to both rush for 60-plus yards on 15 or fewer carries since RB Paul Ott Carruth and FB Gerry Ellis did so vs. Minnesota on Dec. 7, 1986... Blocked for Jones as he scored three rushing TDs, his second game this season with three-plus rushing TDs as he became the first Packer to do so since FB Jim Taylor in 1962...Part of a line that allowed only two sacks to a Carolina defense that entered the game raked No. 1 in the league in sacks.

► At San Francisco (Nov. 24): Started at C and played all 80 snaps. ► At N.Y. Giants (Dec. 1): Started at C and played all 67 snaps as the line did not allow a sack and protected Rodgers as he threw for 243 yards and four TDs on 21-of-33 passing.

▶Vs. Washington (Dec. 8): Started at C and played all 62 snaps, helping to clear the way for the Packers' season-high 174 yards rushing on 28 carries (8.4), highlighted by Jones' season-best 134 yards and a TD on just 16 attempts (8.4 avg.).

### 94 Dean Lowry, DL, 4th Year, Northwestern

- Has only missed one game in his career, appearing in 60 regular-season contests with 32 starts since entering the league in 2016.
- Saw action in all 16 games and made eight starts in 2018, setting career highs in tackles (57), solo tackles (39), sacks (three) and passes defensed (four) while also registering the first forced fumble of his career.
- Played in all 16 games with 11 starts in 2017 and registered 34 tackles (22 solo), two sacks, seven tackles for a loss, a fumble recovery for a touchdown, two passes defensed, eight QB hits and six QB pressures.
- Earned NFC Defensive Player of the Week honors vs. Tampa Bay (Week 13, 2017) after recording four tackles (all solo), a sack, a QB pressure, a QB hit and a fumble recovery he returned 62 yards for a touchdown. Became just the seventh Green Bay player (since 1982) to register a sack and a defensive TD in the same game.

**2019 SEASON:** Has started all 13 games and has recorded 51 tackles (29 solo), five tackles for a loss, a fumble recovery, nine QB hits and eight QB pressures.

- ►At Chicago (Sept. 5): Started at DE and played 47 snaps, finishing with four tackles (one solo) and a QB hit...Helped limit the Bears to just 46 rushing yards on 15 carries (3.1 avg.) with a long rush of 8 yards.
- ▶Vs. Minnesota (Sept. 15): Started at DE and appeared on 43 plays, posting three tackles (one solo), a tackle for a loss, a fumble recovery, four QB pressures and a QB hit...In the third quarter, got his hands up to break up a QB Kirk Cousins pass intended for TE Irv Smith Jr.
- ►Vs. Denver (Sept. 22): Started at DE and played 45 snaps, finishing with nine tackles (five solo), three tackles for a loss and a QB hit.
- ▶Vs. Philadelphia (Sept. 26): Started at DE and played 54 snaps, recording three tackles (all solo) and two QB hits.
- ►At Dallas (Oct. 6): Started at DE and played 32 snaps, posting two tackles (both solo), a QB hit and a QB pressure.
- ▶Vs. Detroit (Oct. 14): Started at DE and appeared on 42 plays, recording four tackles (all solo) and helping to limit the Lions to just 56 rushing yards on 20 carries (2.8 avg.) with a long run of 10 yards...Stopped RB Kerryon Johnson for no gain on a run late in the first quarter.

- ►Vs. Oakland (Oct. 20): Started at DE and played 48 snaps, recording two tackles (both solo).
- ►At Kansas City (Oct. 27): Started at DE and appeared on 38 plays, posting three tackles (two solo), two QB hits and a QB pressure.
- ►At L.A. Chargers (Nov. 3): Started at DE and played 41 snaps, finishing with three tackles (all assisted) and a QB hit.
- ►Vs. Carolina (Nov. 10): Started at DE and appeared on 35 plays, posting five tackles (three solo) and a QB pressure.
- ►At San Francisco (Nov. 24): Started at DE and played 27 snaps, recording two tackles (one solo) and a QB pressure.
- ▶ At N.Y. Giants (Dec. 1): Started at DE and played 42 snaps, finishing with six tackles (four solo) and a tackle for a loss...Early in the third quarter, stopped RB Saquon Barkley for a 2-yard loss on a run up the middle.
- ►Vs. Washington (Dec. 8): Started at DE and played 39 snaps, posting five tackles (one solo).

### 61 Cole Madison, G, 1st Year, Washington State

- Selected by the Packers in the fifth round (No. 138 overall) of the 2018 NFL Draft. Spent the 2018 season on the reserve/did not report list.
- Started all 47 games he appeared in for Washington State at right tackle, tied for the second-most starts in school history.
- Was a three-time All-Pacific-12 selection, earning second-team honors as a senior in 2017 and honorable mention as a junior and as a sophomore.
- Helped the Cougars rank in the top five in the country in passing offense in all four of his seasons, the lone FBS team to accomplish that feat from 2014-17, including No. 1 rankings in 2014-15.

2019 SEASON: Was inactive (healthy scratch) for the first 10 games... Was placed on injured reserve (knee) due to an injury sustained in practice on Nov. 20.

### 50 Blake Martinez, LB, 4th Year, Stanford

- Led the team in tackles both of the past two seasons (158 in 2017 and 147 in 2018), the first Packer to do so in back-to-back years since LB A.J. Hawk (2012-13).
- Has started all 36 games since 2017 and 45 of 49 games he has played in since entering the NFL in 2016.
- Finished No. 3 on the team with career-best five sacks in 2018, and was No. 3 on the team with 10 tackles for a loss.
- Played in 13 games with nine starts at ILB and ranked No. 5 on the team with 62 tackles (46 solo) as a rookie in 2016. Became the first Green Bay rookie to start on defense in Week 1 since LB Nick Perry in 2012.
- **2019 SEASON:** Has started all 13 games and leads the team with 168 tackles (107 solo), two sacks, five tackles for a loss, a forced fumble, a pass defensed and two QB pressures...Has led the team in tackles in 12 of 13 games this season.
- ►At Chicago (Sept. 5): Started and played all 73 snaps, finishing with a team-high 13 tackles (six solo), two tackles for a loss, a sack and a QB pressure...On the Bears' opening drive, came up the middle to sack QB Mitchell Trubisky for a 6-yard loss on third down to force a punt...Late in the first half, brought down RB Mike Davis for a 1-yard loss on a third-down screen play to force a three-and-out.
- ►Vs. Minnesota (Sept. 15): Started and appeared on all 65 plays, matching his career high with a team-best 17 tackles (career-high 14 solo).
- ►Vs. Denver (Sept. 22): Started and played all 73 snaps, pacing the team with 15 tackles (10 solo), including two tackles for a loss...Late in the first half, came up to drill RB Royce Freeman for a 4-yard loss on a swing pass from QB Joe Flacco...Late in the fourth quarter, came up to tackle RB Phillip Lindsay for a 4-yard loss on a screen pass.
- ► Vs. Philadelphia (Sept. 26): Started and played all 62 snaps, pacing the team with 17 tackles (13 solo) to match his career high...Stopped RB Miles Sanders for no gain on a second-quarter run.
- ►At Dallas (Oct. 6): Started and was one of only two defenders (S Adrian Amos) to play all 72 snaps...Led the team with 11 tackles (eight solo).
- ►Vs. Detroit (Oct. 14): Started and played all 59 snaps, joining Amos as the only players on Green Bay's defense to do so...Registered six tackles

(four solo) and helped to limit the Lions to just 56 rushing yards on 20 carries (2.8 avg.) with a long run of 10 yards.

▶Vs. Oakland (Oct. 20): Started and played all 62 snaps, one of four Green Bay defensive players to do so, and registered a career-high 20 tackles (10 solo) and a forced fumble...It marked the most tackles by a Packer in a game since LB Desmond Bishop registered 20 tackles vs. St. Louis on Oct. 16, 2011...Made a key play late in the first half, hitting QB Derek Carr on a scramble as he tried to extend the ball out to the pylon before Carr fumbled the ball out of bounds in the end zone to give Green Bay the ball at the 20.

►At Kansas City (Oct. 27): Started and played all 59 snaps despite playing with a club cast on his injured hand, pacing the team with nine tackles (four solo).

►At L.A. Chargers (Nov. 3): Started and played 70 of 71 snaps, leaving the game for one play due to injury...Led the team with 13 tackles (eight solo).

►Vs. Carolina (Nov. 10): Started and appeared on all 73 plays, pacing the team with 12 tackles (eight solo).

►At San Francisco (Nov. 24): Started and played all 48 snaps, finishing with a team-high eight tackles (five solo) and a sack...On the final play of the first quarter, came through unblocked off the left end to sack QB Jimmy Garoppolo for a 7-yard sack on third down to force a San Francisco punt.

►At N.Y. Giants (Dec. 1): Started and played 59 of 67 snaps, leading the team with 11 tackles (seven solo).

▶Vs. Washington (Dec. 8): Started and played all 65 snaps, pacing the team with 16 tackles (10 solo) while adding a pass defensed...Broke up a short pass from QB Dwayne Haskins Jr. intended for WR Steven Sims Jr. in the second quarter.

### 62 Lucas Patrick, G, 3rd Year, Duke

- Appeared in a career-high 14 contests with a career-best four starts in 2018, opening two games at left guard and two at right guard.
- Played in 12 games with two starts in 2017, opening at LG in Week 4 vs.
   Chicago and at RG in Week 17 at Detroit.
- Spent the entire 2016 season on Green Bay's practice squad. Was originally signed by the Packers as an undrafted free agent on June 1, 2016, after participating in Green Bay's rookie camp that May on a tryout basis. **2019 SEASON:** Has played in 11 games and was inactive (healthy scratch) for one contest...Dressed, but did not play in one game.
- ▶ At Chicago (Sept. 5): Appeared on two plays on special teams.
- ▶Vs. Minnesota (Sept. 15): Inactive (healthy scratch).
- ►Vs. Denver (Sept. 22): Played six snaps on special teams and one on offense as an extra lineman.

►Vs. Philadelphia (Sept. 26): Appeared on two plays on offense as an extra lineman and five on special teams.

▶At Dallas (Oct. 6): Saw his most significant action of the season, playing the final 55 snaps of the game at center after Corey Linsley departed after the third offensive series due to a concussion...Helped to clear the way for RB Aaron Jones' career-high 182 yards from scrimmage (107 rushing, career-best 75 receiving) along with four rushing TDs as Jones matched the single-game franchise record for rushing TDs...Helped the offense control the clock for 36:43, the Packers' top mark in a 60-minute game since Week 1 of 2017 vs. Seattle (39:13).

▶Vs. Detroit (Oct. 14): Appeared on seven plays on special teams.

▶Vs. Oakland (Oct. 20): Took over at C for Linsley for the final six snaps of the game with the Packers holding a 42-17 lead.

► At Kansas City (Oct. 27): Played five snaps on special teams.

► At L.A. Chargers (Nov. 3): Appeared on one play on special teams. ► Vs. Carolina (Nov. 10): Played two snaps as an extra lineman and played five snaps on special teams.

►At San Francisco (Nov. 24): Dressed, but did not see any action.

►At N.Y. Giants (Dec. 1): Appeared on two plays on offense as an extra lineman and five snaps on special teams.

▶Vs. Washington (Dec. 8): Took over at RG for the final two snaps of

the game with the Packers taking a knee to run out the clock.

### 25 Will Redmond, S, 4th Year, Mississippi State

- Played in five games for the Packers in 2018, seeing time on defense and special teams, and posted one tackle on special teams.
- Originally selected by the San Francisco 49ers in the third round of the 2016 NFL Draft with the No. 68 overall selection. Spent his entire rookie season on injured reserve (knee) and the first eight games of the 2017 season on injured reserve (ankle).
- Spent time on the Kansas City Chiefs' practice squad in 2017.

**2019 SEASON:** Has appeared in 11 games with four starts and has posted 30 tackles (23 solo) and a pass defensed...Leads the team with nine tackles on special teams...Was inactive for two contests.

► At Chicago (Sept. 5): Played 17 snaps on special teams.

►Vs. Minnesota (Sept. 15): Appeared on 12 plays on defense and 16 on special teams.

►Vs. Denver (Sept. 22): Played 27 snaps on defense and recorded four tackles (two solo).

►Vs. Philadelphia (Sept. 26): Made his first NFL start, opening as a third safety and appearing on 26 snaps on defense before departing the game (concussion)...Led the secondary with a career-high eight tackles (seven solo).

▶ At Dallas (Oct. 6): Saw significant action, appearing on 55 of 72 snaps and posting five tackles (all solo), including a tackle for a loss... Midway through the third quarter, came up to bring down RB Ezekiel Elliott for a 2-yard loss on a first-down run at the Green Bay 7...Also led the team with a career-high three tackles on special teams, including a stop of WR Tavon Austin for a 1-yard loss on a first-quarter punt return.

▶Vs. Detroit (Oct. 14): Started and played 57 of 59 snaps, recording two tackles (one solo) and a pass defensed...With the Packers trailing, 22-20, broke up QB Matthew Stafford's deep pass intended for WR Marvin Jones midway through the fourth quarter.

▶Vs. Oakland (Oct. 20): Started and played all 62 snaps, one of four Green Bay defensive players to do so, and matched his career high with eight tackles (six solo)...Made a key tackle late in the first half, hustling down the middle of the field to trip up TE Darren Waller at the Green Bay 3...Two plays later, QB Derek Carr fumbled the ball out of bounds in the end zone for a touchback.

► At Kansas City (Oct. 27): Started as the third safety and played 10 snaps...Also appeared on 19 plays on special teams.

▶At L.A. Chargers (Nov. 3): Played 22 snaps on defense and 17 on special teams...Recorded three tackles (two solo) on defense and led the team with three tackles on special teams, matching his career high.

►Vs. Carolina (Nov. 10): Played five snaps on defense and 12 on special teams...Registered a tackle on special teams.

►At San Francisco (Nov. 24): Inactive.

►At N.Y. Giants (Dec. 1): Inactive (foot).

►Vs. Washington (Dec. 8): Appeared on 16 plays on special teams and led the team with two tackles.

### 12 Aaron Rodgers, QB, 15th Year, California

- Ranks No. 1 in NFL history (min. 1,500 attempts) in career passer rating (103.0), interception percentage (1.38) and TD/INT ratio (4.40, 361/82).
- Set an NFL single-season record in 2018 with his interception percentage of 0.34 (two INTs on 597 attempts), besting the previous mark held by Chiefs QB Damon Huard (0.41 in 2006). Also set a league record last season for consecutive passing attempts without an INT (402).
- Has posted seven seasons (2009, 2011-12, 2014-16, 2018) with 500-plus passing attempts and eight or fewer INTs, the most in NFL history ahead of Patriots QB Tom Brady (four), Redskins QB Alex Smith (two), Falcons QB Matt Ryan (two) and nine QBs (one).
- Has been named the NFL's Most Valuable Player by *The Associated Press* twice in his career (2011, 2014), one of only eight players in league history to win the award multiple times.
- Has been selected to the Pro Bowl in seven of the last 10 seasons (2009,

2011-12, 2014-16, 2018).

- Is the only quarterback in league history to record a 100-plus passer rating in six consecutive seasons (2009-14), with no other QB doing so in more than four straight seasons.
- Is one of only three QBs in NFL history with 40,000-plus passing yards and 3,000-plus rushing yards (Fran Tarkenton, John Elway).
- In 171 career regular-season starts (since 2008), has posted 59 games with 300-plus passing yards (No. 5 in the NFL over that span), 106 without an interception (No. 1, min. 15 attempts) and 90 with a 100-plus passer rating (No. 2).
- In the franchise record books, holds seven of the top eight single-season marks for passer rating (2009-14, 2016), four of the top six for passing TDs (2011-12, 2014, 2016), six of the top seven for completion percentage (2010-14, 2016) and five of the top seven for passing yards (2009, 2011, 2014, 2016, 2018).

2019 SEASON: Has started all 13 games and has completed 284 of 441 passes (64.4 pct.) for 3,260 yards and 23 TDs with two INTs for a 102.0 rating...Has eclipsed the 3,000-yard passing mark for the 10th time in his career, No. 2 in team history behind only QB Brett Favre (16)...Ranks No. 1 in the league in interception percentage (0.45), No. 8 in passing TDs, No. 9 in passing rating, tied for No. 9 in completions and No. 11 in passing yards...Ranks No. 1 in the NFL in zero-INT games (min. 15 att.) with 11... Has completed 11 passes of 40-plus yards on the season, which ranks No. 5 in the NFL...Has completed a pass of 25-plus yards to 11 different players this season, the most by an NFL team this season and tied for the most in a season in team history (1988 and 2018)...Has rushed for 162 yards and a TD on 38 carries (4.3 avg.).

- ▶At Chicago (Sept. 5): Connected on 18 of 30 passes (60.0 pct.) for 203 yards and a TD with no INTs for a 91.4 rating...On Green Bay's first offensive play of the second quarter, found WR Marquez Valdes-Scantling on a deep pass down the middle of the field for a 47-yard gain to the Chicago 27...Three plays later, connected with TE Jimmy Graham for an 8-yard TD pass...Added 8 rushing yards on three carries (2.7 avg.).
- ▶Vs. Minnesota (Sept. 15): Completed 22 of 34 passes for 209 yards and two TDs with no INTs for a 101.2 rating...Posted a perfect 158.3 passer rating in the first quarter for the eighth time in his career as a starter, connecting on 9 of 10 passes for 134 yards and two TDs.
- ▶Vs. Denver (Sept. 22): Threw for 235 yards and a TD on 17-of-29 passing (58.6 pct.) for a 96.2 rating...It marked his seventh straight game without an INT at Lambeau Field as he brought his streak of passing attempts without an INT at home to 253...On Green Bay's opening drive, found Valdes-Scantling down the middle of the field for a 40-yard TD pass after the Broncos jumped offside.
- ▶Vs. Philadelphia (Sept. 26): Threw for a season-high 422 yards and two TDs with one INT on 34-of-53 passing (64.2 pct.) for a 93.4 rating...It marked his eighth career 400-yard game, further extending his franchise mark...Moved past Tarkenton (342) for No. 9 in NFL history for the most career TD passes on his TD throw to WR Geronimo Allison in the second quarter...Connected with Allison on a 19-yard TD over the middle with nine seconds remaining in the first half...Finished the first half with 241 passing yards and a TD on 16-of-22 passing (123.5 rating), his most passing yards in a first half since Dec. 24, 2016, vs. Minnesota (268)....Led the Packers with 46 rushing yards on five carries (9.2 avg.), picking up first downs on three of the carries.
- ▶At Dallas (Oct. 6): Connected on 22 of 34 passes (64.7 pct.) for 238 yards and an 85.2 rating...Completed passes to nine different players, a season high...Posted four completions of 20-plus yards for the third straight game, with each one going to a different player (23-yarder to Graham, 23-yarder to TE Robert Tonyan, 22-yarder to RB Aaron Jones, 22-yarder to Allison).
- ▶Vs. Detroit (Oct. 14): Threw for 283 yards and two TDs with one INT on 24-of-39 passing (61.5 pct.) for a 90.0 rating...Threw a 5-yard TD pass to RB Jamaal Williams in the second quarter and a 35-yarder to WR Allen Lazard in the fourth quarter...Led the Packers on two scoring drives in the fourth quarter, the first a seven-play, 79-yard drive that was capped

off with the TD pass to Lazard and the second a 14-play, 77-yard gamewinning drive that ran out the final 6:46 and was capped off with K Mason Crosby's 23-yard FG as time expired...Posted a 12-yard run on that final drive as he went over 3,000 rushing yards for his career, becoming the 13th player in team history eclipse the 3,000-yard mark.

▶Vs. Oakland (Oct. 20): Set a single-game franchise record (min. 15 att.) with a perfect 158.3 passer rating after connecting on 25 of 31 passes (80.6 pct.) for 429 yards and five TDs with no INTs, eclipsing the previous franchise mark of 155.4 by him at Cleveland in 2009...Also posted a rushing TD (3-varder in the third quarter), making him just the second QB in NFL history (Redskins QB Mark Rypien; Nov. 10, 1991) to throw for 400plus yards with five-plus passing TDs, a rushing TD and no INTs...Posted the third-most passing yards in a game with a perfect passer rating (since 1950)...His fourth TD pass of the day (3-yarder to TE Jimmy Graham in the third quarter) was the 350th of his career as he reached the mark in his 172nd career game, the fastest to 350 TD passes in NFL history (Saints QB Drew Brees, 180 games)...His average of 13.84 yards per attempt was a single-game career high (min. 15 att.) and was the best by a Green Bay QB since Brett Favre registered a 14.52-yard average (363 yards on 25 att.) at Indianapolis on Nov. 16, 1997...His 13.84-yard average was the best in team history in a game with 30-plus attempts...Posted his 22nd career game with four-plus TD passes, moving into the No. 5 spot in NFL history as he moved past Dolphins QB Dan Marino (21)...Threw TD passes to two different RBs (21-yarder to Jones in the first quarter, 2-yarder to Williams in the second quarter) for the first time in his career...Threw a 20-plus-yard completion to six different players on the afternoon, the most in a game by the Packers since Dec. 12, 1983, at Tampa Bay (also six players)...Completed a career-high nine passes of 20-plus vards, the most by a Green Bay QB since Favre had nine at Oakland on Dec. 22, 2003...Threw a 74-yard TD pass to Valdes-Scantling in the fourth quarter, his 18th TD pass of 70-plus yards since 2008, the most in the league over that span... Led the Packers on six TD drives on the eight series that he played... Earned NFC Offensive Player of the Week honors for his performance, his franchise-record 17th time winning the award.

► At Kansas City (Oct. 27): Threw for 305 yards and three TDs with no INTs on 23-of-33 passing (69.7 pct.) for a 129.0 rating, giving him backto-back games with 300-plus passing yards, three-plus passing TDs and no INTs for the sixth time in his career (no other QB in team history has done it once)...All three of his TD passes went to RBs (two to Jones, one to Williams), the first time the Packers had three TD passes to RBs in a single game since Favre threw two to RB Edgar Bennett and one to RB Dorsey Levens vs. Chicago on Nov. 12, 1995... It gave him TD passes to two different RBs for the second straight game after never doing it in his first 171 career starts...Added 29 rushing yards on six carries (4.8 avg.), including scrambles of 15 and 9 yards over a three-play span on the Packers' TD drive that was capped off with his 3-vard TD pass to Williams that gave Green Bay a 24-17 lead early in the fourth guarter...On the third-and-1 play from the 3, threw the ball off his back foot as he was under heavy pressure from DE Emmanuel Ogbah and DT Derrick Nnadi, finding Williams in the back right corner of the end zone for the score...After the Chiefs tied the game at 24 with just over nine minutes remaining, connected with a split-out Jones on a screen that he took 67 yards for what proved to be the game-winning TD, giving Rodgers a TD pass of 65-plus yards in the fourth quarter of back-to-back games as he became the first Packers QB to do so since Arnie Herber in 1935.

- ▶ At L.A. Chargers (Nov. 3): Completed 23 of 35 passes (65.7 pct.) for 161 yards and a TD for an 85.5 passer rating...Threw a 10-yard TD pass to Williams in the fourth quarter and then ran it in for the two-point conversion, giving him three career two-point conversions to tie for the most in team history (since 1994) with WRs Greg Jennings and Davante Adams.
- ▶Vs. Carolina (Nov. 10): Connected on 17 of 29 passes (58.6 pct.) for 233 yards with no INTs for an 84.4 rating...Led the Packers on three drives of 75-plus yards, with two of them resulting in TDs...Matched his season high with three completions of 35-plus yards (48-yarder to Graham, 38-and 37-yarders to Adams).

►At San Francisco (Nov. 24): Completed 20 of 33 passes for 104 yards with one TD and no INTs for a 75.8 rating...Threw a 2-yard TD pass to WR Davante Adams on a jet flip late in the third quarter.

▶ At N.Y. Giants (Dec. 1): Threw for 243 yards and four TDs with no INTs on 21-of-33 passing (63.6 percent), his sixth straight game without throwing an INT...It marked his 23rd career game with four-plus TD passes as he moved into a tie with Favre for the No. 4 spot in NFL history behind only Peyton Manning (35), Drew Brees (34) and Tom Brady (29)...Threw TD passes of 8 and 17 yards to Adams, a 37-yarder to Lazard, and a 1-yard score to TE Marcedes Lewis...Rushed for 24 yards on three carries (8.0 avg.), highlighted by a 15-yard scramble on third-and-5 in the first guarter. ▶Vs. Washington (Dec. 8): Completed 18 of 28 passes for 195 yards and a TD with no INTs for a 96.6 rating...Posted his seventh straight game without an INT as he brought his streak of attempts without an INT to 232, the third-longest streak of his career (402 in 2018, 251 in 2016-17)... Found TE Robert Tonyan for a 12-yard TD in the back of the end zone late in the first guarter...Connected with Jones on a 25-yard pass midway through the fourth quarter with the Packers holding a 17-9 lead, picking up a third-and-14 with the pass on a drive that would be capped off with a 33-yard Mason Crosby FG to extend Green Bay's lead...Rushed for 16 yards on five carries (3.2 avg.).

### 26 Darnell Savage, S, Rookie, Maryland

- Earned All-Big Ten honors from media and coaches in each of his final two years, being named honorable mention in 2017 and second team in 2018. Started all 36 games over his final three seasons at Maryland.
- In 2018, ranked No. 2 in the Big Ten, trailing only teammate LB Tre Watson (five), and No. 13 in the country with four interceptions.
- Led the team with a career-high 11 passes defensed and tied for the team lead with three interceptions as a junior in 2017.
- Set career highs with 59 tackles and 45 solo tackles as a sophomore in 2016 and as a junior in 2017.

**2019 SEASON:** Has started all 11 games he has appeared in and has recorded 50 tackles (36 solo), two interceptions, a team-high two forced fumbles, six passes defensed, a QB hit and two QB pressures...Was inactive (ankle) for two contests (Weeks 6-7).

▶ At Chicago (Sept. 5): Started and played all 73 snaps, becoming the first rookie safety to start for the Packers in Week 1 since Morgan Burnett in 2010...Registered three tackles (all solo), a pass defensed, a QB pressure and a QB hit...Late in the first half, broke up a QB Mitchell Trubisky pass over the middle intended for WR Allen Robinson on third down to force a Chicago punt.

▶Vs. Minnesota (Sept. 15): Started and played all 65 snaps, leading the secondary with seven tackles (six solo) along with a forced fumble and two passes defensed...Posted his first forced fumble as a pro when he punched the ball out from QB Kirk Cousins at the end of his 11-yard scramble late in the first quarter, a fumble that the Vikings recovered...Late in the first half, got a hand in to break up Cousins' pass over the middle intended for WR Stefon Diggs, deflecting the ball into the arms of LB Preston Smith for the interception to the Minnesota 47.

▶Vs. Denver (Sept. 22): Started and appeared on all 73 snaps, posting seven tackles (five solo), a QB pressure and his first interception as a pro... Late in the third quarter, came up to make a diving interception of an errant throw by QB Joe Flacco at the Green Bay 28.

►Vs. Philadelphia (Sept. 26): Started and played all 62 snaps, finishing with three tackles (all solo).

►At Dallas (Oct. 6): Started, but was limited to just 19 snaps after sustaining an ankle injury in the second quarter that prevented him from returning to the game...Posted four tackles (all assisted).

►Vs. Detroit (Oct. 14): Inactive (ankle).

►Vs. Oakland (Oct. 20): Inactive (ankle).

► At Kansas City (Oct. 27): Started and played all 59 snaps in his first game back from an ankle injury...Registered five tackles (all solo).

► At L.A. Chargers (Nov. 3): Started and played all 71 snaps, joining S Adrian Amos as the only Green Bay defensive players to do so...Recorded

four tackles (three solo).

►Vs. Carolina (Nov. 10): Started and appeared on all 73 snaps, posting seven tackles (four solo) and a pass defensed.

► At San Francisco (Nov. 24): Started and played 46 of 48 snaps, finishing with six tackles (four solo).

▶At N.Y. Giants (Dec. 1): Started and played all 67 snaps, recording three tackles (two solo) and an interception...Early in the fourth quarter, picked off QB Daniel Jones' overthrown pass intended for WR Sterling Shepard over the middle, returning the pick 28 yards to the New York 38.

▶Vs. Washington (Dec. 8): Started and played all 65 snaps, posting a solo tackle and a forced fumble...On Washington's opening drive of the second half, came up to punch the ball out from RB Chris Thompson after he made the catch on a screen pass, a fumble that was recovered by the Redskins.

### 6 JK Scott, P, 2nd Year, Alabama

- Averaged 44.7 yards per punt as a rookie in 2018, the third-best single-season mark (min. 35 punts) in team history behind only Tim Masthay (45.6 in 2011) and Craig Hentrich (45.0 in 1997).
- Became the first punter in team history to register a punt of 58-plus yards in each of his first three NFL games and was the first NFL punter to do so since Redskins P Tress Way in 2014.
- Holds University of Alabama records for career punting yards (11,074), attempts (243) and average yards per punt (45.6).
- Selected to an All-America team in three of his four seasons at Alabama, earning first-team honors in 2014 and second-team honors in '16 and '17.

**2019 SEASON:** Has appeared in all 13 games and has posted a 44.7-yard gross average and a 40.7-yard net average on 60 punts with 23 inside the 20...Has posted the most punts inside the 20 by a Packer since Masthay recorded 30 in 2012.

▶At Chicago (Sept. 5): Punted a career-high nine times on the evening posting a 47.6-yard gross average and a 43.6-yard net average with a career-best five punts placed inside the 20...Became the first Packers punter to register five punts inside the 20 since Tim Masthay did so vs. Minnesota on Oct. 2, 2014...Posted a pair of 63-yard punts, including one with under two minutes remaining in the game that put the ball at the Chicago 10 after the Bears were called for a holding on the return.

► Vs. Minnesota (Sept. 15): Punted eight times on the afternoon (47.6-yard gross average, 42.0-yard net average) with one inside the 20.

▶Vs. Denver (Sept. 22): Set single-game career highs (min. four att.) with a 53.0-yard gross average and a 47.3-yard net average with three of his four punts placed inside the 20...Boomed a 66-yard punt in the third quarter, the second-longest punt of his career behind only his 67-yarder at Seattle (Nov. 15, 2018).

► Vs. Philadelphia (Sept. 26): Posted a 41.5-yard gross and net average on two punts, placing one inside the 20.

►At Dallas (Oct. 6): Punted six times and registered a gross average of 49.5 yards and a net average of 46.5 yards with two inside the 20...His net average was the best by a Packers punter in a game with six-plus punts since Hentrich recorded a 47.3-yard net average on six punts vs. the N.Y. Jets on Nov. 13, 1994.

▶Vs. Detroit (Oct. 14): Posted a gross and net average of 51.7 yards on his three punts with one inside the 20...His net average was the best by a Green Bay punter in a game with three-plus punts since Masthay posted a 55.3-yard net average on three punts at Minnesota on Oct. 23, 2011.

►Vs. Oakland (Oct. 20): Registered a 55.3-yard gross average with a net average of 39.7 yards on three punts with one inside the 20...All three of his punts went for 50-plus yards (52, 57, 57).

► At Kansas City (Oct. 27): Punted three times on the evening, posting a 35.3-yard gross average and a 29.3-yard net average with one punt inside the 20.

►At L.A. Chargers (Nov. 3): Posted a 37.6-yard gross average and a 37.4-yard net average on five punts with two inside the 20.

►Vs. Carolina (Nov. 10): Posted a 35.3-yard gross and net average on four punts with two of them placed inside the 20.

► At San Francisco (Nov. 24): Punted six times on the evening, post-

ing a 37.2-yard gross average and a 34.8-yard net average.

►At N.Y. Giants (Dec. 1): Posted a 46.7-yard gross average and a 42.7-yard net average on three punts with two inside the 20.

▶Vs. Washington (Dec. 8): Placed two of his four punts inside the 20 and recorded a 40.3-yard gross average and a 33.8-yard net average.

### 91 Preston Smith, LB, 5th Year, Mississippi State

- Is the only player in the NFL to register 25-plus sacks, five-plus interceptions and five-plus forced fumbles since 2015.
- Played in all 64 games with 50 starts for the Washington Redskins from 2015-18, including starts in all 48 games over the last three seasons.
- With two seasons with eight sacks (2015 and 2017), was tied for the third-most seasons by a LB with eight-plus sacks from 2015-18 (Ryan Kerrigan and Von Miller: four), according to pro-football-reference.com.
- His 24½ sacks were the second most among Washington players from 2015-18 (Kerrigan, 46½).
- **2019 SEASON:** Has started all 13 games and has registered 64 tackles (39 solo), a team-leading and career-high 11½ sacks, an interception, a forced fumble, two passes defensed, 27 QB hits (No. 2 on the team) and 31 QB pressures (No. 2 on the team)...Ranks No. 6 in the league in sacks...Is tied for No. 1 in the league in third-down sacks with seven...Has posted four games with 1½-plus sacks, tied for No. 1 in the NFL...Joins LB Za'Darius Smith as the only teammate duo in the league this season with 10-plus sacks each...The duo joins DE Reggie White and LB Bryce Paup (1993) as the only tandem in team history (since 1982) to both register a double-digit sack total in the same season.
- ►At Chicago (Sept. 5): Started and played 72 of 73 snaps, finishing with eight tackles (three solo), a team-high 1 sacks, a pass defensed, two QB pressures and five QB hits...On the Bears' first drive, batted down a QB Mitchell Trubisky pass intended for WR Allen Robinson...Early in the third quarter, posted a shared zero-yard sack of Trubisky with DL Kenny Clark to force a three-and-out...Sealed the win with a fourth-down sack with just over a minute remaining in the game, running a stunt with LB Za'Darius Smith to beat LG Cody Whitehair on his way to bringing down Trubisky for an 11-yard loss.
- ▶Vs. Minnesota (Sept. 15): Started and played 57 of 65 snaps, posting four tackles (three solo), an interception, four QB pressures and three QB hits...Late in the first half, made an interception after S Darnell Savage got a hand in to break up QB Kirk Cousins' pass over the middle intended for WR Stefon Diggs, snaring the deflected pass and taking it 5 yards to the Minnesota 47...It gave him at least one interception in each of the last four seasons, one of only three NFL linebackers to accomplish that feat (Jamie Collins, C.J. Mosley)...Early in the third quarter on a third-and-12, fought off two blocks and drilled RB Dalvin Cook out of bounds a yard short of the first-down marker to force a three-and-out.
- ▶Vs. Denver (Sept. 22): Started and appeared on 63 of 73 plays, matching his career high with three sacks (at Philadelphia, Dec. 26, 2015)...On Denver's opening drive, fought off a block from RT Elijah Wilkinson to get to QB Joe Flacco for a 4-yard sack to force a three-and-out after the Broncos began the drive at the Green Bay 43...Late in the first half, blew by Wilkinson to sack Flacco for a 7-yard loss as he punched the ball out, a fumble that was recovered by LB Rashan Gary at the Denver 5 that set up a Green Bay TD...Beat Wilkinson again late in the fourth quarter to bring down Flacco for a 6-yard sack to force a turnover on downs... Finished with six tackles (four solo), three QB pressures and a QB hit... Earned NFC Defensive Player of the Week honors for his performance.
- ►Vs. Philadelphia (Sept. 26): Started and played 52 of 62 snaps, posting three tackles (one solo), two QB pressures and a team-high three QB hits.
- ►At Dallas (Oct. 6): Started and played 54 of 71 snaps, finishing with four tackles (three solo), a sack, four QB hits and three QB pressures... Midway through the second quarter, made an inside move to quickly beat RT La'el Collins on his way to a 3-yard sack of QB Dak Prescott on third down to force a Dallas punt...Late in the third quarter, got a hand up to break up Prescott's pass intended for WR Michael Gallup.
- ▶Vs. Detroit (Oct. 14): Started and appeared on 53 of 59 plays, record-

- ing five tackles (two solo), 1½ sacks and a QB hit...Early in the third quarter, came around the left end to sack QB Matthew Stafford along with LB Kyler Fackrell for a 9-yard loss to force a three-and-out for the Lions...Later in the third quarter, got a great jump and beat RT Rick Wagner to quickly sack Stafford for an 8-yard loss on third down to force a punt.
- ▶Vs. Oakland (Oct. 20): Started and played 44 snaps, finishing with two tackles (one solo), a QB hit and a QB pressure.
- ► At Kansas City (Oct. 27): Started and played 45 snaps, posting five tackles (four solo), two QB hits and two QB pressures.
- ► At L.A. Chargers (Nov. 3): Started and played 56 snaps, recording a career-high nine tackles (six solo), a sack and three QB pressures...Late in the first quarter, beat RT Trey Pipkins III to bring down QB Philip Rivers for a 9-yard sack.
- ▶Vs. Carolina (Nov. 10): Started and played 62 snaps, matching his career high with nine tackles (seven solo) along with two sacks, two QB hits and two QB pressures...On a third-and-7 in the second quarter, blew by LT Dennis Daley to bring down QB Kyle Allen for a 7-yard sack... Midway through the fourth quarter, beat LT Taylor Moton to get to Allen for another third-down sack, this time for an 11-yard loss on third-and-8... On the final play of the game, went low to make a tackle of RB Christian McCaffrey for just a 1-yard gain on second-and-goal from the 2 to seal the Packers' 24-16 win.
- ►At San Francisco (Nov. 24): Started and played 40 of 48 snaps, finishing with four tackles (two solo), a half-sack and a QB pressure...Freed himself from a RT Mike McGlinchey block early in the third quarter for a shared 9-yard sack of QB Jimmy Garoppolo with Za'Darius Smith.
- ► At N.Y. Giants (Dec. 1): Started and played 57 of 67 snaps, posting two tackles (one solo), four QB pressures and two QB hits.
- ▶Vs. Washington (Dec. 8): Started and appeared on 59 of 65 plays, recording three tackles (two solo), a sack, four QB pressures and three QB hits...Early in the second quarter, knocked back LT Donald Penn on his way to bringing down QB Dwayne Haskins Jr. for a 5-yard sack on third down to force a Washington punt.

### 55 Za'Darius Smith, LB, 5th Year, Kentucky

- Appeared in all 16 games with a career-high eight starts for the Ravens in 2018 and posted a career-best 45 tackles (26 solo) and a career-high and team-leading 8½ sacks for a Baltimore defense that finished No. 1 in the NFL in overall defense (292.9 ypg) and No. 2 in scoring defense (17.9 ppg)
- According to Sportradar, ranked No. 3 among NFL linebackers with 25 QB hits and was tied for No. 6 in total pressures (sacks/hurries/knockdowns) with 35 in 2018.
- Of his 18½ sacks with Baltimore, 12½ came on third down, the most on the Ravens from 2015-18.
- During his four seasons in Baltimore (2015-18), helped the Ravens rank in the top five in the league in overall defense (No. 3, 319.4 ypg), run defense (No. 2, 96.8 ypg) and scoring defense (No. 5, 20.5 ppg) over that span.
- **2019 SEASON:** Has started all 13 games and has posted 64 tackles (36 solo), a career-high 10 sacks (No. 2 on the team), a team-best 43 QB hits and a team-high 50 QB pressures...Ranks tied for No. 9 in the league in sacks...Has posted four games with 1½-plus sacks, tied for No. 1 in the NFL...Joins LB Preston Smith as the only teammate duo in the league this season with 10-plus sacks each...The duo joins DE Reggie White and LB Bryce Paup (1993) as the only tandem in team history (since 1982) to both register a double-digit sack total in the same season.
- ► At Chicago (Sept. 5): Started and played 67 of 73 snaps, posting five tackles (four solo), a sack, a team-best four QB pressures and a team-high six QB hits...Late in the second quarter, drove back RT Bobby Massie to get to QB Mitchell Trubisky for a 1-yard sack, his first in a Green Bay uniform.
- ►Vs. Minnesota (Sept. 15): Started and appeared on 56 of 65 defensive plays, finishing with seven tackles (three solo), a team-high six QB pressures and two QB hits.
- ▶ Vs. Denver (Sept. 22): Started and played 59 of 73 snaps, finishing with five tackles (two solo), seven QB pressures, two QB hits and two

sacks, the fourth game of his career with two-plus sacks...On a third-and-goal from the 2 late in the first half, beat LT Garett Bolles to bring down QB Joe Flacco for a 10-yard sack as the Broncos were forced to settle for a field goal...On the final play of the game, shed a block from LG Dalton Risner to bring down Flacco for a 12-yard sack.

- ►Vs. Philadelphia (Sept. 26): Started and played 47 of 62 snaps, recording an assisted tackle, two QB pressures and a QB hit.
- ▶At Dallas (Oct. 6): Started and played 52 of 71 snaps, posting four tackles (three solo), two sacks, a team-high six QB hits and three QB pressures...In the first quarter, drove back LT Cameron Fleming on his way to a 10-yard sack of QB Dak Prescott on third down to force a Dallas punt... On a second-and-goal from the Green Bay 9 in the third quarter, tossed aside Fleming to get to Prescott as he tripped him up for a 9-yard sack.
- ▶Vs. Detroit (Oct. 14): Started and played 50 of 59 snaps, tying for the team lead with seven tackles (three solo) while adding a sack, five QB pressures and three QB hits...Late in the first half on a third-and-13, beat LG Kenny Wiggins and then shed a block from RB Kerryon Johnson to get to QB Matthew Stafford for a 5-yard sack to force a punt.
- ►Vs. Oakland (Oct. 20): Started and played 49 snaps, posting four tackles (two solo), three QB pressures and a QB hit.
- ▶ At Kansas City (Oct. 27): Started and appeared on 46 plays, recording three tackles (two solo), two sacks, three QB hits and a QB pressure... On the first play of the second quarter, blew by LT Cam Erving to get to QB Matt Moore for a 6-yard sack...On the Chiefs' first drive of the second half, beat LG Martinas Rankin to bring down Moore for a 12-yard sack on third-and-7 and force a Kansas City punt.
- ▶At L.A. Chargers (Nov. 3): Started and played 56 snaps, finishing with a career-high 10 tackles (five solo), a sack, two QB hits and two QB pressures...On the Chargers' opening drive on second-and-goal from the 9, drove back RT Sam Tevi to get to QB Philip Rivers for a shared 2-yard sack with DL Tyler Lancaster.
- ►Vs. Carolina (Nov. 10): Started and played 64 snaps, posting season highs for QB hits (eight) and QB pressures (seven) along with two tackles (one solo).
- ▶At San Francisco (Nov. 24): Started and played 40 of 48 snaps, finishing with seven tackles (five solo), 1½ sacks, two QB pressures and a QB hit...Early in the second quarter, drove back LT Justin Skule to get to QB Jimmy Garoppolo for a 10-yard sack...Shed a block from Skule early in the third quarter for a shared 9-yard sack of Garoppolo with Preston Smith...Posted an additional tackle for a loss in the first quarter when he brought down RB Tevin Coleman after Coleman recovered a Garoppolo fumble at the Green Bay 47.
- ►At N.Y. Giants (Dec. 1): Started and played 58 of 67 snaps, posting four tackles (two solo), a tackle for a loss, five QB pressures and a teamhigh six QB hits...Brought down QB Daniel Jones for a 4-yard loss in the third quarter on a run up the middle.
- ▶Vs. Washington (Dec. 8): Started and appeared on 61 of 65 plays, recording five tackles (four solo), a tackle for a loss, a forced fumble, three QB pressures and two QB hits...In the second quarter, came up the middle to drill RB Adrian Peterson in the backfield and force a fumble, one that was recovered by Peterson at the Green Bay 32 for a loss of 3 yards...Late in the third quarter, tackled QB Dwayne Haskins Jr. for a 1-yard loss on a run to the left.

### 87 Jace Sternberger, TE, Rookie, Texas A&M

- Finished No. 1 in the country among tight ends in 2018 in receiving TDs (10) and ranked No. 2 in receiving yards (832) and yards per catch (17.3).
- Earned first-team All-Southeastern Conference honors from the coaches and media in his lone season at Texas A&M after playing at Kansas (2015-16) and Northeast Oklahoma A&M (2017).
- Set single-school records at A&M for tight ends in receiving yards and receiving TDs.
- **2019 SEASON:** Has appeared in four games with one start and has posted two tackles on special teams...Has been inactive (healthy scratch) for one contest...Was on injured reserve (ankle) for the first eight games before being activated on Nov. 2...Was placed on injured reserve on Sept. 3.

- ►At L.A. Chargers (Nov. 3): Made his NFL debut, appearing on one snap on offense and 11 on special teams.
- ►Vs. Carolina (Nov. 10): Played 15 snaps on offense and 10 on special teams...Posted a tackle on special teams.
- ► At San Francisco (Nov. 24): Inactive (healthy scratch).
- ► At N.Y. Giants (Dec. 1): Played 16 snaps on offense and 10 on special teams...Registered a tackle on special teams.
- ▶Vs. Washington (Dec. 8): Made his first NFL start as the Packers opened with three TEs...Played six snaps on offense and three on special teams.

### 39 Chandon Sullivan, CB, 2nd Year, Georgia State

- Originally entered the NFL as an undrafted free agent with Philadelphia on May 11, 2018. Spent the first seven weeks of the season on the Eagles' practice squad before being promoted to the active roster on Oct. 26.
- Appeared in five games with one start for the Eagles last season, totaling 12 tackles (eight solo) and a pass defensed. Made his first NFL start in Week 12, recording four tackles (three solo) and a pass defensed vs. the N.Y. Giants (Nov. 25).
- Played in every game for Georgia State from 2014-17, a school-record 49 games, with 44 starts, and totaled 182 tackles (144 solo), seven INTs, 25 passes defensed, seven tackles for a loss, two sacks, two fumble recoveries, two defensive TDs, a forced fumble and a blocked kick.
- **2019 SEASON:** Has played in all 13 games, seeing time on defense and special teams...Has posted 20 tackles (13 solo), an interception and four passes defensed...Has returned three kickoffs for 48 yards (16.0 avg.) and has posted two tackles on special teams.
- ▶ At Chicago (Sept. 5): Appeared on eight plays on special teams.
- ▶Vs. Minnesota (Sept. 15): Played five snaps on special teams.
- ►Vs. Denver (Sept. 22): Appeared on 10 plays on special teams.
- ▶Vs. Philadelphia (Sept. 26): Saw his first defensive action of the season, appearing on five plays along with 15 snaps on special teams.
- ▶At Dallas (Oct. 6): With injuries in the secondary, saw his most significant action of the season by playing 38 snaps...Early in the second quarter, made his first career interception, dropping back to make a leaping grab of a QB Dak Prescott pass intended for WR Randall Cobb at the Green Bay 21...Got back up to return the INT out to the Green Bay 28... Added three tackles (two solo).
- ►Vs. Detroit (Oct. 14): Appeared on 22 plays on defense and recorded two tackles (both solo)...Also played 22 snaps on special teams.
- ►Vs. Oakland (Oct. 20): Played 19 snaps on defense and 12 on special teams...Posted two tackles (both solo) on defense.
- ▶ At Kansas City (Oct. 27): Appeared on 35 plays on defense and 13 on special teams...With just over five minutes remaining in the game, had a perfectly timed breakup of a pass over the middle from QB Matt Moore intended for TE Travis Kelce on third-and-3, forcing the Chiefs to punt as the Packers took over before running the clock out to win the game... Posted his first career kickoff returns, returning three for 48 yards (16.0 avg.).
- ►At L.A. Chargers (Nov. 3): Appeared on 36 plays on defense and 11 on special teams...Recorded four tackles (one solo).
- ▶Vs. Carolina (Nov. 10): Played 10 snaps on special teams, taking over as the kickoff returner (did not have an returns) after WR Tremon Smith departed the game in the second quarter due to a concussion... Added a tackle on special teams.
- ► At San Francisco (Nov. 24): Appeared on 20 plays on defense and registered four tackles (two solo)... Also played 14 snaps on special teams. ► At N.Y. Giants (Dec. 1): Played 28 snaps on defense, finishing with three tackles (two solo) and a pass defensed...On the Giants' final offensive play of the game, got his left hand into break up QB Daniel Jones' pass intended for WR Sterling Shepard on fourth down to force a turnover on downs...Added a tackle on special teams.
- ►Vs. Washington (Dec. 8): Played 49 snaps on defense, posting two solo tackles and a pass defensed...Late in the first quarter on a third-and-1, came on a blitz and got both hands up to break up a QB Dwayne Haskins

Jr. pass and force a three-and-out...Also appeared on 14 plays on special teams

### 44 Ty Summers, LB, Rookie, Texas Christian

- Played in 51 games with 32 starts for Texas Christian (2014-18) and recorded 319 tackles (168 solo), the second most by a Horned Frog in the first 18 seasons of the tenure of Head Coach Gary Patterson.
- Tallied 14 games with 10-plus tackles from 2015-18, ranking No. 3 in the Big 12 over that time span (Kansas LB Joe Dineen, 22 and TCU LB Travin Howard, 17), according to sports-reference.com.
- Earned second-team All-Big 12 honors in 2016 after ranking No. 2 on the team and in the conference with 121 tackles (59 solo).
- His eight games with 10-plus tackles in 2016 were tied for the most in the Power 5 conferences (ACC, Big 10, Big 12, SEC, Pac-12), according to sports-reference.com.
- **2019 SEASON:** Has played in all 13 games on special teams and has registered six tackles.
- ►At Chicago (Sept. 5): Played 19 snaps on special teams in his NFL debut and registered a tackle.
- ►Vs. Minnesota (Sept. 15): Appeared on 20 plays on special teams and posted two tackles.
- ►Vs. Denver (Sept. 22): Played 14 snaps on special teams and registered a tackle for the third straight game.
- ►Vs. Philadelphia (Sept. 26): Appeared on 17 plays on special teams. ►At Dallas (Oct. 6): Played 18 snaps on special teams.
- ►Vs. Detroit (Oct. 14): Appeared on 25 plays on special teams, tied for the most on the team.
- ▶Vs. Oakland (Oct. 20): Played 19 snaps on special teams.
- ►At Kansas City (Oct. 27): Appeared on 20 plays on special teams and registered a tackle.
- ►At L.A. Chargers (Nov. 3): Played 25 snaps on special teams, tied for the most on the team, and posted a tackle.
- ►Vs. Carolina (Nov. 10): Played nine snaps on special teams, but departed the game in the second quarter (concussion).
- ►At San Francisco (Nov. 24): Appeared on 26 plays on special teams, tied for the team lead.
- ►At N.Y. Giants (Dec. 1): Played 17 snaps on special teams.
- ▶Vs. Washington (Dec. 8): Appeared on 18 plays on special teams.

### 65 Lane Taylor, G, 7th Year, Oklahoma State

- Has started all 47 games he has played in since 2016, the most by a Green Bay player over that span.
- Has started games at three different spots on the offensive line (46 at left guard, two at left tackle, one at right guard) during his career.
- In his first three seasons as a starter (2016-18), helped the Packers rank No. 1 in the NFL over that span with an average of 4.66 yards per carry, the best three-year mark by the team since 1961-63 (4.72 avg.)
- Helped clear holes for RB Aaron Jones in 2018, who became the first Packer to lead the league in yards per carry (5.47) since the NFL went to a 16-game schedule in 1978.
- **2019 SEASON:** Has started two games at LG...Was placed on injured reserve (biceps) on Sept. 21.
- ► At Chicago (Sept. 5): Started at LG and played all 64 snaps, helping to protect QB Aaron Rodgers as he connected on 18 of 30 passes for 203 yards and a TD with no INTs for a 91.4 rating.
- ▶Vs. Minnesota (Sept. 15): Started at LG and played 56 of 74 snaps with rookie G Elgton Jenkins rotating in for him periodically during the game...Helped the offense rack up 144 yards on the ground on 33 attempts (4.4 avg.), highlighted by RB Aaron Jones' 116 yards and a TD on 23 carries (5.0 avg.).

### 85 Robert Tonyan, TE, 2nd Year, Indiana State

- Played in all 16 games with one start in 2018, posting four catches for 77 yards (19.3 avg.) and a touchdown.
- Caught a 54-yard TD pass from QB Aaron Rodgers at Seattle last season

- in Week 11, becoming the first Packer to post a TD catch of 50-plus yards on his first career reception since WR Jessie Clark (75-yard TD catch) vs. Tampa Bay on Oct. 2, 1983.
- Joined the Packers in December 2017 and spent the final four weeks that season on Green Bay's practice squad. Originally entered the NFL with the Detroit Lions in May 2017 as an undrafted free agent.
- **2019 SEASON:** Has played in eight games with one start and has seven receptions for 86 yards (12.3 avg.) and a TD...Was inactive (hip) for five contests (Weeks 6-10).
- ►At Chicago (Sept. 5): Appeared on 20 plays on offense and posted a 28-yard reception in the fourth quarter...Found an opening in the middle of the field to haul in the pass from QB Aaron Rodgers and take it to the Chicago 40...Also played 13 snaps on special teams and recorded a tackle.
- ►Vs. Minnesota (Sept. 15): Started as the Packers opened up with two TEs and played 21 snaps...Also appeared on 16 plays on special teams.
- ►Vs. Denver (Sept. 22): Played 15 snaps on offense and had a 4-yard reception...Also saw action on 14 plays on special teams.
- ►Vs. Philadelphia (Sept. 26): Appeared on 19 plays on offense and 16 on special teams...Made an 11-yard catch down the seam down to the Philadelphia 7 late in the fourth quarter between S Andrew Sendejo and CB Avante Maddox.
- ▶ At Dallas (Oct. 6): Played seven snaps on offense and hauled in a 22-yard catch...Made a leaping grab over S Xavier Woods and got both feet in bounds at the Dallas 26...Sustained a hip injury on the catch and left the game after the next play.
- ►Vs. Detroit (Oct. 14): Inactive (hip).
- ►Vs. Oakland (Oct. 20): Inactive (hip).
- ► At Kansas City (Oct. 27): Inactive (hip).
- ► At L.A. Chargers (Nov. 3): Inactive (hip).
- ►Vs. Carolina (Nov. 10): Inactive (hip).
- ►At San Francisco (Nov. 24): Returned to action after missing five games, appearing on 27 snaps and hauling in two passes for 8 yards (4.0 avg.)...Also played eight snaps on special teams.
- ►At N.Y. Giants (Dec. 1): Appeared on 20 plays on offense and 10 on special teams.
- ►Vs. Washington (Dec. 8): Played 20 snaps on offense and posted his first TD catch of the season when he hauled in a 12-yard pass in the back of the end zone late in the first quarter.

### 77 Billy Turner, G/T, 6th Year, North Dakota State

- Played in 42 games with 27 starts from 2014-18 and started games at four positions (14 at right guard, eight at left guard, four at right tackle, one at left tackle).
- Appeared in 20 games with 11 starts for Denver from 2016-18, highlighted by a career-high 16 games played with 11 starts for the Broncos last season.
- Helped block for RB Phillip Lindsay in '18, who ranked No. 3 in the league in yards per carry (5.40), the third-best average among running backs in franchise history behind only Clinton Portis (5.52 in 2002, 5.49 in 2003).
- Played in 20 games with 14 starts for the Miami Dolphins from 2014-16, including a 2015 campaign that saw him start a career-high 12 games (all at RG).
- **2019 SEASON:** Has started all 13 games at RG...Part of an offense that ranks tied for No. 2 in the league in red-zone TD percentage (68.2), No. 1 in zero-turnover games (eight) and No. 2 in giveaways (eight)...Has helped the offense register 14 rushing TDs this season (tied for No. 7 in the NFL).
- ► At Chicago (Sept. 5): Started at RG and played all 64 snaps, helping to protect QB Aaron Rodgers as he connected on 18 of 30 passes for 203 yards and a TD with no INTs for a 91.4 rating.
- ►Vs. Minnesota (Sept. 15): Started at RG and played all 74 snaps, helping the offense rack up 144 yards on the ground on 33 attempts (4.4 avg.), highlighted by RB Aaron Jones' 116 yards and a TD on 23 carries (5.0 avg.).
- ▶Vs. Denver (Sept. 22): Started at RG and appeared on all 57 snaps, helping the Packers post their first game with zero sacks allowed since

Nov. 28, 2016, at Philadelphia...Helped provide time for Rodgers to complete 17 of 29 passes for 235 yards and a TD for a 96.2 rating.

- ▶Vs. Philadelphia (Sept. 26): Started at RG and played all 81 snaps, helping to protect Rodgers as he threw for 422 yards and two TDs on 34-of-53 passing...Part of an offense that registered season highs for total net yards (491) and first downs (31)...Part of a line that allowed one sack/zero sacks in back-to-back games for the first time since a three-game streak in 2016 (Weeks 12-14).
- ▶At Dallas (Oct. 6): Started at RG and played all 74 snaps, helping to clear the way for Jones' career-high 182 yards from scrimmage (107 rushing, career-best 75 receiving) along with four rushing TDs as Jones matched the single-game franchise record for rushing TDs...Sealed off LB Jaylon Smith to create a lane up the middle on Jones' 18-yard TD run in the first quarter...Helped the offense control the clock for 36:43, the Packers' top mark in a 60-minute game since Week 1 of 2017 vs. Seattle (39:13).
- ▶Vs. Detroit (Oct. 14): Started at RG and played all 74 snaps, helping to clear the way for the offense to rack up a season-high 170 rushing yards on 29 carries (5.9 avg.), highlighted by RB Jamaal Williams 104 yards on 14 attempts (7.4 avg.), the fewest carries needed by a Packer in a 100-yard rushing game since RB James Starks (10-112) vs. San Diego on Oct. 18, 2015...Part of a line that allowed just one sack, giving the Packers a streak of five consecutive games with two or fewer sacks allowed, the longest single-season streak by Green Bay since a 10-game streak in 2007.
- ▶Vs. Oakland (Oct. 20): Started at RG and played all 60 snaps, helping the offense register a season-high 42 points and 481 total yards, highlighted by Rodgers' season-high 429 passing yards and five TDs with no INTs on 25-of-31 passing as he set a single-game franchise record with a perfect 158.3 passer rating...Part of a line that allowed just one sack, giving the Packers a streak of six consecutive games with two or fewer sacks allowed, the longest single-season streak by Green Bay since a 10-game streak in 2007.
- ▶At Kansas City (Oct. 27): Started at RG and played all 69 snaps, helping to protect Rodgers as he threw for 305 yards and three TDs with no INTs on 23-of-33 passing for a 129.0 rating...Also blocked for Jones, who racked up a career-best 226 yards from scrimmage (67 rushing, 159 receiving), the fourth-best mark in team history and the top total since RB Ahman Green registered 227 scrimmage yards vs. Denver on Dec. 28, 2003.
- ▶ At L.A. Chargers (Nov. 3): Started at RG and played all 54 snaps. 
  ▶ Vs. Carolina (Nov. 10): Started at RG and played all 68 snaps, helping the offense rush for 163 yards and three TDs on 27 carries (6.0 avg.)... Cleared holes for Jones (13-93) and Williams (13-63), the first Green Bay duo to both rush for 60-plus yards on 15 or fewer carries since RB Paul Ott Carruth and FB Gerry Ellis did so vs. Minnesota on Dec. 7, 1986... Blocked for Jones as he scored three rushing TDs, his second game this season with three-plus rushing TDs as he became the first Packer to do so since FB Jim Taylor in 1962...Part of a line that allowed only two sacks to a Carolina defense that entered the game ranked No. 1 in the league in sacks.
- ► At San Francisco (Nov. 24): Started at RG and played all 80 snaps. ► At N.Y. Giants (Dec. 1): Started at RG and played all 67 snaps as the line did not allow a sack and protected Rodgers as he threw for 243 yards and four TDs on 21-of-33 passing.
- ▶Vs. Washington (Dec. 8): Started at RG and played 60 of 62 snaps, helping to clear the way for the Packers' season-high 174 yards rushing on 28 carries (8.4), highlighted by Jones' season-best 134 yards and a TD on just 16 attempts (8.4 avg.)...Did not play the final two snaps of the game as the Packers ran out the clock on kneeldowns.

### 83 Marquez Valdes-Scantling, WR, 2nd Year, South Florida

- Has averaged 16.5 yards per catch since entering the league in 2018, No.
   6 in the league over that span among players with 50-plus catches.
- Posted 38 catches for 581 yards and two TDs in 2018, an average of 15.3 yards per catch that was the top mark posted by a Green Bay rookie (min. 25 rec.) since WR James Lofton's 17.8-yard average in 1978.
- · Ranked No. 6 among NFL rookies in receiving yards and had four recep-

- tions of 40-plus yards, tied for the most among league rookies (Falcons WR Calvin Ridley, Bills WR Robert Foster).
- Registered two 100-yard receiving games last season, tied for No. 2 in franchise history among rookies behind only Billy Howton (six in 1952).
- Became the first Packer since WR Max McGee in 1959 to register two 100-yard receiving games on three or fewer catches in a season, and was only the third NFL player to accomplish that feat since the 1970 AFL-NFL merger (Rams WR Drew Hill, 1980; Patriots WR Stanley Morgan, 1978, 1980, 1984).
- **2019 SEASON:** Has played in all 13 games with eight starts and has posted 23 receptions for 427 yards (18.6 avg.) and two TDs...Among players with 20-plus receptions this season, ranks No. 5 in the NFL in yards per catch...Ranks tied for No. 6 in the NFL with five receptions of 40-plus yards...Has posted nine 40-yard catches since Week 6 last season, tied for No. 3 in the NFL over that span behind only Buccaneers WR Mike Evans (10) and Chiefs WR Tyreek Hill (10)...His nine catches of 40-plus yards since 2018 are the most by a Packer in his first two NFL seasons since WR Greg Jennings recorded nine in 2006-07...Has registered 9 rushing yards on two carries (4.5 avg.).
- ▶At Chicago (Sept. 5): Started and played 42 snaps, pacing the team with 52 yards receiving on four catches (13.0 avg.)...On Green Bay's first offensive play of the second quarter, caught a deep pass down the middle of the field for a 47-yard gain to the Chicago 27 with CB Prince Amukamara in coverage, helping to set up QB Aaron Rodgers' 8-yard TD pass to TE Jimmy Graham three plays later that would turn out to be the game-winning TD.
- ►Vs. Minnesota (Sept. 15): Started and played 65 of 74 snaps, posting three receptions for 19 yards (6.3 avg.)...Had a 14-yard catch over the middle on third down on Green Bay's second series with CB Trae Waynes in coverage.
- ▶Vs. Denver (Sept. 22): Started and appeared on 50 of 57 plays, pacing the offense with six receptions for 99 yards (16.5 avg.) and a TD... Scored on a 40-yard TD pass in the first quarter, matching the longest TD reception of his career...With the Broncos jumping offside and giving the Packers a free play, beat S Kareem Jackson down the middle of the field to make the catch in the end zone for the score...On the next series, made a 27-yard catch near the sideline, tapping both feet in bounds at the Denver 40 to convert a third-and-15.
- ▶Vs. Philadelphia (Sept. 26): Started and played 70 of 81 snaps, finishing with three receptions for 47 yards (15.7 avg.)...Late in the third quarter, beat CB Avante Maddox to make a catch over the middle for a 26-yard gain to the Philadelphia 29 on third-and-7...Beat Maddox on a slant late in the fourth quarter for a 17-yard pickup to the Philadelphia 18.
- ►At Dallas (Oct. 6): Started and appeared on 70 of 74 snaps, recording an 18-yard reception on Green Bay's second drive...Got both feet in bounds near the sideline with CB Byron Jones in tight coverage for the 18-yard pickup to the Dallas 29.
- ▶Vs. Detroit (Oct. 14): Started and played 57 snaps, posting two receptions for 48 yards (24.0 avg.), highlighted by his 46-yard grab on the first play of the fourth quarter...Made the catch down the right sideline with CB Rashaan Melvin draped all over him, hauling in the pass at the Detroit 15...Added a 9-yard carry late in the third quarter...Left the game late in the first half due to injury, but did return.
- ▶Vs. Oakland (Oct. 20): Was limited to just 20 snaps due to ankle/knee injuries, but posted a career-high 133 yards and a TD on two catches (66.5 avg.), setting a single-game franchise record for the most receiving yards in a game on two or fewer receptions (RB Paul Hornung, two catches for 115 yards at Baltimore on Dec. 12, 1965)...His 133 yards receiving were the most by an NFL player on two or fewer receptions since Rams WR Tavon Austin (2-138) on Nov. 10, 2013...Became the first Packer to post a pair of 50-yard catches in a game since WR Greg Jennings at St. Louis on Sept. 27, 2009...Tied a career franchise record with his third career 100-yard receiving game on three or fewer catches...On the opening play from scrimmage in the second half, beat CB Gareon Conley on a play-action pass for a 59-yard catch to the Oakland 19, which set up Rodgers' 3-yard TD run four plays later...With just under 6:30 remaining

in the game, caught a pass from Rodgers on an out route at the Green Bay 31, making CB Gareon Conley miss on his tackle attempt right after the catch before taking it down the sideline for a 74-yard TD, the longest reception of his career.

►At Kansas City (Oct. 27): Started and played 43 snaps, posting a 10-yard reception.

► At L.A. Chargers (Nov. 3): Started and played 37 snaps.

►Vs. Carolina (Nov. 10): Played 11 snaps on offense.

►At San Francisco (Nov. 24): Played 30 snaps and posted a 7-yard reception.

► At N.Y. Giants (Dec. 1): Appeared on 18 plays on offense.

▶Vs. Washington (Dec. 8): Played 10 snaps on offense.

### 68 Jared Veldheer, T, 10th Year, Hillsdale

- Originally selected by the Oakland Raiders in the third round (No. 69 overall) of the 2010 NFL Draft.
- Played in 118 regular-season games with 113 starts for the Raiders (2010-13), Arizona Cardinals (2014-17) and Denver Broncos (2018).
- Has started 91 games at left tackle, 21 at right tackle and one at center. Has started every game he has played in since Week 7 of his rookie season. **2019 SEASON:** Was activated from the exempt/commissioner permission list on Dec. 9...Was claimed off waivers from the New England Patriots on Nov. 29.

### 45 Danny Vitale, FB, 4th Year, Northwestern

- Appeared in the final five games of the season for the Packers in 2018 after being signed to the active roster from the practice squad on Dec. 1.
- Played in 24 games with nine starts for the Cleveland Browns in 2016-17, hauling in seven passes for 46 yards (6.6 avg.). Led the Browns with nine tackles on special teams in 2017.
- Was selected by the Tampa Bay Buccaneers in the sixth round (No. 197 overall) of the 2016 NFL Draft.

**2019 SEASON:** Has played in all 13 games with four starts and has posted seven receptions for 97 yards (13.9 avg.) and a 3-yard carry... Among fullbacks/running backs with six-plus receptions, ranks No. 2 in the league in yards per catch...Has three receptions of 20-plus yards on the season...Is tied for No. 2 on the team with seven tackles on special teams.

►At Chicago (Sept. 5): Started and played 11 snaps on offense...Also appeared on 19 plays on special teams.

►Vs. Minnesota (Sept. 15): Appeared on eight plays on offense and 20 on special teams...Registered a tackle on special teams.

►Vs. Denver (Sept. 22): Started and played 19 snaps on offense... Posted a career-long 27-yard reception in the third quarter, setting up RB Aaron Jones' 1-yard TD run two plays later...Got behind LB Josey Jewell on a wheel route to make the catch before getting tripped up at the 1-yard line.

▶Vs. Philadelphia (Sept. 26): Played 20 snaps on offense and 17 on special teams...Posted his first NFL carry, picking up 3 yards on a run up the middle early in the second quarter, and added two receptions for 15 yards (7.5 avg.).

►At Dallas (Oct. 6): Played 12 snaps on offense and 19 on special teams...Had a 9-yard reception early in the third quarter.

►Vs. Detroit (Oct. 14): Started, appearing on 10 plays on offense and 19 on special teams...Posted a tackle on special teams.

▶Vs. Oakland (Oct. 20): Played 17 snaps on offense and 16 on special teams, posting a career-high 43 receiving yards on two receptions (21.5 avg.)...Came out of the backfield to find an opening down the sideline on the Packers' second drive, hauling in the pass from QB Aaron Rodgers for 22 yards to the Green Bay 42...Early in the second quarter, caught a pass in the flat and picked up 21 yards to the Green Bay 43.

►At Kansas City (Oct. 27): Appeared on 14 plays on offense and 15 on special teams...Led the team with a season-high three tackles on special teams.

►At L.A. Chargers (Nov. 3): Played four snaps on offense and 12 on special teams...Recorded a tackle on special teams.

▶Vs. Carolina (Nov. 10): Appeared on 13 plays on offense and nine

on special teams.

►At San Francisco (Nov. 24): Played nine snaps on offense and posted a 3-yard reception...Also appeared on 18 plays on special teams.

►At N.Y. Giants (Dec. 1): Started and played 12 snaps on offense... Also appeared on eight plays on special teams and posted a tackle.

►Vs. Washington (Dec. 8): Played 12 snaps on offense and 11 on special teams.

### 22 Dexter Williams, RB, Rookie, Notre Dame

- Led Notre Dame in rushing as a senior in 2018 with a career-high 995 yards on 158 carries (6.3 avg.), an average of 110.6 rushing yards per game.
- Also paced the Fighting Irish in rushing touchdowns with 12 in just nine games, the most by a Notre Dame RB since Jonas Gray posted the same number in 11 games in 2011. Registered a 97-yard TD run at Virginia Tech last season, the second-longest run in school history.
- Posted four games with 140-plus rushing yards in 718, highlighted by his career-high 202-yard output vs. Florida State.
- Was one of only eight FBS players in 2018 to average at least 6.3 yards per attempt (min. 150 carries) with 12-plus rushing TDs.

**2019 SEASON:** Has appeared in three games...Has been inactive (healthy scratch) for 10 contests (Weeks 1-6, 10, 12-14).

▶Vs. Oakland (Oct. 20): Made his NFL debut, appearing on six plays on offense and 11 on special teams...Had three carries for 2 yards (0.7 avg.) late in the fourth quarter with the Packers leading, 42-17.

► At Kansas City (Oct. 27): Played 11 snaps on special teams.

► At L.A. Chargers (Nov. 3): Appeared on six plays on special teams.

### 30 Jamaal Williams, RB, 3rd Year, Brigham Young

- Is the only player in franchise history to register 400-plus rushing yards and 200-plus receiving yards in each of his first three seasons in the NFL.
- Posted 95 rushing yards and 61 receiving yards at the N.Y. Jets last season in Week 16, becoming just the third Packer since the 1970 AFL-NFL merger to have 95-plus rushing yards and 60-plus receiving yards in a game (RB John Brockington, Nov. 17, 1974, at Minnesota; RB Dorsey Levens, Nov. 16, 1997, at Indianapolis).
- Rushed for a team-high 556 yards in 2017, the fourth most by a Green Bay rookie in team history, and four touchdowns on 153 carries (3.6 avg.). Added 262 receiving yards and two TDs on 25 catches (10.5 avg.), the most receiving yards by a Green Bay rookie RB since Keith Woodside totaled 352 yards in 1988.
- After moving into the starting lineup in Week 11 as a rookie, posted 672 yards from scrimmage over that span (No. 11 in the NFL) and 455 rushing yards (No. 10). Registered 100-plus yards from scrimmage in four of the final six games.

**2019 SEASON:** Has played in 12 games with two starts and has rushed for 401 yards and a TD on 93 carries (4.3 avg.)...Has posted a career-high 36 receptions for 227 yards (6.3 avg.) and leads the team with a career-high five receiving TDs...Ranks No. 2 in the league among RBs in receiving TDs (Chargers RB Austin Ekeler, eight)...His five receiving TDs are tied for the second most by a Green Bay RB in a single season (Johnny McNally, 10 in 1931)...Has added four tackles on special teams...Was inactive for one contest (concussion).

►At Chicago (Sept. 5): Played 26 snaps on offense and carried the ball five times for 0 yards (0.0 avg.)...Added a pair of receptions for 15 yards (7.5 avg.).

▶Vs. Minnesota (Sept. 15): Appeared on 35 plays on offense and rushed for 28 yards on nine attempts (3.1 avg.)...Added three catches for 13 yards (4.3 avg.) an a TD...Capped off Green Bay's opening drive with a 15-yard TD reception on a screen pass from QB Aaron Rodgers.

►Vs. Denver (Sept. 22): Led the team with a season-high 59 yards rushing on 12 carries (4.9 avg.) while adding two receptions for 27 yards (13.5 avg.)...Registered five rushing first downs and three runs of 10-plus yards.

▶ Vs. Philadelphia (Sept. 26): Made his first start of the season as the Packers opened the game with two RBs...Caught a pass on the Packers'

first play from scrimmage, but sustained a concussion on a late hit by Eagles DE Derek Barnett and did not return to the game.

- ▶At Dallas (Oct. 6): Inactive (concussion), his first game missed due to injury in his career as his streak of games played came to an end at 36. ▶Vs. Detroit (Oct. 14): Returned to action and paced the team with 104 rushing yards on just 14 carries (7.4 avg.), the fewest attempts by a Green Bay player in a 100-yard rushing game since RB James Starks (10-112) vs. San Diego on Oct. 18, 2015...Posted a career-long 45-yard run in the second quarter, Green Bay's longest carry of the season, as he took it up the middle and made a cut to make S Tavon Wilson miss on his way to the Detroit 10 to help set up a 37-yard Mason Crosby FG just before halftime... Added four receptions for 32 yards (8.0 avg.) and a TD, scoring from 5 yards out as he came in motion and took the pass from QB Aaron Rodgers out of the shotgun midway through the second quarter...His 136 yards from scrimmage was the second-highest single-game output of his career behind only his 156-yard effort at the N.Y. Jets in Week 16 last season.
- ▶Vs. Oakland (Oct. 20): Was tied for the team lead with four receptions for 26 yards (6.5 avg.) and a TD, scoring from 2 yards out on a pass in the flat from Rodgers late in the first half for his career-high third TD catch of the season...Rushed three times for 5 yards (1.7 avg.).
- ▶At Kansas City (Oct. 27): Rushed for 22 yards and a TD on seven carries (3.1 avg.) and added three catches for 14 yards (4.7 avg.) and a score, his third career game with a rushing TD/receiving TD (two in 2017)...Late in the first quarter, took the shotgun handoff from Rodgers for a 1-yard TD run up the middle...Early in the fourth quarter on third-and-1 from the Kansas City 3, initially came across the middle before circling to the back corner of the end zone to make a diving TD catch with LB Ben Niemann in coverage.
- ▶At L.A. Chargers (Nov. 3): Started as the Packers opened with two RBs, finishing with 10 rushing yards on two carries (5.0 avg.) and six receptions for 39 yards (6.5 avg.) and a TD...Caught a 10-yard TD pass with 6:21 remaining in the game, giving him a TD reception for the fourth consecutive game as he tied Green (2003) for the longest single-season streak by a RB in team history.
- ►Vs. Carolina (Nov. 10): Rushed for 63 yards on 13 carries (4.8 avg.), picking up a season-high five first downs.
- ►At San Francisco (Nov. 24): Led the team with 45 rushing yards on 11 carries (4.1 avg.) and was tied for the team lead with seven receptions for 35 yards (5.0 avg.), matching his single-game career high for catches... Added a tackle on special teams.
- ► At N.Y. Giants (Dec. 1): Led the team with 41 yards rushing on 10 carries (4.1 avg.) and added four receptions for 26 yards (6.5 avg.)...Also posted a tackle on special teams.
- ►Vs. Washington (Dec. 8): Rushed for 24 yards on seven carries (3.4 avg.).

### 38 Tramon Williams, CB, 13th Year, Louisiana Tech

- Has appeared in 156 regular-season games for the Packers (2007-14, 2018), the fourth most among defensive backs in franchise history behind only LeRoy Butler (181), Willie Wood (166) and Mark Lee (157).
- $\bullet$  Has 38 career interceptions (including playoffs), the most among active NFL players.
- Returned to the Packers and started all 16 games in 2018 after spending three seasons with the Cleveland Browns (2015-16) and Arizona Cardinals (2017).
- Has three career TDs, including INT returns of 43 yards (2011) and 70 yards (2010 postseason) and a 94-yard punt return (2007).
- Ranked No. 1 in the NFL with a combined nine interceptions in 2010 (six in regular season, three in postseason) and was chosen for the Pro Bowl as an injury replacement.
- Was one of only two NFL players (CB Terence Newman) to register at least one interception each season from 2007-17.
- **2019 SEASON:** Has played in all 13 games with four starts and has posted 32 tackles (11 solo), two interceptions, a forced fumble, a fumble recovery and nine passes defensed.

- ▶ At Chicago (Sept. 5): Started at CB and played all 73 snaps, finishing with three tackles (all solo) and two passes defensed...Early in the second quarter, got his right hand in to break up a pass from QB Mitchell Trubisky intended for WR Allen Robinson...Late in the third quarter, came over to drill Robinson as he made a leaping catch near the pylon but landed out of bounds.
- ▶Vs. Minnesota (Sept. 15): Appeared on 21 plays on defense...On the final play of the game, knocked down a WR Stefon Diggs lateral to force a fumble, one that he also recovered at the Minnesota 37 to seal the victory with no time remaining...It marked his first game with a forced fumble and a fumble recovery since Nov. 10, 2013, vs. Philadelphia.
- ►Vs. Denver (Sept. 22): Played 45 snaps on defense and posted two assisted tackles.
- ►Vs. Philadelphia (Sept. 26): Appeared on 48 snaps and registered three tackles (one solo).
- ►At Dallas (Oct. 6): Played 65 of 72 snaps and registered four tackles (one solo) and two passes defensed.
- ►Vs. Detroit (Oct. 14): Appeared on 33 snaps and posted two tackles (one solo), a QB hit and a pass defensed...With the Packers trailing, 22-20, made a diving breakup of QB Matthew Stafford's pass over the middle intended for TE T.J. Hockenson.
- ▶Vs. Oakland (Oct. 20): Appeared on 37 plays on defense.
- ► At Kansas City (Oct. 27): Started as the third CB and played 53 of 59 snaps, posting two tackles (one solo).
- ► At L.A. Chargers (Nov. 3): Started as the third CB and appeared on 69 of 71 snaps, finishing with six tackles (one solo).
- ▶Vs. Carolina (Nov. 10): Played 53 snaps on defense and registered two tackles (both solo) and an interception....Midway through the third quarter, picked off a QB Kyle Allen pass in the end zone intended for WR Jarius Wright, catching the deflection as Amos nearly intercepted the pass himself...The pick gave him an INT in 12 of his 13 seasons in the NFL.
- ►At San Francisco (Nov. 24): Played 33 snaps on defense and posted two assisted tackles and a pass defensed.
- ▶ At N.Y. Giants (Dec. 1): Started as the third CB, appearing on 44 snaps and recording three tackles (all assisted), an interception and two passes defensed...Midway through the fourth quarter, ran stride for stride with WR Darius Slayton and made a leaping interception of QB Daniel Jones' pass at the Green Bay 38.
- ▶ Vs. Washington (Dec. 8): Started in place of CB Kevin King (shoulder) and played 60 of 65 snaps...Registered three tackles (one solo).

# **National Football League Game Summary**

NFL Copyright © 2019 by The National Football League. All rights reserved. This summary and play-by-play is for the express purpose of assisting media in their coverage of the game; any other use of this material is prohibited without the written permission of the National Football League.

Updated: 12/9/2019

Date: Sunday, 12/8/2019 Washington Redskins at Green Bay Packers Start Time: 12:02 PM CST

at Lambeau Field, Green Bay, WI

Game Day Weather -

Game Weather: Cloudy Temp: 37° F (2.8° C) Humidity: 75%, Wind: SW 10 mph

Played Outdoor on Turf: SISGrass Wind Chill: 30

- Officials

Referee: Martin, Clay (19) Umpire: Bryan, Fred (11) Down Judge: Phillips, Jerod (6)
Line Judge: Arthur, Gary (108) Field Judge: Jones, Nathan (42) Side Judge: Gautreaux, Greg (80)

Back Judge: Wilson, Gregory (119) Replay Official: Sifferman, Tom (0)

#### Lineups

	Washington Redskins						Green Bay Packers							
		Offense			Defense			Offense			Defense			
WR	17	T.McLaurin	DT	93	Jon.Allen	WR	17	D.Adams	DE	94	D.Lowry			
LT	72	D.Penn	DT	94	D.Payne	LT	69	D.Bakhtiari	NT	97	K.Clark			
LG	77	E.Flowers	DT	98	M.Ioannidis	LG	74	E.Jenkins	DE	95	T.Lancaster			
С	73	C.Roullier	SLB	90	M.Sweat	С	63	C.Linsley	OLB	91	P.Smith			
RG	75	B.Scherff	MLB	55	C.Holcomb	RG	77	B.Turner	ILB	50	B.Martinez			
RT	76	M.Moses	MLB	53	J.Bostic	RT	75	B.Bulaga	ILB	93	B.Goodson			
OL	66	T.Bergstrom	WLB	91	R.Kerrigan	TE	80	J.Graham	OLB	55	Z.Smith			
TE	88	H.Hentges	CB	23	Q.Dunbar	TE	89	M.Lewis	СВ	23	J.Alexander			
QB	7	D.Haskins	S	39	J.Reaves	TE	87	J.Sternberger	СВ	38	T.Williams			
RB	26	A.Peterson	SS	20	L.Collins	QB	12	A.Rodgers	S	31	A.Amos			
FB	45	M.Burton	FS	35	M.Nicholson	RB	33	A.Jones	S	26	D.Savage			

### Substitutions — Substitutions

K 3 D.Hopkins, P 5 T.Way, WR 13 K.Harmon, WR 15 S.Sims, RB 25 C.Thompson, RB 29 D.Guice, S 30 T.Apke, CB 31 F.Moreau, CB 32 J.Moreland, RB 34 W.Smallwood, CB 38 S.Thomas, LB 51 S.Hamilton, LB 52 R.Anderson, LB 54 N.Orchard, LS 57 N.Sundberg, G 67 W.Martin, T 74 G.Christian, WR 84 D.Kidsy, TE 87 J.Sprinkle, WR 89 C.Sims, DL 96 T.Hester, DL 97 T.Settle

K 2 M.Crosby, P 6 J.Scott, WR 13 A.Lazard, WR 16 J.Kumerow, S 25 W.Redmond, RB 30 J.Williams, RB 32 T.Ervin, S 35 I.Campbell, CB 37 J.Jackson, CB 39 C.Sullivan, LB 42 O.Burks, LS 43 H.Bradley, LB 44 T.Summers, FB 45 D.Vitale, LB 51 K.Fackrell, LB 52 R.Gary, G 62 L.Patrick, T/G 70 A.Light, WR 81 G.Allison, WR 83 M.Valdes-Scantling, TE 85 R.Tonyan, DL 90 M.Adams, DL 96 K.Keke

Did Not Play — Did Not Play – Did No

QB 8 C.Keenum, CB 24 J.Norman QB 8 T.Boyle

Not Active Not Active

WR 10 P.Richardson, QB 12 C.McCoy, WR 18 T.Quinn, LB 40 J.Harvey-Clemons, CB 47 A.Colvin, LB 50 C.Odom, C 64 R.Pierschbacher

WR 11 R.Grant, CB 20 K.King, RB 22 D.Williams, CB 28 T.Brown, CB 29 K.Hollman, G/T 67 A.Pankey, T 73 Y.Nijman

$\_$ Field Goals (made ( ) $$ & misse
---------------------------------------

D.Hopkins	(52)	M.Crosby	M.Crosby				
		1	2	3	4	ОТ	Total
VISITOR:	Washington Redskins	0	6	3	6	0	15
HOME:	Green Bay Packers	14	0	3	3	0	20

### Scoring Plays -

Team	Qtr	Time	Play Description (Extra Point) (Drive Info)	Visitor	Home
Packers	1	9:06	A.Jones 4 yd. run (M.Crosby kick) (7-50, 3:44)	0	7
Packers	1	0:34	R.Tonyan 12 yd. pass from A.Rodgers (M.Crosby kick) (5-57, 3:06)	0	14
Redskins	2	3:44	A.Peterson 2 yd. run (kick failed, wr) (11-95, 5:46)	6	14
Packers	3	10:08	M.Crosby 32 yd. Field Goal (10-60, 4:52)	6	17
Redskins	3	0:11	D.Hopkins 52 yd. Field Goal (12-46, 6:34)	9	17
Packers	4	2:34	M.Crosby 33 yd. Field Goal (14-74, 7:24)	9	20
Redskins	4	1:17	T.McLaurin 13 yd. pass from D.Haskins (run failed) (8-75, 1:17)	15	20

Paid Attendance: 77,296 Time: 2:59

# **Final Individual Statistics**

	Wash	inato	n Red							ausuc		en Ra	y Pac	kers			
RUSHING	wasii	iiigto	ATT	YDS	AVG	LG	TD	RUSH	ITNG		GIE	CII Da	ATT	YDS	AVG	LG	TD
A.Peterson			20	76	3.8	13	1	A.Jone					16	134	8.4	42	1
D.Guice			5	42	8.4	23	0	J.Willia					7	24	3.4	72	0
W.Smallwood			2	4	2.0	4	0	A.Rod					5	16	3.2	13	0
D.Haskins			1	-1	-1.0	-1	0	A.Rou	gers				J	10	5.2	13	O
Total			28	121	4.3	23	1	Total					28	174	6.2	42	1
PASSING	ATT	СМР	YDS	SK/YD	TD LG	IN	RT	PASS	ING		ATT	СМР	YDS	SK/YD	TD L	G IN	RT
D.Haskins	27	16	170	4/29	1 30	) 1	74.6	A.Rod	aers		28	18	195	4/28	1 :	25 0	96.6
Total	27	16	170	4/29	1 30		74.6	Total	90.0		28	18	195	4/28		25 0	96.6
PASS RECEIVING		TAR	REC	YDS	AVG	LG	TD	PASS	RECE	IVING		TAR	REC	YDS	AVG	LG	TD
C.Thompson		8	7	43	6.1	14	0	A.Jone	es			7	6	58	9.7	25	0
T.McLaurin		7	4	57	14.3	21	1	D.Ada	ms			6	4	41	10.3	15	0
S.Sims		7	4	40	10.0	13	0	J.Grah	nam			5	3	49	16.3	25	0
K.Harmon		4	1	30	30.0	30	0	A.Laza	ard			3	2	19	9.5	17	0
								R.Ton	yan			1	1	12	12.0	12	1
								G.Allis	on			1	1	11	11.0	11	0
								M.Lev	/is			1	1	5	5.0	5	0
								J.Steri	nberge	er		1	0	0	0.0	0	0
								J.Willia	ams			1	0	0	0.0	0	0
								D.Vita	le			1	0	0	0.0	0	0
Total		26	16	170	10.6	30	1	Total				27	18	195	10.8	25	1
INTERCEPTIONS			NO	YDS	AVG	LG	TD	INTE	RCEP	TIONS			NO	YDS	AVG	LG	TD
								A.Amo	)S				1	3	3.0	3	0
Total			0	0	0	0	0	Total					1	3	3.0	3	0
PUNTING	NO	YDS	AVG	NET	ТВ	IN20	LG	PUNT	ING		NO	YDS	AVG	NET	ТВ	IN20	LG
T.Way	6	264	44.0	35.5	0	2	54	J.Scot	t		4	161	40.3	33.8	1	2	44
Total	6	264	44.0	35.5	0	2	54	Total			4	161	40.3	33.8	1	2	44
PUNT RETURNS		NO	YDS	AVG	FC	LG	TD	PUNT	RETU	JRNS		NO	YDS	AVG	FC	LG	TD
S.Sims		1	6	6.0	1	6	0	T.Ervi	n			4	51	12.8	2	18	0
[OUT OF BOUNDS]		1	0	0.0	0	0	0										
[TOUCHBACK]		1	0	0.0	0	0	0										
Total		1	6	6.0	1	6	0	Total				4	51	12.8	2	18	0
KICKOFF RETURNS		NO	YDS	AVG	FC	LG	TD	KICK	OFF R	ETURNS		NO	YDS	AVG	FC	LG	TD
S.Sims		1	19	19.0	0	19	0	[TOUC	CHBAC	K]		3	0	0.0	0	0	0
[TOUCHBACK]		4	0	0.0	0	0	0										
Total		1	19	19.0	0	19	0	Total				0	0	0.0	0	0	0
Washington	n Redski	ins															
FUMBLES				FUM		OV	VN-REC		TD	FORCED	OPP	-REC	YDS	TD	OUT-		
A.Peterson				1			1		0	0		0	0	0		0	
C.Thompson				1			0		0	0		0	0	0		0	
T.McLaurin				0			1		0	0		0	0	0		0	
R.Anderson				0			0		0	1		1	0	0		0	
Total				2	0		2	0	0	1		1	0	0		0	
Green Bay I FUMBLES	Packers			FUM	LOST	OV	VN-REC	YDS	TD	FORCED	OPP	-REC	YDS	TD	OUT-	BDS	
				1			0		0	0		0	0	0		0	
A.Rodgers D.Savage				0			0		0	1		0	0	0		0	
D.Savage				0			0	0	0	1		0	0	0		0	

Z.Smith

Total

# **Final Team Statistics**

FOURTH DOWN EFFICIENCY         0-0-0%         2-2-10           TOTAL NET YARDS         262         3-2           Total Offensive Plays (inc. times thrown passing)         58         3-2           Average gain per offensive play         44         3-2           NET YARDS RUSHING         121         3-2           Total Rushing Plays         28         3-2           Average gain per rushing play         43         3-2           Tackles for a loss-number and yards         3-5         4-4           Times thrown - yards lost attempting to pass         4-29         4-4           Gross yards passing         470         6-8           Gross yards passing (inc.# thrown passing)         4-5         3-8           MCKOFFS Number-in End Zone-Touchbacks         4-3         3-5           FUNTS Number and Average         6-44         4-4           Had Blocked         0         4-4           FGs - PATS Had Blocked         0         4-4           No. and Yards Punt Returns         1-6         4-4           No. and Yards Kickoff Returns         1-1         4-4           No. and Yards kickoff Returns         2-2         5-5           FUMBLES Number and Lost         2-2         5-5 <td< th=""><th></th><th>Visitor Redskins</th><th>Home Packers</th></td<>		Visitor Redskins	Home Packers
By Passing By Penalty         11           By Penalty         2           THIRD DOWN EFFICIENCY         411.36%         5.13-31           FOURTH DOWN EFFICIENCY         0-0-0%         2.2-100           TOTAL NET YARDS         262         3.2           Total Offensive Plays (inc. times thrown passing)         59         4.4           Average gain per offensive play         4.4         4.4           NET YARDS RUSHING         121         4.4           Total Rushing Plays         4.3         4.4           Average gain per ushing play         4.3         4.4           Tackles for a loss-number and yards         3.5         4.7           NET YARDS PASSING         141         6.4           Times thrown-yards lost attempting to pass         4.29         4.4           Gross yards passing         170         6.4           Times thrown-yards lost attempting to pass         4.7         6.4           Average pass play (inc.£ thrown passing)         4.5         5.4           KICKOFFS Number-in End Zone-Touchbacks         4.3         5.4           KICKOFFS Number-in End Zone-Touchbacks         4.3         5.4           KICKOFFS Number-in End Zone-Touchbacks         4.3         5.4           KICKOFFS N	TOTAL FIRST DOWNS	18	18
By Penalty         2           THIRD DOWN EFFICIENCY         4-11-36%         5-13-31           FOURTH DOWN EFFICIENCY         0-0-0%         2-2-10           TOTAL NET YARDS         262         3-2-32           Total Offensive Plays (inc. times thrown passing)         59         4-2-2-2-2-2-2-2-2-2-2-2-2-2-2-2-2-2-2-2	By Rushing	5	9
THIRD DOWN EFFICIENCY         411-36%         513-36           FOURTH DOWN EFFICIENCY         00-0%         22-210           TOTAL NET YARDS         268         23-210           TOTAL Offensive Plays (inc. times thrown passing)         59         4-4-4           Average gain per offensive play         4.4         1-4-4           NET YARDS RUSHING         121         1-4-4           Total Rushing Plays         2.8         1-4-4           Average gain per rushing play         4.3         1-4-4           Tackles for a loss-number and yards         3-5         1-4-4           Tackles for a loss-number and yards         4.3         1-4-4           Times thrown - yards lost attempting to pass         4-29         4-4-4           Gross yards passing         170         1-4-8           PASS ATTEMPTS-COMPLETIONS-HAD INTERCEPTED         27-16-1         28-16-1           Avig gain per pass play (inc.# thrown passing)         4-5         3-3         5-5           PUNTS Number-in End Zone-Touchbacks         4-3-3         5-5         5-1           FUNTS Number-in End Zone-Touchbacks         4-3-3         5-5         5-1           FOS - PATS Had Blocked         0-0         0-0         0-0           No. and Yards Punt Returns	By Passing	11	9
FOURTH DOWN EFFICIENCY         0-0-0%         2-2-10           TOTAL NET YARDS         262         3-2           Total Offensive Plays (inc. times thrown passing)         59         4-2           Average gain per offensive play         4.4         -2           NET YARDS RUSHING         121         -2           Total Rushing Plays         28         -2           Average gain per ushing play         4.3         -2           Tackles for a loss-number and yards         3-5         -4           Times thrown - yards lost attempting to pass         4-29         -4           Gross yards passing         170         -8           PASS ATTEMPTS-COMPLETIONS-HAD INTERCEPTED         27-16-1         -8-1           Ay gain per pass play (inc.# thrown passing)         4-5         -8-1           KICKOFFS Number-in End Zone-Touchbacks         4-3         -5-2           PUNTS Number and Average         6-40         -4-4           Had Blocked         0         -4-4           FGs - PATS Had Blocked         0         -4-4           FW PUNTS Number and Average         3-5         -3           TOTAL RETURN YARDAGE (Not Including Kickoffs)         1-6         -4           No. and Yards Kickoff Returns         -0	By Penalty	2	0
TOTAL NET YARDS         262         3           Total Offensive Plays (inc. times thrown passing)         59         4           Average gain per offensive play         4.4         4           NET YARDS RUSHING         121         6           Total Rushing Plays         28         4           Average gain per rushing play         4.3         6           Tackles for a loss-number and yards         3-5         4           NET YARDS PASSING         141         6           Times thrown - yards lost attempting to pass         4-29         4           Gross yards passing         170         6           PASS ATTEMPTS-COMPLETIONS-HAD INTERCEPTED         27-16         28-16           Avg gain per pass play (inc.# thrown passing)         4.5         -2-16           KICKOFFS Number-in End Zone-Touchbacks         4-3         5-8           PUNTS Number and Average         6-44.0         4-4           Had Blocked         0         6           FGs - PATS Had Blocked         0         6           No. and Yards Punt Returns         1-6         4-2           No. and Yards Punt Returns         1-6         4-2           No. and Yards Kickoff Returns         1-7         5-7           No. a	THIRD DOWN EFFICIENCY	4-11-36%	5-13-38%
Total Offensive Plays (inc. times thrown passing)         58           Average gain per offensive play         124           NET YARDS RUSHING         121           Total Rushing Plays         28           Average gain per rushing play         4.3           Tackles for a loss-number and yards         3-5           NET YARDS PASSING         141           Times thrown - yards lost attempting to pass         4-29           Gross yards passing         170           PASS ATTEMPTS-COMPLETIONS-HAD INTERCEPTED         27-16-1           Avg gain per pass play (inc.# thrown passing)         4.5           KICKOFFS Number-in End Zone-Touchbacks         4-3-3           PUNTS Number and Average         6-44.0           Had Blocked         0-0           FGs - PATS Had Blocked         0-0           Net Punting Average         3.5           TOTAL RETURN YARDAGE (Not Including Kickoffs)         6           No. and Yards Punt Returns         1-6           No. and Yards Kickoff Returns         1-19           No. and Yards Interception Returns         2-6           FUMBLES Number and Lost         2-6           TOUCHDOWNS         2-7           Rushing         1-1           Passing         1-1	FOURTH DOWN EFFICIENCY	0-0-0%	2-2-100%
Average gain per offensive play  NET YARDS RUSHING  Total Rushing Plays Average gain per rushing play Average gain per rushing play  Tackles for a loss-number and yards  NET YARDS PASSING Tackles for a loss-number and yards  NET YARDS PASSING Times thrown - yards lost attempting to pass Gross yards passing Times thrown - yards lost attempting to pass Average gain per rushing play  Average gain per pass passing Times thrown - yards lost attempting to pass Average yards passing Times thrown - yards lost attempting to pass Average yards passing Times thrown - yards lost attempting to pass Average yards passing Times thrown - yards lost attempting to pass Average yards passing Times thrown - yards lost attempting to pass Average yards passing Times thrown - yards lost attempting to pass Average yards passing Times thrown - yards lost attempting to pass Average yards yards where yards y	TOTAL NET YARDS	262	341
NET YARDS RUSHING         121         1           Total Rushing Plays         28         4.3           Average gain per rushing play         3.5	Total Offensive Plays (inc. times thrown passing)	59	60
Total Rushing Plays         28           Average gain per rushing play         4.3           Tackles for a loss-number and yards         3-5           NET YARDS PASSING         141           Times thrown - yards lost attempting to pass         4-29         4           Gross yards passing         170         1           PASS ATTEMPTS-COMPLETIONS-HAD INTERCEPTED         27-16-1         28-11           Ayg gain per pass play (inc.# thrown passing)         4.5         3-5           KICKOFFS Number-In End Zone-Touchbacks         4-3-3         5-5           PUNTS Number and Average         6-44.0         4-4-4           Had Blocked         0         4-4-4           Had Blocked         0         6           No. and Yards Robert Returns         1-6         4-4-4           No. and Yards Punt Returns         1-6         4-4-4           No. and Yards Punt Returns         1-6         4-4-4           No. and Yards Returns         1-19         6-6           No. and Yards Interception Returns         1-6         4-4-4           No. and Yards Interception Returns         2-0         5-5           FUMBLES Number and Lost         2-0         5-5           FUMBLES Number and Lost         2-0         5-5 </td <td>Average gain per offensive play</td> <td>4.4</td> <td>5.7</td>	Average gain per offensive play	4.4	5.7
Average gain per rushing play         4.3           Tackles for a loss-number and yards         3.5           NET YARDS PASSING         141           Times thrown - yards lost attempting to pass         4-29           Gross yards passing         170           PASS ATTEMPTS-COMPLETIONS-HAD INTERCEPTED         27-16-1           Avg gain per pass play (inc.# thrown passing)         4.5           KICKOFFS Number-In End Zone-Touchbacks         4-3-3           PUNTS Number and Average         6-44.0           Had Blocked         0           FGs - PATs Had Blocked         0           Net Punting Average         35.5           TOTAL RETURN YARDAGE (Not Including Kickoffs)         6           No. and Yards Punt Returns         1-6           No. and Yards Kickoff Returns         1-19           No. and Yards Interception Returns         0-0           PENALTIES Number and Yards         3-25           FUMBLES Number and Lost         2-0           TOUCHDOWNS         2           Rushing         1           Passing         1           EXTRA POINTS Made-Attempts         0-1           Kicking Made-Attempts         0-1           Kicking Made-Attempts         0-1           Kicking Mad	NET YARDS RUSHING	121	174
Tackles for a loss-number and yards         3-5           NET YARDS PASSING         141         1           Times thrown - yards lost attempting to pass         4-29         4           Gross yards passing         170         1           PASS ATTEMPTS-COMPLETIONS-HAD INTERCEPTED         27-16-1         28-11           Avg gain per pass play (inc.# thrown passing)         4.5         3           KICKOFFS Number-In End Zone-Touchbacks         4-3-3         5-3           PUNTS Number and Average         6-44.0         4-4           Had Blocked         0         0           FGS - PATs Had Blocked         0         0           No. and Yards Returns         1-6         4-4           No. and Yards Punt Returns         1-6         4-4           No. and Yards Interception Returns         1-16         4-4           No. and Yards Interception Returns         0-0	Total Rushing Plays	28	28
NET YARDS PASSING         141	Average gain per rushing play	4.3	6.2
Times thrown - yards lost attempting to pass         4-29         4-40           Gross yards passing         170         170           PASS ATTEMPTS-COMPLETIONS-HAD INTERCEPTED         27-16-1         28-16           Avg gain per pass play (inc.# thrown passing)         4-5         5-6           KICKOFFS Number-In End Zone-Touchbacks         4-3-3         5-8           PUNTS Number and Average         6-44.0         4-4           Had Blocked         0         0           FGs - PATs Had Blocked         0-0         0           Net Punting Average         35.5         3           TOTAL RETURN YARDAGE (Not including Kickoffs)         6         4-4           No. and Yards Punt Returns         1-6         4-4           No. and Yards Interception Returns         1-19         0           PENALTIES Number and Yards         3-25         5-5           FUMBLES Number and Lost         2-0	Tackles for a loss-number and yards	3-5	1-5
Gross yards passing         170         1 170           PASS ATTEMPTS-COMPLETIONS-HAD INTERCEPTED         27-16-1         28-11           Avg gain per pass play (inc.# thrown passing)         4.5         3.5           KICKOFFS Number-in End Zone-Touchbacks         4-3-3         5-5-5           PUNTS Number and Average         6-44-0         4-4-0           Had Blocked         0.0         6-4-0           FGS - PATS Had Blocked         0.0         6-4-0           Net Punting Average         3.5:         3.3           TOTAL RETURN YARDAGE (Not including Kickoffs)         6-6-0         4-4-0           No. and Yards Punt Returns         1-6         4-4-0           No. and Yards Interception Returns         1-19         6-6-0           PENALTIES Number and Yards         3-25         5-5-0           FUMBLES Number and Vards         3-25         5-5-0           FUMBLES Number and Lost         2-20         5-5-0           TOUCHDOWNS         2-2         2-5-0           Rushing         1-1         1-1           Passing         1-1         1-1           EXTRA POINTS Made-Attempts         0-1         1-1           Kicking Made-Attempts         0-1         1-1           Rushing Made	NET YARDS PASSING	141	167
PASS ATTEMPTS-COMPLETIONS-HAD INTERCEPTED         27-16-1         28-11           Avg gain per pass play (inc.# thrown passing)         4.5         28-11           KICKOFFS Number-In End Zone-Touchbacks         4-3-3         5-4-8           PUNTS Number and Average         6-44.0         4-4-4-8           Had Blocked         0         6-44.0           FGs - PATS Had Blocked         0-0         6-4-4-0           Net Punting Average         35.5         3.3           TOTAL RETURN YARDAGE (Not Including Kickoffs)         6         4-4-4-4-4-4-4-4-4-4-4-4-4-4-4-4-4-4-4-	Times thrown - yards lost attempting to pass	4-29	4-28
Avg gain per pass play (inc.# thrown passing)       4.5         KICKOFFS Number-In End Zone-Touchbacks       4-3-3       5-8         PUNTS Number and Average       6-44.0       4-4-4         Had Blocked       0       6-64.0         FGS - PATs Had Blocked       0-0       6-64.0         Net Punting Average       35.5       3         TOTAL RETURN YARDAGE (Not Including Kickoffs)       6       4-6         No. and Yards Punt Returns       1-6       4-6         No. and Yards Kickoff Returns       1-19       6-6         No. and Yards Interception Returns       0-0       6-6         PENALTIES Number and Lost       2-0       6-6         TOUCHDOWNS       2       2-6         Rushing       1       6-7         PEXTRA POINTS Made-Attempts       0-1       6-7         Kicking Made-Attempts       0-1       6-7         Kicking Made-Attempts       0-1       6-7         FIELD GOALS Made-Attempts       1-1       6-7         GOAL TO GO EFFICIENCY       2-2-100%       0-4-6	Gross yards passing	170	195
KICKOFFS Number-In End Zone-Touchbacks         4-3-3         5-5-5           PUNTS Number and Average         6-44.0         4-4-4           Had Blocked         0         6-64.0           FGS - PATS Had Blocked         0-0         6-64.0           Net Punting Average         35.5         3.3           TOTAL RETURN YARDAGE (Not Including Kickoffs)         6         4-6           No. and Yards Punt Returns         1-6         4-6           No. and Yards Kickoff Returns         1-19         6-6           No. and Yards Interception Returns         0-0         6-6           PENALTIES Number and Yards         3-25         5-6           FUMBLES Number and Lost         2-0         6-6           TOUCHDOWNS         2-0         1-6           Rushing         1         1-6           PEXTRA POINTS Made-Attempts         0-1         0-1           Kicking Made-Attempts         0-1         0-1           Rushing Made-Attempts         0-1         0-1           Rushing Made-Attempts         0-1         0-1           FIELD GOALS Made-Attempts         1-1         0-1           GOAL TO GO EFFICIENCY         1-1-100%         0-0-4	PASS ATTEMPTS-COMPLETIONS-HAD INTERCEPTED	27-16-1	28-18-0
PUNTS Number and Average         6-44.0         4-4.4           Had Blocked         0         6-4.4           FGS - PATS Had Blocked         0-0         0           Net Punting Average         35.5         3.3           TOTAL RETURN YARDAGE (Not Including Kickoffs)         6         4.4           No. and Yards Punt Returns         1-6         4.4           No. and Yards Kickoff Returns         1-19         6.6           No. and Yards Interception Returns         0-0         6.6           FUMBLES Number and Yards         3-25         5.5           FUMBLES Number and Lost         2-0         5.5           TOUCHDOWNS         2-0         6.6           Rushing         1         6.6           Passing         1         6.6           EXTRA POINTS Made-Attempts         0-1         6.6           Kicking Made-Attempts         0-1         6.6           Rushing Made-Attempts         0-1         6.6           Rushing Made-Attempts         0-1         6.6           FIELD GOALS Made-Attempts         1-1         6.6           GOAL TO GO EFFICIENCY         1-1-100%         0-0-4	Avg gain per pass play (inc.# thrown passing)	4.5	5.2
Had Blocked         0           FGs - PATs Had Blocked         0-0           Net Punting Average         35.5           TOTAL RETURN YARDAGE (Not Including Kickoffs)         6           No. and Yards Punt Returns         1-6           No. and Yards Kickoff Returns         1-19           No. and Yards Interception Returns         0-0           PENALTIES Number and Yards         3-25           FUMBLES Number and Lost         2-0           TOUCHDOWNS         2           Rushing         1           Passing         1           EXTRA POINTS Made-Attempts         0-2           Kicking Made-Attempts         0-1           Rushing Made-Attempts         0-1           Rushing Made-Attempts         0-1           Rushing Made-Attempts         0-1           FIELD GOALS Made-Attempts         1-1           ReD ZONE EFFICIENCY         2-2-100%           GOAL TO GO EFFICIENCY         1-1-100%	KICKOFFS Number-In End Zone-Touchbacks	4-3-3	5-5-4
FGs - PATs Had Blocked         0-0         1-0           Net Punting Average         35.5         33.5           TOTAL RETURN YARDAGE (Not Including Kickoffs)         6	PUNTS Number and Average	6-44.0	4-40.3
Net Punting Average         35.5         3           TOTAL RETURN YARDAGE (Not Including Kickoffs)         6           No. and Yards Punt Returns         1-6         4           No. and Yards Kickoff Returns         1-19         6           No. and Yards Interception Returns         0-0	Had Blocked	0	0
TOTAL RETURN YARDAGE (Not Including Kickoffs)         6           No. and Yards Punt Returns         1-6         4           No. and Yards Kickoff Returns         1-19         6           No. and Yards Interception Returns         0-0         6           PENALTIES Number and Yards         3-25         5           FUMBLES Number and Lost         2-0         6           TOUCHDOWNS         2         2           Rushing         1         6           Passing         1         6           EXTRA POINTS Made-Attempts         0-2         2           Kicking Made-Attempts         0-1         2           Rushing Made-Attempts         0-1         6           FIELD GOALS Made-Attempts         1-1         2           GOAL TO GO EFFICIENCY         2-2-100%         2-4-5           GOAL TO GO EFFICIENCY         1-1-100%         0-0-4	FGs - PATs Had Blocked	0-0	0-0
No. and Yards Punt Returns       1-6       4-4         No. and Yards Kickoff Returns       1-19       6-6         No. and Yards Interception Returns       0-0       -6-6         PENALTIES Number and Yards       3-25       5-5         FUMBLES Number and Lost       2-0       -6-6         TOUCHDOWNS       2       -6-6         Rushing       1       -6-6         Passing       1       -6-6         EXTRA POINTS Made-Attempts       0-1       -6-6         Kicking Made-Attempts       0-1       -6-6         Rushing Made-Attempts       0-1       -6-6         FIELD GOALS Made-Attempts       1-1       -6-6         GOAL TO GO EFFICIENCY       2-2-100%       2-4-50         GOAL TO GO EFFICIENCY       1-1-100%       0-0-6	Net Punting Average	35.5	33.8
No. and Yards Kickoff Returns       1-19       1-19       1-19       1-19       1-19       1-19       1-19       1-19       1-19       1-19       1-19       1-19       1-19       1-19       1-19       1-19       1-19       1-19       1-19       1-1-100%       1-1-10	TOTAL RETURN YARDAGE (Not Including Kickoffs)	6	54
No. and Yards Interception Returns       0-0         PENALTIES Number and Yards       3-25       5-5         FUMBLES Number and Lost       2-0	No. and Yards Punt Returns	1-6	4-51
PENALTIES Number and Yards         3-25         5-5           FUMBLES Number and Lost         2-0         5-5           TOUCHDOWNS         2         2           Rushing         1         4           Passing         1         5-5           EXTRA POINTS Made-Attempts         0-2         2           Kicking Made-Attempts         0-1         3-5           Rushing Made-Attempts         0-1         3-5           FIELD GOALS Made-Attempts         1-1         3-5           RED ZONE EFFICIENCY         2-2-100%         2-4-5           GOAL TO GO EFFICIENCY         1-1-100%         0-0-4	No. and Yards Kickoff Returns	1-19	0-0
FUMBLES Number and Lost         2-0           TOUCHDOWNS         2           Rushing         1           Passing         1           EXTRA POINTS Made-Attempts         0-2           Kicking Made-Attempts         0-1           Rushing Made-Attempts         0-1           FIELD GOALS Made-Attempts         1-1           RED ZONE EFFICIENCY         2-2-100%           GOAL TO GO EFFICIENCY         1-1-100%	No. and Yards Interception Returns	0-0	1-3
TOUCHDOWNS       2         Rushing       1         Passing       1         EXTRA POINTS Made-Attempts       0-2         Kicking Made-Attempts       0-1         Rushing Made-Attempts       0-1         FIELD GOALS Made-Attempts       1-1         RED ZONE EFFICIENCY       2-2-100%       2-4-5         GOAL TO GO EFFICIENCY       1-1-100%       0-0-4	PENALTIES Number and Yards	3-25	5-34
Rushing       1         Passing       1         EXTRA POINTS Made-Attempts       0-2       2         Kicking Made-Attempts       0-1       2         Rushing Made-Attempts       0-1       0         FIELD GOALS Made-Attempts       1-1       2         RED ZONE EFFICIENCY       2-2-100%       2-4-50         GOAL TO GO EFFICIENCY       1-1-100%       0-0-0	FUMBLES Number and Lost	2-0	1-1
Passing       1         EXTRA POINTS Made-Attempts       0-2       2         Kicking Made-Attempts       0-1       3         Rushing Made-Attempts       0-1       0         FIELD GOALS Made-Attempts       1-1       2         RED ZONE EFFICIENCY       2-2-100%       2-4-50         GOAL TO GO EFFICIENCY       1-1-100%       0-0-0	TOUCHDOWNS	2	2
EXTRA POINTS Made-Attempts       0-2       2         Kicking Made-Attempts       0-1       2         Rushing Made-Attempts       0-1       0         FIELD GOALS Made-Attempts       1-1       2         RED ZONE EFFICIENCY       2-2-100%       2-4-50         GOAL TO GO EFFICIENCY       1-1-100%       0-0-0	Rushing	1	1
Kicking Made-Attempts       0-1       2         Rushing Made-Attempts       0-1       0         FIELD GOALS Made-Attempts       1-1       2         RED ZONE EFFICIENCY       2-2-100%       2-4-50         GOAL TO GO EFFICIENCY       1-1-100%       0-0-0	Passing	1	1
Rushing Made-Attempts         0-1         0           FIELD GOALS Made-Attempts         1-1         2           RED ZONE EFFICIENCY         2-2-100%         2-4-50           GOAL TO GO EFFICIENCY         1-1-100%         0-0-0-0	EXTRA POINTS Made-Attempts	0-2	2-2
FIELD GOALS Made-Attempts         1-1         2           RED ZONE EFFICIENCY         2-2-100%         2-4-50           GOAL TO GO EFFICIENCY         1-1-100%         0-0-4	Kicking Made-Attempts	0-1	2-2
RED ZONE EFFICIENCY         2-2-100%         2-4-50           GOAL TO GO EFFICIENCY         1-1-100%         0-0-0	Rushing Made-Attempts	0-1	0-0
<b>GOAL TO GO EFFICIENCY</b> 1-1-100% 0-0-0	FIELD GOALS Made-Attempts	1-1	2-2
	RED ZONE EFFICIENCY	2-2-100%	2-4-50%
SAFETIES	GOAL TO GO EFFICIENCY	1-1-100%	0-0-0%
SALETIES 0	SAFETIES	0	0
FINAL SCORE 15	FINAL SCORE	15	20
TIME OF POSSESSION 29:36 30	TIME OF POSSESSION	29:36	30:24

# **Ball Possession And Drive Chart**

### **Washington Redskins**

#	Time Recd	Time Lost	_	How Ball Obtained	Drive Began	# Play	Yds Gain	Yds Pen	Net Yds	1st Down	Last Scrm	How Given Up
1	15:00	12:50	2:10	Kickoff	WAS 25	3	-10	0	-10	0	WAS 15	Punt
2	9:06	7:28	1:38	Kickoff	WAS 8	3	5	0	5	0	WAS 13	Punt
3	5:18	3:40		Punt	WAS 12	3	9	0	9	0	WAS 21	Punt
4	0:34	11:22		Kickoff	WAS 25	7	23	 5	28	2	GB 47	Punt
5	9:30	3:44	5:46	Punt	WAS 5	11	95	0	95	6	* GB 2	Touchdown
6	0:51	0:01	0:50	Fumble	WAS 40	4	14	5	19	1	GB 41	Interception
7	10:08	7:58	2:10	Kickoff	WAS 25	3	1	-10	-9	0	WAS 16	Punt
8	6:45	0:11		Punt	WAS 20	12	37	9	46	3	GB 34	Field Goal
9	13:19	9:58		Punt	WAS 30	6	20	0	20	1	50	Punt
10	2:34	1:17	1:17	Kickoff	WAS 25	8	75	0	75	5	* GB 13	Touchdown

(215) Average WAS 22

### **Green Bay Packers**

	_											
#	Time Recd	Time Lost		How Ball Obtained	Drive Began	# Play	Yds Gain	Yds Pen	Net Yds	1st Down	Last Scrm	How Given Up
1	12:50	9:06	3:44	Punt	50	7	55	-5	50	3	* WAS 4	Touchdown
2	7:28	5:18	2:10	Punt	WAS 48	3	-1	0	-1	0	WAS 49	Punt
3	3:40	0:34		Punt	GB 43	5	57	0	57	3	* WAS 12	Touchdown
4	11:22	9:30		Punt	GB 12	4	43	0	43	1	WAS 45	Punt
5	3:44	0:51	2:53	Kickoff	GB 25	9	40	-5	35	3	WAS 27	Fumble
6	0:01	0:00	0:01	Interception	GB 27	1	-1	0	-1	0	GB 27	End of Half
7	15:00	10:08	4:52	Kickoff	GB 25	10	60	0	60	3	* WAS 15	Field Goal
8	7:58	6:45	1:13	Punt	WAS 49	3	5	0	5	0	WAS 44	Punt
9	0:11	13:19	1:52	Kickoff	GB 25	4	11	0	11	1	GB 36	Punt
10	9:58	2:34	7:24	Punt	GB 11	14	74	0	74	4	* WAS 15	Field Goal
11	1:17	0:00	1:17	Kickoff	WAS 47	2	-2	0	-2	0	WAS 48	End of Game

(374) Average GB 34

<sup>\*</sup> inside opponent's 20

Time of	Possession by Quarter	1st	2nd	3rd	4th	ОТ	Total
Visitor	Washington Redskins	6:00	10:14	8:44	4:38		29:36
Home	Green Bay Packers	9:00	4:46	6:16	10:22		30:24

**Kickoff Drive No.-Start Average** Redskins: 5 - WAS 22 Packers: 3 - GB 25

# **Final Defensive Statistics**

Washington Redskins			R	egular	Defens	ive Pl	lays					9	Special '	Team	ıs			Misc		
	TKL	AST	СОМВ	SK	/ YDS	TFL	Q	IN	PD	FF	FR	TKL	AST	FF	FR	BL	TKL	AST	FF	FR
C.Holcomb	6	1	7	0	0	0	0	0	0	0	0	2	0	0	0	0	0	0	0	0
J.Moreland	6	1	7	0	0	1	0	0	0	0	0	0	0	0	0	0	0	0	0	0
Jon.Allen	5	0	5	0	0	0	1	0	0	0	0	0	0	0	0	0	0	0	0	0
J.Bostic	3	2	5	0	0	0	1	0	0	0	0	0	0	0	0	0	0	0	0	0
L.Collins	4	0	4	0	0	0	0	0	0	0	0	0	0	0	0	0	0	0	0	0
M.Ioannidis	3	0	3	1	6	1	1	0	0	0	0	0	0	0	0	0	0	0	0	0
D.Payne	3	0	3	1	2	1	1	0	0	0	0	0	0	0	0	0	0	0	0	0
M.Nicholson	3	0	3	0	0	0	0	0	0	0	0	0	0	0	0	0	0	0	0	0
S.Thomas	1	2	3	0	0	0	0	0	0	0	0	1	0	0	0	0	0	0	0	0
R.Anderson	2	0	2	1	13	0	1	0	0	1	1	0	0	0	0	0	0	0	0	0
F.Moreau	2	0	2	0	0	0	0	0	0	0	0	0	0	0	0	0	0	0	0	0
S.Hamilton	1	1	2	0	0	0	0	0	1	0	0	0	0	0	0	0	0	0	0	0
M.Sweat	1	1	2	0	0	0	0	0	0	0	0	0	0	0	0	0	0	0	0	0
R.Kerrigan	1	0	1	1	7	1	1	0	0	0	0	0	0	0	0	0	0	0	0	0
N.Orchard	0	1	1	0	0	0	0	0	0	0	0	0	0	0	0	0	0	0	0	0
T.Settle	0	0	0	0	0	0	1	0	0	0	0	0	0	0	0	0	0	0	0	0
J.Reaves	0	0	0	0	0	0	0	0	0	0	0	1	0	0	0	0	0	0	0	0
J.Sprinkle	0	0	0	0	0	0	0	0	0	0	0	0	0	0	0	0	1	0	0	0
A.Peterson	0	0	0	0	0	0	0	0	0	0	0	0	0	0	0	0	0	0	0	1
T.McLaurin	0	0	0	0	0	0	0	0	0	0	0	0	0	0	0	0	0	0	0	1
Total	41	9	50	4	28	4	7	0	1	1	1	4	0	0	0	0	1	0	0	2

TKL = Tackle AST = Assist COMB = Combined QH=QB Hit IN = Interception PD = Pass Defense FF = Forced Fumble FR = Fumble Recovery

<b>Green Bay Packers</b>			R	egular	Defens	ive Pl	lays					S	pecial '	Team	ıs			Misc		
	TKL	AST	СОМВ	SK	/ YDS	TFL	QH	IN	PD	FF	FR	TKL	AST	FF	FR	BL	TKL	AST	FF	FR
B.Martinez	5	5	10	0	0	0	0	0	1	0	0	0	0	0	0	0	0	0	0	0
A.Amos	6	1	7	1	4	1	1	1	2	0	0	0	0	0	0	0	0	0	0	0
T.Lancaster	3	2	5	0	0	1	0	0	0	0	0	0	0	0	0	0	0	0	0	0
B.Goodson	2	3	5	0	0	0	0	0	0	0	0	0	0	0	0	0	0	0	0	0
C.Sullivan	4	0	4	0	0	0	0	0	1	0	0	0	0	0	0	0	0	0	0	0
Z.Smith	3	0	3	0	0	1	1	0	0	1	0	0	0	0	0	0	0	0	0	0
J.Alexander	3	0	3	0	0	0	0	0	0	0	0	0	0	0	0	0	0	0	0	0
D.Lowry	3	0	3	0	0	0	0	0	0	0	0	0	0	0	0	0	0	0	0	0
R.Gary	3	0	3	0	0	1	0	0	0	0	0	0	0	0	0	0	0	0	0	0
K.Clark	2	1	3	1.5	14.5	1	2	0	0	0	0	0	0	0	0	0	0	0	0	0
D.Savage	2	1	3	0	0	0	0	0	0	1	0	0	0	0	0	0	0	0	0	0
P.Smith	2	0	2	1	5	1	3	0	0	0	0	0	0	0	0	0	0	0	0	0
T.Williams	1	1	2	0	0	0	0	0	0	0	0	0	0	0	0	0	0	0	0	0
K.Fackrell	0	2	2	0.5	5.5	0	) 1	0	0	0	0	0	0	0	0	0	0	0	0	0
I.Campbell	1	0	1	0	0	0	0	0	0	0	0	1	0	0	0	0	0	0	0	0
K.Keke	1	0	1	0	0	0	0	0	0	0	0	0	0	0	0	0	0	0	0	0
J.Jackson	1	0	1	0	0	0	0	0	0	0	0	0	0	0	0	0	0	0	0	0
W.Redmond	0	0	0	0	0	0	0	0	0	0	0	1	0	0	0	0	0	0	0	0
B.Bulaga	0	0	0	0	0	0	0	0	0	0	0	0	0	0	0	0	1	0	0	0
Total	42	16	58	4	29	6	8	1	4	2	0	2	0	0	0	0	1	0	0	0

# **First Half Summary**

PERIOD SCORES

TIME OF POSSESSION

		Scoring Flays	
		Scoring Plays	
Packers	14 0 = 14	Packers	13:46
Redskins	0 6 = 6	Redskins	16:14

Team	Qtr	Time	Play Description (Extra Point) (Drive Info)	Visitor	Home
Packers	1	9:06	A.Jones 4 yd. run (M.Crosby kick) (7-50, 3:44)	0	7
Packers	1	0:34	R.Tonyan 12 yd. pass from A.Rodgers (M.Crosby kick) (5-57, 3:06)	0	14
Redskins	2	3:44	A.Peterson 2 yd. run (kick failed, wr) (11-95, 5:46)	6	14

	Washington Redskins	Green Bay Packers
TOTAL FIRST DOWNS	9	10
First Downs Rushing-Passing-by Penalty	5 - 3 - 1	4 - 6 - 0
THIRD DOWN EFFICIENCY	1-5-20%	3-6-50%
TOTAL NET YARDS	136	193
Total Offensive Plays	31	29
NET YARDS RUSHING	90	91
NET YARDS PASSING	46	102
Gross Yards Passing	66	124
Times thrown-yards lost attempting to pass	3-20	3-22
Pass Attempts-Completions-Had Intercepted	11 - 5 - 1	15 - 10 - 0
Punts-Number and Average	4 - 45.3	2 - 38.5
Penalties-Number and Yards	1 - 10	4 - 20
Fumbles-Number and Lost	1 - 0	1 - 1
Red Zone Efficiency	1-1-100%	2-2-100%
Average Drive Start	WAS 19	GB 35

	Was	hingto	n Reds	skins						Gre	en Bay	Packe	ers				
RUSHING			ATT	YDS	AVG	3	LG	TD	RUSHING			ATT	YDS	AVC	G	LG	TD
A.Peterson			12	48	4.0	)	13	1	A.Jones			7	73	10.	4	42	1
D.Guice			5	42	8.4	4	23	0	A.Rodgers			2	12	6.0	0	13	0
									J.Williams			2	6	3.0	0	6	0
Total			17	90	5.3	3	23	1	Total			11	91	8.	3	42	1
PASSING	ATT	СМР	YDS	SK/YD	TD	LG	IN	RT	PASSING	ATT	СМР	YDS	SK/YD	TD	LG	IN	RT
D.Haskins	11	5	66	3/20	0	30	1	27.1	A.Rodgers	15	10	124	3/22	1	25	0	114.3
Total	11	5	66	3/20	0	30	1	27.1	Total	15	10	124	3/22	1	25	0	114.3
PASS RECEIVING		TAR	REC	YDS	AVG	3	LG	TD	PASS RECEIVING		TAR	REC	YDS	AVO	G	LG	TD
S.Sims		3	2	24	12.0	)	13	0	D.Adams		4	3	36	12.0	0	15	0
C.Thompson		2	2	12	6.0	)	9	0	J.Graham		4	2	45	22.	5	25	0
K.Harmon		3	1	30	30.0	)	30	0	A.Lazard		2	2	19	9.	5	17	0
T.McLaurin		3	0	0	0.0	)	0	0	A.Jones		2	2	12	6.0	0	9	0
									R.Tonyan		1	1	12	12.	0	12	1
									J.Sternberger		1	0	0	0.0	0	0	0
									J.Williams		1	0	0	0.0	0	0	0
Total		11	5	66	13.2	2	30	0	Total		15	10	124	12.	4	25	1

Washington Redskins		Regular Defensive Plays				Special Teams							Misc							
	TKL	AST	СОМВ	SK	/ YDS	TFL	Q	IN	PD	FF	FR	TKL	AST	FF	FR	BL	TKL	AST	FF	FR
C.Holcomb	4	0	4	0	0	0	0	0	0	0	0	2	0	0	0	0	0	0	0	0
L.Collins	3	0	3	0	0	0	0	0	0	0	0	0	0	0	0	0	0	0	0	0
D.Payne	3	0	3	1	2	1	1	0	0	0	0	0	0	0	0	0	0	0	0	0
J.Moreland	2	1	3	0	0	0	0	0	0	0	0	0	0	0	0	0	0	0	0	0
Total	12	1	13	1	2	1	1	0	0	0	0	2	0	0	0	0	0	0	0	0

# **First Half Summary**

<b>Green Bay Packers</b>			Re	egular	Defens	ive Pla	ays					S	pecial '	Team	ıs			Misc		
	TKL	AST	СОМВ	SK	/ YDS	TFL	QН	IN	PD	FF	FR	TKL	AST	FF	FR	BL	TKL	AST	FF	FR
B.Martinez	3	2	5	0	0	0	0	0	1	0	0	0	0	0	0	0	0	0	0	0
A.Amos	3	1	4	1	4	1	1	1	1	0	0	0	0	0	0	0	0	0	0	0
T.Lancaster	1	2	3	0	0	1	0	0	0	0	0	0	0	0	0	0	0	0	0	0
B.Goodson	0	3	3	0	0	0	0	0	0	0	0	0	0	0	0	0	0	0	0	0
Total	7	8	15	1	4	2	1	1	2	0	0	0	0	0	0	0	0	0	0	0

Play By Play First Quarter 12/8/2019

GB wins the coin toss and elects to defer. WAS elects to Receive, and GB elects to defend the north goal.

M.Crosby kicks 65 yards from GB 35 to end zone, Touchback.

### Washington Redskins at 15:00

1-10-WAS 25	(15:00) T.Bergstrom reported in as eligible. A.Peterson left tackle to WAS 25 for no gain (B.Martinez, T.Lancaste	r).

2-10-WAS 25 (14:18) (Shotgun) D.Guice right tackle to WAS 26 for 1 yard (Z.Smith).

3-9-WAS 26 (13:38) (Shotgun) D.Haskins sacked at WAS 15 for -11 yards (sack split by K.Clark and K.Fackrell).

4-20-WAS 15 (12:59) T.Way punts 45 yards to GB 40, Center-N.Sundberg. T.Ervin to 50 for 10 yards (C.Holcomb).

### Green Bay Packers at 12:50

1-10-50	(12:50) A.Rodgers pass short left to J.Graham to WAS 30 for 20 yards (M.Nicholson).	P1
1-10-WAS 30	(12:09) (Shotgun) A.Rodgers pass short left to A.Jones pushed ob at WAS 27 for 3 yards (C.Holcomb).	
2-7-WAS 27	(11:45) A.Jones left end pushed ob at WAS 21 for 6 yards (L.Collins).	
3-1-WAS 21	(11:12) PENALTY on GB-M.Lewis, False Start, 5 yards, enforced at WAS 21 - No Play.	
3-6-WAS 26	(10:49) (Shotgun) A.Rodgers scrambles left end to WAS 13 for 13 yards (J.Moreland).	R2
<u>1-10-WAS 13</u>	(10:01) A.Rodgers pass incomplete short middle to J.Sternberger.	
2-10-WAS 13	(9:53) (Shotgun) A.Rodgers pass short right to A.Jones to WAS 4 for 9 yards (C.Holcomb).	
	Timeout #1 by GB at 09:10.	
3-1-WAS 4	(9:10) (Shotgun) A.Jones up the middle for 4 yards, TOUCHDOWN.	R3

### WAS 0 GB 7, 7 plays, 50 yards, 3:44 drive, 5:54 elapsed

M.Crosby kicks 66 yards from GB 35 to WAS -1. S.Sims to WAS 18 for 19 yards (W.Redmond).

M.Crosby extra point is GOOD, Center-H.Bradley, Holder-J.Scott.

PENALTY on WAS-J.Sprinkle, Offensive Holding, 10 yards, enforced at WAS 18.

### Washington Redskins at 9:06, (1st play from scrimmage 9:01)

1-10-WAS 8	(9:01) (Shotgun) D.Haskins sacked at WAS 4 for -4 yards (A.Amos).
2-14-WAS 4	(8:20) (Shotgun) D.Haskins pass incomplete short left to T.McLaurin.
3-14-WAS 4	(8:17) (Shotgun) D.Haskins pass short right to C.Thompson to WAS 13 for 9 yards (J.Alexander).
4-5-WAS 13	(7:39) T.Way punts 47 yards to GB 40, Center-N.Sundberg. T.Ervin to WAS 48 for 12 yards (C.Holcomb).

### Green Bay Packers at 7:28

1-10-WAS 48	(7:28) (Shotgun) J.Williams up the middle to WAS 48 for no gain (M.Ioannidis).
2-10-WAS 48	(6:53) (Shotgun) J.Williams up the middle to WAS 42 for 6 yards (C.Holcomb).
3-4-WAS 42	(6:13) (Shotgun) A.Rodgers sacked at WAS 49 for -7 yards (R.Kerrigan).
4-11-WAS 49	(5:25) J.Scott punts 37 yards to WAS 12, Center-H.Bradley, out of bounds.

### Washington Redskins at 5:18

1-10-WAS 12	(5:18) T.Bergstrom reported in as eligible. A.Peterson right tackle to WAS 15 for 3 yards (A.Amos).
2-7-WAS 15	(4:37) A.Peterson left tackle to WAS 21 for 6 yards (D.Lowry).
3-1-WAS 21	(3:54) (Shotgun) D.Haskins pass incomplete short middle to T.McLaurin (C.Sullivan).
4-1-WAS 21	(3:51) T.Way punts 54 yards to GB 25, Center-N.Sundberg. T.Ervin to GB 43 for 18 yards (S.Thomas).

### Green Bay Packers at 3:40

J	reen Bay Packers a	11.5:40	
	1-10-GB 43	(3:40) A.Rodgers pass short right to J.Graham to WAS 32 for 25 yards (D.Payne).	P4
	<u>1-10-WAS 32</u>	(2:53) A.Jones right end to WAS 28 for 4 yards (D.Payne).	
	2-6-WAS 28	(2:07) A.Jones left end to WAS 12 for 16 yards (L.Collins).	R5
	<u>1-10-WAS 12</u>	(1:22) A.Jones up the middle to WAS 12 for no gain (Jon.Allen).	
	2-10-WAS 12	(:39) (Shotgun) A.Rodgers pass short middle to R.Tonyan for 12 yards, TOUCHDOWN.	P6
		M.Crosby extra point is GOOD, Center-H.Bradley, Holder-J.Scott.	

### WAS 0 GB 14, 5 plays, 57 yards, 3:06 drive, 14:26 elapsed

M.Crosby kicks 65 yards from GB 35 to end zone, Touchback.

### Washington Redskins at 0:34

1-10-WAS 25 (:34) A.Peterson left guard to WAS 33 for 8 yards (K.Keke).

END OF QUARTER		Time	F	irst D	owns		Efficiencies			
	Score	Poss	R	P	$\mathbf{X}$	T	3 Down	4 Down		
Washington Redskins	0	6:00	0	0	0	0	0/3	0/0		
Green Bay Packers	14	9:00	3	3	0	6	2/3	0/0		

	washington Reusanis vs Green day rackers at Lambeau Field	
Play By Play	Second Quarter	12/8/2019
Washington Redskir	as continued.	
2-2-WAS 33	(15:00) A.Peterson right tackle to WAS 32 for -1 yards (T.Lancaster).	
3-3-WAS 32	(14:15) (Shotgun) PENALTY on GB-K.Fackrell, Neutral Zone Infraction, 5 yards, enforced at WAS 32 - No Play.	X1
1-10-WAS 37	(14:04) A.Peterson up the middle to WAS 42 for 5 yards (B.Martinez).	
2-5-WAS 42	(13:24) (Shotgun) D.Haskins pass short left to S.Sims pushed ob at GB 45 for 13 yards (C.Sullivan).	P2
<u>1-10-GB 45</u>	(12:57) A.Peterson right end to GB 42 for 3 yards (P.Smith).	
2-7-GB 42	(12:17) (Shotgun) D.Haskins pass incomplete deep right to T.McLaurin.	
3-7-GB 42	(12:11) (Shotgun) D.Haskins sacked at GB 47 for -5 yards (P.Smith).	
4-12-GB 47	(11:30) T.Way punts 35 yards to GB 12, Center-N.Sundberg, fair catch by T.Ervin.	
Green Bay Packers	at 11:22	
1-10-GB 12	(11:22) A.Jones up the middle pushed ob at WAS 46 for 42 yards (M.Nicholson).	R7
<u>1-10-WAS 46</u>	(10:34) A.Rodgers pass incomplete deep left to J.Graham.	
2-10-WAS 46	(10:27) A.Jones left end to WAS 45 for 1 yard (C.Holcomb).	
3-9-WAS 45	(9:42) (Shotgun) A.Rodgers pass incomplete short middle to J.Graham (S.Hamilton).	
4-9-WAS 45	(9:37) J.Scott punts 40 yards to WAS 5, Center-H.Bradley, fair catch by S.Sims.	
Vashington Redsk	ins at 9:30	
1-10-WAS 5	(9:30) T.Bergstrom reported in as eligible. D.Guice left tackle to WAS 12 for 7 yards (B.Martinez; B.Goodson).	
2-3-WAS 12	(8:53) (Shotgun) D.Guice left guard to WAS 19 for 7 yards (R.Gary).	R3
<u>1-10-WAS 19</u>	(8:18) D.Guice up the middle to WAS 23 for 4 yards (I.Campbell).	
2-6-WAS 23	(7:40) T.Bergstrom reported in as eligible. A.Peterson up the middle to WAS 34 for 11 yards (B.Goodson; T.Williams).	R4
<u>1-10-WAS 34</u>	(7:03) D.Guice right end to GB 43 for 23 yards (D.Savage). WAS-D.Guice was injured during the play.	R5
<u>1-10-GB 43</u>	(6:42) T.Bergstrom reported in as eligible. A.Peterson left guard to GB 42 for 1 yard (B.Martinez, T.Lancaster).	
2-9-GB 42	(6:05) (Shotgun) A.Peterson up the middle to GB 29 for 13 yards (B.Martinez; B.Goodson).	R6
1-10-GB 29 2-13-GB 32	(5:24) A.Peterson left end to GB 34 for -5 yards (Z.Smith). FUMBLES (Z.Smith), and recovers at GB 32. A.Peterson to GB 32 for no gain (R.Gary).  (4:41) (Shotgun) D.Haskins pass short left to S.Sims to GB 28 for 4 yards (B.Martinez). FUMBLES (B.Martinez), RECOVERED by GB-A.A at GB 21. A.Amos to GB 21 for no gain (K.Harmon).	amos
3-13-GB 32	The Replay Official reviewed the pass completion ruling, and the play was REVERSED. (Shotgun) D.Haskins pass incomplete short left to S.Sims (B.Martinez). (4:37) (Shotgun) D.Haskins pass deep middle to K.Harmon to GB 2 for 30 yards (A.Amos; D.Savage).	P7
<u>1-2-GB 2</u>	(3:48) A.Peterson right end for 2 yards, TOUCHDOWN.	R8
	D.Hopkins extra point is No Good, Wide Right, Center-N.Sundberg, Holder-T.Way.	
	WAS 6 GB 14, 11 plays, 95 yards, 5:46 drive, 11:16 elapsed	
).Hopkins kicks 65	yards from WAS 35 to end zone, Touchback.	
Green Bay Packers	at 3:44	
1-10-GB 25	(3:44) A.Rodgers pass short left to A.Lazard to GB 27 for 2 yards (F.Moreau).	
2-8-GB 27	(3:01) A.Rodgers pass incomplete short left to J.Williams [Jon.Allen].	
3-8-GB 27	(2:57) (Shotgun) A.Rodgers pass short middle to A.Lazard to GB 44 for 17 yards (J.Moreland).	P8
<u>1-10-GB 44</u>	(2:14) A.Rodgers pass short right to D.Adams ran ob at WAS 41 for 15 yards (S.Thomas).	P9
Γwo-Minute Warnir	ng	
1-10-WAS 41	(2:00) (Shotgun) PENALTY on GB-A.Lazard, False Start, 5 yards, enforced at WAS 41 - No Play.	
1-15-WAS 46	(2:00) (Shotgun) A.Rodgers sacked at WAS 48 for -2 yards (D.Payne).	
2-17-WAS 48	(1:16) (Shotgun) A.Rodgers pass short left to D.Adams pushed ob at WAS 36 for 12 yards (S.Thomas; J.Moreland).	
	Timeout #2 by GB at 01:10.	
3-5-WAS 36	(1:10) (Shotgun) A.Rodgers pass incomplete short left to D.Adams.	
4-5-WAS 36	(1:05) (Shotgun) A.Rodgers pass short left to D.Adams ran ob at WAS 27 for 9 yards (L.Collins).	P10
1-10-WAS 27	(:58) (Shotgun) A.Rodgers sacked at WAS 38 for -11 yards (R.Anderson). FUMBLES (R.Anderson), RECOVERED by WAS-R.Anderson at WAS 40. R.Anderson to WAS 40 for no gain (B.Bulaga).	
Washington Redsk	ins at 0:51	
1-10-WAS 40	(:51) (Shotgun) D.Haskins pass short right to C.Thompson to WAS 43 for 3 yards (C.Sullivan).	
2-7-WAS 43	(:28) (No Huddle, Shotgun) D.Haskins pass short middle to S.Sims to GB 46 for 11 yards (A.Amos).	P9
	Timeout #1 by WAS at 00:21.	

1-10-GB 46

 $\left(:21\right)$  (Shotgun) D.Haskins sacked at WAS 45 for -9 yards (B.Martinez).

PENALTY on GB, Illegal Substitution, 5 yards, enforced at GB 46 - No Play.

2-5-GB 41 (:08) (Shotgun) D.Haskins pass deep left intended for K.Harmon INTERCEPTED by A.Amos [Z.Smith] at GB 24. A.Amos pushed ob at GB 27 for 3 yards (J.Sprinkle).

Green Bay Packers at 0:01

1-10-GB 27  $(:\!01)$  A.Rodgers kneels to GB 26 for -1 yards.

END OF QUARTER		Time					Efficiencies	
	Score	Poss	R	P	X	T	3 Down	4 Down
Washington Redskins	6	10:14	5	3	1	9	1/2	0/0
Green Bay Packers	14	4:46	1	3	0	4	1/3	1/1

**Third Quarter Play By Play** 12/8/2019

GB elects to Receive, and WAS elects to defend the goal.

D.Hopkins kicks 65 yards from WAS 35 to end zone, Touchback.

Green B	ay Packers	at 15:	:00
---------	------------	--------	-----

4-4-WAS 15	(10:11) M.Crosby 32 yard field goal is GOOD, Center-H.Bradley, Holder-J.Scott.	
3-4-WAS 15	(10:19) (Shotgun) A.Rodgers pass incomplete short right to D.Adams.	
2-10-WAS 21	(11:05) A.Jones right end to WAS 15 for 6 yards (M.Ioannidis).	
<u>1-10-WAS 21</u>	(11:50) (Shotgun) A.Jones left end to WAS 21 for no gain (M.Sweat).	
4-1-WAS 28	(12:30) J.Williams left guard to WAS 21 for 7 yards (C.Holcomb; N.Orchard).	R13
3-1-WAS 28	(12:35) (Shotgun) A.Rodgers pass incomplete short right.	
2-5-WAS 32	(13:01) A.Rodgers pass short left to A.Jones pushed ob at WAS 28 for 4 yards (C.Holcomb). WAS-R.Kerrigan was injured during the play.	
<u>1-10-WAS 37</u>	(13:40) (Shotgun) A.Jones right guard to WAS 32 for 5 yards (Jon.Allen).	
<u>1-10-GB 40</u>	(14:29) A.Jones right end to WAS 37 for 23 yards (Jon.Allen).	R12
1-10-GB 25	(15:00) A.Rodgers pass short left to A.Jones pushed ob at GB 40 for 15 yards (C.Holcomb).	P11
	1-10-GB 40 1-10-WAS 37 2-5-WAS 32 3-1-WAS 28 4-1-WAS 28 1-10-WAS 21 2-10-WAS 21 3-4-WAS 15	1-10-GB 40 (14:29) A.Jones right end to WAS 37 for 23 yards (Jon.Allen).  1-10-WAS 37 (13:40) (Shotgun) A.Jones right guard to WAS 32 for 5 yards (Jon.Allen).  2-5-WAS 32 (13:01) A.Rodgers pass short left to A.Jones pushed ob at WAS 28 for 4 yards (C.Holcomb). WAS-R.Kerrigan was injured during the play.  3-1-WAS 28 (12:35) (Shotgun) A.Rodgers pass incomplete short right.  4-1-WAS 28 (12:30) J.Williams left guard to WAS 21 for 7 yards (C.Holcomb; N.Orchard).  1-10-WAS 21 (11:50) (Shotgun) A.Jones left end to WAS 21 for no gain (M.Sweat).  2-10-WAS 21 (11:05) A.Jones right end to WAS 15 for 6 yards (M.Ioannidis).  3-4-WAS 15 (10:19) (Shotgun) A.Rodgers pass incomplete short right to D.Adams.

### WAS 6 GB 17, 10 plays, 60 yards, 4:52 drive, 4:52 elapsed

M.Crosby kicks 65 yards from GB 35 to end zone, Touchback.

### Washington Redskins at 10:08

~	n n 1	. <del> </del>
	4-19-WAS 16	(8:09) T.Way punts 44 yards to GB 40, Center-N.Sundberg. T.Ervin to WAS 49 for 11 yards (J.Reaves).
	3-10-WAS 25	(8:51) (Shotgun) D.Haskins sacked at WAS 16 for -9 yards (K.Clark).
	2-20-WAS 15	(9:38) (Shotgun) D.Haskins pass short middle to C.Thompson to WAS 18 for 3 yards (D.Savage). FUMBLES (D.Savage), touched at WAS 20, recovered by WAS-T.McLaurin at WAS 25. T.McLaurin to WAS 25 for no gain (D.Lowry).
	1-20-WAS 15	(9:43) (Shotgun) D.Haskins pass incomplete short middle to S.Sims.
		PENALTY on WAS-M.Moses, Offensive Holding, 10 yards, enforced at WAS 25 - No Play.
	1-10-WAS 25	(10:08) A.Peterson right end pushed ob at WAS 43 for 18 yards (T.Williams).

### Green Bay Packers at 7:58

1-10-WAS 49	(7:58) A.Rodgers pass incomplete short left to D.Vitale [T.Settle].
2-10-WAS 49	(7:50) (Shotgun) A.Rodgers pass short right to M.Lewis to WAS 44 for 5 yards (J.Moreland).
3-5-WAS 44	(7:02) (Shotgun) A.Rodgers pass incomplete short middle to A.Lazard [R.Anderson].
4-5-WAS 44	(6:52) J.Scott punts 44 yards to end zone, Center-H.Bradley, Touchback.

Washington Redskins	s at 6:45	
1-10-WAS 20	(6:45) T.Bergstrom reported in as eligible. A.Peterson right end to WAS 25 for 5 yards (T.Lancaster).	
2-5-WAS 25	(6:11) A.Peterson up the middle to WAS 26 for 1 yard (A.Amos, B.Martinez).	
3-4-WAS 26	(5:33) (Shotgun) D.Haskins pass short left to S.Sims pushed ob at WAS 34 for 8 yards (T.Williams).	P10
<u>1-10-WAS 34</u>	(5:04) T.Bergstrom reported in as eligible. A.Peterson left end to WAS 39 for 5 yards (B.Goodson).	
2-5-WAS 39	(4:26) D.Haskins pass incomplete deep left to S.Sims (A.Amos) [P.Smith].	
3-5-WAS 39	(4:19) (Shotgun) PENALTY on WAS-M.Moses, False Start, 5 yards, enforced at WAS 39 - No Play.	
3-10-WAS 34	(4:19) (Shotgun) D.Haskins pass incomplete short middle to S.Sims.	
	PENALTY on GB-T.Williams, Defensive Pass Interference, 14 yards, enforced at WAS 34 - No Play.	X11
<u>1-10-WAS 48</u>	(4:14) A.Peterson left end pushed ob at GB 48 for 4 yards (A.Amos).	
2-6-GB 48	(3:30) (Shotgun) W.Smallwood left tackle to GB 44 for 4 yards (K.Clark).	
3-2-GB 44	(2:47) (Shotgun) D.Haskins pass short middle to T.McLaurin to GB 36 for 8 yards (J.Alexander) [P.Smith].	P12
<u>1-10-GB 36</u>	(2:03) T.Bergstrom reported in as eligible. A.Peterson left end to GB 35 for 1 yard (R.Gary).	
2-9-GB 35	(1:24) D.Haskins left end to GB 36 for -1 yards (Z.Smith). GB-Z.Smith was injured during the play.	
3-10-GB 36	(:59) (Shotgun) D.Haskins pass short right to C.Thompson to GB 34 for 2 yards (K.Fackrell; B.Martinez).	
4-8-GB 34	(:16) D.Hopkins 52 yard field goal is GOOD, Center-N.Sundberg, Holder-T.Way.	

### WAS 9 GB 17, 12 plays, 46 yards, 1 penalty, 6:34 drive, 14:49 elapsed

D.Hopkins kicks 65 yards from WAS 35 to end zone, Touchback.

### Green Bay Packers at 0:11

1-10-GB 25	(:11) A.Jones left end to GB 35 for 10 yards (J.Moreland).
------------	--

R14 END OF QUARTER Time First Downs **Efficiencies** 

	Score	Poss	R	P	X	T	3 Down	4 Down
Washington Redskins	9	8:44	0	2	1	3	2/4	0/0
Green Bay Packers	17	6:16	3	1	0	4	0/3	1/1

Fourth Quarter Play By Play 12/8/2019 Green Bay Packers continued. 1-10-GB 35 (15:00) A.Jones right end to GB 30 for -5 yards (J.Moreland). 2-15-GB 30 (14:22) (Shotgun) A.Rodgers scrambles up the middle to GB 36 for 6 yards (J.Bostic). 3-9-GB 36 (13:36) (Shotgun) A.Rodgers pass incomplete deep left to A.Jones [J.Bostic]. 4-9-GB 36 (13:30) J.Scott punts 40 yards to WAS 24, Center-H.Bradley. S.Sims to WAS 30 for 6 yards (I.Campbell). Washington Redskins at 13:19 1-10-WAS 30 (13:19) A.Peterson right guard to WAS 34 for 4 yards (T.Lancaster). 2-6-WAS 34 (12:46) (Shotgun) A.Peterson right tackle to WAS 38 for 4 yards (A.Amos, B.Martinez). 3-2-WAS 38 (12:22) (No Huddle, Shotgun) D.Haskins pass short right to S.Sims to WAS 46 for 8 yards (C.Sullivan). P13 (11:36) (Shotgun) A.Peterson up the middle to 50 for 4 yards (D.Lowry). 1-10-WAS 46 2-6-50 (10:49) T.Bergstrom reported in as eligible. W.Smallwood left guard to 50 for no gain (B.Goodson). 3-6-50 (10:10) (Shotgun) D.Haskins pass incomplete deep middle to K.Harmon. 4-6-50 (10:05) T.Way punts 39 yards to GB 11, Center-N.Sundberg, fair catch by T.Ervin. Green Bay Packers at 9:58 1-10-GB 11 (9:58) A.Rodgers sacked at GB 5 for -6 yards (M.Ioannidis). 2-16-GB 5 (9:14) (Shotgun) A.Rodgers pass short right to A.Jones to GB 7 for 2 yards (S.Hamilton). 3-14-GB 7 (8:28) (Shotgun) A.Rodgers pass deep right to A.Jones to GB 32 for 25 yards (M.Nicholson). P15 1-10-GB 32 (7:26) J.Williams right tackle to GB 34 for 2 yards (J.Bostic). 2-8-GB 34 (6:08) J.Williams right end to GB 39 for 5 yards (M.Sweat; S.Hamilton). 3-3-GB 39 (5:59) (Shotgun) A.Jones up the middle to GB 44 for 5 yards (Jon.Allen). R16 1-10-GB 44 (5:14) (No Huddle, Shotgun) A.Rodgers pass short right to J.Graham pushed ob at GB 48 for 4 yards (L.Collins). 2-6-GB 48 (4:39) A.Rodgers pass short right to G.Allison to WAS 23 for 29 yards (F.Moreau), FUMBLES (F.Moreau), RECOVERED by WAS-P17 M.Nicholson at WAS 13. M.Nicholson to WAS 21 for 8 yards (A.Lazard). The Replay Official reviewed the runner was not down by contact ruling, and the play was REVERSED. A.Rodgers pass short right to G.Allison to WAS 41 for 11 yards (F.Moreau). 1-10-WAS 41 (4:21) A.Rodgers pass short right to D.Adams to WAS 36 for 5 yards (J.Moreland). (3:44) A.Jones right tackle to WAS 24 for 12 yards (S.Thomas; J.Bostic). R18 2-5-WAS 36 Timeout #1 by WAS at 03:34. 1-10-WAS 24 (3:34) (Shotgun) A.Jones right guard to WAS 19 for 5 yards (R.Anderson, J.Bostic). WAS-R.Anderson was injured during the play. Timeout #2 by WAS at 03:27. 2-5-WAS 19 (3:27) (Shotgun) J.Williams up the middle to WAS 16 for 3 yards (Jon.Allen). 3-2-WAS 16 (2:43) (Shotgun) J.Williams up the middle to WAS 15 for 1 yard (J.Bostic). Timeout #3 by WAS at 02:38. 4-1-WAS 15 (2:38) M.Crosby 33 yard field goal is GOOD, Center-H.Bradley, Holder-J.Scott. WAS 9 GB 20, 14 plays, 74 yards, 7:24 drive, 12:26 elapsed M.Crosby kicks 65 yards from GB 35 to end zone, Touchback. Washington Redskins at 2:34 1-10-WAS 25 (2:34) (Shotgun) D.Haskins pass short middle to T.McLaurin to WAS 40 for 15 yards (J.Alexander). P14 1-10-WAS 40 (2:13) (No Huddle, Shotgun) D.Haskins pass short middle to C.Thompson to GB 49 for 11 yards (B.Martinez). P15 Two-Minute Warning 1-10-GB 49 (2:00) (Shotgun) D.Haskins pass short left to C.Thompson ran ob at GB 48 for 1 yard (J.Jackson). 2-9-GB 48 (1:53) (Shotgun) D.Haskins pass short middle to T.McLaurin to GB 27 for 21 yards (B.Martinez). P16 1-10-GB 27 (1:35) (No Huddle) D.Haskins spiked the ball to stop the clock. 2-10-GB 27 (1:34) (Shotgun) D.Haskins pass short left to C.Thompson pushed ob at GB 13 for 14 yards (C.Sullivan). P17 1-10-GB 13 (1:25) (Shotgun) D.Haskins pass incomplete short left to C.Thompson. 2-10-GB 13 (1:22) (Shotgun) D.Haskins pass short middle to T.McLaurin for 13 yards, TOUCHDOWN. P18 TWO-POINT CONVERSION ATTEMPT. D. Haskins rushes left tackle. ATTEMPT FAILS.

### WAS 15 GB 20, 8 plays, 75 yards, 1:17 drive, 13:43 elapsed

D.Hopkins kicks onside 12 yards from WAS 35 to WAS 47. D.Adams (didn't try to advance) to WAS 47 for no gain.

### Green Bay Packers at 1:17

1-10-WAS 47	(1:17) A.Rodgers kneels to WAS 48 for -1 yards.
2-11-WAS 48	(·38) A Rodgers kneels to WAS 49 for -1 yards

Washington Redskins vs Green Bay Packers at Lambeau Field	eld
---	-----

END OF QUARTER		Time			owns		Efficiencies	
	Score	Poss	R	P	$\mathbf{X}$	T	3 Down	4 Down
Washington Redskins	15	4:38	0	6	0	6	1/2	0/0
Green Bay Packers	20	10:22	2	2	0	4	2/4	0/0

# **Miscellaneous Statistics Report**

# Washington Redskins vs Green Bay Packers 12/8/2019 at Lambeau Field

# **Ten Longest Plays for Washington Redskins**

Yards	Qtr	Play Start	Play Description
30	2	3-13-GB 32	(4:37) (Shotgun) D.Haskins pass deep middle to K.Harmon to GB 2 for 30 yards (A.Amos; D.Savage).
23	2	1-10-WAS 34	(7:03) D.Guice right end to GB 43 for 23 yards (D.Savage). WAS-D.Guice was injured during the play.
21	4	2-9-GB 48	(1:53) (Shotgun) D.Haskins pass short middle to T.McLaurin to GB 27 for 21 yards (B.Martinez).
15	4	1-10-WAS 25	(2:34) (Shotgun) D.Haskins pass short middle to T.McLaurin to WAS 40 for 15 yards (J.Alexander).
14	4	2-10-GB 27	(1:34) (Shotgun) D.Haskins pass short left to C.Thompson pushed ob at GB 13 for 14 yards (C.Sullivan).
13	2	2-5-WAS 42	(13:24) (Shotgun) D.Haskins pass short left to S.Sims pushed ob at GB 45 for 13 yards (C.Sullivan).
13	2	2-9-GB 42	(6:05) (Shotgun) A.Peterson up the middle to GB 29 for 13 yards (B.Martinez; B.Goodson).
13	4	2-10-GB 13	(1:22) (Shotgun) D.Haskins pass short middle to T.McLaurin for 13 yards, TOUCHDOWN.
11	2	2-6-WAS 23	(7:40) T.Bergstrom reported in as eligible. A.Peterson up the middle to WAS 34 for 11 yards (B.Goodson; T.Williams).
11	2	2-7-WAS 43	(:28) (No Huddle, Shotgun) D.Haskins pass short middle to S.Sims to GB 46 for 11 yards (A.Amos).

# **Ten Longest Plays for Green Bay Packers**

Yards	Qtr	Play Start	Play Description
42	2	1-10-GB 12	(11:22) A.Jones up the middle pushed ob at WAS 46 for 42 yards (M.Nicholson).
25	1	1-10-GB 43	(3:40) A.Rodgers pass short right to J.Graham to WAS 32 for 25 yards (D.Payne).
25	4	3-14-GB 7	(8:28) (Shotgun) A.Rodgers pass deep right to A.Jones to GB 32 for 25 yards (M.Nicholson).
23	3	1-10-GB 40	(14:29) A.Jones right end to WAS 37 for 23 yards (Jon.Allen).
20	1	1-10-50	(12:50) A.Rodgers pass short left to J.Graham to WAS 30 for 20 yards (M.Nicholson).
17	2	3-8-GB 27	(2:57) (Shotgun) A.Rodgers pass short middle to A.Lazard to GB 44 for 17 yards (J.Moreland).
16	1	2-6-WAS 28	(2:07) A.Jones left end to WAS 12 for 16 yards (L.Collins).
15	2	1-10-GB 44	(2:14) A.Rodgers pass short right to D.Adams ran ob at WAS 41 for 15 yards (S.Thomas).
15	3	1-10-GB 25	(15:00) A.Rodgers pass short left to A.Jones pushed ob at GB 40 for 15 yards (C.Holcomb).
13	1	3-6-WAS 26	(10:49) (Shotgun) A.Rodgers scrambles left end to WAS 13 for 13 yards (J.Moreland).

Touchdown Sco	ring Information	Offense	Defense	<b>Special Teams</b>
VISITOR	Washington Redskins	2	0	0
HOME	Green Bay Packers	2	0	0

### **Player Scoring Information**

Club	Player	TD	Rush TD	Rec K	O TD	Punt Int TD	TD	Fum TD	Misc TD	FG	ХP	2Pt Rush	2Pt Rec	Sfty	Points
WAS	A.Peterson	0	1	0	0	0	0	0	0	0	0	0	0	0	6
WAS	T.McLaurin	0	0	1	0	0	0	0	0	0	0	0	0	0	6
WAS	D.Hopkins	0	0	0	0	0	0	0	0	1	0	0	0	0	3
GB	M.Crosby	0	0	0	0	0	0	0	0	2	2	0	0	0	8
GB	A.Jones	0	1	0	0	0	0	0	0	0	0	0	0	0	6
GB	R.Tonyan	0	0	1	0	0	0	0	0	0	0	0	0	0	6

Possession Detail	First H	alf	Second I	Half	Game		
	Visitor	Home	Visitor	Home	Visitor	Home	
Largest Lead	0	14	0	11	0	14	
Drives Leading	0	5	0	5	0	10	
Time of Possession Leading	0:00	10:02	0:00	16:38	0:00	26:40	
Largest Deficit	-14	0	-11	0	-14	0	
Drives Trailing	5	0	4	0	9	0	
Time of Possession Trailing	14:04	0:00	13:22	0:00	27:26	0:00	
Times Score Tied Up		0		0		0	
Lead Changes		1		0		1	

# **Playtime Percentage**

Percent of playtime per player on offense, defense and special teams

Redskins

Green Re

	Washington Redskins							en Bay Pac			
		Offense	Defense	Special	Teams			Offense	Defense	Special	Teams
M Moses	Т	65 100%		2	8%	E Jenkins	G	62 100%		4	16%
B Scherff	G	65 100%		2	8%	D Bakhtiari	Т	62 100%		4	16%
E Flowers	G	65 100%		2	8%	A Rodgers	QB	62 100%			
D Penn	T	65 100%				C Linsley	С	62 100%			
D Haskins	QB	65 100%				B Turner	G	60 97%		4	16%
C Roullier	С	65 100%				B Bulaga	Τ	60 97%			
T McLaurin	WR	61 94%		1	4%	D Adams	WR	52 84%		1	4%
K Harmon	WR	55 85%		10	40%	M Lewis	TE	39 63%		5	20%
J Sprinkle	TE	49 75%		13	52%	G Allison	WR	36 58%		5	20%
S Sims	WR	46 71%		9	36%	A Jones	RB	36 58%			
A Peterson	RB	28 43%				A Lazard	WR	34 55%		9	36%
C Thompson	RB	26 40%				J Graham	TE	32 52%		1	4%
H Hentges	TE	21 32%		12	48%	J Williams	RB	26 42%		8	32%
T Bergstrom	G	13 20%		2	8%	R Tonyan	TE	20 32%		8	32%
M Burton	FB	9 14%		16	64%	D Vitale	FB	12 19%		11	44%
D Guice	RB	9 14%				M Valdes-Scantling	WR	10 16%			
C Sims	WR	4 6%		9	36%	J Kumerow	WR	7 11%		13	52%
W Smallwood	RB	2 3%		15	60%	J Sternberger	TE	6 10%		3	12%
D Kidsy	WR	2 3%				L Patrick	С	2 3%		4	16%
L Collins	SS		62 100%			A Light	Т	2 3%		4	16%
M Nicholson	FS		62 100%			D Savage	SS		65 100%	8	32%
J Bostic	LB		58 94%	, )		B Martinez	LB		65 100%	4	16%
J Allen	DE		50 81%	, )		A Amos	FS		65 100%	2	8%
J Moreland	CB		48 77%	12	48%	J Alexander	СВ		63 97%	2	8%
M Ioannidis	DE		45 73%	9	36%	Z Smith	LB		61 94%	3	12%
D Payne	NT		44 71%	, D		T Williams	СВ		60 92%	2	8%
M Sweat	LB		43 69%	5 7	28%	P Smith	LB		59 91%		8%
S Thomas	СВ		39 63%		84%	K Clark	NT		56 86%		8%
F Moreau	СВ		39 63%			C Sullivan	СВ		49 75%	14	56%
C Holcomb	LB		34 55%		64%	D Lowry	DE		39 60%	5	20%
R Kerrigan	LB		32 52%			K Fackrell	LB		33 51%		40%
S Hamilton	LB		31 50%		76%	J Jackson	СВ		26 40%	17	68%
R Anderson	LB		28 45%		36%	T Lancaster	NT		23 35%		16%
Q Dunbar	CB		20 32%			I Campbell	FS		15 23%	17	68%
N Orchard	DE		16 26%		24%	B Goodson	LB		14 22%	4	16%
T Settle	NT		15 24%		28%	R Gary	LB		13 20%		8%
T Apke	FS		7 11%		80%	M Adams	DE		6 9%		20%
J Reaves	FS		6 10%		92%	K Keke	DE		3 5%		2070
T Hester	DT		3 5%		28%	O Burks	LB		5 570	19	76%
N Sundberg	LS			8	32%	T Summers	LB			18	72%
T Way	P			8	32%	W Redmond	SS			16	64%
D Hopkins	K			6	24%	T Ervin	RB			10	40%
W Martin	G			2	8%		K			9	36%
G Christian	Т			2	8%	J Scott	P			8	32%
						3 36011	г			0	32 70

H Bradley LS 8 32%