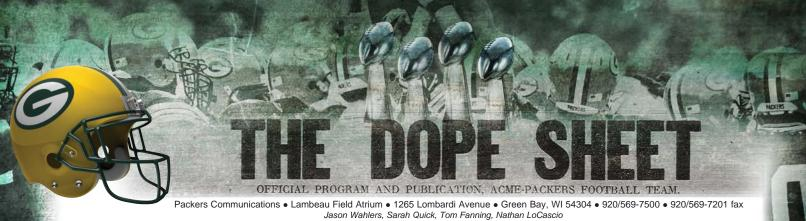


WEEKLY MEDIA INFORMATION PACKET

GREEN BAY PACKERS VS. SEATTLE SEAHAWKS
SUNDAY, JAN. 12, 2020 @ 5:40 PM CST - LAMBEAU FIELD







VOL. XXI; NO. 24

GREEN BAY (13-3) VS. SEATTLE (12-5) Sunday, Jan. 12 ● Lambeau Field ● 5:40 p.m. CT

PACKERS HOST SEAHAWKS IN DIVISIONAL ROUND

The Green Bay Packers will play the Seattle Seahawks in the playoffs for the fourth time and first since 2014.

The Packers won two of the previous three postseason matchups against the Seahawks.

▶ Both of Green Bay's wins took place at Lambeau Field.

In the 2003 NFC Wild Card game, Green Bay CB Al Harris returned an interception 52 yards for a touchdown in overtime to give the Packers a 33-27 win. The two met in the 2007 NFC Divisional round, with Green Bay scoring on six consecutive possessions after Seattle scored the first 14 points of the game to win, 42-20.

► The last postseason meeting between the two was in Seattle for the 2014 NFC Championship with the Seahawks coming back to win, 28-22, in overtime.

This will mark the sixth consectuive season (2014-19) that the two teams have played each other either in the regular and/or postseason, with each team winning three contests at home.

▶In the last four games QB **Aaron Rodgers** has played against the Seahawks, he has completed 92 of 128 (71.9 percent) passes for 1,138 yards (284.5 per game), eight TDs, one INT and a 116.6 passer rating. Rodgers posted a 115-plus passer rating in three of the four games.

GREEN BAY IN THE DIVISIONAL ROUND

- ► The Packers earned a bye week to the divisional round of the playoffs for the sixth time since 1978 and for the first time since 2014 (2011, 2007, 1997, 1996). Green Bay is 4-1 in the previous five divisional games after a bye.
- Overall, the Packers are 9-10 in the divisional round of the playoffs with victories in two of the last three.
- ► Green Bay is 6-1 at home in the divisional round of the playoffs.
- The Packers' seven appearances in the divisional round of the playoffs since 2010 are tied with Seattle for the most in the NFC and the second most in the NFL (New England, nine).
- ▶ QB Aaron Rodgers has started six divisional playoff games, throwing for 1,819 yards (303.2 per game), 14 touchdowns, four interceptions and a passer rating of 100.1. Dating back to 2008, Rodgers is No. 2 in the NFL in passer rating in divisional playoff games (min. 75 att.), his 14 passing TDs are No. 2 behind New England QB Tom Brady (22 TDs in nine games) and his 303.2 passing yards per game are No. 3, according to Sportradar.
- ▶ Rodgers has two divisional playoff games with a passer rating of 125plus. Dating back to 1950, that is tied for the second most in the NFL (min. 15 att.) behind Brett Favre's three.

DOUBLE-DIGIT-WIN REGULAR SEASON

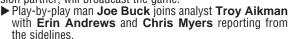
- ► Green Bay finished with a 13-3 record, marking the first 13-win season for the Packers since finishing 15-1 in 2011.
- The Packers recorded at least 13 wins during the regular season for the sixth time in franchise history (15 in 2011 / 13 in 2019, 2007, 1997, 1996, and 1962).
- Green Bay recorded at least 12 wins during the regular season for the 12th time in franchise history and 10 regular-season wins for the 30th time in franchise history.

NFC DIVISIONAL PLAYOFF

- ► The Packers have recorded 10 or more wins 17 times in the last 25 seasons (since 1995) after registering 10-plus victories just 13 times in the first 74 seasons the Packers were in the NFL (1921-94).
- ► In Aaron Rodgers' 12 seasons as starting quarterback (since 2008), the Packers have recorded 13-plus wins two times, 12-plus wins three times and 10-plus wins eight times.
- ► From 2008-19, the Packers' eight seasons with 10-plus wins are the second most in the NFL behind the New England Patriots (12).

WITH THE CALL

FOX Sports, now in its 26th season as an NFL network television partner, will broadcast the game.





- ▶ Milwaukee's WTMJ (620 AM), airing Green Bay games since November 1929, heads up the Packers Radio Network that is made up of 50 stations in four states. Wayne Larrivee (play-by-play), two-time Packers Pro Bowler Larry McCarren (analyst) and three-time Packers Pro Bowler and two-time All-Pro John Kuhn (sideline) will call the action. McCarren first joined the team's broadcasts in 1995 and enters his 25th season calling Packers games. After originally being paired together in 1999, McCarren and Larrivee enter their 21st season of broadcasts together. They surpassed Jim Irwin and Max McGee for the most regular-season and postseason games broadcast for the Packers with 313 at the 2018 season opener against Chicago.
- ► The broadcast is also available on Sirius Satellite Radio (WTMJ feed).

 ► Westwood One will air the game across the country. **Kevin Harlan**(play-by-play) and James Lofton (analyst) will call the action with

(play-by-play) and **James Lofton** (analyst) will call the action with **Hub Arkush** (sideline) while **Scott Graham** will host pregame and halftime shows.

REGULAR SEASON

Date	Opponent	Time (CT) TV
Thu., Sept. 5	at Chicago Bears	W, 10-3 62,435
Sun., Sept. 15	MINNESOTA VIKINGS	W, 21-16 78,416
Sun., Sept. 22	DENVER BRONCOS (Gold Pkg.) .	W, 27-16 78,078
Thu., Sept. 26	PHILADELPHIA EAGLES	L, 27-34 77,509
Sun., Oct. 6	at Dallas Cowboys	W, 34-24 93,024
Mon., Oct. 14	DETROIT LIONS	W, 23-22 76,947
Sun., Oct. 20	OAKLAND RAIDERS (Gold Pkg.).	W, 42-24 78,160
Sun., Oct. 27	at Kansas City Chiefs	W, 31-24 73,558
Sun., Nov. 3	at Los Angeles Chargers	L, 11-26 25,435
Sun., Nov. 10	CAROLINA PANTHERS	W, 24-16 78,090
Sun., Nov. 17	BYE	
Sun., Nov. 24	at San Francisco 49ers	L, 8-37 71,500
Sun., Dec. 1	at New York Giants	W, 31-13 75,950
Sun., Dec. 8	WASHINGTON REDSKINS	
Sun., Dec. 15	CHICAGO BEARS	W, 21-13 78,266
Mon., Dec. 23	at Minnesota Vikings	W, 23-10 67,157
Sun., Dec. 29	at Detroit Lions	W, 23-20 62,480

NFL POSTSEASON DATES

Jan. 11-12	AFC and NFC Divisional Playoffs
Jan. 19	AFC and NFC Championship Games
Jan. 26	Pro Bowl, Camping World Stadium, Orlando, Fla.
Feb. 2	Super Bowl LIV, Hard Bock Stadium, Miami







AMONG THE BEST IN 2019

- ► Green Bay finished the regular season with a five-game winning streak, the longest active streak in the NFC and the third-longest active streak in the NFL (Kansas City, six and Baltimore, 12).
- ► The Packers' 13-3 record in 2019 tied for the team's second-best regular-season record since the NFL went to a 16-game schedule in 1978:

<u>Season</u>	Regular-Season Record
1. 2011	15-1
2t. 2019 , 2007, 1997, 1996	13-3
5t. 2014, 2002, 2001	12-4

► Green Bay was one of four NFL teams with at least 13 wins this season, with three of those teams residing in the NFC:

<u>Team</u>	Regular-Season Record (2019)
1. Baltimore	14-2
2t. Green Bay	13-3
2t. New Orleans	13-3
2t. San Francisco	13-3
5t. Kansas City	12-4
5t. New England	12-4
6. Seattle	11-5

- ▶ Dating back to 1978, this is only the second time (2011) that the NFC had three teams finish with 13-plus wins in a regular season. It is the fourth time (2017, 2011, 2007) that the NFL had four teams finish with 13-plus wins in the same season.
- ► From 2010-19, the Packers **lead the NFC** with a regular-season record of 102-56-2 (.644) and Seattle ranks No. 2 with a record of 100-59-1 (.628).
- ► The Packers were 10-2 (.833) in 2019 in Sunday games, tied for No. 2 in the NFL:

<u>Team</u>	Sunday Record (Win Pct.)
1. Baltimore	12-2 (.857)
2t. Green Bay	10-2 (.833)
2t. San Francisco	10-2 (.833)
4. New Orleans	10-3 (.769)
5. Kansas City	10-4 (.714)

► Green Bay finished 10-2 (.833) against NFC teams this season, **tied for** No. 1 among NFC teams:

<u>Team</u> 1t. Green Bay	NFC vs. NFC Record (Win Pct.) 10-2 (.833)
1t. San Francisco	10-2 (.833)
3t. New Orleans	9-3 (.750)
3t. Seattle	8-4 (.667)
5t. Five teams	7-5 (.583)

- ▶ Dating back to 2000, the Packers' 10 wins against NFC teams in 2019 were the second most they registered in one season (12-0 in 2011).
- ► RB **Aaron Jones** finished **No. 1 in the NFL** in 2019 in rushing TDs (14) against NFC teams.
- ▶ Jones' 14 rushing TDs against the NFC were most by a Packer since 1970, with Ahman Green recording the second most (10 in 2000 and 2003).

- ▶ Jones rushed for 918 yards against NFC teams in 2019, tied for No. 3 in the NFL.
- ▶ For just the **fourth time since 1978** (7-1 in 2011 / 6-2 in 2019, 2007 and 2004), when the NFL went to a 16-game schedule, Green Bay won six-plus road games in the regular season (pro-football-reference.com).

BACK IN THE POSTSEASON

- ► The Green Bay Packers are back in the playoffs for the first time since 2016
- ► Head Coach Matt LaFleur became the first coach in franchise history to lead his team to the postseason in his first season.
- ► Green Bay has now made the postseason 33 times, tied with the Dallas Cowboys for No. 1 in league annals.

<u>Team</u>	Postseason Appearances
1t. Green Bay	33
1t. Dallas	33
3. N.Y. Giants	32
4. Pittsburgh	31

- ▶It is the franchise's 20th appearance in the last 27 seasons (1993-2019).
- ▶ Prior to missing the playoffs the past two seasons, Green Bay made the postseason a franchise-record eight consecutive seasons:

<u>Seasons</u>	Consecutive Playoff Berths	
1. 2009-16	8	
2. 1993-98	6	
3. 2001-04	4	

► Green Bay is **tied for the third most** postseason games played in league history:

<u>Team</u>	Postseason Games
1. Dallas	63
2. Pittsburgh	61
3t. Green Bay	56
3t. New England	56
5. San Francisco	52

►The Packers have a 34-22 all-time record in the postseason, a .607 winning percentage that ranks No. 3 in the NFL:

<u>Team</u>	Postseason Winning Pct.
1. New England	.638 (37-21)
2. Baltimore	.625 (15-9)
3. Green Bay	.607 (34-22)
4. San Francisco	.600 (30-20)
5. Pittsburgh	.590 (36-25)

HOW THEY HAVE FARED

Since the NFL went to a 12-team playoff format in 1990, the Packers have made postseason appearances as all six seeds.

- ► The Packers will be the No. 2 seed in the NFC for the fourth time and for the first time since 2014.
- ► A breakdown of the Packers' playoff seeds, and their postseason record as that seed, from 1990-2018:

PLAYOFF SEED			
No. 1	2 times (3-1)	No. 4	5 times (5-4)
No. 2	3 times (4-3)	No. 5	3 times (1-3)
No. 3	4 times (3-4)	No. 6	2 times (5-1)



DIVISION CHAMPS

- ► With a victory over Minnesota in Week 16, the Packers clinched their 24th division title and first since 2016.
- ► Matt LaFleur is the first head coach in team history to lead the Packers to a division title in his first season.
- ► This is the sixth division title Green Bay has won with **Aaron Rodgers** as the starting quarterback.
- ► Dating back to 1995, the Packers have the **second-most division titles in the NFL**:

<u>Team</u>	Division Titles (Since 1995)
1. New England	*19
2. Green Bay	*13
3. Pittsburgh	12
4. Indianapolis	10
5t. Philadelphia	*9
5t. Seattle	9
7t. Dallas	8
7t. Denver	8
7t. Kansas City	*8
*2019 Division Champior	1

- ►The Packers finished with a 6-0 division record for just the second time (2011) since 1967.
- ► Green Bay joined Kansas City (6-0) as the only teams to be undefeated in division games this season.
- ► From 2011-19, the Packers were **one of four NFL teams** (Denver, Indianapolis, Kansas City) to go undefeated in division games in two seasons.
- ► Green Bay allowed the **third-fewest points** in division games in the NFL this season:

	Points Allowed In
<u>Team</u>	Division Games (2019)
1. Kansas City	66
2. New England	68
3. Green Bay	84
4. Chicago	89
5. Dallas	99

- ▶ Dating back to 2002 when the NFC North was formed, this marks the **third time** that the Packers have given up less than 100 points to division opponents (83 in 2010 and 90 in 2006).
- ► The Packers finished **No. 8 in the NFL** in point differential in division games this season:

<u>Team</u>	Point Differential In Division Games (2019)
1. Kansas City	110
2. New England	102
3. Dallas	97
4. Baltimore	64
5. New Orleans	50
6. Atlanta	48
7. Tennessee	39
8. Green Bay	37

- ► The Packers swept the regular-season series with the Bears for the 15th time in the last 26 years (since 1994) and the seventh time in the last 11 seasons.
- ► Green Bay gave up a total of 16 points in two games to the Bears in 2019. Dating back to 1940, that was the seventh-fewest points the Packers allowed to Chicago in a single regular season and the fewest since giving up nine in two games in 1994 (according to pro-football-reference.com).
- ▶ In 2019, Green Bay swept the regular-season series with Minnesota for the first time since 2014 and the seventh time in the last 18 years (since 2002).
- ► The 42 points that the Packers allowed to the Vikings and Bears this season were the fewest in a season by Green Bay since 1994 (32).
- ► Green Bay swept the regular-season series with Detroit for the first time since 2016 and for the 11th time in the last 20 seasons (since 2000).
- With a Week 17 win at Detroit, the Packers became the third NFL team with 100-regular-season wins against one opponent (Chicago, 101 vs. Detroit and New York Giants, 102 vs. Washington).
- ► The Packers scored more than 20 points in five division games this season, tied for No. 3 in the NFL.
- ▶RB Aaron Jones registered five rushing TDs against division opponents this year (tied for No. 1 in the NFL).
- ▶LB Za'Darius Smith led the team with 5.5 sacks against NFC North teams this season while DL Kenny Clark was No. 2 with 4.5 sacks and LB Preston Smith was No. 3 with 3.5 sacks. It was the first time since 2006 that the Packers have had three players with 3.5-plus sacks in a season against NFC North teams (Aaron Kampman, Corey Williams, Cullen Jenkins).

ODDS AND ENDS

- ► The Packers' average time of possession of 31:28 during the 2019 regular season was the best by Green Bay since 2010 (31:36).
- ► Green Bay had 28 players appear in all 16 games this season, the most in the NFL in 2019. For Green Bay, it tied the top mark posted by the team over the past 20 seasons (2000-19), matching the number of players in 2000 and 2014.
- ►The Packers were one of five teams (San Francisco, Minnesota, New England, Pittsburgh) in 2019 that allowed fewer than 20 points per game and posted 40-plus sacks and 25-plus takeaways. It was the first time Green Bay did it since 2010.
- ►The Packers had five players with 400-plus receiving yards this season, their most since 2011 (five).
- ► Green Bay set a franchise record with eight wins during the 2019 regular season by eight points or less (seven wins in 1989 and 1998). It tied for No. 2 in the NFL with Houston behind only Seattle (10). The Packers had the top winning percentage in the league in games decided by eight or less (8-1, .889) and the best since Carolina (8-1, .889) in 2017.
- ►In Week 16, Green Bay held Minnesota to seven first downs, the fewest gained by the Vikings at home since 1971. It was also the first time the Packers allowed 140 or fewer yards and seven or fewer first downs in a game since at Tampa Bay on Dec. 21, 2014.



POSTSEASON PROFICIENCY

As productive as QB **Aaron Rodgers** has been during the regular season in his nine years as the starter, he has also carried that over to the playoffs.

- ▶ In the 2016 Wild Card win over the New York Giants, Rodgers completed 25 of 40 passes for 362 yards and four touchdowns for a passer rating of 125.2, becoming just the **fourth QB in NFL history** to throw for 350-plus yards, four-plus TDs and no INTs in a playoff game (Peyton Manning, Kurt Warner, Alex Smith).
- ▶ In the 2016 divisional round win at Dallas, Rodgers totaled 355 passing yards, joining Drew Brees (2011) as the only QBs in NFL history to have back-to-back 350-yard passing games in a single postseason. He also became the first Green Bay QB to have back-to-back 300-yard passing games in the playoffs.
- ► Rodgers ranks **No. 5** in postseason games with 350-plus yards passing (pro-football-reference.com):

Quarterback	Games With 350-Yards Passing
1t. Tom Brady (41 starts)	6
1t. Kurt Warner (13 starts)	6
3t. Drew Brees (16 starts)	5
3t. Peyton Manning (27 starts)	5
5. Aaron Rodgers (16 starts)	4

► Rodgers ranks No. 5 in NFL postseason history in passer rating (min. 150 attempts):

Quarterback	Passer Rating
1. Bart Starr, GB	104.8
2. Kurt Warner, STL/ARI	102.8
3. Matt Ryan, ATL	100.8
4. Drew Brees, SD/NO	99.6
5. Aaron Rodgers, GB	99.4

► Rodgers has five postseason games (min. 15 att.) with a 120-plus passer rating, tied for No. 1 in the NFL:

	Games With
Quarterback	120-Plus Passer Rating
1t. Aaron Rodgers (16 start	s) 5
1t. Joe Montana (23 starts)	5
3t. Troy Aikman (15 starts)	4
3t. Tom Brady (41 starts)	4
3t. Peyton Manning (27 starts)	4

► Rodgers has posted a 110-plus passer rating in six career postseason starts to tie for No. 2 in league history (min. 15 att.):

	Games With
Quarterback	110-Plus Passer Rating
1. Tom Brady (41 starts)	8
2t. Aaron Rodgers (16 starts	s) 6
2t. Joe Montana (23 starts)	6

► Since his first postseason start in 2009, Rodgers has recorded seven 100-plus passer-rating games (min. 15 att.), No. 3 in the NFL:

	Games With 100-Plus
Quarterback	Passer Rating (Since 2009)
1. Tom Brady (24 starts)	10
2. Russell Wilson (14 starts)	8
3. Aaron Rodgers (16 st	arts) 7

- ▶ Rodgers capped off the 2010 postseason with a 304-yard, three-TD effort vs. Pittsburgh that earned him Super Bowl MVP honors. He became just the **fourth quarterback in NFL history** to throw for 300 yards and three TDs with no INTs in a Super Bowl, joining Joe Montana, Steve Young and Jake Delhomme.
- ▶ In the 2016 Wild Card win over the Giants, Rodgers tied the single-game franchise playoff record with four touchdown passes, and became the **first quarterback in team history** to have two four-TD passing games in the postseason (at Arizona, Jan. 10, 2010).
- ▶ Dating back to 1970, Rodgers is tied for No. 2 in the NFL in postseason games with four-plus touchdown passes (according to pro-football-reference.com):

Quarterback	Games With Four-Plus TD Passes
1. Kurt Warner (13 starts)	3
2t. Aaron Rodgers (16 starts) 2
2t. Tom Brady (41 starts)	2
2t. Kerry Collins (7 starts)	2
2t. Peyton Manning (27 starts)	2
2t. Joe Montana (23 starts)	2

- ► Rodgers ranks **No. 1 in franchise history** with six postseason games with three-plus passing touchdowns.
- ▶ Dating back to 1970, Rodgers ranks No. 3 in the NFL in postseason games with three-plus touchdown passes (according to pro-footballreference.com):

	Games With
<u>Quarterback</u>	Three-Plus TD Passes
1. Tom Brady (41 starts)	11
2. Joe Montana (23 starts)	9
3. Aaron Rodgers (16 starts)	7
4t. Brett Favre (24 starts)	6
4t. Peyton Manning (27 starts)	6

- ► Rodgers is **No. 1 in franchise postseason history** with six 300-yard passing games.
- ► Rodgers' 13 completions of 25-plus yards in the 2016 playoffs were the most by a Packer in a single postseason.
- ► Rodgers has also put together some of the best performances in single postseasons in franchise history (min. 50 att.):

Passer Rating 135.6
121.4
109.8 107.5

<u>Packer</u> 1t. Aaron Rodgers, 2016 1t. Aaron Rodgers, 2010	Passing Touchdowns 9 9
3. Brett Favre, 1995	8
4. Bart Starr, 1966	6

Packer	Passing Yards
1. Aaron Rodgers, 2010	1,094
2. Aaron Rodgers, 2016	1,004
3. Brett Favre, 1995	805



WHERE THEY STAND

A look at where some current Packers rank in the career postseason franchise record book:

<u>Player</u>	Passing Yards
1. Brett Favre	5,311
2. Aaron Rodgers	4,458
3. Bart Starr	1,753

<u>Player</u>	Passing TDs
1. Brett Favre	39
2. Aaron Rodgers	36
3. Bart Starr	15

<u>Player</u>	300-Yard Games
1. Aaron Rodgers	6
2. Brett Favre	3

<u>Player</u>	100-Plus-Rating Games
1. Brett Favre	9
2. Aaron Rodgers	7
3. Bart Starr	6

<u>Player</u> 1. Aaron Rodgers	Completion Pct. 63.53
2. Bart Starr	61.03
3. Lynn Dickey	61.02

<u>Player</u>	Receiving TDs
1. Antonio Freeman	10
2. Greg Jennings	6
3t. Randall Cobb	5
3t. Jordy Nelson	5
3t. Boyd Dowler	5
6t. Davante Adams, five others	4

	Most Games With
<u>Player</u>	100-Plus Rec. Yards
1t. Robert Brooks (11 games)	3
1t. Antonio Freeman (14 games)	3
1t. Greg Jennings (10 games)	3
4t. Davante Adams (6 games),	four others 2

Player	Rushing Yards
1. Dorsey Levens	647
2. Edgar Bennett	561
3. James Starks	523
4. Ahman Green	521
5. Jim Taylor	508
6. Eddie Lacy	407
7. Ryan Grant	334
8. Paul Hornung	323
9. Aaron Rodgers	274

<u>Player</u>	<u>Interceptions</u>
1. Sam Shields (10 games)	5
2t. Tramon Williams (13 games)	4
2t. Herb Adderley (9 games)	4
2t. Joe Laws (4 games)	4
2t. Craig Newsome (7 games)	4
2t. Eugene Robinson (6 games)	4
7t. Ha Ha Clinton-Dix (7 games)	3
7t. Mike Prior (14 games)	3
7t. Tyrone Williams (10 games)	3

<u>Player</u>	<u>Points</u>
1. Mason Crosby (18 games)	137
2. Chris Jacke (10 games)	73
3. Antonio Freeman (14 games)	72

<u>Player</u>	Field Goals
1. Mason Crosby (18 games)	26
2t. Chris Jacke (10 games)	15
2t. Ryan Longwell (10 games)	15

<u>Player</u>	<u>Games</u>
1. Brett Favre	22
2. Mason Crosby	18
3. Aaron Rodgers	17

- ▶K Mason Crosby's 51-yard field goal to give Green Bay a 34-31 victory over Dallas in the 2016 Divisional playoff was the longest gamewinning FG in NFL postseason history, according to the Elias Sports Bureau. Crosby became the first kicker in NFL history to make two 50-yard FGs in the final two minutes of a postseason game.
- ► Crosby's 56-yard FG was the third longest in NFL postseason history and the longest in team playoff history.
- ► Crosby has five of the seven longest FGs in franchise playoff history.
- ► Crosby set an NFL record with a streak of 23 consecutive field goals made in the playoffs (2010-16). With two field goals in the divisional round game at Arizona in the 2015 playoffs, he passed David Akers (19).
- ► Crosby also has scored in his last 18 consecutive postseason games, a franchise record.
- ► Crosby has made 26 of 29 field goals (89.7 percent) in the postseason, No. 2 in NFL history (since 1933) among kickers with 25-plus attempts (Sportradar):

<u>Player</u>	Field Goal Percentage
1. John Kasay, CAR/NO	92.0 (23-25)
2. Mason Crosby, GB	89.7 (26-29)
3. Stephen Gostkowski, NE	88.6 (39- 44)
4. Steve Christie, BUF	88.0 (22-25)
5. Matt Bahr, PIT/CLE/NYG/NE	84.0 (21-25)
6. David Akers, PHI/SF	83.0 (39-47)
7. Adam Vinatieri, NE/IND	81.2 (56-69)

► Among active NFL tight ends, **Jimmy Graham** ranks **No. 2 in the NFL** in TD receptions in the postseason with four (Vernon Davis, seven).



THE DOPE ON THIS WEEK'S OPPONENT:

Packers vs. Seahawks:

All-time, regular season:

11-8

All-time, postseason:

2-1

All-time, at Lambeau Field:

9-1 (incl. 2-0 in postseason)

Streaks: The Packers have won the last eight matchups between the two teams in Green Bay dating back to 2003.

Last meeting, postseason:

Jan. 18, 2015; Seahawks won, 28-22 OT, CenturyLink Field

COACHES CAPSULES

Matt LaFleur: 13-3, .813; 1st NFL season

Pete Carroll: 144-98-1, .593 (incl. 11-8 postseason); 14th NFL season

Head to Head: 0-0

vs. Opponent: Carroll 4-5 vs. Packers

MATT LaFLEUR...In his first season as the Packers' 15th head coach.

- ►In his 11th season in the NFL, having served as an offensive coordinator for two seasons (Los Angeles Rams, 2017; Tennessee Titans, 2018), a quarterbacks coach for six seasons (Washington Redskins, 2010-13; Atlanta Falcons, 2015-16), and an offensive assistant for two seasons (Houston Texans, 2008-09).
- Became the first head coach in team history to lead the Packers to a division title in his first season.
- Guided the Titans' offense in 2018 to a No. 7 league ranking in rushing (126.4 ypg) as Tennessee registered 11 games with 100-plus rushing yards, tied for No. 2 in the NFL.
- ► Helped the Rams lead the league in scoring with an average of 29.9 points per game in 2017, more than doubling their average from 2016 (14.0 ppg).
- ▶ Tutored QB Matt Ryan, who led the league in passer rating (117.1) in 2016 on his way to being named NFL Most Valuable Player by *The Associated Press*.
- ► Coached rookie QB Robert Griffin III with the Redskins in 2012, who became the first QB in team history to win AP Offensive Rookie of the Year.

PETE CARROLL...In his 10th year as the Seahawks' eighth head coach

- ► Guided the Seahawks to a win in Super Bowl XLVIII with the youngest Super Bowl-winning roster in NFL history (26 years, 162 days).
- ▶ Built a defense that became just the fourth in league annals to lead the league in points and yards allowed in consecutive years (2013-14).
- ► Has guided the Seahawks to the divisional round in eight of his 10 seasons as coach, winning two NFC Championships and one Super Bowl, while claiming the No. 1 seed in the NFC twice.
- ► Coached Southern California to back-to-back national titles in 2003 and 2004, maintaining the No. 1 ranking throughout the 2004 season.
- ▶Began his tenure in Seattle with 15 years of prior NFL coaching experience, which included stints as head coach for the N.Y. Jets (1994) and New England (1997-99), where he led the Patriots to playoff appearances in his first two seasons.

THE PACKERS-SEAHAWKS SERIES

- ► For a span of eight head-to-head meetings from 1996-2008, Mike Holmgren was the head coach for one of the teams.
- ➤ Since Seattle's shift to the NFC due to realignment in 2002, the two teams have met 14 times (including playoffs). They met in six of seven seasons from 2003-09 and matched up seven times between 2012-18.
- ► In their last playoff matchup in Green Bay, the Packers won, 42-20, in a game that featued heavy snow throughout. Packers RB Ryan Grant was dominant on the ground, rushing for 201 yards and three TDs.
- ► The Packers are 11-0 against Seattle when scoring 25-plus points.

NOTABLE CONNECTIONS

Packers TE Jimmy Graham played for the Seahawks for three seasons and twice earned Pro Bowl recognition (2016-17)...Green Bay senior advisor to football operations Ted Thompson spent 2000-04 as Seattle's vice president of football operations...Green Bay defensive coordinator Mike Pettine spent the 2017 season as a consultant for Seattle...Packers assistant offensive line coach Luke Butkus spent two seasons as a quality control assistant in Seattle (2010-11)...Seahawks executive vice president/general manager John Schneider was with the Packers for 13 years as a personnel intern (1992), scout (1993-96), personnel analyst to the general manager (2002-07) and director of football operations (2008-09)...Schneider worked under Thompson in Seattle in 2000 and attended Abbot Pennings High in De Pere, Wis. ... Schneider and Packers executive vice president/director of football operations Russ Ball worked together with the Washington Redskins in 2001... Green Bay general manager Brian Gutekunst worked with Schneider in Kansas City (1997-99)...Packers director of college scouting Matt Malaspina served as an area scout in Seattle for five seasons (2000-04)...Seahawks QB Russell Wilson played one season (2011) at the University of Wisconsin...Green Bay CB Kevin King (2013-16) played at the University of Washington...Seahawks offensive coordinator Brian Schottenheimer worked with Pettine (2009-11) and Packers outside linebackers coach Mike Smith (2010-11) while with the N.Y. Jets...Smith held numerous titles, including defensive coordinator, at Texas Tech when Seattle DE Branden Jackson was a Red Raider (2013-15)...Schottenheimer and Packers running backs coach Ben Sirmans were on the St. Louis Rams' coaching staff together for three seasons (2012-14)... Schottenheimer was also on the Washington coaching staff with Packers inside linebackers coach Kirk Olivadotti in 2001...Seahawks special teams coordinator Brian Schneider was the special teams/LBs/safeties coach at UCLA when Packers TE Marcedes Lewis was a Bruin...Seahawks assistant head coach/defensive line coach Clint Hurtt was the outside linebackers coach with Chicago when Packers S Adrian Amos was on the team (2015-16)... Seahawks quality control/defense coach Tom Donatell was a graduate assistant when Packers DL Kenny Clark was on the team (2015)...Collegiately, Donatell was a linebacker at lowa, where he teamed with T Bryan Bulaga... Seahawks assistant defensive line coach Jethro Franklin coached the Packers' defensive line from 2000-04...Seahawks assistant special teams coach Larry Izzo was the special teams coordinator in Houston with Packers RB Tyler Ervin was on the team (2016-17). Additionally, Izzo was teammates with Packers director of player engagement Grey Ruegamer in New England (2001-02)...Seahawks running backs coach Chad Morton was the Packers' coaching administrator in 2009 and special teams assistant from 2010-13... Seahawks assistant offensive line coach Pat Ruel held the same position with the Packers for two seasons (2001-02)...Seahawks offensive line coach Mike Solari was the assistant offensive line coach for Green Bay in 2015...Ervin, Seahawks T Duane Brown (2016-17) and DE Jadeveon Clowney (2016-18) were teammates in Houston...Packers T Jared Veldheer (2014-17) and CB Tramon Williams (2017) were teammates with Seahawks WR Jaron Brown in Arizona...Veldheer (2015-17) and Williams (2017) were also teammates with G Mike Jupati in Arizona...Packers LB B.J. Goodson was teammates with Seahawks G/T D.J. Fluker and QB Geno Smith while with the N.Y. Giants in 2017...Seahawks CB Akeem King played in Atlanta when Packers head coach Matt LaFleur (2015-16) and tight ends coach Justin Outten (2016) were on the coaching staff...Seahawks K Jason Myers was teammates with Lewis in Jacksonville for three seasons (2015-17)...Packers offensive coordinator Nathaniel Hackett held the same role, as well as quarterbacks coach, in Jacksonville when Myers was with the team...Seahawks RB Robert Turbin played the 2015 season in Cleveland when Pettine was the head coach and Packers special teams coordinator Shawn Mennenga was on the coaching staff...Packers G/T Billy Turner and Seahawks LB Dekoda Watson were teammates for the 2016 season in Denver...Former college teammates include: Packers P JK Scott and Reed (Alabama); Packers QB Aaron Rodgers and RB Marshawn Lynch (California); Goodson and Jaron Brown (Clemson); Packers WR Geronimo Allison and Seahawks WR Malik Turner (Illinois); Packers S Darnell Savage and Seahawks DT Quinton Jefferson (Maryland); Packers LB Rashan Gary, Seahawks SS Lano Hill and DT Bryan Mone (Michigan); Packers C Corey Linsley and T Jamarco Jones (Ohio State): Ervin and Akeem King (San Jose State); Packers LB Ty Summers, Seahawks DE L.J. Collier and C Joey Hunt (TCU); Packers DL Kingsley Keke and G/T Germain Ifedi (Texas A&M); King and Seahawks LB Ben Burr-Kirven (Washington).

LAST MEETING, POSTSEASON

Jan. 18, 2015; Seahawks won, 28-22 OT, CenturyLink Field

- Packers QB Aaron Rodgers completed 19 of 34 passes for 187 yards and a TD pass to WR Randall Cobb.
- ► The Green Bay defense forced Seahawks QB Russell Willson to throw four INTs, two which were intercepted by S Ha Ha Clinton-Dix.
- ➤ Seahwaks RB Marshawn Lynch rushed for 157 yards, including a 24-yard TD run in the fourth quarter.
- Packers K Mason Crosby made all five attempted field goals, including a 48-yarder to send the game to overtime.



NEW LEADER

The Green Bay Packers named **Matt LaFleur** (la-flew-er) the 15th head coach in franchise history on Jan. 8, 2019.

► LaFleur led the biggest one-year win improvement in franchise history:

<u>Seasons</u> 1. 2018 (6) to 2019 (13) 2t. 1928 (6) to 1929 (12)	Win Improvement +7 +6
2t. 1958 (1) to 1959 (7)	+6
2t. 1971 (4) to 1972 (10)	+6
2t. 1988 (4) to 1989 (10)	+6

► LaFleur (13-3) finished with the most NFL wins by a Packer head coach in their first season:

Head Coach, First Season	Regular-Season Record
1. Matt LaFleur, 2019	13-3
2t. Mike Holmgren, 1992	9-7
2t. Mike Sherman, 2000	9-7
4t. Forrest Gregg, 1984	8-8
4t. Mike McCarthy, 2006	8-8
4t. Ray Rhodes, 1999	8-8
7. Vince Lombardi, 1959	7-5

- ► LaFleur joins Jim Caldwell and Steve Mariucci as the only head coaches with 13-plus win to go undefeated in their division in their first season.
- ► LaFleur **tied for the third-most wins** by an NFL head coach in their first season

Head Coach, First Season	Regular-Season Record
1t. Jim Caldwell, IND, 2009	14-2
1t. George Seifert, SF, 1989	14-2
3t. Matt LaFleur, GB, 2019	13-3
3t. Jim Harbaugh, SF, 2011	13-3
3t. Steve Mariucci, SF, 1997	13-3

- ► LaFleur is the first coach in franchise history to lead his team to a division title in his first season.
- ► LaFleur guided Green Bay to a 6-0 record in the NFC North. Dating back to 1967, it is just the second time (6-0 in 2011) that Green Bay has gone undefeated in division games.
- ▶ Dating back to 2002 when the NFC North was formed, the Packers are the only team to go undefeated in the division in a single regular season (2019, 2011).
- ► LaFleur led Green Bay to seven home wins, the most by a Packers head coach in his first season:

Head Coach, First Season	Home Record
1. Matt LaFleur, 2019	7-1
2t. Mike Holmgren, 1992	6-2
2t. Mike Sherman, 2000	6-2
4t. Forrest Gregg, 1984	5-3
4t. Ray Rhodes, 1999	5-3
6. Vince Lombardi, 1959	4-2

- ► He is the first head coach in franchise history to win seven of his first eight NFL games and the first to win his first three road NFL contests
- ► LaFleur is the 19th NFL head coach and the first since Jim Harbaugh in 2011 to win at least seven of his first eight games (Elias Sports Bureau).
- ► He joined Vince Lombardi (3-0) as the **only head coaches in fran- chise history** to win their first three NFL games.
- ▶It was the first time since 2015 and just the third time (2011) in the last 12 seasons that Green Bay has started 3-0.
- ► According to the Elias Sports Bureau, LaFleur joined John Harbaugh (2008) and Don Coryell (1973) as the **only head coaches since the merger** (1970) to win each of their first two games, both against divisional opponents.
- ►With a win at Chicago in Week 1, LaFleur became the sixth head coach in franchise history to win his first game, joining Curly Lambeau, Vince Lombardi, Phil Bengston, Forrest Gregg and Ray Rhodes. He joins Lombardi as the only Packers head coaches to beat the Bears in their first game.
- ► LaFleur became only the second coach to make his head-coaching debut in the NFL's primetime kickoff game (since 2002), joining Jim Zorn, who made his debut with Washington in a losing effort against the New York Giants (16-7) in 2008.
- ▶ LaFleur is in his 11th season in the NFL in 2019, having served as an offensive coordinator for two seasons (Los Angeles Rams, 2017; Tennessee Titans, 2018), a quarterbacks coach for six seasons (Washington Redskins, 2010-13; Atlanta Falcons, 2015-16) and an offensive assistant for two seasons (Houston Texans, 2008-09).
- ▶ During his first 10 seasons in the NFL, LaFleur was a part of offensive staffs that helped their teams rank in the top 10 in the league in total yards seven times (2008-09, 2012-13, 2015-17). In three of his last six seasons in the NFL, he was on a staff that helped its offense finish in the top five in the league in scoring, highlighted by No. 1 rankings in 2016 with the Falcons and in 2017 with the Rams.
- ►The former quarterback began his coaching career in 2003 at his alma mater, Saginaw Valley State. LaFleur has six seasons of coaching experience at the collegiate level.

AWARDS

- ►T David Bakhtiari and quarterback Aaron Rodgers were named to the Pro Bowl by the National Football League.
- ► Bakhtiari earned his second trip to the Pro Bowl and his first original selection after being chosen as an injury replacement for Philadelphia Eagles T Jason Peters in 2016.
- ► Bakhtiari was named second-team All-Pro by *The Associated Press* in 2019, marking the fourth year in a row he was named All-Pro by the *AP* (second team in 2016-17 and first team in 2018).
- ►For Rodgers, it marks the eighth Pro Bowl selection of his career (2009, 2011-12, 2014-16, 2018-19). He has the second-most selections by a Green Bay quarterback, trailing Brett Favre's nine (1992-93, 1995-97, 2001-03, 2007), and is tied for the third-most selections by a Packer behind only Favre and T Forrest Gregg (nine).



THE NEW STAFF

LaFleur explored various avenues to compile his coaching staff, bringing in new coaches and retaining some from the 2018 staff.

- ▶Offensive coordinator **Nathaniel Hackett** brings 10 years of NFL experience to Green Bay, including five as an offensive coordinator (Buffalo, 2013-14; Jacksonville, 2016-18). In 2017, he guided the Jaguars to a No. 1 league ranking in rushing (141.4 ypg) for the first time in team history on their way to an appearance in the AFC Championship Game.
- ▶ Defensive coordinator **Mike Pettine** was retained after a 2018 season that featured 16 different players with at least a half-sack, the second most in team history (since 1982) behind only the 1987 campaign (strike season) that saw 17 players register a half-sack or more. The defense finished 2018 tied for No. 8 in the league in sacks (44), the most by Green Bay since 2013, and No. 12 in the NFL in pass defense (234.5 ypg) after finishing No. 23 in the category in 2017.
- ► Special teams coordinator **Shawn Mennenga** (MEN-in-guh) begins his eighth season in the NFL and returns to the league after leading the special teams at Vanderbilt last season. From 2011-17, he served as the special teams assistant for the Cleveland Browns, assisting Chris Tabor as the team ranked No. 7 in the league over that span in both punt return average (9.9) and opponent kickoff return average (21.8).
- ▶ Chris Gizzi, who served as a strength and conditioning assistant from 2014-18, was promoted to strength and conditioning coordinator. As a player, he appeared in 23 games for the Packers as a linebacker in 2000-01, ranking No. 5 on the team with eight tackles on special teams in 2000. Gizzi will lead a staff that consists of Mark Lovat, Thadeus Jackson and Grant Thorne.
- ▶ Quarterbacks coach Luke Getsy returns to the Packers after spending last season as the offensive coordinator/wide receivers coach for Mississippi State. Over his last two seasons in Green Bay (2016-17), Getsy worked as the wide receivers coach after originally joining the Packers in 2014 as the offensive quality control coach.
- ▶ Defensive line coach **Jerry Montgomery** is entering his fifth season with the Packers and second as defensive line coach. He worked as the defensive front assistant for Green Bay from 2015-17. Montgomery has helped with the development of DL Kenny Clark, who recorded 10.5 sacks in 2017-18, the most among Packers defensive linemen.
- ▶Inside linebackers coach **Kirk Olivadotti** (ah-luh-vuh-DOT-ee) joins the Packers after coaching for the Washington Redskins for 16 seasons. He is one of 11 members of the Redskins' assistant coach honor roll, which recognizes coaches with at least 10 seasons of service as an assistant in Washington. During his time with the Redskins, Washington ranked in the top 10 in the NFL in overall defense eight times.
- ► Tight ends coach **Justin Outten** (OW-ten) was the offensive assistant for the Atlanta Falcons the past two seasons (2017-18). He began with the Falcons as an offensive intern in 2016. Over the last three seasons, Atlanta averaged 27.2 points per game (No. 4 in the NFL over that span) and 389.9 yards per game (No. 3 in the league over that span).
- ▶ Defensive backs coach **Jason Simmons** is entering his ninth season with the Packers having worked in various roles (secondary in 2018,

- assistant special teams coach from 2015-17, defensive/special teams assistant in 2014 and a coaching administrator from 2011-13). Before coaching, he played for 10 years in the NFL as a defensive back and was a standout on special teams during his career.
- ▶ Running backs coach **Ben Sirmans** is entering his fourth season in that position for the Packers. From 2016-18, Green Bay led the NFL with an average of 4.66 yards per carry, including an average of 5.01 yards per carry in 2018 (No. 2 in the NFL) that was the second-best single-season mark in team history. He joined the Packers after spending the previous four seasons (2012-15) as the running backs coach for the St. Louis Rams.
- ▶ Outside linebackers coach **Mike Smith** joins the Packers after spending the last three seasons with the Kansas City Chiefs, first as the assistant defensive line coach in 2016-17 and then coaching outside linebackers last season. In 2018, Smith coached Dee Ford, who was selected to his first Pro Bowl after tying for the NFL lead with seven forced fumbles and tying for No. 2 among NFL linebackers with a career-high 13 sacks.
- ▶Offensive line coach Adam Stenavich (STEN-uh-vitch) comes to the Packers after serving as the assistant offensive line coach for the San Francisco 49ers the last two seasons. He helped coach a line that cleared the way for RB Matt Breida to average 4.96 yards per carry in 2016-17, ranking No. 5 in the NFL over that span (min. 200 att.). The Marshfield, Wis., native played left tackle at Michigan (2002-05) and was named first-team All-Big Ten in 2004-05.
- ► Wide receivers coach Alvis Whitted (WHITT-id), who played wide receiver for nine seasons in the NFL, worked for the last seven years as the wide receivers coach at Colorado State. During his tenure at CSU, Whitted mentored three All-America wide receivers, including two consensus first-team All-Americans who also were finalists for the Biletnikoff Award (Michael Gallup in 2017 and Rashard Higgins in 2014).
- ► Assistant offensive line coach **Luke Butkus** comes to Green Bay after serving as the offensive line coach for the University of Illinois for the past three seasons (2016-18), a position he also held for the Fighting Illini in 2012. Between the two stints at his alma mater, he was the assistant offensive line coach for the Jacksonville Jaguars (2013-15).
- ► Assistant defensive backs coach **Ryan Downard** begins his second season in Green Bay after serving as the defensive quality control coach last year. He came to Green Bay after working at Bowling Green for two seasons, serving as the safeties coach in 2017 and the director of football operations in 2016.
- ► Assistant special teams coach **Maurice Drayton** was retained and is entering his fourth season coaching in the NFL. He worked as the assistant special teams coach for each of the past three seasons (Green Bay in 2018 and the Indianapolis Colts in 2016-17).
- ►Offensive assistant **Jason Vrable** enters his seventh season as an assistant coach in the NFL, previously working for the New York Jets (2017-18) and Buffalo Bills (2013-16).
- ►The staff also consists of four quality control coaches: Wendel Davis (defense), Kevin Koger (offense), Christian Parker (defense) and Rayna Stewart (special teams).



TAKING HIS PLACE AMONG THE GAME'S BEST

QB **Aaron Rodgers** surpassed the 1,500-attempt plateau for his career in 2010, the benchmark to qualify for passer rating in the NFL record book.

► Rodgers ranks **No. 1 in NFL history** in career passer rating:

Quarterback	Career Passer Rating
1. Aaron Rodgers, GB	102.4
2. Russell Wilson, SEA	101.2
3. Drew Brees, NO	98.4
4. Tony Romo, DAL	97.1

► Rodgers is the **only QB in NFL history** to throw for 4,000-plus passing yards and 25-plus TDs with four or fewer INTs in a single season and he has done it each of the last two years:

2019: 4,002 passing yards 26 passing TDs four INTs **2018:** 4.442 passing yards 25 passing TDs two INTs

▶ In 2019, Rodgers registered his seventh season with 4,000-plus passing yards, 25-plus passing TDs and 10 or fewer interceptions, the most by an NFL player since 1920, according to pro-football-reference.com:

	4,000-Plus Passing Yards/ Passes/10 Or Fewer INTs
1. Aaron Rodgers, GB	7
2. Tom Brady, NE	5
3. Peyton Manning, IND/DEN	4
4t. Philip Rivers, SD/LAC	2
4t. Tony Romo, DAL	2
4t. Matt Ryan, ATL	2
4t. Russell Wilson, SEA	2

- ▶Rodgers led the league in interception percentage (0.70) for the fourth time in his career in 2019, joining Sammy Baugh (five times) and Tom Brady (four times) as the **only players in league history** to lead the league in the category in four-plus seasons.
- ▶In 2019, Rodgers passed Hall of Fame QB Fran Tarkenton (342) and Steelers QB Ben Roethlisberger (363) to rank No. 8 in NFL history in TD passes (364). He trails Giants QB Eli Manning (366) for the No. 7 spot.
- ► Among qualifying players in 2019, Rodgers tied for the league lead for fewest interceptions (four) and tied for the eighth-most TD passes (26). It was the sixth time in his career that he finished in the top 10 in both interceptions and TDs thrown (2016: 7t, 1 / 2014: 2t, 3 / 2012: 4t, 1 / 2011: 2t, 2 / 2009: 2t, 4).
- ▶Rodgers ranked **No. 9** in the NFL in 2019 in completions (353) and tied Don Majkowski (1989) for the eighth most in a season in franchise history. Rodgers owns five of the top 10 and three of the top four seasons in franchise history for completions (1, 2t, 4, 8t, 10).
- ▶In Week 7 of 2019, Rodgers set a single-game franchise record with a perfect 158.3 passer rating after connecting on 25 of 31 passes for 429 yards and five TDs with no INTs. It eclipsed the previous single-game team record of 155.4 by Rodgers at Cleveland on Oct. 25, 2009.
- ▶Rodgers also posted a rushing TD in Week 7, making him just the second QB in NFL history (Redskins QB Mark Rypien; Nov. 10, 1991) to throw for 400-plus yards with five-plus passing TDs, a rushing TD and no INTs.
- ▶ Dating back to 1950, Rodgers was just the **sixth NFL QB** to register 400-plus passing yards and a perfect passer rating in a game, according to pro-football-reference.com.
- ▶Rodgers' average of 13.84 yards per attempt in Week 7 was a single-game career high (min. 15 att.) and was the best by a Green Bay QB since Brett Favre registered a 14.52-yard average (363 yards on 25 att.) at Indianapolis on Nov. 16, 1997. Rodgers' 13.84-yard average was the best in team history in a game with 30-plus attempts.
- ► Weeks 7-8 marked the sixth time in his career that Rodgers has had two or more consecutive games with 300-plus passing yards, three-plus passing TDs and no INTs. No other QB in team history has done it once.

► A look at where Rodgers ranks among active NFL quarterbacks since he took over as the starter in 2008 (min. 1,500 attempts):

Quarterback 1. Drew Brees, NO 2. Aaron Rodgers, GB 3. Philip Rivers, SD/LAC	Passing TDs (Since 2008) 413 363 353
Quarterback 1. Drew Brees, NO 2. Aaron Rodgers, GB 3. Russell Wilson, SEA	Passer Rating (Since 2008) 102.8 102.7 101.2
Quarterback 1. Philip Rivers, SD/LAC 2. Russell Wilson, SEA 3. Drew Brees, NO 4. Aaron Rodgers, GB	Yards/Attempt (Since 2008) 7.92 7.87 7.86 7.77
Quarterback 1. Aaron Rodgers, GB 2. Tom Brady, NE	INT Percentage (Since 2008) 1.4 1.5
Quarterback 1. Aaron Rodgers, GB 2. Russell Wilson, SEA	Pass TD Pct. (Since 2008) 6.05 6.01
Quarterback 1. Drew Brees, NO 2. Philip Rivers, SD/LAC 3. Matt Ryan, ATL 4. Tom Brady, NE 5. Aaron Rodgers, GB	Passing Yards (Since 2008) 56,227 52,583 51,186 48,201 46,617

- ▶Rodgers reached 40,000 passing yards in his 154th career game. At the time, he had 323 passing TDs, becoming the first quarterback in NFL history to reach 40,000 passing yards and 300 TD passes in fewer than 157 games, the number in which both Peyton Manning and Dan Marino reached the two marks.
- ▶ Rodgers tied Manning for the **fourth-fewest games to reach 40,000 passing yards**, trailing Matt Ryan (151), Drew Brees (152) and Marino (153), according to the Elias Sports Bureau.
- ► Rodgers has a franchise-record nine 400-plus-yard games. No other quarterback in franchise annals has more than one 400-yard passing game (four QBs with one).
- ▶ At the time of Rodgers' 5,000th career attempt, he had 319 TD passes and 78 INTs, setting the record for the most (Johnny Unitas, 284) and fewest (Donovan McNabb, 107) in each category in NFL history at the time of the 5,000th attempt.
- ► A look at where Rodgers ranks among active players in the NFL in a few categories **since 2014** (min. 1,500 attempts):

Quarterback	Passer Rating (Since 2014)
1. Drew Brees, NO	104.7
2. Russell Wilson, SEA	101.3
3. Aaron Rodgers, GE	3 100.0

Quarterback	TD Passes (Since 2014)
1. Drew Brees, NO	184
2. Tom Brady, NE	182
3t. Aaron Rodgers, GB	176
3t. Philip Rivers, SD/LAC	176

Quarterback	TD Percentage (Since 2014)
1. Russell Wilson, SEA	5.9
2. Aaron Rodgers, GE	5.7

Quarterback	INT Percentage (Since 2014)
1. Aaron Rodgers, GB	1.0
2. Tom Brady, NE	1.3



JONES JUMPS TO THE FRONT

►RB Aaron Jones finished the 2019 regular season at the top of the NFL in rushing TDs and total TDs:

<u>Player</u>	Rushing TDs (2019)
1t. Aaron Jones, GB	16
1t. Derrick Henry, TEN	16
3. Christian McCaffrey, CAR	15
4. Dalvin Cook, MIN	13
5t. Ezekiel Elliott, DAL/Todd Gurley, LAR 12	

<u>Player</u> 1t. Aaron Jones, GB	Total TDs (2019)
1t. Christian McCaffrey, CAR	19
3. Derrick Henry, TEN	18
3t. Mark Ingram, BAL	15
5. Ezekiel Elliott, DAL/Todd Gurle	ey, LAR 14

► Jones' 16 rushing TDs in 2019 were the second most in a single season in Packers history:

<u>Packer</u>	Rushing TDs
1. Jim Taylor, 1962	19
2. Aaron Jones, 2019	16
3t. Ahman Green, 2003	15
3t. Jim Taylor, 1961	15
5. Paul Hornung, 1960	13
6. Jim Taylor, 1964	12

► Jones' 19 total TDs **tied for the second most** in a single season in franchise history:

Packer	Total TDs
1. Ahman Green, 2003	20
2t. Aaron Jones, 2019	19
2t. Jim Taylor, 1962	19
4. Sterling Sharpe, 1994	18
5. Don Hutson, 1942	17

- ▶Jones (1,558 yards and 19 TDs in 2019) joined Jim Taylor (1,580 yards and 19 TDs in 1962) and Ahman Green (2,250 yards and 20 TDs in 2003) as the **only running backs in franchise history** to post 1,500-plus yards from scrimmage and 15-plus TDs in a single season.
- ▶Jones registered his first career 1,000-yard rushing season (1,084) in 2019. His 236 rushing attempts were the **fewest carries needed by a 1,000-yard rusher for Green Bay** since RB John Brockington in 1971 (1,105 yards on 216 carries).
- ▶Jones is **one of three NFL players** (Mark Ingram, Alvin Kamara) from 2017-19 to record three seasons with 80-plus carries and an average of at least 4.5 yards per carry.
- ►In Week 10, Jones recorded three rushing TDs, marking the second time this season that Jones recorded three-plus rushing TDs in a game (four at Dallas).
- ▶ Dating back to 1950, Jones' two games with three-plus rushing TDs in 2019 tied with Taylor (1960) for the **second most in a season** by a Packer behind Taylor's three games in 1962.
- ▶ Jones was the **only player in the NFL this season** with multiple games with three-plus rushing TDs.

► Jones recorded five multi-rushing TD performances during the 2019 regular season (Weeks 3, 5, 10, 15 and 16) to **lead the NFL**:

Player	Games With Multiple Rushing TDs (2019)
1. Aaron Jones, GB	5
2t. Derrick Henry, TEN	4
2t. Christian McCaffrey, CAR	4
4t. Todd Gurley, LAR	3
4t. Josh Jacobs, OAK	3

► Jones tied for the most games with multiple rushing TDs by a Packer in a single season in 2019:

<u>Player, Season</u>	Games With Multiple Rushing TDs
1t. Aaron Jones, 2019	5
1t. Jim Taylor, 1962	5
3t. Ahman Green, 2003	4
3t. Jim Taylor, 1961	4

▶ Jones ranked **No. 7 in the NFL** during the 2019 regular season with an average of 4.59 yards per carry (min. 200 att.). Since entering the NFL in 2017, Jones ranks in the top five in yards per carry (min. 200 att.) among running backs:

Running Back	Rushing Average (Since 2017)
1. Gus Edwards, BAL	5.29
2. Nick Chubb, CLE	5.08
3. Aaron Jones, GB	5.02

- ► Jones is the first player in team history and the 10th player in NFL history to have a 150-yard rushing game (154 in Week 16) and a 150-yard receiving game (159 in Week 8) in the same season.
- ▶In the win over Washington in Week 14, Jones posted 192 yards from scrimmage (134 rushing, 58 receiving) on 22 touches, joining WR Don Hutson (1942) as the **only players in franchise history** to register two games in a season with 190-plus yards from scrimmage on 25 or fewer touches (per the Elias Sports Bureau).
- ►Also in Week 14, Jones became **the first Packer** with 130-plus rushing yards (134), an average of 8.3-plus yards per carry (8.4) and 50-plus receiving yards (58) in a game since Taylor (at L.A. Rams, Dec. 13, 1964).
- ► Week 14 also marked Jones' second game since 2018 with 15-plus rushing attempts and an average of 8.3-plus yards per carry, joining Tennessee Titans RB Derrick Henry as the only two RBs in the league with two games since 2018.
- ►In Week 8, Jones posted a career-high 159 receiving yards and two TDs on seven receptions (22.7 avg.), the second-most receiving yards in a game by a RB in franchise history behind only Andy Uram (174 yards, vs. Chicago Cardinals on Nov. 1, 1942).
- ▶Jones added 67 rushing yards on 13 carries (5.2 avg.), giving him a career-best 226 yards from scrimmage, the **fourth-best single-game total in team annals** and the best mark since Green's 227-yard game vs. Denver on Dec. 28, 2003.
- ▶Jones' average of 11.3 yards per touch set a single-game franchise mark among RBs with 200-plus yards from scrimmage (Elias Sports Bureau):

Packers RB Scimm. Yds./1	Touch (min. 200 yds.)
1. Aaron Jones, Oct. 27, 2019	11.3
2. Ahman Green, Dec. 28, 2003	10.8
3. Jim Taylor, Dec. 13, 1964	10.5

▶Jones joined Rams RB Todd Gurley (at Tennessee on Dec. 24, 2017) as the **only NFL players since 1950** to have 65-plus rushing yards, 150-plus receiving yards, seven-plus receptions and two receiving TDs in a single game.

THE SMITHS DELIVER RIGHT AWAY

Packers General Manager **Brian Gutekunst** and his staff made numerous moves to strengthen the roster this offseason, including bringing the Smiths to Green Bay.

►The Packers were the only team in the league to have two players with 12-plus sacks in the 2019 regular season:

<u>Player</u>	Sacks (2019)
1. Shaquil Barrett, TB	19.5
2. Chandler Jones, ARI	19.0
3. Cameron Jordan, NO	15.5
4t. Danielle Hunter, MIN	14.5
4t. T.J. Watt, PIT	14.5
6. Za'Darius Smith, GB	13.5
7. Aaron Donald, LAR	12.5
8. Preston Smith, GB	12.0
9t. Four players	11.5

- ►LB Za'Darius (zuh-DARE-ee-us) Smith tied for No. 5 in franchise history (since 1982) for the most sacks in a single season.
- ►Z. Smith posted the most sacks by any player in his first season with the Packers (since 1982).
- ►According to NFL Next Gen Stats, Z. Smith led the NFL in disruptions (combined total of hurries, pressures or sacks one per play) during the 2019 regular season:

<u>Player</u>	Disruptions (2019)
1. Za'Darius Smith, BAL/GB	84
2. Aaron Donald, LAR	80
3. Shaquil Barrett, TB	78
4. Nick Bosa, SF	71
5. Danielle Hunter, MIN	65

►Z. Smith finished near the top of the league in QB pressure rate (total number of pressures divided by the total number of pass-rush snaps) and disruption rate (total number of disruptions divided by the total number of pass rush snaps) among players who had a min. of 200 pass-rush snaps in 2019 (NFL Next Gen Stats):

QB Pressure Rate (2019)
17.1%
SB 14.8%
14.0%
13.9%

<u>Player</u>	Disruption Rate (2019)
1. Myles Garrett, CLE	18.5%
2. Za'Darius Smith, BAL/G	iB 17.5%
3. Robert Quinn, DAL	17.2%
4. Nick Bosa, SF	16.4%

- ▶The Smiths are the first duo in the team history with 12-plus sacks in the same season and only the second tandem in Packers history (since 1982) to each have 10-plus sacks in a season (Reggie White, 13.0 and Bryce Paup, 11.0 in 1993).
- ►LB Preston Smith is the only player in the NFL with 25-plus sacks (36.5), five-plus INTs (five) and five-plus forced fumbles (five) from 2015-19.
- ▶P. Smith set a career high with 12.0 sacks in 2019. He matched his single-game career high set on Dec. 26, 2015, at Philadelphia with three sacks in Week 3 vs. Denver.

- Z. Smith's 13.5 sacks in 2019 surpassed his career high of 8.5 that he set in 2018.
- ▶In a Week 16 win at Minnesota, Z. Smith set a career high with 3.5 sacks, making him **one of three NFL players** (MIN DE Danielle Hunter and CAR DE Mario Addison) to register three-plus sacks in a game in both of the last two seasons (2018-19).
- ►Z. Smith **tied for No. 1 in the NFL** this season in games with at least 1.5 sacks (five) and P. Smith is **tied for No. 4** (four), pro-football-reference.com.
- ► As a team, the Packers **tied for No. 5 in the NFL** in third-down sacks (19.0) during the 2019 regular season, and P. Smith's seven sacks on third down rank near the top of the NFL:

<u>Player</u>	Third-Down Sacks (2019)
1. Joey Bosa, LAC	7.5
2t. Preston Smith, WAS/GE	3 7.0
2t. Benson Mayowa, OAK	7.0
4. Brandon Graham, PHI	6.5

▶Both of the Smiths ranked in the top 10 among NFL linebackers this season in total pressures and QB hits, according to Sportradar:

<u>Linebacker</u>	QB Hits (2019)
1t. Za'Darius Smith, GB	37
1t. Shaquil Barrett, TB	37
3. T.J. Watt, PIT	36
4. Matt Judon, BAL	33
5. Markus Golden, NYG	27
6. Chandler Jones, ARI	26
7. Preston Smith, GB	23

<u>Linebacker</u>	Total Pressures (2019)
1. T.J. Watt, PIT	60.0
2t. Za'Darius Smith, GB	50.0
2t. Shaquil Barrett, TB	50.0
4. Khalil Mack, CHI	45.0
5. Markus Golden, NYG	43.0
6. Chandler Jones, ARI	41.0
7. Von Miller, DEN	39.0
8. Dante Fowler, LAR	36.0
9. Preston Smith, GB	34.0

▶ Dating back to 2017, Z. Smith and P. Smith both rank in the top five among NFL linebackers in QB hits over that span (according to Sportradar):

<u>Linebacker</u>	QB Hits (Since 2017)
1. Za'Darius Smith, BAL/GB	78
2. Matt Judon, BAL	71
3. T.J. Watt, PIT	70
4. Von Miller, DEN	69
5. Preston Smith, WAS/GB	60

▶ Dating back to 2015, both Smiths also rank in the top five among NFL linebackers in QB hits, according to Sportradar:

<u>Linebacker</u>	QB Hits (Since 2015)
1. Von Miller, DEN	126
2. Za'Darius Smith, BAL/GB	89
3. Ryan Kerrigan, WAS	83
4. Preston Smith, WAS/GB	82



DAVANTE DELIVERS

- ▶ Despite missing four games due to injury, WR **Davante Adams** registered his second career 80-plus-reception season (83 in 2019, 111 in 2018), which **tied for the fourth most in franchise history** behind Jordy Nelson (three), Donald Driver (four) and Sterling Sharpe (four) according to pro-football-reference.com.
- ► Adams came just short of a 1,000-yard receiving season for the second time in his career, once again finishing with 997 receiving yards (2016). According to pro-football-reference.com, he is the only NFL player to record two seasons with 997 receiving yards.
- ►Adams finished 2019 in the top five in the NFL in receptions per game and receiving yards per game:

<u>Player</u>	Receptions Per Game (2019)
1. Michael Thomas, NO	9.31
2. Christian McCaffrey,	CAR 7.25
3. DeAndre Hopkins, HO	OU 6.93
4. Davante Adams,	GB 6.92
5. Julio Jones, ATL	6.60

<u>Player</u>	Rec. Yds. Per Game (2019)
1. Michael Thomas, NO	107.8
2. Chris Godwin, TB	95.2
3. Julio Jones, ATL	92.9
4. Mike Evans, TB	89.0
5. Davante Adams, G	B 83.1

- ▶It is the second straight year Adams finished No. 5 in the NFL in receiving yards per game (92.4 in 2018). The last Packer to finish in the top five in the NFL in that category in back-to-back seasons was Sharpe in 1992-93. He also joins Julio Jones and Mike Evans as the only WRs in the league to finish in the top five both of the last two seasons.
- ▶ Despite only playing in 12 games, Adams matched his career high with five 100-yard receiving games in 2019, tied for No. 4 in the NFL:

<u>Player</u>	100-Yard Rec. Games (2019)
1. Michael Thomas, NO	10
2t. Chris Godwin, TB	6
2t. Julio Jones, ATL	6
4t. Davante Adams,	GB , five others 5

- ►After returning from injury in Week 9, he recorded six-plus receptions in seven of the final eight games, including a career-tying-best 13 receptions in Week 16.
- ►Adams ranked in the top five in the NFL in games with six-plus receptions from Weeks 9-17:

<u>Player</u>	Games With Six-Plus yer Receptions (Weeks 9-17)	
 Christian McCaffrey, CAF 	R 8	
2t. Davante Adams, GE	3 7	
2t. Michael Thomas, NO	7	
4t. Four players	6	

► Since Week 9, Adams registered 58 receptions for 619 yards (10.7 avg.) and five touchdowns. Adams ranked in the top five in the NFL in receptions from Weeks 9-17:

<u>Player</u>	Receptions (Weeks 9-17)
1. Christian McCaffrey, CA	AR 77
2. Michael Thomas, NO	76
3. Davante Adams, G	B 58
4. Travis Kelce, KC	55

TACKLES, TACKLES, AND MORE TACKLES

- ►LB Blake Martinez has been a consistent force in the middle of the Packers defense since being drafted out of Stanford in 2016. He has started every game for Green Bay since 2017.
- ► Martinez has led the team in tackles each of the last three seasons to tie for the most consecutive seasons leading the Packers in tackles (since 1975):

Most Consecutive Seasons		
<u>Player</u>	Leading The Packers In Tackles	
1t. Blake Martinez,	2017-19	3
1t. Nick Barnett, 2003-	05	3
3t. Seven players		2

►Martinez is tied for the fifth-most seasons leading Green Bay in tackles (since 1975):

Most Seasons Leading The		
<u>Player</u>	Packers In Tac	kles (Since 1975)
1t. Nick Barnett, 2003-05	5, 2007, 2009	5
1t. A.J. Hawk, 2006, 200	8, 2010, 2012-13	5
3t. Brian Noble, 1986-87	', 1989, 1991	4
3t. Bernardo Harris, 199	7-98, 2000-01	4
5t. Blake Martinez, 2	017-19	3
5t. Mike Douglass, 1980	-81, 1983	3
5t. Mark Murphy, 1984,	1988 (tied), 1990	3

►In 2019, Martinez set the franchise single-season record for tackles (coaches film):

<u>Packer</u>	Most Tackles In A Single Season (Since 1975)
1. Blake Martinez, 201	9 203
2. Nick Barnett, 2005	194
3. Mike Douglass, 1981	180
4. Rich Wingo, 1979	166
5t. Nick Barnett, 2007	165
5t. Mike Douglass, 1980	165

► Among players listed as ILB on NFL New Gen Stats, Martinez tied for No. 4 in the league in sacks during the 2019 regular season:

Inside Linebacker	Sacks (2019)	
1. Kamalei Correa, TEN	5	
2. Demario Davis, NO	4	
3. Cory Littleton, LAR	3.5	
4t. Blake Martinez, GB	3	
4t. Mark Barron, PIT	3	
4t. Nick Kwiatkoski, CHI	3	
4t. Patrick Onwuasor, BAL	3	

- ► Martinez's 10 sacks over his first four seasons rank No. 5 among ILBs from 2016-19, according to NFL Next Gen Stats.
- ▶ According to NFL Next Gen Stats, Martinez tied for No. 4 among ILBs during the 2019 regular season with 10 run stuffs (tackles made on run plays resulting in no gain or loss).

Inside Linebacker	Run Stuffs (2019)	
1t. Zach Cunningham, HOU	16	
1t. Anthony Weaver, IND	16	
3. Demario Davis, NO	13	
4t. Blake Martinez, GB	10	
4t. Haason Reddick, ARI	10	
4t. Vince Williams, PIT	10	

WHAT MATTERS MOST

While many stats exist, the ultimate number is the score. How many do you put up and how many do you give up.

▶Green Bay recorded 20-plus points in 13 games during the 2019 regular season. No. 5 in the NFL:

<u>Team</u>	Games Scoring 20-Plus Points (2019)
1. Baltimore	16
2. Kansas City	15
3t. San Francisco	14
3t. Tampa Bay	14
5. Green Bay	13

- ►The Packers were 12-1 in the 2019 regular season when scoring 20-plus points.
- ►The 13 games of 20-plus points by the Packers in 2019 were the most they registered in a single season since recording 14 in 2016.
- ► Green Bay's offense scored 376 points, No. 9 in the NFL in 2019.
- ►The Packers scored 44 offensive touchdowns, tied for No. 10 in the NFL in 2019.
- ► Green Bay recorded 18 rushing TDs during the 2019 regular season, the most they have had since 2009 (20), and tied for No. 7 in the NFL:

<u>Team</u>	Rushing TDs (2019)
1. San Francisco	23
2t. Baltimore	21
2t. Tennessee	21
4t. Carolina	20
4t. L.A. Rams	20
6. Minnesota	19
7t. Green Bay	18
7t. Arizona	18
7t. Dallas	18

► Green Bay finished **No. 9 in the NFL** in points allowed per game:

<u>Team</u>	Points Allowed Per Game (2019)
1. New England	14.1
2. Buffalo	16.2
3. Baltimore	17.6
4. Chicago	18.6
5. Minnesota	18.8
6. Pittsburgh	18.9
7. Kansas City	19.3
8. San Francisco	19.4
9. Green Bay	19.6
10. Denver	19.8

- ► Green Bay registered a point differential per game of 3.9 during the 2019 regular season, No. 9 in the NFL.
- ► The Packers allowed under 20 points per game in a single season for the first time since 2010 (15.0).
- ►Green Bay gave up 15 or fewer points in four consecutive games (Weeks 13-16: 13, 15, 13, 10). It tied for the second longest streak in the NFL during the 2019 regular season (New England, eight). It was also the first time the Packers allowed 15 or fewer points in four consecutive games in a single season since 2002.

►The Packers gave up 20 or fewer points in nine games during the regular season, tied for No. 6 in the NFL:

Team (Record)	Games Allowing Fewer Than 20 Points (2019)
1t. Baltimore (12-0)	12
1t. Buffalo (9-3)	12
1t. New England (12-0)	12
4t. Chicago (7-3)	10
4t. Tennessee (6-4)	10
6t. Green Bay (9-0)	9
6t. Denver (6-3)	9
6t. L.A. Rams (7-2)	9
6t. Pittsburgh (7-2)	9
6t. San Francisco (8-1)	9

KENNY KEEPS IMPROVING

DL **Kenny Clark** continues to be an improving force on the defensive line.

- ► After recording 4.5 sacks in 2017, Clark was second on the team with a career-high six sacks in 2018, a total he matched in 2019.
- ► Clark had 4.5 sacks in the final four games of the regular season (2019), including tying his career high with two sacks in Week 15 vs. Chicago.
- ► Clark has nine sacks in the month of December over the last three seasons (12 games, 2017-19).
- ► According to NFL Next Gen Stats, Clark ranked **No. 2 in the NFL** during the 2019 regular season in QB pressures among players that play at least 75 percent of their snaps on the interior defensive line:

Interior Def. Lineman	QB Pressures (2019)
1. Aaron Donald, LAR	69
2. Kenny Clark, GB	49
3. Ndamukong Suh, TB	43
4. Cameron Heyward, PIT	42
5. Matthew Ioannidis, WAS	39
6. Geno Atkins, CIN	38
7t. Gerald McCoy, CAR / Maliek C	ollins, DAL 37

► Among among players that play at least 75 percent of their snaps on the interior defensive line (NFL Next Gen Stats), Clark ranked **No. 2 in the NFL** with 43 disruptions (the combined total of hurries, pressures or sacks - one per play) this season.

Interior Def. Lineman	Disrupts (2019)
1. Aaron Donald, LAR	80
2. Kenny Clark, GB	52
3. Gerald McCoy, CAR	47
4. Ndamukong Suh, TB	46
5. Geno Atkins, CIN	45
6t. Cameron Heyward, PIT	44
6t. Matthew Ioannidis, WAS	44
6t. Vita Vea, TB	44

- ▶Despite being placed on injured reserve following Week 16, Clark ranked No. 3 on the team in QB hits (seven) in 2018.
- ► Clark was **tied for No. 7 in the NFL** with two opponent fumble recoveries during the 2018 season.
- ► The former All-American from UCLA finished **No. 4 on the team** and led the defensive line with 78 tackles (39 solo) in 2017.



VERSATILE BACKS

The Packers' backfield trio of RBs **Aaron Jones** and **Jamaal Williams** and FB **Danny Vitale** combines skill sets in the run and pass game.

- ▶ Jones (49) and Williams (39) were the **only RB duo in the league** to both have 35-plus receptions and mulitple receiving TDs in 2019.
- ► They are the first Packers RB duo to each have 35-plus receptions since Ahman Green (40) and Tony Fisher (38) in 2004.
- ► Green Bay rushed for over 115 yards in nine games during the 2019 regular season, tied for No. 9 in the NFL, and for 160-plus yards in four games, tied for No. 7 in the league.
- ► Green Bay recorded 18 rushing TDs, tied for No. 7 in the NFL in 2019, and the most by the team since 2009 (20).
- ► The Packers' RBs/FBs ranked near the top of the league in a few receiving categories this season:

RBs/FBs	Receptions (2019)
1. L.A. Chargers	148
2t. Carolina	124
2t. New Orleans	124
4. New England	121
5. Chicago	111
6. Green Bay	101

RBs/FBs	Rec. Yards (2019)
1. L.A. Chargers	1,357
2. New England	1,134
3. Carolina	1,068
4. Minnesota	855
5. Green Bay	853

RBs/FBs	Rec. Touchdowns (2019)
1. L.A. Chargers	10
2. Green Bay	8
3t. New England / San Fra	ncisco 6

- ► The 2019 regular season saw the most receptions by Packers RB/FBs since 2006 (113), the most receiving yards since 2005 (881) and the most receiving TDs since 2003 (10).
- ► Jones (three) and Williams (five) were the **only RB tandem in the NFL** to both have at least three receiving TDs this season:

RBs/FBs	Rec. Touchdowns
1. Austin Ekeler, LAC	8
2t. Jamaal Williams, GB	5
2t. Mark Ingram, BAL	5
2t. James White, NE	5
5t. Three players	4
8t. Aaron Jones, GB, five oth	ers 3

- ► The last time the Packers had two RBs/FBs with three-plus TD receptions in a season was 2003 when Green had five and William Henderson had three.
- ► The Packers recorded two games with 170-plus rushing yards on fewer than 30 rushing attempts, tied for the most in the NFL in 2019.
- ▶In Week 10, the Packers posted 163 rushing yards and three TDs on 27 carries (6.0 avg.), just the **fifth time** since the 1970 AFL-NFL merger that the team registered 160-plus rushing yards and three-plus rushing TDs on 30 or fewer attempts. Jones (93 yards on 13 att.) and Williams (63 yards on 13 att.) became the **first Green Bay duo** to rush for 60-plus yards each on 15 or fewer carries each in the same game since RB Paul Ott Carruth and FB Gerry Ellis did so vs. Minnesota on Dec. 7, 1986.

- ► Williams is the first Packer to post 400-plus rushing yards and 200-plus receiving yards in each of his first three seasons in the NFL (according to the Elias Sports Bureau).
- ► Williams has registered 200-plus receiving yards in each of his first three seasons in the league to tie Jessie Clark (1983-85) for the most consecutive seasons with 200-plus yards by a Packers RB to start their career (according to the Elias Sports Bureau).
- ► Williams registered a receiving TD in four straight games (Weeks 6-9), joining Green (2003) as the only RBs in Packers history to have a TD catch in four consecutive games in a single season.
- ► In Week 8, Jones had two receiving TDs and Williams had one, marking the first time the Packers have had three TD receptions in a game by RBs since Nov. 12, 1995, vs. Chicago (Edgar Bennett with two, Dorsey Levens with one).
- ►Among fullbacks/running backs with five-plus receptions (seven) in 2019, Vitale ranked **No. 1** in the league in yards per catch:

RBs/FBs	Yards Per Catch (min. five rec.)
1. Danny Vitale, GB	13.9
2. Raheem Mostert, SF	12.9
3. Kerryon Johnson, DE	T 12.7
4. Brandon Bolden, NE	12.3

- ►The Packers rushed for 120-plus yards in Weeks 5-6 on fewer than 30 attempts. It was only the fourth time since the 1970 AFL-NFL merger that the Packers had posted back-to-back games with 120-plus rushing yards on fewer than 30 attempts and the first time since 2006.
- ► Week 6 marked the fifth time since 2017 that the Packers posted 150plus rushing yards on fewer than 30 attempts, which is **tied for the most in the league over that span** (Kansas City, San Francisco). Green Bay is also the **only team in the league** to have at least one of those games in each of the last three seasons (2017-19).
- ▶ Jones tied a franchise record with four rushing TDs in Week 5. It was the Packers' first game with four rushing TDs since Dec. 23, 2012, vs. Tennessee.
- ▶The Packers rushed for 170 yards on 29 carries (5.9 avg.) in Week 6. They were led by Williams, who posted 104 rushing yards on just 14 attempts (7.4 avg.), the fewest carries needed by a Packer in a 100-yard rushing game since RB James Starks (10-112) vs. San Diego on Oct. 18, 2015. Williams recorded a career-long 45-yard run, the longest by a Packer this season.
- ▶Jones (107 yards in Week 5) and Williams (104 yards in Week 6) going back-to-back with 100-plus-yard rushing games marked the first time Green Bay has had different RBs post a 100-yard game in back-to-back weeks since Weeks 2-3 in 2013 (Starks in Week 2, Johnathan Franklin in Week 3).

IMMEDIATE RETURNS

RB **Tyler Ervin** was claimed off of waivers by the Packers prior to the Week 14 game against Washington and made quite the impact over the final four regular-season games.

- ► For the Packers, Ervin averaged 9.6 yards per punt return and returned six kickoffs for an average of 26.7 yards.
- ▶ In his first game with the Packers (Week 14), Ervin returned all four punts for 10-plus yards (10, 12, 18, 11), marking the first time a Packer had four punt returns of 10-plus yards in a game since Derrick Mayes posted four at Minnesota on Dec. 1, 1997 (according to the Elias Sports Bureau).
- ▶ In his second game with Green Bay, Ervin posted a 45-yard kickoff return in the second quarter, the longest by a Packer since WR Jeff Janis registered a 47-yarder at Oakland on Dec. 20, 2015.
- ▶ In Week 17, he returned a kickoff 33 yards to the GB 43-yard line. His two KO returns of 30-plus yards tied for No. 2 in NFL over the final four weeks of the regular season (Sportradar).



RISING UP IN THE RED ZONE

This season, both sides of the ball have performed well in the red zone.

► The Packers' defense finished the 2019 regular season ranked in the top five of the NFL in a few red-zone categories:

<u>Team</u>	Opp. Red-Zone Passer Rating
1. New England	60.1
2. Green Bay	69.2
3. Kansas City	75.6

Team 1t. Green Bay	Red-Zone Interceptions 4
1t. Kansas City	4
3t. Denver	3
3t. New England	3

<u>Team</u>	Red-Zone Defense/Scoring Percentage
1. Buffalo	76.7
2. San Franciso	77.5
3. Kansas City	79.0
4. Green Bay	y 81.3
5. Denver	82.6

- ▶Green Bay's Packers' red-zone defense/TD percentage (50.0, tied No. 6 in the NFL in 2019) was the best by the team since 2010 (48.4 percent).
- ►The Packers (seven) tied for No. 3 in the NFL in 2019 in opponent red-zone drives that resulted in a giveaway (fumble or INT or turnover on downs).
- ► Green Bay's offense finished **No. 8 in the NFL** in 2019 red-zone TD pct. (64.0). It was the highest percentage for the Packers since 2012 (68.1).
- ► The Packers' offense only had three red-zone-drive giveaways (fumble or INT or turnover on downs) in 2019, tied for No. 5 in the NFL.

HIGHLY RATED

▶QB Aaron Rodgers registered three games with a passer rating of 125.0-plus in 2019 (Weeks 7-8, 13), tied for No. 6 in the NFL (min. 15 pass att.).

<u>Player</u>	Games W	ith 125.0-Plւ	ıs Passer Rating
1t. Ryan Tann	ehill, TEN	6	
1t. Russell Wi	Ison, SEA	6	
Lamar Jack	son, BAL	5	
4t. Kirk Cousii	ns, MIN	4	
4t. Jimmy Gar	roppolo, SF	4	
6t. Aaron Ro	dgers, GB, t	wo others 3	

- ▶It was the sixth time in the last 10 seasons (2010-19) that Rodgers registered at least three games in a season with a passer rating of 125.0-plus (six in 2011, five in 2014 and 2016, four in 2010 and 2012).
- ►Rodgers' 34 games with a passer rating of 125.0-plus from 2010-19 lead the NFL (min. 15 pass att.):

Games With 125.0-Plus Player Passer Rating (2010-19)	
1. Aaron Rodgers, G	B 34
2t. Drew Brees, NO	29
2t. Russell Wilson, SEA	. 29
4. Tom Brady, NE	25

STARTING FAST

The Packers started fast in games during the 2019 regular season, ranking near the top of the league in numerous categories:

<u>Team</u>	First-Quarter Points
1. Baltimore	128
2. New England	118
3. Green Bay	108
4t. San Francisco	106
4t. Tampa Bay	106

<u>Team</u>	First-Quarter Scoring Margin
1. Baltimore	+97
2. New England	+72
3. Green Bay	+52
4. San Francisco	+40
5. Denver	+39

<u>Team</u>	Total Points On First Possessions
1. Baltimore	64
2t. Kansas City	54
2t. Oakland	54
2t. San Francisco	54
5. Indianapolis	51
6. Green Bay	49

- ▶In Week 4 (2019), Green Bay scored a TD on its opening drive for the third consecutive game, the Packers' longest streak since a four-game streak in 2017 (Weeks 2-5).
- ►In 2019, QB Aaron Rodgers ranked near the top of the NFL this season in a few passing categories in the first quarter (min. 50 pass att.):

<u>Player</u> <u>F</u>	irst-Quarter Passer Rating
1. Matthew Stafford, DE	T 134.2
2. Lamar Jackson, BAL	125.0
3. Ryan Tannehill, TEN	123.6
4. Aaron Rodgers, G	BB 123.5

<u>Player</u>	First-Quarter Passing Yards
1. Jameis Winston, TE	3 1,208
2. Patrick Mahomes, Ł	(C 1,161
3. Aaron Rodgers,	GB 1,134
4. Derek Carr, OAK	1,076
5. Baker Mayfield, CLE	1,011

<u>Player</u>	First-Quarter Passing TDs
1t. Aaron Rodgers,	GB 9
1t. Tom Brady, NE	9
1t. Kirk Cousins, MIN	9
4t. Four players	8

- ► Rodgers first-quarter passer rating (123.5) and first-quarter passing yards (1,134) were both the second best marks of his career (131.4 in 2011 and 1,388 in 2014).
- ► Rodgers was **No. 6 in the NFL** in 2019 in first-quarter completion percentage (71.0), among QBs with 50 pass att.).
- ► Rodgers threw for 14 first-half touchdowns and one interception this season, making him the only player in the league during the 2019 regu-

TAKING CARE OF THE BALL

►The Packers finished 2019 tied for No. 3 in the NFL in turnover differential:

<u>Team</u>	Turnover Differential		
1. New England	+21		
2. New Orleans	+15		
3t. Green Bay	+12		
3t. Seattle	+12		
5. Minnesota	+11		

- ▶The Packers won the turnover margin in nine games during the 2019 regular season (9-0 record), the most in a season for Green Bay since 2015 (10 games) and the first time the Packers have posted a perfect record when winning the TO margin since 2012 (8-0 record).
- ► Green Bay was **No. 2 in the NFL** in 2019 in giveaways with a franchise record tying 13:

<u>Team</u>	Siveaways
1. New Orleans	8
2. Green Bay	13
3t. Baltimore/New England/Kansas Cit	y 15

►The Packers were No. 1 in the NFL in games with zero turnovers in 2019. Green Bay was 8-1 when it didn't turn the ball over.

<u>Team</u>	Games With Zero Turnovers
1. Green Bay	9
2. New Orleans	8

►Green Bay set the franchise record for the most zero-turnover games in a season (according to the Elias Sports Bureau):

<u>Season</u>	Games With Zero Turnovers
1. 2019	9
2t. 2016	8
2t. 2015	8
2t. 2009	8

- ► The Packers had five turnovers in road games in 2019, **the second fewest in the league** (New Orleans, two) and the fewest on the road in team history (previous low was six in 2011).
- ► The Packers did not turn the ball over in four straight games (Games 7-10). According to the Elias Sports Bureau, it tied (2014, 2016) for the most, 2019) consecutive games without a turnover by the Packers since 1933, the first year turnovers were tracked.
- ► Green Bay did not fumble in four straight games (Games 7-10, 2019) for the first time in a single season since 1967 (Oct. 15-Nov. 5).
- ► In 2019, QB Aaron Rodgers tied for No. 1 in the NFL in zero-INT games (min. 15 att.):

<u>Player</u>	Games With Zero INTs (2019)
1. Aaron Rodgers, GE	3 12
2. Lamar Jackson, BAL	12
3t. Carson Wentz, PHI	11
3t. Russell Wilson, SEA	11
5. Derek Carr, OAK	10

- ►Rodgers did not throw an interception in eight straight games (Games 7-14, 2019) and 277 attempts, the **second-longest streak of his career** (402 in 2018).
- ▶Rodgers' eight straight games without an INT was the **second-longest streak in team history** behind his nine-game streak in 2018 and was the **longest streak in the NFL this season** (min. 15 pass att.); pro-football-reference.com.

- ▶ Rodgers has the top two INT percentage marks for a single season in NFL history (0.34 in 2018, 0.70 in 2019), among players with 350 pass attempts per season (according to the Elias Sports Bureau).
- ► Since 1932, Rodgers ranks **No. 1 in the NFL** in touchdown/interception ratio, according to Sportradar (min. 1,500 att.):

Quarterback	TD/INT Ratio (Since 1932)
1. Aaron Rodgers, GB	4.3 (364/84)
2. Russell Wilson, SEA	3.3 (227/68)
3. Tom Brady, NE	3.0 (541/179)

TAKING THE BALL AWAY

Green Bay's defense finished **tied for No. 7 in the NFL** with 25 take-aways in 2019. The Packers were 12-0 when forcing a turnover.

►The Packers ranked in the top 10 of the NFL in a couple of other takeaway categories for the 2019 regular season:

Team (W/L) Games	With Three-Plus Takeaways
1t. Pittsburgh (5-2)	7
1t. Seattle (7-0)	7
3. New England (6-0)	6
4. Green Bay (5-0)	5

Team (W/L)	Games With Multiple Takeaways	
1. Pittsburgh (8-5)	13	
2t. Baltimore (9-0)	9	
2t. New England (7	-2) 9	
2t. Seattle (8-1)	9	
5t. Minnesota (5-3)	8	
5t. Tampa Bay (5-3) 8	
7t. Green Bay (7-0) /Indianapolis (2-5) 7		

- ►The Packers' five games with three-plus takeaways in 2019 were the most by Green Bay since 2014 (five).
- ► Green Bay had 17 interceptions during the 2019 regular season, tied for No. 3 in the NFL and the most by the Packers since 2016 (17).

RACKING UP POINTS

K Mason Crosby continues to move his way up the record books.

- ▶ Crosby made 22 of 24 field goals in 2019 to tie Jan Stenerud (22-4, 91.7 pct. in 1981) for the highest field-goal percentage in a single season in franchise history (min. one att./game).
- Crosby finished No. 5 in the NFL in 2019 in FG percentage (min. 10 att.).
- ► Crosby hit game-winning field goals over Detroit in Week 6 and Week 17 in 2019 to give him a game-winning field goal in each of the last four seasons (2016 at Chicago, 2017 vs. Cincinnati, 2018 vs. San Francisco).
- ▶In Week 5, Crosby became the **24th player in league history** to reach 1,500 career points. He is **one of four active players** to have 1,500-plus career points.
- ▶ Crosby has played in 208 straight games for the Packers, the second most all-time behind only QB Brett Favre (255).
- ► Crosby has been named NFC Special Teams Player of the Week a teamrecord seven times in his career.
- ► Crosby hit a career-best five field goals of 50-plus yards in 2018 and 2013, the **second most in a season in team history** behind only K Chris Jacke, who made six in 1993.
- ▶Crosby passed Longwell in Week 2 of the 2015 season to become the franchise career points leader:

Player 1. Mason Crosby, 2007-19	Career Points 1.575
2. Ryan Longwell, 1997-2004	1,054
3. Don Hutson, 1935-45	823

ON THE ROAD AGAIN

Green Bay went 7-1 away from Lambeau Field in 2011, with the seven road wins setting a single-season franchise record.

- ► The Packers were 6-2 (.750) on the road during the 2019 regular season, marking just the **fourth time since 1978** (7-1 in 2011 / 6-2 in 2007 and 2004), when the NFL went to a 16-game schedule, that Green Bay won six-plus road games in the regular season (pro-football-reference.
- ▶ Dating back to 2000, the Packers have been able to stay above the .500 mark on the road, a notable achievement in the National Football League.
- ►Since 2000, Green Bay is one of only six NFL teams to have a regularseason road record above .500.

<u>Team</u>	W-L Record	Pct.
1. New England	107-53-0	.669
Philadelphia	92-66-1	.582
3. Pittsburgh	92-67-1	.578
4. New Orleans	90-70-0	.563
5. Indianapolis	88-72-0	.550
6. Green Bay	83-77-0	.519
7t. Dallas	77-83-0	.481
7t. Denver	77-83-0	.481
7t. N.Y. Giants	77-83-0	.481
10. Seattle	74-85-1	.466

350 AND COUNTING

Another packed house at Lambeau Field against the Chicago Bears in Week 15 of 2019 brought the stadium's consecutive-sellouts streak to 350 regular-season games (not including replacement games).

- ►The league's longest-tenured stadium, Lambeau Field is hosting its 63rd season of football in 2019. For the victory over Dallas in the Divisional round of the 2014 playoffs, Packers fans set a new Lambeau Field paidattendance record (79,704).
- Across American professional sports, only Boston's Fenway Park (1912) and Chicago's Wrigley Field (1914) have longer tenures.

THE LAMBEAU ADVANTAGE

The crown jewel of the National Football League, Lambeau Field has long been known as one of the tougher venues to play in, particularly during the harsh Wisconsin winter.

- ▶ Re-establishing home-field advantage after a 4-4 mark in 2008 was one of the goals of 2009, and with the Packers finishing 6-2 at home, they accomplished that goal. Green Bay followed that up with a 7-1 mark at Lambeau Field in 2010, a perfect 8-0 record in 2011, the first undefeated home mark since 2002, and a 7-1 mark in 2012. The Packers were one of two teams to finish undefeated at home during the 2014 regular season (Denver).
- ► Green Bay was 7-1 (.875) at home in 2019, marking the ninth time in the last 11 seasons that the Packers won five-plus games at home.
- ►Since Ron Wolf and Mike Holmgren began the revitalization of the franchise in 1992, Green Bay owns the best home record in the NFL. A look at the top regular-season home W-L records since the '92 season:

<u>Team</u>	Home W-L Record	Pct.
1. Green Bay	168-54-2	.754
2. New England	165-59-0	.737
3. Pittsburgh	160-63-1	.717

HOT AT HOME

Since the start of 2009, the Packers have been one of the best teams in the league at home during the regular season:

Team 1. New England 2. Green Bay 3. Baltimore 4. Pittsburgh	Home W-L Record 77-11-0 67-19-2 66-22-0 62-26-0	Pct875 .773 .750 .705
4. Pittsburgh	62-26-0	
5t. New Orleans 5t. Seattle	61-27-0 61-27-0	.693 .693

IN THE FREE-AGENCY ERA

Talk of unrestricted free agency in the early '90s led many to forecast tough times for the small-town Green Bay Packers.

- ▶However, Green Bay has remained among the most successful teams since the advent of free agency in 1993. The Packers have won 10 or more games 17 times since '93 and captured 10 division crowns.
- ► A look at the most successful teams in the free-agency era:

<u>Team</u>	W-L Since '93	Pct.	Playoff Berths
1. New England	296-136-0	.685	21
2t. Green Bay	271-159-2	.630	20
2t. Pittsburgh	271-159-2	.630	17
4. Denver	251-181-0	.581	13
5. Indianapolis	246-186-0	.569	17

IN THE LEAGUE RANKINGS **REGULAR SEASON**







GREEN BAY (Team)		SEATTLE (Team)	
<u>Category</u> <u>NFC</u>	<u>NFL</u>	<u>Category</u> <u>NFC</u>	<u>NFL</u>
Turnover Margin (+12)2t	3t	Turnover Margin (+12) 2t	3t
Points Scored (23.5)10	15	Points Scored (25.3) 6	9
Points Allowed (19.6) 4	9	Points Allowed (24.9) 9t	23t
Total Offense (345.5) 11	18	Total Offense (349.6) 6	8
Rushing (112.2)8	15	Rushing (137.5)2	4
Passing (233.3) 10	17	Passing (236.9) 9	14
Total Defense (352.6) 9	18	Total Defense (381.6) 13	26
vs. Rush (120.1) 13	23	vs. Rush (117.7)12	22
vs. Pass (232.6)6	14	vs. Pass (263.9)12	27
Third-Down Offense (36.0%) 13	23	Third-Down Offense (39.5%) . 10	16
Third-Down Defense (38.1%)7	15	Third-Down Defense (38.4%)8	16
Red-Zone Offense (64.0%)4	8	Red-Zone Offense (63.3%)5	9
Red-Zone Defense (50.0%)2t	6t	Red-Zone Defense (61.5%)14	26
GREEN BAY (Individual)		SEATTLE (Individual)	
<u>Category</u> <u>NFC</u>	<u>NFL</u>	<u>Category</u> <u>NFC</u>	<u>NFL</u>
Passing: Rodgers (95.4)7	12	Passing: Wilson (106.3) 3	5
Rushing: Jones (1,084) 5	12	Rushing: Carson (1,230) 3	5
Rec.: D.Adams (83) 11	18	Receptions: Lockett (82) 12	20
Rec. Yds.: D.Adams (997) 16	30	Rec. Yds.: Lockett (1,057) 13	22
INTs: King (5) 2	4t	INTs: Three players (3)7t	20t
Sacks: Z.Smith (13.5)5	6	Sacks: Green (4.0)	94t

THE DOPE SHEET

SCHEDULE NOTES

2019 OPP(NIENTO		
2019 OPP		NFL Rar Offense	
	at Chicago Bears(8-8)	29	8
	Minnesota Vikings(10-6)	16	14
	Denver Broncos(7-9)	28	12
	Philadelphia Eagles(9-7)	14	10
	at Dallas Cowboys(8-8)	1	9
	Detroit Lions(3-12-1)	17	31
	Oakland Raiders(7-9)	11	19
	at Kansas City Chiefs(12-4)	6	17
	at L.A. Chargers(5-11)	10	6
	Carolina Panthers(5-11)	19	23
	at San Francisco 49ers(13-3)	4	2
Ш	at N.Y. Giants(4-12)	23	25
	Washington Redskins(3-13)	31	27

2020 OPPONENTS

- ► HOME GAMES: Chicago Bears, Detroit Lions, Minnesota Vikings, Atlanta Falcons, Carolina Panthers, Jacksonville Jaguars, Tennessee Titans, Philadelphia Eagles
- ► AWAY GAMES: Chicago Bears, Detroit Lions, Minnesota Vikings, New Orleans Saints, Tampa Bay Buccaneers, Houston Texans, Indianapolis Colts, San Francisco 49ers

A LOOK AT THE 2019 SCHEDULE

The Green Bay Packers' 2019 NFL regular-season schedule – highlighted by five prime-time contests (subject to flexible scheduling) on the original schedule for the sixth straight year (2014-19) – was released April 17 by the National Football League.

- ► The Packers went 4-2 this season against 2018 playoff teams (Chicago, Philadelphia, Dallas, Kansas City, L.A. Chargers), with four of those contests taking place on the road.
- ► The Packers opened the season at the Chicago Bears in the NFL's Thursday night regular-season opener. It marked the fourth time in team history that Green Bay opened at Chicago (1979, 1981, 2015).
- ► The Packers opened their home slate in Week 2 against the Minnesota Vikings, marking just the fourth time (2003, 2008, 2018) since the NFC North was formed in 2002 that Green Bay has played division opponents in both of the first two games.
- ►Green Bay stayed at home both of the next two weeks, the first time the Packers have played three straight at home in September since 1990 (Weeks 1-3). They hosted the Denver Broncos in Week 3 and the Philadelphia Eagles in a Thursday night matchup in Week 4.
- ► The Packers traveled to take on the Dallas Cowboys in Week 5. It was the seventh matchup between the two teams (including postseason) since 2013, and Green Bay improved to 6-1 with a win.
- ► For the second time in three seasons, the Packers hosted the Detroit Lions on *Monday Night Football*, this time in Week 6. It was the fourth matchup on *Monday Night Football* between the two clubs (1971, 1972, 2017).
- ► A home game against the Oakland Raiders in Week 7 was the Packers' fifth at Lambeau in 2019, marking the most home contests for Green Bay in the first seven games of a season since 1978 when it also played five at home (not including the 1987 strike year).
- ▶In Week 8, Green Bay was at Kansas City for a Sunday night matchup.
- ►In Week 9, Green Bay traveled to Los Angeles to take on the Chargers. While it was the first time the Packers played the Chargers since they moved to Los Angeles, it is the seventh away game against the Chargers.
- ▶In Week 10, the Packers hosted the Carolina Panthers in the fourth contest between the two teams in the last six years (2014, 2015, 2017).
- ► Green Bay had its first Week 11 bye and the latest for the team since the bye was reintroduced in 1990.
- ►Over the next two weeks, Green Bay crisscrossed the country. They played at the San Francisco 49ers in Week 12 and visited the New York Giants in Week 13.
- ▶In Week 14, the Packers took on the Washington Redskins in the third matchup between the two teams in the last five years (including the postseason), but the first in Green Bay since 2013.
- ► Week 15 had the Bears coming to Green Bay. The Packers improved to 11-2 all-time at home against the Bears in December/January games.
- ► The Packers closed out the regular season with two road games for the first time since 2004 when they played at Minnesota and Chicago.
- ► In Week 16, Green Bay was at the Vikings and on MNF for the second time on the season. The Packers last played two Monday games in the same season in 2009.
- ► Green Bay closed out the regular season against the Lions for the fourth straight year and the fifth time in the last six seasons.

	MANAGEMENT OF THE PARTY OF THE	Marie and	ACCOUNT OF THE PARTY OF	Mark Co.	Pater Salar	NFL	State of the State of	Contract of Second
No	ALPHABETICAL ROSTER	. Pos	Ht	Wt	Birthdate	Exp		gh School Hometown
17	Adams, Davante		6-1	215	12/24/92	6	Fresno State	Palo Alto, Calif.
<u>90</u>	Adams, Montravius	DL CB	6-4 5-10	304 196	7/24/95 2/9/97	<u>3</u> 2	Auburn Louisville	<u>Vienna, Ga.</u> Charlotte, N.C.
<u>23</u> 81	Allison, Geronimo	UB	6-3	202	1/18/94	4	Illinois	Riverview, Fla.
31	Amos, Adrian		6-0	214	4/29/93	5	Penn State	Baltimore, Md.
69	Bakhtiari, David	T	6-4	310	9/30/91	7	Colorado	San Mateo, Calif.
8	Boyle, Tim	QB	6-4	232	10/3/94	2	Eastern Kentucky	Middletown, Conn.
43	Bradley, Hunter	LS	6-3	241	5/21/94	2	Mississippi State	Collierville, Tenn.
<u>75</u>	Bulaga, Bryan		6-5	314	3/21/89	10	lowa	Woodstock, III.
42	Burks, Oren	<u> LB</u>	6-3	233	3/21/95	2	Vanderbilt	Lorton, Va.
<u>35</u> 97	Campbell, Ibraheim		<u>5-11</u> 6-3	210 314	5/13/92 10/4/95	<u>5</u>	Northwestern UCLA	Philadelphia, Pa. Rialto, Calif.
2	Clark, Kenny	<u>DL</u>	6-1	207	9/3/84	13	Colorado	Georgetown, Texas
32	Ervin, Tyler	RR	5-10	192	10/7/93	4	San Jose State	Colton, Calif.
51	Fackrell, Kyler		6-5	245	11/25/91	4	Utah State	Mesa, Ariz.
52	Gary, Rashan	LB	6-5	277	12/3/97	R	Michigan	Paramus, N.J.
93	Goodson, B.J	LB	6-1	242	5/29/93	4	Clemson	Lamar, S.C.
80	Graham, Jimmy		6-7	265	11/24/86	10	Miami	Wilson, N.C.
11	Grant, Ryan		6-0	190	12/19/90	6	Tulane	Beaumont, Texas
29	Hollman, Ka'dar	<u>CB</u>	6-0	196	9/18/94	R	Toledo	Burlington, N.J.
37	Jackson, Josh		6-0	196	4/3/96	2	lowa Mississippi Ctata	Corinth, Texas
<u>74</u> 33	Jenkins, Elgton		6-5 5-9	311 208	12/26/95 12/2/94	R 3	Mississippi State Texas-El Paso	Clarksdale, Miss. El Paso, Texas
<u> </u>	Keke, Kingsley.		6-3	288	9/26/96	R	Texas A&M	Richmond, Texas
20	King, Kevin	CR	6-3	200	5/5/95	3	Washington	Oakland, Calif.
16	Kumerow, Jake	WR	6-4	209	2/17/92	2	Wisconsin-Whitewate	
95	Lancaster, Tyler	DL	6-3	313	11/4/94	2	Northwestern	Plainfield, III.
13	Lazard, Allen	WR	6-5	227	12/11/95	1	Iowa State	Urbandale, Iowa
79	Leglue, John	T	6-6	301	4/17/96	R	Tulane	Alexandria, La.
89	Lewis, Marcedes		6-6	267	5/19/84	14	UCLA	Long Beach, Calif.
<u>70</u>	Light, Alex	T/G	6-5	309	5/2/96	2	Richmond	Salem, Va.
63	Linsley, Corey	<u>U</u>	6-3	301	7/27/91	6	Ohio State	Boardman, Ohio
<u>94</u> 50	Lowry, Dean		6-6 6-2	296 237	6/9/94 1/9/94	<u>4</u> 4	Northwestern Stanford	Rockford, III. Oro Valley, Ariz.
62	Martinez, Bl <mark>ake</mark>	LD	6-3	313	7/30/93	3	Duke	Brentwood, Tenn.
25	Redmond, Will	S	5-11	186	12/28/93	4	Mississippi State	Memphis, Tenn.
12	Rodgers, Aa <mark>ro</mark> n	QB	6-2	225	12/2/83	15	California	Chico, Calif.
26	Savage, Darnell	S		198	7/30/97	R	Maryland	Bear, Del.
6	Scott, JK	P	6-6	208	10/30/95	2	Alabama	Denver, Colo.
91	Smith, Preston	LB	6-5	265	11/17/92	5	Mississippi State	Stone Mountain, Ga.
<u> 55</u>	Smith, Za'Darius		6-4	272	9/8/92	5	Kentucky	Greenville, Ala.
87	Sternberger, Jace	<u>IE</u>	6-4	251	6/26/96	R	Texas A&M	Kingfisher, Okla.
<u>39</u> 44	Sullivan, Chandon	<u>CB</u>	<u>5-11</u> 6-1	189 241	8/7/96 12/31/95	<u>2</u> R	Georgia State TCU	Winder, Ga. San Antonio, Texas
44	Summers, Ty	LD	6-5	237	4/30/94	n	Indiana State	McHenry, III.
<u></u>	Turner, Billy		6-5	310	10/17/91	6	North Dakota State	Arden Hills, Minn.
83	Valdes-Scantling, Marquez	WR	6-4	206	10/10/94	2	South Florida	St. Petersburg. Fla.
68	Veldheer, Jared		6-8	321	6/14/87	10	Hillsdale	Grand Rapids, Mich.
45	Vitale, Danny		6-0	239	10/26/93	4	Northwestern	Wheaton, III.
22	Williams, Dexter	RB	5-11	212	1/6/97	R	Notre Dame	Winter Garden, Fla.
30	Williams, Jamaal		6-0	213	4/3/95	3	Brigham Young	Fontana, Calif.
38	Williams, Tramon	<u> CB</u>	5-11	191	3/16/83	13	Louisiana Tech	Houma, La.
DECE	RVE/DESIGNATED FOR RET	HDA	J					
24	Greene, Raven		<u>N</u> 5-11	197	2/2/95	2	James Madison	Virginia Beach, Va.
	Grooms, Haven	3	J-11	131	<u> </u>		James Mauisuii	virginia Deacii, Va.
PRAC	TICE SQUAD							
88	Baylis, Evan	TE	6-5	250	11/18/93	1	Oregon	Aurora, Colo.
64	Conway, Cody	T	6-6	307	7/9/96	R	Syracuse	Plainfield, III.
34	Crockett, Damarea		5-11	224	12/22/97	<u>R</u>	Missouri	Little Rock, Ark.
48	Ento, Kabion		6-1	187	1/3/96	R	Colorado	Pine Bluff, Ark.
<u>49</u>	Looney, James		6-3	287	5/15/95 0/7/05	<u>2</u>	California	Lake Worth, Fla.
<u>56</u> 10	Ramsey, RandyShepherd, Darrius		6-3 5-11	238 186	9/7/95 11/1/95	R R	Arkansas North Dakota State	Fort Lauderdale, Fla. Blue Springs, Mo.
86	Taylor, Malik	vvn W/R	6-3	220	12/21/95	R	Ferris State	Flint, Mich.
18	Wilkins, Manny		6-2	193	11/5/95	R	Arizona State	Novato, Calif.
47	Williams, Tim		6-3	244	11/12/93	3	Alabama	Baton Rouge, La.
	RVE/PHYSICALLY UNABLE					_		
57	Roberts, Greg	LB	6-5	258	3/21/96	R	Baylor	Nacogdoches, Texas
RESE	RVE/INJURED							
40	Bolton, Curtis	IR	6-0	228	12/18/95	R	Oklahoma	Murrieta, Calif.
46	Johnson, Malcolm	FB	6-1	231	8/11/92	3	Mississippi State	Tuscaloosa, Ala.
61	Madison, Cole	G	6-5	308	12/20/94	1	Washington State	Burien, Wash.
73	Nijman, Yosh	T	6-7	314	1/2/96	R	Virginia Tech	Maplewood, N.J.
78	Spriggs, Jason	T	6-6	301	5/17/94	4	<u>Indiana</u>	Elkhart, Ind.
19	St. Brown, Equanimeous		6-5	214	9/30/96	2	Notre Dame	Anaheim, Calif.
65	Taylor, Lane	G	6-3	324	11/22/89	7	Oklahoma State	Arlington, Texas
				1	0			

THE DOPE SHEET

	Children Children					NFL	Bearing Towns	Lian.	Dan sanaan
No	NUMERICAL ROSTER	Pos	Ht	Wt	Age		College	How Acquired G	Reg. season P/GS/DNP/IA
2	Mason Crosby	<u>FUS</u>	6-1	207	35	13	Colorado	D6c-07	16/0/0/0
6	JK Scott	P	6-6	208	24	2	Alabama	D5b-18	16/0/0/0
8	Tim Boyle	QB	6-4	232	25	2	Eastern Kentucky	FA-18	3/0/13/0
11	Ryan Grant	WR	6-0	194	29	6	Tulane	FA-19	0/0/0/10
12	Aaron Rodgers	QB	6-2	225	36	15	California	D1-05	16/16/0/0
13	Allen Lazard	WR	6-5	227	24	1	Iowa State	FA-18 (PS-Jax.	
16	Jake Kumerow	WR	6-4	209	27	2	Wisconsin-Whitewater	FA-17	14/4/0/2
17	Davante Adams	WR	6-1	215	27	6	Fresno State	D2-14	12/12/0/4
20	Kevin King	CB	6-3	200	24	3	Washington	D2a-17	15/14/0/1
22	Dexter Williams	RB	5-11	212	23	R	Notre Dame	D6b-19	4/0/0/12
23	Jaire Alexander	CB	5-10	196	22	2	Louisville	D1-18	16/16/0/0
<u>25</u> 26	Will Redmond Darnell Savage	S S	<u>5-11</u> 5-11	186 198	25 22	<u>4</u> R	Mississippi State Maryland	FA-18 D1b-19	13/4/0/3 14/14/0/2
29	Ka'dar Hollman	CB	6-0	196	25	R R	Toledo	D6a-19	5/0/0/11
30	Jamaal Williams	RB	6-0	213	24	3	Brigham Young	D4b-17	14/2/0/2
31	Adrian Amos	S	6-0	214	26	5	Penn State	UFA (Chi.)-19	16/16/0/0
32	Tyler Ervin	RB	5-10	192	26	4	San Jose State	W (Jax.)- 19	4/0/0/0
33	Aaron Jones	RB	5-9	208	25	3	Texas-El Paso	D5b-17	16/16/0/0
35	Ibraheim Campbell	S	5-11	210	27	5	Northwestern	FA-19	7/3/0/0
37	Josh Jackson	СВ	6-0	196	23	2	Iowa	D2-18	14/0/0/2
38	Tramon Williams	CB	5-11	191	36	13	Louisiana Tech	UFA (Ari.)-18	16/7/0/0
39	Chandon Sullivan	CB	5-11	189	23	2	Georgia State	FA-19 ´	16/0/0/0
42	Oren Burks	LB	6-3	233	24	2	Vanderbilt	D3-18	12/0/0/4
43	Hunter Bradley	LS	6-3	241	25	2	Mississippi State	D7b-18	16/0/0/0
44	Ty Summers	LB	6-1	241	24	R	TCU	D7-19	16/0/0/0
45	Danny Vitale	FB	6-0	239	26	4	Northwestern	FA-18	15/4/0/1
50	Blake Martinez	LB	6-2	237	26	4	Stanford	D4a-16	16/16/0/0
<u>51</u>	Kyler Fackrell	<u>LB</u>	6-5	245	28	4	Utah State	D3-16	16/0/0/0
<u>52</u>	Rashan Gary	LB LB	6-5 6-4	277	22	R	Michigan	D1a-19 UFA (Bal.)-19	16/0/0/0
<u>55</u> 62	Za'Darius Smith Lucas Patrick	G	6-3	272 313	27 26	<u>5</u> 3	Kentucky Duke	FA-16	16/16/0/0 14/0/1/1
63	Corey Linsley	C	6-3	301	28	<u> </u>	Ohio State	D5a-14	16/16/0/0
68	Jared Veldheer	T	6-8	321	32	10	Hillsdale	W (NE)- 19	2/0/0/1
69	David Bakht <mark>iar</mark> i	T	6-4	310	28	7	Colorado	D4a-13	16/16/0/0
70	Alex Light	T/G	6-5	309	23	2	Richmond	FA-18	13/0/0/3
74	Elgton Jenkins	G	6-5	311	24	R	Mississippi State	D2-19	16/14/0/0
75	Bryan Bulag <mark>a</mark>	Ť	6-5	314	30	10	lowa	D1-10	16/16/0/0
77	Billy Turner	G/T	6-5	310	28	6	North Dakota State	UFA (Den.)-19	
79	John Leglue	T	6-6	301	24	R	Tulane	PS-19 (NO)	0/0/0/2
80	Jimmy Graham	TE	6-7	265	33	10	Miami	UFA (Sea.)-18	16/10/0/0
81	Geronimo Allison	WR	6-3	202	25	4	Illinois	FA-16	16/6/0/0
83	Marquez Valdes-Scantling	WR	6-4	206	25	2	South Florida	D5c-18	16/10/0/0
85	Robert Tonyan	TE	6-5	237	25	2	Indiana State	FA-17	11/1/0/5
87	Jace Sternberger	TE	6-4	251	23	R	Texas A&M	D3-19	6/1/0/2
89	Marcedes Lewis	TE	6-6	267	35	14	UCLA	FA-18	16/11/0/0
90	Montravius Adams	DL	6-4	304	24	3	Auburn	D3-17	14/2/0/2
91	Preston Smith	LB	6-5	265	27	5	Mississippi State	UFA (Was.)-19	
93	B.J. Goodson	LB	6-1	242	26	4	Clemson	T (NYG)- 19	15/9/0/1
94	Dean Lowry	DL	6-6	296	25	4	Northwestern Northwestern	D4b-16	16/16/0/0
95	Tyler Lancaster	DL	6-3	313	25	2	Northwestern Texas A&M	FA-18	16/10/0/0
96	Kingsley Keke Kenny Clark	DL DL	6-3	288	23	<u>R</u> 4		D5-19	14/0/0/2
97	Kellily Glark	DL	6-3	314	24	4	UCLA	D1-16	16/16/0/0
RESE	RVE/DESIGNATED FOR R	FTIIRN							
24	Raven Greene	S	5-11	197	24	2	James Madison	FA-18	2/1/0/0
	Haven Greene		3 11	101	<u></u>		oaiiios iviadisoii	17.10	2/1/0/0
PRAC	TICE SQUAD								
10	Darrius Shepherd	WR	5-11	186	24	R	North Dakota State	FA-19	6/0/0/2
18	Manny Wilkins	QB	6-2	193	24	R	Arizona State	FA-19	0/0/0/0
34	Damarea Crockett	RB	5-11	224	22	R	Missouri	FA-19	0/0/0/0
47	Tim Williams	LB	6-3	244	26	3	Alabama	W (Bal.)- 19	1/0/0/4
48	Kabion Ento	CB	6-1	187	23	R	Colorado	FA-19	0/0/0/0
49	James Looney	TE	6-3	287	24	2	California	D7a-18	0/0/0/0
56	Randy Ramsey	LB	6-3	238	24	R	Arkansas	FA-19	0/0/0/0
64	Cody Conway	T	6-6	307	23	R	Syracuse	FA-19	0/0/0/0
86	Malik Taylor	WR	6-3	220	24	<u>R</u>	Ferris State	FA-19	0/0/0/0
88	Evan Baylis	TE	6-5	250	26	1	Oregon	FA-18	5/0/0/0
DECE	DVE/DUVEICALLY LINARI	E TO DE							
	RVE/PHYSICALLY UNABL			050	00	D	Daylor	EA 10	0/0/0/0
57	Greg Roberts	LB	6-5	258	23	R	Baylor	FA-19	0/0/0/0
BEGE	RVE/INJURED								
19	Equanimeous St. Brown	WR	6-5	214	23	2	Notre Dame	D6-18	0/0/0/0
40	Curtis Bolton	LB	6-0	228	23 24	R R	Oklahoma	FA-19	0/0/0/0
<u>40</u> 46	Malcolm Johnson	FB	6-1	231	27	3	Mississippi State	FA-18	0/0/0/0
61	Cole Madison	G	6-5	308	25	1	Washington State	D5a-18	0/0/0/10
65	Lane Taylor	G	6-3	324	30	7	Oklahoma State	FA-13	2/2/0/0
73	Yosh Nijman	T T	6-7	314	23	R	Virginia Tech	FA-19	0/0/0/3
78	Jason Spriggs	Ť	6-6	301	25	4	Indiana	D2-16	0/0/0/0
				20					

THE DOPE SHEET (YET)

PARTICIPATION - PLAYOFFS


Career	Green Bay	:	Career	Green Bay
Player GP GS	GP GS 5	<u>Player</u>	<u>GP GS</u>	<u>GP GS</u>
Davante Adams 6 5	6 5	Za'Darius Şmith]]	Ŏ Ŏ
Montravius Adams 0 0	y y	Jace SternbergerChandon Sullivan	<u>V</u> V	Ď Ď
Jaire Alexander	y y	: Unandon Sullivan	0 0	Ŭ Ŭ
Geronimo Allison 3 1 Adrian Amos 1 0	y l	Ty Summers	<u>y</u> y	ν γ
Tim Bovle 0	X X	: Robert Tollyall))	Ų Ų
Hunter Bradley 0 0	Х Х	Billy Turner	X X	y y
David Bakhtiari	7 7	Jared Veldheer		y y
Bryan_Bulaga12 12	12 12	: Danny Vitala	n n	N N
Oren Rurke O O	ַ 'הַ	Danny Vitale	X X	йй
Ibraheim Campbell 0 0	Ŏ Ŏ	Jamaal Williams	ŭ ŭ	ň ň
Kenny Clark	3 Ö	Tramon Williams	. 13 11	13 11
Mason Grosby	18 Ö	Totals		95 60
Tyler Fryin	0 0	;		00 00
Kyler Fackrell	3 0	:	Games	
Ráshan Gary	Q Q	: Coach C		n Bav
B.J. Goodson	y y	: Matt LaFleur	5)
Jimmy Graham	V V	: Nathaniel Hackett	4 ()
Ryan Grant	y y	Shawn Mennenga	0 ()
Josh Jackson 0	X X	· IVIIKE FEITING	. 11 ()
Elgton Jenkins0	ňň	Chris Gizzi	7	<i>'</i>
Aaron Jones 0	йй	Luke Butkus	2	(
Kingsley Keke 0 0	ŏŏŏ	Wendel Davis	0 ()
Ķeyin King 0 0	Ŏ Ŏ	Ryan Downard	<u>V</u>)
Kevĭn Kîng0 0 Jake Kumerow0 0	Ŏ Ŏ	Maurice Drayton	ឫ ឫ	J 7
Tyler Lancaster 0 0	0 0	Luke Getsy	/ /	1
Allen Lazard	Q Q	Jerry Montgomery	½ }	<u>)</u>
John Leglue 0 0 Marcedes Lewis 5 5	Q Q	Kirk Olivadotti	ŭ) 1
Marcedes Lewis 5	y y	Justin Outten	· ፡ ፭ }	ń
Alex Light	ų ų	Christian Parker	ŭ	ń
Corey Linsley	/ /	Jason Simmons		ĺ
Dean Lowry	3 U	Ben Sirmans		3
Lucas Patrick 0 0	й ү	Mike Smith	7)
Will Redmond	ňň	: Adam Stenavich	0 ()
Aaron Rodgers	17 16	: Rayna Stewart	0)
Aaron Rodgers	Ö Ö	: Jašon Vrable	0 ()
JK Scott 0 0	Ŏ Ŏ	: Alvis Whitted	0 ()
Preston Smith	0 0	Totals	.71 33	3

PACKERS AMONG THE BEST IN THE POSTSEASON

Highlighted by 19 playoff appearances in the last 26 seasons (second only to New England's 21 trips for the most in the league over that span), including three trips to the Super Bowl, the Packers own the third-best postseason winning percentage in National Football League history. They have won 34 of 56 playoff games, starting with their first-ever postseason contest – the 1936 NFL Championship Game, a 21-6 victory over the Boston Redskins. The standings:

Franchise	w	L	Pct	Pts	Орр
*New England Patriots	37	21	.638	1,416	1202
Baltimore Ravens	15	9	.625	534	401
Green Bay Packers	34	22	.607	1,407	1,189
San Francisco 49ers		20	.600	1,264	1,047
Pittsburgh Steelers	36	25	.590	1,441	1,301
*Oakland Raiders	25	19	.568	1,042	824
Dallas Cowboys	35	28	.556	1,477	1,230
Denver Broncos	23	19	.548	906	1,044
*Washington Redskins	23	19	.548	851	766
Carolina Panthers		8	.529	389	367
Seattle Seahawks	17	16	.515	764	704
Philadelphia Eagles	23	23	.500	914	848
Jacksonville Jaguars		7	.500	337	357
New York Giants	24	25	.490	878	927
*Indianapolis Colts	23	24	.489	952	1,003
Miami Dolphins	20	21	.488	801	905
New York Jets	12	13	.480	510	508
Chicago Bears	17	19	.472	766	742
Buffalo Bills	14	17	.452	703	690
*Los Angeles Rams	21	26	.447	842	1,028
*Tennessee Titans	16	20	.444	635	831
Houston Texans	4	5	.444	163	202
*Arizona Cardinals	7	9	.438	362	457
New Orleans Saints	9	12	.429	523	580
Minnesota Vikings	21	29	.420	981	1,133
Atlanta Falcons	10	14	.417	543	592
*Los Angeles Chargers	12	18	.400	583	684
Tampa Bay Buccaneers	6	9	.400	230	279
Cleveland Browns	11	20	.355	629	728
Detroit Lions	7	13	.350	419	499
*Kansas City Chiefs	10	19	.345	540	637
Cincinnati Bengals	5	14	263	336	433

—Arizona totals include two games when franchise was in Chicago (won 28-21, lost 7-0) and three games when franchise was in St. Louis (lost 30-14, lost 35-23, lost 41-16); **Indianapolis totals include 15 games when franchise was in Baltimore (won 8, lost 7, 264 points scored, 262 points allowed); **Kansas City** totals include one game while franchise was Dallas Texans (won 20-17); **Los Angeles Chargers** totals include 27 games when franchise was in San Diego (won 11, lost 16, 516 points scored, 602 points allowed); **Los Angeles Rams** totals include one game when franchise was in Cleveland (won 15-14) and 10 games when franchise was in St. Louis (won 6, lost 4, 269 points scored, 247 points allowed); **New England** totals include two games when franchise was in Boston (won 26-8, lost 51-10); **Oakland** totals include 12 games when franchise was in Los Angeles (won 6, lost 6, 268 points scored, 224 points allowed); **Tennessee** totals include 22 games when franchise was in Houston and known as the Oilers (won 9, lost 13, 371 points scored, 533 points allowed); **Washington** totals include one game when franchise was in Boston (lost 21-6).



						Unofficial,
				OFFENSE		
WR:	17	Davante Adams	13	Allen Lazard	16	Jake Kumerow
LT:	69	David Bakhtiari	70	Alex Light	<u>79</u>	John Leglue
LG:	<u>74</u>	Elgton Jenkins	62	Lucas Patrick		
C:	63	Corey Linsley	62	Lucas Patrick		
RG:	77	Billy Turner	62	Lucas Patrick		
RT:	75	Bryan Bulaga	68	Jared Veldheer	<u>79</u>	John Leglue
TE:	80	Jimmy Graham	89	Marcedes Lewis	85	Robert Tonyan
					<u>87</u>	Jace Sternberger
WR:	81	Geronimo Allison	83	Marquez Valdes-Scantling	11	Ryan Grant
QB:	12	Aaron Rodgers	8	Tim Boyle		
RB:	33	Aaron Jones	30	Jamaal Williams	<u>22</u>	<u>Dexter Williams</u>
					32	Tyler Ervin
FB:	45	Danny Vitale				
				DEFENSE		
DE:	94	Dean Lowry	90	Montravius Adams		
NT:	97	Kenny Clark	90	Montravius Adams		
DE:	95	Tyler Lancaster	<u>96</u>	<u>Kingsley Keke</u>		
OLB:	91	Preston Smith	51	Kyler Fackrell		
ILB:	50	Blake Martinez	<u>44</u>	Ty Summers		
ILB:	93	B.J. Goodson	42	Oren Burks		
OLB:	55	Za'Darius Smith	<u>52</u>	Rashan Gary		
CB:	23	Jaire Alexander	39	Chandon Sullivan	37	Josh Jackson
CB:	20	Kevin King	38	Tramon Williams	<u>29</u>	<u>Ka'dar Hollman</u>
S:	31	Adrian Amos	25	Will Redmond		
S:	<u>26</u>	Darnell Savage	35	Ibraheim Campbell		
			_	DECIAL TEAMS		

SPECIAL TEAMS

K:	2	Mason Crosby				
P:	6	JK Scott				
H:	6	JK Scott				
PR:	32	Tyler Ervin	38	Tramon Williams		
KR:	32	Tyler Ervin	39	Chandon Sullivan		
LS:	43	Hunter Bradley				
## Rookies are underlined ##						

COACH LOCATIONS

- ► Coaches' Box: Luke Butkus (assistant offensive line), Wendel Davis (defensive quality control), Ryan Downard (assistant defensive backs), Nathaniel Hackett (offensive coordinator), Christian Parker (defensive quality control), Rayna Stewart (special teams quality control) and Jason Vrable (offensive assistant).
- ► Sideline: Maurice Drayton (assistant special teams), Luke Getsy (quarterbacks), Kevin Koger (offensive quality control), Shawn Mennenga (special teams coordinator), Jerry Montgomery (defensive line), Kirk Olivadotti (inside linebackers), Justin Outten (tight ends), Mike Pettine (defensive coordinator), Jason Simmons (defensive backs), Ben Sirmans (running backs), Mike Smith (outside linebackers), Adam Stenavich (offensive line) and Alvis Whitted (wide receivers).

ROSTER BY POSITION

QUARTERBACK (2)

Tim Boyle Aaron Rodgers

RUNNING BACK (4)

Tyler Ervin
Aaron Jones
Dexter Williams
Jamaal Williams

FULLBACK (1)

Danny Vitale

WIDE RECEIVER (6)

Davante Adams
Geronimo Allison
Ryan Grant
Jake Kumerow
Allen Lazard
Marquez Valdes-Scantling

TIGHT END (4)

Jimmy Graham
Marcedes Lewis
Jace Sternberger
Robert Tonyan

OFFENSIVE LINE (9)

David Bakhtiari
Bryan Bulaga
Elgton Jenkins
Alex Light
John Leglue
Corey Linsley
Lucas Patrick
Billy Turner
Jared Veldheer

DEFENSIVE LINE (5)

Montravius Adams Kenny Clark <u>Kingsley Keke</u> Tyler Lancaster Dean Lowry

Rookies are underlined

LINEBACKER (8)

Oren Burks
Kyler Fackrell
Rashan Gary
B.J. Goodson
Blake Martinez
Preston Smith
Za'Darius Smith
Ty Summers

CORNERBACK (6)

Jaire Alexander
Ka'Dar Hollman
Josh Jackson
Kevin King
Chandon Sullivan
Tramon Williams

SAFETY (4)

Adrian Amos Ibraheim Campbell Will Redmond Darnell Savage

SPECIALIST (3)

Hunter Bradley Mason Crosby JK Scott

PRONUNCIATION GUIDE

<u>PLAYERS</u>	
Montravius Adams	mon-TRAY-vee-us
Jaire Alexander	ji-air
Adrian Amos	
David Bakhtiari	bock-tee-R-ee
Bryan Bulaga	
Ibraheim Campbell	EE-brah-heem
Damarea Crockett	
Kabion Ento	
Kyler Fackrell	
Ka'dar Hollman	kuh-DARR HOLE-man
Elgton Jenkins	EL-ton
Kingsley Keke	
Jake Kumerow	
Allen Lazard	luh-ZARD
John Leglue	luh-glew
Yosh Nijman	(rhymes with Josh) NY-man
Za'Darius Smith	
Equanimeous St. Brown	eck-wah-nihm-ee-ous

Jace Sternberger	JAYCE
Chandon Sullivan	
Marquez Valdes-Scantling	mar-KWEZ
Jared Veldheer	
Danny Vitale	.vi-TAL-ee
Tramón Williams	truh-MON

COACHES	
Wendel Davis	WEN-del
Ryan Downard	DOWN-erd
Kevin Koger	KO-ger
Matt LaFleur	
Mark Lovat	luh-VOTT
Shawn Mennenga	MEN-in-guh
Kirk Olivadotti	ah-luh-vuh-DOT-ee
Justin Outten	OW-ten
Mike Pettine	PETT-in
Adam Stenavich	
Rayna Stewart	ruh-NAY
Alvis Whitted	MHITT-id



HOW THE PACKERS WERE BUILT

Year	Record	Draft (28)	Waivers (3)	Free Agents (20)
2005	4-12	QB Aaron Rodgers D1		
2007	13-3	K Mason Crosby D6c		
2010	10-6	T Bryan Bulaga D1		
2013	8-7-1	T David Bakhtiari D4a		
2014	12-4	WR Davante Adams D2		
		C Corey Linsley D5a		
2016	10-6	DL Kenny Clark D1		WR Geronimo Allison
		LB Kyler Fackrell D3		G Lucas Patrick
		LB Blake Martinez D4a		
		DL Dean Lowry D4b		
2017	7-9	CB Kevin King D2a		WR Jake Kumerow
		DL Montravius Adams D3		TE Robert Tonyan
		RB Jamaal Williams D4b		
		RB Aaron Jones D5b		
2018	6-9-1	CB Jaire Alexander D1	S Ibraheim Campbell (NYJ)	QB Tim Boyle
		CB Josh Jackson D2		TE Jimmy Graham (UFA-Sea.)
		LB Oren Burks D3		DL Tyler Lancaster
		P JK Scott D5b		WR Allen Lazard
		WR Marquez Valdes-Scantling DS	5c	TE Marcedes Lewis
		LS Hunter Bradley D7b		T/G Alex Light
				S Will Redmond
				FB Danny Vitale
				CB Tramon Williams (UFA-Ari.)
2019	13-3	LB Rashan Gary D1a	RB Tyler Ervin (JAX)	S Adrian Amos (UFA-Chi.)
		S Darnell Savage D1b	T Jared Veldheer (NE)	WR Ryan Grant
		G Elgton Jenkins D2		T John Leglue (NO-PS)
		TE Jace Sternberger D3		LB Preston Smith (UFA-Was.)
		DL Kingsley Keke D5		LB Za'Darius Smith (UFA-Bal.)
		CB Ka'dar Hollman D6a		CB Chandon Sullivan
		RB Dexter Williams D6b		G/T Billy Turner (UFA-Den.)
		LB Ty Summers D7		

Trades (1): LB B.J. Goodson (from New York Giants), 2019

THE DOPE SHEET

2019 REGULAR-SEASON STATISTICS

	401	J KLC	JUL	AR-SLA	SUN STAT	13110	3				
	Packer	s Opponen	nts	RECEIVIN			No	Yds	Avg	Long	TD
TOTAL FIRST DOWNS			10		ms		83	997	12.0	58	5
Rushing		-	99				49	474	9.7	67t	3
Passing			191		ams		39 38	253 447	6.5 11.8	17 48	5 3
Penalty 3rd Down: Made/Att			20		am		35	477	13.6	43	3
3rd Down Pct.			8.1		lison		34	287	8.4	31	2
4th Down: Made/Att.			/18	•	des-Scantling		26	452	17.4	74t	2
4th Down Pct.			4.4		:wis		15	156	10.4	25	1
POSSESSION AVG					ow		12	219	18.3	49	1
TOTAL NET YARDS	552	8 56	42	: Robert Tony	an		10	100	10.0	28	1
Avg. Per Game	345	5 352	2.6	: Danny Vitale			7	97	13.9	27	0
Total Plays			998				4	18	4.5	8	0
Avg. Per Play			5.7				2	11	5.5	6	0
NET YARDS RUSHING				•			1	28	28.0	28	0
Avg. Per Game.					oherd		1	1	1.0	1	0
Total Rushes			111		 TS		356 326	4017 4016	11.3 12.3	74t 66	26 19
NET YARDS PASSING				OFFUNEN	13		320	4010	12.3	00	19
Avg. Per GameSacked/Yards Lost				:							
Gross Yards			016	INTERCE			No	Yds	Avg	Long	TD
Att./Completions							5	54	10.8	39	0
Completion Pct.			9.7		der		2	37	18.5	37	0
HAD INTERCEPTED			17		ge		2	37	18.5	28	0
PUNTS/AVERAGE		-			S		2	12	6.0	9	0
Net Punting Avg.					iams		2	-4	-2.0	0	0
PENALTIES/YARDS		4 97/9	68		ez		- 1	22	22.0	22	0
FUMBLES/BALL LOST	15/	9 19	9/8				1 1	7 7	7.0 7.0	7 7	0
TOUCHDOWNS			34		th		1	5	5.0	5	0
Rushing			15	1			17	177	10.4	39	0
Passing			19		TS		4	87	21.8	55	0
Returns		0	0				-	٠.	2110		·
SCORE BY PERIODS Q1 Q2	Q3 Q4	ОТ	PTS	:							
PACKERS 108 83	01 84	0	376	PUNTING		No Yo				In 20 LG	Blk
OPPONENTS 56 116	64 77	Ō	313			77 33			4	29 66	0
				•		77 33			4	29 66	0
				OPPONEN	TS	67 29	68 44.3	41.9	3	26 59	0
	AT FG		PTS								
Aaron Jones	/41 22/24	0 0	114 106	PUNT RE	TURNS	Ret	FC	Yds	Avg	Long	TD
Mason Crosby	/41 22/24	0	36		· · · · · · · · · · · · · · · · · · ·			106	9.6	_	0
Davante Adams 5 0 5 0		ŏ	32		th		3	0	0.0	3	0
Jimmy Graham		0	18				7	1	0.3	1	0
Allen Lazard 3 0 3 0		0	18	: Darrius Shej	herd	. 2	! 11	-9	-4.5	0	0
Geronimo Allison		0	14 12					98	4.9		0
Aaron Rodgers		0	8	OPPONEN	TS	. 26	25	233	9.0	32	0
Jake Kumerow		Ö	6	:							
Marcedes Lewis 1 0 1 0		0	6	KICKOFF	<u>returns</u>		No	Yds	Avg	Long	TD
Robert Tonyan	/// 00/04	0	6	: Tremon Smi	th		13	303	23.3	36	0
	/41 22/24 /31 27/32		376 313				6	160	26.7	45	0
2-Pt Conversions: D.Adams, G.Allison, A.Rodgers				: Darrius She	oherd		9	147	16.3	21	0
2 / Conversione. Diritatino, Cirtinoon, Fintoagero	aonoro o o,	Орронона			llivan		3	48	16.0	19	0
SACKS: Za'Darius Smith 13.5, Preston Smith 12, Kenny O	rk 6. Blake Ma	rtinez 3. Ras	han	•	ams		1	9	9.0	9	0
Gary 2, Tyler Lancaster 1.5, Adrian Amos 1, Kyler Fackrell 1					 TS		32	667	20.8	45 67	0 0
OPPONENTS 36				OPPONEN	13		29	702	24.2	67	U
				:							
RUSHING No Y	s Avg	Long	TD	FIELD GO		1-19	20-	29 3	30-39	40-49	50 +
Aaron Jones		56t	16		by				11/11	7/8	1/2
Jamaal Williams 107	0 4.3	45	1	PACKERS		1/1			11/11	7/8	1/2
	3 4.0	17	1	OPPONEN	TS	0/0) !	9/9	6/7	7/9	5/7
Allen Lazard	1 21.0	21	0	:		000 0400 15	00 000	070 :05	000: "	(050) (515)	
Tra Carson 6 Dexter Williams 5	4 2.3 1 2.2	7 5	0		G) () (42G,41G,45N) (3			ა/G,48G,	,23G) () ((35G) (54G)	(4/G) ()
Tyler Ervin	0 10.0	10	Ö		33G) () (42G,33G,19G (38G) (47N,31G) (30G			ec anc /	110 510	E4C) (4EC)	
Marquez Valdes-Scantling 2	9 4.5	9	0		(30G) (47N,31G) (30G 29G,40G,34G,43G,44N						
Geronimo Allison	7 7.0	7	0	(42G,56G)	230,400,340,430,441	1) (300) (23	u,21 u,40	a) (21 U,4	Ju) (J20	a) (300,270	1) (230)
Danny Vitale	3 3.0 7 -1.4	3 0	0	(420,300)							
Tim Boyle			0 18								
OPPONENTS 411 19			15								
DACCINC							.01				
	Yds	Cmp%		ds/Att TE			nt%	Long	Sack/L		Rating
Aaron Rodgers	4002	62.0		7.03 26	4.6	4 0	.7	74t	36/28	4	95.4
Aaron Rodgers 569 353 Tim Boyle 4 3	4002 15	62.0 75.0		7.03 26 3.75 0	4.6 0.0	4 0 0 0	.7 .0	74t 7	36/28 0/	4 0	95.4 80.2
Aaron Rodgers	4002	62.0		7.03 26	4.6 0.0 4.5	4 0 0 0 4 0	.7	74t	36/28	4 0 4	95.4



2019 REGULAR-SEASON DEFENSIVE STATISTICS

Official totals - based on coaches' film review, through Week 17 at Detroit

	Total			Sacks/	Int/	Fum	For	Pass
Player	Tackles	Solo	Asst	Yards	Yards	Rec	Fum	Def
Blake Martinez	. 203	127	76	3.0/20.0	1/22	0	1	3
Kenny Clark	. 89	52	37	6.0/36.5	0/0	0	1	0
Adrian Amos		64	23	1.0/4.0	2/12	0	0	8
Za'Darius Smith	. 78	44	34	13.5/112.5	0/0	0	1_	0
Preston Smith	. 75	42	33	12.0/88.0	1/5	0	1	3
Jaire Alexander	. 63	41	22	0.0/0.0	2/37	1	1	23
Dean Lowry	. 62	33	29	0.0/0.0	1/7	1	0	2
Darnell Savage		41	20	0.0/0.0	2/37	0	2	7
Kevin King	. 59	45	14	1.0/2.0	5/54	0	1	18
B.J. Goodson	. 45	24	21	0.0/0.0	0/0	0	0	1
Tramon Williams	. 41	18	23	0.0/0.0	2/-4	2	1	11
Tyler Lancaster	. 36	19	17	1.5/9.0	0/0	1	1	0
Kyler Fackrell	. 33	13	20	1.0/10.0	0/0	0	0	0
Will Redmond	. 30	23	7	0.0/0.0	0/0	0	0	1
Rashan Gary	. 30	14	16	2.0/13.0	0/0	1	0	0
Chandon Sullivan		17	9	0.0/0/0	1/7	0	1	8
Montravius Adams	. 19	14	5	0.0/0.0	0/0	1	0	3
Ibraheim Campbell	. 15	9	6	0.0/0.0	0/0	0	1	0
Kingsley Keke	. 11	7	4	0.0/0.0	0/0	0	0	0
Tony Brown	. 9	5	4	0.0/0.0	0/0	0	0	0
Oren Burks	. 8	4	4	0.0/0.0	0/0	0	0	0
Raven Greene	. 7	4	3	0.0/0.0	0/0	0	0	1
Josh Jackson	. 4	2	2	0.0/0.0	0/0	0	0	0
Fadol Brown	. 1	0	1_	0.0/0.0	0/0	0	0	0
Totals	1,092	662	430	41.0/295.0	17/177	7	12	89

MISCELLANEOUS

Player	<u> Fackles</u>
Bryan Bulaga	2
Jake Kumerow	2
Davante Adams	1
David Bakhtiari	1
Tyler Ervin	1
Aaron Jones	1
Marcedes Lewis	1
Corey Linsley	1
Darrius Shepherd	1
Marquez Valdes-Scantling	1
Totals	12

SPECIAL TEAMS

Ш		FF
	0	0
9	0	0
7	0	0
7	0	0
7	0	0
6	0	0
5	0	0
4	0	0
4	0	0
3	0	0
3	0	0
3	0	0
3	0	0
2	0	0
2	0	0
	0	0
2	0	0
2	0	0
2	0	0
1	0	0
	0	0
1	0	0
85	0	0
	7 7 6 5 4 4 3 3 3 3 2 2 2 2 2 2 2 1 1	9 0 7 0 7 0 6 0 5 0 4 0 3 0 3 0 3 0 2 0 2 0 2 0 2 0 2 0 2 0 1 0 1 0

BLOCKED KICKS

<u>Player</u>	PAT	FG	<u>P</u>
Tony Brown	1	0	0
Totals	1	0	0

RUSHING

Most Attempts, Career

- 163 Edgar Bennett (10 games)
- Jim Taylor (7 games)
- 144 Dorsey Levens (14 games)

Most Attempts, Game

- Jim Taylor, at NYG, Dec. 30, 1962
- Ryan Grant, vs. Sea., Jan. 12, 2008 Jim Taylor, vs. CleB, Jan. 2, 1966
 - Dorsey Levens, at SF, Jan. 11, 1998 Dorsey Levens, at SF, Jan. 3, 1999

Most Yards Rushing, Career

- Dorsey Levens (14 games)
- Edgar Bennett (10 games) 561
- James Starks (10 games)

Most Yards Rushing, Game

- Ryan Grant, vs. Sea., Jan. 12, 2008 (27 att.)
- Ahman Green, at Phi., Jan. 11, 2004 (25 att.)
- James Starks, at Phi., Jan. 9, 2011 (23 att.) 116
- Dorsey Levens, at SF, Jan. 3, 1999 (27 att.) Dorsey Levens, at SF, Jan. 11, 1998 (27 att.) 114

Longest Run From Scrimmage

- James Lofton, at DalC, Jan. 16, 1983 (TD)
- Eddie Lacy, at Ari., Jan. 16, 2016
- Ahman Green, at StLR, Jan. 20, 2002

Most Games, 100 or More Yards Rushing, Career

- Dorsey Levens (14 games)
- Paul Hornung (5 games)
- Eddie Lacy (5 games)
- Ryan Grant (6 games)
- Edgar Bennett (7 games)
- Ahman Green (7 games)
- Jim Taylor (7 games)
- James Starks (10 games)

Most Consec. Games, 100 or More Yards Rushing

- Dorsey Levens (1997)
- Seven times (last: Eddie Lacy, 2014)

Most Rushing Touchdowns, Career

- Edgar Bennett (10 games)
- Dorsey Levens (14 games)
- John Kuhn (15 games)
- Paul Hornung (5 games)
- Ryan Grant (6 games)
- Ahman Green (7 games)
- Aaron Rodgers (17 games)

Most Rushing Touchdowns, Game

- Ryan Grant, vs. Sea., Jan 12, 2008
- Elijah Pitts, vs. KC, Jan. 15, 1967
- Travis Williams, vs. LARm, Dec. 23, 1967
 - Edgar Bennett, vs. SF, Jan. 4, 1997
 - Ahman Green, vs. Sea., Jan. 4, 2004

 - Ty Montgomery, at DalC, Jan. 15, 2017

Most Consecutive Games, Rushing for Touchdowns

- Paul Hornung (1965)
 - Edgar Bennett (1994-95)
 - Edgar Bennett (1996)
 - Dorsey Levens (1997)
 - DuJuan Harris (2012)

PASSING

Most Passes Completed, Career

- Brett Favre (22 games)
- Aaron Rodgers (17 games) 378
- Bart Starr (10 games)

Most Passes Completed, Game

- Aaron Rodgers, at Atl., Jan. 15, 2011 (36 att.)
- Brett Favre, at DalC, Jan. 16, 1994 (45 att.) Aaron Rodgers, at Ari., Jan. 10, 2010 (42 att.)
- Aaron Rodgers, at DalC, Jan. 15, 2017 (43 att.) Aaron Rodgers, at Atl., Jan. 22, 2017 (45 att.)

Most Passes Attempted, Career

- Brett Favre (22 games)
- Aaron Rodgers (17 games)
- 213 Bart Starr (10 games)

Most Passes Attempted, Game

- Aaron Rodgers, vs. NYG, Jan. 15, 2012 (26 comp.)
- Brett Favre, at DalC, Jan. 16, 1994 (28 comp.)
- Aaron Rodgers, at Atl., Jan. 22, 2017 (27 comp.) Brett Favre, at StLR, Jan. 20, 2002 (26 comp.)
- Aaron Rodgers, at Ari., Jan. 16, 2016 (24 comp.) Aaron Rodgers, at DalC, Jan. 15, 2017 (28 comp.)

Most Yards Passing, Career

- 5.311 Brett Favre (22 games)
- Aaron Rodgers (17 games)
- Bart Starr (10 games) 1.753

Most Yards Passing, Game

- Aaron Rodgers, at Ari., Jan. 10, 2010
- Aaron Rodgers, at Atl., Jan. 15, 2011 366
- 362 Aaron Rodgers, vs. NYG, Jan. 8, 2017
- Aaron Rodgers, at DalC, Jan. 15, 2017 355
- Lynn Dickey, at DalC, Jan. 16, 1983

Most Games, 300 or More Yards Passing, Career

- Aaron Rodgers (17 games)
- Brett Favre (22 games)
- Lynn Dickey (2 games)
- Bart Starr (10 games)

Most Consecutive Games, 300 or More Yards Passing

2 Aaron Rodgers, 2016

Most Touchdown Passes, Career

- Brett Favre (22 games)
- Aaron Rodgers (17 games)
- Bart Starr (10 games)

Most Touchdown Passes, Game

- Bart Starr, at DalC, Jan. 1, 1967
- Lynn Dickey, vs. StLC, Jan. 8, 1983 Aaron Rodgers, at Ari., Jan. 10, 2010
- Aaron Rodgers, vs. NYG, Jan. 8, 2017
- 11 times (last: Aaron Rodgers, at Atl., Jan. 22, 2017)

Most Consecutive Games, Touchdown Pass

- Brett Favre (1995-98, 2001-04, 2007) (*NFL record now 20)
- Aaron Rodgers (2010-16)
- 6 Bart Starr (1965-67)

Most Passes Had Intercepted, Career

- Brett Favre (22 games)
- Aaron Rodgers (17 games)
- Arnie Herber (3 games)
- Irv Comp (1 game) Lynn Dickey (2 games)

Bart Starr (10 games) Most Passes Had Intercepted, Game

- Brett Favre, at StLR, Jan. 20, 2002 (44 att.)
- Brett Favre, vs. Min., Jan. 9, 2005 (33 att.)
- Arnie Herber, vs. NYG, Dec. 10, 1939 (8 att.) Irv Comp, at NYG, Dec. 17, 1944 (10 att.)

Lynn Dickey, at DalC, Jan. 8, 1983 (36 att.) **Longest Pass Completion**

- Brett Favre to Donald Driver,
 - vs. NYG, Jan. 20, 2008 (TD)
- Brett Favre to Antonio Freeman,
 - vs. NE, Jan. 26, 1997 (TD)
- Brett Favre to Robert Brooks, at DalC, Jan. 14, 1996 (TD)
- Cecil Isbell to Wayland Becker,
- at NYG, Dec. 11, 1938
- Brett Favre to Dorsey Levens,
- vs. Car., Jan. 12, 1997 Bart Starr to Boyd Dowler, 62
 - vs. Oak., Jan. 14, 1968 (TD)
 - Lynn Dickey to John Jefferson, vs. StLC, Jan. 8, 1983 (TD)

Highest Completion Percentage, Career (Min. 50 att.)

- 63.53% Aaron Rodgers (378-595)
- 61.03% Bart Starr (130-213)
- Lynn Dickey (36-59) 61.02%

60

73.91%

Highest Completion Percentage, Game (Min. 20 att.)

- 86.11% Aaron Rodgers, at Atl, Jan. 15, 2011 (31-36)
- Brett Favre, vs. Sea., Jan. 12, 2008 (18-23) 78.26%
- Brett Favre, vs. SF, Jan. 13, 2002 (22-29) 75.86%
- 75.00% Brett Favre, at SF, Jan. 6, 1996 (21-28)
 - Bart Starr, vs. LARm, Dec. 23, 1967 (17-23) Lynn Dickey, vs. StLC, Jan. 8, 1983 (17-23)

RECEIVING

Most Receptions, Career

- Jordy Nelson (13 games)
- 50 Greg Jennings (10 games)
- Donald Driver (15 games) 49
- Randall Cobb (11 games) 47 Antonio Freeman (14 games)

Most Receptions, Game

- Edgar Bennett, at DalC, Jan. 16, 1994 (53 yds.) Antonio Freeman, vs. Den., Jan. 25, 1998 (126 yds.) Jordy Nelson, vs. Pit., Feb. 6, 2011 (140 yds.)
- (Nine times, last: Davante Adams vs. NYG, Jan. 8, 2017, 125 yds.)
- (12 times, last: Jared Cook, at Atl., Jan. 22, 2017, 78 yds.)

Most Consecutive Games, Reception

- Dorsey Levens (1994-98, 2001)
- Antonio Freeman (1995-98, 2001) Donald Driver (2002-04, 2007, 2009-11)
- Robert Brooks (1993-95, 1997-98) 11
- Jordy Nelson (2010-14, 2016) Greg Jennings (2007, 2009-12) 10 James Jones (2009-13, 2015)
- Carroll Dale (1965-67, 1972) Bubba Franks (2001-04, 2007)

Most Yards Receiving, Career

- Antonio Freeman (14 games)
- 675 Donald Driver (15 games)
- Greg Jennings (10 games)

Most Yards Receiving, Game

- Jermichael Finley, at Ari., Jan. 10, 2010 (6 rec.)
- John Jefferson, vs. StLC, Jan. 8, 1983 (6 rec.)
- Jeff Janis, at Ari., Jan. 16, 2016 (7 rec.) 145
- Donald Driver, vs. NYG, Jan. 20, 2008 (5 rec.)
- Jordy Nelson, vs. Pit., Feb. 6, 2011 (9 rec.)

Most Games, 100 or More Yards Receiving, Career

- Greg Jennings (10 games) Robert Brooks (11 games)
 - Antonio Freeman (14 games)
- Sterling Sharpe (2 games)
- Davante Adams (6 games) Javon Walker (4 games)
 - Carroll Dale (8 games) Randall Cobb (11 games)

Most Consecutive Games, 100 or More Yards Receiving

Sterling Sharpe (1993) Robert Brooks (1995) Antonio Freeman (1997) Javon Walker (2002-03) Greg Jennings (2010)

Most Touchdown Receptions, Career

- Antonio Freeman (14 games)
- Greg Jennings (10 games)
- Boyd Dowler (10 games) Randall Cobb (11 games) Jordy Nelson (13 games)
- Sterling Sharpe (2 games) Davante Adams (6 games) Max McGee (7 games) Robert Brooks (11 games) James Jones (13 games) Mark Chmura (14 games)



Most Touchdown Receptions, Game

- Sterling Sharpe, at Det., Jan. 8, 1994 Randall Cobb, vs. NYG, Jan. 8, 2017
- Ron Kramer, at Phi., Dec. 26, 1960 Max McGee, vs. KC, Jan. 15, 1967 Boyd Dowler, vs. DalC, Dec. 31, 1967 John Jefferson, vs. StLC, Jan. 8, 1983 Robert Brooks, at DalC, Jan. 14, 1996 Antonio Freeman, vs. Den., Jan. 25, 1998 Antonio Freeman, at SF, Jan. 3, 1999 Antonio Freeman, at StLR, Jan. 20, 2002 Robert Ferguson, at Phi., Jan. 11, 2004 Greg Jennings, vs. Sea., Jan. 12, 2008 Greg Jennings, vs. Pit., Feb. 6, 2011 Jeff Janis, at Ari., Jan. 16, 2016

Most Consecutive Games, Touchdown Reception

- Antonio Freeman (1997-98, 2001)
- James Jones (2009-10)
- Carroll Dale (1965-66) Max McGee (1966) Boyd Dowler (1967) James Lofton (1982) Sterling Sharpe (1993) Mark Chmura (1995) Keith Jackson (1995)

Antonio Freeman (1996) John Kuhn (2011-12)

Randall Cobb (2014-15) Jared Cook (2016)

INTERCEPTIONS BY

Most Interceptions By, Career

- Sam Shields (10 games)
- Joe Laws (4 games) Eugene Robinson (6 games) Craig Newsome (7 games) Herb Adderley (9 games) Tramon Williams (13 games)
- Ha Ha Clinton-Dix (7 games) Tyrone Williams (10 games) Mike Prior (14 games)

Most Interceptions By, Game

- Joe Laws, at NYG, Dec. 17, 1944
- Charley Brock, vs. NYG, Dec. 10, 1939 Eugene Robinson, vs. SF, Jan. 4, 1997 Tramon Williams, at Atl., Jan. 15, 2011 Sam Shields, at ChiB, Jan. 23, 2011 Ha Ha Clinton-Dix, at Sea., Jan. 18, 2015

Most Consecutive Games, Interception

- Craig Newsome (1996)
- Herb Adderley (1967) Terrell Buckley (1993) Eugene Robinson (1997) Tramon Williams (2010) Sam Shields (2012)

Longest Interception Return

George Teague, at Det., Jan. 8, 1994 (TD)

Damarious Randall (2015-16)

- Damarious Randall, vs. NYG, Jan. 8, 2017 78
- Tramon Williams, at Atl, Jan. 15, 2011 (TD)
- Herb Adderley, vs. Oak., Jan. 14, 1968 (TD) Eugene Robinson, at SF, Jan. 11, 1998

SCORING

Most Points, Career

- Mason Crosby (26 FG, 59 PAT) (18 games) 137
- Chris Jacke (15 FG, 28 PAT) (10 games)
- Antonio Freeman (12 TD) (14 games)

Most Points, Game

- Paul Hornung, vs. NYG, Dec. 31, 1961 (1 TD, 3 FG, 4 PAT)
- Sterling Sharpe, at Det., Jan. 8, 1994 (3 TD) Ryan Grant, vs. Sea., Jan. 12, 2008 (3 TD)
- Mason Crosby, vs. Sea., Jan. 18, 2015 (5 FG, 1 PAT)

ADMIN. & COACHES

Most Consecutive Games Scoring

- Mason Crosby (2007, 2009-16)
- Chris Jacke (1993-96)
- Ryan Longwell (1997-98, 2001-04)
- Don Chandler (1965-67)

Most Touchdowns, Career

- Antonio Freeman (14 games)
- John Kuhn (15 games)
- Greg Jennings (10 games) Dorsey Levens (14 games)

Most Touchdowns, Game

Sterling Sharpe, at Det., Jan. 8, 1994 Ryan Grant, vs. Sea., Jan. 12, 2008 Randall Cobb, vs. NYG, Jan. 8, 2017

Most Consecutive Games Scoring Touchdown 5 Antonio Freeman (1997-98, 2001)

- Antonio Freeman (1996)
- 17 times (last: Jared Cook, 2016)

Most Field Goals Attempted, Career

- Mason Crosby (18 games)
- Chris Jacke (10 games)
- Ryan Longwell (10 games)

Most Field Goals Attempted, Game

- Jerry Kramer, at NYG, Dec. 30, 1962 Mason Crosby, at Sea., Jan. 18, 2015
- Don Chandler, vs. Oak., Jan. 14, 1968 Chris Jacke, vs. Det., Dec. 31, 1994 Chris Jacke, vs. Car., Jan. 12, 1997 Rvan Longwell, at SF, Jan. 11, 1998
- Nine times (last: Ryan Longwell, vs. Sea, Jan. 4, 2004)

Most Field Goals, Career

- Mason Crosby (18 games) Chris Jacke (10 games)
- Ryan Longwell (10 games)
 - Don Chandler (7 games)

Most Field Goals, Game

- Mason Crosby, at Sea., Jan. 18, 2015
- Don Chandler, vs. Oak., Jan. 14, 1968
- Paul Hornung, vs. NYG, Dec. 31, 1961 Jerry Kramer, at NYG, Dec. 30, 1962 Don Chandler, vs. CleB, Jan. 2, 1966 Chris Jacke, vs. Det., Dec. 31, 1994 Chris Jacke, vs. Car., Jan. 12, 1997 Ryan Longwell, at SF, Jan. 11, 1998

Most Consecutive Field Goals

- Mason Crosby (2010-16) Don Chandler (1965)
- 5
- Chris Jacke (1996) Don Chandler (1967) Jan Stenerud (1982) Chris Jacke (1994)
 - Chris Jacke (1995)
 - Ryan Longwell (1997-98) Ryan Longwell (1998-2001)

Longest Field Goal

- Mason Crosby, at DalC, Jan. 15, 2017
- Chris Jacke, vs. Det., Dec. 31, 1994 Mason Crosby, at DalC, Jan. 15, 2017
- 50 Chris Jacke, at DalC, Jan. 8, 1995
- Mason Crosby, at Sea., Jan. 18, 2015 Mason Crosby, at Sea., Jan. 18, 2015

Most (One-Point) Points After Touchdown, Career

- Mason Crosby (18 games)
- Chris Jacke (10 games)
- Don Chandler (7 games)

Most (One-Point) Points After Touchdown, Game

- Mason Crosby, vs. Sea., Jan. 12, 2008 Mason Crosby, at Ari., Jan. 10, 2010 Mason Crosby, at Atl., Jan. 15, 2011
- Don Chandler, vs. KC, Jan. 15, 1967 Jan Stenerud, vs. StLC, Jan. 8, 1983 Chris Jacke, vs. SF, Jan. 4, 1997 Mason Crosby, vs. NYG, Jan. 8, 2017
- Paul Hornung, vs. NYG, Dec. 31, 1961 Don Chandler, at DalC, Jan. 1, 1967 Don Chandler, vs. LARm, Dec. 23, 1967 Chris Jacke, at Det., Jan. 8, 1994 Chris Jacke, vs. Atl., Dec. 31, 1995 Mason Crosby, vs. Pit., Feb. 6, 2011 Mason Crosby, at SF, Jan. 12, 2013 Mason Crosby, at DalC, Jan. 15, 2017

Safeties

None

KICKOFF RETURNS

Most Kickoff Returns, Career

- Antonio Freeman (14 games)
- Randall Cobb (11 games)
- Corey Harris (4 games)

Most Kickoff Returns, Game

- Del Rodgers, at DalC, Jan. 16, 1983 (148 yds.) Antonio Freeman, at DalC, Jan. 14, 1996 (148 yds.) Roell Preston, at SF, Jan. 3, 1999 (194 yds.)
- Antonio Freeman, vs. Den., Jan. 25, 1998 (104 yds.)
- Corey Harris, at DalC, Jan. 8, 1995 (132 yds.)
 - Tramon Williams, vs. Sea., Jan. 12, 2008 (111 yds.)

Most Kickoff Return Yards, Career

- Antonio Freeman (14 games)
- Desmond Howard (3 games)
- Corey Harris (4 games)

Most Kickoff Return Yards, Game

- Roell Preston, at SF, Jan. 3, 1999 (7 ret.)
- Desmond Howard, vs. NE, Jan. 26, 1997 (4 ret.)
- 148 Antonio Freeman, at DalC, Jan. 14, 1996 (7 ret.)

 Highest Average, Career (Min. 10 returns)

- Corey Harris (11-253) (4 games)
- Najeh Davenport (10-208) (3 games)
- Antonio Freeman (20-413) (14 games) 20.7

Highest Average, Game (Min. 3 returns)

- Desmond Howard, vs. NE, Jan. 26, 1997 (4-154)
- Corey Harris, at Det., Jan. 8, 1994 (3-89)
- Roell Preston, at SF, Jan. 3, 1999 (7-194) 27.7

Longest Kickoff Return

- Desmond Howard, vs. NE, Jan. 26, 1997 (TD)
- Corey Harris, at DalC, Jan. 8, 1995
- Desmond Howard, vs. Car., Jan. 12, 1997 Tramon Williams, vs. NYG, Jan. 20, 2008

PUNTING

Most Punts, Game

- Donny Anderson, at DalC, Dec. 31, 1967 Ron Widby, at Was., Dec. 24, 1972 Tim Masthay, at ChiB, Jan. 23, 2011 Tim Masthay, vs. Min., Jan. 5, 2013
- Clarke Hinkle, vs. BosR, Dec. 13, 1936 Craig Hentrich, vs. NE, Jan. 26, 1997 Josh Bidwell, at Phi., Jan. 11, 2004
- Six times (last: Jacob Schum, vs. NYG, Jan. 8, 2017)

Highest Gross Punting Average, Game (Min. 4 punts)

- Tim Masthay, at SF, Jan. 12, 2013 (4-188)
- Tim Masthay, at Was., Jan. 10, 2016 (4-181)
- Max McGee, at Phi., Dec. 26, 1960 (5-226)

Longest Punt

- Jacob Schum, at DalC, Jan. 15, 2017 66
- Tim Masthay, at ChiB, Jan. 23, 2011
- Boyd Dowler, vs. NYG, Dec. 31, 1961

PUNT RETURNS

Most Punt Returns, Career

- Willie Wood (10 games)
- 14 Robert Brooks (11 games)
- Micah Hyde (8 games) 11
- Antonio Chatman (3 games) Antonio Freeman (14 games)

Most Punt Returns, Game

- Desmond Howard, vs. NE, Jan. 26, 1997 (90 yds.) Antonio Chatman, at Phi., Jan. 11, 2004 (27 yds.)
- Willie Wood, vs. Oak., Jan. 14, 1968 (35 yds.) Micah Hyde, vs. NYG, Jan. 8, 2017 (50 yds.)
- Irv Comp, at NYG, Dec. 17, 1944 (55 yds.) Willie Wood, vs. DalC, Dec. 31, 1967 (21 yds.) Antonio Freeman, at DalC, Jan. 14, 1996 (54 yds.) Randall Cobb, vs. Min., Jan. 5, 2013 (17 yds.)

* NFL record ** Shares NFL record ## Shares Super Bowl record

Most Punt Return Yards, Career

- Robert Brooks (11 games)
- Desmond Howard (3 games)
- Antonio Freeman (14 games)

Most Punt Return Yards, Game

- Desmond Howard, vs. SF, Jan. 4, 1997 (2 ret.)
- Desmond Howard, vs. NE, Jan. 26, 1997 (6 ret.)
- Antonio Freeman, vs. Atl., Dec. 31, 1995 (3 ret.)

Highest Punt Return Average, Career (Min. 9 returns)

- Desmond Howard (9-210) (3 games)
- Robert Brooks (14-214) (11 games)
- Antonio Freeman (10-143) (14 games)

Highest Punt Return Average, Game (Min. 3 returns) 24.0 Antonio Freeman, vs. Atl., Dec. 31, 1995 (3-72)

- Robert Brooks, vs. TB, Jan. 4, 1998 (3-47) Desmond Howard, vs. NE, Jan. 26, 1997 (6-90)

Longest Punt Return

- Antonio Freeman, vs. Atl., Dec. 31, 1995 (TD) Desmond Howard, vs. SF, Jan. 4, 1997 (TD)
- Desmond Howard, vs. SF, Jan. 4, 1997

MISCELLANEOUS

Most Sacks, Career (Since 1982)

- Clay Matthews (15 games)
- Reggie White (14 games)
- Nick Perry (8 games)
- Julius Peppers (7 games) 4.5
 - Keith McKenzie (7 games) Sean Jones (8 games)

Most Sacks, Game (Since 1982)

- Reggie White, vs. NE, Jan. 26, 1997
 - Reggie White, at Det., Jan. 8, 1994 Bryce Paup, vs. Det., Dec. 31, 1994 Sean Jones, vs. Atl., Dec. 31, 1995 Keith McKenzie, at SF, Jan. 11, 1998 Aaron Kampman, at Phi., Jan. 11, 2004 Clay Matthews, at Atl., Jan. 15, 2011 Clay Matthews, vs. Min., Jan. 5, 2013 Mike Neal, at Was., Jan. 10, 2016

Nick Perry, at Was., Jan. 10, 2016 **Blocked Kicks, Game**

- Lon Evans, vs. BosR, Dec. 13, 1936 (FG, punt) Gary Lewis, vs. StLC, Jan. 8, 1983 (PAT, FG) Ernie Smith, vs. BosR, Dec. 13, 1936 (punt)
- Lee McLaughlin, at ChiB, Dec. 14, 1941 (PAT) Henry Jordan, vs. CleB, Jan. 2, 1966 (FG) Dave Robinson, vs. LARm, Dec. 23, 1967 (FG) Bernardo Harris, at DalC, Jan. 14, 1996 (punt) Bob Kuberski, vs. TB, Jan. 4, 1998 (FG) Cletidus Hunt, vs. SF, Jan. 13, 2002 (FG) Brad Jones, vs. NYG, Jan. 15, 2012 (FG) Datone Jones, vs. DalC, Jan. 11, 2015 (FG)

GAMES

- Brett Favre (1993-98, 2001-04, 2007)
- Mason Crosby (2007, 2009-16) 18
- Aaron Rodgers (2007, 2009-16) 17
- 16 William Henderson (1995-98, 2001-04) T.J. Lang (2009-16)
- Gilbert Brown (1993, 1995-98, 2001-03) Earl Dotson (1993, 1995-98, 2001-02) Donald Driver (2001-04, 2007, 2009-12) John Kuhn (2007, 2009-15) Clay Matthews (2009-16)

TEAM RECORDS

all single-game records

NET YARDS GAINED

Most Yards Gained, Game

- at Arizona, Jan. 10, 2010 (89 ru., 404 pa.)
- vs. Carolina, Jan. 12, 1997 (201 ru., 278 pa.) 479
- 466 at Dallas Cowboys, Jan. 16, 1983 (158 ru., 308 pa.)
- at Atlanta, Jan. 15, 2011 (96 ru., 346 pa.)
- vs. Dallas Cowboys, Jan. 11, 2015 (119 ru., 297 pa.) 416

Fewest Yards Gained, Game

- vs. Dallas Cowboys, Dec. 31, 1967 (80 ru., 115 pa.) 195
- vs. San Francisco, Jan. 4, 1997 (139 ru., 71 pa.)
- at Washington, Dec. 24, 1972 (78 ru., 133 pa.)



Butler

FIRST DOWNS

Most First Downs, Game

- at Arizona, Jan. 10, 2010
- at Atlanta, Jan. 15, 2011
- 27 at Dallas Cowboys, Jan. 15, 2017
- vs. Seattle, Jan. 12, 2008
- vs. New York Giants, Jan. 15, 2012

Fewest First Downs, Game

- vs. Boston Redskins at New York, Dec. 13, 1936
- vs. New York Giants, Dec. 10, 1939
 - at Washington, Dec. 24, 1972
- at New York Giants, Dec. 17, 1944

RUSHING

Most Yards Gained Rushing, Game

- vs. Seattle, Jan. 12, 2008 (35 att.)
- at Philadelphia, Dec. 26, 1960 (42 att.)
- at Philadelphia, Jan. 11, 2004 (37 att.) 210
- vs. Cleveland Browns, Jan. 2, 1966 (47 att.)
- vs. Carolina, Jan. 12, 1997 (45 att.)

Fewest Yards Gained Rushing, Game

- 28 vs. New York Giants, Jan. 20, 2008 (14 att.)
- at Dallas Cowboys, Jan. 16, 1994 (13 att.)
- at Chicago Bears, Dec. 14, 1941 (33 att.)
 - # Super Bowl record ## Shares Super Bowl record

ADMIN. & COACHES

Most Rushing Attempts, Game

- 51 vs. New York Giants, Dec. 10, 1939 (131 yds.)
- at New York Giants, Dec. 17, 1944 (162 yds.) vs. Cleveland Browns, Jan. 2, 1966 (204 yds.)

Fewest Rushing Attempts, Game

- at Dallas Cowboys, Jan. 14, 1996 (48 yds.)
- at Dallas Cowboys, Jan. 16, 1994 (31 vds.) vs. Pittsburgh, Feb. 6, 2011 (50 yds.)

PASSING

Most Passes Attempted, Game

- at Dallas Cowboys, Jan. 8, 1995 (21 comp.) vs. New York Giants, Jan. 15, 2012 (26 comp.)
- at Dallas Cowboys, Jan. 16, 1994 (28 comp.) at Atlanta, Jan. 22, 2017 (27 comp.)

Fewest Passes Attempted, Game

- 10 vs. New York Giants, Dec. 10, 1939
- 11 at New York Giants, Dec. 17, 1944
- 15 vs. San Francisco, Jan. 4, 1997

Most Passes Completed, Game

- 31 at Atlanta, Jan. 15, 2011 (36 att.)
- at Dallas Cowboys, Jan. 16, 1994 (45 att.) at Arizona, Jan. 10, 2010 (42 att.)
- at Dallas Cowboys, Jan. 15, 2017 (43 att.) at Atlanta, Jan. 22, 2017 (45 att.)

Fewest Passes Completed, Game

- at New York Giants, Dec. 17, 1944
- vs. New York Giants, Dec. 10, 1939
- at New York Giants, Dec. 11, 1938

Most Net Yards Gained, Passing, Game

- 404 at Arizona, Jan. 10, 2010 (42-28-1, 4 TD)
- 346 at Atlanta, Jan. 15, 2011 (36-31-0, 3 TD)
- vs. New York Giants, Jan. 8, 2017 (40-25-0, 4 TD)

Fewest Net Yards Gained, Passing, Game

- 71 vs. San Francisco, Jan. 4, 1997
- at New York Giants, Dec. 17, 1944
- 96 at New York Giants, Dec. 30, 1962

Most Touchdowns, Passing, Game

- 4 at Dallas Cowboys, Jan. 1, 1967 vs. St. Louis Cardinals, Jan. 8, 1983 at Arizona, Jan. 10, 2010
 - vs. New York Giants, Jan. 8, 2017
- 11 times (last: at Atlanta, Jan. 22, 2017)

Most Passes Had Intercepted, Game

- at St. Louis Rams, Jan. 20, 2002
- vs. Minnesota, Jan. 9, 2005
- vs. New York Giants, Dec. 10, 1939 at New York Giants, Dec. 17, 1944 at Dallas Cowboys, Jan. 8, 1983

SCORING

Most Points. Game

- at Atlanta, Jan. 15, 2011 (48-21) 48
- at Arizona, Jan. 10, 2010 (45-51)
- vs. Seattle, Jan. 12, 2008 (42-20) 42
- vs. St. Louis Cardinals, Jan. 8, 1983 (41-16)
- vs. New York Giants, Jan. 8, 2017 (38-13) 38

Fewest Points, Game

- at Washington, Dec. 24, 1972 (16-3)
- vs. Atlanta, Jan. 4, 2003 (27-7)
- at Dallas Cowboys, Jan. 8, 1995 (35-9)

Largest Margin of Victory

- vs. New York Giants, Dec. 31, 1961 (37-0)
- vs. New York Giants, Dec. 10, 1939 (27-0)
- at Atlanta, Jan. 15, 2011 (48-21)
- vs. Kansas City, Jan. 15, 1967 (35-10) vs. St. Louis Cardinals, Jan. 8, 1983 (41-16) vs. New York Giants, Jan. 8, 2017 (38-13)

Most Overall Touchdowns, Game

- 6 vs. Seattle, Jan. 12, 2008
 - at Arizona, Jan. 10, 2010
 - at Atlanta, Jan. 15, 2011 at Dallas Cowboys, Jan. 1, 1967
- - vs. Kansas City, Jan. 15, 1967
 - vs. St. Louis Cardinals, Jan. 8, 1983
 - vs. Atlanta, Dec. 31, 1995
 - vs. San Francisco, Jan. 4, 1997
 - vs. New York Giants, Jan. 8, 2017
- Nine times (last: at Dallas Cowboys, Jan. 15, 2017)

Most Field Goals, Game

- at Seattle, Jan. 18, 2015
- ##4 vs. Oakland. Jan. 14, 1968
- vs. New York Giants, Dec. 31, 1961
 - at New York Giants, Dec. 30, 1962
 - vs. Detroit, Dec. 31, 1994
 - vs. Carolina, Jan. 12, 1997
 - at San Francisco, Jan. 11, 1998

Most (One-Point) Points After Touchdown, Game

- vs. Seattle, Jan. 12, 2008 at Arizona, Jan. 10, 2010
- at Atlanta, Jan. 15, 2011 vs. Kansas City, Jan. 15, 1967 vs. St. Louis Cardinals, Jan. 8, 1983
 - vs. San Francisco, Jan. 4, 1997
 - vs. New York Giants, Jan. 8, 2017
- Eight times (last: at Dallas Cowboys, Jan. 15, 2017)

Most Safeties

No individual safeties (one team safety, 1994)

PUNTING

Most Punts, Game

- at New York Giants, Dec. 17, 1944
- vs. Boston Redskins at New York, Dec. 13, 1936
 - vs. Dallas Cowboys, Dec. 31, 1967
 - at Washington, Dec. 24, 1972
 - at Chicago Bears, Jan. 23, 2011 vs. Minnesota, Jan. 5, 2013
- Fewest Punts, Game
 - at Atlanta, Jan. 15, 2011
 - vs. St. Louis Cardinals, Jan. 8, 1983
 - vs. Atlanta, Jan. 4, 2003
 - at Arizona, Jan. 10, 2010 vs. Carolina, Jan. 12, 1997
 - at San Francisco, Jan. 3, 1999
 - vs. New York Giants, Jan. 15, 2012

 - vs. Dallas Cowboys, Jan. 11, 2015
 - at Atlanta, Jan. 22, 2017

Highest Gross Average, Game (Min. 4 punts)

- at San Francisco, Jan. 12, 2013 (4-188)
- 45.3 at Washington, Jan. 10, 2016 (4-181)
- at Philadelphia, Dec. 26, 1960 (5-226) 45.2
 - ** Shares NFL record ## Shares Super Bowl record

PUNT RETURNS

Most Punt Returns, Game

- at New York Giants. Dec. 17, 1944
- vs. Baltimore Colts, Dec. 26, 1965
- vs. New England, Jan. 26, 1997
 - at Philadelphia, Jan. 11, 2004
 - vs. Boston Redskins at New York, Dec. 13, 1936 at Chicago Bears, Dec. 14, 1941
 - at Philadelphia, Dec. 26, 1960
 - vs. Dallas Cowboys, Dec. 31, 1967
 - vs. Oakland, Jan. 14, 1968
 - vs. New York Giants, Jan. 8, 2017

Most Yards, Punt Returns, Game

- vs. San Francisco, Jan. 4, 1997 (3 returns)
- at New York Giants, Dec. 17, 1944 (8 returns)
- vs. New England, Jan. 26, 1997 (6 returns)

KICKOFF RETURNS

Most Kickoff Returns, Game

- at Dallas Cowboys, Jan. 16, 1983
 - at Dallas Cowboys, Jan. 14, 1996
 - at San Francisco, Jan. 3, 1999
 - at St. Louis Rams, Jan. 20, 2002
- at Dallas Cowboys, Jan. 1, 1967
- at Dallas Cowboys, Jan. 16, 1994
 - at Dallas Cowboys, Jan. 8, 1995
 - vs. Denver, Jan. 25, 1998
 - vs. Seattle, Jan. 4, 2004
 - at Arizona, Jan. 10, 2010

Most Yards, Kickoff Returns, Game

- at San Francisco, Jan. 3, 1999 (7 returns)
- 154 vs. New England, Jan. 26, 1997 (4 returns)
- at Dallas Cowboys, Jan. 16, 1983 (7 returns) at Dallas Cowboys, Jan. 14, 1996 (7 returns)

PENALTIES

Most Penalties, Game

- at Dallas Cowboys, Jan. 14, 1996
- vs. Dallas Cowboys, Jan. 11, 2015
- at San Francisco, Jan. 11, 1998 vs. Denver, Jan. 25, 1998

Fewest Penalties, Game

- vs. Oakland, Jan. 14, 1968
 - vs. San Francisco, Jan. 4, 1997
- at New York Giants, Dec. 11, 1938 vs. Cleveland Browns, Jan. 2, 1966 at Dallas Cowboys, Jan. 1, 1967 vs. Dallas Cowboys, Dec. 31, 1967 at Philadelphia, Jan. 9, 2011
 - vs. Minnesota, Jan. 5, 2013
 - vs. New York Giants, Jan. 8, 2017

DEFENSIVE RECORDS

TOTAL YARDS ALLOWED

Fewest Net Yards Allowed, Game

- vs. Boston Redskins at New York, Dec. 13, 1936
- vs. New York Giants, Dec. 31, 1961
- vs. Cleveland Browns, Jan. 2, 1966

Most Net Yards Allowed, Game

- 579 at San Francisco, Jan. 12, 2013
- at Arizona, Jan. 10, 2010
- 493 at Atlanta, Jan. 22, 2017

FIRST DOWNS

Fewest First Downs Allowed, Game

- *6 vs. New York Giants, Dec. 31, 1961
- vs. Bos. Redskins at New York, Dec. 13, 1936
- vs. Cleveland Browns, Jan. 2, 1966
- vs. New York Giants, Dec. 10, 1939
 - vs. Baltimore Colts, Dec. 26, 1965
 - vs. Detroit, Dec. 31, 1994

Most First Downs Allowed, Game

- at Arizona, Jan. 10, 2010
- at Atlanta, Jan. 22, 2017 at San Francisco, Jan. 12, 2013
- vs. St. Louis Cardinals, Jan. 8, 1983

RUSHING

Fewest Yards Allowed, Rushing, Game

- -4 vs. Detroit, Dec. 31, 1994 (15 att.)
- vs. Atlanta, Dec. 31, 1995 (10 att.)
- vs. Seattle, Jan. 12, 2008 (18 att.)
- vs. New York Giants, Dec. 31, 1961 (14 att.)

Most Yards Allowed, Rushing, Game

- 323 at San Francisco, Jan. 12, 2013 (43 att.)
- at Chicago Bears, Dec. 14, 1941 (48 att.)
- at Seattle, Jan. 18, 2015 (35 att.)

PASSING

Fewest Opponent Passes Attempted, Game

- at Chicago Bears, Dec. 14, 1941
 - vs. Baltimore Colts, Dec. 26, 1965
- at Washington, Dec. 24, 1972
- 15 at New York Giants, Dec. 11, 1938

Most Opponent Passes Attempted, Game

- at San Francisco, Jan. 6, 1996 (32 comp.)
 - vs. Atlanta, Dec. 31, 1995 (30 comp.)
- vs. St. Louis Cardinals, Jan. 8, 1983 (32 comp.)

Fewest Opponent Passes Completed, Game

- at Chicago Bears, Dec. 14, 1941
- vs. Baltimore Colts, Dec. 26, 1965 vs. Boston Redskins at New York, Dec. 13, 1936
- at Washington, Dec. 24, 1972
- at New York Giants, Dec. 11, 1938
- at New York Giants, Dec. 17, 1944 vs. Cleveland Browns, Jan. 2, 1966

Most Opponent Passes Completed, Game

- vs. St. Louis Cardinals, Jan. 8, 1983 (51 att.) at San Francisco, Jan. 6, 1996 (65 att.)
- vs. Atlanta, Dec. 31, 1995 (54 att.)
- at Arizona, Jan. 10, 2010 (33 att.)
 - at Washington, Jan. 10, 2016 (46 att.)

Fewest Opponent Net Yards, Passing, Game

- vs. Baltimore Colts, Dec, 26, 1965
- at Chicago Bears, Dec. 14, 1941
- vs. Boston Redskins at New York, Dec. 13, 1936

Most Opponent Net Yards, Passing, Game

- at Atlanta, Jan. 22, 2017
- at Arizona, Jan. 10, 2010
- vs. St. Louis Cardinals, Jan. 8, 1983

Most Opponent Touchdown Passes, Game

- 5 at Arizona, Jan. 10, 2010
- vs. Minnesota, Jan. 9, 2005
 - at Atlanta, Jan. 22, 2017
- at Dallas Cowboys, Jan. 16, 1994 at San Francisco, Jan. 3, 1999
 - vs. New York Giants, Jan. 15, 2012
 - at Arizona, Jan. 16, 2016
 - at Dallas Cowboys, Jan. 15, 2017

* NFL record

Super Bowl record ## Shares Super Bowl record

Most Opponent Passes Intercepted

- 6 vs. New York Giants, Dec. 10, 1939
- at New York Giants, Dec. 17, 1944
- vs. New York Giants, Dec. 31, 1961
- vs. New England, Jan. 26, 1997
- at Seattle, Jan. 18, 2015
- vs. San Francisco, Jan. 4, 1997 at Chicago Bears, Jan. 23, 2011

SCORING

Most Points Allowed, Game

- 51 at Arizona, Jan. 10, 2010 (51-45)
- at St. Louis Rams, Jan. 20, 2002 (45-17) at San Francisco, Jan. 12, 2013 (45-31)
- at Atlanta, Jan. 22, 2017 (44-21)

Fewest Points Allowed, Game

- **0 vs. New York Giants, Dec. 10, 1939
 - vs. New York Giants, Dec. 31, 1961
 - vs. Boston Redskins at New York, Dec. 13, 1936
 - at New York Giants. Dec. 17, 1944
 - at New York Giants, Dec. 30, 1962
 - vs. Los Angeles Rams, Dec. 23, 1967 vs. Tampa Bay, Jan. 4, 1998

Opponent Largest Margin of Victory

- at St. Louis Rams, Jan. 20, 2002 (45-17)
- 26 at Dallas Cowbovs, Jan. 8, 1995 (35-9)
- 23 at Atlanta, Jan. 22, 2017 (44-21)

Most Opponent Touchdowns Scored, Game

- at Arizona, Jan. 10, 2010
- at St. Louis Rams, Jan. 20, 2002
 - at San Francisco, Jan. 12, 2013
 - at Atlanta, Jan. 22, 2017
- at Dallas Cowboys, Jan. 8, 1995
- at Dallas Cowboys, Jan. 14, 1996
- at Chicago Bears, Dec. 14, 1941
 - at Dallas Cowboys, Jan. 16, 1983
 - vs. Denver, Jan. 25, 1998
 - vs. Minnesota, Jan. 9, 2005
 - vs. New York Giants, Jan. 15, 2012
- at Seattle, Jan. 18, 2015

Most Opponent Field Goals Scored, Game

- at Washington, Dec. 24, 1972
 - at Dallas Cowboys, Jan. 16, 1983
 - at San Francisco, Jan. 3, 1999
 - vs. New York Giants, Jan. 20, 2008
 - vs. New York Giants, Jan. 15, 2012
 - vs. San Francisco, Jan. 5, 2014
 - at Dallas Cowbovs, Jan. 15, 2017
- 12 times (last: vs. New York Giants, Jan. 8, 2017)

Most Opponent (One-Point) Points After TD, Game

- at St. Louis Rams, Jan. 20, 2002
 - at Arizona, Jan. 10, 2010
 - at San Francisco, Jan. 12, 2013
- at Dallas Cowboys, Jan. 8, 1995
 - at Dallas Cowboys, Jan. 14, 1996
 - at Atlanta, Jan. 22, 2017
- at Dallas Cowboys, Jan. 16, 1983
 - vs. Denver, Jan. 25, 1998
 - vs. Minnesota, Jan. 9, 2005
- vs. New York Giants, Jan. 15, 2012

Most Safeties, Game

1 vs. Detroit, Dec. 31, 1994

PUNTING

Most Opponent Punts, Game

- vs. Boston Redskins at New York, Dec. 13, 1936 at New York Giants, Dec. 17, 1944
- at Chicago Bears, Jan. 23, 2011
- at New York Giants, Dec. 11, 1938
 - vs. Baltimore Colts, Dec. 26, 1965

 - vs. Dallas Cowboys, Dec. 31, 1967
 - vs. Detroit, Dec. 31, 1994
 - vs. New England, Jan. 26, 1997
 - vs. New York Giants, Jan. 8, 2017
- at New York Giants, Dec. 30, 1962
 - vs. Kansas City, Jan. 15, 1967 at Philadelphia, Jan. 11, 2004

Fewest Opponent Punts, Game

- vs. St. Louis Cardinals, Jan. 8, 1983
- at Arizona, Jan. 10, 2010
- vs. New York Giants, Jan. 15, 2012 vs. Dallas Cowboys, Jan. 11, 2015
 - at Dallas Cowboys, Jan. 15, 2017 at Atlanta, Jan. 22, 2017
- at Detroit, Jan. 8, 1994
- at Dallas Cowboys, Jan. 16, 1994
- at San Francisco, Jan. 3, 1999
- vs. Pittsburgh, Feb. 6, 2011
- at San Francisco, Jan. 12, 2013
- vs. San Francisco, Jan. 5, 2014
- at Arizona, Jan. 16, 2016

Opponent Highest Gross Average, Game (Min. 4 Punts)

- at Washington, Jan. 10, 2016
- vs. Minnesota, Jan. 5, 2013
- 46.5 at Washington, Dec. 24, 1972

PUNT RETURNS

Most Opponent Punt Returns, Game

- vs. Baltimore Colts, Dec. 26, 1965
 - vs. Boston Redskins at New York, Dec. 13, 1936
- vs. New England, Jan. 26, 1997 at Philadelphia, Jan. 11, 2004
- vs. New York Giants, Jan. 20, 2008
- at Chicago Bears, Jan. 23, 2011
- vs. Pittsburgh, Feb. 6, 2011

Most Yards, Opponent Punt Returns, Game

- at Chicago Bears, Dec. 14, 1941 (3 returns)
- vs. Boston Redskins at New York, Dec. 13, 1936 (5 returns)
- at Philadelphia, Jan. 9, 2011 (4 returns)

KICKOFF RETURNS

Most Opponent Kickoff Returns, Game

- at Atlanta, Jan. 15, 2011 (232 vds.)
- vs. Oakland, Jan. 14, 1968 (127 yds.)
 - vs. St. Louis Cardinals, Jan. 8, 1983 (178 vds.)
 - vs. Carolina, Jan. 12, 1997 (86 yds.)
 - vs. Seattle, Jan. 4, 2004 (98 yds.)
 - vs. Seattle, Jan. 12, 2008 (105 yds.)
- Nine times (last: vs. Pittsburgh, Feb. 6, 2011)

Most Yards, Opponent Kickoff Returns, Game

- at Atlanta, Jan. 15, 2011 (8 returns)
- vs. Detroit, Dec. 31, 1994 (5 returns)
- 178 vs. St. Louis Cardinals, Jan. 8, 1983 (7 returns)

SACKS

Most Sacks, Game (Since 1963)

- 8 at Philadelphia, Jan. 11, 2004
- vs. Kansas City, Jan. 15, 1967
- at Washington, Jan. 10, 2016
- vs. Los Angeles Rams, Dec. 23, 1967
 - vs. St. Louis Cardinals, Jan. 8, 1983 vs. New England Patriots, Jan. 26, 1997
 - at Atlanta, Jan. 15, 2011 at Seattle, Jan. 18, 2015

PENALTIES

Most Opponent Penalties, Game

- at Chicago Bears, Dec. 14, 1941
- at New York Giants, Dec. 17, 1944
- at San Francisco, Jan. 6, 1996 at San Francisco, Jan. 12, 2013

at Seattle, Jan. 18, 2015

- **Fewest Opponent Penalties, Game** at Philadelphia, Dec. 26, 1960
 - at New York Giants, Dec. 11, 1938
 - vs. New England, Jan. 26, 1997
 - vs. Seattle, Jan. 4, 2004
 - vs. San Francisco, Jan. 5, 2014 11 times (last: vs. New York Giants, Jan. 8, 2017)

** Shares NFL record

TEAM STATISTICS/STARTERS

OF	FEI	NSE						Fire	st Do	own	s	Third	Fourth	То	tal Off	ense	Net I	Rushi	ng	Net	Pass	ing			QB	Punts	Punts	Pen	Fumbles	2-pt	
Date/	Орр		1	2	3	4 C	T	Tot	Ru	Pa	Pe	Downs	Downs	PI	Yds	Avg	Att	Yds	ΤĎ	Att-0	Com-	Int	Yds	TD S	acked	No/Avg	NetAvg	No/Yds	No/Lost	Conv	Poss
9/5	at	Chi	0	7	0	3	0	13	1	10	2	2-12	0-0	57	213	3.7	22	47	0	30	18	0	166	1	5	9/47.6	43.6	10/71	1/0	0-0	13
9/15		Min	14	7	0	0	0	20	7	12	1	5-15	0-1	69	335	4.9	33	144	1	34	22	0	191	2	2	8/47.6	42.0	6/35	2/2	0-0	14
9/22		Den	7	10	7	3	0	16	7	8	- 1	2-9	0-0	52	312	6.0	23	77	2	29	17	0	235	1	0	4/53.0	47.3	7/53	0/0	0-0	11
9/26		Phi	7	13	7	0	0	31	4	19	8	6-11	0-1	74	491	6.6	20	77	1	53	34	1	414	2	1	2/41.5	41.5	5/50	1/1	0-0	10
10/6	at	Dal	14	3	14	3	0	24	11	9	4	3-12	0-0	65	335	5.2	29	120	4	34	22	0	215	0	2	6/49.5	46.5	9/78	0/0	0-0	13
10/14		Det	0	10	3	10	0	22	4	13	5	4-12	0-0	69	447	6.5	29	170	0	39	24	1	277	2	1	3/51.7	51.7	6/48	2/2	0-0	10
10/20		Oak	7	14	14	7	0	22	5	15	2	6-10	0-0	55	481	8.7	23	60	1	31	25	0	421	5	1	3/55.3	39.7	3/20	0/0	0-0	10
10/27	at	KC	14	0	3	14	0	21	5	15	- 1	8-13	0-0	64	374	5.8	26	118	1	33	23	0	256	3	5	3/35.3	29.3	4/25	0/0	0-0	10
11/3	at	LAC	0	0	3	8	0	13	1	11	1	2-10	0-1	49	184	3.8	11	45	0	35	23	0	139	1	3	5/37.6	37.4	8/45	0/0	1-1	8
11/10		Car	7	7	10	0	0	23	10	9	4	4-9	0-0	58	388	6.7	27	163	3	29	17	0	225	0	2	4/35.3	35.3	10/64	0/0	0-0	9
11/24	at	SF	0	0	8	0	0	19	5	8	6	1-15	1-3	70	198	2.8	28	117	0	37	23	0	81	1	5	6/37.2	34.8	5/50	1/1	1-1	11
12/1	at	NYG	14	3	0	14	0	19	2	13	4	7-13	1-1	59	322	5.5	26	79	0	33	21	0	243	4	0	3/46.7	42.7	7/54	2/0	0-0	9
12/8		Was	14	0	3	3	0	18	9	9	0	5-13	2-2	60	341	5.7	28	174	1	28	18	0	167	1	4	4/40.3	33.8	5/34	1/1	0-0	11
12/15		Chi	7	0	14	0	0	12	5	7	0	5-15	1-3	58	292	5.0	24	100	2	33	16	0	192	1	1	7/35.7	33.0	4/30	0/0	0-0	12
12/23	at	Min	3	6	8	6	0	22	8	14	0	5-14	0-0	75	383	5.1	32	184	2	40	26	1	199	0	3	5/46.8	42.2	2/20	4/2	1-1	14
12/29	at	Det	0	3	7	13	0	25	6	18	- 1	8-20	2-2	86	432	5.0	30	120	0	55	27	1	312	2	1	5/44.2	38.0	9/97	1/0	0-0	12
SEA	SON		108	83	101	84	0	320	90	190	40	73-203	7-14	1020	5528	5.4	4111	795	18	573	356	4	3733	26	36	77/44.0	39.9	100/77	4 15/9	3-3	177
DE	EFI	NSE						Fi	D.		_	Thind	Cath	T-4	-1 044-		No.	Dahi		Net	D				OB	Dunto	Dunto	Dan		0	
		NSE		2	2	4.0	\ T		st Do		-	Third	Fourth		al Offe			Rushi			Pass		Vdo		QB	Punts	Punts		Fumbles	2-pt	Poor
Date/			1 3	2	3	4 C		Tot	Ru	Pa	Pe	Downs	Downs	PI	Yds	Avg	Att	Yds		Att-0	Com-			TD S	acked	No/Avg	NetAvg	No/Yds	No/Lost	Conv	Poss
Date/ 9/5		Chi	1 3	0	3	4 C	0	Tot 16	Ru 3	Pa	Pe	Downs 3-15	Downs 0-2	PI 65	Yds 254	Avg 3.9	Att 15	Yds 46		Att-0	26		208			No/Avg 8/42.6	NetAvg 42.5	No/Yds 10/107	No/Lost 0/0	Conv 0-0	12
9/5 9/15		Chi Min	1 3 0	0 10	_	4 C		Tot 16 15	Ru 3 8	10 6	Pe 3	3-15 4-13	0-2 0-0	PI 65 60	Yds 254 421	3.9 7.0	15 27	Yds 46 198	0 1	45 32	26 14		208 223	TD S 0 1	5 1	No/Avg 8/42.6 6/44.0	42.5 44.0	No/Yds 10/107 8/100	0/0 5/2	0-0 0-0	12 15
9/5 9/15 9/22		Chi Min Den	3 0 0	0	_	4 C 0 0 0 0 7	0 0 0	16 15 20	Ru 3 8 8	10 6 12	3 1 0	3-15 4-13 8-15	0-2 0-0 1-2	65 60 73	254 421 310	3.9 7.0 4.2	15 27 38	46 198 149	0 1 2	45 32 29	26 14 20	1 2 1	208 223 161	0 1 0	5 1 6	8/42.6 6/44.0 3/49.3	42.5 44.0 42.7	No/Yds 10/107 8/100 3/27	0/0 5/2 2/2	0-0 0-0 0-0	12 15 11
9/5 9/15 9/22 9/26	Opp at	Chi Min Den Phi	1 3 0 0 0	0 10	_	4 C 0 0 0 7 14	0	16 15 20 24	3 8 8 10	10 6 12 12	3 1 0 2	3-15 4-13 8-15 5-9	0-2 0-0 1-2 0-0	65 60 73 60	254 421 310 336	3.9 7.0 4.2 5.6	15 27 38 33	46 198 149 176	0 1	45 32 29 27	26 14 20 16		208 223 161 160	0 1 0 3	5 1 6 0	8/42.6 6/44.0 3/49.3 4/41.8	42.5 44.0 42.7 41.8	No/Yds 10/107 8/100 3/27 9/93	0/0 5/2 2/2 0/0	0-0 0-0 0-0 0-0 0-1	12 15 11 11
9/5 9/15 9/22 9/26 10/6		Chi Min Den Phi Dal	3 0 0 0 0	0 10	_	4 0 0 0 0 7 14 3	0 0 0	Tot 16 15 20 24 32	8 8 8 10 9	10 6 12 12 19	3 1 0 2 4	3-15 4-13 8-15 5-9 2-8	0-2 0-0 1-2 0-0 0-0	PI 65 60 73 60 68	254 421 310 336 563	3.9 7.0 4.2 5.6 8.3	Att 15 27 38 33 21	46 198 149 176 122	0 1 2	45 32 29 27 44	26 14 20 16 27	1 2 1	208 223 161 160 441	TD S 0 1 0 3 2	5 1 6 0 3	No/Avg 8/42.6 6/44.0 3/49.3 4/41.8 3/33.3	42.5 44.0 42.7 41.8 33.3	No/Yds 10/107 8/100 3/27 9/93 11/124	0/0 5/2 2/2 0/0 1/0	0-0 0-0 0-0 0-0 0-1 0-0	12 15 11 11 13
9/5 9/15 9/22 9/26 10/6 10/14	Opp at	Chi Min Den Phi Dal Det	3 0 0 0 0 0	0 10	_	4 C 0 0 0 7 14 3	0 0 0	16 15 20 24 32 13	8 8 8 10 9 3	10 6 12 12 19 10	9 Pe 3 1 0 2 4 0	3-15 4-13 8-15 5-9 2-8 3-13	0-2 0-0 1-2 0-0 0-0 1-1	PI 65 60 73 60 68 55	254 421 310 336 563 299	3.9 7.0 4.2 5.6 8.3 5.4	Att 15 27 38 33 21 20	46 198 149 176 122 56	0 1 2 2 1 1	45 32 29 27 44 32	26 14 20 16 27 18	1 2 1	208 223 161 160 441 243	TD S 0 1 0 3 2 0	5 1 6 0 3 3	8/42.6 6/44.0 3/49.3 4/41.8 3/33.3 4/46.5	42.5 44.0 42.7 41.8 33.3 48.8	No/Yds 10/107 8/100 3/27 9/93 11/124 8/50	No/Lost 0/0 5/2 2/2 0/0 1/0 1/0	0-0 0-0 0-0 0-1 0-0 0-0	12 15 11 11 13 11
9/5 9/15 9/22 9/26 10/6 10/14 10/20	at at	Chi Min Den Phi Dal Det Oak	3 0 0 0 0	0 10	_	4 0 0 0 0 7 14 3 7	0 0 0	16 15 20 24 32 13 21	8 8 8 10 9	10 6 12 12 19 10 16	3 1 0 2 4 0	Downs 3-15 4-13 8-15 5-9 2-8 3-13 7-11	0-2 0-0 1-2 0-0 0-0 0-0 1-1 0-1	PI 65 60 73 60 68 55 62	254 421 310 336 563 299 484	3.9 7.0 4.2 5.6 8.3 5.4 7.8	Att 15 27 38 33 21 20 31	46 198 149 176 122 56 155	0 1 2	45 32 29 27 44 32 31	26 14 20 16 27 18 24	1 2 1	208 223 161 160 441 243 329	TD S 0 1 0 3 2	5 1 6 0 3 3	No/Avg 8/42.6 6/44.0 3/49.3 4/41.8 3/33.3 4/46.5 2/53.0	NetAvg 42.5 44.0 42.7 41.8 33.3 48.8 53.0	No/Yds 10/107 8/100 3/27 9/93 11/124 8/50 8/97	No/Lost 0/0 5/2 2/2 0/0 1/0 1/0 1/1	0-0 0-0 0-0 0-1 0-0 0-0 0-0	12 15 11 11 13 11 10
9/5 9/15 9/22 9/26 10/6 10/14 10/20 10/27	at at at	Chi Min Den Phi Dal Det Oak KC	3 0 0 0 0 0	0 10	_	4 0 0 0 0 7 14 3 7 7	0 0 0	16 15 20 24 32 13 21 21	8 8 8 10 9 3	10 6 12 12 19 10 16	9e 3 1 0 2 4 0 0 1	Downs 3-15 4-13 8-15 5-9 2-8 3-13 7-11 6-11	0-2 0-0 1-2 0-0 0-0 0-0 1-1 0-1	PI 65 60 73 60 68 55 62 58	Yds 254 421 310 336 563 299 484 337	3.9 7.0 4.2 5.6 8.3 5.4 7.8 5.8	Att 15 27 38 33 21 20 31 20	46 198 149 176 122 56 155 88	0 1 2 2 1 1	45 32 29 27 44 32 31 36	26 14 20 16 27 18 24 24	1 2 1	208 223 161 160 441 243 329 249	TD S 0 1 0 3 2 0 3 2	5 1 6 0 3 3 0 2	8/42.6 6/44.0 3/49.3 4/41.8 3/33.3 4/46.5 2/53.0 3/51.3	NetAvg 42.5 44.0 42.7 41.8 33.3 48.8 53.0 51.3	No/Yds 10/107 8/100 3/27 9/93 11/124 8/50 8/97 3/30	No/Lost 0/0 5/2 2/2 0/0 1/0 1/0 1/1 1/1	0-0 0-0 0-0 0-1 0-0 0-0 0-0 0-0	12 15 11 11 13 11 10 9
9/5 9/15 9/22 9/26 10/6 10/14 10/20 10/27 11/3	at at	Chi Min Den Phi Dal Det Oak KC LAC	3 0 0 0 0 0	0 10	_	4 0 0 0 0 7 14 3 7 7	0 0 0	Tot 16 15 20 24 32 13 21 21 24	8 8 10 9 3 5 4 11	10 6 12 12 19 10 16 16	9e 3 1 0 2 4 0 0 1 1 0	Downs 3-15 4-13 8-15 5-9 2-8 3-13 7-11 6-11 5-11	0-2 0-0 1-2 0-0 0-0 1-1 0-1 0-0 1-1	PI 65 60 73 60 68 55 62 58 68	Yds 254 421 310 336 563 299 484 337 442	3.9 7.0 4.2 5.6 8.3 5.4 7.8 5.8 6.5	Att 15 27 38 33 21 20 31 20 38	Yds 46 198 149 176 122 56 155 88 159	0 1 2 2 1 1	Att-0 45 32 29 27 44 32 31 36 28	26 14 20 16 27 18 24 24 21	1 2 1	208 223 161 160 441 243 329 249 283	TD S 0 1 0 3 2 0	5 1 6 0 3 3 0 2 2	No/Avg 8/42.6 6/44.0 3/49.3 4/41.8 3/33.3 4/46.5 2/53.0 3/51.3 1/38.0	42.5 44.0 42.7 41.8 33.3 48.8 53.0 51.3 38.0	No/Yds 10/107 8/100 3/27 9/93 11/124 8/50 8/97 3/30 5/45	No/Lost 0/0 5/2 2/2 0/0 1/0 1/0 1/1 1/1 0/0	0-0 0-0 0-0 0-1 0-0 0-0 0-0 0-0 0-0	12 15 11 11 13 11 10
Date/9/5 9/5 9/15 9/22 9/26 10/6 10/14 10/20 10/27 11/3 11/10	at at at at	Chi Min Den Phi Dal Det Oak KC LAC Car	1 3 0 0 0 0 10 3 0 6 7	0 10 10 21 0 3 7 17 3 3	_	4 C 0 0 0 0 7 14 3 7 7 7 6 7	0 0 0 0 0 0 0	Tot 16 15 20 24 32 13 21 21 24 26	8 8 10 9 3 5 4 11 6	10 6 12 12 19 10 16	9e 3 1 0 2 4 0 0 1 1 0	Downs 3-15 4-13 8-15 5-9 2-8 3-13 7-11 6-11 5-11 4-10	0-2 0-0 1-2 0-0 0-0 1-1 0-1 0-0 1-1 1-1	PI 65 60 73 60 68 55 62 58 68 69	Yds 254 421 310 336 563 299 484 337 442 401	3.9 7.0 4.2 5.6 8.3 5.4 7.8 5.8 6.5 5.8	Att 15 27 38 33 21 20 31 20 38 23	Yds 46 198 149 176 122 56 155 88 159 120	0 1 2 2 1 1 0 1 2	Att-0 45 32 29 27 44 32 31 36 28 43	26 14 20 16 27 18 24 24 21 28	1 2 1 0 3 0 1 0 0 1 1	208 223 161 160 441 243 329 249 283 281	TD S 0 1 0 3 2 0 3 2 0 1 1	5 1 6 0 3 3 0 2 2 2 3	No/Avg 8/42.6 6/44.0 3/49.3 4/41.8 3/33.3 4/46.5 2/53.0 3/51.3 1/38.0 3/40.7	NetAvg 42.5 44.0 42.7 41.8 33.3 48.8 53.0 51.3 38.0 34.0	No/Yds 10/107 8/100 3/27 9/93 11/124 8/50 8/97 3/30 5/45 5/46	No/Lost 0/0 5/2 2/2 0/0 1/0 1/0 1/1 1/1 0/0 2/1	0-0 0-0 0-0 0-1 0-0 0-0 0-0 0-0 0-0 0-0	12 15 11 11 13 11 10 9
9/5 9/15 9/22 9/26 10/6 10/14 10/20 10/27 11/3 11/10 11/24	at at at at at at	Chi Min Den Phi Dal Det Oak KC LAC Car SF	3 0 0 0 0 0	0 10	_	4 C 0 0 0 7 14 3 7 7 7 6 7 0 0	0 0 0	Tot 16 15 20 24 32 13 21 21 24 26 16	8 8 10 9 3 5 4 11	Pa 10 6 12 12 19 10 16 16 13 19	9 Pe 3 1 0 2 4 0 0 1 1 1 1 1	3-15 4-13 8-15 5-9 2-8 3-13 7-11 6-11 5-11 4-10 3-9	0-2 0-0 1-2 0-0 0-0 1-1 0-1 0-0 1-1 1-1 0-0	PI 65 60 73 60 68 55 62 58 68 69 45	Yds 254 421 310 336 563 299 484 337 442 401 339	3.9 7.0 4.2 5.6 8.3 5.4 7.8 5.8 6.5 5.8 7.5	Att 15 27 38 33 21 20 38 23 22	Yds 46 198 149 176 122 56 155 88 159 120 112	0 1 2 2 1 1 0 1 2 1 2	Att-0 45 32 29 27 44 32 31 36 28 43 20	26 14 20 16 27 18 24 24 21 28 14	1 2 1 0 3 0 1 0 0 1 0 0 1 0	208 223 161 160 441 243 329 249 283 281 227	TD S 0 1 0 3 2 0 3 2	5 1 6 0 3 3 0 2 2 2 3 3	No/Avg 8/42.6 6/44.0 3/49.3 4/41.8 3/33.3 4/46.5 2/53.0 3/51.3 1/38.0 3/40.7 4/45.5	42.5 44.0 42.7 41.8 33.3 48.8 53.0 51.3 38.0 34.0 46.3	No/Yds 10/107 8/100 3/27 9/93 11/124 8/50 8/97 3/30 5/45 5/46 9/78	No/Lost 0/0 5/2 2/2 0/0 1/0 1/0 1/1 1/1 0/0 2/1 1/0	0-0 0-0 0-0 0-0 0-1 0-0 0-0 0-0 0-0 0-0	12 15 11 11 13 11 10 9
9/5 9/15 9/22 9/26 10/6 10/14 10/20 10/27 11/3 11/10 11/24 12/1	at at at at	Chi Min Den Phi Dal Det Oak KC LAC Car SF NYG	1 3 0 0 0 0 10 3 0 6 7	0 10 10 21 0 3 7 17 3 3	_	4 0 0 0 0 7 14 3 7 7 7 6 7	0 0 0 0 0 0 0	Tot 16 15 20 24 32 13 21 21 24 26 16 20	8 8 10 9 3 5 4 11 6	10 6 12 12 19 10 16 16	9 Pe 3 1 0 2 4 0 0 1 1 1 1 1	3-15 4-13 8-15 5-9 2-8 3-13 7-11 6-11 5-11 4-10 3-9 5-14	0-2 0-0 1-2 0-0 0-0 1-1 0-1 0-0 1-1 1-1 0-0 3-4	PI 65 60 73 60 68 55 62 58 68 69 45 64	Yds 254 421 310 336 563 299 484 337 442 401 339 335	3.9 7.0 4.2 5.6 8.3 5.4 7.8 5.8 6.5 5.8 7.5	Att	Yds 46 198 149 176 122 56 155 88 159 120 112 95	0 1 2 2 1 1 0 1 2	Att-0 45 32 29 27 44 32 31 36 28 43 20 37	26 14 20 16 27 18 24 24 21 28 14 20	1 2 1 0 3 0 1 0 0 1 1	208 223 161 160 441 243 329 249 283 281 227 240	TD S 0 1 0 3 2 0 3 2 0 1 1	5 1 6 0 3 3 0 2 2 2 3 3 0	No/Avg 8/42.6 6/44.0 3/49.3 4/41.8 3/33.3 4/46.5 2/53.0 3/51.3 1/38.0 3/40.7 4/45.5 1/47.0	42.5 44.0 42.7 41.8 33.3 48.8 53.0 51.3 38.0 34.0 46.3 44.0	No/Yds 10/107 8/100 3/27 9/93 11/124 8/50 8/97 3/30 5/45 5/46 9/78 4/31	No/Lost 0/0 5/2 2/2 0/0 1/0 1/0 1/1 1/1 0/0 2/1 1/0 1/0	Conv 0-0 0-0 0-0 0-1 0-0 0-0 0-0 0-0 0-0 0-0	12 15 11 11 13 11 10 9 9 9 11
Date/9/5 9/15 9/22 9/26 10/6 10/14 10/20 10/27 11/3 11/10 11/24 12/1 12/8	at at at at at at	Chi Min Den Phi Dal Det Oak KC LAC Car SF NYG Was	1 3 0 0 0 0 10 3 0 6 7	0 10 10 21 0 3 7 17 3 3	_	4 0 0 0 0 7 14 3 7 7 7 6 7 0 6	0 0 0 0 0 0 0 0 0 0	Tot 16 15 20 24 32 13 21 21 24 26 16 20 18	8 8 10 9 3 5 4 11 6	10 6 12 12 19 10 16 16 13 19 9 12	9 Pe 3 1 0 2 4 0 0 1 1 1 1 1	3-15 4-13 8-15 5-9 2-8 3-13 7-11 6-11 5-11 4-10 3-9 5-14 4-11	0-2 0-0 1-2 0-0 0-0 1-1 0-1 0-0 1-1 1-1 0-0 3-4 0-0	PI 65 60 73 60 68 55 62 58 68 69 45 64 59	Yds 254 421 310 336 563 299 484 337 442 401 339 335 262	3.9 7.0 4.2 5.6 8.3 5.4 7.8 5.8 6.5 5.8 7.5 5.2	Att	46 198 149 176 122 56 155 88 159 120 112 95 121	0 1 2 2 1 1 0 1 2 1 2 1 1	45 32 29 27 44 32 31 36 28 43 20 37 27	26 14 20 16 27 18 24 24 21 28 14 20 16	1 2 1 0 3 0 1 0 0 1 0 3 1	208 223 161 160 441 243 329 249 283 281 227 240 141	TD S 0 1 0 3 2 0 3 2 0 1 1	5 1 6 0 3 3 0 2 2 2 3 3 0 4	8/42.6 6/44.0 3/49.3 4/41.8 3/33.3 4/46.5 2/53.0 3/51.3 1/38.0 3/40.7 4/45.5 1/47.0 6/44.0	NetAvg 42.5 44.0 42.7 41.8 33.3 48.8 53.0 51.3 38.0 34.0 46.3 44.0 35.5	No/Yds 10/107 8/100 3/27 9/93 11/124 8/50 8/97 3/30 5/45 5/46 9/78 4/31 3/25	No/Lost 0/0 5/2 2/2 0/0 1/0 1/0 1/1 1/1 1/1 0/0 2/1 1/0 2/0	Conv 0-0 0-0 0-0 0-1 0-0 0-0 0-0 0-0 0-0 0-0	12 15 11 11 13 11 10 9 9 9 11
Date/v 9/5 9/15 9/22 9/26 10/6 10/14 10/20 10/27 11/3 11/10 11/24 12/1 12/8 12/15	at at at at at at at	Chi Min Den Phi Dal Det Oak KC LAC Car SF NYG Was Chi	3 0 0 0 0 10 3 0 6 7 10 7	0 10 10 21 0 3 7 17 3 3	_	4 C 0 0 0 7 14 3 7 7 6 7 0 6 10	0 0 0 0 0 0 0 0 0 0	Tot 16 15 20 24 32 13 21 21 24 26 16 20	8 8 10 9 3 5 4 11 6	Pa 10 66 12 12 19 10 16 16 13 19 9 12 11 15	Pe 3 1 1 0 2 2 4 4 0 0 0 1 1 1 1 1 2 1 1	3-15 4-13 8-15 5-9 2-8 3-13 7-11 6-11 5-11 4-10 3-9 5-14 4-11 9-20	0-2 0-0 1-2 0-0 0-0 1-1 0-1 0-0 1-1 1-1 0-0 3-4 0-0 0-3	PI 65 60 73 60 68 55 62 58 68 69 45 64 59 83	Yds 254 421 310 336 563 299 484 337 442 401 339 335 262 415	3.9 7.0 4.2 5.6 8.3 5.4 7.8 5.8 6.5 5.8 7.5 5.2 4.4	Att	Yds 46 198 149 176 122 56 155 88 159 120 112 95 121 96	0 1 2 2 1 1 0 1 2 1 2 1 0 1 2	45 32 29 27 44 32 31 36 28 43 20 37 27 53	26 14 20 16 27 18 24 24 21 28 14 20 16 29	1 2 1 0 3 0 1 0 0 1 0 0 1 0	208 223 161 160 441 243 329 249 283 281 227 240 141 319	TD S 0 1 0 3 2 0 3 2 0 1 1	5 1 6 0 3 3 0 2 2 2 3 3 0 4 3	No/Avg 8/42.6 6/44.0 3/49.3 4/41.8 3/33.3 4/46.5 2/53.0 3/51.3 1/38.0 3/40.7 4/45.5 1/47.0 6/44.0 4/38.8	NetAvg 42.5 44.0 42.7 41.8 33.3 48.8 53.0 51.3 38.0 34.0 46.3 44.0 35.5 35.8	No/Yds 10/107 8/100 3/27 9/93 11/124 8/50 8/97 3/30 5/45 5/46 9/78 4/31 3/25 4/35	No/Lost 0/0 5/2 2/2 0/0 1/0 1/0 1/1 1/1 1/1 0/0 2/1 1/0 2/0 2	0-0 0-0 0-0 0-1 0-0 0-0 0-0 0-0 0-0 0-1 0-0 0-0	12 15 11 11 13 11 10 9 9 9 11 9
Date/v 9/5 9/15 9/22 9/26 10/6 10/14 10/20 10/27 11/3 11/10 11/24 12/1 12/8 12/15 12/23	at at at at at at at	Chi Min Den Phi Dal Det Oak KC LAC Car SF NYG Was Chi Min	1 3 0 0 0 0 10 3 0 6 7	0 10 10 21 0 3 7 17 3 13 3 6 3 7	_	4 C 0 0 0 0 7 14 3 7 7 7 6 6 7 0 6 6 10 0 0 2	0 0 0 0 0 0 0 0 0 0	Tot 16 15 20 24 32 13 21 21 24 26 16 20 18 20 7	8 8 8 10 9 3 5 4 11 6 6 6 7 5 4 1 1	Pa 10 6 12 12 12 19 10 16 16 13 19 12 11 15 6	Pe 3 1 1 0 2 2 4 4 0 0 0 1 1 1 1 2 1 0 0 0 1 1 1 1 2 1 0 0 0 1 1 1 1	3-15 4-13 8-15 5-9 2-8 3-13 7-11 6-11 5-11 4-10 3-9 5-14 4-11 9-20 4-15	0-2 0-0 1-2 0-0 0-0 1-1 0-1 0-0 1-1 1-1 0-0 3-4 0-0 0-3 0-2	PI 65 60 73 60 68 55 62 58 68 69 45 64 59 83 53	Yds 254 421 310 336 563 299 484 337 442 401 339 335 262 415 139	3.9 7.0 4.2 5.6 8.3 5.4 7.8 5.8 6.5 5.8 7.5 5.2 4.4 5.0 2.6	Att	Yds 46 198 149 176 122 56 155 88 159 120 112 95 121 96 57	0 1 2 2 1 1 0 1 2 1 2 1 1	45 32 29 27 44 32 31 36 28 43 20 37 27 53 32	26 14 20 16 27 18 24 24 21 28 14 20 16 29 16	1 2 1 0 3 0 1 0 0 1 0 3 1	208 223 161 160 441 243 329 249 283 281 227 240 141 319 82	TD S 0 1 0 3 2 0 3 2 0 1 1	5 1 6 0 3 3 0 2 2 2 3 3 0 4	No/Avg 8/42.6 6/44.0 3/49.3 4/41.8 3/33.3 4/46.5 2/53.0 3/51.3 3/40.7 4/45.5 1/47.0 6/44.0 4/38.8 8/47.1	NetAvg 42.5 44.0 42.7 41.8 33.3 48.8 53.0 51.3 38.0 34.0 46.3 44.0 35.5 35.8 43.9	No/Yds 10/107 8/100 3/27 9/93 11/124 8/50 8/97 3/30 5/45 5/46 9/78 4/31 3/25 4/35 3/30	No/Lost 0/0 5/2 2/2 2/2 0/0 1/0 1/0 1/0 1/1 1/1 1/1 1/1 0/0 2/1 1/0 1/0 2/0 2/1 0/0	0-0 0-0 0-0 0-0 0-1 0-0 0-0 0-0 0-0 0-1 0-0 0-1 0-0 0-0	12 15 11 11 13 11 10 9 9 9 11 19 10 13 13
Date/v 9/5 9/15 9/22 9/26 10/6 10/14 10/20 10/27 11/3 11/10 11/24 12/1 12/8 12/15	at at at at at at at at at	Chi Min Den Phi Dal Det Oak KC LAC Car SF NYG Was Chi Min Det	1 3 0 0 0 0 10 3 0 6 7 10 7 0 0 0 3 7	0 10 10 21 0 3 7 17 3 3	0 6 6 6 10 6 7 0 10 0 7 3 3 0 0	0 0 0 7 14 3 7 7 7 6 7 0 6 10 0 3	0 0 0 0 0 0 0 0 0 0 0	Tot 16 15 20 24 32 13 21 21 24 26 16 20 18 20 7	8 8 8 10 9 3 5 4 11 6 6 7 5 4 1 9	Pa 10 6 12 19 10 16 13 19 9 12 11 15 6 5	Pe 3 3 1 0 0 2 4 4 0 0 0 1 1 1 1 1 2 1 0 3 3	3-15 4-13 8-15 5-9 2-8 3-13 7-11 6-11 5-11 4-10 3-9 5-14 4-11 9-20	0-2 0-0 1-2 0-0 0-0 1-1 0-1 0-1 1-1 1-1 0-0 3-4 0-0 0-3 0-2 1-1	65 60 73 60 68 55 62 58 68 69 45 64 59 83 53	Yds 254 421 310 336 563 299 484 337 442 401 339 335 262 415	3.9 7.0 4.2 5.6 8.3 5.4 7.8 5.8 6.5 5.8 7.5 5.2 4.4	Att 15 27 38 33 21 20 31 20 38 23 22 27 28 27 16 25	Yds 46 198 149 176 122 56 155 88 159 120 112 95 121 96	TD 0 1 2 2 1 1 0 1 2 2 1 2 0 0 1 0 0 1 1 0 0 1 1 1 1	45 32 29 27 44 32 31 36 28 43 20 37 27 53 32 30	26 14 20 16 27 18 24 24 21 28 14 20 16 29 16	1 2 1 0 3 0 1 0 0 1 0 3 1 2 1 1 1	208 223 161 160 441 243 329 249 283 281 227 240 141 319	TD S 0 1 0 3 2 0 3 2 0 1 1 1 1 1 1	5 1 6 0 3 3 0 2 2 2 3 3 0 4 3	No/Avg 8/42.6 6/44.0 3/49.3 4/41.8 3/33.3 4/46.5 2/53.0 3/51.3 1/38.0 3/40.7 4/45.5 1/47.0 6/44.0 4/38.8	NetAvg 42.5 44.0 42.7 41.8 33.3 48.8 53.0 51.3 38.0 34.0 46.3 44.0 35.5 35.8	No/Yds 10/107 8/100 3/27 9/93 11/124 8/50 8/97 3/30 5/45 5/46 9/78 4/31 3/25 4/35	No/Lost 0/0 5/2 2/2 0/0 1/0 1/0 1/0 1/1 1/1 1/1 0/0 2/1 1/0 1/0 2/0 2/0 0/0	0-0 0-0 0-0 0-1 0-0 0-0 0-0 0-0 0-0 0-1 0-0 0-0	12 15 11 11 13 11 10 9 9 9 11 9

O	FFEI	NSIV	/E ST	ARTERS														
				WR	WR	<u>TE</u>	<u>LT</u>	<u>LG</u>	<u>C</u>	RG	RT	2nd TE	3rd WR	<u>QB</u>	RB F	В	2nd RB	3rd TE
9/5	5	at	Chi	D.Adams	M.Valdes-Scantling	M.Lewis	D.Bakhtiari	L.Taylor	C.Linsley	B.Turner	B.Bulaga	1		A.Rodgers	A.Jones D	.Vitale		
9/1	15		Min	D.Adams	M.Valdes-Scantling	M.Lewis	D.Bakhtiari	L.Taylor	C.Linsley	B.Turner	B.Bulaga	R.Tonyan		A.Rodgers	A.Jones			
9/2	22		Den	D.Adams	M.Valdes-Scantling	M.Lewis	D.Bakhtiari	E.Jenkins	C.Linsley	B.Turner	B.Bulaga	ı		A.Rodgers	A.Jones D	.Vitale		
9/2	26		Phi	D.Adams	M.Valdes-Scantling	J.Graham	D.Bakhtiari	E.Jenkins	C.Linsley	B.Turner	B.Bulaga	l		A.Rodgers	A.Jones		J.Williams	
10,	/6	at	Dal	G.Allison	M.Valdes-Scantling	J.Graham	D.Bakhtiari	E.Jenkins	C.Linsley	B.Turner	B.Bulaga	l	J.Kumerow	A.Rodgers	A.Jones			
10	/14		Det	G.Allison	M.Valdes-Scantling		D.Bakhtiari			B.Turner			J.Kumerow			.Vitale		
10	/20		Oak	G.Allison	A.Lazard	M.Lewis	D.Bakhtiari	E.Jenkins	C.Linsley	B.Turner			J.Kumerow					
10,	/27	at	KC	G.Allison	M.Valdes-Scantling	J.Graham	D.Bakhtiari	E.Jenkins	C.Linsley	B.Turner	B.Bulaga	M.Lewis		A.Rodgers				
11.	/3	at	LAC	D.Adams	M.Valdes-Scantling	J.Graham	D.Bakhtiari	E.Jenkins	C.Linslev	B.Turner				A.Rodgers	A.Jones		J.Williams	
11	/10		Car	D.Adams	G.Allison		D.Bakhtiari	E.Jenkins	C.Linslev	B.Turner				A.Rodgers				
11	/24	at	SF	D.Adams	G.Allison	J.Graham	D.Bakhtiari	E.Jenkins	C.Linslev	B.Turner				A.Rodgers				
12	/1	at	NYG	D.Adams	J.Kumerow		D.Bakhtiari			B.Turner				A.Rodgers		.Vitale		
12				D.Adams			D.Bakhtiari			B.Turner		M.Lewis		A.Rodgers				J.Sternberger
12	/15		Chi	D.Adams	M.Valdes-Scantling		D.Bakhtiari			B.Turner		M.Lewis		A.Rodgers				3.
12	/23	at	Min	D.Adams	A.Lazard		D.Bakhtiari			B.Turner		M.Lewis		A.Rodgers				
	/29	at	Det	D.Adams	M.Valdes-Scantling		D.Bakhtiari			B.Turner			A.Lazard	A.Rodgers				
DE	EFEI	NSIV	/E ST	<u>ARTERS</u>														
0."	_		01.	DE		<u>DE</u>	<u>OLB</u>	ILB	ILB			CB	CB	<u>S</u>	<u>S</u>	3rd (3rd S
9/5		at	Chi	M.Adams).Lowry	Z.Smith	B.Martin				J.Alexander		A.Amos	D.Savage			R.Greene
9/1 9/2			Min Den	M.Adams T.Lancast).Lowry	Z.Smith	B.Martin B.Martin					K.King	A.Amos A.Amos	D.Savage			
9/2			Phi	T.Lancasti		D.Lowry D.Lowrv	Z.Smith Z.Smith	B.Martin				J.Alexander J.Alexander		A.Amos	D.Savage D.Savage			W.Redmond
10		at	Dal	T.Lancasti		D.Lowry	Z.Smith	B.Martin				J.Alexander		A.Amos	D.Savage			w.neumonu
	/14	uı	Det	T.Lancast).Lowry	Z.Smith	B.Martin					K.King	A.Amos	W.Redmond	l		
	/20		Oak).Lowry	Z.Smith	B.Martin				J.Alexander		A.Amos	W.Redmond			
10	/27	at	KC	D.Lowry	K.Clark	. ,	Z.Smith	B.Martin			P.Smith	J.Alexander	K.King	A.Amos	D.Savage	T.Wil	liams	W.Redmond
11.		at	LAC).Lowry	Z.Smith	B.Martin				J.Alexander		A.Amos	D.Savage	T.Wil	liams	
	/10		Car	T.Lancaste).Lowry	Z.Smith	B.Martin				J.Alexander		A.Amos	D.Savage			
11.		at	SF	T.Lancaste	er K.Clark [D.Lowry	Z.Smith	B.Martin	ez B.Gc	odson	P.Smith	J.Alexander		A.Amos	D.Savage			
12						- ,												
40	/1	at	NYG	D.Lowry	K.Clark		Z.Smith	B.Martin					K.King	A.Amos	D.Savage	T.Wil	liams	I.Campbell
12	/1 /8		NYG Was	D.Lowry T.Lancasto	K.Clark er K.Clark [).Lowry	Z.Smith	B.Martin	ez B.Gc	odson	P.Smith	J.Alexander	T.Williams	A.Amos	D.Savage			
12	/1		NYG	D.Lowry	K.Clark er K.Clark [K.Clark				ez B.Go ez	odson	P.Smith P.Smith		T.Williams K.King			T.Will		I.Campbell I.Campbell

INDIVIDUAL STATISTICS, OFFENSE

RUSHING	A.J	ones			:	J.W	/illian	าร		: 1	A.R	odge	ers		
	No	Yds	Avg	Lg	<u>TD</u> :	No	<u>Yds</u>	Avg	Lg	<u>TD: 1</u>			Avg	Lg	TD:
9/5 at Chi	13	39	3.0	9	0 :	5	0	0.0	5	0 :	3	8	2.7	10	0
9/15 Min	23	116	5.0	15	1:	9	28	3.1	10	0:	1	0	0.0	0	0:
9/22 Den	10	19	1.9	7t	2 :	12	59	4.9	12	0 :	1	-1	-1.0	-1	0
9/26 Phi	13	21	1.6	7	1 :	0	0			0 :	5	46	9.2	14	0
10/6 at Dal	19	107	5.6	18t	4:		(1	nactive	e)	:	4	-1	-0.3	3	0 :
10/14 Det	11	47	4.3	9	0 :	14	104	7.4	45	0 :	3	10	3.3	12	0
10/20 Oak	12	50	4.2	15	0 :	3	5	1.7	3	0:	2	6	3.0	3t	1:
10/27 at KC	13	67	5.2	9	0 :	7	22	3.1	14	1:	6	29	4.8	15	1
11/3 at LAC	8	30	3.8	7	0 :	2	10	5.0	5	0 :	1	5	5.0	5	0 :
11/10 Car	13	93	7.2	28	3:	13	63	4.8	16	0:	1	7	7.0	7	0 :
11/24 at SF	13	38	2.9	11	0 :	11	45	4.1	12	0 :	3	13	4.3	5	0
12/1 at NYG	11	18	1.6	9	0 :	10	41	4.1	9	0:	3	24	8.0	15	0 :
12/8 Was	16	134	8.4	42	1 :	7	24	3.4	7	0:	5	16	3.2	13	0
12/15 Chi	13	51	3.9	21t	2 :	8	26	3.3	6	0 :	3	23	7.7	17	0 :
12/23 at Min	23	154	6.7	56t	2:	6	33	5.5	8	0:	3	-3	-1.0	-1	0 :
12/29 at Det	25	100	4.0	14	0 :		(1	nactive	e)	:_	2	1	0.5	2	0
SEASON	236	1084	4.6	56t	16	107	460	4.3	45	1	46	183	4.0	17	1
CAREER	450	2260	5.0	67	28:	381	1480	3.9	45	8:6	14	3122	5.1	35	28

ADDITIONAL REGULAR-SEASON RUSHING: T.Carson 6-14, D.Williams 5-11, M.Valdes-Scantling 2-9, A.Lazard 1-21, T.Ervin 1-10, G.Allison 1-7, D.Vitale 1-3, T.Boyle 5-(-7).

PASSING	A.Re	odgers							
·	<u>Att</u>	Com	Pct	Yds	Sk/Yd	TD	Lg	<u>Int</u>	Rtng
9/5 at Chi	30	18	60.0	203	5/37	1	47	0	91.4
9/15 Min	34	22	64.7	209	2/18	2	39	0	101.2
9/22 Den	29	17	58.6	235	0/0	1	40t	0	96.2
9/26 Phi	53	34	64.2	422	1/8	2	58	1	93.4
10/6 at Dal	34	22	64.7	238	2/23	0	23	0	85.2
10/14 Det	39	24	61.5	283	1/6	2	46	1	90.0
10/20 Oak	31	25	80.6	429	1/8	5	74t	0	158.3
10/27 at KC	33	23	69.7	305	5/49	3	67t	0	129.0
11/3 at LAC	35	23	65.7	161	3/22	1	17	0	85.5
11/10 Car	29	17	58.6	233	2/8	0	48	0	84.4
11/24 at SF	33	20	60.6	104	5/38	1	15	0	75.8
12/1 at NYG	33	21	63.6	243	0/0	4	43	0	125.4
12/8 Was	28	18	64.3	195	4/28	1	25	0	96.6
12/15 Chi	33	16	48.5	203	1/11	1	49	0	78.2
12/23 at Min	40	26	65.0	216	3/17	0	18	1	68.3
12/29 at Det	55	27	49.1	323	1/11	2	33	1	72.0
SEASON	569	353	62.0	4002	36/284	26	74t	4	95.4
CAREER	6061	3913	64.6	46946	448/2968	364	93t	84	102.4

<u>ADDITIONAL REGULAR-SEASON PASSING:</u> T.Boyle 3-4, 15 yards.

RECEIVING	D.Ac	dam	s		:	М.\	/alde	s-Sc	antli	ng	. J.G	iraha	m		:	G.A	Alliso	n		:	M.L	.ewis	;		:	R.T	onyan	
	No Y	/ds	Avg	Lg	TD:	No	Yds	Avg	Lg	ΤĎ	<u>No</u>	Yds	Avg	Lg	TD:	No	<u>Yds</u>	Avg	Lg	TD :	<u>No</u>	Yds	Avg	Lg	TD:	<u>No</u>	Yds Avg L	g TD
9/5 at Chi	4	36	9.0	11	0:	4	52	13.0	47	0	: 3	30	10.0	16	1 :	0	0	0.0	Ō	0:	2	14	7.0	9	0:	1	28 28.0 2	28 0
9/15 Min	7 1	106	15.1	39	0 :	3	19	6.3	14	0	: 0	0			0 :	4	25	6.3	12t	1 :	0	0			0:	0	0	0
9/22 Den	4	56	14.0	22	0 :	6	99	16.5	40	1	. 0	0			0 :	1	-1	-1.0	-1	0:	1	19	19.0	19	0 :	1	4 4.0	4 0
9/26 Phi	10 1	180	18.0	58	0 :	3	47	15.7	26	0	: 6	61	10.2	15	1	3	52	17.3	31	1 :	2	19	9.5	10	0 :	1	11 11.0 1	1 0
10/6 at Dal		(li	nactive)	:	1	18	18.0	18	0	: 3	41	13.7	23	0 :	2	28	14.0	22	0:	2	17	8.5	15	0 :	1	23 23.0 2	23 0
10/14 Det		(lı	nactive)	:	2	48	24.0	46	0	: 2	17	8.5	9	0 :	3	40	13.3	21	0 :	2	50	25.0	25	0 :		(Inactive)	
10/20 Oak		ÌΙ	nactive)	:	2	133	66.5	74t	1	: 4	65	16.3	29	1 :	4	33	8.3	15	0:	0	0			0 :		(Inactive)	
10/27 at KC		(lı	nactive)	:	1	4	4.0	4	0	: 3	20	6.7	11	0:	1	7	7.0	7	0 :	1	11	11.0	11	0:		(Inactive)	
11/3 at LAC	7	41`	5.9	´9	0 :	0	0			0	: 4	17	4.3	7	0 :	2	21	10.5	13	0 :	0	0			0 :		(Inactive)	
10/10 Car	7 1	118	16.9	38	0 :	0	0			0	: 2	59	29.5	48	0 :	3	6	2.0	4	0 :	0	0			0 :		(Inactive)	
11/24 at SF	7	43	6.1	14	1:	1	7	7.0	7	0	: 1	7	7.0	7	0 :	3	9	3.0	4	0 :	0	0			0:	2	_ ` ′	5 0
12/1 at NYG	6	64	10.7	25	2 :	0	0			0	: 1	16	16.0	16	0 :	2	20	10.0	15	0 :	1	1	1.0	1t	1:	0	0	0
12/8 Was	4	41	10.3	15	0:	0	0			0	: 3	49	16.3	25	0:	1	11	11.0	11	0 :	1	5	5.0	5	0:	1	12 12.0 1	2t 1
12/15 Chi	7 1	103	14.7	34	1:	0	0			0	: 1	0	0.0	0	0 :	2	19	9.5	11	0:	1	6	6.0	6	0 :	1	5 5.0	5 0
12/23 at Min	13 1	116	8.9	18	0 :	1	6	6.0	6	0	1	16	16.0	16	0 :	0	0			0 :	1	2	2.0	2	0 :	0	0	0
12/29 at Det	7	93	13.3	33	1:	2	19	9.5	11	0	: 4	49	12.3	20	0 :	3	17	5.7	7	0:	1	12	12.0	12	0 :	2	9 4.5	9 0
SEASON	83 9	997	12.0	58	5 :	26	452	17.4	74t	2	: 38	447	11.8	48	3 :	34	287	8.4	31	2:	15	156	10.4	25	1:	10	100 10.0 2	8 1
CAREER	431 51	194	12.1 (66t	44	64	1033	16.1	74t	4	649	7883	12.1	59	74	89	1045	11.7	72	6 :	393	4697	12.0	63t	34	14	177 12.6 54	4t 2

RECEIVING	<u>ì</u> J.V	Villia	ms		:	Α	lones	•			:J.K	ume	row			.D.\	/itale				: A.L	.azar	t		:
	No	Yds	Avg	Lg	TD:	No	<u>Yds</u>	Avg	Lg	<u>TD</u>	<u>No</u>	Yds	Avg	Lg	TD	<u>No</u>	Yds	Avg	Lg	TD	: <u>No</u>	<u>Yds</u>	Avg	Lg	<u>TD</u> :
9/5 at Chi	2	15	7.5	10	0:	1	0	0.0	0	0	: 0	0			0	: 0	0			0	: 0	0			0:
9/15 Min	3	13	4.3	15t	1 :	4	34	8.5	15	0	: 1	12	12.0	12	0	. 0	0			0	: 0	0			0 :
9/22 Den	2	27	13.5	17	0 :	1	4	4.0	4	0	:	(Inactiv	e)		: 1	27	27.0	27	0	: 0	0			0 :
9/26 Phi	1	0	0.0	0	0 :	6	37	6.2	14	0	:	(Inactiv	e)		: 2	15	7.5	8	0	: 0	0			0 :
10/6 at Dal		(Inactive	e)	:	7	75	10.7	22	0	: 1	9	9.0	9	0	: 1	9	9.0	9	0	: 0	0			0 :
10/14 Det	4	32	8.0	16	1 :	4	13	3.3	9	0	: 2	17	8.5	10	0	: 0	0			0	: 4	65	16.3	35t	1 ;
10/20 Oak	4	26	6.5	9	1 :	4	33	8.3	21t	1	: 2	54	27.0	37t	1	2	43	21.5	22	0	: 3	42	14.0	26	0 :
10/27 at KC	3	14	4.7	7	1:	7	159	22.7	67t	2	: 2	48	24.0	34	0	: 0	0			0	: 5	42	8.4	14	0 :
11/3 at LAC	6	39	6.5	10t	1 :	1	-1	-1.0	-1	0	: 0	0			0	. 0	0			0	: 3	44	14.7	17	0 :
10/10 Car	0	0			0:	0	0			0	: 2	23	11.5	12	0	: 0	0			0	: 3	27	9.0	19	0 :
11/24 at SF	7	35	5.0	15	0 :	0	0			0	: 0	0			0	1	3	3.0	3	0	1	7	7.0	7	0:
12/1 at NYG	4	26	6.5	10	0 :	4	13	3.3	7	0	: 0	0			0	: 0	0			0	: 3	103	34.3	43	1 :
12/8 Was	0	0			0 :	6	58	9.7	25	0	: 0	0			0	. 0	0			0	: 2	19	9.5	17	0 :
12/15 Chi	1	7	7.0	7	0 :	0	0			0	: 1	49	49.0	49	0	. 0	0			0	: 2	14	7.0	10	0 :
12/23 at Min	2	19	9.5	11	0 :	2	6	3.0	3	0	: 0	0			0	. 0	0			0	: 5	45	9.0	15	0 :
12/29 at Det		(Inactive	e)	:	2	43	21.5	31	0	: 1	7	7.0	7	0	:	(Inactiv	e)		: 4	69	17.3	28t	1:
SEASON	39	253	6.5	17	5	49	474	9.7	67t	3	: 12	219	18.3	37t	1	: 7	97	13.9	27	0	: 35	477	13.6	43	3 :
CAREER	91	725	8.0	54t	7	84	702	8.4	67t	4	20	322	16.1	49t	2	15	145	9.7	27	0	36	484	13.4	43	3 :

ADDITIONAL REGULAR-SEASON RECEIVING: T.Carson 4-18, T.Ervin 2-11, T.Davis 1-28, D.Shepherd 1-1.

RUSHING	A.Jones		J.Williams	A.Rodgers
	First Half	Second Half/OT	First Half	Second Half/OT First Half Second Half/OT
	No Yds Avg Lg	TD No Yds Avg Lg	TD No Yds Avg Lg TD	O No Yds Avg Lg TD No Yds Avg Lg TD No Yds Avg Lg TD
9/5 at Chi	3 3 1.0 3	0 10 36 3.6 9	0: 2 4 2.0 5 0	0 3 -4 -1.3 0 0:00 0 3 8 2.7 10 0
9/15 Min	14 63 4.5 15	1 9 53 5.9 13	0: 4 16 4.0 10 0	0 5 12 12.0 3 0 0 0 0 1 0 0.0 0 0
9/22 Den	6 12 2.0 7t	1 4 7 1.8 4	1 : 5 23 4.6 12 0	0 7 36 5.1 12 0; 1 -1 -1.0 -1 0 0 0 0
9/26 Phi	7 16 2.3 7	1 6 5 0.8 4	0: 0 0 0	0 0 0 0: 2 7 3.5 4 0 3 39 13.0 14 0
10/6 at Dal	9 66 7.3 18t	2 10 41 4.1 15	2 : (Inacti	tive) : 0 0 0 4 -1 -0.3 3 0
10/14 Det	6 22 3.7 8	0 5 25 5.0 9	0: 8 79 9.9 45 0	0 6 25 4.1 8 0: 0 0 0 3 10 3.3 12 0
10/20 Oak	8 38 4.8 15	0 4 12 3.0 7	0 1 0 0.0 0 0	0 2 5 2.5 3 0 1 3 3.0 3 0 1 3 3.0 3t 1
10/27 at KC	4 21 5.3 8	0 9 46 5.1 9	0: 4 6 1.5 3 1	1 3 16 5.3 14 0 : 1 8 8.0 8 0 5 21 4.2 15 0
11/3 at LAC	5 21 4.2 7	0 3 9 3.0 7	0: 2 10 5.0 5 0	0 0 0 0 0 0 0 1 5 5.0 5 0
10/10 Car	7 25 3.6 9	2 6 68 11.3 28	1: 8 22 2.8 8 0	0 5 41 8.2 16 0: 1 7 7.0 7 0 0 0 0
11/24 at SF	6 17 2.8 11	0 7 21 3.0 8	0: 3 9 3.0 8 0	0 8 36 4.5 12 0 1 4 4.0 4 0 2 9 4.5 5 0
12/1 at NYG	3 18 6.0 9	0 8 0 0.0 4	0; 5 19 3.8 9 0	0 5 22 4.4 6 0 2 19 9.5 15 0 1 5 5.0 5 0
12/8 Was	7 73 10.4 42	1 9 61 6.8 23	0: 2 6 3.0 6 0	0 5 18 3.6 7 0 2 12 6.0 13 0 3 4 1.3 6 0
12/15 Chi	6 16 2.7 5	0 7 35 5.0 21t	2: 3 13 4.3 6 0	0 5 13 2.6 3 0 0 0 0 3 23 7.7 17 0
12/23 at Min	10 45 4.5 9	0 13 109 8.4 56t	2: 4 21 5.3 8 0	0 2 12 6.0 8 0:0 0 0 3 -3 -1.0 -1 0
1 <u>2/29 at Det</u>	10 38 3.8 14	0 15 62 4.1 11	0: (Inacti	tive) : 0 0 0 2 1 0.5 2 0
SEASON	111 494 4.5 42	8 125 590 4.7 56t	8: 51 228 4.5 45 1	1 56 232 4.1 16 0:11 59 5.4 15 0 35 124 3.5 17 1

<u>PASSIN</u>	<u>IG</u>	A	.Rodg	jers															
		F	irst H	alf							S	econd	Half/0	TC					
		<u>Att</u>	<u>Com</u>	<u>Pct</u>	<u>Yds</u>	Sk/Yd	<u>TD</u>	Lg	<u>Int</u>	Rtng	<u>Att</u>	<u>Com</u>	<u>Pct</u>	<u>Yds</u>	Sk/Yd	TD	Lg	<u>Int</u>	Rtng
9/5 at	Chi	20	13	65.0	137	3/25	1	47	0	101.5	10	5	50.0	66	2/12	0	28	0	71.2
9/15	Min	22	16	72.7	151	0/0	2	39	0	121.6	12	6	50.0	58	2/18	0	15	0	63.9
9/22	Den	14	8	57.1	141	0/0	1	40t	0	115.5	15	9	60.0	94	0/0	0	27	0	78.2
9/26	Phi	22	16	72.7	241	1/8	1	58	0	123.5	31	18	58.1	181	0/0	1	26	1	72.1
10/6 at	Dal	21	12	57.1	138	0/0	0	23	0	77.1	13	10	76.9	100	2/23	0	22	0	98.2
10/14	Det	20	12	60.0	99	0/0	1	21	0	89.4	19	12	63.2	184	1/6	1	46	1	90.7
10/20	0ak	19	15	78.9	201	1/8	3	37t	0	150.3	12	10	83.3	228	0/0	2	74t	0	158.3
10/27 at	KC	20	13	65.0	163	3/39	1	50	0	106.9	13	10	76.9	142	2/10	2	67t	0	151.3
11/3 at	LAC	9	6	66.7	35	2/16	0	13	0	73.8	26	17	65.4	126	1/6	1	17	0	89.6
11/10	Car	16	9	56.3	143	0/0	0	48	0	86.2	13	8	61.5	90	2/8	0	38	0	82.2
11/24 at	SF	20	10	50.0	41	3/32	0	10	0	56.2	13	10	76.9	63	2/6	1	15	0	112.0
12/1 at	NYG	13	9	69.2	129	0/0	2	43	0	129.0	20	12	60.0	114	0/0	2	25	0	109.2
12/8	Was	15	10	66.7	124	3/22	1	25	0	114.3	13	8	61.5	71	1/6	0	25	0	76.1
12/15	Chi	21	11	52.4	100	0/0	1	29t	0	81.4	12	5	41.7	103	1/11	0	49	0	72.6
12/23 at	Min	30	18	60.0	156	1/1	0	18	1	59.9	10	8	80.0	60	2/16	0	18	0	91.7
12/29 at	Det	18	6	33.3	90	1/11	0	33	0	50.7	37	21	56.8	233	0/0	2	31	1	82.4
SEASON		300	184	61.3	2089	18/162	14	58	1	96.4	269	169	62.8	1913	18/122	12	74t	3	94.3

RECEIVIN	G D.Adams		M.Valdes-Scantling	J.Graham	
	First Half	Second Half/O7	OT First Half Se	econd Half/OT First Half	Second Half/OT
	No Yds Avg	Lg TD No Yds Avg Lg	g <u>TD No Yds Avg</u> Lg <u>TD No Y</u>	Yds Avg Lg TD No Yds Avg Lg TD	No Yds Avg Lg TD
9/5 at Chi	3 26 8.7	11 0 1 10 10.0 10	0 0 3 57 19.0 47 0 1	I -5 -5.0 0 0 3 30 10.0 16 1	0 0 0
9/15 Min	5 87 17.4	39 0 2 19 9.5 12	2 0:2 11 5.5 14 0 1	8 8.0 8 0 0 0 0	0 0 0
9/22 Der	3 42 14.0	22 0 1 14 14.0 14	4 0 : 3 76 25.3 40t 1 3	3 23 7.7 10 0 0 0 0	0 0 0
9/26 Phi	8 158 19.8	58 0 2 22 11.0 13	3 0 1 4 4.0 4 0 2	2 43 21.5 26 0 : 1 8 8.0 8 0	5 53 10.6 15 1
10/6 at Dal		(Inactive)	1 18 18.0 18 0 0	0 0 0 2 35 17.5 23 0	1 6 6.0 6 0
10/14 Det		(Inactive)	0 0 0 2	2 48 24.0 46 0 0 0 0	2 17 8.5 9 0
10/20 Oak		(Inactive)	: 0 0 0 2	2 133 66.5 74t 1 : 1 29 29.0 29 0	3 36 12.0 25 1
10/27 at KC		(Inactive)	1 4 4.0 4 0 0	0 0 0 1 7 7.0 7 0	2 13 13.0 11 0
11/3 at LAC	2 16 8.0	8 0 5 25 5.0 9	9 0:0 0 0 0	0 0 0:1 1 1.0 1 0	3 16 5.3 7 0
11/10 Car	3 61 20.3	37 0 4 57 14.3 38	8 0 : 0 0 0 0	0 0 1 48 48.0 48 0	1 11 11.0 11 0
11/24 at SF	2 17 8.5	10 0 5 26 5.2 14	4 1 1 7 7.0 7 0 0	0 0 0:1 7 7.0 7 0	0 0 0
12/1 at NY0	3 16 5.3	10 1 3 48 16.0 25	5 1:0 0 0 0	0 0 0 1 16 16.0 16 0	0 0 0
12/8 Was	s 3 36 12.0	25 0 1 5 5.0 5	5 0 0 0 0 0	0 0 0 2 45 22.5 25 0	1 4 4.0 4 0
12/15 Chi	4 54 13.5	29t 1 3 49 16.3 34	4 0:0 0 0 0	0 0 0 1 0 0.0 0 0	0 0 0
12/23 at Min	9 86 9.6	18 0 4 30 7.5 18	8 0 0 0 0 1	I 6 6.0 6 0 1 16 16.0 16 0	0 0 0
12/29 at Det	2 50 25.0	33 0 5 43 8.6 20t	Ot 1 0 0 0 2	2 19 9.5 11 0 2 22 11.0 18 0	2 27 13.5 20 0
SEASON	47 649 13.8	58 2 36 348 9.7 38	88 3 12 177 14.8 47 1 14	275 19.6 74t 1 : 18 264 14.7 48 1	20 183 9.2 25 2

RECEIV	VINC	<u>а</u> м.	Lew	is						R.	Tonyan						G	.Allison						
		Fire	st Ha	alf			Se	cond Ha	lf/OT	Fir	st Half			Se	cond Ha	If/OT	Fi	rst Half			Se	cond Ha	If/OT	
		No '	Yds	Avq	Lq	TD	No	Yds Avg	Lq	TD : No	Yds Avg	Lq	TD	No	Yds Avg	Lg	TD No	Yds Avq	Lg	TD	No Y	Yds Avg	Lq TD)
9/5 at	Chi	1	9	9.0	9	0	1	5 5.0	5	0 : 0	0		0	1	28 28.0	28	0 : 0	0		0	0	0	0	(
9/15	Min	0	0			0	0	0		0:0	0		0	0	0		0 : 4	25 6.3	12t	1	0	0	0	j
9/22	Den	1	19	19.0	19	0	0	0		0 : 0	0		0	1	4 4.0	4	0 : 0	0		0	1	-1 -1.0	-1 0	í
9/26	Phi	2	19	9.5	10	0	0	0		0:0	0		0	1	11 11.0	11	0:3	52 17.3	31	1	0	0	0	í
10/6 at	Dal	1	2	2.0	0	0	1	15 15.0	15	0 : 1	23 23.0	23	0	0	0		0 : 1	6 6.0	6	0	1	22 22.0	22 0	í
10/14	Det	0	0			0	2	50 25.0	25	0 :				nactiv			: 3	40 13.3	21	0	0	0	0	i
10/20	0ak	0	0			0	0	0		0 :			(1	nactiv	re)		: 3	29 9.7	15	0	1	4 4.0	4 0	i
10/27 at	KC	0	0			0	1	11 11.0	11	0 :				nactiv			: 0	0		0	1	7 7.0	7 0	i
11/3 at	LAC	0	0			0	0	0		0 :			(1	nactiv	re)		: 1	13 13.0	13	0	1	8 8.0	8 0	i
11/10	Car	0	0			0	0	0		0 :			(1	nactiv	re)		: 2	2 1.0	3	0	1	4 4.0	4 0	i
11/24 at	SF	0	0			0	0	0		0 ; 0	0		0	2	8 4.0	5	0 ; 3	9 3.0	4	0	0	0	0	i
12/1 at	NYG	0	0			0	1	1 1.0	1t	1 : 0	0		0	0	0		0 : 0	0		0	2	20 10.0	15 0	i
12/8	Was	0	0			0	1	5 5.0	5	0 : 1	12 12.0	12t	1	0	0		0 : 0	0		0	1	11 11.0	11 0	1
12/15	Chi	1	6	6.0	6	0	0	0		0:0	0		0	1	5 5.0	5	0 : 2	19 9.5	11	0	0	0	0	i
12/23 at	Min	1	2	2.0	2	0	0	0		0 ; 0	0		0	0	0		0 ; 0	0		0	0	0	0	i
12/29 at	Det	0	0			0	1	12 12.0	12	0:0	0		0	2	9 4.5	9	0:1	6 6.0	6	0	2	11 5.5	7 0	<u></u>
SEASON		7	57	8.1	19	0	8	99 12.4	25	1 2	35 17.5	23	1	8	65 8.1	28	0 23	201 8.7	31	2	11	86 7.8	22 0	1_

RECEI	VINC	<u>à</u> A.	Jon	es								J.\	Willia	ams							:	D.	Vitale)							
		Fir	st H	alf			Se	con	d Hal	f/OT		: Fi	rst H	alf			Se	con	d Ha	If/OT	- :	Fir	st Ha	alf			Se	con	d Ha	If/OT	Γ
		No	Yds	Avg	Lg	TD	No	Yds	Avg	Lg	TD	No	Yds	Avg	Lg	TD	No	Yds	Avg	Lg	TD :	No	Yds /	Avg	Lg	TD	No	Yds	Avg	Lg	TD
9/5 at	Chi	1	0	0.0	0	0	0	0			0	: 2	15	7.5	10	0	0	0			0:	0	0			0	0	0			0
9/15	Min	3	19	6.3	7	0	1	15	15.0	15	0	: 2	9	4.5	15t	1	1	4	4.0	4	0 :	0	0			0	0	0			0
9/22	Den	1	4	4.0	4	0	0	0			0	: 0	0			0	2	27	27.0	17	0 :	0	0			0	1	27	27.0	27	0
9/26	Phi	0	0			0	6	37	6.2	14	0	: 1	0	0.0	0	0	0	0			0 :	0	0			0	2	15	7.5	8	0
10/6 at	Dal	4	48	12.0	22	0	3	27	9.0	12	0	:			(1	nactiv	e)				:	0	0			0	1	9	9.0	9	0
10/14	Det	3	13	4.3	9	0	1	0	0.0	0	0	: 3	28	9.3	16	1	¹ 1	4	4.0	4	0 :	0	0			0	0	0			0
10/20	Oak	3	29	9.7	21t	1	- 1	4	4.0	4	0	: 3	18	6.0	9	1	1	8	8.0	8	0 :	2	43 2	21.5	22	0	0	0			0
10/27 at	KC	4	73	18.3	50	1	3	86	28.7	67t	1	2	11	5.5	7	0	1	3	3.0	3	1 :	0	0			0	0	0			0
11/3 at	LAC	2	1	-1.0	-1	0	0	0			0	: 1	6	6.0	6	0	5	33	6.6	10t	1:	0	0			0	0	0			0
11/10	Car	0	0			0	0	0			0	: 0	0			0	0	0			0 :	0	0			0	0	0			0
11/24 at	SF	0	0			0	0	0			0	: 3	1	0.3	4	0	4	34	8.5	15	0:	0	0			0	1	3	3.0	3	0
12/1 at	NYG	2	11	5.5	7	0	2	2	1.0	5	0	1	6	6.0	6	0	3	20	6.7	10	0 :	0	0			0	0	0			0
12/8	Was	2	12	6.0	9	0	4	46	11.5	25	0	: 0	0			0	0	0			0 :	0	0			0	0	0			0
12/15	Chi	0	0			0	0	0			0	: 1	7	7.0	7	0	0	0			0 :	0	0			0	0	0			0
12/23 at	Min	2	6	3.0	3	0	0	0			0	: 2	19	9.5	11	0	0	0			0 :	0	0			0	0	0			0
12/29 at	Det	1	12	12.0	12	0	1	31	31.0	31	0	:			(1	nactiv	e)				:				(Inactiv	e)				
SEASON		27	226	8.4	50	2	22	248	11.3	67	1	21	120	5.7	16	3	18	133	7.4	17	2	2	43	21.5	22	0	5	54	10.8	27	0

RECEI	VINC	<u>3</u> J.K	Cum	erow	,							Α.	Lazaı	d							
		Fire	st Ha	alf			Se	conc	l Hal	f/OT		: Fi	st Ha	alf			Se	cond	Half/0	TC	
		No Y	Yds	Avg	Lg	<u>TD</u>	No	<u>Yds</u>	Avg	<u>Lg</u>	TD	: <u>N</u> c	Yds	Avg	Lg	TD	No	<u>Yds</u>	Avg	<u>Lg</u>	<u>TD</u>
9/5 at	Chi	0	0			0	0	0			0	: 0	0			0	0	0			0
9/15	Min	0	0			0	1	12	12.0	12	0	: 0	0			0	0	0			0
9/22	Den					nactiv						: 0	0			0	0	0			0
9/26	Phi				(1	nactiv	e)					: 0	0			0	0	0			0
10/6 at	Dal	0	0			0	1	9	9.0	9	0	: 0	0			0	0	0			0
10/14	Det	2	17	8.5	10	0	0	0			0	: 0	0			0	4	65	16.3	35t	1
10/20	0ak	1	37	37.0	37t	1	1	17	17.0	17	0	: 2	16	8.0	9	0	1	26	26.0	26	0
10/27 at	KC	2	48	24.0	34	0	0	0			0	: 3	20	6.7	9	0	2	22	11.0	14	0
11/3 at	LAC	0	0			0	0	0			0	: 0	0			0	3	44	14.7	17	0
11/10	Car	1	11	11.0	11	0	1	12	12.0	12	0	: 2	21	10.5	19	0	1	6	6.0	6	0
11/24 at	SF	0	0			0	0	0			0	: 0	0			0	1	7	7.0	7	0
12/1 at	NYG	0	0			0	0	0			0	: 2	80	40.0	43	1	1	23	23.0	23	0
12/8	Was	0	0			0	0	0			0	: 2	19	9.5	17	0	0	0			0
12/15	Chi	0	0			0	1	49	49.0	49	0	: 2	14	7.0	10	0	0	0			0
12/23 at	Min	0	0			0	0	0			0	: 2	21	10.5	15	0	3	24	8.0	10	0
12/29 at	Det	0	0			0	1	7	7.0	7	0	: 0	0			0	4	69	17.3	28t	1
SEASON		6	113	18.8	37t	1	6	106	17.7	49	0	; 1	5 191	12.7	43	1	20	286	14.3	35t	2

		M.	Adan	ns			. J.	Alex	ander		:	A.A	١mo	s			K.C	lark	(D.L	owry	/		:	B.W	larti	nez		
9/5 at	t Chi	<u>UT</u>	<u>A</u> 2	<u>Sk</u> 0-0	<u>Int</u> 0	<u>PD</u> 0	<u>U</u> 2		<u>Sk</u> 0-0	<u>Int</u> 0	<u>PD</u> :	<u>UT</u> 3	<u>A</u>	<u>Sk</u> 0-0	<u>Int</u> 1	<u>PD</u>	<u>UT</u> 3	A 5	<u>Sk</u> 0.5-0	<u>Int</u> 0	PD 0	<u>UT</u> 1	<u>A</u> 3	<u>Sk</u> 0-0	<u>Int</u> 0	PD 0	<u>UT</u>	<u>A</u> 7	<u>Sk</u> 1-6	<u>Int</u> 0	PD 0
9/15	Min	1	0	0-0	0	0	: 3	2	0-0	0	4 :	4	0	0-0	0	0	4	3	1-7	0	0	1	2	0-0	0	0:	14	3	0-0	0	0
9/22	Der	l	(1	nactive)		: 6	0	0-0	0	2:	7	3	0-0	0	0	3	3	0-0	0	0	: 5	4	0-0	0	0:	10	5	0-0	0	0
9/26	Phi		(1	nactive)		: 1	1	0-0	0	0 :	5	2	0-0	0	0	3	4	0-0	0	0	: 3	0	0-0	0	0:	13	4	0-0	0	0
10/6 at	t Dal	2	0	0-0	0	0	: 2	1	0-0	1	3:	4	0	0-0	0	0	0	3	0-0	0	0	: 2	0	0-0	0	0:	8	3	0-0	0	0
10/14	Det	0	0	0-0	0	1	: 2	0	0-0	0	2:	2	2	0-0	0	0	2	0	0-0	0	0	: 4	0	0-0	0	0:	4	2	0-0	0	0
10/20	Oak	3	1	0-0	0	0	: 1	2	0-0	0	0:	5	1	0-0	0	2	5	4	0-0	0	0	: 2	0	0-0	0	0:	10	10	0-0	0	0
10/27 at	t KC	0	0	0-0	0	1	: 4	1	0-0	0	1:	4	3	0-0	0	1	3	1	0-0	0	0	: 2	1	0-0	0	0:	4	5	0-0	0	0
11/3 at	t LAC	5	0	0-0	0	0	: 1	1	0-0	0	1:	7	0	0-0	0	0	3	1	0-0	0	0	: 0	3	0-0	0	0:	8	5	0-0	0	0
11/10	Car	0	1	0-0	0	1	: 5	2	0-0	0	1:	3	4	0-0	0	1	3	2	0-0	0	0	3	2	0-0	0	0:	8	4	0-0	0	0
11/24 at	t SF	0	1	0-0	0	0	: 0	3	0-0	0	1:	3	1	0-0	0	0	3	0	0-0	0	0	: 1	1	0-0	0	0:	5	3	1-7	0	0
12/1 at	t NY	3 1	0	0-0	0	0	: 2	0	0-0	0	1:	5	1	0-0	0	1	4	2	0-0	0	0	: 4	2	0-0	0	0:	7	4	0-0	0	0
12/8	Wa	s 0	0	0-0	0	0	: 1	2	0-0	0	1 :	4	3	1-4	1	2	2	4	1.5-14.5	0	0	: 1	4	0-0	0	0:	10	6	0-0	0	1
12/15	Chi	0	0	0-0	0	0	: 6	2	0-0	1	2:	3	0	0-0	0	0	6	0	2-9	0	0	. 0	1	0-0	1	1:	10	5	0-0	0	1
12/23 at	t Mir	0	0	0-0	0	0	: 2	0	0-0	0	1:	1	0	0-0	0	0	3	4	1-6	0	0	. 2	5	0-0	0	1:	4	4	0-0	0	0
12/29 at		0	Ō	0-0	0	Ō	: 3	1	0-0	Ō	1:	4	1	0-0	Ō	0	5	1	0-0	Ō	Ō	2	ĺ	0-0	0	0:	6	6	1-7	Ĭ.	1
SEASO	N	14	5	0-0	0	3	: 41	22	0-0	2	23:	64	23	1-4	2	8	52	37	6-36.5	0	0	: 33	29	0-0	1	2	127	76	3-20	1	3
CAREE	R	32	18 1	.5-3.5	0	3	: 102	37	0.5-3	3	38	308	84	3-13	5	25	151	1221	16.5-106	0	5	105	66	7-63	1	9:	383	187	10-67	3	23

		D.S	ava	ge			: P.	Smi	th		:	z.s	mit	h		:	Tr.\	Villia	ams			Т.В	row	n		:	O.B	urks	3		
0.15	٠.	<u>UT</u>	A	Sk		PD	<u>ַ</u>		Sk	<u>Int</u>	PD:	<u>UŢ</u>	A	Sk	<u>Int</u>	PD	<u>UT</u>	A		<u>Int</u>	<u>PD</u>	<u>Π</u>	$\frac{\mathbf{A}}{2}$	<u>Sk</u> 0-0		PD:	<u>UT</u>	<u>A</u> ,		<u>Int</u>	PD
	Chi	3	Ü	0-0	0	1		5	1.5-11	Ü	1 :	4	1	1-1	0	0 :	3	0	0-0	U	2	. 2	2		0	0 :			nactive)		
	Min	6	1	0-0	0	2	: 3	1	0-0	1	1:	3	4	0-0	0	0 :	0	0	0-0	0	0	: 0	0	0-0	0	0:		(1	nactive)		
9/22	Den	5	2	0-0	1	1	: 4	- 2	3-23	0	0:	2	3	2-22	0	0 :	0	2	0-0	0	0	: 0	0	0-0	0	0:		(1	nactive)		
9/26	Phi	3	0	0-0	0	0	: 1	2	0-0	0	0 :	0	1	0-0	0	0 :	1	2	0-0	0	0	. 0	0	0-0	0	0 :		(1	nactive)		
10/6 at	Dal	0	4	0-0	0	0	: 3	1	1-3	0	0:	3	1	2-19	0	0:	- 1	3	0-0	0	2	:	(lı	nactive)		:	1	1	0-0	0	0
10/14	Det		(1)	nactive)			: 2	3	1.5-12.5	0	0:	3	4	1-5	0	0 :	1	1	0-0	0	1	:	ίl	nactive)		:	1	1	0-0	0	0
	Oak			nactive)			: 1	1	0-0	Ō	0:	2	2	0-0	0	0 :	0	0	0-0	Ō	0	: 0	0	0-0	0	0:	1	2	0-0	Ō	Ō
	KC	5	0	0-0	0	0	: 4	. 1	0-0	Ō	0:	2	1	2-18	0	0 :	1	1	0-0	Ō	Ō	: 0	Ō	0-0	0	0:	0	0	0-0	Ō	Ō
	LAC	3	1	0-0	ñ	ñ	: 6	3	1-9	ñ	0:	5	5	0.5-1	ñ	0 :	1	5	0-0	ñ	ñ	3	2	0-0	Ō	0:	Ô	Ō	0-0	Ō	Ô
	Car	1	3	0-0	ñ	1	: 7	2	2-18	n	0:	1	1	0-0	n	ň:	2	n	0-0	1	1	: ñ	n	0-0	n	'n:	ñ	n	0-0	n	n
	SF	7	2	0-0	n	'n	: '	2	0.5-4.5	0	n:	5	2	1.5-14.5	n	n :	<u>ر</u>	2	0-0	'n	4	. n	n	0-0	n	0:	0	n	0-0	n	0
		4	4		4	4	: 4	. 4		0	0:	0	2		0	0:	0	2		4	2	: "	U /I.		U	٠:	4	0		0	0
	NYG	2	ı	0-0	ı	ı	: !		0-0	U	0 :	2	2	0-0	U	Ŭ:	U	3	0-0	ı	2	:		nactive)		:	ı	U	0-0	U	U
	Was	1	0	0-0	0	0	: 2	1	1-5	0	0:	4	1	0-0	0	0 :	1	2	0-0	0	0	:		nactive)		:	0	0	0-0	0	0
12/15	Chi	2	1	0-0	0	1	: 2	4	0-0	0	0 :	- 1	2	0-0	0	0 :	4	0	0-0	0	1	:	(lı	nactive)		- :	0	0	0-0	0	0
12/23 at	Min	1	2	0-0	0	0	: 1	3	0.5 - 2	0	0:	6	2	3.5-32	0	0 :	1	2	0-0	0	1	:	(lı	nactive)		:	0	0	0-0	0	0
12/29 at	Det	2	3	0-0	0	0	: (1	0-0	0	1 :	1	2	0-0	0	0 :	2	0	0-0	0	0	:	(Not \	with Tea	m)	:	0	0	0-0	0	0_
SEASON		41	20	0-0	2	7	: 42	2 33	12-88	1	3:	44	34	13.5-112.5	0	0 :	18	23	0-0	2	11	: 5	4	0-0	0	0:	4	4	0-0	0	0
CAREER		41	20	0-0	2	7	: 14	93	36.5-269	.5 5	16	110	77 :	32-229	0	5 :	553	154 4	.5-29.5	34	181	31	8	0-0	0	5 :	17	7	0-0	0	0

			K.Ki	ing			:	K.I	ack	rell		:	R.G	ary			;	В.0	300	dson		:	J.Ja	acks	on		:	T.La	anca	aster		
9/5 a	at	Chi	<u>UT</u> 5	<u>A</u>	<u>Sk</u> 1-2	<u>Int</u> 0	<u>PD</u>	<u>UT</u> 1	<u>A</u>	<u>Sk</u> 0-0	<u>Int</u> 0	PD :	<u>UT</u>	<u>A</u>	<u>Sk</u> 0-0	<u>Int</u> 0	PD 0	<u>UT</u>	<u>A</u>	<u>Sk</u> 0-0	<u>Int</u> 1	PD : 1	UT 0	<u>A</u>	<u>Sk</u> 0-0	<u>Int</u> 0	PD :	<u>UT</u>	<u>A</u>	<u>Sk</u> 0-0	<u>Int</u> 0	PD 0
9/15		Min	0	2	0-0	1	1 :	0	1	0-0	0	0:	0	1	0-0	0	0	2	3	0-0	0	0 :	0	0	0-0	0	0 :	1	0	0-0	0	0
9/22		Den	8	0	0-0	0	0	1	1	0-0	0	0:	1	5	1-7	0	0	1	4	0-0	0	0:	0	2	0-0	0	0:	4	4	0-0	0	0
9/26		Phi	1	0	0-0	0	4	0	0	0-0	0	0:	0	2	0-0	0	0	2	0	0-0	0	1 :	0	0	0-0	0	0 :	0	2	0-0	0	0
10/6 a	at	Dal	5	1	0-0	1	2	0	1	0-0	0	0 :	2	2	0-0	0	0	3	1	0-0	0	0 :	0	0	0-0	0	0 :	1	1	0-0	0	0
10/14		Det	2	2	0-0	0	1:	2	1 0).5-4.5	0	0:	0	0	0-0	0	0	4	3	0-0	0	0 :	0	0	0-0	0	0 :	0	2	0-0	0	0
10/20		0ak	1	4	0-0	1	1 :	1	2	0-0	0	0 :	1	3	0-0	0	0	0	4	0-0	0	0 :	0	0	0-0	0	0 :	2	1	0-0	0	0
10/27 a	at	KC	4	0	0-0	0	0	1	1	0-0	0	0:	1	0	0-0	0	0	0	0	0-0	0	0 :	0	0	0-0	0	0:	0	1	0-0	0	0
11/3 a	at	LAC	2	0	0-0	0	1 :	2	2	0-0	0	0 :	2	1	0-0	0	0	2	0	0-0	0	0 :		(li	nactive)		:	0	1	0.5-1	0	0
11/10		Car	5	1	0-0	0	3	0	2	0-0	0	0:	0	0	0-0	0	0	2	2	0-0	0	0:		(lı	nactive)		:	1	1	1-8	0	0
11/24 a	at	SF	3	1	0-0	0	0 :	0	1	0-0	0	0:	0	0	0-0	0	0	1	1	0-0	0	0 :	0	0	0-0	0	0 :	0	0	0-0	0	0
12/1 a	at	NYG	2	0	0-0	1	2	1	2	0-0	0	0:	1	0	0-0	0	0	2	1	0-0	0	0:	1	0	0-0	0	0:	1	1	0-0	0	0
12/8		Was		(In	nactive)		:	0	3 0	1.5-5.5	0	0:	3	0	0-0	0	0	2	2	0-0	0	0 :	1	0	0-0	0	0 :	4	3	0-0	0	0
12/15		Chi	2	0	0-0	0	0	0	0	0-0	0	0 :	3	0	1-6	0	0		(Inactive)		:	0	0	0-0	0	0 :	4	0	0-0	0	0
12/23 a	at	Min	3	2	0-0	1	1	2	1	0-0	0	0:	0	2	0-0	0	0	3	0	0-0	0	0 :	0	0	0-0	0	0 :	1	0	0-0	0	0
12/29 a	at	Det	2	1	0-0	0	1	2	1	0-0	0	0:	0	0	0-0	0	0	0	0	0-0	0	0 :	0	0	0-0	0	0 :	0	0	0-0	0	0
SEASC	NC		45	14	1-2	5	18	13	20	1-10	0	0:	14	16	2-13	0	0	24	21	0-0	0	1	2	2	0-0	0	0 :	19	17	1.5-9	0	0
CAREE	ER		84	28	1-2	6	29	82	4716	6.5-106.5	0	3	14	16	2-13	0	0	105	55	0.5-4	1	7 :	39	24	0-0	0	13 :	40	29	1.5-9	0	0

		WR	edn	nond				Sulli	van			K.K	(akı	<u> </u>			R.Greene	l C:	amr	bell		i
													-									:
9/5 at	Chi	<u>UT</u>	<u>A</u>	<u>Sk</u> 0-0	<u>Int</u> 0	PD 0	: UT	<u>A</u>	<u>Sk</u> 0-0	<u>Int</u> 0	PD 3	<u>UT</u>	A (<u>Sk</u> Inactive	<u>Int</u>	PD	<u>UT A Sk Int PD</u>	<u>UT</u> (. <u>A</u> Rese	Sk ! erve/PUI		<u>PD</u> :
9/15	Min	0	0	0-0	0	0	: 0	0	0-0	0	0		į	Inactive	()		0 1 0-0 0 0	Ì	Rese	rve/PUI	P)	:
9/22	Den	2	2	0-0	0	0	: 0	0	0-0	0	0	0	0	0-0	0	0	(Injured Reserve)	Ì	Rese	rve/PUI	P)	:
9/26	Phi	7	1	0-0	0	0	: 0	0	0-0	0	0	0	0	0-0	0	0	(Injured Reserve)	į	Rese	rve/PUI	P)	:
10/6 at	Dal	5	0	0-0	0	0	: 2	1	0-0	1	1	0	0	0-0	0	0	(Injured Reserve)	(Rese	rve/PUI	P)	:
10/14	Det	1	1	0-0	0	1	2	0	0-0	0	0	0	0	0-0	0	0	(Injured Reserve)	(Rese	rve/PUI	P)	:
10/20	0ak	6	2	0-0	0	0	: 2	0	0-0	0	0	2	0	0-0	0	0	(Injured Reserve)	(Rese	rve/PUI	P)	:
10/27 at	KC	0	0	0-0	0	0	: 0	0	0-0	0	1	0	0	0-0	0	0	(Injured Reserve)	(Rese	rve/PUI	2)	:
11/3 at	LAC	2	1	0-0	0	0	: 1	3	0-0	0	0	1	3	0-0	0	0	(Injured Reserve)	(Rese	rve/PUI	P)	:
11/10	Car	0	0	0-0	0	0	: 0	0	0-0	0	0	1	0	0-0	0	0	(Injured Reserve)	5	1	0-0	0	0 :
11/24 at	SF		(Ir	nactive))		: 2	2	0-0	0	0	0	1	0-0	0	0	(Injured Reserve)	1	1	0-0	0	0 :
12/1 at	NYG		(Ir	nactive))		: 2	1	0-0	0	1	1	0	0-0	0	0	: (Injured Reserve)	0	3	0-0	0	0 :
12/8	Was	0	0	0-0	0	0	: 2	0	0-0	0	1	1	0	0-0	0	0	(Injured Reserve)	1	0	0-0	0	0 :
12/15	Chi	0	0	0-0	0	0	: 2	1	0-0	0	1 :	0	0	0-0	0	0	(Injured Reserve)	1	1	0-0	0	0:
	Min	0	0	0-0	0	0	: 0	0	0-0	0	1	0	0	0-0	0	0	(Injured Reserve)	0	0	0-0	0	0 :
12/29 at	Det		(Ir	nactive))		: 2	1	0-0	0	2 :	<u> 1</u>	0	0-0	0	0	(Injured Reserve)	1	0	0-0	0	0:
SEASON		23	7	0-0	0	1	: 17	9	0-0	1	8	7	4	0-0	0	0	4 3 0-0 0 1	9	6	0-0	0	0
CAREER		23	7	0-0	0	1	26	13	0-0	1	9	7	4	0-0	0	0	6 4 1-12 0 2	76	27	0-0	0	2

DEFENSIVE FUMBLE STATISTICS

FORCED FUMBLES (12)

K.Clark - (1) vs. Minnesota, Sept. 15 (K.Cousins)
D.Savage - (1) vs. Minnesota, Sept. 15 (K.Cousins)
T.Williams - (1) vs. Minnesota, Sept. 15 (S.Diggs)
P.Smith - (1) vs. Denver, Sept. 22 (J.Flacco)
J.Alexander - (1) vs. Denver, Sept. 22 (N.Fant)
K.King - (1) at Dallas, Oct. 6 (T.Austin) B.Martinez - (1) vs. Oakland, Oct. 20 (D.Carr) T.Lancaster - (1) at Kansas City, Oct. 27 (L.McCoy) I.Campbell - (1) vs. Carolina, Nov. 10 (C.McCaffrey) Z.Smith - (1) vs. Washington, Dec. 8 (A.Peterson) D.Savage - (1) vs. Washington, Dec. 8 (C.Thompson) C.Sullivan - (1) vs. Chicago, Dec. 15 (J.Horsted)

PUMBLE RECOVERIES (7)

D.Lowry - (1) vs. Minnesota, Sept. 15 (K.Cousins)
Tr.Williams - (1) vs. Minnesota, Sept. 15 (S.Diggs)
R.Gary - (1) vs. Denver, Sept. 22 (J.Flacco)
J.Alexander - (1) vs. Denver, Sept. 22 (N.Fant)
T.Lancaster - (1) at Kansas City, Oct. 27 (L.McCoy)
M.Adams - (1) vs. Carolina, Nov. 10 (K.Allen)
Tr.Williams - (1) vs. Chicago. Dec. 15 (J. Horsted) Tr.Williams - (1) vs. Chicago, Dec. 15 (J.Horsted)

QUARTERBACK SACKS (41-295)

```
9/5
9/15
                                                 P.Smith 1.5-11, K.King 1-2, B.Martinez 1-6, Z.Smith 1-1, K.Clark 0.5-0
                     Chicago:
                                       (1-7)
(6-52)
                     Minnesota:
                                                 K.Clark 1-7
9/22
                     Denver:
                                                P.Smith 3-23, Z.Smith 2-22, R.Gary 1-7
9/26
                     Philadelphia:
                                       (0-0)
                                                 None
                                       (3-22)
(3-22)
                                                 Z.Smith 2-19, P.Smith 1-3
10/6
                     Dallas:
            at
10/14
                     Detroit:
                                                 P.Smith 1.5-12.5, Z.Smith 1-5, K.Fackrell 0.5-4.5
10/20
                     Oakland:
                                       (0-0)
10/27
                     Kansas City:
                                       (2-18)
                                                 Z.Smith 2-18
            at
                                                 P.Smith 1-9, T.Lancaster 0.5-1, Z.Smith 0.5-1. P.Smith 2-18, T.Lancaster 1-8.
11/3
                     L.A. Chargers:
                                       (2-11)
            at
                                       (3-26)
(3-26)
11/10
                     Carolina:
11/24
            at
                     San Francisco:
                                                 Z.Smith 1.5-14.5, B.Martinez 1-7, P.Smith 0.5-4.5
12/1
                     N.Y. Giants:
                                       (0-0)
            at
                                       (4-29)
(3-15)
                     Washington:
12/8
                                                 K.Clark 1.5-14.5, A.Amos 1-4, P.Smith 1-5, K.Fackrell 0.5-5.5
12/15
                     Chicago:
                                                 K.Clark 2-9, R.Gary 1-6
12/23
                                       (5-40)
                                                 Z.Smith 3.5-32. K.Clark 1-6, P.Smith 0.5-2
            at
                     Minnesota:
12/29
                     Detroit:
                                       (1-7)
                                                 B.Martinez 1-7
SEASON TOTALS: (41-295): Z.Smith 13.5-112.5, P.Smith 12-88, K.Clark 6-36.5, B.Martinez 3-20, R.Gary 2-13, T.Lancaster 1.5-9, A.Amos 1-4, K.Fackrell 1-10,
  K.King 1-2.
```

QUARTERBACK HITS (155)

```
Z.Smith 6, P.Smith 5, R.Gary 1, D.Lowry 1, D.Savage 1
              at
                           Chicago:
                                                              K.Clark 5, K.Fackrell 3, P.Smith 3, Z.Smith 2, B.Goodson 1, D.Lowry 1
9/15
                          Minnesota:
                                                  (15)
9/22
9/26
                                                              K.Fackrell 2, Z.Smith 2, K.Clark 1, R.Gary 1, D.Lowry 1, P.Śmith 1
P.Smith 3, D.Lowry 2, Z. Smith 1, Tr.Williams 1
Z.Smith 6, K.Clark 5. P.Smith 4, K.Fackrell 3, A.Amos 1, D.Lowry 1
                           Denver:
                           Philadelphia:
10/6
                          Dallas:
                                                  (20)
              at
                                                              Z.Smith 3, K.Fackrell 1, P.Smith 1, Tr.Williams 1 P.Smith 1, Z.Smith 1
10/14
                           Detroit:
10/20
10/27
                          Oakland:
                          Kansas City:
                                                              Z.Smith 3, K.Fackrell 2, D.Lowry 2, P.Smith 2, K.Clark 1, R.Gary 1
              at
                                                  (11)
                                                              K.Clark 2, Z.Smith 2, K.Fackrell 1, D.Lowry 1
Z.Smith 8, K.Clark 4, K.Fackrell 2, P.Smith 2, M.Adams 1, T.Lancaster 1
11/3
              at
                           L.A. Chargers:
11/10
                          Carolina:
                                                  (18)
                                                             Z.Smith 1, K.Fackrell 1, Z.Smith 1
Z.Smith 6, K.Clark 2, K.Fackrell 2, P.Smith 2, R.Gary 1
P.Smith 3, Z.Smith 2, K.Clark 1, R.Gary 1
11/24
12/1
                          San Francisco:
              at
                                                  (3)
                          N.Y. Giants:
                                                  (13)
              at
12/8
                          Washington:
12/15
                          Chicago:
                                                  (9)
                                                              K.Clark 2, Z.Smith 2, M.Adams 1, K.Fackrell 1, R.Gary 1, P.Smth 1, C.Sullivan 1 K.Clark 4, K.Fackrell 2, Z.Smith 2, R.Gary 1, P.Smith 1
                          Minnesota:
12/23
                                                  (10)
              at
                                                              Z.Smith 4, K.Fackrell 1, B.Martinez 1
12/29
                           Detroit:
SEASON TOTALS: (155): Z.Smith 51, P.Smith 29, K.Clark 28, K.Fackrell 21, D.Lowry 9, R.Gary 7, M.Adams 2, Tr.Williams 2, A.Amos 1, B.Goodson 1,
```

T.Lancaster 1, B.Martinez 1, D.Savage 1, C.Sullivan 1

PASSES DEFENSED (89)

9/5	at	Chicago:	(9)	J.Alexander 2, Tr.Williams 2, A.Amos 1, R.Greene 1, K.King 1, D.Savage 1, P.Smith 1
9/15		Minnesota:	(8)	J.Alexander 4, D.Savage 2, K.King 1, P.Smith 1
9/22		Denver:	(3)	J.Alexander 2, D.Savage 1
9/26		Philadelphia:	(5)	K.King 4, B.Goodson 1
10/6	at	Dallas:	(8)	J.Alexander 3, K.King 2, Tr.Williams 2, C.Sullivan 1
10/14		Detroit:	(6)	J.Alexander 2, M.Adams 1, K.King 1, W.Redmond 1, Tr.Williams 1
10/20		Oakland:	(3)	A.Amos 2, K.King 1
10/27	at	Kansas City:	(4)	M.Adams 1, J.Alexander, A.Amos 1, C.Sullivan 1
11/3	at	L.A. Chargers:	(2)	J.Alexander 1, K.King 1
11/10		Carolina:	(8)	K.King 3, M.Adams 1, J.Alexander 1, A.Amos 1, D.Savage 1, Tr.Williams 1.
11/24	at	San Francisco:	(2)	J.Alexander 1, Tr.Williams 1
12/1	at	N.Y. Giants:	(8)	K.King 2, Tr.Williams 2, J.Alexander 1, A.Amos 1, D.Savage 1, C.Sullivan 1
12/8		Washington:	(5)	A.Amos 2, J.Alexander 1, B.Martinez 1, C.Sullivan 1
12/15		Chicago:	(7)	J.Alexander 2, D.Lowry 1, B.Martinez 1, D.Savage 1, C.Sullivan 1, Tr.Williams 1
12/23	at	Minnesota:	(5)	J.Alexander 1, K.King 1, D.Lowry 1, C.Sullivan 1, Tr.Williams 1
12/29	at	Detroit:	(6)	C.Sullivan 2, J.Alexander 1, K.King 1, B.Martinez 1, P.Smith 1
				K.King 18, Tr.Williams 11, A.Amos 8, C.Sullivan 8, D.Savage 7, M.Adams 3, B.Martinez 3, P.Smith 3, D.Lowry 2,
B.Goo	dson 1,	R.Greene 1, W.Rec	dmond 1	

INDIVIDUAL STATISTICS, SPECIAL TEAMS

PUNTI	NG	J.S	cott					
		No	Yds	Avg	TB	<u>In20</u>	Lg	Bk Net
9/5 at	Chi	9	428	47.6	0	5	63	0 43.6
9/15	Min	8	381	47.6	1	1	59	0 42.0
9/22	Den	4	212	53.0	1	3	66	0 47.3
9/26	Phi	2	83	41.5	0	1	52	0 41.5
10/6 at	Dal	6	297	49.5	0	2	58	0 46.5
10/14	Det	3	155	51.7	0	1	53	0 51.7
10/20	Oak	3	166	55.3	0	1	57	0 39.7
10/27 at	KC	3	106	35.3	0	1	43	0 29.3
11/3 at	LAC	5	188	37.6	0	2	52	0 37.4
11/10	Car	4	141	35.3	0	2	41	0 35.3
11/24 at	SF	6	223	37.2	0	0	41	0 34.8
12/1 at	NYG	3	140	46.7	0	2	47	0 42.7
12/8	Was	4	161	40.3	1	2	44	0 33.8
12/15	Chi	7	250	35.7	0	2	43	0 33.0
12/23 at	Min	5	234	46.8	0	2	60	0 42.2
12/29 at	Det	5	221	44.2	1	2	51	0 38.0
SEASON		77	3386	44.0	4	29	66	0 39.9
CAREER		148	6562	44.3	13	48	67	1 39.3

KIC	<u>(III)</u>	G	M.	Crosby					
				_			Cick		
					_	No.		ТВ	
			FG	PAT	<u>Pts</u>	Ret	<u>TB</u>	<u>Pct</u>	<u>OB</u>
9/5	at	Chi	1/1	1/1	4	0	3	100.0	0
9/15		Min	0/0	3/3	3	0	4	100.0	0
9/22		Den	2/3	3/3	9	1	5	83.3	0
9/26		Phi	2/2	3/3	9	2	3	50.0	1
10/6	at	Dal	2/2	4/4	10	3	4	57.1	0
10/14		Det	3/3	2/2	11	2	3	60.0	0
10/20		Oak	0/0	6/6	6	2	5	71.4	0
10/27	at	KC	1/1	4/4	7	4	2	33.3	0
11/3	at	LAC	1/1	0/0	3	2	1	33.3	0
11/10		Car	1/1	3/3	6	4	1	20.0	0
11/24	at	SF	0/0	0/0	0	0	2	100.0	0
12/1	at	NYG	1/1	4/4	7	6	0	0.0	0
12/8		Was	2/2	2/2	8	1	4	80.0	0
12/15		Chi	0/0	3/3	3	2	2	50.0	0
12/23	at	Min	3/3	0/1	9	0	5	100.0	0
12/29	at	Det	3/4	2/2	11	0	5	100.0	0
SEAS	SEASON			40/41	106	29	49	62.0	1
CAREER 32			/406	588/600	1,575	680	398	36.5	17

ADDITIONAL KICKOFFS:

KICKO	FF	T.Er	vin				T.S	mith			
RETUF	<u>INS</u>	No	Yds	Avg	Lg	TD	<u>No</u>	Yds	Avg	Lg	TD
9/5 at	Chi		(1	Not with	Team)		:	(N	ot with	Гeam)	
9/15	Min		(1	Not with	Team)		:	(N	ot with	Team)	
9/22	Den		(1	Not with	Team)		0	0			0
9/26	Phi		(1	Not with	Team)		: 2	45	22.5	25	0
10/6 at	Dal		(1	Not with	Team)		1	23	23.0	23	0
10/14	Det		(1	Not with	Team)		:	(N	ot with	Гeam)	
10/20	Oak		(1	Not with	Team)		:	(P	ractice S	(quad	
10/27 at	KC		(1	Not with	Team)		:	(Practice Squad)			
11/3 at	LAC		(1	Not with	Team)		: 5	123	24.6	36	0
11/10	Car		(1	Not with	Team)		. 0	0			0
11/24 at	SF		(1	Not with	Team)		2	40	20.0	21	0
12/1 at	NYG		(1	Not with	Team)		3	72	24.0	33	0
12/8	Was	0	0		0	0	:	(N	ot with	Гeam)	
12/15	Chi	2	71	35.5	45	0	:	(N	ot with	Гeam)	
12/23 at	Min	0	0			0	:	(N	ot with	Гeam)	
12/29 at	Det	4	89	22.3	33	0	:	(N	ot with	Гeam)	
SEASON		6	160	26.7	45	0	13	303	23.3	36	0
CAREER		40	876	21.9	45	0	46	1189	25.8	97	0

ADDITIONAL KICKOFF RETURNS: D.Shepherd 9-147, C.Sullivan 3-48, J.Williams 1-9

PUNT		D.S	hephe	rd				T.Erv	/in				
<u>RETUI</u>	<u>RNS</u>	No	<u>Yds</u>	Avg	FC	Lg	TD	<u>No</u>	Yds	Avg	FC	Lg	TD
9/5 at	Chi		(1	nactive)	1			:	(Not wit	h Tean	n) _	
9/15	Min		(Ì	nactive)				:	į (Not wit	h Tean	n)	
9/22	Den	0	0		1		0	:	į	Not wit	h Tean	n)	
9/26	Phi	1	0	0.0	3	0	0	:	ì	Not wit	h Tean	n)	
10/6 at	Dal	0	0		1		0	:	ì	Not wit	h Tean	n)	
10/14	Det	1	-9	-9.0	2	0	0	:	į	Not wit	h Tean	n)	
10/20	Oak	0	0		2		0	:	ì	Not wit	h Tean	n)	
10/27 at	KC	0	0		2		0	:	(Not wit	h Tean	n)	
11/3 at	LAC		(F	ractice	Squad)		:	į	Not wit	h Tean	n)	
11/10	Car		l)	ractice	Squad)		:	ì	Not wit	h Tean	n)	
11/24 at	SF		l)	ractice	Squad)		:	(Not wit	h Tean	n)	
12/1 at	NYG		i)	ractice	Squad)		:	į	Not wit	h Tean	n)	
12/8	Was		l)	ractice	Squad)		4	51`	12.8	2	[′] 18	0
12/15	Chi		l)	ractice	Squad)		: 1	12	12.0	1	12	0
12/23 at	Min			ractice				: 4	26	6.5	4	11	0
12/29 at	Det		l)	ractice	Squad)		: 2	17	8.5	3	16	0
SEASON		2	-9	-4.5	11	0	0	: 11	106	9.6	10	18	0
CAREER		2	-9	-4.5	11	0	0	72	611	8.5	44	57	0

ADDITIONAL PUNT RETURNS: T.Smith 4-0, T.Davis 3-1

ONSIDE KICK RECOVERIES

OWN KICKS (0)

OPPONENT KICKS (0)

SPECIAL TEAMS FUMBLE STATISTICS

FORCED FUMBLES (0)

FUMBLE RECOVERIES (0)

BLOCKED KICKS

PACKERS (1)

BLOCKED PUNTS

BLOCKED FIELD GOALS

BLOCKED PATs

T.Brown - (1) vs. Minnesota, Sept. 15 (D.Bailey)

OPPONENTS (0)

DRIVE STATISTICS

PACKERS SCORING DRIVES (game-by-game)

I AU	veng annu				ic-ny-g	Janics					
<u>Date</u>	<u>Opponent</u>	<u>Plays</u>	<u>Yards</u>		Result	<u>Qtr</u>		<u>uarterback</u>			
9/5	at Chicago	4	74	1:35	TD	2	A.Rodgers 8 pass to J.Graham	A.Rodgers			
9/5	at Chicago	10	73	6:33	FG	4	M.Crosby 39 field goal	A.Rodgers			
9/15	Minnesota	4	75	2:10	TD	1	A.Rodgers 15 pass to J.Williams	A.Rodgers			
9/15	Minnesota	11	63	5:58	TD	1	A.Rodgers 12 pass to G.Allison	A.Rodgers			
9/15	Minnesota	4	33	2:00	TD	2	A.Jones 2 run	A.Rodgers			
9/22	Denver	5	75	2:44	TD	1	A.Rodgers 40 pass to M.Valdes-Scantlin				
9/22	Denver	7	51	2:59	FG	2	M.Crosby 42 field goal	A.Rodgers			
9/22	Denver	2	5	0:21	TD	2	A.Jones 7 run	A.Rodgers			
9/22	Denver	4	37	1:35	TD	3	A.Jones 1 run	A.Rodgers			
9/22	Denver	7	51	2:59	<u>FG</u>	4	M.Crosby 41 field goal	A.Rodgers			
9/26	Philadelphia	5	89	2:18	TD	1	A.Jones 3 run	A.Rodgers			
9/26	Philadelphia	15	78	8:01	FG	2	M.Crosby 30 field goal	A.Rodgers			
9/26	Philadelphia	7	63	3:24	FG	2	M.Crosby 31 field goal	A.Rodgers			
9/26	Philadelphia	7	70	0:50	TD	2	A.Rodgers 19 pass to G.Allison	A.Rodgers			
9/26	Philadelphia	8	72	3:34	TD	3	A.Rodgers 14 pass to J.Graham	A.Rodgers			
10/6	at Dallas	5	47	1:29	TD	1	AJones 18 run	A.Rodgers			
10/6	at Dallas	9	89	5:20	TD	1	A.Jones 3 run	A.Rodgers			
10/6	at Dallas	12	79	6:03	FG	2	M.Crosby 20 field goal	A.Rodgers			
10/6	at Dallas	7	58	3:53	TD	3	A.Jones 5 run	A.Rodgers			
10/6	at Dallas	4	79	2:24	TD	3	A.Jones 1 run	A.Rodgers			
10/6	at Dallas	4	9	2:14	FG TD	4	M.Crosby 38 field goal	A.Rodgers			
10/14	Detroit	14	60	5:57	TD	2	A.Rodgers 5 pass to J.Williams	A.Rodgers			
10/14	Detroit	13	75	4:27	FG	2	M.Crosby 37 field goal	A.Rodgers			
10/14	Detroit	5	48	2:25	FG	3	M.Crosby 48 field goal	A.Rodgers			
10/14	Detroit	7	79 77	3:14	TD TD	4 4	A.Rodgers 35 pass to A.Lazard	A.Rodgers			
10/14	Detroit	14	77	6:46		1	M.Crosby 23 field goal	A.Rodgers			
,	Oakland	6	75	2:39	TD		A.Rodgers 21 pass to A.Jones	A.Rodgers			
10/20 10/20	Oakland Oakland	11 8	82 80	8:06 1:37	TD TD	2 2	A.Rodgers 2 pass to J.Williams	A.Rodgers			
10/20			78		TD		A.Rodgers 37 pass to J.Kumerow	A.Rodgers			
,	Oakland	5 8		2:56	TD	3 3	A.Rodgers 3 run A.Rodgers 3 pass to J.Graham	A.Rodgers			
10/20	Oakland	3	85 80	4:35 1:41	TD	3 4	A.Rodgers 74 pass to M.Valdes-Scantlin	A.Rodgers			
10/20 10/27	Oakland at Kansas City	<u>3</u> 	74	6:17	TD	1	<u> </u>	g A.Rodgers A.Rodgers			
10/27	at Kansas City	4	60	2:02	TD	1	A.Rodgers 4 pass to A.Jones J.Williams 1 run	A.Rodgers			
10/27	at Kansas City	15	72	8:33	FG	3	M.Crosby 35 field goal	A.Rodgers			
10/27	at Kansas City	5	27	2:22	TD	4	A.Rodgers 3 pass to J.Williams	A.Rodgers			
10/27	at Kansas City	2	75	0:59	TD	4	A.Rodgers 67 pass to A.Jones	A.Rodgers			
11/3	at L.A. Chargers	8	24	3:10	FG	3	M.Crosby 54 field goal	A.Rodgers			
11/3	at L.A. Chargers	9	75	5:14	TD	4	A.Rodgers 10 pass to J.Williams	A.Rodgers			
11/10	Carolina	7	75	3:43	TD	1	A.Jones 5 run	A.Rodgers			
11/10	Carolina	6	52	3:20	TD	2	A.Jones 1 run	A.Rodgers			
11/10	Carolina	5	75	3:10	TD	3	A.Jones 13 run	A.Rodgers			
11/10	Carolina	11	51	5:49	FG	3	M.Crosby 47 field goal	A.Rodgers			
11/24	at San Francisco	13	65	3:47	TD	3	A.Rodgers 2 pass to D.Adams	A.Rodgers			
12/1	at N.Y. Giants	7	72	3:54	TD	1	A.Rodgers 8 pass to D.Adams	A.Rodgers			
12/1	at N.Y. Giants	5	66	2:01	TD	i	A.Rodgers 37 pass to A.Lazard	A.Rodgers			
12/1	at N.Y. Giants	7	24	2:36	FG	2	M.Crosby 47 field goal	A.Rodgers			
12/1	at N.Y. Giants	14	75	7:15	TD	4	A.Rodgers 17 pass to D.Adams	A.Rodgers			
12/1	at N.Y. Giants	8	38	3:55	TD	4	A.Rodgers 1 pass to M.Lewis	A.Rodgers			
12/8	Washington	7	50	3:44	TD	1	A.Jones 4 run	A.Rodgers			
12/8	Washington	5	57	3:06	TD	1	A.Rodgers 12 pass to R.Tonyan	A.Rodgers			
12/8	Washington	10	60	4:52	FG	3	M.Crosby 32 field goal	A.Rodgers			
12/8	Washington	14	74	7:24	FG	4	M.Crosby 33 field goal	A.Rodgers			
12/15	Chicago	4	35	2:08	TD	1	A.Rodgers 29 pass to D.Adams	A.Rodgers			
	Chicago	5	73	2:16	TD	3	A.Jones 21 run	A.Rodgers			
	Chicago	5	66	1:57	TD	3	A.Jones 2 run	A.Rodgers			
12/23	at Minnesota	9	49	4:04	FG	1	M.Crosby 42 field goal	A.Rodgers			
12/23	at Minnesota	13	60	6:33	FG	2	M.Crosby 33 field goal	A.Rodgers			
12/23	at Minnesota	8	54	0:55	FG	2	M.Crosby 19 field goal	A.Rodgers			
12/23	at Minnesota	8	53	5:09	TD	3	A.Jones 12 run	A.Rodgers			
12/23	at Minnesota	3	75	1:49	TD	4	A.Jones 56 run	A.Rodgers			
12/29	at Detroit	10	76	2:53	FG	2	M.Crosby 32 field goal	A.Rodgers			
12/29	at Detroit	12	95	5:50	TD	3	A.Rodgers 20 pass to D.Adams	A.Rodgers			
12/29	at Detroit	12	51	4:32	FG	4	M.Crosby 40 field goal	A.Rodgers			
12/29	at Detroit	7	40	2:33	TD	4	A.Rodgers 28 pass to A.Lazard	A.Rodgers			
12/29	at Detroit	8	68	1:20	TD	4	M.Crosby 33 field goal	A.Rodgers			
, _0	. ==:::::	ŭ					. ,, 900.				

Scoring-Drive Length, Regular Season Packers Opponent

		ito i o	Opponent				
Length	TD	FG	TD	FG			
(minus)	0	0	0	1			
0—9	1	1	1	2			
10-19	0	0	1	1			
20-29	1	2	2	1			
30-39	4	0	1	3			
40-49	2	2	2	3			
50-59	5	5	1	7			
60-69	6	4	5	5			
70-79	18	8	16	3			
80-89	6	0	4	1			
90-99	1	0	1	0			
CEACON	44	22	24	27			

Possessions at a glance

		Avg.	*3-Plays	Snaps/
Reg. Season	No.	Snaps	& Out	TD
Packers	177	5.8	41	23.2
Opponent	178	5.6	35	29.4
*_loss if turnove	ar no fir	et downe or eco	ırα	

Game-Opening Drives

			Pa	acker	s	Op	Opponent				
Gam	<u>e</u>		<u>Pts</u>	FD	<u>Yds</u>	Pts	FD	Yds			
9/5	at	Chi	0	0	-10	0	2	12			
9/15		Min	7	3	75	0	3	46			
9/22		Den	7	3	75	0	0	-4			
9/26		Phi	7	3	89	0	1	23			
10/6	at	Dal	0	0	1	0	2	37			
10/14		Det	0	0	6	3	1	69			
10/20		Oak	7	3	75	3	2	56			
10/27	at	KC	7	4	74	0	0	9			
11/3	at	LAC	0	0	-7	3	6	84			
11/10		Car	0	0	7	0	1	23			
11/24	at	SF	0	1	-13	7	1	2			
12/1	at	NYG	7	3	72	0	0	6			
12/8		Was	7	3	50	0	0	-10			
12/15		Chi	0	1	16	0	1	18			
12/23	at	Min	0	0	8	3	0	5			
12/29	at	Det	0	0	2	0	2	31			
SEAS	ON		49	24	520	19	22	407			

Second-Half Opening Drives

	. 3												
			P	acke	rs	0	ppone	ent					
Gam	e		<u>Pts</u>	FD	Yds	Pts Pts	FD	Yds					
9/5	at	Chi	0	1	19	0	0	2					
9/15		Min	0	1	17	0	0	9					
9/22		Den	7	2	37	0	0	12					
9/26		Phi	0	1	20	7	4	76					
10/6	at	Dal	7	4	58	0	0	6					
10/14		Det	3	2	48	0	0	-8					
10/20		Oak	7	3	78	7	5	75					
10/27	at	KC	3	6	72	0	2	16					
11/3	at	LAC	0	0	2	3	2	52					
11/10		Car	7	4	75	0	5	81					
11/24	at	SF	8	6	65	0	0	-13					
12/1	at	NYG	0	1	17	3	2	52					
12/8		Was	3	3	60	0	0	-9					
12/15		Chi	7	3	73	0	1	41					
12/23	at	Min	0	2	21	0	0	7					
12/29	at	Det	0	2	38	0	1	17					
SEAS	ON		52	41	700	20	22	416					

DRIVE STATISTICS

YARDS-GAINED ANALYSIS, REGULAR SEASON

	1st	1st Down		vn 2nd Down		3rd Down		4th Down		Season		By Quarter				By Half						
	<u>Att</u>	<u>Yds</u>	Avg	Att	<u>Yds</u>	Avg	Att	<u>Yds</u>	Avg	<u>Att</u>	<u>Yds</u>	Avg	<u>Att</u>	<u>Yds</u>	Avg	1st	2nd	3rd	<u>4th</u>	1st	2nd	OT
Packers	446	2321	5.2	357	2031	5.7	203	1102	5.4	14	74	5.3	1020	5528	5.4	1397	1375	1410	1346	2772	2756	
Opponents	446	2709	6.1	337	1973	5.9	197	946	4.8	18	14	0.8	998	5642	5.7	1229	1622	1414	1377	2851	2791	

DRIVE ENGINEERING, REGULAR SEASON

	Drives	Drives e	Prives ended by													
<u>QB</u>	Started	TD	FG	MFG	<u>PUNT</u>	BLK	DOWN	TO	SAF	CLK	Yielded					
A.Rodgers	173	44	22	2	76	0	7	13	0	9	376					
T.Boyle	4	0	0	0	1	0	0	0	0	3	0					
Packers	177	44	22	2	77	0	7	13	0	12	376					
Opponents	178	34	27	5	67	0	10	25	0	10	313					

RED-ZONE EFFICIENCY

	Regular Packers	Season Opponent
Times Penetrated Opponent 20	50	48
Total Scores	44	39
Touchdowns	32	24
Field Goals-Attempts	12-12	15-16
Touchdown Percentage	.640	.500
Scoring Percentage	.880	.813
Turnovers	2	5
Downs	1	2
Missed Field Goals	0	1
Time Ran Out	3	1
Ended Not Trying To Score	2	0
Scores From Outside The 20	22	22
Touchdowns	12	10
Field Goals	10	12

AVERAGE FIELD POSITION

	Regular	Season
	<u>Packers</u>	Opponent
Drives Started	177	178
Average Field Position	. GB29	OPP28
Drives Started in Plus Territory	16	14
Scores	9	11
Touchdowns	8	7
Field Goals	1	4
Missed Field Goals	0	1
Blocked Field Goals	0	0
Punts	0	1
Turnovers	0	0
Turnover on Downs	1	1
Ran Out Clock	2	0
Did Not Attempt to Score	4	0
Drives Started Inside Own 20	35	40

GOAL-TO-GO SITUATIONS, REGULAR SEASON

	Summary				GTG Plays						
	Total	TD	Pct	FG	MFG	TO	CLK	DOWN	<u>Plays</u>	TD	Pct
Packers	29	21	.724	4	0	1	2	1	63	21	.333
Opponents	27	16	.593	7	0	2	1	1	66	16	.242

2019 SUPERLATIVES

LONGEST REGULAR-SEASON RETURNS

Packers			
Type	<u>Yards</u>	Opp, Date	<u>Player</u>
Kickoff	45	vs. Chi, Dec. 15	T.Ervin
Interception	39	at Min, Dec. 23	K.King
Interception	37	at Dal, Oct. 6	J.Alexander
Kickoff [*]	36	at LAC, Nov. 3	T.Smith
Kickoff	33	at NYG. Dec. 1	T.Smith
Kickoff	33	at Det. Dec. 29	T.Ervin
Interception	28	at NYG. Dec. 1	D.Savage
Kickoff	27	at LAC, Nov. 3	T.Smith
Kickoff	25	vs. Phi, Sept. 26	T.Smith
Kickoff	24	at LAC. Nov. 3	T.Smith
Kickoff	23	at Dal. Oct. 6	T.Smith
Kickoff	23	at Det. Dec. 29	T.Ervin
Interception	22	at Det. Dec. 29	B.Martinez
Kickoff	21	vs. Det. Oct. 14	D.Shepherd
Kickoff	21	at SF. Nov. 24	T.Smith
Kickoff	20	vs. Phi, Sept. 26	T.Smith
Kickoff	20	at LAC, Nov. 3	T.Smith
Kickoff	20	at NYG, Dec. 1	T.Smith

No. of returns 20-plus yards in length: 18 No. of returns 40-plus yards in length: 1

Onnonent

Opponent			
Type	Yards	Opp, Date	Player
Kickoff	67	vs. Phi, Sept. 26	M.Sanders
Kickoff	60	vs. Den, Sept. 22	D.Spencer
Interception	55	vs. Det, Oct. 14	J.Coleman
Kickoff [*]	36	vs. Car, Nov. 10	D.White
Kickoff	34	vs. Oak, Oct. 20	T.Davis
Punt	32	vs. Oak, Oct. 20	T.Davis
Kickoff	28	at Dal, Oct. 6	T.Pollard
Kickoff	28	vs. Det, Oct. 14	J.Agnew
Kickoff	27	vs. Det, Oct. 14	J.Agnew
Kickoff	27	at KC, Oct. 27	D.Thompson
Kickoff	26	at KC, Oct. 27	M.Hardman
Kickoff	26	vs. Chi, Dec.15	C.Patterson
Fumble	24	at Min, Dec. 23	E.Kendricks
Kickoff	23	at Dal, Oct. 6	T.Pollard
Kickoff	23	at NYG, Dec. 1	C.Latimer
Interception	22	vs. Phi, Sept. 26	N.Bradham
Punt '	22	at Min, Dec. 23	M.Hughes
			-

No. of returns 20-plus yards in length: 21 No. of returns 40-plus yards in length: 3

LONGEST REGULAR-SEASON PLAYS FROM SCRIMMAGE

Packers Opponent					
Yards 74t 67t 59 58 56t 50 49 48 47 46 45 43 42 40t 40	vs. Oak at KC vs. Oak vs. Phi at KC vs. Chi vs. Car at Chi vs. Det vs. Det vs. Was vs. Den	Play A.Rodgers to M.Valdes-Scantling A.Rodgers to A.Jones A.Rodgers to M.Valdes-Scantling A.Rodgers to D.Adams A.Jones run A.Rodgers to A.Jones A.Rodgers to J.Kumerow A.Rodgers to J.Graham A.Rodgers to M.Valdes-Scantling A.Rodgers to M.Valdes-Scantling J.Williams run A.Rodgers to A.Lazard A.Jones run A.Rodgers to M.Valdes-Scantling A.Rodgers to D.Adams	Yards 75t 66 61 58 56 53t 52 48 46 46 45t	Opp. vs. Min vs. Det vs. Min at SF vs. Det at LAC at Dal vs. Den vs. Oak at Dal at LAC vs. Min	Play D.Cook run M.Stafford to K.Golladay K.Cousins to C.Beebe J.Garoppolo to G.Kittle M.Stafford to M.Hall P.Rivers to M.Williams D.Prescott to A.Cooper J.Flacco to C.Sutton D.Prescott to A.Cooper P.Rivers to M.Williams K.Cousins to S.Diggs
Long I 56t 45 42 28 23 21t 21t 18t 17 16 16 15 15 15	at Min vs. Det vs. Was vs. Car vs. Was at SF vs. Chi at Dal vs. Chi at Dal vs. Car vs. Was vs. Min at Dal at Dal at Lat CC vs. Car vs. Car vs. Was vs. Min at Dal at CC vs. Car vs. Car vs. Car vs. Car	A.Jones J.Williams A.Jones A.Jones A.Jones A.Jones A.Jones A.Jones A.Jones A.Jones J.Williams A.Jones	27 42 40 30 27 25 23 20 18 16 16 15 15t 14 14 14	vs. Min D.Coc vs. Oak J.Jacc at Det T.John vs. Phi M.Sar vs. Oak J.Jacc at SF J.Wils vs. Was D.Gui at Det Vs. Car at LAC M.Goi at LAC M.Goi at NYG S.Bari at SF R.Mos vs. Min A.Mat at Dal D.Pres at Min A.Abd vs. Was A.Pete	obs nson nders obs on ce nson zaffrey eler rdon dey stert tison scott ullah
		s yards: 60 s yards: 15		ys 20-plus yards ys 40-plus yards	

MISCELLANEOUS

WEEKLY INACTIVES

9/5	at	Chicago:	O.Burks, K.Hollman, K.Keke, A.Light, C.Madison, D.Shepherd, D.Williams
9/15		Minnesota:	O.Burks, K.Hollman, K.Keke, C.Madison, L.Patrick, D.Shepherd, D.Williams
9/22		Denver:	M.Adams, O.Burks, K.Hollman, J.Kumerow, C.Madison, A.Pankey, D.Williams
9/26		Philadelphia:	M.Adams, O.Burks, K.Hollman, J.Kumerow, C.Madison, A.Pankey, D.Williams
10/6	at	Dallas:	D.Adams, T.Brown, C.Madison, A.Pankey, D.Williams, J.Williams, Ti.Williams
10/14		Detroit:	D.Adams, T.Brown, C.Madison, A.Pankey, D.Savage, R.Tonyan, D.Williams
10/20		Oakland:	D.Adams, R.Grant, C.Madison, A.Pankey, D.Savage, R.Tonyan, Ti.Williams
10/27	at	Kansas City:	D.Adams, R.Grant, K.Hollman, C.Madison, A.Pankey, R.Tonyan, Ti.Williams
11/3	at	L.A. Chargers:	R.Grant, K.Hollman, J.Jackson, C.Madison, A.Pankey, R.Tonyan, Ti.Williams
11/10		Carolina:	R.Grant, K.Hollman, J.Jackson, C.Madison, A.Pankey, R.Tonyan, D.Williams
11/24	at	San Francisco:	R.Grant, K.Hollman, A.Pankey, W.Redmond, J.Sternberger, D.Williams
12/1	at	N.Y. Giants:	T.Brown, R.Grant, K.Hollman, Y.Nijman, A.Pankey, W.Redmond, D.Williams
12/8		Washington:	T.Brown, R.Grant, K.Hollman, K.King, Y.Nijman, A.Pankey, D.Williams
12/15		Chicago:	T.Brown, B.Goodson, R.Grant, K.Hollman, Y.Nijman, J.Veldheer, D.Williams
12/23	at	Minnesota:	T.Brown, R.Grant, K.Hollman, J.Leglue, A.Light, J.Sternberger, D.Williams
12/29	at	Detroit:	R.Grant, J.Leglue, A.Light, W.Redmond, D.Vitale, J.Williams

SEASON TOTALS: K.Hollman (12), D.Williams (12), A.Pankey (11), R.Grant (10), C.Madison (10), T.Brown (6), R.Tonyan (5), D.Adams (4), O.Burks (4), Ti.Williams (4), A.Light (3), Y.Nijman (3), W.Redmond (3), M.Adams (2), J.Jackson (2), K.Keke (2), J.Kumerow (2), J.Leglue (2), D.Savage (2), D.Shepherd (2), J.Sternberger (2), J.Williams (2), B.Goodson (1), K.King (1), L.Patrick (1), J.Veldheer (1), D.Vitale (1).

NON-OFFENSIVE SCORES

REGULAR SEASON Packers (0): Opponent (0):

TIME SPENT IN THE LEAD

			Packers	Packers
Oppo	nent.		In Lead	Trailing
9/5	at	Chi	43:08	6:01
9/15		Min	57:50	0:00
9/22		Den	52:23	0:00
9/26		Phi	22:46	28:42
10/6	at	Dal	53:57	0:00
10/14		Det	0:00	47:19
10/20		Oak	46:36	10:45
10/27	at	KC	30:27	14:25
11/3	at	LAC	0:00	51:56
11/10		Car	39:20	9:18
11/24	at	SF	0:00	58:02
12/1	at	NYG	51:42	0:00
12/8		Was	54:06	0:00
12/15		Chi	49:47	0:00
12/23	at	Min	17:03	37:41
12/29	at	Det	0:00	47:40
SEAS	SON .		8:39:05	5:11:48
SEAS	SON A		32:27	19:29

TWO-POINT CONVERSIONS

REGULAR SEASON

Packers (3-3): A.Rodgers run at LAC (Nov. 3), A.Rodgers-D.Adams pass at SF (Nov. 24), A.Rodgers-G.Allison pass at Min (Dec. 23)

Opponent (0-3):

PENALTIES AND REPLAY CHALLENGES

PENALTY STATISTICS

Regulai	Season
Packers	Opponent

Times Penalized after Offensive Gain	15
Gains Wiped Out, Offensive Penalties 142	265
Touchdowns Cost2	4
Field Goals Cost	1
First Downs Lost9	2
Intentional-Grounding Penalties 1	0
Defensive Pass Interference, Times Flagged3	8
Yards Given Up	158
Defensive 3rd-4th-Down Flags (kept drive alive) . 9	11
Kick/Punt Return Penalties	7
Return Yards Wiped Out	92

Touchdowns nullified — GREEN BAY (2): A.Jones 11-yard run vs. KC (Oct. 27), A.Jones 4-yard run vs. NYG (Dec. 1)

OPPONENTS (3): K.Cousins 3-yard pass to S.Diggs vs. Min (Sept. 15), R.Freeman 18-yard run vs. Den (Sept. 22), K.Cousins 53-yard pass to O.Johnson at Min (Dec. 23)

2019 REGULAR-SEASON REPLAY CHALLENGES

PACKERS (4/8)

Date, Opp.	Initial Ruling	Ruling
9/5, at Chi.	M.Trubisky pass complete (no offensive pass interference)	Upheld
9/5, at Chi.	M.Trubisky pass complete to T.Gabriel	Reversed
9/15, vs. Min.	K.Cousins pass complete to A.Thielen	Upheld
9/22, vs. Den.	J.Flacco pass incomplete (no D.Savage interception)	Reversed
9/26, vs. Phi.	A.Rodgers pass incomplete (no defense pass interference)	Upheld
10/14, vs. Det.	M.Stafford pass complete to K.Johnson	Reversed
10/27, vs. KC	M.Moore pass complete to S.Watkins (first down)	Reversed
12/1, at NYG	D.Jones pass complete to D.Slayton (first down)	Upheld

OPPONENTS (2/8)

Date, Opp.	Initial Ruling	Ruling
9/22, vs. Den.	A.Rodgers pass complete to D.Adams	Upheld
9/26, vs. Phi.	C.Wentz pass incomplete (no defensive pass interference)	Upheld
10/6, at Dal.	D.Prescott pass incomplete to A.Cooper	Reversed
10/20, vs. 0ak.	T.Davis pass interference	Upheld
10/27, vs. KC	A.Rodgers pass complete to J.Kumerow	Upheld
12/15, vs. Chi.	A.Rodgers pass complete to J.Kumerow	Upheld
12/23, at Min.	A.Rodgers pass complete to A.Lazard	Reversed
12/29, at Det.	A.Rodgers pass complete to D.Adams	Reversed

REPLAY ASSISTANT (9/14)

Last two minutes of the half, overtime, turnovers and scoring plays

Date, Opp.	Initial Ruling	Ruling
9/15, vs. Min.	No offensive pass interference on S.Diggs	Reversed
9/26, vs. Phi.	Z.Ertz offensive pass interference	Reversed
9/26, vs. Phi.	C.Wentz fumble	Reversed
10/6, at Dal.	A.Rodgers fumble	Reversed
10/20, vs. 0ak.	D.Carr 2-yd. rush (no fumble)	Reversed
10/20, vs. 0ak.	G.Allison touchdown	Reversed
10/27, at KC	A.Jones touchdown	Reversed
11/10, vs. Car	J.Graham touchdown	Reversed
11/10, vs. Car.	C.McCaffrey down at 1-yard line	Upheld
12/8, vs. Was.	S.Sims fumble	Reversed
12/8, vs. Was.	G.Allison fumble	Reversed
12/15, vs. Chi.	A.Rodgers fumble	Reversed
12/15, vs. Chi.	M.Trubisky pass incomplete (no defensive pass interference)	Upheld
12/23, at Min.	A.Rodgers pass complete to J.Graham (no fumble)	Reversed
12/29, at Det.	A.Lazard touchdown	Upheld

2019 REGULAR-SEASON PENALTIES ACCEPTED (100)

OFFENSE (62)

False Start (20) — A.Rodgers vs. Chi (Sept. 5), T.Davis vs. Chi (Sept. 5), C.Linsley vs. Min (Sept. 15), D.Adams vs. Min (Sept. 15), E.Jenkins vs. Den (Sept. 22), D.Bakhtiari vs. Den (Sept. 22), B.Bulaga vs. Phi (Sept. 26), D.Bakhtiari vs. Phi (Sept. 26), D.Bakhtiari at Dal (Oct. 6), E.Jenkins vs. Det (Oct. 14), B.Turner vs. Oak (Oct. 20), B.Bulaga at LAC (Nov. 3), E.Jenkins at LAC (Nov. 3), D.Bakhtiari at LAC (Nov. 3), J.Graham vs. Car (Nov. 10), J.Williams vs. Car (Nov. 10), D.Bakhtiari at NYG (Dec. 1), M.Lewis vs. Was (Dec. 8), A.Lazard vs. Was (Dec. 8), B.Bulaga at Det (Dec. 29)

Holding (19) — D.Bakhtiari vs. Chi (Sept. 5), D.Bakhtiari vs. Chi (Sept. 5), C.Linsley vs. Den (Sept. 22), J.Graham vs. Den (Sept. 22), D.Bakhtiari at Dal (Oct. 6), E.Jenkins at Dal (Oct. 6), E.Jenkins at Dal (Oct. 6), E.Jenkins at Dal (Oct. 6), D.Bakhtiari vs. Det (Oct. 14), E.Jenkins vs. Det (Oct. 14), G.Allison vs. Det (Oct. 14), D.Bakhtiari at KC (Oct. 27), B.Bulaga vs. Car (Nov. 10), D.Bakhtiari at SF (Nov. 24), E.Jenkins at SF (Nov. 24), E.Jenkins at NYG (Dec. 1), R.Tonyan at NYG (Dec. 1), R.Tonyan at NYG (Dec. 1), B.Bulaga vs. Chi (Dec. 15), D.Vitale at Min (Dec. 23)

Delay of Game (10) — Team vs. Chi (Sept. 5), Team vs. Min (Sept. 15), Team vs. Den (Sept. 22), Team at Dal (Oct. 6), Team at KC (Oct. 27), Team at KC (Oct. 27), Team at LAC (Nov. 3), Team vs. Car (Nov. 10), Team vs. Car (Nov. 10), Team vs. Chi (Dec. 15)

Pass Interference (6) — J.Graham vs. Min (Sept. 15), M.Valdes-Scantling vs. Phi (Sept. 26), J.Kumerow vs. Oak (Oct. 20), A.Lazard vs. Car (Nov. 10), D.Adams at Det (Dec. 29), J.Kumerow at Det (Dec. 29)

Illegal Block (2) — A.Lazard at LAC (Nov. 3), G.Allison at SF (Nov. 24)

Too Many Men on the Field (1) — Team vs. Min (Sept. 15)

Illegal Use of the Hands (1) — D.Bakhtiari vs. Car (Nov. 10)

Illegal Substitution (1) — Team at Det (Dec. 29)

Unsportsmanlike Conduct (1) — D.Adams at SF (Nov. 24)

Intentional Grounding (1) — A.Rodgers vs. Chi (Dec. 15)

DEFENSE (28)

Offsides (4) — K.Clark vs. Det (Oct. 14), T.Brown at LAC (Nov. 3), P.Smith vs. Car (Nov. 10), P.Smith at NYG (Dec. 1)

Neutral-Zone Infraction (4) — Z.Smith vs. Car (Nov. 10), Z.Smith at NYG (Dec. 1), K.Fackrell vs. Was (Dec. 8), P.Smith at Det (Dec. 29)

Unnecessary Roughness (4) — Tr.Williams vs. Chi (Sept. 5), Z.Smith at Dal (Oct. 6), B.Martinez at NYG (Dec. 1), J.Alexander at Det (Dec. 29)

Illegal Use of the Hands (3) — Z.Smith at Dal (Oct. 6), Tr.Williams at KC (Oct. 27), K.King at SF (Nov. 24)

Roughing the Passer (3) — K.Clark vs. Phi (Sept. 26), R.Gary at Dal (Oct. 6), Z.Smith at Det (Dec. 29)

Holding (3) — K.Clark vs. Chi (Sept. 5), K.Clark vs. Min (Sept. 15), Tr.Williams vs. Chi (Dec. 15)

Pass Interference (3) — Tr.Williams vs. Chi (Sept. 5), Tr.Williams vs. Was (Dec. 8), J.Alexander at Det (Dec. 29)

Illegal Substitution (1) — Team vs. Was (Dec. 8)

Face Mask (1) — D.Lowry vs. Phi (Sept. 26)

Too Many Men on the Field (1) — Team vs. Oak (Oct. 20)

Unsportsmanlike Conduct (1) — K.Clark at Dal (Oct. 6)

SPECIAL TEAMS (10)

Holding (3) — J.Jackson vs. Det (Oct. 14), Z.Smith vs. Car (Nov. 10), I.Campbell at Min (Dec. 23)

Player Out of Bounds (1) — T.Brown vs. Chi (Sept. 5)

Illegal Blindside Block (1) — T.Brown vs. Chi (Sept. 5)

Fair-Catch Interference (1) — T.Brown vs. Den (Sept. 22)

Illegal Formation (1) — J.Jackson vs. Den (Sept. 22)

Illegal Double-Team Block (1) — J.Williams at LAC (Nov. 3)

Offsides on Free Kick (1) — T.Brown at LAC (Nov. 3)

Illegal Block Above the Waist (1) — J.Sternberger at Det (Dec. 29)

WEEKLY INDIVIDUAL STATISTICAL LEADERS

REGULAR-SEASON PACKERS WEEKLY LEADERS

							Rush	Receiving									
			Scoring Passing			Carries Yards			Receptions Yards			Tackles (Solo) Sacks					
9/8	at	Chicago:	J.Graham 6	: A.Rodgers	203	: A.Jones	13	: A.Jones		2 tied		M.Valdes-Scantlin	g52	B.Martinez	13 (6)	: P.Smith	1.5
9/15		Minnesota:	3 tied 6	: A.Rodgers	209	: A.Jones	23	: A.Jones	116	D.Adams	7:	D.Adams	106	B.Martinez	17 (14)	: K.Clark	1
9/22		Denver:	A.Jones 12	: A.Rodgers	235	: J.Williams	12	: J.Williams	59	 M.Valdes-Scantling 	g 6:	M.Valdes-Scantlin	g99 :	B.Martinez	12 (8)	P.Smith	3
9/26		Philadelphia:	M.Crosby 9					: A.Rodgers	46	D.Adams	10:	D.Adams	180	B.Martinez	17 (13)	None	
10/6	at	Dallas:		: A.Rodgers				: A.Jones		A.Jones	7:	A.Jones		B.Martinez	11 (8)	. Z.Smith	2
10/14		Detroit:	M.Crosby 11					: J.Williams		: 3 tied		A.Lazard		2 tied	7 (3)	: P.Smith	1.5
10/20		Oakland:	7 tied 6	: A.Rodgers	429	: A.Jones	12	: A.Jones	50	4 tied	4:	M.Valdes-Scantling	133	B.Martinez	20 (10)	None	
10/27	at	Kansas City:		: A.Rodgers				: A.Jones		: A.Jones	7:	A.Jones		B.Martinez	9 (4)	: Z.Smith	2
11/3	at	L.A. Chargers:	J.Williams 6	: A.Rodgers	161	: A.Jones	8	: A.Jones		D.Adams		A.Lazard	44	B.Martinez	13 (8)	: P.Smith	1
11/10		Carolina:		: A.Rodgers				: A.Jones	93	D.Adams			118	B.Martinez	12 (8)	P.Smith	2
11/24	at			: A.Rodgers				: J.Williams		: 2 tied	7:	D.Adams		B.Martinez	8 (5)	: Z.Smith	1.5
12/1	at	N.Y. Giants:	D.Adams 12					J.Williams	41	D.Adams	6	A.Lazard		B.Martinez	11 (7)	None	
12/8		Washington:	M.Crosby 8				16	: A.Jones		: A.Jones		A.Jones	58 :	B.Martinez	16 (10)	: K.Clark	1.5
12/15		Chicago:	A.Jones 12					: A.Jones		D.Adams				B.Martinez	15 (10)	: K.Clark	2
12/23	at	Minnesota:		: A.Rodgers				: A.Jones		D.Adams				2 tied	8	Z.Smith	
12/29	at	Detroit:	M.Crosby 11	: A.Rodgers	323	: A.Jones	25	A.Jones	100	D.Adams	7:	D.Adams	93	B.Martinez	12 (6)	: B.Martine	ez 1

REGULAR-SEASON OPPONENTS WEEKLY LEADERS

9/8 at Chicago: E.Pineiro 3 M.Trubisky 228 D.Montgomery 6 M.Davis 19 T.Cohen 8 A.Robinson 102 K.Fuller 6 (6) Floyd 2 9/15 Minnesota: 2 tied 6 K.Cousins 230 D.Cook 20 D.Cook 154 A.Thielen 5 A.Thielen 75 D.Hunter 9 (6) 2 tied 1 9/26 Philadelphia: J.Howard 18 C.Wentz 160 J.Howard 15 J.Howard 18 C.Sutton 5 C.Sutton 7 Z.Ertz 65 R.McLeod 9 (6) D.Barnett 1 10/6 at Dallas: 4 tied 6 D.Prescott 463 E.Elliott 12 E.Elliott 12 E.Elliott 62 A.Cooper 11 A.Cooper 226 J.Smith 9 (5) 2 tied 1 10/14 Detroit: M.Prater 16 M.Stafford 265 K.Johnson 13 K.Johnson 34 K.Golladay 5 K.Golladay 121 2 tied 7 (5) D.Harrison 1 10/20 Oakland: D.Waller 12 D.Carr 293 J.Jacobs 21 J.Jacobs 124 D.Waller 7 D.Waller 12 T.Whitehead 8 (5) M.Crosby 1 10/27 at Kansas City: 4 tied 6 M.Moore 267 L.McCoy 9 L.McCoy 40 T.Hill 6 T.Hill 6 T.Hill 7 A.Hitchens 7 (2) T.Kpassagnon 2 11/10 Carolina: 2 tied 6 K.Allen 307 C.McCaffrey 108 D.Moore 9 D.Moore 120 E.Reid 8 (4) V.Butker 1
9/15 Minnesota: 2 tied 6 K.Cousins 230 D.Cook 20 D.Cook 20 D.Cook 154 A.Thielen 5 A.Thielen 75 D.Hunter 9 (6) 2 tied 1 9/22 Denver: P.Lindsay 12 J.Flacco 213 P.Lindsay 21 P.Lindsay 21 P.Lindsay 21 P.Lindsay 21 P.Lindsay 21 P.Lindsay 22 D.Cook 23 P.Lindsay 23 P.Lindsay 24 P.Lindsay 25 P.Lindsay 25 P.Lindsay 27 P.Lindsay 27 P.Lindsay 27 P.Lindsay 27 P.Lindsay 27 P.Lindsay 27 P.Lindsay 28 P.Lindsay 29 P.Lindsay 29 P.Lindsay 29 P.Lindsay 29 P.Lindsay 29 P.Lindsay 29 P.Lindsay 28 P.Linds
9/22 Denver: P.Lindsay 12 J.Flacco 213 P.Lindsay 21 P.Lindsay 81 C.Sutton 5 C.Sutton 87 J.Jewell 6 (5) None 9/26 Philadelphia: J.Howard 18 C.Wentz 160 J.Howard 15 J.Howard 87 Z.Ertz 7 Z.Ertz 65 R.McLeod 9 (6) D.Barnett 1 10/6 at Dallas: 4 tied 6 D.Prescott 463 E.Elliott 12 E.Elliott 62 A.Cooper 11 A.Cooper 226 J.Smith 9 (5) 2 tied 1 10/14 Detroit: M.Prater 16 M.Stafford 265 K.Johnson 13 K.Johnson 34 K.Golladay 5 K.Golladay 121 2 tied 7 (5) D.Marrison 1 10/27 At Kansas City: 4 tied 6 M.Moore 267 L.McCoy 9 L.McCoy 40 T.Hill 6 T.Hill 76 A.Hitchens 7 (2) T.Kpassagnon 2 11/3 At L.A. Chargers: M.Badgley 14 P.Rivers 294 M.Gordon 20 M.Gordon 80 H.Henry 7 M.Williams 111 2 tied 5 (5) 2 tied 1.5
9/26 Philadelphia: J.Howard 18 C.Wentz 160 J.Howard 15 J.Howard 87 Z.Ertz 7 Z.Ertz 65 R.McLeod 9 (6) D.Barnett 1 10/6 at Dallas: 4 tied 6 D.Prescott 463 E.Elliott 12 E.Elliott 62 A.Cooper 11 A.Cooper 226 J.Smith 9 (5) 2 tied 1 10/14 Detroit: M.Prater 16 M.Stafford 265 K.Johnson 13 K.Johnson 34 K.Golladay 5 K.Golladay 12 2 tied 7 (7) D.Waller 12 D.Carr 293 J.Jacobs 21 J.Jacobs 124 D.Waller 7 D.Waller 126 T.Whitehead 8 (5) M.Crosby 1 10/27 at Kansas City: 4 tied 6 M.Moore 267 L.McCoy 9 L.McCoy 40 T.Hill 6 T.Hill 76 A.Hitchens 7 (2) T.Kpassagnon 2 11/3 at L.A. Chargers: M.Badgley 14 P.Rivers 294 M.Gordon 20 M.Gordon 80 H.Henry 7 M.Williams 111 2 tied 5 (5) 2 tied 1.5
10/6 at Dállas: 4 tied 6 D.Prescott 463 E.Elliott 12 E.Elliott 62 A.Cooper 11 A.Cooper 226 J.Smith 9 (5) 2 tied 1 10/14 Detroit: M.Prater 16 M.Stafford 265 K.Johnson 34 K.Golladay 5 K.Golladay 121 2 tied 7 (5) D.Harrison 1 10/27 at Kansas City: 4 tied 6 M.Moore 267 L.McCoy 40 T.Hill 7 D.Waller 12 T.Kpasasgnon 2 11/3 at L.A. Chargers: M.Badgley 14 P.Rivers 294 M.Gordon 20 M.Gordon 80 H.Henry 7 M.Williams 111 2 tied 7 (5) D.Harrison 1
10/14 Detroit: M.Prater 16: M.Stafford 265: K.Johnson 13: K.Johnson 34: K.Golladay 5: K.Golladay 121: 2 tied 7 (5) D.Harrison 1 10/20 Oakland: D.Waller 12: D.Carr 293: J.Jacobs 21: J.Jacobs 124: D.Waller 7: D.Waller 126: T.Whitehead 8 (5) M.Crosby 1 10/27 at Kansas City: 4 tied 6: M.Moore 267: L.McCoy 9: L.McCoy 40: T.Hill 7: D.Waller 7: A.Hitchens 7(2) T.Kpassagnon 2 11/3 at L.A. Chargers: M.Badgley 14: P.Rivers 294: M.Gordon 20: M.Gordon 80: H.Henry 7: M.Williams 111: 2 tied 5: 5: 2 tied 1.5
10/20 Oakland: D.Waller 12: D.Carr 293: J.Jacobs 21: J.Jacobs 124: D.Waller 7: D.Waller 126: T.Whitehead 8 (5) M.Crosby 1 10/27 at Kansas City: 4 tied 6: M.Moore 267: L.McCoy 9: L.McCoy 40: T.Hill 6: T.Hill 7: A.Hitchens 7 (2) T.Kpassagnon 2 11/3 at L.A. Chargers: M.Badgley 14: P.Rivers 294: M.Gordon 20: M.Gordon 80: H.Henry 7: M.Williams 111: 2 tied 5 (5) 2 tied 1.5
10/27 at Kansas City: 4 tied 6 M.Moore 267 L.McCoy 9 L.McCoy 40 T.Hill 6 T.Hill 76 A.Hitchens 7 (2) T.Kpassagnon 2 11/3 at L.A. Chargers: M.Badgley 14 P.Rivers 294 M.Gordon 20 M.Gordon 80 H.Henry 7 M.Williams 111 2 tied 5 (5) 2 tied 1.5
11/3 at L.A. Chargers: M.Badgley 14: P.Rivers 294: M.Gordón 20: M.Gordón 80: H.Henry 7: M.Williams 111: 2 tied 5 (5) : 2 tied 1.5
11/10 Carolina: 2 tied 6: K.Allen 307: C.McCaffrey 20: C.McCaffrey 108: D.Moore 9: D.Moore 120: E.Reid 8(4): V.Butker 1
11/24 at San Francisco: C.McLaughlin 13: J.Garoppolo 253: T.Coleman 11: R.Mostert 45: G.Kittle 6: G.Kittle 129: F.Warner 11 (11): A.Armstead 2
12/1 at N.Y. Giants: A.Rosas 7 D.Jones 240 S.Barkley 19 S.Barkley 83 2 tied 6 K.Smith 70 A.Ogletree 9 (5) None
12/8 Washington: 2 tied 6: D.Haskins 170: A.Peterson 20: A.Peterson 76: C.Thompson 7: T.McLaurin 57: 2 tied 7 (6) : 4 tied 1
12/15 Chicago: E.Pineiro 7: M.Trubisky 334: D.Montgomery 14: D.Montgomery 39: A.Miller 9: A.Robinson 125: E.Jackson 6 (6) N.Kwiatkoski 1
12/23 at Minnesota: S.Diggs 6: K.Cousins 122: M.Boone 11: M.Boone 28: A.Abdullah 6: S.Diggs 57: M.Alexander 11 (9) : 3 tied 1
12/29 at Detroit: M.Prater 8 D.Blough 122 K.Johnson 11 T.Johnson 65 K.Golladay 3 K.Golladay 72 R.Melvin 8 (8) W.Harris 1

TURNOVER STATISTICS AND NOTES

TURNOVER ANALYSIS												
	P	acker	s	P	acker	s						
		Take			Give							
	-	Aways	3	1 4	Aways	3	ı		NFC	NFL		
		<u>Fum</u>	<u>Tot</u>	<u>Int</u>	Fum		Diff	<u>Cum</u>	Rank_	Rank		
CHI	1	0	1	0	0	0	+1	+1	6t	11t		
MIN	2	2	4	0	2	2	+2	+3	1	3t		
DEN	-	2	3	0	0	0	+3	+6	1	1		
PHI	0	0	0	1	1	2	-2	+4	2	4t		
DAL	3	0	3	0	0	0	+3	+7	1	1t		
DET		0	0	1	2	3	-3	+4	4	7t		
OAK	1	1	2	0	0	0	+2	+6	1t	3t		
KC	0	1	1	0	0	0	+1	+7	1t	3t		
LAC	0	0	0	0	0	0	0	+7	1t	3t		
CAR	1	1	2	0	0	0	+2	+9	1	3		
BYE	-	-	-	-	-	-	-	+9	1	2t		
SF	0	0	0	0	1	1	-1	+8	2t	4t		
NYG	3	0	3	0	0	0	+3	+11	1t	2t		
WSF		0	1	0	1	1	0	+11	1t	3t		
CHI	2	1	3	0	0	0	+3	+14	1	2		
MIN	1	0	1	1	2	3	-2	+12	2t	3t		
DET	1	0	1	1	0	1	0	+12	2t	3t		
Total	17	8	25	4	9	13	+12	+12	2t	3t		

HOME	GAMES	IN	BOL	D

Takeaway Breakdown	
	Opponent
Total 25	13
Interceptions	4
Fumble Rec 8	9
Points off Turnovers 87	39
Touchdowns	4
Field Goals3	4
Didn't attempt score 2	2

TOUCHDOWN RETURNS
Packers (0):
Opponent (0):

When	Record
+4 turnover margin	
+3 turnover margin	4-0
+2 turnover margin	
+1 turnover margin	
even turnover margin	
-1 turnover margin	0-1
-2 turnover margin	
-3 turnover margin	
-4 turnover margin	0-0
recording 0 takeaways .	
recording 1 takeaway	5-0
recording 2 takeaways .	2-0
recording 3 takeaways .	
recording 4 takeaways .	
recording 5 takeaways .	0-0
recording 0 giveaways .	
recording 1 giveaway	2-1
recording 2 giveaways .	
recording 3 giveaways .	
recording 4 giveaways .	
recording 5 giveaways .	
recording 0 interceptions	
recording 1 interception	
recording 2 interceptions	
recording 3 interceptions	
recording 4 interceptions	
surrendering 0 intercepti	
surrendering 1 intercepti	
surrendering 2 intercepti	
surrendering 3 intercepti	
recovering 0 fumbles	
recovering 1 fumble	
recovering 2 fumbles	
recovering 3 fumbles	
losing 0 fumbles	
	1-2
losing 2 fumbles	
losing 3 fumbles	0-0

2019 RECORD WHEN...

TAKEAWAY SUMMARY (25)

9/5 9/15	at	Chicago: Minnesota:	A.Amos (interception). K.King (interception), D.Lowry (fumble recovery), P.Smith (interception), Tr.Williams (fumble recovery).
9/22		Denver:	J.Alexander (fumble recovery), R.Gary (fumble recovery), D.Savage (interception).
9/26		Philadelphia:	None.
10/6	at	Dallas:	J.Alexander (interception), K.King (interception), C.Sullivan (interception).
10/14		Detroit:	None.
10/20		Oakland:	Fumble out of bounds in end zone, K.King (interception).
10/27	at	Kansas City:	T.Lancaster (fumble recovery).
11/3	at	L.A. Chargers:	None.
11/10		Carolina:	M.Adams (fumble recovery), Tr.Williams (interception).
11/24	at	San Francisco:	None.
12/1	at	N.Y. Giants:	K.King (interception), D.Savage (interception), Tr.Williams (interception).
12/8		Washington:	A.Amos (interception).
12/15		Chicago:	J.Alexander (interception), D.Lowry (interception), Tr.Williams (fumble recovery).
12/23	at	Minnesota:	K.King (interception).
12/29	at	Detroit:	B.Martinez (interception).

<u>SEASON TOTALS</u>: K.King 5 (five interceptions), Tr.Williams 4 (two interceptions, two fumble recoveries), J.Alexander 3 (two interceptions, fumble recovery), A.Amos 2 (two interceptions), D.Lowry 2 (fumble recovery, interception), D.Savage 2 (two interceptions), M.Adams 1 (fumble recovery), R.Gary 1 (fumble recovery), T.Lancaster 1 (fumble recovery), B.Martinez 1 (interception), P.Smith 1 (interception), C.Sullivan 1 (interception), fumble out of bounds in end zone (1).

Note: Only fumbles lost are credited. Fumbles in which the team maintained possession are not included.

GIVEAWAY SUMMARY (13)

9/5	at	Chicago:	None.
9/15		Minnesota:	G.Allison (fumble), A.Rodgers (fumble).
9/22		Denver:	None.
9/26		Philadelphia:	A.Rodgers (fumble), A.Rodgers (interception).
10/6	at	Dallas:	None.
10/14		Detroit:	A.Jones (fumble), A.Rodgers (interception), D.Shepherd (fumble).
10/20		Oakland:	None.
10/27	at	Kansas City:	None.
11/3	at	L.A. Chargers:	None.
11/10		Carolina:	None.
11/24	at	San Francisco:	A.Rodgers (fumble).
12/1	at	N.Y. Giants:	None.
12/8		Washington:	A.Rodgers (fumble).
12/15		Chicago:	None.
12/23	at	Minnesota:	D.Adams (fumble), A.Jones (fumble), A.Rodgers (interception).
12/29	at	Detroit:	A Bodgers (interception)

<u>SEASON TOTALS</u>: A.Rodgers 8 (four fumbles, four interceptions), A.Jones 2 (two fumbles), D.Adams 1 (fumble), G.Allison 1 (fumble), D.Shepherd 1 (fumble).

<u>Takeaway Points</u>

Packers (87)

rackers (or)											
	Date	Opp.	Turnover	Result	Points						
	9/15	vs. Min.	Fumble	TD	7						
	9/22	vs. Den.	Fumble	TD	7						
	9/22	vs. Den.	Fumble	TD	7						
	10/6	at Dal.	Interception	TD	7						
	10/6	at Dal.	Interception	FG	3						
	10/20	vs. Oak.	Fumble	TD	7						
	10/20	vs. Oak.	Interception	TD	7						
	10/27	at KC	Fumble	TD	7						
	11/10	vs. Car.	Fumble	TD	7						
	11/10	vs. Car.	Interception	FG	3						
	12/1	at NYG	Interception	FG	3						
	12/1	at NYG	Interception	TD	7						
	12/23	at Min.	Interception	TD	8						
	12/29	at Det.	Interception	TD	7						

Opponent (39)

Date	Opp.	Turnover	Result	Points
9/15	vs. Min.	Fumble	TD	6
9/26	vs. Phi.	Fumble	TD	7
10/14	vs. Det.	Fumble	FG	3
10/14	vs. Det.	Fumble	FG	3
10/14	vs. Det.	Interception	FG	3
11/24	at SF	Fumble	TD	7
12/23	at Min.	Fumble	FG	3
12/23	at Min.	Interception	TD	7

REGULAR-SEASON PLAYER PARTICIPATION

NFL WEEK	1	2	3	4	5	6	7	8	9	10	12	13	14	15	16	17	— Season Totals —
<u>Player</u>	at CHI	MIN	DEN	PHI	at DAL	DET	OAK	at KC	at LAC	CAR	at SF	at NYG	WSH	CHI	at MIN	at DET	GP GS DNP INA
Adams, Davante Adams, Montravius	WR DE	WR DE	WR INA	WR INA	INA SUB	INA SUB	INA SUB	INA SUB	WR SUB	WR SUB	WR SUB	WR SUB	WR SUB	WR SUB	WR SUB	WR SUB	12 12 0 4 14 2 0 2
Alexander, Jaire	СВ	СВ	СВ	СВ	CB	СВ	CB	СВ	CB	СВ	СВ	СВ	CB	СВ	СВ	СВ	16 16 0 0
Allison, Geronimo	SUB	SUB	SUB	SUB	WR	WR	WR	WR	SUB	WR	WR	SUB	SUB	SUB	SUB	SUB	16 6 0 0
Amos, Adrian Bakhtiari, David	S LT	S LT	S LT	S LT	S LT	S LT	S LT	S LT	S LT	S LT	S LT	S LT	S LT	S LT	S LT	S LT	16 16 0 0 16 16 0 0
Baylis, Evan	PS	PS	SUB	SUB	PS	SUB	SUB	SUB	PS	PS	PS	PS	PS	PS	PS	PS	5 0 0 0
Braden, Ben	 ID	PS	PS	PS	PS	PS	PS	PS	PS	 ID	 ID	 ID			 ID	 ID	0 0 0 0
Bolton, Curtis Boyle, Tim	IR DNP	IR DNP	IR DNP	IR DNP	IR DNP	IR DNP	IR SUB	IR DNP	IR DNP	IR DNP	IR SUB	IR SUB	IR SUB	IR DNP	IR DNP	IR DNP	0 0 0 0 3 0 13 0
Bradley, Hunter	SUB	SUB	SUB	SUB	SUB	SUB	SUB	SUB	SUB	SUB	SUB	SUB	SUB	SUB	SUB	SUB	16 0 0 0
Brown, Fadol Brown, Tony	SUB SUB	SUB SUB	SUB SUB	SUB SUB	INA	INA	SUB	SUB	SUB	SUB	SUB	INA	INA	INA	INA		$\begin{array}{cccccccccccccccccccccccccccccccccccc$
Bulaga, Bryan	RT	RT	RT	RT	RT	RT	RT	RT	RT	RT	RT	RT	RT	RT	RT	RT	16 16 0 0
Burks, Oren	INA	INA	INA	INA	SUB	SUB	SUB	SUB	SUB	SUB	SUB	SUB	SUB	SUB	SUB	SUB	12 0 0 4
Campbell, Ibraheim Carson, Tra	PUP PS	PUP PS	PUP PS	PUP PS	PUP SUB	PUP SUB	PUP	PUP	PUP	SUB	SUB	3S	SUB	3S	SUB	3S	7 3 0 0 2 0 0 0
Clark, Kenny	NT	NT	NT	NT	NT	NT	NT	NT	NT	NT	NT	NT	NT	NT	NT	NT	16 16 0 0
Crosby, Mason	SUB	SUB	SUB	SUB	SUB	SUB	SUB	SUB	SUB	SUB	SUB	SUB	SUB	SUB	SUB	SUB	16 0 0 0
Davis, Trevor Ento, Kabion	SUB PS	SUB PS	PS	PS	PS	PS	PS	PS	PS	PS	PS	PS	PS	PS	PS	PS	$\begin{array}{cccccccccccccccccccccccccccccccccccc$
Ervin, Tyler													SUB	SUB	SUB	SUB	4 0 0 0
Fackrell, Kyler Gary, Rashan	SUB SUB	SUB SUB	SUB SUB	SUB SUB	SUB SUB	SUB SUB	SUB SUB	SUB SUB	SUB	SUB SUB	SUB SUB	SUB SUB	SUB SUB	SUB SUB	SUB SUB	SUB SUB	16 0 0 0 16 0 0 0
Goodson, B.J.	SUB	ILB	ILB	SUB	ILB	ILB	ILB	SUB	SUB	ILB	ILB	SUB	ILB	INA	ILB	SUB	15 9 0 1
Graham, Jimmy	SUB	SUB	SUB	TE	TE	SUB	SUB	TE	TE	TE	TE	SUB	TE	TE	TE	TE	16 10 0 0
Grant, Ryan Greene, Raven	38	SUB	IR	IR	IR	IR	INA IR	INA IR	INA IR	INA IR	INA IR	INA IR	INA IR	INA IR	INA IR	INA IR	0 0 0 10 2 1 0 0
Hollman, Ka'dar	INA	INA	INA	INA	SUB	SUB	SUB	INA	INA	INA	INA	INA	INA	INA	INA	SUB	4 0 0 12
Jackson, Josh Jenkins, Elgton	SUB SUB	SUB SUB	SUB LG	SUB LG	SUB LG	SUB LG	SUB L G	SUB L G	INA LG	INA LG	SUB LG	SUB LG	SUB LG	SUB L G	SUB L G	SUB LG	14 0 0 2 16 14 0 0
Johnson, Malcolm	IR	IR	IR	IR	IR	IR	IR	IR	IR	IR	IR	IR	IR	IR	IR	IR	0 0 0 0
Jones, Aaron	RB	RB	RB	RB	RB	RB	RB	RB	RB	RB	RB	RB	RB	RB	RB	RB	16 16 0 0
Keke, Kingsley King, Kevin	INA SUB	INA CB	SUB CB	SUB CB	SUB CB	SUB CB	SUB CB	SUB CB	SUB	SUB CB	SUB CB	SUB CB	SUB	SUB CB	SUB CB	SUB CB	14 0 0 2 15 14 0 1
Kumerow, Jake	SUB	SUB	INA	INA	3WR	3WR	3WR	SUB	SUB	SUB	SUB	WR	SUB	SUB	SUB	SUB	14 4 0 2
Lancaster, Tyler	SUB	SUB	DE	DE	DE	DE	DE	SUB	DE	DE	DE	SUB	DE	SUB	DE	SUB	16 10 0 0
Lazard, Allen Leglue, John	SUB 	SUB	SUB	SUB 	SUB 	SUB	WR	SUB	SUB	SUB 	SUB	SUB	SUB	SUB	WR INA	3WR INA	16 3 0 0 0 0 0 2
Lewis, Marcedes	TE	TE	TE	SUB	SUB	SUB	TE	2TE	SUB	2TE	2TE	TE	2TE	2TE	2TE	SUB	16 11 0 0
Light, Alex Linsley, Corey	INA C	SUB C	SUB C	SUB C	SUB C	SUB C	SUB C	SUB C	SUB	SUB C	SUB C	SUB C	SUB C	SUB C	INA C	INA C	13 0 0 3 16 16 0 0
Looney, James	PS	PS	PS	PS	PS	PS	PS	PS	PS	PS	PS	PS	PS	PS	PS	PS	0 0 0 0
Lowry, Dean	DE	DE	DE	DE	DE	DE	DE	DE	DE	DE	DE	DE IR	DE	DE	DE	DE	16 16 0 0 0 0 0 10
Madison, Cole Martinez, Blake	INA ILB	INA ILB	INA ILB	INA ILB	INA ILB	INA ILB	INA ILB	INA ILB	INA ILB	INA ILB	IR ILB	ILB	IR ILB	IR ILB	IR ILB	IR ILB	0 0 0 10 16 16 0 0
Nijman, Yosh	PS	PS	PS	PS	PS	PS	PS	PS	PS	PS	PS	INA	INA	INA	IR	IR	0 0 0 3
Pankey, Adam Patrick, Lucas	SUB	INA	INA SUB	INA SUB	INA SUB	INA SUB	INA SUB	INA SUB	INA SUB	INA SUB	INA DNP	INA SUB	INA SUB	SUB	SUB	SUB	0 0 0 11 14 0 1 1
Ramsey, Randy	PS	PS	PS	PS	PS	PS	PS	PS	PS	PS	PS	PS	PS	PS	PS	PS	0 0 0 0
Redmond, Will Roberts, Greg	SUB PUP	SUB PUP	SUB PUP	3S PUP	SUB PUP	S PUP	S PUP	3S PUP	SUB PUP	SUB PUP	INA PUP	INA PUP	SUB PUP	SUB PUP	SUB PUP	INA PUP	13 4 0 3 0 0 0
Rodgers, Aaron	QB	QB	QB	QB	QB	QB	QB	QB	QB	QB	QB	QB	QB	QB	QB	QB	16 16 0 0
Savage, Darnell	S	S	S	S	S	INA	INA	S	S	S	S	S	S	S	S	S	14 14 0 2
Scott, JK Sheldon, Brady	SUB PS	SUB PS	SUB PS	SUB PS	SUB	SUB	SUB	SUB	SUB	SUB	SUB	SUB	SUB	SUB	SUB	SUB	16 0 0 0 0 0 0 0
Shepherd, Darrius	INA	INA	SUB	SUB	SUB	SUB	SUB	SUB	PS	PS	PS	PS	PS	PS	PS	PS	6 0 0 2
Smith, Preston Smith, Tremon	OLB	OLB	OLB SUB	OLB SUB	OLB SUB	OLB	OLB PS	OLB PS	OLB SUB	OLB SUB	OLB SUB	OLB SUB	OLB	OLB	OLB	OLB	16 16 0 0 6 0 0 0
Smith, Za'Darius	OLB	OLB	OLB	OLB	OLB	OLB	OLB	OLB	OLB	OLB	OLB	OLB	OLB	OLB	OLB	OLB	16 16 0 0
Spriggs, Jason	IR	IR	IR	IR	IR	IR	IR	IR	IR	IR	IR	IR	IR	IR	IR	IR	0 0 0 0
St. Brown, Equanimeo Sternberger, Jace	us IR IR	IR IR	IR IR	IR IR	IR IR	IR IR	IR IR	IR IR	IR SUB	IR SUB	IR INA	IR SUB	IR 3TE	IR SUB	IR INA	IR SUB	$ \begin{array}{cccccccccccccccccccccccccccccccccccc$
Sullivan, Chandon	SUB	SUB	SUB	SUB	SUB	SUB	SUB	SUB	SUB	SUB	SUB	SUB	SUB	SUB	SUB	SUB	16 0 0 0
Summers, Ty Taylor, Lane	SUB L G	SUB L G	SUB IR	SUB IR	SUB IR	SUB IR	SUB IR	SUB IR	SUB IR	SUB IR	SUB IR	SUB IR	SUB IR	SUB IR	SUB IR	SUB IR	16 0 0 0 2 2 0 0
Taylor, Lane Taylor, Malik	PS	PS	PS	PS	PS	PS	PS	PS	PS	PS	PS	PS	PS	PS	PS	PS	0 0 0 0
Tonyan, Robert	SUB	2TE	SUB	SUB	SUB	INA	INA	INA	INA	INA	SUB	SUB	SUB	SUB	SUB	SUB	11 1 0 5
Turner, Billy Valdes-Scantling, Marquez	RG WR	RG WR	RG WR	RG WR	RG WR	RG WR	RG SUB	RG WR	RG WR	RG SUB	RG SUB	RG SUB	RG SUB	RG WR	RG SUB	RG WR	16 16 0 0 16 10 0 0
Veldheer, Jared												E/CP	E/CP	INA	SUB	SUB	2 0 0 1
Vitale, Danny	FB	SUB	FB	SUB	SUB	FB	SUB	SUB	SUB	SUB	SUB	FB	SUB	SUB	SUB	INA	15 4 0 1
Wilkins, Manny Williams, Dexter	PS INA	PS INA	PS INA	PS INA	PS INA	PS INA	PS SUB	PS SUB	PS SUB	PS INA	PS INA	PS INA	PS INA	PS INA	PS INA	PS SUB	$\begin{array}{cccccccccccccccccccccccccccccccccccc$
Williams, Jamaal	SUB	SUB	SUB	2RB	INA	SUB	SUB	SUB	2RB	SUB	SUB	SUB	SUB	SUB	SUB	INA	14 2 0 2
Williams, Tim Williams, Tramon	CB	SUB	SUB	SUB	INA SUB	SUB SUB	INA SUB	INA 3CB	INA 3CB	PS SUB	PS SUB	PS 3CB	PS CB	PS 3CB	PS SUB	PS 3CB	1 0 0 4 16 7 0 0
vviiiiaiiia, IIalliUll	UD	JUD	JUD	JUD	JUD	JUD	JUD	JUD	JUD	JUD	SUD	JUD	UD	JUD	JUD	JUD	10 1 0 0

STARTERS IN BOLD AT POSITION; DNP — Did not play; INA — Inactive; IR — Injured reserve; PS — Practice squad; PUP — Reserve/Physically Unable to Perform; SUB — Substitute; 3S— Started as third safety; 2TE— Started as second tight end, 2RB— Started as second running back; 3WR— Started as third wide receiver; 3CB— Started as third cornerback; 3TE— Started as third tight end; E/CP — Exempt/Commissioner's Permission.

SEASON HIGHS/W-L BREAKDOWN

INDIVIDUAL

Longest Scoring Run — 56, A.Jones, Dec. 23 at Minnesota Longest Non-Scoring Run — 45, J.Williams, Oct. 14 vs. Detroit

Longest Scoring Pass — 74, A.Rodgers to M.Valdes-Scantling, Oct. 20 vs. Oakland Longest Non-Scoring Pass — 59, A.Rodgers to M.Valdes-Scantling, Oct. 20 vs. Oakland

Longest Kickoff Return — 45, T.Ervin, Dec. 15 vs. Chicago
Longest Punt Return — 18, T.Ervin, Dec. 8 vs. Washington
Longest Interception Return — 39, K.King, Dec. 23 at Minnesota
Longest Fumble Return — 0, seven tied, most recently C.Sullivan, Dec. 15 vs. Chicago

Longest Punt - 66, J.Scott, Sept. 22 vs. Denver

Longest Field Goal — 54, M.Crosby, Nov. 3 at L.A. Chargers
Most Field Goals Attempted — 4, M.Crosby, Dec. 29 at Detroit
Most Field Goals Made — 3, M.Crosby, three, most recently Dec. 29 at Detroit

Most Touchdowns — 4, A.Jones, Oct. 6 at Dallas Most Rushing Attempts — 25, A.Jones, Dec. 29 at Detroit Most Rushing Yards — 154, A.Jones, Dec. 23 at Minnesota

Most Passing Attempts — 55, A.Rodgers, Dec. 29 at Detroit Most Completions — 34, A.Rodgers, Sept. 26 vs. Philadelphia Most Passing Yards — 429, A.Rodgers, Oct. 20 vs. Oakland Most Touchdown Passes — 5, A.Rodgers, Oct. 20 vs. Oakland

Most Receptions — 13, D.Adams, Dec. 23 at Minnesota Most Receiving Yards — 180, D.Adams, Sept. 26 vs, Philadelphia

Most Total Yards from Scrimmage — 226, A.Jones, Oct. 27 at Kansas City

Most Defensive Interceptions — 1, 17 tied, most recently B.Martinez, Dec. 29 at Detroit Most Tackles — 20, B.Martinez, Oct. 20 vs. Oakland Most Solo Tackles — 14, B.Martinez, Sept. 15 vs. Minnesota Most Sacks — 3.5, Z.Smith, Dec. 23 at Minnesota Most Passes Defensed — 4, twice, most recently K.King, Sept. 26 vs. Philadelphia

TEAM

Offensive Most...

First Downs — 31, Sept. 26 vs. Philadelphia
Rushing Attempts — 33, Sept. 15 vs. Minnesota
Rushing Yards — 184, Dec. 23 at Minnesota
Pass Attempts — 55, Dec. 29 at Detroit
Completions — 34, Sept. 26 vs. Philadelphia
TDs Thrown — 5, Oct. 20 vs. Oakland
Ints. Thrown — 1, four times, most recently Dec. 29 at Detroit
Net Passing Yards — 421, Oct. 20 vs. Oakland
Offensive Plays — 86, Dec. 29 at Detroit
Total Offense — 491, Sept. 26 vs. Philadelphia
Time of Possession — 37:32, Dec. 23 at Minnesota
Turnovers — 3, twice, Dec. 23 at Minnesota
Fumbles — 2, three times, most recently Dec. 23 at Minnesota
Fumbles Lost — 2, three times, most recently Dec. 23 at Minnesota

Longest Scoring Drives

Plays — 15, Sept. 26 vs. Philadelphia
Yards — 95, Dec. 29 at Detroit
Time — 8:34, Nov. 24 at San Francisco
Shortest Scoring Drives
Plays — 2, twice, most recently Oct. 27 at Kansas City
Yards — 5, Sept. 22 vs. Denver
Time — 0:21, Sept. 22 vs. Denver

Defensive Fewest...

First Downs Allowed — 7, Dec. 23 at Minnesota Rushing Att. Allowed — 15, Sept. 5 at Chicago Rushing Yards Allowed — 46, Sept. 5 at Chicago Pass Att. Allowed — 20, Nov. 24 at San Francisco Pass Comp. Allowed — 13, Dec. 29 at Detroit Net Passing Yards Allowed — 82, Dec. 23 at Minnesota Total Plays Allowed — 45, Nov. 24 at San Francisco Total Yards Allowed — 139, Dec. 23 at Minnesota

Defensive Most..

Takeaways — 4, Sept. 15 vs. Minnesota
Interceptions — 3, twice, most recently Dec. 1 at N.Y. Giants
Fumbles Forced — 3, Sept. 15 vs. Minnesota
Fumbles Recovered — 2, Sept. 22 vs. Denver
Passes Defensed — 9, Sept. 5 at Chicago
Sacks — 6, Sept. 22 vs. Denver

		regular se			regular se				egular sea			present	
0 "	<u>Home</u>	Road	Overall :	Home	Road	<u>Overall</u>	:	<u>Home</u>	Road	<u>Overall</u>	Home	Road	<u>Overall</u>
Overall	7-1	6-2	13-3	5-2-1	1-7	6-9-1	:	4-4	3-5	7-9	:168-54-2	112-112	279-166-2
On Grass	7-1	2-2	9-3	5-2-1	1-5	6-7-1	:	4-4	2-2	6-6	:168-54-2	64-47	231-102-2
On Artificial Surfaces	0-0	4-0	4-0	0-0	0-2	0-2	:	0-0	1-3	1-3	: 0-0	49-66	49-66
In Open-Air Stadiums	7-1	3-2	10-3	5-2-1	1-5	6-7-1		4-4	2-3	6-7	:168-54-2	72-71	241-125-2
In Indoor Stadiums	0-0	3-0	3-0	0-0	0-2	0-2	<u>:</u>	0-0	1-2	1-2	: 0-0	40-41	40-41
vs. Division Opponents	3-0	3-0	6-0	1-1-1	0-3	1-4-1	÷	1-2	1-2	2-4	72-20-2	52-42	124-62-2
vs. NFC	5-1	5-1	10-2	3-2-1	0-6	3-8-1	:	3-3	2-4	5-7	128-38-2	86-83	213-121-2
vs. AFC	2-0	1-1	3-1	2-0	1-1	3-1	-:-	1-1	1-1	1-2	40-16	27-29	67-46
When scoring first	4-1	3-0	7-1	2-1-1	0-3	2-4-1	:	1-1	2-1	3-2	117-22-2	68-40	185-62-2
When Opponent scored first	3-0	3-2	6-2	3-1	1-4	4-5	:	3-3	1-4	4-7	50-32	44-72	94-104
In overtime	0-0	0-0	0-0	0-0-1	1-0	1-0-1	:	2-0	1-0	3-0	7-3-2	3-5	10-8-2
When leading after first quarter	5-1	3-0	8-1	3-0	0-2	3-2	÷	1-1	0-1	1-2	:103-16-1	57-27	160-43-1
When leading at halftime	6-0	3-0	9-0	3-1-1	0-2	3-3-1	÷	2-1	1-1	3-2	:132-11-2	83-30	215-41-2
When leading after third quarter	6-0	4-0	10-0	3-0-1	0-1	3-1-1	:	3-0	1-0	4-0	: 138-5-2	97-23	235-28-2
When trailing after first quarter	1-0	2-2	3-2	1-1	1-4	2-5	:	1-2	1-0	2-2	: 29-27	22-53	51-80
When trailing at halftime	1-1	3-2	4-3	2-1	1-4	3-5	:	2-3	2-3	3-6	: 27-37-1	25-70	52-107-1
When trailing after third quarter	1-0	1-2	2-2	2-2	1-4	3-6	•	1-4	2-4	3-8	: 20-45-1	11-86	31-130-1
When tied at halftime	0-0	0-0	0-0	0-0	0-1	0-1	:	0-0	0-1	0-1	9-6	4-11	13-17
On Thursday	0-1	1-0	1-1	0-0	0-1	0-1	:	1-0	0-0	1-0	: 6-2	6-8	12-10
On Friday	0-0	0-0	0-0	0-0	0-0	0-0	:	0-0	0-0	0-0	: 0-0	1-0	1-0
On Saturday	0-0	0-0	0-0	0-0	0-0	0-0	÷	0-1	0-0	0-1	2-1	2-0	4-1
On Sunday/Early Games	5-0	2-0	7-0	2-2-1	1-3	3-5-1	:	1-2	2-3	3-5	100-29-2	52-53	152-82-2
On Sunday/Late-Afternoon Games	1-0	1-1	2-1	1-0	0-1	1-1	:	2-0	1-0	3-0	32-13	25-24	57-37
On Sunday/Night Games	0-0	1-1	1-1	1-0	0-2	1-2	:	0-0	0-2	0-2	: 14-3	12-12	26-15
On Monday	1-0	1-0	2-0	1-0	0-0	1-0	:	0-1	0-0	0-1	: 14-7	13-13	27-20
When Packers had 100-yard rusher	3-0	3-0	6-0	1-0	0-0	1-0	:	1-1	1-0	2-1	: 44-11-1	34-9	78-20-1
When Packers had 100-yard receiver	4-1	3-0	7-1	2-0	0-5	2-5	:	1-1	0-0	1-1	82-18	48-39	130-57
When Packers had 300-yard passer	1-1	2-0	3-1	1-0	1-2	2-2	:	2-0	0-1	2-1	42-14	36-25	78-39
When Opponent had 100-yard rusher	3-0	0-0	3-0	0-0	0-2	0-2	:	1-1	2-0	3-1	29-22-1	22-32	51-54-1
When Opponent had 100-yard receiver	4-0	2-2	6-2	2-1-1	1-2	3-3-1	:	1-2	0-4	1-5	55-19-2	32-45	87-64-2
When Opponent had 300-yard passer	1-0	1-0	2-0	0-0-1	1-1	1-1-1	:	2-0	3-1	5-1	26-9-2	20-23	46-32-2
Library and State Broader							:				:		

TRANSACTIONS BY DATE

3/12 3/14	Released LB Nick Perry. Signed S Adrian Amos, LB Preston Smith,	8/11	Claimed CB Derrick Jones off waivers from the New York Jets.	9/4	Signed WR Allen Lazard to the active roster from the practice squad.	11/5	Activated S Ibraheim Campbell from reserve/physically unable to perform;
	LB Za'Darius Smith and G/T Billy Turner.	8/12	Signed FB Tommy Bohanon; Waived CB	9/12	Signed G Ben Braden to the practice		Released LB Tim Williams.
3/18 4/15	Signed TE Marcedes Lewis. Claimed K Sam Ficken off waivers from the	8/24	Derrick Jones. Released RB Darrin Hall.	9/16	squad. Placed S Raven Greene on injured reserve.	11/7	Signed LB Tim Williams to the practice squad: Released G Ben Braden from the
	Seattle Seahawks.	8/25	Signed LB James Folston and CB Jocquez	9/17	Claimed CB Tremon Smith off waivers		practice squad.
4/29	Released G Nico Siragusa and S Jason Thompson.	8/26	Kalili; Waived S Josh Jones Signed CB Jackson Porter; Placed S Mike	9/19	from the Kansas City Chiefs. Traded WR Trevor Davis to the Oakland	11/23 11/26	Placed G Cole Madison on injured reserve. Signed T Yosh Nijman to the active roster
5/3	Signed LB Curtis Bolton, WR Matthew		Tyson on injured reserve.	0, 10	Raiders for an undisclosed draft pick;	, 20	from the practice squad; Signed T Cody
	Ēaton, CB Kabion Ento, CB Javien Hamilton, TE Davis Koppenhaver, T Yosh	8/29 8/31	Signed G Dejon Allen. Released G Dejon Allen, TE Evan Baylis,		Signed TE Evan Baylis to the active roster from the practice squad; Signed WR	11/29	Conway to the practice squad. Claimed T Jared Veldheer off waivers from
	Nijman, LB Randy Ramsey, LB Greg	0,01	FB Tommy Bohanon, RB Tra Carson,	0.04	Keon Hatcher to the practice squad	11,20	the New England Patriots and placed on
	Roberts, CB Nydair Rouse, QB Manny Wilkins, G Larry Williams, LB Rashan		G Anthony Coyle, T Gerhard de Beer, CB Kabion Ento, K Sam Ficken, LB	9/21	Signed G/T Adam Pankey from the Tennessee Titans' practice squad; Placed	12/2	exempt/commissioner permission list. Released CB Tremon Smith.
	Gary, S Darnell Savage, DL Kingsley		James Folston, RB Keith Ford, S Natrell	404	G Lane Taylor on injured reserve.	12/3	Claimed RB Tyler Ervin off waivers from
	Keke, CB Ka'dar Hollman, RB Dexter Williams and LB Ty Summers.		Jamerson, LB Markus Jones, CB Jocquez Kalili, QB DeShone Kizer, WR	10/1	Signed LB B.J. Bello to the practice squad; Released LB Brady Sheldon from the	12/9	the Jacksonville Jaguars. Activated T Jared Veldheer from exempt/
5/6	Signed CB Chandon Sullivan and WR		Allen Lazard, DL James Looney, S Tray	10/0	practice squad. Claimed LB Tim Williams off waivers from		commissioner permission list to the
	Darrius Shepherd; Released RB Lavon Coleman.		Matthews, TE Pharoah McKever, WR J'Mon Moore, T Yosh Nijman, G/T Adam	10/3	the Baltimore Ravens; Released TE Evan	12/21	active roster; Released G/T Adam Pankey. Signed T John Leglue to the active roster
5/7	Claimed WR Jawill Davis off waivers from the N.Y. Giants.		Pankey, CB Jackson Porter LB Randy	10/4	Baylis.		from the New Orleans Saints' practice
5/13	Signed G Elgton Jenkins; Claimed S Mike		Ramsey, WR Teo Redding, CB Nydair Rouse, DL Olive Sagapolu, LB Brady	10/4	Signed TE Evan Baylis to the practice squad; Released LB B.J. Bello from the		squad; Placed T Yosh Nijman on injured reserve.
	Tyson off waivers from the Houston Texans; Released WR Matthew Eaton.		Sheldon, DL Deon Šimon, WR Malik Taylor and QB Manny Wilkins; Traded	10/5	practice squad. Signed RB Tra Carson to the active roster	12/28	Signed G Lucas Patrick to contract exten- sion; Released CB Tony Brown.
5/30	Placed TE Davis Koppenhaver on reserve/		LB Reggie Gilbert to the Tennessee	10/3	from the practice squad; Released DL	1/6	Signed WR Reggie Begelton and FB Elijah
6/10	retired list. Signed TE Jace Sternberger.		Titans for an undisclosed draft choice; Traded G Justin McCray to the Cleveland	10/8	Fadol Brown. Signed TE Ethan Wolf to the practice		Wellman to reserve/future contracts.
6/11	Claimed TE Pharoah McKever off of waiv-		Browns for an undisclosed draft choice;		squad.		
7/19	ers from the Jacksonville Jaguars. Signed WR Malik Taylor.		Placed S Ibraheim Campbell and LB Greg Roberts on reserve/physically unable to	10/14	Signed TE Evan Baylis to the active roster from the practice squad; Released CB		
7/26	Signed RB Corey Grant and DL Olive		perform list; Placed WR Equanimeous St.		Tremon Smith.		
7/27	Šagapolu; Released DL Eric Cotton. Claimed RB Darrin Hall off waivers from		Brown, LB Curtis Bolton and FB Malcolm Johnson on injured reserve.	10/16	Signed WR Ryan Grant; Released RB Tra Carson; Signed RB Damarea Crockett and		
1/21	the Cincinnati Bengals; Released G Larry	9/1	Signed TE Evan Baylis, RB Tra Carson,		CB Tremon Smith to the practice squad;		
7/31	Williams. Claimed LB Markus Jones off waivers from		ČB Kabion Ento, WR Allen Lazard, DL James Looney, T Yosh Nijman, LB Randy		Released TE Ethan Wolf from the practice squad.		
7701	the Baltimore Ravens; Placed CB Javien		Ramsey, LB Brady Sheldon, WR Malik	10/29	Signed CB Tremon Smith to thr active ros-		
8/6	Hamilton on injured reserve. Claimed RB Keith Ford off waivers from		Taylor and QB Manny Wilkins to the practice squad.		ter from the practice squad; Released TE Evan Baylis and WR Darrius Shepherd.		
0,0	the Indianapolis Colts; Placed T Jason	9/2	Released LB James Crawford; Released S	10/31	Signed TE Evan Baylis and WR Darrius		
8/8	Spriggs on injured reserve. Signed S Ibraheim Campbell; Placed LB	9/3	Mike Tyson from injured reserve. Acquired LB B.J. Goodson via trade with		Shepherd to the practice squad; Released WR Keon Hatcher from the practice		
	Kendall Donnerson on injured reserve;		N.Y. Giants for an undisclosed draft pick;	11/0	squad.		
8/10	Released RB Corey Grant. Released WR Jawill Davis		Placed TE Jace Sternberger on injured reserve.	11/2	Activated TE Jace Sternberger from injured reserve; designated for return.		
					•		

	TRANSACTIO	NS BY PLAYER	
Allen, Dejon - G 8/29/19 8/29/19 8/31/19 Released Amos, Adrian - S 3/14/19 Signed Baylis, Evan - TE 8/31/19 Released 9/1/19 Signed to the practice squad 9/19/19 Signed to the active roster 10/3/19 Released 10/4/19 Signed to the active roster 10/29/19 Released 10/1/19 Signed to the practice squad 10/1/4/19 Signed to the practice squad Regelton, Reggle WR 16/20 Signed to reserve/future contract 8egelton, Reggle WR 16/20 Signed to reserve/future contract 8egelton, Reggle WR 16/20 Signed to the practice squad Regelton, Baylow Released from the practice squad Regelton, Baylow Released from the practice squad 8hanon, Tommy - FB 8/12/19 Signed Bolton, Curtis - LB 5/3/19 Signed Bolton, Curtis - LB 5/3/19 Signed to the practice squad Released Released Released Rown, Tony - CB 12/28/19 Released Rown, Tony - CB 12/28/19 Signed to the practice squad 10/5/19 Signed to the practice squad Signed to the practice squad Signed to the practice squad Released Rown, Tony - CB 12/28/19 Released Rown, Tony - CB 12/28/19 Released Rown, Tony - Released Rown, Rown - Released Rown - Rown - Released Rown - Rown - Released Rown - Released Rown - Rown - Rown - Released Rown - Row	Ficken, Sam - K 4/15/19 Claimed off waivers from SEA 8/3/19 Released Folston, James - LB 8/5/19 Signed 8/3/19 Released Ford, Keith - RB 9/6/19 Claimed off waivers from IND 8/3/19 Released Gary, Rashan - LB 5/3/19 Signed Gilbert, Reggie - DL 8/3/19 Godson, B. J LB 9/3/19 Signed Grant, Reggie - DL 8/3/19 Signed Grant, Corey - RB 7/26/19 Signed Grant, Ryan - WR 10/16/19 Signed off waivers from CIN 8/24/19 Released Grant, Ryan - WR 10/16/19 Signed off waivers from CIN 8/24/19 Released Haill, Darrin - RB 7/27/19 Claimed off waivers from CIN 8/24/19 Released Hamilton, Javien - CB 5/3/19 Signed 10/31/19 Released from the practice squad 10/31/19 Released from the practice squad 10/31/19 Released from the practice squad Hollman, Ka'dar - CB 3/3/19 Signed Jamerson, Matrell - S 3/3/19 Signed Jamerson, Matrell - S 3/3/19 Released Jenkins, Eigon - G 5/13/19 Signed Johnson, Malcolim - FB 8/3/119 Released Jenkins, Eigon - G 5/13/19 Signed Jones, Derrick - CB 8/11/19 Claimed off waivers from BAL 8/31/19 Released Kele, Kingsley - DL 5/3/19 Signed Signed Kele, Kingsley - DL 5/3/19 Signed to the active roster from the NO practice squad Lewis, Marcedes - TE 3/18/19 Signed Looney, James - DL Signed to the practice squad Lewis, Marcedes - TE 3/18/19 Signed Looney, James - DL Signed to the practice squad	Madison, Cole - G 11/23/19 Placed on injured reserve Matthews, Tray - S 8/31/19 Traded to CLE McKever, Paroah - TE 6/11/19 Claimed off waivers from JAX 8/31/19 Released Moore, J'Mon - WR 8/31/19 Released Nijman, Yosh - T 5/3/19 Signed 8/31/19 Released 9/1/19 Signed to the practice squad 11/26/19 Signed for TEN practice squad 11/26/19 Signed from TEN practice squad 12/21/19 Paced on injured reserve Parkey, Adam - G/T Parkey, Ada	St. Brown, Equanimeous - WR 8/31/19 Placed on injured reserve Sternberger, Jace - TE 6/10/19 Signed 9/3/19 Placed on injured reserve 11/2/19 Activated from injured reserve; designated for return Sullivan, Chandon - CB 5/6/19 Signed Summers, Ty - LB 5/3/19 Signed 9/21/19 Flaced on injured reserve 1 raylor, Malik - WR 7/19/19 Signed 8/31/19 Released 9/11/9 Signed 8/31/19 Released 9/11/9 Signed to the practice squad Trompson, Jason - S 4/29/19 Released 1 runer, Billy - GT 3/14/19 Signed 8/26/19 Released from injured reserve 1 runer, Billy - GT 1 runer, Billy - GT 3/14/19 Signed 8/26/19 Released from injured/reserve 1 runer, Billy - GT 1 runer, Billy - GT 3/14/19 Signed 8/3/19 Signed 8
12/3/19 Claimed off waivers from JAX	S	3, 5, 1.3 Fidoud on injured 1990/96	

THE LAST TIME

Regular-Season Games Only

RUSHING

200 Yards Rushing, Individual

BY PACKERS — Ahman Green, Dec. 28, 2003, vs. Denver (218 yards) BY OPPONENT — Adrian Peterson, Dec. 2, 2012, vs. Minnesota (210 yards)

100 Yards Rushing, Individual
BY PACKERS — Aaron Jones, Dec. 29, 2019, at Detroit (100 yards)
BY OPPONENT — Christian McCaffrey, Nov. 10, 2019, vs. Carolina (108 yards)

100 Yards Rushing, Individual, One Half
BY PACKERS — Aaron Jones, Dec. 23, 2019, at Minnesota (109 yards in second

BY OPPONENT — Dalvin Cook, Sept. 15, 2019, vs. Minnesota (105 yards in first half)

100 Yards Rushing and Receiving, Individual
BY PACKERS — Never
BY OPPONENT — Darrin Nelson, Nov. 13, 1983, at Minnesota (119 yards rushing, 137 receiving)

Two 100-Yard Rushers
BY PACKERS — Ryan Grant (106 yards) and DeShawn Wynn (106 yards), Dec. 28, 2008, vs. Detroit

BY OPPONENT — Tony Dorsett (149 yards) and Robert Newhouse (101 yards), Nov. 12, 1978, vs. Dallas at Milw.

Two 100-Yard Rushers and Two 100-Yard Receivers
BY PACKERS — Ryan Grant (106 yards) and DeShawn Wynn (106), Dec. 28, 2008, vs. Detroit, Donald Driver (111 yards) and Greg Jennings (101 yards), Dec. 28, 2008, vs. Detroit* BY OPPONENT — Never

*First time in NFL history

Four Touchdowns Rushing, Individual
BY PACKERS — Aaron Jones, Oct. 6, 2019, at Dallas (18, 3, 5, 1 yards)
BY OPPONENT — DeAngelo Williams, Nov. 30, 2008, vs. Carolina (1, 1, 1, 1 yards)

Three Touchdowns Rushing, Individual
BY PACKERS — Aaron Jones, Nov. 10, 2019, vs. Chicago (5, 1, 13 yards)
BY OPPONENT — Robert Kelley, Nov. 20, 2016, at Washington (10, 1, 4 yards)

Two Touchdowns Rushing, Individual
BY PACKERS — Aaron Jones, Dec. 23, 2019, at Minnesota (12, 56 yards)
BY OPPONENT — Melvin Gordon, Nov. 3, 2019, at L.A. Chargers (1, 1 yards)

PASSING

400 Yards Passing, Individual
BY PACKERS — Aaron Rodgers, Oct. 20, 2019, vs. Oakland (429 yards)
BY OPPONENT — Dak Prescott, Oct. 6, 2019, at Dallas (463 yards)

300 Yards Passing, Individual
BY PACKERS — Aaron Rodgers, Dec. 29, 2019, at Detroit (323 yards)
BY OPPONENT — Mitchell Trubisky, Dec. 15, 2019, vs. Chicago (334 yards)

Six Touchdown Passes, Individual

BY PACKERS — Aaron Rodgers, Nov. 9, 2014, vs. Chicago (1, 4, 73, 40, 56, 18

yards) BY OPPONENT — Tommy Kramer, Sept. 28, 1986, at Minnesota (23, 13, 36, 2, 17, 7 yards)

Five Touchdown Passes, Individual

BY PACKERS — Aaron Rodgers, Oct. 20, 2019, vs. Oakland (21, 2, 37, 3, 74

BY OPPONENT — Matthew Stafford, Jan. 1, 2012, vs. Detroit (8, 13, 2, 5, 12 vards)

Four Touchdown Passes, Individual
BY PACKERS — Aaron Rodgers, Dec. 1, 2019, at N.Y. Giants (8, 37, 17, 1 yards)
BY OPPONENT — Kirk Cousins, Sept. 16, 2018, vs. Minnesota (14, 3, 75, 22 vards)

Three Touchdown Passes, Individual
BY PACKERS — Aaron Rodgers, Dec. 1, 2019, at N.Y. Giants (8, 37, 17, 1 yards)
BY OPPONENT — Carson Wentz, Sept. 26, 2019, vs. Philadelphia (6, 3, 20 yards)

Six Interceptions Thrown, Individual
BY PACKERS — Tom O'Malley, Sept. 17, 1950, vs. Detroit
BY OPPONENT — Don Horn, Sept. 26, 1971, vs. Denver at Milw.

Five Interceptions Thrown, Individual
BY PACKERS — Brett Favre, Oct. 30, 2005, at Cincinnati
BY OPPONENT — Russell Wilson, Dec. 11, 2016, vs. Seattle

Four Interceptions Thrown, Individual
BY PACKERS — Brett Favre, Dec. 25, 2005, vs. Chicago
BY OPPONENT — Russell Wilson, Dec. 11, 2016, vs. Seattle

RECEIVING

10 or More Receptions, Individual
BY PACKERS — Davante Adams, Dec. 23, 2019, at Minnesota (13 receptions)
BY OPPONENT — Amari Cooper, Oct. 6, 2019, at Dallas (11 receptions)

200 Yards Receiving, IndividualBY PACKERS — Jordy Nelson, Sept. 14, 2014, vs. N.Y. Jets (209 yards)
BY OPPONENT — Amari Cooper, Oct. 6, 2019, at Dallas (226 yards)

100 Yards Receiving, Individual
BY PACKERS — Davante Adams, Dec. 23, 2019, at Minnesota (116 yards)
BY OPPONENT — Allen Robinson II (125) and Anthony Miller (118), Dec. 15, 2019, vs. Chicago

100 Yards Receiving, One Half, Individual
BY PACKERS — Davante Adams, Sept. 26, 2019, vs. Philadelphia (158 yards in

BY OPPONENT — Kenny Golladay, Oct. 14, 2019, vs. Detroit (105 yards in first

Two 100-Yard Receivers
BY PACKERS — Davante Adams (132 yards), Jimmy Graham (104 yards) and
Marquez Valdes-Scantling (103 yards), Oct. 15, 2018, vs. San Francisco
BY OPPONENT — Allen Robinson II (125) and Anthony Miller (118), Dec. 15, 2019, vs. Chicago

Four Touchdown Receptions, Individual
BY PACKERS — Sterling Sharpe, Nov. 24, 1994, at Dallas (1, 36, 30, 5 yards)
BY OPPONENT — Never

Three Touchdown Receptions, Individual
BY PACKERS — Randall Cobb, Sept. 28, 2015, vs. Kansas City (3, 4, 4 yards)
BY OPPONENT — Vincent Jackson, Nov. 6, 2011, at San Diego (23, 5, 29 yards)

Two Touchdown Receptions, Individual
BY PACKERS — Davante Adams, Dec. 1, 2019, at N.Y. Giants (8, 17 yards)
BY OPPONENT — Darren Waller, Oct. 20, 2019, vs. Oakland (7, 17 yards)

INTERCEPTIONS

Four Interceptions, Individual

BY PACKERS — Willie Buchanon, Sept. 24, 1978, at San Diego BY OPPONENT — Never

Three Interceptions, Individual

BY PACKERS — Tom Flynn, Oct. 28, 1984, vs. Detroit BY OPPONENT — Vencie Glenn, Dec. 27, 1992, at Minnesota

Two Interceptions, Individual
BY PACKERS — Ha Ha Clinton-Dix, Dec. 18, 2016, at Chicago
BY OPPONENT — Harrison Smith, Dec. 23, 2017, vs. Minnesota

Interception Returned for Touchdown
BY PACKERS — Bashaud Breeland, Dec. 9, 2018, vs. Atlanta (22 yards)
BY OPPONENT — Khalil Mack, Sept. 9, 2018, vs. Chicago (27 yards)

TOUCHDOWNS

Five Touchdowns, Individual
BY PACKERS — Paul Hornung, Dec. 12, 1965, at Baltimore (2-, 9-, 3-yard runs; 50-, 65-yard receptions) BY OPPONENT — Never

Four Touchdowns, Individual
BY PACKERS — Aaron Jones, Oct. 6, at Dallas (18-, 3-, 5-, 1-yard runs)
BY OPPONENT — DeAngelo Williams, Nov. 30, 2008, vs. Carolina (1-, 1-, 1-, 1-vard runs)

Three Touchdowns, Individual
BY PACKERS — Aaron Jones, Nov. 10, 2019, vs. Carolna (5-, 1-, 13- yard runs)
BY OPPONENT — Jordan Howard, Sept. 26, 2019, vs. Philadelphia (1-, 2-yard runs; 20-yard reception)

THE LAST TIME

FIELD GOALS/PATs

Five Field Goals Made, Individual

BY PACKERS — Mason Crosby, Sept. 16, 2018, vs. Minnesota (37, 40, 31, 48, 36 yards)

BY OPPONENT — Matt Prater, Oct. 14, 2019, vs. Detroit (26, 22, 41, 51, 54

Four Field Goals Made, Individual BY PACKERS — Mason Crosby, Oct. 15, 2018, vs. San Francisco (29, 39, 51, 27

BY OPPONENT — Michael Badgley, Nov. 3, 2019, at L.A. Chargers (29, 40, 34, 43 yards)

60-Yard Field GoalBY PACKERS — Never
BY OPPONENT — David Akers, Sept. 9, 2012, vs. San Francisco (63 yards)

50-Yard Field Goal
BY PACKERS — Mason Crosby, Nov. 3, 2019, at L.A. Chargers (54 yards)
BY OPPONENT — Matt Prater, Dec. 29, 2019, at Detroit (56 yards)

Blocked Field-Goal Attempt

BY PACKERS — Datone Jones, Oct. 11, 2015, vs. St. Louis (50-yard Greg Zuerlein attempt)
BY OPPONENT — A'Shawn Robinson, Nov. 6, 2017, vs. Detroit (38-yard Mason

Crosby attempt)

Two-Point Conversion

BY PACKERS — Geronimo Allison, Dec. 23, 2019, at Minnesota (pass from Aaron Rodaers)

BY OPPONENT — Todd Gurley, Oct. 28, 2018, at L.A. Rams (pass from Jared Goff)

Point After Touchdown Missed
BY PACKERS — Mason Crosby, Dec. 23, 2019, at Minnesota (first attempt, wide

BY OPPONENT — Dustin Hopkins, Dec. 8, 2019, vs. Washington (first attempt, wide right)

BIOCKED Point After Touchdown
BY PACKERS — Tony Brown, Sept. 15, 2019, vs. Minnesota (Dan Bailey, second attempt, blocked)

BY OPPONENT — Ra'Shede Hageman, Dec. 8, 2014, vs. Atlanta (Mason Crosby, fifth attempt)

PUNTING

70-Yard PuntBY PACKERS — Tim Masthay, Dec. 18, 2011, at Kansas City (71 yards)
BY OPPONENT — Jon Ryan, Sept. 24, 2012, at Seattle (73 yards)

60-Yard PuntBY PACKERS — JK Scott, Dec. 23, 2019, at Minnesota (60 yards)
BY OPPONENT — Andy Lee, Dec. 2, 2018, vs. Arizona (64 yards)

BY PACKERS — Geronimo Allison, Sept. 16, 2018, vs. Chicago (Matt Wile,

BY OPPONENT — Brandon Bolden, Nov. 11, 2018, vs. Miami (JK Scott, punter)

10 Punts, Individual
BY PACKERS — Jon Ryan, Nov. 19, 2006, vs. New England (10 punts; 459 yards)
BY OPPONENT — Chris Kluwe, Dec. 21, 2006, vs. Minnesota (10 punts; 434 yards)

No Punts
BY PACKERS — Oct. 7, 2018, at Detroit
BY OPPONENT — Nov. 6, 2017, vs. Detroit

OTHER SPECIAL TEAMS

Kickoff Returned for Touchdown
BY PACKERS — Randall Cobb, Sept. 8, 2011, vs. New Orleans (108 yards)
BY OPPONENT — Andre Roberts, Dec. 23, 2018, at N.Y. Jets (99 yards)

Punt Returned for Touchdown
BY PACKERS — Micah Hyde, Dec. 28, 2014, vs. Detroit (55 yards)
BY OPPONENT — Marcus Thigpen, Dec. 14, 2014, at Buffalo (75 yards)

Blocked (Opponent) Field Goal Returned for Touchdown
BY PACKERS — Willie Buchanon, Dec. 17, 1972, at New Orleans (57 yards)
BY OPPONENT — Shawn Springs, Nov. 1, 1999, vs. Seattle (61 yards)

Blocked Punt Returned for Touchdown
BY PACKERS — Josh Jackson, Sept. 16, 2018, vs. Minnesota (0 yards; Matt Wile,

BY OPPONENT — DeVier Posey, Oct. 14, 2012, at Houston (0 yards; Tim Masthay, punter)

Recovered Own Onside Kick Attempt

BY PACKERS — Jermaine Whitehead, Dec. 31, 2017, at Detroit (Mason Crosby,

BY OPPONENT — Jayron Kearse, Dec. 24, 2016, vs. Minnesota (Kai Forbath, kicker)

OTHER DEFENSE

Shutout Posted
BY PACKERS — Sept. 30, 2018, vs. Buffalo (22-0)
BY OPPONENT — Dec. 30, 2018, vs. Detroit (31-0)

Fumble Returned for Touchdown
BY PACKERS — Dean Lowry, Dec. 3, 2017, vs. Tampa Bay (62 yards)
BY OPPONENT — Desmond Trufant, Sept. 17, 2017, at Atlanta (15 yards)

Safety Scored BY PACKERS — Team, Dec. 28, 2014, vs. Detroit (Matthew Stafford penalized

for intentional grounding in end zone)
BY OPPONENT — Mark Barron, Oct. 28, 2018, at L.A. Rams (Aaron Jones tackled in end zone)

Five Sacks, Individual

BY PACKERS — Vonnie Holliday, Dec. 22, 2002, vs. Buffalo BY OPPONENT — Antwan Odom, Sept. 20, 2009, vs. Cincinnati

Four Sacks, Individual
BY PACKERS — Kabeer Gbaja-Biamila, Jan. 2, 2005, at Chicago
BY OPPONENT — Chris Clemons, Sept. 24, 2012, at Seattle

Three Sacks, Individual
BY PACKERS — Za'Darius Smith, Dec. 23, 2019, at Minnesota
BY OPPONENT — Ezekiel Ansah, Dec. 31, 2017, at Detroit

MISCELLANEOUS

No Penalties
BY PACKERS — Nov. 4, 2013, vs. Chicago
BY OPPONENT — Dec. 14, 1997, at Carolina

Game Without Touchdown

BY PACKERS — Dec. 30, 2018, vs. Detroit BY OPPONENT — Sept. 5, 2019, at Chicago

50 Points, Game

BY PACKERS — 53, Nov. 16, 2014, vs. Philadelphia BY OPPONENT — 51, Nov. 24, 2008, at New Orleans

40 Points, Game
BY PACKERS — 42, Oct. 20, 2019, vs. Oakland
BY OPPONENT — 42, Nov. 20, 2016, at Washington

500 Yards Total OffenseBY PACKERS — 540, Dec. 23, 2018, at N.Y. Jets
BY OPPONENT — 563, Oct. 6, 2019, at Dallas

Tie Game

Green Bay 29, Minnesota 29, Sept. 16, 2018



CHICAGO (AP) — The Green Bay Packers beat the Chicago Bears by on Thursday night, 10-3. And while it was ugly on offense, likely in great part due to the lack of action so many regulars on that side of the ball got in the preseason, it was a thing of beauty for the defenders in green, gold and white. On this night, the Packers were the Monsters of the Midway.

There was plenty of noise heading into Soldier Field about Chicago's D, which was dominant in 2018 as the Bears won the NFC North. And it played quite well against Aaron Rodgers and the Pack, sacking Rodgers the times and yielding only 213 yards.

But the Packers were stingler.

The Packers defense totaled five sacks on a clearly befuddled Mitchell Trubisky. The only turnover of the game was a fourth-quarter

A.Jones A.Rodgers J.Williams M.Valdes-Scantling Total

3.0 2.7 0.0 0.0 2.1

20020

M.Davis D.Montgomery M.Trubisky C.Patterson Total

Chicago Bears
ATT YDS
5 19
6 18
3 11

8 - 7 - 6 8 **G**

....**j**

RUSHING

PASSING A.Rodgers Total

38 38 4

CMP 18

203 203 5/37 5/37

--**∃**

₄₇45

oo₹ 91.4 91.4

PASSING M.Trubisky Total

45 45 45

26 26

228 228 228

ood

27 27

--**≥**

62.1 62.1

pick in the end zone by former Bears safety Adrian Amos.

Green Bay went into the end zone on an 8-yard jump-ball reception by tight end Jimmny Graham — a former college basketball player who boxed out to perfection on the play. That was the difference, thanks to the stingy Packers D.

The game also was marked by sloppy offense and penalties. But the Packers made the fewest mistakes and now lead the league's longest series 98-95-6. Green Bay has won 16 of the last 19 regular-season meetings, and Rodgers is 17-5.

Chicago's defense hardly slacked, getting five sacks — tying the most it has had against Rodgers. But it could do little with the ball and

Trubisky never found his stride. He even was sacked on Chicago's final offensive play.

Mason Crosby made a 39-yard field goal in the final period for Green Bay, while Chicago got a 38-yarder from Eddy Pineiro. Bears fans rejoiced in relief on the first score of the season: Pineiro's first-quarter field goal. The last such kick on Soldier Field was Cody Parkey's double-doink off the goalpost and crossbar that sent Chicago home from the wild-card round.

Each team had 10 penalties, there was a total of 467 yards of only offense, and several drops. At one point, Chicago had three straight penalties to put it in a first-and-40. No, the Bears didn't convert.

It was a rough staff in the opening series for Green Bay, A run and a pass netted zero yards, then Rodgers was sacked heavily by Royenson-Harris for a 10-yard loss. Rodgers was sacked again on the next three-and-out and Chicago took over at the Packers 36 after a punt. Chicago had forced 17 yards in losses on those series, and the Packers had minus-12 yards through one period.

Rodgers got it going at the start of the second quarter, launching a 47-yard completion to Marquez Valdes-Scantling. Two more completions got the Pack to the 8, and Graham then scored.

By halftime, Green Bay had outgained Chicago 119 yards to 98.

PASS RECEIVING
M.Valdes-Scantling
D.Adams
J.Graham
J.Williams
M.Lewis
T.Davis
R.Tonyan

1811123344**8**

47 47 47 47 47

-00000-00**5**

PASS RECEIVING
T.Cohen
A.Robinson
M.Davis
T.Gabriel
D.Montgomery
A.Shaheen
C.Patterson

102 17 17 24 27 27 3

ສຸດ 3 ດ 27 27 9 **ດ** 3 ດ 27 27 9 **ດ**

5......

INTERCEPTIONS A.Amos Total

៰៰៰

600

INTERCEPTIONS

LG 27

0

Total

Total

PUNTING J.Scott Total

9 **0**

YDS 428 428

43.6 43.6

00**B**

N20

කුසු දි

PUNTING P.O'Donnell Total

∞ ∞ **8**

42.5 42.5

00**TB**

ι**Ν20** ω ω

555 **G**

OFFICIALS — Referee: Tony Corrente (99); Umpire: Bill Schuster (129); Down Judge: Dana McKenzie (8); Line Judge: Tim Podraza (47); Field Judge: Anthony Jeffries (36); Side Judge: Boris Cheek (41); Back Judge: Todd Prukop (30); Replay Official: Charles Stewart

STARTING LINEUPS

Team Bears Packers Packers	VISITOR HOME:	M.Crosby	R.Gary, F.Brown C.Madis	GREEN W.Redm	RB	₽	8	₩R	류	꼭	BG	C	LG	5	₩R		
		V	G 62 L.Pa . DID NC on, T/G 7/	I BAYS		45 D.Vitale	12 A.Rc	83 M.Va	89 M.Lewis	75 B.Bulaga	77 B.Turner	63 C.Linsley	65 L.Taylor	69 D.Ba	17 D.Adams	Offense	
Otr Time 1 4:09 2 13:08 4 5:15	Green E Chicago		trick, 6 72 T PLAY D A.Light,	UBSTITU 28 T.Brow	nes	ale	A.Rodgers	M.Valdes-Scantling	SiWis	laga	rner	ısley	ylor	D.Bakhtiari	ams	Ф	Green B
	Green Bay Packers Chicago Bears	(39)	R.Gary, G 62 L.Patrick, G 74 E.Jenkins, TI F.Brown. DID NOT PLAY — QB 8 T.Bo C.Madison, T/G 70 A.Light, DL 96 K.Keke.	n, RB 30	S	S	S	tling CB	СВ	0LB	Е	0LB	DE	Z	R		Green Bay Packers
Descrip eiro 38 yd ham 8 yd. osby 39 y	S	_	s, TE 80 J Γ.Boyle. LI (eke.	— K 2 M.(J.Williams		26 D	31 A	38 T	23 J.	91 P	50 B	55 Z	94 D	97 K	90 N	Defense	ers
tion (Ext Field Go. pass fror J. Field Go		Ħ	.Graham, JACTIVE	cB 37 J.	R.Greene	D.Savage	A.Amos	「.Williams	J.Alexander	P.Smith	B.Martinez	Z.Smith	D.Lowry	K.Clark	M.Adams	ř	
Play Description (Extra Point) (Drive Info) E Pineiro 38 yt. Field Goal (6-16, 344) J.Graham 8 yt. pass from A. Rodgers (M. Crosby kick) (4-74, 1.35) M. Crosby 39 yd. Field Goal (10-73, 6.33)		FIELD GOALS (made () & missed) E.Pineiro	WR 81 G S — WR	6 J.Scott, Jackson, (
) (Drive 1 :44) rs (M.Cro 6:33)		LS (mad	Allison, TE 10 D.Shep	WR 11 T.I CB 39 C.S.													
Info) sby kick)	30 ⊢	e()&m	: 85 R.Tor bherd, RB	Davis, WF Jllivan, LS	R	RB	æ	Q	_	æ	æ	C	LG LG	_	_		
(4-74, 1:3		nissed) E.Pineiro	ıyan, LB 9 22 D.Will	13 A.Laz 43 H.Bra		B 32	B 29	B 1(E 85	T 7(G 75	68	G 65	T 7:	E 87		
35). 	0 7 10		93 B.Go liams, C	zard, WI adley, LI			T.Cohen	0 M.Tr) B.Massie	5 K.Long	3 J.Daniels		2 C.Leno		Offe	
111	00 6		odson, DL B 29 K.Hol	3 16 J.Kum 3 44 T.Sum	Ivis	D.Montgomery	nen	M.Trubisky	well	ssie	ng	niels	C.Whitehair	0	A.Shaheen	Offense	Chic
Visitor 0 7 7 10	4 I&O	(3	3.Gary, G 62 L.Patrick, G 74 E.Jenkins, TE 80 J.Graham, WR 81 G.Allison, TE 85 R.Tonyan, LB 93 B.Goodson, DL 95 T.Lancaster, DL 98 :Brown. DID NOT PLAY — 08 8 T.Boyle. INACTIVES — WR 10 D.Shepherd, RB 22 D.Williams, CB 29 K.Hollman, LB 42 O.Burks, G 61 :Madison, T/G 70 A.Light, DL 96 K.Keke.	GREEN BAY SUBSTITUTIONS — K 2 M.Crosby, P 6 J.Scott, WR 11 T.Davis, WR 13 A.Lazard, WR 16 J.Kumerow, CB 20 K.King, S 25 W.Redmond, CB 28 T.Brown, RB 30 J.Williams, CB 37 J.Jackson, CB 39 C.Suilivan, LS 43 H.Bradley, LB 44 T.Summers, LB 51 K.Fackrell, LB	СВ	S	S	СВ	OLB	EB	ILB	OLB	유	4	믜		Chicago Bears
Visitor	9	8)	ster, DL 9 2 O.Burks,	0 K.King, 1 K.Fackr	20 P.A	39 E.J	21 H.C	23 K.Fuller	94 L.Floyd			52 K.Mack	98 B.N	91 E.Goldman	96 A.Hicks	Defense	Ś
Mr Home 3 7 3 0 3 7 3 0 3	Tota		6 61	S 25 ell, LB 52	20 P.Amukamara	E.Jackson	H.Clinton-Dix	uller	oyd	D.Trevathan	R.Smith	lack	B.Nichols	oldman	icks	se	
		_		To					Д,	÷,c	<u> 2</u>	5	Re	, О	(do	Ξ.	D
By Rushing 10 10 By Passing 2 3 By Penalty 2 3 THIRD-DOWN EFFICIENCY 2-12-17% 3-15-20%	TOTAL FIRST DOWNS			Total	FUMBLES				Returns	t'hack)	VICY DELOTING		Returns	out of bounds)	(downed)	Davis	PUNT RETURNS
By Rushing By Passing By Penalty BrD-DOWN EFFI	IRST DO									lus)	ONIO			ds)			IIRNS I
FICIEN	SNAM			0	nLost F	o			0-		- č	5	_	_	2		S <
ς				0 0	FumLost Rec Yds TD FF Rec Yds TDBds	'n			0	00	ا د		_	0	0		
2-1	:			0 0	TO FF				0.0	0.0			1.0	0.0	0.0	0	ร์
1 10 2 2	Packers	Visitor		0	Rec Yo	Opp			0	00	5 -	3	4	0	0) 4	.;; -
3 10 3 3-15-20%	Bears 16	Home		0 0	ls TDB	0			0	00	ءٰ -	,	_	0	0	⊸ ;	T C
		. _		0 7		두			- -	_	> C	j —	0 F	0	0		_
Net Pun TOTAL I No. au No. au	FGs - P			A.Jones Total	FUMBLES				Returns	נ שנה)	ALCA REIORNO		Returns		(downed) 2	Cohen	INT RE
Net Punting Average . TOTAL RETURN YARD No. and Yards Punt Re No. and Yards Kickoff I	FGs - PATs had block										OHNO						TIIRNS
'erage N YARI N YARI Punt Ri Kickoff	1 block				FumLos				0	c	٥	5	4		2	٠	S

FumLost Rec

o #

Rec

Out

YDS 0

O C

್ಕ

0

9.0 0.0 9.0

م¹4

		0	Had Blocked	
	••	8-42.6	PUNTS Number and Average9-47.6	
28:57	TIME OF POSSESSION	2-1-1	KICKOFFS Number-In EZ-Touchbacks 3-3-3	42 34 7 76 5-20 14 0 0 1-0 9
ω	FINAL SCORE 10	4.2	Average gain per pass play	0 0 0 0 0-0 1 0 0 0-0 0
0	SAFETIES 0	45-26-1	PASS ATT-COMP-INT	1 1 0 2 0-0 0 0 0 0-0 0
0-0-0%	: GOAL-TO-GO EFFICIENCY1-2-50%	228	Gross yards passing 203	3 0 0 3 0-0 0 0 0 0-0 2
0-1-0%	RED-ZONE EFFICIENCY 1-2-50%	5-20	Times thrown - yards lost att. to pass 5-37	3 0 0 4 0 0 1 0 0 0 0 0 0
<u>;</u>	: FIELD GOALS Made-Attempts1-1	208	NET YARDS PASSING 166	
0-0	Kicking Made-Attempts1-1	1-2	Tackles for a loss-number and yards	2 2 0 4 0-0 0 0 0 0-0 0
0-0	EXTRA POINTS Made-Attempts1-1	3.1	Average gain per rushing play2.1	UT A TELTT SCK QBH EF EB INT PD
0	Passing	15	Total Rushing Plays	(OIIICIAI)
0	Rushing0	46	NET YARDS RUSHING 47	
0	: TOUCHDOWNS1	3.9	Average gain per offensive play3.7	
0-0	FUMBLES Number and Lost1-0	65	Total Offensive Plays	
10-107	PENALTIES Number and Yards10-71	254	TOTAL NET YARDS	
0-0	No. and Yards Interception Returns	0-2-0%	FOURTH-DOWN EFFICIENCY0-0-0-0%	
0-0	No. and Yards Kickoff Returns	3-15-20%	THIRD-DOWN EFFICIENCY 2-12-17% 3-15-20%	
4-36	: No. and Yards Punt Returns	ω	By Penalty	1.35)
36	TOTAL RETURN YARDS (not inc. kickoffs)1	10	By Passing	3
42.5	: Net Punting Average	ω	By Rushing	Visitor Home
0-0	FGs - PATs had blocked0-0	16	TOTAL FIRST DOWNS 13	0 0 0 3
Bears	Packers	Bears	Packers	
Home	Visitor	Home	Visitor	3 4 01 122
				(38)

B.Martinez
K.Clark
P.Smith
R.Greene
J.Alexander
K.King
Z.Smith

뒫

Sck QBH FF 3 1-6 0 0

ooooo∄

T.Brown

D.Lowry D.Savage

R.Gary K.Fackrell T.Williams **GREEN BAY DEFENSIVE STATISTICS**

GREEN BAY, Wis. (AP) — All that mattered to Aaron Rodgers on Sunday was that the Packers won.

Rodgers threw two early touchdowns and Green Bay held on for a 21-16 victory over the Minnesota Vikings.

On a day when the Packers honored late hall of Fame Bart Starr at haftime, Rodgers but on quite a show — particularly early. Rodgers completed nine of his first 10 passes for 134 yards and two touchdowns and had a perfect 158.3 rating through the first quarter. He finished 22 of 34 for 209 yards.

Rodgers and new coach Mart LaFleur experimented with Rodgers wearing a playcall wristband in the hope that it would speed up the play-calling

process and get the offense out of the huddle quicker.

After scoring on each of its first three possessions, Green Bay's offense failed to muster another point. But the hot start was enough to win.

The Packers remained unbeaten under LaFleur after opening the NFL's 100th season with a victory at rival Chicago. They also beat the Vikings (1-1) for the fifth time in the past seven games at Lambeau Field.

Minnesota's Dalvin Cook had a career-high 154 yards and a touchdown on 20 carries. It was the third-year pro's second consecutive game with

over 100 yards rushing. Cook also had 37 yards receiving in the loss.

After throwing the ball just 10 times in the opener against Atlanta, Kirk Cousins finished 14 of 32 with 230 yards, a touchdown and two interceptions. Cousins was picked of by Kevin King in the end zone late in the fourth quarter.

The Vikings are 5-2-1 in last their eight meetings against Green Bay.

Rodgers and Davante Adams connected on a 35-yard completion on the Packers first offensive play. Rodgers found running back Jamaal Williams for a 15-yard touchdown to cap a four-play. Z5-yard drive.

Adams finished with 106 yards on seven catches.

A.Th D.Co K.Ru C.Be S.Di I.Sm Tota

K.Co Total

D.Co A.Mi A.Ab Tota

It took Green Bay's offense all of 12 minutes to score more points (14) than it did in the season opener at Chicago (10).

After a missed field goal by Minnesota, receiver Geronimo Allison, who did not see a single pass against the Bears, gave the Packers a two-score

advantage on a 12-yard strike from Rodgers.

Green Bay took over at the Vikings' 33 after defensive lineman Kenny Clark sacked Cousins, forcing a fumble. Dean Lowry recovered the loose ball. The Packers took a commanding 21-0 lead two minutes into the second quarter on a 2-yard run by Aaron Jones.

After rushing for 111 yards and two touchdowns in a win last week against the Falcons, Cook broke out for a 75-yard score following a missed.

tackle by rookie safety Darnell Savage.
Stefon Diggs scored the Vikings' other touchdown with a 45-yard grab with 9:12 to play in the third. Minnesota had eight penalties for 100 yards.

OFFICIALS — Referee: John Hussey (35); Umpire: Alan Eck (76); Down Judge: Kevin Codey (16); Line Judge: Carl Johnson (101); Field Judge: Alen Baynes (56); Side Judge: Jabir Walker (26); Back Judge: Brad Freeman (88); Replay Official: Terri Valenti

UT 71 Rhelff LG 78 D.Dozier C 56 G.Bradbury RE 97 E.Griffen C 56 G.Bradbury RE 97 E.Griffen RG 64 J.Kline RT 75 B.Dubaga RT 75 Offense 14 S.Diggs 71 R.Reiff 78 D.Dozier 56 G.Bradbury 64 J.Kline 75 B.O'Neill 82 K.Rudolph 84 I.Smith 19 A.Thielen 8 K.Cousins 33 D.Cook Minnesota Vikings STARTING LINEUPS Offense D.Adams D.Bakhtiari Green Bay Packers C.Be C.Be K.Co S.Di I.Sm I.Sm H.Sr H.M C.Be Cout (t'ba Retu Ret S

21	16			:55)	1) (3-42, 0:	S.Diggs 45 yd. pass from K.Cousins (kick blocked) (3-42, 0:55)	3 9:12		Vikings
2	10					D.Bailey 31 yd. Field Goal (6-60,	0:51	N 2	Vikings
21	7					D.Cook 75 yc		6 2	Vikings
21	0		3, 2:00)			A.Jones 2 yd. run (M.Crosby kick) (4-3		2	Packers
14				33, 5:58) .	kick) (11-6	G.Allison 12 yd. pass from A.Rodgers (3:18	_	Packers
. ~	0		(M.Crosby kick) (4-75, 2:10)	75, 2:10) .	/ kick) (4-7	J.Williams 15 yd. pass from A.Rodgers		_	Packers
Home	Visitor					Play Description (Extra Point) (D		Ę,	Team
21	0	0	0	7	14	Green Bay Packers	Green		HOME:
Total	.	0 4	ත ය	1 ≥0	o -	sota Vikings	Minne		VISITOR:
						4/WL (31)			D. Вапеу

D.Lowry	P.Smith	A.Amos	B.Goodson	J.Alexander	Z.Smith	K.Clark	D.Savage	B.Martinez		
_	ω	4	2	ω	ω	4	6	14	Ľ	
2	_	0	ω	2	4	ω	_	ω	Þ	
_	0	2	0	0	0	_	0	0	뒫	
ω	4	4	5	5	7	7	7	17	Ϊ	
0-0	0-0	0-0	0-0	0-0	0-0	1-7	0-0	0-0	Sck	GRE
_	ယ	0	_	0	2	5	0			EEN
0	0	0	0	0	0	_	_	0	Ŧ	ΒA
_	0	0	0	0	0	0	0	0	\mathbb{R}	40
0-0	5	0-0	0-0	0-0	9	0-0	0-0			EFE
0	_	0	0	4	0	0	2	0	В	SN
Totals	T.Williams	R.Greene	R.Gary	K.Fackrell	F.Brown	T.Lancaster	M.Adams	K.King		VE STATISTIC
42	0	0	0	0	0	_	_	0	F	S (official)
25	0	_	_	_	_	0	0	2	Þ	cial
4	0	0	0	0	0	0	0	0	Ħ	_
67	0	_	_	_	_	_	_	2	Ξ	
1-7	9	9	9	9	9	9	9	9	Sck	
15	0	0	0	ω	0	0	0	0	QBI	
ω	_	0	0	0	0	0	0	0	Ŧ	
2	_	0	0	0	0	0	0	0	Ŧ	
2-5	0-0	0-0	0-0	0-0	0-0	0-0	0-0	1-0	Int P	
7	0	0	0	0	0	0	0	0	D	

Had Blocked

0

WBLES Facebe Seebe Sousins Solitings Mith Smith Smith Wata'afa tal	NT RETURNS eebe eebe eebe of tof bounds) ack) urns CK RETURNS aack) turns	TERCEPTIONS al NTING N olquitt	SSING AT a cousins 3 al 3 al 3 al 3 al 3 al 3 al 5 al 5 al	ISHING Sook Mattison Cousins Sudullah
'um Lc 2 2 2 0 0 0 0 0 0 0 0 0 0 0 0 0 0 0 0	0 0 0 4 1 1 0 4 0 4 0	თთ Ō	ATT C 32 32 32 NG	=
Own Lost Rec 0 1 1 0 1 1 0 0 0 0 0 0 2 2 2	YDS 25 0 0 25 25 25 0	NO 0 YDS 264 264	NOY	Minnesota Vikings ATT YDS / 20 154 20 25 4 25 2 17 1 2 27 198
r Yds		YDS 0 AVG 44.0 44.0	YDS SKJ 230 1/ 230 1/ 230 1/ 75 75 37 9 61 49 49 230	ota Vik YDS 154 25 17 2 198
0000000 T	AVG 0.0 0.0 0.0 0.0	2 44	777	Vikings DS / 154 25 17 17
FF Rec 0 0 0 0 0 0 0 0 0 0 0 0 0 0 0 0 0 0 0	FC 2002C	ñ	TO 1 1 1 1 1 1 1 1 1 1 1 1 1 1 1 1 1 1 1	8 7.7 6.3 8.5 2.0 7.3
≾	155 156 157	LG B IN20	61 61 61 30 30 451 451 61	LG 75t 14 11 2 75
000000 v	00 1500 15 0	80 °	22 \bar{z}	0.10
Bds 1	0000 TD	0 0 52 52 52	7D 52.9 7D 0 0 0	-0001 D
FUMBLES G.Allison A.Rodgers T.Williams K.Clark D.Savage D.Lowry Total	PUNT RETURNS T.Davis (downed) Returns KICK RETURNS (*back) Returns	INTERCEPT P.Smith K.King Total PUNTING J.Scott Total	PASSING AT A Rodgers 3 Total 3 PASS RECEIVING D.Adams G.Allison M.Valdes-Scantling J.Williams J.Kumerow	RUSHING A.Jones J.Williams A.Rodgers
Fum	RNS NO	NO 8 8 8	- 44	
Own Lost Rec 1 0 0 0 0 0 0 0 2 0	YDS 0 0 1	NO 1 1 2 7 1 2 7 1 381 381	CMP 22 22 22 NO 7 4 4 4 3 3 3 3 3 22 22	33
00000000000000000000000000000000000000		AVG 47.6 47.6	YDS \$ 209 209 11	Bay F YI
000000 T	AVG 0.0 0.0 AVG 0.0	Ö roor S 44	SKYD 2/18 2/18 2/18 7/DS 106 34 34 25 19 13 12 209	ATT YDS A ATT YDS A 23 16 28 1 0 33 144
Opp 0 0 0 0 1 1 1 0 1 0 1 0 1 0 3 2	- π - ο ο ο ο ο ο ο ο ο ο ο ο ο ο ο ο ο ο ο	AVG 5.0 0.0 2.5 NET 42.0 42.0	22 2 2 2 2 2 2 2 2 2 2 2 2 2 2 2 2 2 2	% AVG 5.0 3.1 0.0
2 1 0 0 1 0 1 0 1 0 1 0 1 0 1 0 1 0 1 0		LG 5 1 1 1 1 1 1 1 1 1 1 1 1 1 1 1 1 1 1	39 39 15 122 123 124 124 124 125 123 39	
0 0 0 0 0 0 0 0 0 0 0 0 0 0 0 0 0 0 0	٥ و و و و	LG 5 5 1	00 Z	15 10 0
Out	6 0 6 0 0 0 0 0 0 0 0 0 0 0 0 0 0 0 0 0 0 0	10 0 0 0 59 59	7D 0 0 0 0 0 0 0 0 0 0 0 0 0 0 0 0 0 0 0	1 0 1 TD

B.Co Tota Tota Ξ

VISITOR	ноте	. VISITOR	Home
Vikings	Packers	Vikings	Packers
TOTAL FIRST DOWNS	20	: FGs - PATs had blocked	0-0
By Rushing	7	Net Punting Average	42.0
By Passing	12	TOTAL RETURN YARDS (not inc. kickoffs)25	σı
	_	No. and Yards Punt Returns	2-0
THIRD-DOWN EFFICIENCY 4-13-31%	5-15-33%	No. and Yards Kickoff Returns	0-0
FOURTH-DOWN EFFICIENCY0-0-0-0%	0-1-0%	No. and Yards Interception Returns	2-5
TOTAL NET YARDS421	335	PENALTIES Number and Yards 8-100	6-35
Total Offensive Plays	69	FUMBLES Number and Lost5-2	2-2
play		TOUCHDOWNS 2	ω
NET YARDS RUSHING 198		Rushing1	_
Total Rushing Plays27		: Passing	2
Average gain per rushing play7.3		EXTRA POINTS Made-Attempts	<u>မ</u> မ
:	3-5	Kicking Made-Attempts1-2	သ မ
NET YARDS PASSING 223	191	FIELD GOALS Made-Attempts1-2	0-0
Times thrown - yards lost att. to pass	2-18	RED-ZONE EFFICIENCY 0-2-0% 3-3-100%	3-3-100%
Gross yards passing 230	209	: GOAL-TO-GO EFFICIENCY0-2-0% 2-2-100%	2-2-100%
PASS ATT-COMP-INT	34-22-0	SAFETIES	0
Average gain per pass play 6.8		FINAL SCORE	21
acks	4-4-4	TIME OF POSSESSION	34:06
PUNTS Number and Average 6-44.0	8-47.6	• • •	



GREEN BAY, Wis. (AP) — Aaron Rodgers thought his jersey never looked so clean following a game.

The offensive line kept Rodgers upright, the two-time MVP threw for 235 yards and a touchdown, and Aaron Jones tied a career high by running for two scores to lead the Green Bay Packers to a 27-16 victory over the Denver Broncos on Sunday.

For the third straight game, Von Miller, Bradley Chubb and the Denver defense failed to record a sack or force a turnover.

The Broncos (0-3) fell to 0-6-1 all-time on the road against the Packers.

While Rodgers stayed clean, Joe Flacco did not. Preston Smitt matched a career high with three sacks as Green Bay got to Flacco six times and forced three turnovers to lead the Packers (3-0) to the win despite being dominated in time of possession, 35:34 to 24:26.

Flacco was 20 of 29 for 213 yards with an interception and no touchdowns.

Rodgers found Marquez Valdes-Scantling on a 40-yard strike on the opening drive and finished 17 of 29. Jones' touchdown runs came from 7

yards and 1 yard out.
Following Valdes-Scantling's first score of the season, Flacco and the Broncos' offense spoiled a 60-yard kickoff return by Diontae Spencer, going

more than eight minutes three-and-out on their first possession. But Denver tied it at 7 on a 1-yard run by Phillip Lindsay at the start of the second quarter. The score capped a 15-play, 75-yard drive that ate up

Mason Crosby put the Packers ahead on a 42-yard field goal with 11:19 to go in the first half. The Broncos answered about eight minutes later with a field goal of their own.

Green Bay's new-look defense continued its impressive start to the season. After a sack by Za'Darius Smith, who finished the day with two, fellow newcomer Smith followed with one of his three sacks. Flacco coughed up the ball and Rashan Gary recovered it at the Broncos' 5. Jones ran it in from the 7 and Green Bay took a 17-10 lead into the locker room.

Packers comerback Jaire Alexander opened the third quarter by recording his first career forced fumble recovery after stripping Noah Fant on a 4-yard completion. Green Bay took advantage as Rodgers hit fullback Damy Vitale for a 27-yard gain that put the ball on the 1 before Jones ran it in for his second touchdown to make it 24-10. It was Jones' second career multi-touchdown game. The third-year running back also had two

rushing touchdowns last season against the Dolphins.

Lindsay cut it to 24-16 on a 1-yard run with about six minutes left in the third. Brandon McManus missed the extra point.

recorded his first career sack Crosby added a 41-yard field goal in the fourth quarter to make it a two-possession game.
The Packers drafted both Gary and safety Darnell Savage in the first round in April. Savage had his first career interception Sunday, while Gary

OFFICIALS — Referee: Bradley Rogers (126); Umpire: Tony Michalek (115); Down Judge: Kent Payne (79); Line Judge: Julian Mapp (10); Field Judge: Aaron Santi (50); Side Judge: Don Willard (58); Back Judge: Gregory Steed (12); Replay Official: John McGrath

STARTING LINEUPS

Green Bay Packers

Denver Broncos

Martinez	Team Out Time Play Description (Extra Point) (Drive Info) Visitor Home Hy Penalty Packers 1 12:16 M. Valdes-Scantling 40 yt. pass from A. Rodgers (M. Crosby kick) (5-75, 2:44) 0 7 </th <th>(30) FIELD GOALS (made () & missed) M.Crosby (42) (41) 45WR Total (42) Packers (7 10 7 3 0 27</th> <th>EEN BAY SUBSTITUTIONS — K 2 M.Crosby, P 6 J.Scott, WR 10 D.Shepherd, WR 13 A.Lazard, S 25 W.Redmond, CB 27 1. Erown, RB 30 J.Williams, CB 37 J.Jackson, CB 38 T.Williams, CB 39 C.Sullivan, LS 43 H.Bradley, LB 44 T.Summers, LB 51 K.F. (Sany, G 62 L.Patrick, T/G 70 A.Light, TE 80 J.Graham, WR 81 G.Allison, TE 85 R.Tonyan, TE 88 E.Baylis, DL 96 K.Keke, DL 98 T. PLAY — QB 8 T.Boyle, INACTIVES — WR 16 J.Kumerow, RB 22 D.Williams, CB 29 K.Hollman, LB 42 O.Burks, G 61 C.Mankey, DL 90 M.Adams.</th> <th> Son II.B 47 J.Jewell</th> <th>72 G.Bolles NT 96 S.Harris LT 69 D.Bakhtlari NT 97 K.Clark 66 D.Risner DE 95 D.Wolfe LG 74 E.Jenkfins DE 95 T.Lancaster 60 C.McGovern SLB 58 D.Wubb C 63 C.Linsley OLB 91 P.Smith 65 R.Leary WLB 58 V.Miller RG 77 B.Turner ILB 50 B.Martinez</th> <th>Offense Defense Offense 10 E.Sanders DE 99 A.Gottsis WR 17 D.Adams</th>	(30) FIELD GOALS (made () & missed) M.Crosby (42) (41) 45WR Total (42) Packers (7 10 7 3 0 27	EEN BAY SUBSTITUTIONS — K 2 M.Crosby, P 6 J.Scott, WR 10 D.Shepherd, WR 13 A.Lazard, S 25 W.Redmond, CB 27 1. Erown, RB 30 J.Williams, CB 37 J.Jackson, CB 38 T.Williams, CB 39 C.Sullivan, LS 43 H.Bradley, LB 44 T.Summers, LB 51 K.F. (Sany, G 62 L.Patrick, T/G 70 A.Light, TE 80 J.Graham, WR 81 G.Allison, TE 85 R.Tonyan, TE 88 E.Baylis, DL 96 K.Keke, DL 98 T. PLAY — QB 8 T.Boyle, INACTIVES — WR 16 J.Kumerow, RB 22 D.Williams, CB 29 K.Hollman, LB 42 O.Burks, G 61 C.Mankey, DL 90 M.Adams.	Son II.B 47 J.Jewell	72 G.Bolles NT 96 S.Harris LT 69 D.Bakhtlari NT 97 K.Clark 66 D.Risner DE 95 D.Wolfe LG 74 E.Jenkfins DE 95 T.Lancaster 60 C.McGovern SLB 58 D.Wubb C 63 C.Linsley OLB 91 P.Smith 65 R.Leary WLB 58 V.Miller RG 77 B.Turner ILB 50 B.Martinez	Offense Defense Offense 10 E.Sanders DE 99 A.Gottsis WR 17 D.Adams
Tackles for a loss-number and yards NET YARDS PASSING Times thrown - yards lost att. to pass. Gross yards passing PASS ATT-COMP-INT Average gain per pass play KICKOFFS Number-In EZ-Touchbacks PUNTS Number and Average Had Blocked	N. JOJI		'	ES FumLos	KICK RETURNS NO YDS AVG FC LG TD 1, Depender 1 60 60.0 0 60 0 (Tback) 5 0 0 0 0 0 0 Returns 1 60 60.0 0 60 0 0	Returns 1 3 3.0 2 3 0
Kicking Made-Attern FIELD GOALS Made RED-ZONE EFFICIE GOAL-TO-GO EFFIC SAFETIES FINAL SCORE TIME OF POSSESSI	No. and Yards Punt No. and Yards Kicko No. and Yards Intere PENALTIES Number of TOUCHDOWNS Rushing Passing	FGs - PATs had blo Net Punting Averag	otal	FUMBLES Fum Lo J.Alexander 0 P.Smith 0 R.Gary 0	KICK RETURNS NO (†back) 4 Returns 0	(ťback) 1 Returns 0

FUMBLES N.Fant J.Flacco Total	KICK RETURNS D.Spencer (t'back) Returns	PUNT RETURNS D.Spencer (t'back) Returns	PUNTING C.Wadman Total	INTERCEPTIONS Total	Total	PASS RECEIVING C.Sutton P.Lindsay R. Freeman N.Fant J.Heuerman E.Sanders	PASSING J.Flacco Total	RUSHING P.Lindsay R.Freeman J.Flacco Total
Fum	RNS NO	RNS NO	ωω δ	SNOI		IVING	ATT C	
Own Fum Lost Rec 1 1 0 1 1 0 2 2 0	≤	YDS 0	YDS 148 148	0 N	20	δ	20 20 	Denver ATT 21 15 2 38
n 0 0 0 0			AVG 49.3 49.3	YDS 0	213	YDS 87 49 10 37 20 10	YDS SH 213 6 213 6	er Brond YDS 81 63 5 149
0 0 TD	AVG 60.0 60.0	AVG 3.0 0.0	NET 42.7 42.7				SK/YD 6/52 6/52	òs
Opp FF Rec 0 0 0 0	7 0000	70 02 2	.7.7 1	AVG	10.7	7.4 17.4 12.3 2.5 12.3 10.0	- -	AVG 3.9 4.2 2.5 3.9
0 Yds	₆₀ စ ်	င် ၁ ၁ ၁ ၁	B 1 1	₀	52	52 36 17 10 6	525 6	13.33.9 G
6 00	QGOG	ω οω Ω					1 1 Z	
Out Bds 0 0	000 T	6 oo	59 59	0 T	0		75.8	2002
FUMBLES J.Alexander P.Smith R.Gary Total	(t'back) Returns	PUNT RETUR D.Shepherd (out of bounds) (t'back) Returns	PUNTING J.Scott Total	INTERCEPTION D. Savage	G.Allison Total	PASS RECEI M.Valdes-Scan D.Adams J.Williams D.Vitale M.Lewis R.Tonyan A.Jones	PASSING A.Rodgers Total	RUSHING J.Williams A.Jones A.Rodgers Total
nder h	RETURNS	RETURNS erd ounds)	PUNTING NO J.Scott 4 Total 4	INTERCEPTIONS D.Savage Total	G.Allison Total	PASS RECEIVING M. Valdes-Scantling D. Adams J. Williams D. Vitale M. Lewis R. Tonyan A. Jones	>	RUSHING J.Williams A.Jones A.Rodgers Total
LES Fum nder 0 h 0	RETURNS NO 4	NS NO	N 0 4 4		G.Allison Total	-Scantling s	ATT 29 29 29	ω
LES FumLost Rec nder 0 0 h 0 0 0 h 0 0 0	RETURNS NO	S	NO YDS 4 212 4 212	0	G.Allison 1 Total 17	Scantling NO Scantling 6 Scantling 4 S S 1 1 1 1 1	>	Green ATT 12 10 10 23
LES Fum nder 0 h 0	RETURNS NO YDS 4 0	NS NO YDS	NO YDS AVG 4 212 53.0 4 212 53.0		G.Allison 1 -1 Total 17 235	-Scantling s	ATT CMP YDS 29 17 235 29 17 235	Green ATT 12 10 10 23
Own Own Ider 0 0 0 0 1 0 0 0 0 1 0 0 0 0 0 1 0 0 0 0	RETURNS NO YDS AVG 4 0 0.0 0 0 0.0	NS NO YDS AVG	NO YDS 4 212 4 212	0	1 -1 -1 17 235 13	Scantling NO Scantling 6 Scantling 4 S S 1 1 1 1 1	ATT CMP YDS S 29 17 235 29 17 235	Green Ba) 3 ATT 12 10 1 23
Own Opp LES FumLost Rec Yds TD FF Rec nder 0 0 0 0 1 1 0 0 0 0 0 1 1 0 0 0 0 0 1 1 0 0 0 0	RETURNS NO YDS 4 0	NS NO YDS AVG FC	NO YDS AVG NET TB 4 212 53.0 47.3 1 4 212 53.0 47.3 1	NO YDS AVG 1 0 0.0 1 0 0.0	1 -1 -1.0 17 235 13.8	ECEIVING NO YDS AVG -Scantling 6 99 16.5 8 14.0 9 17.0 1 19 19.0 1 4 4.0	ATT CMP YDS SK/YD 29 17 235 0/0 29 17 235 0/0	Green Bay Packers ATT YDS AVG 12 59 4.9 10 19 1.9 1 -1 -1.0 23 77 3.3
Own Own Ider 0 0 0 0 1 0 0 0 0 1 0 0 0 0 0 1 0 0 0 0	RETURNS NO YDS AVG 4 0 0.0 0 0 0.0	NS NO YDS AVG	NO YDS AVG NET T 4 212 53.0 47.3 4 212 53.0 47.3	NO YDS	1 -1 17 235	ECEIVING NO VDS AVG L Scantling 6 99 16.5 4 56 14.0 2 27 13.5 27 27.0 1 19 19.0 1 1 1 1 1 1 1 1 1 1 1 1 1 1 1 1 1 1 1	ATT CMP YDS SK/YD TD 29 17 235 0/0 1 29 17 235 0/0 1	Green Bay Packe 3 ATT YDS 12 59 10 10 1 0 1 -1 23 77

Visitor	Home	Visitor	Home
Broncos	Packers	Broncos	Packers
TOTAL FIRST DOWNS 20	16	FGs - PATs had blocked0-0	0-0
By Rushing	7	Net Punting Average	47.3
By Passing	∞	TOTAL RETURN YARDS (not inc. kickoffs)3	0
By Penalty	_	No. and Yards Punt Returns	0-0
CY 8-15-53%	2-9-22%	No. and Yards Kickoff Returns	0-0
FOURTH-DOWN EFFICIENCY 1-2-50%	0-0-0%	: No. and Yards Interception Returns	1-0
TOTAL NET YARDS310	312	PENALTIES Number and Yards3-27	7-53
Total Offensive Plays73	52	FUMBLES Number and Lost2-2	0-0
Average gain per offensive play4.2	6.0	TOUCHDOWNS 2	ω
	77	Rushing	2
Total Rushing Plays	23	: Passing	_
Average gain per rushing play3.9	3. 3.	EXTRA POINTS Made-Attempts	3-3
Tackles for a loss-number and yards2-3	4-9	: Kicking Made-Attempts1-2	3-3
NET YARDS PASSING 161	235	FIELD GOALS Made-Attempts1-1	2-3
Times thrown - yards lost att. to pass 6-52	0-0	RED-ZONE EFFICIENCY 2-3-67%	2-2-100%
Gross yards passing 213	235	: GOAL-TO-GO EFFICIENCY2-3-67% 2-2-100%	2-2-100%
PASS ATT-COMP-INT29-20-1	29-17-0	SAFETIES	0
Average gain per pass play	8.1	FINAL SCORE	27
S	6-6-5	TIME OF POSSESSION	24:26
PUNTS Number and Average 3-49.3	4-53.0	•••	

Philadelphia Eagles

Green Bay Packers

RREEN BAY, Wis. (AP) — The short-handed Philadelphia Eagles promoted Graig James, the second-year undrafted cornerback to the active roster two days before the prime-time matchup in Green Bay, James responded by making the game-winning play in the 34-27 win over the Packers on Thursday night.

With 25 seconds left, James ij jumped a quick slam by Marquez Valdes-Scantling and tipped Aaron Rodgers pass into the end zone where Nigel Bradham collected it and sealed the victory.

Combrate it and seated the victory.

Londain Howard gained Green Bay for his second career three-touchdown game and the Eagles (2-2) ended a two-game losing streak.

Howard finished with 87 yards on 15 carters and two bucchdowns rushing and one receiving, Carson Wentz went 16 for 27 for 180 yards, three scores and no turnowers, and the Eagles rebunded after losing consecutive games by a combined seven points.

Rodgars started 10 for 10 and finished 34 for 53 for 422 yards, two for the field for the Packers (3-1) on the last drive because of a toe injury. Adams was for the field for the Packers (3-1) on the last drive because of a toe injury. Adams was for the field on a streicher late in the fourth quarter, which forced coach houg Peelsson to turn to James.

Rodgars had first-and-goal from the 1 after the delay and threw four straight incompletions.

After puriting on its first two drives and falling behind 10-0, Philadelphia scored on four straight possessions against a defense that had only given up 35 hough the first three games.

Sacked six times in the previous two games, Wentz managed to stay upright. Zach Ertz had a team-high seven catches for 65 yards, and Alshon Jeffery, who is sacked six times in the previous two games, Wentz managed to stay upright. Zach Ertz had a team-high seven catches for 65 yards, and Alshon Jeffery, who is sacked six times in the previous two games. Wentz managed to stay upright. Zach Ertz had a team-high seven catches for 65 yards, and Alshon Jeffery, who is sacked six times in the previous two games. Wentz managed to stay upright. Zach Ertz had a team-high seven catches for 65 yards, and Alshon Jeffery, who is sacked six times in the previous two games. Wentz managed to stay upright. Zach Ertz had a team-high seven catches for 65 yards, and Alshon Jeffery, who is sacked six times in the previous two games. Wentz managed to stay upright. Zach Ertz had a team-high seven catches for 65 yards, and Alshon Jeffery. Who is a first two for the hird consecutive game as two years and d

OFFICIALS — Referee: Clay Martin (19); Umpire: Fred Bryan (11); Down Judge: Jerod Phillips (6); Line Judge: Gary Arthur (108); Field Judge: Nathan Jones (42); Side Judge: Greg Gautreaux (80); Back Judge: Gregory Wilson (119); Replay Official: Tom Sifferman

STARTING LINEUPS

GREEN BAY SUBSTITUTIONS — K 2 M.Crosby, P 6 J.Scott, WR 10 D.Shepherd, WR 13 A.Lazard, CB 27 T.Smith, CB 28 T.Brown, CB 37	11 C.Wentz S		13 N.Agholor S	88 D.Goedert CB	86 Z.Ertz CB	65 L.Johnson OLB	79 B.Brooks MLB	62 J.Kelce					Philadelphia Eagles	
M.Crosby, P 6 J.Scott, WR 10 D.Shepherd	42 A.Sendejo F							B.Graham	F.Cox L	H.Ridgeway L	D.Barnett V	Defense		STARTING LINEUPS
WR 13	В 3	RB 3	В 1	R 8	 &	T 7	G 7	6	3 7	6	R 1			(O)
A.Lazard, CB 27 T.Smi	0 J.Williams	3 A.Jones	2 A.Rodgers	3 M.Valdes-Scantling	0 J.Graham	5 B.Bulaga	7 B.Turner	3 C.Linsley	4 E.Jenkins	9 D.Bakhtiari	7 D.Adams	Offense	Green Ba	
th, CB 28	S	S	S					OLB		N	유		Bay Packers	
T.B	26	25	∽	20	23	55	50	91	95	97	94	De	ers	
rown, CB 37	26 D.Savage	25 W.Redmond	A.Amos	K.King	J.Alexander	Z.Smith	B.Martinez	P.Smith	T.Lancaster	K.Clark	D.Lowry	Defense		
Total	B.Gra	D Bar	E			Retur	(+,pac	M.Sai	SS			Retur	(out o	PUN

J.Jackson, CB 38 T.Williams, CB 39 C.Sullivan, LS 43 H.Bradley, LB 44 T.Summers, FB 45 D.Vitale, LB 51 K.Fackrell, LB 52 R.Bady, G 62 L.Patrick, T/G 70 A.Light, WR 81 G.Allison, TE 85 R.Tonyan, TE 88 E.Baylis, TE 89 M.Lewis, LB 93 B.Goodson, DL 96 K.Keka, DL 98 F.Brown. **DID NOT PLAY** — 0B 8 T.Boyle. **INACTIVES** — WR 16 J.Kumerow, RB 22 D.Williams, CB 29 K.Hollman, LB 42 O.Burks, G 61 C.Madison, G/T 67 A.Pankey, DL 90 M.Adams.

FIELD GOALS (made () & missed)

T.Williams	P.Smith	D.Lowry	K.Clark	A.Amos	W.Redmond	B.Martinez			Eagles	Packers	Eagles	Packers	Eagles	Eagles	Packers	Eagles	Packers	Packers	Team		HOMF:	VISITOR:		
1 2	ى د د د	. ω . o	3 4	5 2	7 1	13 4				3 3:16										9	Green Bay Packers	Philadelp		
0	-	0	_	_	0	0	뒾		ے	ے.	ے	G	ے	0	<	Α	<	A	0		≥ Pa	hia E		
ယ	ມເ	ာ ယ	7			17			.HOW	.Grah	.How	Allis	How	.Goe	I.Cro	.Jeffe	I.Cro	.Jone	lay	9	ckers	agles		
0-0							CO.	മ	ard 2	am 1	ard 2	on 19	ard 1	dert 3	sby 3	Į 6	A.Crosby 30	S V S	Desc			0,		
						0	2	GREEN BAY DEFENSIVE S	a z ya. run (J.EIIIOtt K	4 yd.	U yd.	yd.		yd. F	yd.	yd. pa	0 yd.	d. rur	ripti					
0 0							Ĩ	Ë	nn (pass	pass	pass fron	run (J.Elliot	pass from C.Wentz (d. Field Goal	oass fr	Field	(M	9					
						0	דו דו	₹		Trom	mon	from	Ellio	from	Goal	rom C.Wentz	Field Goal	Crost	Extra					
						,		ᇛ	II KIC	A.R	C	A.Ro	# Kic	C.W	$\overline{}$.Wer	(15-78,	by Kic	Po					
0-0							D. P	買	K) (0-	odge	entz	dger	Σ 4	7106	7-63, 3:24)	J 7	78, 8	Š G	E					
0	0	0	0	0	0	0	0	3	, ,	7, (M	(pass	s (M	(4-17, (Ē	24)	E	8.01)	89	Driv					
Gala	Totals	K.King	T.Lancaster	R.Gary	J.Alexander	B.Goodson		E STATISTIC	(ICK) (8-75, 4:U3)	(M.Crosby Kick) (8-72	d 20 yd. pass from C.Wentz (pass failed) (8-76, 3:43)	Crosby kick) (7-70):54)	ott kick) (11-60, 5:39)		tt kick) (5-34, 2:13)		2:18)	e Info)		7	0	_	M.Cros
							_	လ (၀	-	3.3) ·	0:50	:	39)		:		i			3	21	v	ģ
						2	7	(official	:	£ :	:	:		1	1	1	:	1						
						0		<u>a</u>	:	1	:	1	1	1	1	1	:	i						
						0			:	:	1	1	1	1	1	1	:	1		-	7	ග (ω	
	<u> </u>					2			:	1	1	i	1	1	1	1	1	1						
5						임			:	i	:	1	:	:	:	:	:	:		,	_	~ 10	_	(3
-	7 -	0	0	0	0	0	BH		:	:	:	:	:	:	:	:	:	:			_	41		(30)(31)
c	o c	0	0	0	0	0	H		:		:	:	:	:	:	:	:	:	Visitor			L	_	=
•	o	0	0	0	0	0	H		4	2 7	7	22	2 2	24			I C		or		>	0	7	
9)	0-0	0-0	0-0	0-0	음	<u>=</u>												ᅜ	:		ŀ	-	
(4 0					B		17	77	20	022	3 2	5 2	5 2	5	10	; ~	Home	į	97	4	<u> </u>	

FUMBLES D.Barnett B.Graham Total	KICK RETURNS M.Sanders (out of bounds) (t'back) Returns	PUNT RETURNS D.Sproles (out of bounds) Returns	PUNTING C.Johnston Total	INTERCEPTIONS N.Bradham Total	Total	PASS RECEIVING Z.Ertz A.Jeffery J.Howard D.Goedert M.Hollins	PASSING C.Wentz Total	RUSHING J.Howard M.Sanders C.Wentz D.Sproles Total
Fum L	NS NO	NS NO	S 044	SNO		/NG	ATT 1 27 27 27	_
Own Lost Rec 0 0 0 0	777	YDS	YDS 167 167	0 N	16	12337 0	CMP YI 16 1	ATT 15 33 1 5 33 1 5 3 5 5 5 5 5 5 5 5 5 5
in C Yds 7		0.00 0.00 0.00	AVG 41.8 41.8	YDS 22 22 22	160	YDS 65 38 28 16 13	YDS SK/YD 160 0/0 160 0/0	YDS 87 72 13 4 176
0 0 1 1 0 1 1	AVG 38.5 0.0 38.5		41.8 41.8	AVG 22.0 22.0	10.0	AVG 9.3 12.7 9.3 8.0 13.0	% d 0 0 0 0 0 0 0 0 0 0 0 0 0 0 0 0 0 0	AVG 5.8 6.5 2.2 4.0 5.3
Rec 1	0000 0	-0- C	00 H				20t 20t	
Yds TD 0 0 4 0 4 0	67 0 0 67	٥٥٥٥ ت	Ν20 ωω	222 6	20	14 16 16 13 13	00 Z	30 30 30
Out	00000	6 o o o	51 51 51	00 T	ω	00 T	RT 113.2 113.2	20002
FUMBLES A.Rodgers Total	KICK RETURNS T.Smith (t'back) Returns	PUNT RETURNS D.Shepherd Returns	PUNTING J.Scott Total	INTERCEPTIONS Total	M.Lewis D.Vitale R.Tonyan J.Williams Total	PASS RECEIVING D.Adams J.Graham A.Jones G.Allison M.Valdes-Scantling	PASSING A.Rodgers Total	A.Rodgers A.Jones G.Allison D.Vitale Total
Eum-L	NS NO	NS NO	N N	SNS		ing Ing	ATT 6	
Own Fum Lost Rec 1 1 0	YDS 45	YDS	888	o o	34-1-22		CMP YI 34 4 34 4	ATT 13 13 20 20
Yds .	AVG 5 22.5 0 0.0	>	AVG 41.5 41.5	YDS 0	15 11 0 422	YDS 180 61 37 52 47	YDS SKYD 422 1/8 422 1/8	YDS 46 21 7 7
0 0 1 0			NET 41.5 41.5	AVG	7.5 11.0 0.0	AVG 18.0 17.3 15.7	% To	9.2 1.6 7.0 3.0 3.9
Rec V	0 00 C	ಎ ಎ ೧	Тв		010004		58 58 58	_
Yds TI 0 (25 0 25	၀ င် ၀	0 0	0 و	580118	58 15 14 14 26	-Ξ	14 7 7 14 14
Out TDBds 0 0	d 000	0 0 T	52 52	0 T	N000C	5 0-0-0	RT 93.4 93.4	-00-0 T

32:21	27:39	TIME OF POSSESSION	2-41.5	PUNTS Number and Average 4-41.8
27	34	FINAL SCORE		KICKOFFS Number-In EZ-Touchbacks 6-5-4
0	0	SAFETIES	7.7	Average gain per pass play
1-3-33%	4-4-100%	GOAL-TO-GO EFFICIENCY	57	PASS ATT-COMP-INT27-16-0
3-7-43%	4-4-100%	RED-ZONE EFFICIENCY	422	Gross yards passing 160
2-2	0-1	FIELD GOALS Made-Attempts		Times thrown - yards lost att. to pass
0-0	0-1	: Passing Made-Attempts		NET YARDS PASSING
3-3	4-4	Kicking Made-Attempts		Tackles for a loss-number and yards
3-3	4-5	EXTRA POINTS Made-Attempts	3.9	
2		: Passing		Total Rushing Plays
_	2	Rushing	77	NET YARDS RUSHING 176
ω	5	TOUCHDOWNS	6.6	Average gain per offensive play5.6
<u>-</u>		FUMBLES Number and Lost	74	Total Offensive Plays
5-50	9-93	PENALTIES Number and Yards	491	TOTAL NET YARDS
0-0	1-22	 No. and Yards Interception Returns 	0-1-0%	FOURTH-DOWN EFFICIENCY0-0-0%
2-45	2-77	No. and Yards Kickoff Returns	6-11-55%	EFFICIENCY 5-9-56%
1-0	0-0	: No. and Yards Punt Returns	00	By Penalty
0	cickoffs)22	TOTAL RETURN YARDS (not inc. kickoffs)22	19	By Passing
	41.8	Net Punting Average	4	By Rushing
0-0	0-0	FGs - PATs had blocked	31	TOTAL FIRST DOWNS 24
Packers	Eagles	•••	Packers	Eagles
Home	Visitor	••	Home	Visitor

ARLINGTON, Texas — The "Aarons" were quite comfortable in a 34-24 victory over the Cowboys on Sunday — Aaron Rodgers because he won again at AT&T Stadium nine years after his first victory in the retractable-roof stadium was the 2011 Super Bowl, Aaron Jones because the West Texas kid felt right at home.

Rodgers sipped a sidewinding toss to Robert Tonyan in tight coverage along the sideline to fix one broken play, flipped a left-hander to Tra Carson to rescue ther, and helped Green Bay improve to 5-0 at AT&T Stadium. The first three Green Bay wins over the Cowboys at their 10-year-old stadium were all dramatic, highlighted by Rodgers' improbable 35-yard completion to

The first three Green Bay wins over the Cowboys at their 10-year-old stadium were all dramatic, highlighted by Rodgers' improbable 35-yard completion to Jared Cook to set up a winning field goal on the final play of a 34-31 divisional-round playoff win three years ago.

Not quite the same drama this time after the Packers (4-1) built a 31-3 lead, although Dak Prescott (463 yards passing) and Amari Cooper (226 yards receiving) set career highs trying to keep things interesting in the fourth quarter.

The last hope for Dallas ended with 1:41 left when Brett Maher missed his second field goal — a 33-yarder that would have given the Cowboys a shot at

A.Ro Tota Tota A.R.C.

an onside kick down seven.

An onside kick down seven.

An onside kick down seven.

Missing his biggest threat in Davante Adams because of a toe injury. Rodgers threw for 238 yards without an interception — to the delight of a large contingent of Green Bay fans that pulled off several "Go Pack Go" chains without much resistance from the home crowd.

Prescott, on the other hand, matched a career high with three interceptions, although the first was a drop by Cooper on what should have been a big play early.

The Cowboys (3-2) lost their second straight game and dropped into a tie with Philadelphia atop the NFC East after winning their first three, just as the Packers had done.

Total

Green Bay, Also coming off its frist loss, took sole possession of first in the NFC North with Chicago's 24-21 loss to Dakland. The Packers opened the season with a vin over the Bears.

Jones had a career-high 182 scrimmage yards — 107 rushing and 75 receiving — and opened the scoring with an 18-yard run after being held to 19 and 21 yards sushing the previous two weeks. His four rushing touchdowns led a Cereen Bay franchise record.

On the touchdown that surpassed his previous career high of two and gave Green Bay a 24-0 lead early in the second half. Aaron Jones gestured toward byron Jones while beating him to the plylon on a 5-yard run. The fourth 1D was a 1-yard plungt.

Jones had exactly twice as many scrimmage yards as two-time rushing champion Ezeklei Elliott, who finished with 62 yards on the ground after the Cowboys had to abandon the part of the game their offense is built on to try to erase the four-touchdown deficit.

Cooper had a 53-yard touchdown among his 11 catches and Michael Gallup had 113 yards receiving with a 40-yard score. Prescott, who had never lost when throwing for more than 275 yards, was 27 of 44.

The Cowboys finished with 563 yards, the most they we ever had in a loss. It topped the 554 yards they had in a 26-21 loss to Detroit in 1985. Not long after Cooper's miscue landed in Jaire Alexander's arms in a scoreless game early, the Cowboys were behind for good.

OFFICIALS — Referee: Ronald Torbert (62); Umpire: Terry Killens Jr. (77); Down Judge: Sarah Thomas (53); Line Judge: Mark Steinkerchner (84); Field Judge: Ryan Dickson (25); Side Judge: Scott Edwards (3); Back Judge: Anthony Josselyn (67); Replay Official: Saleem Choudhry

RB WAR

GREEN BAY SUBSTITUTIONS — K 2 M.Crosdy, r to J.Scott, win to U.S. Diphas, LS 43 H.Bradley, LB 44 T.Summers, H8 49 29 K.Hollman, B 32 T.Carson, CB 37 J.Jackson, CB 38 Tr.Williams, CB 39 G.Sullivan, LB 42 O.Burks, LS 43 H.Bradley, LB 44 T.Summers, H8 40 D.Vitale, LB 51 K.Fackrell, LB 52 R.Gary, G 62 L.Patrick, T/G 70 A.Light, TE 55 R.Tonyan, TE 89 M.Lewis, DL 90 M.Adams, DL 96 K.Keke, DID NOT PLAY — 08 8 T.Boyle, INACTIVES — WR 17 D.Adams, RB 22 D.Williams, CB 28 T.Brown, RB 30 J.Williams, LB 53 Ti.Williams, G 61 C.Madison, G/T 67 A.Pankey.

a 주

24	34			5, 0:21)	kick) (2-7	+	4	Cowboys
1							4	Packers
17						т	4	Cowboys
10				5, 1:30)	(ick) (6-75	2:00 M.Gallup 40 yd. pass from D.Prescott (B.Maher kick) (6-75, 1:30)		Cowboys
i cu						Þ	ω	Packers
ω	24		24					Cowboys
00	24					A.Jones 5 yd. run (M.Crosby kick) (7-58, 3:53)	ω	Packers
	17			:		M.Crosby 20 yd. Field Goal (12-79, 6:03)	2	Packers
00	14					ъ	_	Packers
00						A.Jones 18 yd. run (M.Crosby kick) (5-4		Packers
Home	Visitor				_	Play Description (Extra Point) (Drive	Q	Team
24	0	14	10	0	0	Dallas Cowboys	Da	HOME:
34	_ C	ωH	7 K	ωľ	14	een Bay Packers	Gr	VISITOR:
Total	2	4	۵	s	_			
	33WR	54WR (36) 33WF		her	B.Mahe	(20) (38)		M.Crosby
				ed)	& miss	FIELD GOALS (made () & missed		

SCK QBH FF	GREEN
	I BAY
Int PD	DEFENSIV
	/E STATISTICS
	1
	(official)
≝	₽

												0	0-0			0	0-0	4	0	4	0	D.Savage
Ha Ha	8	3-59			20		88				Totals	2	9			0	0-0	4	0	ω	_	Tr.Williams
. 0	0	0-0			ω		_				K.Fackrell	0	0-0			0	0-0	4	0	2	2	R.Gary
2 2	0	0-0			0		2				T.Lancaster	0	0-0			6	2-19	4	2	_	ω	Z.Smith
5 2	0				0		2				0.Burks	0	9			4	<u>ا</u> ۔	4	_			P.Smith
Δ.	0				_		2				D.Lowry	0	9			0	0-0	4	0			B.Goodson
PAS	0				0		2				M.Adams	0				_	0-0	4	0			A.Amos
ē.	0	0-0	0	0	S	9	ω	0	ω	0	K.Clark	0	0-0	0	0	0	0-0	5	_	0	5	W.Redmond
=!	_				0		ω				C.Sullivan	2				0	0-0	6	0			K.King
NET	ω				0		ω				J.Alexander	0				0	0-0	=	0			B.Martinez
Ta	ŏ				QBH		I					ö				QBH	Sck	Η	뒫			

JSHING Jones Jarson Podgers tal
Green ATT 19 6 4 29
Bay Packers YDS A 107 14 -1 120
AVG 5.6 2.3 -0.3
Ին 18t 7 3
TD 0 0 4
RUSHING E.Elliott D.Prescott T.Pollard T.Austin Total
Dallas ATT 12 4 4 21
Cowboy: YDS 62 27 19 14 122
ဂ
Cowboys YDS 62 27 19 14 122
_

TO.S.A.A.

Visitor	Home	Visitor	Home
Packers Cowboys	Cowboys	Packers (Cowboys
TOTAL FIRST DOWNS 24	32	FGs - PATs had blocked0-0	0-0
By Rushing	9	Net Punting Average	33.3
By Passing9	19	TOTAL RETURN YARDS (not inc. kickoffs)59	18
By Penalty	4	: No. and Yards Punt Returns	3-18
THIRD-DOWN EFFICIENCY 3-12-25%	2-8-25%	No. and Yards Kickoff Returns	3-73
FOURTH-DOWN EFFICIENCY0-0-0-0%	0-0-0%	No. and Yards Interception Returns	0-0
TOTAL NET YARDS	563	PENALTIES Number and Yards9-78	11-124
Total Offensive Plays	68	FUMBLES Number and Lost0-0	1-0
Average gain per offensive play5.2	8.3	: TOUCHDOWNS 4	ω
NET YARDS RUSHING 120	122	Rushing4	_
Total Rushing Plays29	21	Passing	2
Average gain per rushing play4.1		EXTRA POINTS Made-Attempts	3-3
Tackles for a loss-number and yards 4-16	1-2	Kicking Made-Attempts4-4	3- 3-
NET YARDS PASSING	441	: FIELD GOALS Made-Attempts2-2	<u>-</u> 3
Times thrown - yards lost att. to pass	3-22	RED-ZONE EFFICIENCY 4-5-80%	1-3-33%
Gross yards passing	463	GOAL-TO-GO EFFICIENCY3-4-75%	1-2-50%
PASS ATT-COMP-INT	44-27-3	SAFETIES	0
Average gain per pass play 6.0	9.4	FINAL SCORE 34	24
KICKOFFS Number-In EZ-Touchbacks 7-7-4	5-5-4	: TIME OF POSSESSION	23:17
PUNTS Number and Average 6-49.5	3-33.3		
Had Blocked	0		

Detroit Lions, 23-22, on Monday night GREEN BAY, Wis. (AP) — It took Mason Crosby 13 seasons to perform his first Lambeau Leap.

The 35-year-old kicker nailed a 23-yard field goal as time expired and jumped into the crowd with a boost from long snapper Hunter Bradley after he finished off a rally for the Green Bay Packers, who benefited from some questionable officiating to edge the

Aaron Rodgers, in his second straight game without top target Davante Adams, completed 24 of 39 passes for 283 yards and two touchdowns, including a beautiful 35-yard throw to Allen Lazard for the first-year pro's first career score.

Rodgers linked up with Jamaal Williams for the other TD. Williams finished with 104 yards on 14 carries and four catches for 32 yards for Green Bay (5-1), which captured its first win in five tries against its NFC North rival.

The Packers, who are off to their first 3-0 start in the NFC North since 2012, might not have pulled it off if not for two fourth-quarter penalties for illegal hands to the face against Detroit 8 Trey Flowers, both of them on third down. The first set up Lazard's touchdown, and the second allowed Green Bay to run the clock down to two seconds before Crosby's game-winner. In both cases, replays showed Flowers' hands on the neck or shoulder — not the face — of a Packers lineman.

Referee Clete Blakeman said each of the calls was made by umpire Jeff Rice, and he discussed the last one with him. Matt Prater was good from 26, 22, 41, 51 and 54 yards for the Lions (2-2-1), who fell to 0-2 under Matt Patricia on Monday night. Detroit lost its last Monday night game to the Jets, 48-17, last year.

Matthew Stafford finished 18 of 32 for 265 yards and was sacked three times.

Kerryon Johnson scored the lone touchdown for the Lions from 1 yard out in the first quarter.

Preston Smith and Za'Darius Smith each had a sack for Green Bay, Preston Smith and Kyler Fackrell combined for the other.

Rodgers was sacked once by Damon Harrison Sr. and threw an interception that bounced off the facemask of an open Darrius Shepherd near the goal line. James Coleman snagged the ball and returned it 55 yards, setting up Prater's last field goal that made it 22-13.

OFFICIALS — Referee: Clete Blakeman (34); Umpire: Jeff Rice (44); Down Judge: Jerry Bergman (91); Line Judge: Thomas Symonette (100); Field Judge: Joe Larrew (73); Side Judge: Jimmy Buchanan (86); Back Judge: Perry Paganelli (46); Replay Official: Matthew Sumstine

STARTING LINEUPS

Green Bay Packers

Detroit Lions

Team Ott Time Play Description (Extra Point) (Drive Info) Visit Lions 1 12.41 M. Prater 26 yd. Field Goal (5-69, 2:19) M. Prater 22 yd. Field Goal (7-64, 437) M. Prater 22 yd. Field Goal (11-64, 5:02) M. Prater 22 yd. Field Goal (13-75, 4:27) M. Crosby 48 yd. Field Goal (13-75, 4:27) M. Crosby 48 yd. Field Goal (13-75, 4:27) M. Crosby 48 yd. Field Goal (13-75, 4:27) M. Prater 41 yd. Field Goal (14-2, 0:38) M. Prater 51 yd. Fi	M.Prater (26) (22) (41) (51) (54) W.Grosby VISITOR: Detroit Lions HOME: Green Bay Packers Detroit Since Fiel Lio GUALS (made () & missed) M.Grosby 1 2 3 10 3 10	GREEN BAY SUBSTITUTIONS — K 2 M.Grosby, P 6 J.Scott, WR 10 D.Shepherd, WR 13 A.Lazard, CB 29 K.Hollman, RB 30 J.Williams, RB 32 T.Carson, CB 37 J.Jackson, CB 37 T.Williams, CB 39 C.Suliwan, LB 42 O.Burks, LS 43 H.Bradley, LB 44 T.Summers, LB 47 T.Williams, LB 51 K.Fackrell, LB 52 R.Gay, 6 62 L.Patrick, T/67 OA.Light, T.E 80 J.Garbam, TE 88 E.Baylis, TE 89 M.Lewis, D.L. 19 0.M.Adams, D.L. 68 K.Keke, DID NOT PLAY — QB 8 T.Boyle, INACTIVES — WR 17 D.Adams, RB 22 D.Williams, S 26 D.Savage, CB 28 T.Brown, G 61 C.Madison, G/T 67 A.Pankey, TE 85 R.Tonyan.	9 M.Stafford CB 29 R.Melvin QB 12 33 K.Johnson SS 32 T.Wilson RB 33 46 N.Bawden FS 21 T.Walker FB 45	82 L.Thomas CB 23 D.Slay WR 16 88 T.Hockenson CB 27 J.Coleman WR 83	F.Ragnow OLB 42 D.Kennard C 63 G.G.lasgow MLB 40 J.Davis RG 77 B.Wanner OLB 52 C.Iones RT 75	Offense 19 K Golladay DE 90 T.Flowers 68 T.Decker DT 98 D.Harisson 68 I.Decker DT 91 A Rabinson
Visitor Home 10 10 10 10 10 10 10 10 11 10 11 11 11	(37) (48) (23) 3 4 OI Total 6 3 0 22 3 10 0 23	CB 29 K.Hollman, RB 30 J.Milliams, RB 44 T.Summers, LB 47 Tr. Williams, LB wis, DL 90 K.Keke DID 28 T.Brown, G 61 C.Madison, G/T 67	Ŝ	ow OLB 55 -Scantling CB 23	OLB 91	⊒.
By Passing. By Penally. THIRD-DOWN EFFICIENC FOURTH-DOWN EFFICIENC FOURTH-DOWN EFFICIENC TOTAL NET YARDS. Total Offensive Plays Average gain per offensive Plays NET YARDS RUSHING. Total Rushing Plays.	TOTAL FIRST DOWNS By Rushing	A.Robinson D.Virgin C.Jones T.Wilson Total	FUMBLES Fur M.Stafford	Returns	KICK RETURNS J.Agnew (t'back)	(downed) Returns
FICIEN FI	SNWC	1000	Ov 1 0	2	ω NO N	020
ENCY e play.		0 0 0 0 1 -5	wn 1 -5	55	55 c	000
3.0		00000	0 T	27.5	AVG 27.5 0.0	0.00
10 .00 .00 .00 .00 .00 .00 .00 .00 .00	Visitor Lions 13	1 0 1 0 1 2 2 2 2 2 2 2 2 2 3 3 3 3 3 3 3 3 3 3	P Rec	0	00 0	-0-
4-12-3 0-0-	r Home Packers 22 4	0000	Yds TD	28	28 0	000
13 5 5 83% 447 69 6.5 6.5 7170 5.9	me ≱rss 22	00000	Out Bds	0	00 T	000
TOTAL RETUR No. and Yards PENALTIES Nu TOUCHDOWN RUMBLES Nu FUMBLES Nu F	FGs - PATs ha	D.Shepherd Total	FUMBLES F	(t'back) Returns	KICK RETURNS D.Shepherd J.Williams	(downed) Returns

C.Jones C.Jones T.Wilson Total	FUMBLES M.Stafford A.Robinson	KICK RETU J.Agnew (t'back) Returns	J.Agnew (downed) Returns	PUNTING S.Martin Total	INTERCEPT J.Coleman Total	PASS RECE K. Golladay T. Hockenson K. Johnson M. Jones J. McKissic M. Hall J. James D. Amendola Total	PASSING M.Stafford Total	RUSHING K.Johnson M.Stafford J.Agnew J.McKissic Total
1000	Fum -		z	N 044	SNOI	GIVING	ATT 0	
0000	Owr	≤		YDS 186 186	0 N	N 0 0 0 0 0 0 0 0		ATT 133 200 200 200 200 200 200 200 200 200 2
4000	Yds T			AVG 46.5 46.5	YDS 55	YDS 121 21 27 17 7 58 8 8 6		Detroit Lions TT YDS 13 34 3 9 1 9 1 9 20 56
200-	0 			48.8 48.8	AVG 55.0 55.0	AVG 24.2 5.3 13.5 8.5 58.0 6.0 14.7	6°°	AVG 2.6 3.0 9.0 1.3 2.8
N -1 -1 C	`			00 TB	aa E		666 6	
0000		28 28 28	ဝဝဝြ	22 0	ଔ ଧ	Q õVÕ-48800 õ	○○ 코	10 10 10 10
0000	Bds	0 0 0	6 000	27 6	00 T	o oooooooo	3.5.5 7	-000- J
Total	FUMBLES AJones D.Shepherd	KICK RETUR D.Shepherd J.Williams (t'back) Returns	PUNT RETUR D.Shepherd (downed) Returns	PUNTING J.Scott Total	INTERCEPTION Total	PASS RECEIVAL A.Lazard J.Williams A.Jones A.Jones G.Allison M.Lewis M.Valdes-Scant J.Graham J.Kumerow D.Shepherd Total	PASSING A.Rodgers Total	J.Williams A.Jones A.Rodgers M.Valdes-Scantling
2	Fum L	NS NO	NS NC	ωω δ	SNC	VING	39 39	ling
2	Owr	98	_	YDS 155 155	o 0	24 24 22 22 22 24 44		ATT 14 11 3 3 29
0	Yds T			AVG 51.7 51.7	YDS 0	YDS 65 32 13 40 50 48 17 17 17 283	S	Bay Packers YDS A 104 47 10 10 9 170
0 0				NET 51.7 51.7	AVG	AVG 16.3 16.3 13.3 13.3 25.0 24.0 11.8 8.5 11.8	2 2 2 2 2 2 2 2 2 2 2 2 2 2 2 2 2 2 2	cers AVG 7.4 4.3 3.3 9.0 5.9
0	ec Yd			0 TB	_		م 46 66	45 9 12 45
0 0	0 15	21 9 21 21	ဝဝဖ ်		O O	ಀ⊸೦ೲಀೣೲ⊸ೲಀೄ಄	₹	លាលលល់ល្ ថា
0	Out 0 0	6000 5	6 000	53 - 6	0	2000000117		j
	1 0 0 0 0 0 1 0 0 0 0 0 0 0 0 0 0 0 0 0	Own Opp Out FUMBLES FumLost Rec Yds TD FF Rec Yds TDBds FUMBLES FumLost Rec Yds TD FF Rec Yds TDBds FUMBLES FumLost Rec Yds TD FF Rec Yds TDBds FUMBLES FumLost Rec Yds TD FF Rec Yds TDBd PF Rec Yds TDBd <th< th=""><th> No</th><th> RETURNS NO</th><th> A</th><th> NO YDS AVG NET TB IN20 LG TD TOtal NO YDS AVG NET TB IN20 LG TD TOtal NO YDS AVG NET TB IN20 LG TD TOtal NO YDS AVG NET TB IN20 LG TD TOtal NO YDS AVG NET TB IN20 LG TD TOtal NO YDS AVG NET TB IN20 LG TD TOtal NO YDS AVG NET TB IN20 LG TD TOTAL NO YDS AVG NET TB IN20 LG TD TOTAL NO YDS AVG NET TB IN20 TOTAL NO YDS AVG NET TB IN20 TOTAL TOTAL NO YDS AVG NET TB IN20 TOTAL TOT</th><th> PASS RECEIVING NO YDS AVG LG TD AVG ALazard Son Son</th><th> CAPTICMP VDS SKYU TD LG IN RT MASSING ATT CMP VDS SKYU TD LG IN RT MASSING MASSING </th></th<>	No	RETURNS NO	A	NO YDS AVG NET TB IN20 LG TD TOtal NO YDS AVG NET TB IN20 LG TD TOtal NO YDS AVG NET TB IN20 LG TD TOtal NO YDS AVG NET TB IN20 LG TD TOtal NO YDS AVG NET TB IN20 LG TD TOtal NO YDS AVG NET TB IN20 LG TD TOtal NO YDS AVG NET TB IN20 LG TD TOTAL NO YDS AVG NET TB IN20 LG TD TOTAL NO YDS AVG NET TB IN20 TOTAL NO YDS AVG NET TB IN20 TOTAL TOTAL NO YDS AVG NET TB IN20 TOTAL TOT	PASS RECEIVING NO YDS AVG LG TD AVG ALazard Son Son	CAPTICMP VDS SKYU TD LG IN RT MASSING ATT CMP VDS SKYU TD LG IN RT MASSING MASSING

3) (23) OI Total 0 22 0 23	TOTAL FIRST DOWNS	Lions Pa	Home Packers 22 4	FGs - PATs had blocked	Lions 0-0	Packers 0-0 51.7
Visitor Home	By Passing	10	5 3	TOTAL RETURN YARDS (not inc. kickoffs)55 No. and Yards Punt Returns0-0	ffs)55	19
: : : : ಪರ	ENCY	3-13-23% 4-12-33%	2-33%	No. and Yards Kickoff Returns	2-55	6-96
13	FOURTH-DOWN EFFICIENCY	1-1-100% (0-0-0%	No. and Yards Interception Returns	1-55	0-0
13 10	TOTAL NET YARDS	299	447	PENALTIES Number and Yards	8-50	6-48
5 5	Total Offensive Plays	55	69	FUMBLES Number and Lost	1-0	2-2
19	Average gain per offensive play	5.4	6.5	TOUCHDOWNS	1	2
22 13	NET YARDS RUSHING	56	170	Rushing	: 1	0
22 23	Total Rushing Plays	20	29	Passing	0	2
	Average gain per rushing play	2.8	5.9	EXTRA POINTS Made-Attempts	1-1	2-2
	Tackles for a loss-number and yards	0-0	0-0	Kicking Made-Attempts		2-2
SH FF FR Int PD	NET YARDS PASSING	243	277	FIELD GOALS Made-Attempts	5-5	ა -ა
	Times thrown - yards lost att. to pass	3-22	1-6	RED-ZONE EFFICIENCY	. 1-3-33%	1-4-25%
0 0 0-0 0	Gross yards passing	265	283	GOAL-TO-GO EFFICIENCY	1-2-50%	1-2-50%
0 0 0-0 0	PASS ATT-COMP-INT	32-18-0 3	39-24-1	SAFETIES	0	0
0 0 0-0 1	Average gain per pass play	6.9	6.9	FINAL SCORE	22	23
0 0 0-0 1	KICKOFFS Number-In EZ-Touchbacks	7-1-0	5-5-3	TIME OF POSSESSION	26:56	33:04
	PUNTS Number and Average	4-46.5	3-51.7			
0 0 0 0 0 0 0 0 0 0 0 0 0 0 0 0 0 0 0 0	Had Blocked	0	0			
0						

B.Goodson Z.Smith B.Martinez P.Smith D.Lowry A.Amos K.King K.Fackrell

201000000

K.Clark
C.Sullivan
O.Burks
W.Redmond
Tr.Williams

32 0 0 1 1 1 2 2 **5**

600-000 W

T.Lancaster M.Adams

J.Jac D.Wa J.Ric D.Ca

with Aaron Rodgers at the helm. And it was scary. GREEN BAY, Wis. (AP) — The Green Bay Packers gave the rest of the NFL its first true glimpse of what Matt LaFleur's offense can look like

Rodgers had his best game by far under the new Packers coach, throwing for 429 yards and five touchdowns and running for another as Green Bay beat the Oakland Raiders, 42-24, on Sunday.

Rodgers completed 25 of 31 passes to eight different targets and finished with the first perfect passer rating of his career, leading LaFleur's

offense to a season high in points

Even with top target Daviante Adams sidelined for the third straight game with turf toe, Rodgers threw for his most touchdowns in a game since Sept. 28, 2015, against the Chiefs.

Derek Carr finished 22-07-07-28 for 283 yards, two touchdowns and two costly turnovers for the Raiders (3-3), who lost their eighth straight against Green Bay, dating back to 1990. The Packers (6-1) have scored 30-plus points in each of their last five games against the Raiders. Green Bay took the lead for good on a 2-yard touchdown from Rodgers to Jamal Williams with 3:27 to go in the first half. The score capped an 11-play, 82-yard drive that took up 8:06— the Packers' longest drive of the season— and madeit 14-10.

Carr put the Raiders in position to retake the lead with a 48-yard completion down the middle to Darren Waller, giving Oakland first and goal at the 3.0 n second down, as Carr scrambled for the pylon, Blake Martinez for ceal a fumble and the ball went through the end zone for a touchback. Rodgers made Oakland pay, finding Jake Kumerow for a 37-yard touchdown to make it 21-10 at halftime.

The Raiders had seven penalties for 87 yards in the first half. They finished with eight penalties for 97 yards.

Rodgers opened the second half with a 59-yard completion to Marquez Valdes-Scantling. Four plays later, Rodgers crossed the goal line on a 2-yard touchback.

PAS D.Ca M.GI Total

D.Wa K.Do J.Jac T.Dav F.Mo D.Ca H.Re M.At D.Wa J.Ric Total

a 3-yard run.

Carr and Waller connected on a 7-yard score to cut the Green Bay lead to 28-17.

Carr and Waller connected on a 7-yard score to cut the Green Bay lead to 28-17.

Jimmy Graham got into the action, scoring his third touchdown of the season on a 3-yard pass from Rodgers before the end of the third. Jimmy Graham got into the action, scoring his third touchdown of the season on a 3-yard pass from Rodgers before the end of the third. Kevin King picked off Carr in the end zone with 8:09 to play. That led to Rodgers' sixth score of the day, a 74-yard pass to Valdes-Scantling, who finished with the two catches for 133 yards. Valdes-Scantling was a game-time decision after suffering knee and ankle injuries on Monday night against the Lions. Geronimo Allson, who was also listed as questionable, had four catches for 33 yards.

Mike Glennon relieved Carr late in the fourth and found Waller for a 17-yard score for the Raiders.

OFFICIALS — Referee: Alex Kemp (55); Umpire: Richard Hall (49); Down Judge: Mike Carr (63); Line Judge: Jeff Bergman (32); Field Judge: John Jenkins (117); Side Judge: Dale Shaw (104); Back Judge: Steve Freeman (133); Replay Official: Michael Chase

STARTING LINEUPS

A.Co Total

Total

N

T.Da Retu

T.Da Retu

	Oakland Offense	Raiders I	Defe	Defense			reen	Bay Packers	De	<u></u>
₽	11 T.Davis		96	C.Ferrell	WR	8	G.Allison	品		94 D.Lowry
7	74 K.Miller		92	P.Hall	<u>-</u>	69	D.Bakhtiari	2		
E E	64 R.Incognito		90	J.Hankins	LG	74	E.Jenkins	묘		
С	61 R.Hudson		97	J.Mauro	C	යි	C.Linsley	은		
RG	66 G.Jackson		59	T.Whitehead	RG	77	B.Turner	Ξ		
끅	72 D.Sharpe		50	N.Morrow	RT	75	B.Bulaga	ᇤ		
H	83 D.Waller		20	D.Worley	WR	89	M.Lewis	OLB		
H	85 D.Carrier		21	G.Conley	WR	16	J.Kumerow	СВ		
Ħ	87 F.Moreau		29	L.Joyner	QB	3	A.Lazard	CE		
QB	4 D.Carr	SS	42	42 K.Joseph	RB	12	A.Rodgers	S		
B	28 J.Jacobs		25	E.Harris	FB	ၽ	A.Jones	S		

GREEN BAY SUBSTITUTIONS — K 2 M.Crosby, P 6 J.Scott, OB 8 T.Boyle, WR 10 D.Shepherd, RB 22 D.Williams, CB 28 T.Brown, CB 29 K.Hollman, RB 30 J.Williams, CB 37 J.Jackson, CB 38 Tr.Williams, CB 37 S.Julivan, LB 42 O.Burks, LS 43 H.Bradley, LB 44 T.Summers, RB 45 D.Witale, LB 51 K.Fackrell, LB 52 R.Gary, G 62 L.Patrick, TIG 70 A.Light, TE 80 J.Graham, WR 83 M.Valdes-Scantling, TE 88 E.Bayils, DL 90 M.Adams, DL 96 K.Keke, INACTIVES — WR 11 R.Grant, WR 17 D.Adams, S 26 D.Savage, LB 47 T.Williams, G 61 C.Madison, G/T 67 A.Pankey, TE 85 R.Tonyan.

D.Ca Tota

FIELD GOALS (made () & missed)

Team Raiders Packers Raiders Raiders Packers Packers Packers Packers Packers Raiders Raiders Packers	VISITOR: HOME:	D.Carlson
Ott Time 1 12:21 1 9:42 2 11:33 2 3:27 2 0:12 3 12:04 3 6:28 4 1:32	Oakland Raiders Green Bay Packers	
Play Description (Extra Point) (Drive Int Dictions) (Drive Int Dictions) (Prof. 239). A.Jones 21 yd. pass from A Rodgers (McCrosb) F. Moreau 10 yd. pass from D. Carr (D. Carlson Ko. L. Williams 2 yd. pass from A Rodgers (M. Crosb) L. Williams 2 yd. pass from A Rodgers (M. Crosb) A Rodgers 3 yd. run (M. Crosby kick) (5-78, 2-5). L. Kumerow 37 yd. pass from D. Carr (D. Carlson Kick) L. Carlson Kick) (Sardies Santing 74 yd. pass from A Rodgers (M. Crosb) M. Valdes - Carr (D. Carlson Kick) L. Graham 3 yd. pass from A Rodgers (M. Crosb) M. Valdes Santing 74 yd. pass from M. Glennon (D. Carlson D. Waller 17 yd. pass from M. Glennon (D. Carlso	aiders Packers	(45)
by kick) (6-7) (6-7) (6-7) (7-8) (14-86) (14-86) (15-75) (16-7	73 1	
Visitor ck) (6-75, 2:39) 3 ck) (14-86, 8:28) 10 cick) (1-82, 8:06) 10 ck) (7-80, 1:37) 10 v kick) (7-80, 1:37) 17 11-75, 5:23) 17 cick) (8-85, 4:35) 17 cick) (8-85, 4:35) 17 cick) (4-40, 0:37) 24	14 7 14	
1:41)	14 7	
Visitor 3 3 3 3 1 1 1 1 1 1 1 1 1 1 1 1 1 1 1 1	7 7 4	
Visitor 3 3 10 10 10 10 17 17 17 17 17 17 17 17 17 17 17 17 17	00	
Home 0 7 7 14 21 28 28 35 42 42	Total 24 42	

GREEN BAY DEFENSIVE STATISTICS (official)

			Ħ	Ħ		QB	Ŧ	Ξ	Ħ	B						Sck	먪		H		6
B.Martinez	10	10	0	20	0-0	0	_	0	0-0	0	T.Lancaster	2	_	0	ω	0-0	0	0	0	0-0	0
K.Clark			0	9		0	0	0	9	0	J.Alexander					0-0	0		0		0
W.Redmond			0	00		0	0	0	9	0	0.Burks					0-0	0		0		0
A.Amos			0	6		0	0	0	9	2	K.Fackrell					0-0	0		0		0
K.King			0	ر ت		0	0	0	1	_	K.Keke					0-0	0		0		0
M.Adams			0	4		0	0	0	9	0	D.Lowry					0-0	0		0		0
Z.Smith			0	4		_	0	0	9	0	C.Sullivan					0-0	0		0		0
R.Gary			0	4		0	0	0	9	0	P.Smith					0-0	_		0		0
B.Goodson			0	4		0	0	0	0-0	0	Totals					2	2		0		ω

Had Blocked

0

BBNSKB

MBLES Fi arr al	OK RETURNS lavis ack) urns	NT RETURNS avis urns	NTING NOIS	TERCEPTIONS	oreau oreau arrier enfrow vteman vteman (chard	SS RECEIVING /aller oss cobs	SSING A: arr ilennon	<u>a.</u>	SHING tcobs Vashington ichard
Fum Lo:	25 20	2 2 N	22 0	3,		០	TT CMP 28 22 3 2 31 24		
Own Lost Rec 1 0 1 0	YDS 49 0 49	YDS 47 47	106 A	o o	24-1-12221	.ωω√ δ	WIP YDS 22 293 2 36 2 36 24 329	31 ,	ATT 21 6 27
Yds TE	AVG 24.5 0.0 24.5 24.5	AVG 23.5 23.5	AVG 53.0 53.0	YDS 0	224 224 126 329 329	126 54 10	S SKYD	155	Oakland Raiders ATT YDS 21 124 6 29 2 2
0	000 C	C	53.0 53.0	AVG	12.0 11.0 7.0 36.0 12.0 13.7	18.0 18.0 18.0	о 3 – 2 д	5.0	78 5.9 4.8 1.0
Opp Rec Y			00 TB	_			م 48 1988		
Yds TD 0 0 0 0	34 34 34	32 32	IN20 2 2	₀	48 48	31 84 84 84 84	-0- Z	42	្នុ 42 42 42
Out TDBds 0 1 0 1	000 T	600	59 59	o 1	ω00000-0	0002 T	RT 119.2 147.2 129.6	0 0	.J
FUMBLES B.Martinez Total	KICK RETURNS D.Shepherd (t'back) Returns	PUNT RETURNS D.Shepherd Returns	PUNTING J.Scott Total	INTERCEPTIONS K.King Total	J. Williams A. Lazard M. Valdes-Scantling J. Kumerow D. Vitale	PASS RECEIVING J.Graham G.Allison A.Jones	PASSING A.Rodgers Total	T.Boyle Total	RUSHING A.Jones A.Rodgers A.Roliliams
Fum Lost 0 0 0 0 0 0		SK SK		2	≣	≤			
	6	N N	ಎ ಎ 🕇	Ø	g	NG	31 Si		
Owr ost Red 0	NO YD:	NO YDS	166 166	.v 0	g 25 25 25	z	25 25	23 33 3	Green E ATT 12 2 3
Own ost Rec Yds T 0 0 0 0 0 0	00 00 00 00 00 00	YDS 0				N 04444	CMP YDS 25 429 25 429		Green Bay Pac ATT YDS 12 50 2 6 3 5
Own Rec Yds TD FF 0 0 0 1 0 0 0 1	YDS AVG 15.0 10 0.0 1 60 15.0	YDS AVG 0 0.0 0 0.0	166 166	NO YDS	25 429	NO YDS 4 4 4 4 4 4 4 4 4 4 4 4 4 4 4 4 4 4 4	CMP YDS SK/YD 25 429 1/8 25 429 1/8	60-3.1	n Bay Packe r YDS 2 50 2 6 2 6
Own Opp Rec Yds TD FF Rec 0 0 1 0 0 0 1 1	00 00 00 00 00 00	YDS 0	YDS AVG 166 55.3 166 55.3	0	2 22234	NO YDS 4 4 4 4 4 4 4 4 4 4 4 4 4 4 4 4 4 4 4	CMP YDS SK/YD TD 25 429 1/8 5 25 429 1/8 5	60-3.	Green Bay Packers ATT YDS AVG 12 50 4.2 2 6 3.0 2 6 1.7 3 2 0.7
Own Rec Yds TD FF 0 0 0 1 0 0 0 1	YDS AVG 15.0 10 0.0 1 60 15.0	YDS AVG 0 0.0 0 0.0	YDS AVG NET 166 55.3 39.7 166 55.3 39.7	NO YDS	3 4 4 14.0 3 12.0 13.0 66.5 2 5.3 27.0 2 43 21.5 25 429 17.2	NO YDS 4 4 4 4 4 4 4 4 4 4 4 4 4 4 4 4 4 4 4	CMP YDS SK/YD TD 25 429 1/8 5 25 429 1/8 5	-3 -1.0 60 2.6	Green Bay Packers ATT YDS AVG 12 50 4.2 15 2 6 3.0 3t 3 5 1.7 3 3 7 0.7 7

Visitor	Home	Visitor	Home
Raiders	Packers	Raiders	Packers
TOTAL FIRST DOWNS 21	22	FGs - PATs had blocked0-0	0-0
By Rushing	ڻ.	Net Punting Average53.0	39.7
By Passing	15	TOTAL RETURN YARDS (not inc. kickoffs)47	0
By Penalty	2	No. and Yards Punt Returns	0-0
I EFFICIENCY 7-11-64%	6-10-60%	No. and Yards Kickoff Returns	4-60
FOURTH-DOWN EFFICIENCY0-1-0%	0-0-0%	: No. and Yards Interception Returns	1-0
TOTAL NET YARDS	481	PENALTIES Number and Yards8-97	3-20
Total Offensive Plays		FUMBLES Number and Lost1-1	
Average gain per offensive play7.8	8.7	TOUCHDOWNS 3	6
NET YARDS RUSHING 155	60	Rushing0	_
Total Rushing Plays31	23	Passing	Δı
Average gain per rushing play5.0		EXTRA POINTS Made-Attempts	6-6
S		Kicking Made-Attempts3-3	6-6
NET YARDS PASSING 329	421	: FIELD GOALS Made-Attempts1-1	0-0
Times thrown - yards lost att. to pass 0-0	1-8	RED-ZONE EFFICIENCY 3-6-50% 3	3-3-100%
Gross yards passing	429	: GOAL-TO-GO EFFICIENCY0-2-0% 3-3-100%	3-3-100%
PASS ATT-COMP-INT	31-25-0	SAFETIES 0	0
Average gain per pass play	13.2	FINAL SCORE	42
KICKOFFS Number-In EZ-Touchbacks 5-2-1	7-6-5	TIME OF POSSESSION	30:24
PUNTS Number and Average2-53.0	3-55.3	• • •	
	,		

KANSAS CITY, Mo. G R

It was supposed to be a prime-time showdown between the Green Bay Packers and Kansas City Chiefs, division leaders each led by two

of the most talented and exciting quarterbacks in the INFL.

Aaron Rodgers and the Packers lived up to the billing, Patrick Mahomes never got the chance.

Radgers threw for 365 yards and three touchdowns, two of them to Aaron Jones on a big night for the Green Bay running back, and the Packers held off fill-in quarterback Matt Moore and the rest of the banged-up Chiefs for a 31-24 victory Sunday night.

Jones had seven catches for 159 yards and added 67 on the ground — a big chunk of them in the closing minutes, when the Packers (7-1) sealed their first win at Arrowhead Stadium since Nov. 4, 2007.

The Chiefs (5-3) hoped Mahomes could make a miraculous recovery 10 days after dislocation his kneecap in Denver in time to play. But after the league MVP was limited all week in pactice, coach Andy Reid amnounced Friday his franchise quarterback would be inactive for the game.

Moore took the relies of the high-powered offense and fared well, throwing for 267 yards with two touchdowns and no picks in the ex-high school coach's first text in once them housens. start in more than two years.

It wasn't the folgers Malonnes matchup everyone wanted, but Moore and Co. made sure it was still an entertaining game between teams with Super Bowl aspirations. It started like most outside the walls of 1 Arrowhead Drive expected, with Rodgers slicing up the defense and Green Bay marching for two quick touchdowns. But after a slady start by Mohore, the journeyman quarterback found a groove. He led the Chiefs on an 89-yard drive that ended with a make-il-rain 29-yard outshown pass to Travil's Keipe, then found Mecole Hardman on a 30-yard pitch-and-catch to knot the game.

The Chiefs led 17-14 at halftime, raising some eyebrows across the league.

Packers head coach Mart Lafetur made a couple adjustments, though, and Rodgers and Co. began to move the hall once more. They used a 15-play drive that spaked up more than half the third quarter to get a tyring field goal, then got the ball back when LeSean McCoy fumbled on the very next play.

The players late. Prodgers conjurted up more of his magic.

With third down at the 3, he dropped back and was flushed from the pocket. He rolled to his right and threw a blind pass to the back comer of the end zone, where Lemail Williams somehow took the ball away from Chiefs inebacker Ben Niemann while tapping both feet inbounds.

Rodgers was tying flat on his back, staring at the sky, as the official signaled touchdown.

The Chiefs answered with another long drive, and just when it appeared they had finally been stopped, the Packers' Tramon Williams was flagged for illegal use of hands. That gave Kansas City the ball inside the 5, and bamien Williams scored on the next play to te it again.

It took the Packers all of 56 seconds to score the eventual winner.

Rodgers again found Jones out of the backfield, and this time he found a lane through the entire Kansas City secondary, It was a foot race from there, and the Speedy running back hop-skipped over the goal line to finish of the Parket of buchdown reception.

ICIALS — Referee: Bı Judge: Mearl Robin	ill Vinovio	h (52 ; Side); Umpire: Bruce Strite Judge: Gary Cavaletto	ICIALS — Referee: Bill Vinovich (52); Umpire: Bruce Stritesky (102); Down Judge: Phil McKinnely (110); Line Judge: Mark Perlman (9); Field Judge: Mearl Robinson (31); Side Judge: Gary Cavaletto (60); Back Judge: Steve Patrick (17); Replay Official: Mark Butterworth	atrick	Kinnely (110); Line (17); Replay Officia	Judge: M. I: Mark Bı		PUNTING J.Scott Total	ωω δ
Green Bav Packers	Packer	o,	STAF	STARTING LINEUPS		Kansas City Chiefs	Xtv Chi		i i	
Offense		Defense	nse			Offense	•	Defense	D Shanhard	ر 2
81 G.Allison	PE	94	D.Lowry	WR	10	T.H	듄	97 A.Okafor	(downed)	
69 D.Bakhtiari	N	97	97 K.Clark	디	75	C.Erving	RDT	99 K.Saunders	Returns	_
74 E.Jenkins	0LB	9	P.Smith	LG	74	M.Rankin		91 D.Nnadi		
63 C.Linsley	Е	50	B.Martinez	C	62	A.Reiter	RDE	90 E.Ogbah		
77 B.Turner	0LB	55	Z.Smith	RG	76	L.Duvernay-Tardif	MLB	53 A.Hitchens	KICK RETURNS	N.
75 B.Bulaga	СВ	38	Tr.Williams	RT	71	M.Schwartz	SLB	54 D.Wilson	(t'hack)	
80 J.Graham	СВ	23	J.Alexander	류	87	T.Kelce	WLB	59 R.Ragland	(r back)	
89 M.Lewis	CB	20	K.King	WR	14	S.Watkins	RCB	35 C.Ward	Returns	
83 M.Valdes-Scantlin	ng S	25	W.Redmond	RB	25	L.McCoy	LCB	21 B.Breeland		
12 A.Rodgers	S	뜨	A.Amos	QB	œ	M.Moore	FS	22 J.Thornhill		
33 A.Jones	S	26	26 D.Savage	WR	=	11 D.Robinson	SS	32 T.Mathieu	FUMBLES	FumL
N BAY SUBSTITUTI	- SNOI	K 2 N	M.Crosby, P 6 J.Scott,	EN BAY SUBSTITUTIONS — K 2 M.Crosby, P 6 J.Scott, WR 10 D.Shepherd, WR 13 A.Lazard, WR 16 J.Kumerow, RB 22 D.Williams,	3 A.I	azard, WR 16 J.Ku	nerow, R	B 22 D.Williams,	T.Lancaster	0

RB WATER RB C LG WA

GREEN BAY SUBSTITUTIONS — K 2 M.Crosby, P 6 J.Scott, WH 10 U.Snephieru, Wn 13 A.Lazaru, Wn 14 A. Lazaru, Wn 15 A.Lazaru, Wn 15 A.Lazaru, Wn 16 A.Lazaru, Wn 16 A.Lazaru, Wn 17 W.C. Whilliams, CB 37 J.Jackson, CB 39 C.Sullivan, LB 42 D.Burks, LS 43 H.Bradley, LB 44 T.Summers, EB 45 D.Vitale, LB 51 K.Fackrell, LB 52 R.Gary, G 62 L.Patrick, T/G 70 A.Light, TE 88 E.Baylis, DL 90 M.Adams, LB 93 B.Goodson, DL 95 T.Lancaster, DL 96 K.Keke. D. NOT PLAY — 0.88 T.Bayle, D.WACTIVES — WR 11 R.Grant, WR 17 D.Adams, CB 29 K.Hollman, LB 47 T.Williams, G 61 C.Madison, G/T 67 A.Pankey, TE 85 R.Tonyan. DID

Green Bay Packers Kansas City Chiefs Kansas City Chiefs Authorise 4 yd. pass from A.Rodgers (M.Cr. 1 2.99 J.Williams 1 yd. run (M.Crosby kick) (4-66 1 2.99 J.Williams 1 yd. run (M.Crosby kick) (4-66 2 10.55 T.Kelice 29 yd. pass from M.Moore (H.B. 2 1.54 M.Hardman 30 yd. pass from M.Moore (H.B. 3 1.31 M.Crosby 35 yd. Fled Goal (11-74, 3:03). J.Williams 3 yd. pass from A.Rodgers (M. 4 901 Dam.Williams 3 yd. pass from A.Rodgers (M. 4 802 A.Jones 67 yd. pass from A.Rodgers (M. 4 802 A.Jones 67 yd. pass from A.Rodgers (M. 4 802) A.Jones 67 yd. pass from A.Rodgers (M. 4 802)	(35) FIELD 63 Green Bay Packers Alonse A yd. pass from A Roog 2-09 LWilliams 1 yd. run (M.Crosby) 10:55 T. Kelce 29 yd. pass from M.Moc 6:14 M.Hardman 30 yd. pass from M. Moc 6:14 M. Grosby 35 yd. Field Goal (11-7) 13:57 J.Williams 3 yd. pass from A Roo 9:01 Dam.Williams 3 yd. run (H.Burks 8:02 A.Jones 67 yd. pass from A Roo 9:01 A.Jones 65 yd. pass from A Roo	Time Bay Packers Vansas City Chiefs Vansas City Chiefs Valones 4 yd. pass from Afsodg Valones 1 yd. run (McGrosby) Valones 1 yd. pass from Mago Valones 2 yd. pass from Mago Valones 2 yd. pass yd. pass from Afsod Valones 3 yd. run (H Butke Valones 67 yd. pass from Afso	Time Bay Packers Vansas City Chiefs Vansas City Chiefs Valones 4 yd. pass from Afsodg Valones 1 yd. run (McGrosby) Valones 1 yd. pass from Mago Valones 2 yd. pass from Mago Valones 2 yd. pass yd. pass from Afsod Valones 3 yd. run (H Butke Valones 67 yd. pass from Afso	Time Bay Packers Vansas City Chiefs Vansas City Chiefs Valones 4 yd. pass from Afsodg Valones 1 yd. run (McGrosby) Valones 1 yd. pass from Mago Valones 2 yd. pass from Mago Valones 2 yd. pass yd. pass from Afsod Valones 3 yd. run (H Butke Valones 67 yd. pass from Afso	### August 1.5 Hell GOALS (made () & missed)
Description (Extra Poi baseription (Extra Poi sans 1 yd. unn (M.Crosb)) se 29 yd. pass from M. Mod dran 30 yd. pass from M. Mod dran 30 yd. pass from M. Mod man 30 yd. Field Goal (115- sby 35 yd. Field Goal (15- bly 35 yd. Field Goal (15- bly 35 yd. Field Goal (15- kl) yd. pass from A.Pod Williams 3 yd. nun (H.Butk	PIELD G: Description (Extra Poi ps 4yd. pass from A.Rodg man 1 yd. un (M.Crosb.) g 29 yd. pass from M.Moc dman 30 yd. pass from M.Mo dman 30 yd. pass from M. er 28 yd. Field Goal (15- sby 35 yd. Field Goal (15- sby 35 yd. Field Goal (15- sby 35 yd. Field Goal (15- mans 3 yd. pass from A.Ro williams 4 yd.	Description (Extra Poi baseription (Extra Poi sans 1 yd. un (M.Crosb.) se 29 yd. pass from M.Moc dran 30 yd. pass from M.Moc dran 30 yd. pass from M.Moc dran 30 yd. Field Goal (115- sb.) 35 yd. Field Goal (15- williams 3 yd. pass from A.Ro Williams 3 yd. pass from A.Ro Williams 3 yd. pass from A.Ro	Description (Extra Poi baseription (Extra Poi sans 1 yd. un (M.Crosb.) se 29 yd. pass from M.Moc dran 30 yd. pass from M.Moc dran 30 yd. pass from M.Moc dran 30 yd. Field Goal (115- sb.) 35 yd. Field Goal (15- williams 3 yd. pass from A.Ro Williams 3 yd. pass from A.Ro Williams 3 yd. pass from A.Ro	Description (Extra Poi baseription (Extra Poi sans 1 yd. un (M.Crosb.) se 29 yd. pass from M.Moc dran 30 yd. pass from M.Moc dran 30 yd. pass from M.Moc dran 30 yd. Field Goal (115- sb.) 35 yd. Field Goal (15- williams 3 yd. pass from A.Ro Williams 3 yd. pass from A.Ro Williams 3 yd. pass from A.Ro	PIELD G: Description (Extra Poi ps 4yd. pass from A.Rodg man 1 yd. un (M.Crosb.) g 29 yd. pass from M.Moc dman 30 yd. pass from M.Mo dman 30 yd. pass from M. er 28 yd. Field Goal (15- sby 35 yd. Field Goal (15- sby 35 yd. Field Goal (15- sby 35 yd. Field Goal (15- mans 3 yd. pass from A.Ro williams 4 yd.
	Ide () & misse H. Butk 1 1 1 1 1 1 1 1 1 1 1 1 1	H.Butker H.Butker 1 2 0 17 14 0 17 Sby Kick) (10-74, 6:17) 2:02) 2:02) Butker Kick) (5-62, 1:50) 7:05, 4:56) 17:05, 4:56) 18:05, 6:44) 18:05, 6:44) 18:05, 6:45,	H.Butker H.Butker 1, 4 missed) H.Butker 1, 2 3 1, 4 0 3 17 0 17 0 17 0 17 0 17 0 17 0 18 mick) (10-74, 6:17) 18 mick) (12-89, 6:14) 19 mick) (12-89, 6:14) 19 mick) (12-89, 6:14) 19 mick) (5-62, 1:50) 19 mick) (6:62, 7:5, 0:59) 19 mick) (6:75, 0:59)	H.Butker 50WL (2) H.Butker 2 3 4 14 0 17 0 7 15 16 0 17 0 17 17 0 7 18 18 19 19 19 19 19 19 19 19	H.Butker 50WL (28) H.Butker 50WL (28) H.Butker 2 3 4 0T 14 0 3 14 0 0 7 0 0 17 0 7 Sby Kick) (10-74, 6:17) 14 17 0 7 Strick) (12-89, 6:14) 15 16 17 17 17 18 17 18 18 18 18 18 18 18 18 18 18 18 18 18 1

K.King K.Clark D.Lowry

B.Martinez A.Amos D.Savage J.Alexander P.Smith

0000-000

Sck OBH FF

20000E 00001010

> K.Fackrell Tr.Williams R.Gary

00012**月** - 223H

PUNTS Number and Average

.....0

3-51.3 0

Had Blocked

Totals C.Sullivan M.Adams T.Lancaster Z.Smith

26:47	33:13		2	TIME OF POSSESSION		2-7-5		NICKOFFS Number-in E2-Touchbacks 6-5-2	ouchbac	-In EZ-10	Number	NICKOFF
24	31			ORE	FINAL SCORE	6.6		6.7		ss play	Average gain per pass play .	Average
0	0		CIENCY	SAFETIES	SAFETIES	36-24-0		33-23-0		4	PASS ATT-COMP-INT	PASS AT
1-2-50%	3-4-75%		NCY	RED-ZONE EFFICIENCY	RED-ZON	2-18	1 0	5-49	to pass	ls lost att.	Times thrown - yards lost att. to pass	Times th
1-2	4	\$	յինՏ ≱-Attemp	FIELD GOALS Made-Attempts	: FIELD GO	249	o c	256	yarus	NG	NET YARDS PASSING yards	NET YAR
ာ မှ မ	4-4	pts	de-Attem	EXTRA POINTS Made-Attempts	EXTRA P	4.4	9 (5)	4.5		shing play	Average gain per rushing play	Average
2				- 0	Passing	20	6	26			Total Rushing Plays	Total Ru
				CWING	Bushing	œ .	∞ c	118		NG	NET YARDS RUSHING	NET YAR
. <u>-</u>	0-0		and Lost	FUMBLES Number and Lost	FUMBLE	л 50 80	ά α			S	Total Offensive Plays	Total Of
3-30	4-25	rds	r and Ya	PENALTIES Number and Yards	PENALTI	337		374			TOTAL NET YARDS	TOTAL N
0-0	0-0	turns	ception Re	No. and Yards Interception Returns	No. and	0-0-0%		0-0-0%	¥	FICIENC	FOURTH-DOWN EFFICIENCY	FOURTH
4-95	3-48		off Returns	No. and Yards Kickoff Returns	No. and	6-11-55%		8-13-62%		CIENCY	THIRD-DOWN EFFICIENCY	THIRD-DOWN
1 10	οπ s) 0	inc. Kick	Dotumo	No and Varde Bunt Beturns	. IOIAL R	- 6	ں ب	10			īg	By Passing
51.3	29.3		(e)	Net Punting Average	: Net Punti	4 6	ו טו				By Rushing	By Rush
0-0	0-0		cked	FGs - PATs had blocked.	FGs - PA	21		21		NS	TOTAL FIRST DOWNS	TOTAL F
Chiefs	Packers				• • • •	Chiefs		Packers				
	Vi pito							Violito				
0 0	00	00	00	<u> </u>	Total	00	00		00	00	00	Total
	Opp	, T	Own	FumLost	FUMBLES	B O		Opp FF Rec	Yds	Dwn	FumL	FUMBLES
27 0		23.8	95	4.	Returns	0	19	0	16.0	48	ω	Returns
LG TD 26 0 0 0 0 0 0 0 0 0 0 0 0 0 0 0 0 0 0	, , , , , , , , , , , , , , , , , , ,	AVG 22.7 27.0	್ಲ್ಯಕ	URNS NO	KICK RETURNS M.Hardman D.Thompson	0 000	19 0	000	AVG 16.0 0.0	48 0	JRNS NO	KICK RETURNS C.Sullivan (t'back)
18 0 10 0 0 0 0 0 0 0 0 0 0 0 0 0 0 0 0	0000	AVG 18.0 0.0 18.0	18 18	URNS NO 1 ds) 2 1	PUNT RETURNS M.Hardman (out of bounds) Returns	T	۵۰۰۰	70 20 C	AVG 0.0 0.0	YDS	JRNS NO	PUNT RETURNS D.Shepherd (downed) Returns
1 N20 LG 3 58 3 58	0 0	AVG NET 51.3 51.3 51.3 51.3	YDS A 154 5 154 5	ωω Ν	PUNTING D.Colquitt Total	გგ ნ	N20	NET TB 29.3 0 29.3 0	AVG N 35.3 2 35.3 2	YDS 106	ωω Ο	PUNTING J.Scott Total
LG TD	AVG L	YDS /	0 0	SNOIT	INTERCEPTIONS Total	٥ ٦	₀	AVG 0.0	YDS 0	0 0	TIONS	INTERCEPTIONS Total
30 2	11.1	267	24		Total	ως	67	13.3	305	23	9	Total
25 25 29 10 10 10 10 10 10 10 10 10 10 10 10 10	15.8 5.8 27.5 3.1 2.0 3.1	-1 65 55 55	1004455		S. Watkins T. Kelce L. McCoy M. Hardman D. Robinson D. Thompson	000-00	347114	0.0 0.7 0.7 11.0 11.0 1.0 1.0	114 148 1118	NWWG	5 	A.Lazard J.Graham J.Williams J.Kumerow M.Lewis G.Alliag
ລະ ວ ີ			N O	EIVING	PASS RECEIVING	o <mark>T</mark>	LG	AVG	YDS	√ _N	EIVING	PASS RECEIVING
IN 0 107.1 0 107.1	7D LG 2 30t 2 30t	SKYT 2/18 2/18 2/18	CMP YDS 24 267 24 267	ATT 0	PASSING M.Moore Total	IN RT 0 129.0 0 129.0		TD LG 3 67t 3 67t	S SK/YD 15 5/49 15 5/49	CMP YDS 23 305 23 305	ATT 0	PASSING A.Rodgers Total
-00		8 w c	20		M.Moore Total	<u> </u>	15	4.5	118	26		Total
Γ Ω 1 D	2 4.4.50	hie	Kansas C ATT 9 7 2	_	RUSHING L.McCoy Dam.Williams D.Williams	-00 T	၂၈ 15 14	78 AVG 5.2 4.8 3.1	Green Bay Packers ATT YDS A 13 67 6 29 7 22	ATT 13 6 7		RUSHING A.Jones A.Rodgers J.Williams

。。。**ਰ**

RUSHING M.Gordon A.Ekeler J.Jackson M.Williams P.Rivers Total

Los Angeles Chargers

ATT VDS AVG
20 80 4.0
12 70 5.8
1 2 70 5.8
1 2 2.0
3 0 0.0
38 159 4.2

200002

PASSING P.Rivers Total

A11 28 28

21 21

YDS 294 294

SK/YD 2/11 2/11

00d

56 56

00**Z**

108.3 108.3

Just when the Los Angeles Chargers' season looked lost, they put together their best game of the year against one of the

GREEN BAY SUBSTITUTIONS — K 2 M.Grosby, P 6 J.Scott, WR 13 A.Lazard, WR 16 J.Kumerow, RB 22 D.Williams, S 25 W.Redmond, DB 27 T.Smith, CB 28 T.Brown, CB 39 C.Sullivan, LB 42 G.Durks, LS 43 H.Bradley, LB 44 T.Summers, FB 45 D.Vitale, LB 51 K.Fackrell, LB 52 R.Gary G 62 L.Patrick, T/G 70 A.Light, WR 81 G.Allison, TE 87 J.Stemberger, TE 89 M.Lewis, DL 90 M.Adams, LB 93 B.Goodson, DL 96 K.Keke. DID NOT PLAY — QB 81 T.Boyle. INACTIVES — WR 11 R.Grant, CB 29 K.Hollman, CB 37 J.Jackson, LB 47 TI.Williams, G 61 C.Madison, G/T 67 A.Pankey, TE 85 R.Tonyan.	33 A.Jones S 26	J.Williams S 31	13 A Rodgers CR 38	80 J.Graham CB 23	75 B.Bulaga OLB 55	63 C.Linsley OLB	74 E.Jenkins DE 95	69 D.Bakhtiari NT 97	Offense Defense WR 17 D Adams DF 94 D Lowery	Green Bay Packers	OFFICIALS — Reteree: Adrian Hill (29); Umpire: Roy Ellison (81); Down Judge: David Oliver (24); Line Judge: Mark Stewe Land Clark (130); Side Judge: Jim Quirk (5); Back Judge: Greg Meyer (78); Replay Official: Paul Weidner	Los Angeles dominated the first half on both sides of the ball but could not get into the end zone as Budgley supplied all the points with field goals from 29, 40 and 34 yards. The Chargers gained 250 yards in the first half and had a pair of scoring drives that started inside their 10. They gave up only 50 yards defensively, the first time since 2011 they had allowed that tew in the first half. It was only the second time under Rodgers — and the first time since 2009 — that the Packers have had 50 yards or fewer in the first half.	Hodgers got most of his yards in the final 15 minutes after he was held to a career-low 61 yards through three quarters. He found a wide-open Jamaal Williams for a 10-yard touchdown with 6:21 remaining and then ran it in for the two-point conversion. Packers running back Aaron Jones came in averaging 137.8 Serimmage yards in his past four games but was held to 29 yards (30 rushing, minus-1 receiving). Pharaity adarses had easien executions for 41 yards effect mission that he had four concess persuase of trut for some	Defensively, the Chargers pressured Rodgers all day with minimal bilizing and sacked him three times as Rodgers completed 23 of 35 passes Joey Bosa and Melvin Ingram each had 1½ sacks. Bosa has 5½ sacks in his past three games.	of the garne when he hurdled over Green Bay defensive back Chandon Sullivan during a 16-yard gain in the third quarter. Philip Rivers completed 21 of 28 passes for 294 yards, and Mike Williams had the first 100-yard receiving day in his three-year career with three receptions for 111 yards.	Most of Gordon's carries came in the second half, including a pair of 1-yard TDs off left guard in the	and averaged 6.5 years by the Architecture of	the Packers out of the end zone until midway through the fourth quarter. Michael Badgley kicked four field goals in his first game back from injury. Steichen with was promoted after Ken Whisenhint was fired lest Monday called a nondrame as the Charges half the half for nearly 38 minutes.	For the first time this year, the Chargers (4-5) looked like a team that won 12 games and made the playoffs last season. The offense was balanced and moved the ball consistently in Shane Steichen's first name as coordinator, and the de	the Packers on Sunday, winning 26-11. Green Bay came in as the second-best team in the NFC but had its four-game winning streak snapped to fall to 7-2.	Melvin Gordon scored two touchdowns and the defense held Green Bay's Aaron Rodgers to one of his worst outings as the Chargers dominated	leagule's ton teams.
rd, WR 16 J.Kumerow, RB 22 D.Williams, S 25 W.Redmond, DB 84 T.Summers, FB 45 D.Vitale, LB 51 K.Fackrell, LB 52 R.Gary, wis, DL 90 M.Adams, LB 93 B.Goodson, DL 96 K.Keke. DID , wis DL 31 J.Jackson, LB 47 Ti.Williams, G 61 C.Madison, G/T 67	25 M.Gordon CB	17 P.Rivers S 27	16 A Patton S 22	86 H.Henry CB 20	LB 52	61 S.Quessenberry	66 D.Feeney NT 71	76 R.Okung DT 99	WR 13 KAllen DF 97 I Rosa	Los Angeles Chargers	Referee: Adrian Hill (29); Umpire: Roy Ellison (81); Down Judge: David Oliver (24); Line Judge: Mark Stewart (75); Field Judge: V. Land Clark (130); Side Judge: Jim Quirk (5); Back Judge: Greg Meyer (78); Replay Official: Paul Weidner STARTING LINEUPS	so you gaines because or our loc. Into the end zone as Badgley supplied all the points with field goals into the end zone as Badgley supplied all the points with field goals d a pair of scoring drives that started inside their 10. They gave up the first half. — that the Packers have had 50 yards or fewer in the first half.	career-low 61 yards through three quarters. He tound a wide-open for the two-point conversion. In his past four games but was held to 29 yards (30 rushing, minus-1 or four games hecuise of that he	d sacked him three times as Rodgers completed 23 of 35 passes. three games.	ring a 16-yard gain in the third quarter. I the first 100-yard receiving day in his three-year career with three	is off left guard in the third and fourth quarters. He also had the play	of its nine passessions and only had to purit once. of its nine passessions and only had to purit once. of its nine passessions and only had to purit once. ess, had a season-high 159 yards. Gordon, who came in averaging	Badgley kicked four field goals in his first game back from injury.	games and made the playoffs last season. In's first game as coordinator, and the defense kept Rodgers and	winning streak snapped to fall to 7-2.	on Rodgers to one of his worst outings as the Chargers dominated	
lotal	FUMBLES			Returns	T.Smith	KICK RETURNS		Returns	T.Smith	PUNT RETURNS	PUNTING J.Scott Total	INTERCEPTIONS	G.Allison A.Jones Total	J.Graham A.Lazard	PASS RECEIVING D.Adams J.Williams		PASSING A.Rodgers Total	Total		J.Williams A.Rodgers	A.Jones	
0	FumLost Rec	0		တ၊ -	- ∪	NS NO 1		_	_;	Ö	NO YDS 5 188 5 188	NO SNC	2		7	;	ATT CMP 35 23 35 23	===			2	
c	Sp)wn		123 2	123 2	YDS AV		0 0	0.0		AVG 3 37.6 3 37.6	O YDS	2 21 1 -1 23 161	3 44	7 YDS 6 41 39		YDS SK/ 161 3/2	1 45		1 10 5.0 5 5.0	8 30	֡
0	TD FF Rec	စု			24.6 0			1.0 0	0.0		NET T 37.4 37.4	AVG 0.0	-1.0 7.0	4.3 14.7	8 V 6 5.9		³²² 6 - ∃ -	4.1		5.0 5.0	3.00	
	ec Yds 7	ŏ			36			0	0		TB IN20 0 2 0 2 0 2	₀ ရ	17 -13			:	17 ៤ 0 ៧	7		ហ ហ	75	

				,	
	•	0	Had Blocked	0-0 0	0
35:51	TIME OF POSSESSION24:09	1-38.0	PUNTS Number and Average5-37.6	0-0 1	0 0
26	FINAL SCORE	6-2-1	KICKOFFS Number-In EZ-Touchbacks 3-2-1	0-0-0	
0	SAFETIES	9.4	Average gain per pass play		
2-3-67%	GOAL-TO-GO EFFICIENCY1-1-100%	28-21-0	PASS ATT-COMP-INT		
2-5-40%	RED-ZONE EFFICIENCY 1-1-100%	294	Gross yards passing	0-0	0
4-5	FIELD GOALS Made-Attempts1-1	2-11	Times thrown - yards lost att. to pass3-22	0-0 0	0 0
0-0	: Rushing Made-Attempts	283	NET YARDS PASSING	0-0 0	0 0
2-2	Kicking Made-Attempts0-0	0-0	Tackles for a loss-number and yards1-3	nt PD	TE ER
2-2	EXTRA POINTS Made-Attempts1-1	4.2	Average gain per rushing play4.1		
0	Passing	38	Total Rushing Plays11		
2	Rushing0	159	NET YARDS RUSHING 45		
2	TOUCHDOWNS1	6.5	Average gain per offensive play3.8		
0-0	FUMBLES Number and Lost0-0	68	Total Offensive Plays49	26	± ;
5-45	PENALTIES Number and Yards8-45	442	TOTAL NET YARDS	26	
0-0	No. and Yards Interception Returns	1-1-0%	FOURTH-DOWN EFFICIENCY 0-1-0%	19	0
2-34	No. and Yards Kickoff Returns	5-11-45%	THIRD-DOWN EFFICIENCY 2-10-20%	12	0
2-1	No. and Yards Punt Returns	0	By Penalty	٥٥	
_	TOTAL RETURN YARDS (not inc. kickoffs)0	13	By Passing11		0
38.0	Net Punting Average	⇉	By Rushing	Home	Visitor
0-0	FGs - PATs had blocked0-0	24	TOTAL FIRST DOWNS 13	26	0
Chargers	Packers (Chargers	Packers		ع د
Home	Visitor	Home	Visitor		1 to 1
					1/1/1/12/1

B.Martinez Z.Smith P.Smith A.Amos Tr.Williams M.Adams T.Brown K.Clark D.Savage K.Fackrell

0000--0

000000

000000 🖫 20000000 000000000000000

C.Sullivan
R.Gary
W.Redmond
D.Lowry
B.Goodson

54

....<u>‡</u>

2222 000-000

K.King J.Alexander

T.Lancaster

9

".TI Sck 13 0-0 10 0.5-1

GREEN BAY DEFENSIVE STATISTICS (official)

Team
Chargers
Chargers
Chargers
Chargers
Chargers
Chargers
Chargers
Packers
Chargers

9-------

Time 6:56 1:04 0:00 9:41 3:56 0:46 10:32 6:21

e Play Description (Extra Point) (Drive Info)
M.Badgiey 29 yd. Field Goal (15-84, 804)
M.Badgiey 30 yd. Field Goal (5-37, 309)
M.Badgiey 34 yd. Field Goal (3-76, 4/21)
M.Badgiey 34 yd. Field Goal (3-76, 4/21)
M.Badgiey 43 yd. Field Goal (8-82, 336)
M.Gordon 1 yd. run (M.Badgiey Kick) (6-27, 3-20)
M.Gosby 54 yd. Field Goal (8-24, 3-10)
M.Gosby 54 yd. Field Goal (8-24,

VISITOR: HOME: M.Crosby

Green Bay Packers Los Angeles Chargers

(54)

FIELD GOALS (made () & missed)
M.Badgley

60H

ದೆ ಬ**ಬ**

(29) (40) (34)

Out TD Bds

FUMBLES Total

FumLost Rec Yds

о**Т**

Opp Rec

Yds

Out TDBds

----**i**

KICK RETURNS
D.King
(t'back)
Returns

2 1 2 **8**

34 0 34 34

آ

21 21 21

0 ಿಕ

PUNT RETURNS
D.King
(out of bounds)
Returns

S

525**6**

PUNTING T.Long Total

__8

YDS

00**E**

N20

‱**್ದ**

್ಟ

INTERCEPTIONS
Total

٥<mark>٥</mark>

YDS

AVG

ូ៤

ୃଧ

-0000-0**7**

PASS RECEIVING
H. Henry
A. Ekeler
M. Williams
K. Allen
M. Gordon
J. Jackson
Total

21-333470

294

56 7 13 25 8 19 **5**

5000000

GREEN BAY, Wis. (AP) — A matchup featuring two MVP candidates turned into a stage for a third player to make his case to be included in the

We conversation.

Me conversation. Smith and Green Bay's defense stopped Me Praceduate Christian McCaffrey at the goal line as time expired and the Packers defeated the Carolina Panthers. 24-16, on a story Sunday at Lambeau Field.

Aaron Jones scored three rushing touchdowns for the second time this season to lead Green Bay (8-2), which improved to 5-2 all-time against the Panthers at home, Jones is the first Green Bay running back since. July 18-24-16, on a story Sunday at Lambeau Field.

Aaron Jones scored three rushing touchdowns for the second time this season to lead Green Bay (8-2), which improved to 5-2 all-time against the Panthers at home, Jones is also the first Backers player since Sterling Starpe in 1994 with multiple three-rushing-touchdown games in a season, Jones is also the first Backers player since Sterling Starpe in 1994 with multiple three-rushing-touchdown games in a season, Jones is also the first Backers player since Sterling Starpe in 1994 with multiple three-rushing-touchdown games in a season, Jones is also the first Backers player since Sterling Starpe in 1994 with multiple three-rushing-touchdown games in a season, Jones is also the first Backers player since Sterling Starpe in 1994 with multiple three-rushing-touchdown games in a season, Jones is also the first Backers player since Sterling Starpe in 1994 with multiple three-rushing-touchdown games in a season, Jones is also the first Backers player since Sterling Starpe in 1994 with multiple three-rushing-touchdown games in a season, Jones is also the first Backers and the converse in the Machers and the converse in the Machers also benefited for an offsides penalty with 19 seconds ermaining to convert another fourth down. After Allen three wan incompleted 17 of 29 passes for 233 yards, including 118 yards to Davante Adams of 1994 with 1994 passes for 233 yards, including 118 yards to Davante Adams of 1994 passes for 233 yards, including 118 yards to Davante Adams of 1994 passes for 233 yards, including 118 yards to Davante Adams o

OFFICIALS — Referee: Jerome Boger (23); Umpire: Carl Paganelli (124); Down Judge: Patrick Holt (106); Line Judge: Rusty Baynes Judge: David Meslow (118); Side Judge: Jonah Monroe (120); Back Judge: Tony Steratore (112); Replay Official: Roddy Ames (59); Field

STARTING LINEUPS

	Carolina	Panthers	•				reen	Bay Packers	er's	
	Offense		Defense	nse			Offense		De	fense
WR.	12 D.Moore		93	G.McCoy	WR	17	D.Adams		94	D.Low
5	65 D.Daley		95	D.Poe	디	69	D.Bakhtiari		97	K.Clark
LG	73 G.Van Roten		92	V.Butler	LG	74	E.Jenkins		95	T.Lanc
С	61 M.Paradis		97	M.Addison	C	63	C.Linsley		91	P.Smit
RG	70 T.Turner		54	S.Thompson	RG	77	B.Turner	Ш	50	B.Mart
꼭	72 T.Moton		59	L.Kuechly	RT	75	B.Bulaga		93	B.Good
류	88 G.Olsen		55	B.Irvin	TE	80	J.Graham		55	Z.Smitl
류	82 C.Manhertz		26	D.Jackson	TE	89	M.Lewis		23	J.Alexa
QB	7 K.Allen		47	R.Cockrell	WR	∽	G.Allison		20	K.King
æ	40 A.Armah		25	E.Reid	QB	12	A.Rodgers		<u>ى</u>	A.Amos
8	22 C.McCaffrey	FS	33	33 T.Boston	RB	33	A.Jones	S	26	26 D.Savage

GREEN BAY SUBSTITUTIONS — K 2 M.Crosby, P 6 J.Scott, WR 13 A.Lazard, WR 16 J.Kumerow, S 25 W.Redmond, GB 27 T.Smith, CB 28 T.Brown, RB 30 J.Williams, S 33 (Edmpbell, CB 38 T.KWilliams, CB 32 C.Sullivan, LB 42 O.Burks, LS 43 H.Bradley, LB 44 T.Summers, RB 4 D. D.Witale, LB 51 K.Fackrell, LB 52 R.Gay, G 52 L.Patrick, T/G 70 A.Light, WR 83 M.Valdes-Scantling, TE 87 J.Sternberger, DL 90 M.Adams, DL 96 K.Keke. DID NOT PLAY — 08 8 T.Boyle, INACTIVES — WR 11 R.Grant, RB 22 D.Williams, CB 29 K.Holiman, CB 37 J.Jackson, G 61 C.Madison, G/T 67 A.Pankey, TE 85 R.Tonyan.

Panthers Packers Packers Packers Packers Packers Packers	VISITOR: HOME:	J.Slye
7 7:18 1 7:18 2 14:55 2 9:20 3 11:50 3 1:21 4 11:58	. 🖭 🖸	
C.Samuel 2 yd. nan (K.Alien (J.Stye kick) (5-53, 2:34) A.Jones 5 yd. run (M.Crosby kick) (7-75, 3:43) J.Stye 50 yd. Felid Goal (8-43, 3:40) A.Jones 1 yd. run (M.Crosby kick) (6-52, 3:20) A.Jones 1 yd. run (M.Crosby kick) (6-57, 3:10) M.Crosby 47 yd. Field Goal (1-15, 15:49) C.McCaffrey 3 yd. run (pass failed) (10-82, 4:23)	anthers / Packers	(50)
(J.Style Rick) (5-53, 2:34) 77 (7-75, 3:43) 70 (7-75, 3:42) 71 (6-52, 3:20) 71 (6-52, 3:20) 71 (6-52, 3:20) 71 (10-82, 4:23) 71 (10-82, 4:23) 72	1 2 7 3 7 7 7 7	.s (made () & missed) M.Crosby
2:34)	100 ⊌	
	064	(47)
1000077	OI O	

Total
16
24
Home
0
7
14
21
21
21
24
21
24

D.Lowry	K.Clark	K.King	I.Campbell	A.Amos	D.Savage	J.Alexander	P.Smith	B.Martinez	
ω	ω	5	5		4				T
2	2	_	_		ω				Þ
0	0	_	0	0	0	0	2	0	뒾
5	5	6	6	7	7	7	9	12	Ϊ
0-0	0-0	0-0	0-0	0-0	0-0	0-0	2-18	0-0	Sck
0	4	0	0	0	0	0	2	0	QBI
0	0	0	_	0	0	0	0	0	Ŧ
0	0	0	0	0	0	0	0	0	\mathbb{F}
0-0	0-0	0-0	9	9	9	0-0			
0	0	ω	0	_	_	_	0	0	В
	Totals	M.Adams	K.Keke	K.Fackrell	Z.Smith	T.Lancaster	Tr.Williams	B.Goodson	
	50	0	_	0	_		s 2	2	
	50	0 1	1 0	0 2	<u>-</u>	1 1	s 2 0	2 2	⊳
	50	0 1	1 0 0	0 2 0	1 1 0	1 1 1	s 2 0 0	2 2 0	A IEL
	50 28 4 78	0 1 0 1	1 0 0 1	0 2 0 2	1 1 0 2	ır 1 1 1 2	s 2 0 0 2	2 2 0 4	A IFLII
	50 28 4	0 1 0 1 0-0	1 0 0 1 0-0	0 2 0 2 0-0	1 1 0 2 0-0	ır 1 1 1 2 1-8	s 2 0 0 2 0-0	1 2 2 0 4 0-0	A IFLII Sck
	50 28 4 78	0 1 0 1 0-0 1	1 0 0 1 0-0 0	0 2 0 2 0-0 2	1 1 0 2 0-0 8	ır 1 1 1 2 1-8 1	s 2 0 0 2 0-0 0	2 2 0 4 0-0 0	A TELTI Sck QBH
	50 28 4 78 3-26 18 1	0 1 0 1 0-0 1 0	1 0 0 1 0-0 0 0	0 2 0 2 0-0 2 0	1 1 0 2 0-0 8 0	ır 1 1 1 2 1-8 1 0	s 2 0 0 2 0-0 0 0	2 2 0 4 0-0 0 0	A IFLII Sck QBH FF
	50 28 4 78 3-26 18 1	0 1 0 1 0-0 1	1 0 0 1 0-0 0 0	0 2 0 2 0-0 2 0	1 1 0 2 0-0 8 0	ır 1 1 1 2 1-8 1 0	s 2 0 0 2 0-0 0 0	2 2 0 4 0-0 0	A IFLII Sck QBH FF
	50 28 4 78 3-26 18 1 1	0 1 0 1 0-0 1 0	1 0 0 1 0-0 0 0 0	0 2 0 2 0-0 2 0 0	1 1 0 2 0-0 8 0 0	ir 1 1 1 2 1-8 1 0 0	s 2 0 0 2 0-0 0 0 0	1 2 2 0 4 0-0 0 0 0	A IELII Sck QBH EE EB
	50 28 4 78 3-26 18 1 1	0 1 0 1 0-0 1 0 1	1 0 0 1 0-0 0 0 0	0 2 0 2 0-0 2 0 0	1 1 0 2 0-0 8 0 0	ir 1 1 1 2 1-8 1 0 0	s 2 0 0 2 0-0 0 0 0	1 2 2 0 4 0-0 0 0 0	A IELII Sck QBH EE EB

		7 00-			1, 000==	-1	
FUMBLES C.McCaffrey K.Allen G.Van Roten Total	KICK RETURNS D.White (t'back) Returns	PUNT RETURNS D.Moore (out of bounds) Returns	PUNTING M.Palardy Total	INTERCEPTIONS Total	PASS RECEIVING D.Moore G.Olsen C.McCaffrey C.Samuel J.Wright Total	PASSING K.Allen Total	RUSHING C.McCaffrey K.Allen Total
Fum. 1	NS NO 4 1 4	Z	ωω δ	Š	'ING	43 43 43	
Own FumLost Rec 1 0 0 1 1 0 0 0 1 2 1 1			YDS 122 122	0 N	28 28 28	CMP 1	Carolir ATT 20 3 3 23
l ≾	YDS 80 80	YDS 0	AVG 40.7 40.7		_	YDS 9 307 307	lina P
is TD -2 0 -2 0	AVG 20.0 0.0 20.0 20.0	AVG 0.0 0.0		YDS 0	YDS 120 98 33 35 21	SK/YD 3/26 3/26	Carolina Panthers ATT YDS / 20 108 3 12 23 120
000 H	000 0	ა ია <mark>ი</mark>	34.0 34.0	AVG	AVG 13.3 12.3 5.5 8.8 21.0	- 4	78 AVG 5.4 4.0 5.2
Opp Rec Yo			B	₀		ಜಜ ್	
Yds TD 0 0 0 0 0 0	36 O S G	。 。 。		۵ ٥	382151188 6	Z	18 8 18
Out Out OUT	o o d	6 000	م 48 48	T	-0-000 TD	RT 84.2 84.2	T
FUMBLES I.Campbell M.Adams Total	KICK RETURNS (t'back) Returns	PUNT RETURNS T.Smith (downed) (t'back) Returns	PUNTING J.Scott Total	INTERCEPTIONS T.Williams Total	PASS RECEIVING D.Adams A.Lazard G.Allison J.Graham J.Kumerow Total	PASSING A.Rodgers Total	A.Jones J.Williams A.Rodgers Total
Fum Lo	RNS NO	RNS NO	S 044	SNO	IVING	ATT C	0
Own Fum Lost Rec 0 0 0 0 0 0	YDS	ď	YDS 141 141	~~ <u>N</u>	N 7 3 3 17	CMP YI 17 2 17 2	ATT 13 13 13 27
Yds .	>	S AVG 0.0	AVG 35.3 35.3	YDS	YDS 118 27 6 59 23 233	YDS SK/YD 233 2/8 233 2/8	Green Bay Packers ATT YDS A 13 93 13 63 1 7 1 7 27 163
7D FF 0 1 0 1	0.0		35.3 35.3	AVG 0.0	AVG 16.9 9.0 29.5 11.5 13.7	% TD	ckers AVG 7.2 4.8 7.0 6.0
Opp Rec 1	0 OF	-00-C	00 TB	آه 65	្តសភ <u>ិ</u> ភិទ្ធិ ភិ	0 L G	^ ^ ^ ^ ^ ^ ^ ^ ^ ^
Yds T 0 0	0 و0 دو	٥٥٥٥٥ ١	IN20 2 2	္ 0 0	38 19 48 12 48	00 Z	LG 28 16 7 28
Out TDBds 0 0 0 0	.	T	են 41 41	T		84.4 84.4	აიია ქ
0 00##							

Visitor	Home	Visitor	itor	Home
Panthers	Packers	Panthers		Packers
TOTAL FIRST DOWNS	23	: FGs - PATs had blocked	.0-0	0-0
By Rushing 6	10	Net Punting Average34.0	34.0	35.3
By Passing	9	TOTAL RETURN YARDS (not inc. kickoffs)0	.0	
By Penalty	4	No. and Yards Punt Returns	.0-0	o
THIRD-DOWN EFFICIENCY 4-10-40%	4-9-44%	No. and Yards Kickoff Returns	1-80	o
FOURTH-DOWN EFFICIENCY 1-1-100%	0-0-0%	: No. and Yards Interception Returns	.0-0	2-
TOTAL NET YARDS401	388	PENALTIES Number and Yards 5-46	5-46	10-64
Total Offensive Plays	58	FUMBLES Number and Lost2-1	.2-1	0-0
Average gain per offensive play5.8	6.7	TOUCHDOWNS 2	: 2	
:	163	Rushing	:_	
Total Rushing Plays23	27	: Passing	:_	
Average gain per rushing play5.2	6.0	EXTRA POINTS Made-Attempts	.1-2	ω
Tackles for a loss-number and yards 0-0	2-6	Kicking Made-Attempts1-1	<u>-</u>	3-3
NET YARDS PASSING	225	Passing Made-Attempts0-1	.0-1	0-0
Times thrown - yards lost att. to pass 3-26	2-8	FIELD GOALS Made-Attempts1-1	<u>-</u>	<u> </u>
Gross yards passing	233	: RED-ZONE EFFICIENCY 2-4-50%		3-4-75%
PASS ATT-COMP-INT	29-17-0	GOAL-TO-GO EFFICIENCY1-2-50%		2-3-67%
Average gain per pass play 6.1	7.3	SAFETIES	. 0	_
ichbacks	5-3-1	FINAL SCORE	. 16	2,
PUNTS Number and Average 3-40.7	4-35.3	TIME OF POSSESSION	8:38	31:22
Had Blocked	0	•••		



SANTA CLARA, Calif. — A strip sack on the opening drive that set up a touchdown got the San Francisco 49ers off to a rousing start. A near flawless performance by Jimmy Garoppolo and a dominant performance by the defense finished off Aaron Rodgers and the Green Bay

Packers.
Garcopolo threw two long touchdown passes and the San Francisco defense harassed Rodgers into one of the worst performances of his brilliant career, leading the 49ers to a 37-8 victory over the Packers on Sunday.
Garcopolo connected on a 42-yard touchdown strike to Deebo Samuel in the second quarter and a 61-yarder to George Kittle in the third to start this stretch for San Francisco (10-1) off on a high note.
Rodgers lost a fumble on the opening drive on one of the five sacks he took and failed to convert a single third down on 13 tries before getting pulled late in the fourth quarter. He finished 20 for 33 for 104 yards and Green Bay averaged an anemic 1.7 yards per pass play when he was in the

game.
San Francisco allowed 198 yards on 70 plays, didn't allow a single completion longer than 15 yards and got a key stop against Aaron Jones on a fourth-and-1 run in the first half when the outcome was still in doubt.

Garoppolo then put it away with the two long touchdowns, part of a day when he went 14 for 20 for 253 yards and most importantly committed no turnovers.

He was helped by the return of Kittle, who had six catches for 129 yards in his first game back after missing the past two contests with injuries

to his knee and ankle.

The 49ers broke it open late in the first half after forcing the Packers to punt following the two-minute warning. Garoppolo threw a 42-yard TD pass to Samuel to cap a three-play drive that made it 20-0. The Niners then forced a three-and-out and took over at their 48 with 24 seconds left. Garoppolo completed a 22-yard pass to Kittle that set up Chase McLaughlin's 48-yard field goal.

The Packers got into an early hole when Fred Warner sacked Rodgers on the opening drive, forcing a fumble that Nick Bosa recovered at the 2. Tevin Coleman ran it in on the next play.

When the Packers finally got something going offensively with a touchdown drive taking 8:34 in the third quarter on Rodgers' 2-yard pass to Davante Adams, things quickly fell apart defensively with the blown coverage on Kittle's long touchdown.

OFFICIALS — Referee: Carl Cheffers (51); Umpire: Mark Pellis (131); Down Judge: Danny Short (113); Line Judge: Jeff Seeman (45); Field Judge: Michael Banks (72); Side Judge: Eugene Hall (103); Back Judge: Matthew Edwards (96); Replay Official: Billy Smith

STARTING LINEUPS

Otr Time Play Description (Extra Point) (Drive Info) Visite 1 13:02 Chelman 2 yd. run (C.McLaughlin kck) (1-2,0:05)	### FIELD GOALS (made () & missed) C.McLaughlin Green Bay Packers Green Bay Packers 1 2 0 0 0 0 13	GREEN BAY SUBSTITUTIONS — K 2 M.Crosby, P 6 J.Scott, 0B 8 T.Boyle, WR 13 A.Lazard, WR 16 J.Kumerow, C8 27 T.Smith, CB 28 T.Bowwn, RB 30 J.Williams, S 35 I.Campbell, CB 37 J.Jackson, CB 38 Tr.Williams, CB 39 C.Sullivan, LB 42 O.Burks, LS 43 H.Badley, LB 44 T.Summers, FB 45 D.Vitale, LB 51 K.Fackrell, LB 52 R.Gary, T/G 70 A.Light, WR 83 M.Valdes-Scantling, TE 85 R.Tonyan, DL 90 M.Adams, DL 96 K.Kake, DID NOT PLAY — G 62 L.Patrick. INACTIVES — WR 11 R.Grant, RB 22 D.Williams, S 25 W.Redmond, CB 29 K.Hollman, G/T 67 A.Pankey, TE 87 J.Sternberger.	CB 20 K.King RB 26 rs S 31 A.Amos FB 44 S 26 D.Savage QB 10	ILB 93 B.Goodson RT 69 1 OLB 55 Z.Smith TE 85 CB 23 J.Alexander WR 13	Ut 95 I.Lancaster LG /5 OLB 91 P.Smith C 58 ILB 50 B.Martinez RG 68	Defense 94 D.Lowry 17 97 K.Clark 18 1 1 67 1 67 1 67 1 67 1 67 1 67 1 67	reen Bay Packers
Visitor Home 7 7 0 10 13 13 0.58) 0 20 -65, 8:34) 8 23 77) 8 37	(29) (27) (48) 3	l6 J.Kumerow, CB 27 T.Smith, CB 28 42 O.Burks, LS 43 H.Bradley, LB 44 TE 85 R.Tonyan, DL 90 M.Adams, DL 96 M.Redmond, CB 29 K.Hollman, G/T 87	RCB 41 SS 29 FS 20	chey Ir.	L.Iomlinson KDI 99 D.Buckner W.Richburg RDE 97 N.Bosa M.Person SAM 51 A.Al-Shaair	E DE 91 93 93 93 93 93 93 93 93 93 93 93 93 93	San Francisco 49ers
By Rushing By Passing By Passing By Passing By Penalty THIRD-DOWN EFFICIEN FOURTH-DOWN EFFICIEN TOTAL NET YARDS Total Offensive Plays Total of offensive Plays	TOTAL FIRST DOWNS	A.Rodgers Total	FUMBLES	(t'back) Returns	KICK RETUR	T.Smith 2	PUNT RETUR
By Rushing	ST DOWNS		FumLost	2501		. ~	NS NO
		0 0	Own t Rec Yo	400	ک ی		SUA
		0 0	ds TD	20.0	AVG		ΔVG
5 6 6 WCY 1-15-7% 11-3-33% 198 198	Visitor Packers	0 0	Own Opp Out Rec Yds TD FF Rec Yds TDBds	000	⊼ ∾	0 NO	F _C
		0 0	Yds TI	210	្តត <u>-</u>	<u>.</u> - 2	_ G
6 9 3-9-33% 0-0-0% 45	Home 49ers	0 0	Out DBds	000	. 5	;	đ
32R 38	ក្ខ	J.Garoppolo T.Coleman F.Warner N.Bosa Total	FUM	Returns	KICK F	R.Jam (down	
Net Punting Averag TOTAL RETURN YA No. and Yards Punt No. and Yards Kint No. and Yards Kick No. and Yards Kick No. and Yards Inter PENALTIES Numbe FUMBLES Number TOHICHONNAS	FGs - PATs had blo	ppolo man ier	FUMBLES	15 S	KICK RETURNS NO	R.James Jr. (downed) (out of bounds)	RETIER

	—	70.75	- JD -	⊣ 72	⊣⊆≖		чг	#UJOESJA		To		777	- T
Total	FUMBLES A.Rodgers	KICK RETURNS T.Smith (t'back) Returns	Returns	PUNT RETURNS T.Smith	PUNTING J.Scott Total	INTERCEPTIONS Total	D.Vitale Total	PASS RECEIVING D.Adams J.Williams G.Allison R.Tonyan M.Vlades-Scantling J.Graham A.Lazard	Total	PASSING A.Rodgers	Total	A.Jones A.Lazard A.Rodgers	RUSHING J.Williams
_	1BL dger	ā S 를 ਨ	Su.	₹	∄	:RC	ale	ams liams son yan ldes-ham	ā	iger:		nes ard dger	iam E
	SE	필		Ę	മ	Ÿ		s ECI		∞ ດ		S	ี ดิ
	_	R		RN		Š		ntlin EIVI					
	. F				8 00	S		g NG	37	¥≊.			
_	Own Fum Lost Rec	252 0	2 1	∾ N									ត្ន
_	_ ₩ O	~		≾	YDS 223 223	0 0	23	1112377 0	23		28	ω_ <u></u>	Green ATT
0	Own Rec	YDS 40 40	ယ် င	YDS ن	ωω >			533 4 4 9	11:0	20Y	-	2 - 30	Ba
0	Yds 0			_	AVG 37.2 37.2	YDS 0	⇉	YDS 43 35 7 7			117	121	Bay Packers YDS A
0	0 T	AVG 20.0 20.0 20.0	55 5	-1.5		οø	ωω	~~~∞°°°°°°°°°°°°°°°°°°°°°°°°°°°°°°°°°°	5/38	SKYD 5/38	7	2728	S SCK
_	o ₹	2002			34.8 34.8	AVG 0.0	(D(c)	AVG 5.0 3.0 4.0 7.0 7.0			_	. 2	
0	Opp F Rec	, ,	2 1	2 2		ວິ ດ	2.0	۵ <u>ــــــــــــــــــــــــــــــــــــ</u>	_		4.2	2.9 21.0 4.3	่≟ดิ
0					00 B				15 ~	₂ ក្ន			
0	Yds	21 21 21	<u> </u>	- <u>-</u> -G	N20 0	္ပင္	1 5ω	م 151 154 154		_	21	5211	± เ ด
0		707 ()		2,	00 0					00 Z			
_	Out TD Bds	J	0 0	ь	ត្ន±	٥ ٦	-1.0	000000 1	76.3	75.8 30.3		000	ຼ≓່
0	o v ∓	0000	_ (0	-0	_			0	500	_ _
F.V N.E Tot	 J.C D.T.		Red (dc		Tot.\		Tot	E.R.J.K.D.G.F.	Tot	J.G	Tot.	J.J.C.	
F.Warn N.Bosa Total	FUMB J.Garop T.Colen	Returns	(downe (out of Returns	PUNT	PUNTI M.Wish Total	INTER Total	Total	G.Kittle G.Kittle D.Samu K.Bourr T.Colem R.Mosta E.Sande	Total	J.Garop	Total	T.Colen J.Wilso J.Garop	R.Most
F.Warner N.Bosa Total	FUMBLES J.Garoppolo T.Coleman	KICK RET (t'back) Returns	(downed) (out of bour Returns	PUNT RE	PUNTING M.Wishnow Total	Total	Total	G.Kittle D.Samuel K.Bourne T.Coleman R.Mostert E.Sanders	Total	PASSING J.Garoppolo	Total	T.Coleman J.Wilson J.Garoppolo	R.Mostert
F.Warner N.Bosa Total	FUMBLES J.Garoppolo T.Coleman	KICK RETURI (ťback) Returns	(downed) (out of bounds) Returns	PUNT RETUR	PUNTING M.Wishnowsky Total	INTERCEPTIC Total	Total	G.Kittle D.Samuel K.Bourne T.Coleman R.Mostert E.Sanders	Total	PASSING J.Garoppolo	Total	T.Coleman J.Wilson J.Garoppolo	RUSHING R.Mostert
F.Warner N.Bosa Total	77	RETURNS	(downed) (out of bounds) Returns	TURNS		INTERCEPTIONS Total	Total	PASS RECEIVING G.Kittle D.Samuel K.Bourne T.Coleman R.Mostert E.Sanders			Total	T.Coleman J.Wilson J.Garoppolo	RUSHING R Mostert
er	Fum	RETURNS	ounds)	TURNS	PUNTING NO M.Wishnowsky 4 Total 4	INTERCEPTIONS Total	Total	PASS RECEIVING G. Kittle D. Samuel K. Bourne T. Coleman R. Mostert E. Sanders	Total 20	ATT 20	Total	T.Coleman J.Wilson J.Garoppolo	
er 1 1 0	Fum	RETURNS NO 2	(downed) 2 (out of bounds) 1 Returns 3	TURNS NO	8 0 4 4	ERCEPTIONS			20	ATT 20		T.Coleman J.Wilson J.Garoppolo	
er 1 1 0	Fum	RETURNS NO 2	ounds) 1	TURNS NO	NO YDS 4 182 4 182	Total 0	Total 14	PASS RECEIVING NO G.Kittle 2 Commercial Commercial Colored Research Researc	20 14	ATT CMP 20 14	Total 22	T.Coleman 11 J.Wilson 2 J.Garoppolo 2	
er 1 1 0	Own FumLost Rec 1 0 0 0 0 1	RETURNS	ounds) 1	TURNS	NO YDS 4 182 4 182	ERCEPTIONS NO	14		20	ATT CMP YDS 20 14 253	22 .	1227	
er 1 1 0	Fum	RETURNS NO YDS 2 0 0 0	ounds) 1 0	TURNS NO YDS	8 0 4 4	ERCEPTIONS			20 14 253	ATT CMP YDS 20 14 253		1227	
er 1 1 0	Own FumLost Rec Yds TD 1 0 0 -1 0 0 0 1 0 0	RETURNS NO 2	ounds) 1 0	TURNS NO YDS A	NO YDS AVG 4 182 45.5 4 182 45.5	ERCEPTIONS NO YDS	14 253	NO YDS	20 14	ATT CMP YDS SK/YD 20 14 253 3/26	22 112	22 27 27 27 27 27 27	San Francisco 49 ATT YDS 6 45
er 0 0 0 0 0 1 0 0 0 0 0 0 0 0 0 0 0 0 0	Own FumLost Rec Yds TD FF 1 0 0 -1 0 0 0 0 1 0 0 0	RETURNS NO YDS AVG 2 0 0.0 0 0 0.0	ounds) 1 0 0.0 0 0.0 3 14 4.7	TURNS NO YDS AVG	NO YDS 4 182 4 182	ERCEPTIONS NO	14		20 14 253	ATT CMP YDS 20 14 253	22 112	22 27 27 27 27 27 27	San Francisco 49 ATT YDS 6 45
er 0 0 0 0 0 1 0 0 0 0 0 0 0 0 0 0 0 0 0	Own FumLost Rec Yds TD 1 0 0 -1 0 0 0 1 0 0	RETURNS NO YDS 2 0 0 0	ounds) 1 0	TURNS NO YDS AVG	NO YDS AVG 4 182 45.5 4 182 45.5	ERCEPTIONS NO YDS	14 253	NO YDS	20 14 253 3/26 2	ATT CMP YDS SK/YD TD 20 14 253 3/26 2	22 112	1227	San Francisco 49 ATT YDS 6 45
er 0 0 0 0 1 0 1 1 1 1 1 1 1 1 1 1 1 1 1	Own Opp FumLost Rec Yds TD FF Rec 1 0 0 -1 0 0 0 0 0 1 0 0 0	RETURNS NO YDS AVG FC 0.0 0.0 0 0.0 0	ounds) 2 0 0.0 0 0 0 0 0 0 0 0 0 0 0 0 0 0 0 0	TURNS NO YDS AVG FC	NO VDS AVG NET TB 4 182 45.5 46.3 0 4 182 45.5 46.3 0	RCEPTIONS NO YDS AVG	14 253 18.1	NO YDS AVG 6 129 21.5 2 25 25.0 2 27 13.5 2 10 5.0 1 22 22.0 1 15 15.0	20 14 253 3/26	ATT CMP YDS SK/YD 20 14 253 3/26	22 112 5.1	11 22 27 13.5 13.5	San Francisco 49ers ATT YDS AVG 6 45 7.5
er 0 0 0 0 0 1 0 0 0 0 0 0 0 0 0 0 0 0 0	Own Opp FumLost Rec Yds TD FF Rec Yds : 1 0 0 -1 0 0 0 0 0 0 1 0 0 0 0 0	RETURNS NO YDS AVG 2 0 0.0 0 0 0.0	ounds) 2 0 0.0 0 0 0 0 0 0 0 0 0 0 0 0 0 0 0 0	TURNS NO YDS AVG	NO YDS AVG NET . 4 182 45.5 46.3 4 182 45.5 46.3	ERCEPTIONS NO YDS	14 253	NO YDS	20 14 253 3/26 2 61t 0	ATT CMP YDS SK/YD TD LG IN 20 14 253 3/26 2 61t 0	22 112 5.1	22 27 27 27 27 27 27	San Francisco 49ers ATT YDS AVG 6 45 7.5
er 0 0 0 0 1 0 0 1 6 1 6 1 6 1 6 1 6 1 6 1	Own Opp FumLost Rec Yds TD FF Rec 1 0 0 -1 0 0 0 0 0 1 0 0 0	RETURNS NO YDS AVG FC 0.0 0.0 0 0.0 0	ounds) 2 0 0.0 0 0 0 0 0 0 0 0 0 0 0 0 0 0 0 0	TURNS NO YDS AVG FC LG .	NO VDS AVG NET TB 4 182 45.5 46.3 0 4 182 45.5 46.3 0	RCEPTIONS NO YDS AVG	14 253 18.1	NO YDS AVG 6 129 21.5 2 25 25.0 2 27 13.5 2 10 5.0 1 22 22.0 1 15 15.0	20 14 253 3/26 2 61t	ATT CMP YDS SK/YD TD LG 20 14 253 3/26 2 61t	22 112 5.1	11 22 27 13.5 13.5	San Francisco 49ers ATT YDS AVG 6 45 7.5

	•••	0	Had Blocked
24:44	TIME OF POSSESSION	4-45.5	PUNTS Number and Average6-37.2
37	FINAL SCORE 8	7-5-5	KICKOFFS Number-In EZ-Touchbacks 2-2-2
0	SAFETIES 0	9.9	Average gain per pass play
1-1-100%	GOAL-TO-GO EFFICIENCY1-1-100% 1-1-100%	20-14-0	PASS ATT-COMP-INT
2-4-50%	: RED-ZONE EFFICIENCY 1-2-50%	253	Gross yards passing 119
3-3	FIELD GOALS Made-Attempts0-0	3-26	Times thrown - yards lost att. to pass
0-0	: Rushing Made-Attempts		
4-4	Kicking Made-Attempts0-0		Tackles for a loss-number and yards
4-4	EXTRA POINTS Made-Attempts		<i>.</i>
2	Passing		Total Rushing Plays 28
2	Rushing0	112	NET YARDS RUSHING117
4	: TOUCHDOWNS1	7.5	Average gain per offensive play2.8
1-0	FUMBLES Number and Lost	45	Total Offensive Plays70
9-78	PENALTIES Number and Yards5-50	339	TOTAL NET YARDS198
0-0	No. and Yards Interception Returns	0-0-0%	FOURTH-DOWN EFFICIENCY 1-3-33%
0-0	No. and Yards Kickoff Returns	3-9-33%	THIRD-DOWN EFFICIENCY 1-15-7%
3-14	: No. and Yards Punt Returns	_	By Penalty
14	TOTAL RETURN YARDS (not inc. kickoffs)3	9	By Passing
46.3	Net Punting Average34.8	6	By Rushing
0-0	FGs - PATs had blocked0-0	16	TOTAL FIRST DOWNS
49ers	Packers	49ers	Packers
Home	Visitor	Home	Visitor

B.Martinez Z.Smith D.Savage A.Amos K.King P.Smith C.Sullivan K.Clark

0 - 0 0 0 0 0 2 -

7 1.5-14.5 6 0-0 4 0-0 4 0-0

00000000

2222222**E** - 0 0 0 0 0 0 0 **0**

D.Lowry
Tr.Williams
M.Adams
K.Fackrell K.Keke Totals

30 0 0 0 1 1 1 **F**

o o o o o o o o 🖫

00000 _ 2 2 2 2 H Sck 3 0 1 0 0 0 0 BH

B.Goodson I.Campbell

4 0.5-4.5 4 0-0 3 0-0 3 0-0

뒫

EAST RUTHERFORD, N.J. — The Green Bay Packers had everything they needed to bounce back from a dismal West Coast performance: Lambeau Field weather on the road, a struggling young opponent and, of course, Aaron Rodgers.

Rodgers they four four-bridown passes in the snow and the Packers (9-3) rebounded from a 29-point loss to San Francisco and beat the New York Glants, 31-13, on Sunday.

Rodgers hit Davante Adams on touchdown passes of 8 and 17 yards, found a wide-open Allen Lazard for 37 yards and capped the performance with a 1-yarder to Marcedes Lewis. The Packers also intercepted rooke Daniel Jones three times, with the picks setting up 10 points.

The loss sent the Glants (2-10) to their eighth straight loss, their worst skid since 2004.

Aldrick Rossa added field goals of 27 and 45 yards for New York, which has a 7-21 mark since Pat Shurmur took over last season.

A light snow started falling before game time and it quickly covered the field, forcing work crews to shovel the yardage lines during breaks. It also made it look like Wisconsin, and the Packers had no problem in beating New York for the third straight time.

The last time was in the NFC wild-card game in January 2017. Rodgers also threw four four-thown passes in that one, a game that started New York on a three-year run that has seen it win 10 games and change coaches and general managers.

The Packers scored the first three times they had the ball, with the first two drives ending on touchdown passes by Rodgers. The first covered 8 yards to Adams and the second was the strike to Lazard on a crossing pattern.

The between the scores, Jones had an 18-yard touchdown pass to Shepard, who recently missed five games with his second concussion of the second was the strike to Lazard on a crossing pattern.

the season.

Kevin King, beaten on the Shepard catch, got revenge quickly, intercepting Jones' pass at the Green Bay 36. It set up a 47-yard field goal by Mason Crosby and pushed the lead to 17-7 early in the second quarter.

On the ensuing possession, the Giants had the ball for 9:31 before settling for a 27-yard field goal by Rosas. He would add a 45-yarder midway through the third quarter to cut the deficit to four points.

Rodgers responded, leading the Packers on a 14-play, 75-yard march. It ended with him taking a quick snap with the Giants having too many defenders on the field and finding Adams in the end zone for a 24-13 lead.

OFFICIALS — Referee: Craig Wrolstad (4); Umpire: Steven Woods (54); Down Judge: Patrick Turner (13); Line Judge: Tripp Sutter (37); Field Judge: Terry Brown (43); Side Judge: Jeff Lamberth (21); Back Judge: Scott Helverson (93); Replay Official: Darryll Lewis

STARTING LINEUPS

FOURTH-DOWN EFFI TOTAL NET YARDS. Total Offensive Plays Average gain per offen	By Rushing	TOTAL FIRST DOWN		2	D.Adams 1 T.Smith 1	FUMBLES FumLos				CK)	ilin	KICK RETURNS N			ms			PUNT RETURNS NO
3335 -	Home 0 7 7	Total 31 13		Total	•	_		ins		(I Dack)				=	inson Returns		T Smith	P
17	Visitor 7 7 14	- P	5)	Goodson, DI lman, G/T 67	ams, CB 37 , T/G 70 A.L	41 A.Bethea	24 J.Love				55 D.Mayo	47 A.Ogletree		97 D.Lawrence	94 D.Tomlinson	99 L.Williams	Defense	•
		0 14 14 14	(27) (45	s, LB 93 B.(B 29 K.Holl	3 30 J.Willia 32 L.Patrick		SS	RCB				ILB ,	≤		믿	DL .		ACM LOIV GIGILIS
		ယ ျယ)L 90 M.Adam: 28 T.Brown, C	27 T.Smith, RE 52 R.Gary, G 6	ırkley	nes	S.Shepard	D.Slavton	nith	M.Remmers	itler	lapio	W.Hernandez	older	ott	Offense	INCM IC
7:15)	.54) .27) .201)	ωω Ν		ond, CB 2	ard, CB 2	26 S.Barkley	8 D.Jones	87 S.Sh		82 K.Smith	74 M.Re	70 K.Zeitler	75 J.Halapio	71 W.H	76 N.Solder	18 D.Scott	Offe	
k) (14-75 (8-38, 3:) (7-72, 3:54) (11-71, 5:27) k) (5-66, 2:01	744	missed, A.Rosas	W.Redm	13 A.Laz 51 K.Facl	RB	œ:	NR :	₩R		꼭	RG		LG	7	₩R		
M.Lousby 44 yd., Field total (1-24, 2-35) ARosas 27 yd. Field Goal (18-66, 931) ARosas 45 yd. Field Goal (10-52, 5:11) D.Adams 17 yd. pass from A.Rodgers (M.Crosby kick) (14-75, 7:15) M.Lewis 1 yd. pass from A.Rodgers (M.Crosby kick) (6-38, 3:55).	Play Description (Extra Point) (Drive Info) Dadams 8 yd. pass from A.Rodgers (M. Crosby Kick) D.Adams 8 yd. pass from Johnes (A.Rosas Kick) (T. S.Shepard 18 yd. pass from A.Rodgers (M.Crosby Kick) M. Crast 37 yd. pass from A.Rodgers (M.Crosby Kick) M. Crast 37 yd. pass from A.Rodgers (M.Crosby Kick)		FIELD GOALS (made () & missed; A.Rosas	IL BU J.Graham, WK 81 G.Alison, WK 83 M.Valdes-Scanting, IL 85 H. Ionyan, IL 87 J.Stemberger, DL 90 M.Adams, LB 93 B.Goodson, DL 95 I.Lancaster, DL 96 K.Keke. <u>INACTIVES</u> — WR 11 R.Grant, RB 22 D.Williams, S 25 W.Redmond, CB 28 T.Brown, CB 29 K.Holiman, G/T 67 A.Pankey, T 73 Y.Nijman.	GREEN BAY SUBSTITUTIONS — K 2 M.Crosby, P 6 J.Scott, QB 8 T.Boyle, WR 13 A.Lazard, CB 27 T.Smith, RB 30 J.Williams, CB 37 J.Smith, RB 30 J.Williams, CB 37 J.Smith, RB 30 J.Williams, CB 37 A.Light, J. Carlon, Carlon													
Field Goal (7-24) Field Goal (18-66, Field Goal (10-52, I. pass from A.Rodge	Play Description (Extra Point) (Drive Info) DAdams 8 yd. pass from A.Rodgers (M. Crosby k S.Shepard 18 yd. pass from D.Jones (A. Rosas kik S.Shepard 18 yd. pass from A.Rodgers (M. Crosby M. Crosby yd. pass from A.Rodgers (M. Crosby		FIELD GO	R 11 R.Grant, RB 2	Crosby, P 6 J.Scott	I.Campbell	D.Savage	A.Amos	Tr.Williams	K.Kina	J.Alexander	Z.Smith	B.Martinez	P.Smith	K.Clark	D.Lowry	ĕ	
sas 27 yd. sas 27 yd. sas 45 yd. ams 17 yd wis 1 yd. I	Descrip ams 8 yd. epard 18 y zard 37 yd.	ľS	ێ	/ES — WI	— K 2 M.C .Burks, LS	35 I.	26 D	<u>ය</u> ;	38	20	23	55	50	91 P.	97 K	94 D	Defense	
30//3		Green Bay Packers New York Giants	(47)	INACTIV	LB 42 0	S	S	s i	CB	CB	CB	OLB	Ш	0LB	N	PE		uy i uois
2 2:31 2 2:31 3 6:37 4 14:22 4 7:05	H	Green B New Yo		TE 80 J.Granam, WK 81 G. <i>F</i> T.Lancaster, DL 96 K.Keke. A.Pankey, T 73 Y.Nijman.	SUBSTITU 39 C.Sullivan	D.Vitale	A.Jones	A.Rodaers	J.Kumerow	M.Lewis	B.Bulaga	B.Turner	C.Linsley	E.Jenkins	D.Bakhtiari	D.Adams	nse	Ci con Day i doncie
S S S	ers surger	EF OR:	osby	caster, DI key, T 73	EN BAY		33 A			89 N	75 B	77 B	63 C	74 E	69 D	17 D	Offense	
Packers Giants Giants Packers Packers	Team Packers Giants Packers	VISITOR: HOME:	M.Crosby	T.Lan A.Pan	J.Jac	₩	공 8	8	₽	ᆏ	끅	RG	C	ြ	=	₽		

Total	FUMBLES D.Adams T.Smith	KICK RETURNS T.Smith (t'back) Returns	PUNT RETURNS NO T.Smith 1	D.Savage K.King T.Williams Total PUNTING J.Scott Total	INTERCEPTIONS	PASS RECEIVING D.Adams J.Williams A.Jones A.Lazard G.Allison J.Graham M.Lewis	PASSING A.Rodgers Total	RUSHING J.Williams A.Rodgers A.Jones T.Boyle Total
2	FumLost 1 0 1 0	JRNS NO	JRNS NO	ωω δ	SNOI	EIVING	ATT C	G
0 0	Rec 0	YDS 72 0 72	YDS 3	YDS /	NO 21	0 0 0 0 0 0 0 0 0 0 0 0 0 0 0 0 0 0 0	CMP YDS 21 243 21 243	Green B: ATT 10 3 11 2 26
0	Yds TD 0 0 0 0	AVG 24.0 24.0	AVG 3.0	11 -4 35 AVG 46.7 46.7	243 YDS	YDS 64 103 103 103	S SKYD	Bay Packers YDS A 41 24 18 -4 79
0	o o #	0000 F	0 00		11.6 AVG	AVG 10.7 6.5 3.3 34.3 10.0 16.0	0 64 4	AVG 4.1 8.0 1.6 -2.0 3.0
0	Opp Rec Yds	30 3 6	ພ ພ ົດ	111 -4 28 TB IN20 0 2	යි යි	25 10 10 15 143 166	ನಿ ಪಿಹಿ	LG 9 15 9 -1 15
0 2	Out TD Bds 0 1 0 1	000 T	 0 	20 LG 27 47 27 47	T	.1001002 D	IN RT 0 125.4 0 125.4	TD
J.Tauaefa Total	FUMBLES D.Jones D.Scott	KICK RETUI C.Latimer Returns	PUNT RETU D.Scott (downed) Returns	Total PUNTING R.Dixon Total	Total	PASS RECE K.Smith D.Slayton S.Shepard S.Barkley C.Latimer D.Scott	PASSING D.Jones Total	RUSHING S.Barkley D.Jones J.Allen E.Penny Total
efa	iLES Fum	RETURNS NO	ETURNS	Total PUNTING NO R.Dixon 1 Total 1	INTERCEPTIONS	PASS RECEIVING K.Smith D.Slayton S.Shepard S.Barkley C.Latimer D.Scott	VG ATT	RUSHING S.Barkley D.Jones J.Allen E.Penny Total
efa 0	iLES Fum	_{σ σ} δ	ETURNS NO	0 NO YDS 1 47 1 47	Total 20 INTERCEPTIONS NO	-	NG ATT CMP 37 20 37 20	New ATT 19 5 1 1 2 27 27
efa 0	LES FumLost	NO YDS 6 116 6 116	ETURNS NO YDS 1 12 1 0 1 12	0 0 NO YDS AVG 1 47 47.0 1 47 47.0	ERCEPTIONS	S	NG ATT CMP YDS 37 20 240 37 20 240	New ATT 19 5 1 1 2 27 27
efa 0	Own SILES FumLost Rec Yds TD FF S 1 0 -8 0 0 t 0 1 0 0 1	NO YDS AVG 6 116 19.3 6 116 19.3	ETURNS NO	0 0.0 NO YDS AVG NET 1 47 47.0 44.0 1 47 47.0 44.0	ERCEPTIONS NO	NO YDS 70 444 444 444 444 444 444 444 444 444	NG ATT CMP 37 20 37 20	New Yorl NG ATT 19 5 1 1 2 27
efa 0 0 0 0 0 0 0 0 0 0 0 0 0 0 0 0 0 0 0	Own LES FumLost Rec 1 0 0 1 0 0 0	NO YDS AVG FC 6 116 193 0 6 116 19.3 0	ETURNS NO YDS AVG FC 1 12 12.0 1 1 0 0.0 0 1 12 12.0 1	0 0.0 NO YDS AVG NET TB 1 47 47.0 44.0 0 1 47 47.0 44.0 0	ERCEPTIONS NO YDS /	NO YDS AVG 6 70 11.7 6 44 7.3 3 40 13.3 3 32 10.7 1 43 11.0	AG ATT CMP YDS SKYD TD LG 37 20 240 0/0 1 43 37 20 240 0/0 1 43	New York Giants ATT YDS A y 15 6 1 4 2 27 95
sfa 0 0 0 0 0 0 0 0 0 0 0 0 0 0 0 0 0 0 0	Own Opp ILES FumLost Rec Yds TD FF Rec S 1 0 0 -8 0 0 0 0 0 0 0 0 0 0 0 0 0 0 0 0	NO YDS AVG FC 1 6 116 19.3 0 6 116 19.3 0	ETURNS NO YDS AVG 1 12 12.0 1 0 0.0 1 12 12.1 1 12 12.0	0 0 0.0 NO YDS AVG NET TB II 1 47 47.0 44.0 0 1 47 47.0 44.0 0	ERCEPTIONS NO YDS AVG	NO YDS AVG 6 70 11.7 6 44 7.3 3 40 13.3 3 2 10.7 1 43 43.0 1 11.0	NG ATT CMP YDS SK/YD TD 37 20 240 0/0 1 37 20 240 0/0 1	New York Giants ATT YDS AVG 4.7 19 8 1.2 5 6 1.2 1 4 4.0 2 2 1.0 27 95 3.5

		0	Had Blocked	
	•••	1-47.0	PUNTS Number and Average 3-46.7	33.0
31:17	TIME OF POSSESSION	4-1-1	KICKOFFS Number-In EZ-Touchbacks 6-0-0	000
13	FINAL SCORE 31		Average gain per pass play	
0	SAFETIES 0	37-20-3	PASS ATT-COMP-INT	0-0
0-1-0%	: GOAL-TO-GO EFFICIENCY 3-3-100%		Gross yards passing 243	0-0
1-3-33%	RED-ZONE EFFICIENCY 3-3-100%	0-0	Times thrown - yards lost att. to pass0-0	0-0 0
2-2	: FIELD GOALS Made-Attempts1-1		NET YARDS PASSING 243	0-0 0
ī	Kicking Made-Attempts4-4	3-9	Tackles for a loss-number and yards3-9	1-11 2
<u>-</u>	EXTRA POINTS Made-Attempts	3.5	Average gain per rushing play3.0	- -
_	Passing	27	Total Rushing Plays	Int PD
0	Rushing0	95	NET YARDS RUSHING 79	
_	TOUCHDOWNS 4	5.2	Average gain per offensive play5.5	
1-0	FUMBLES Number and Lost2-0	64	Total Offensive Plays59	13
4-31	PENALTIES Number and Yards7-54	335	TOTAL NET YARDS322	ភ្នំដ
0-0	No. and Yards Interception Returns	3-4-75%	FOURTH-DOWN EFFICIENCY 1-1-100%	1 10
		5-14-36%	IENCY 7-13-54%	7
	: No. and Yards Punt Returns	_	By Penalty	7~
	TOTAL RETURN YARDS (not inc. kickoffs)38	12		10
	Net Punting Average42.7	7	By Rushing	Home
0-0	FGs - PATs had blocked	20	TOTAL FIRST DOWNS 19	13
Giants	Packers	Giants	Packers	31 31
Home	Visitor	Home	Visitor	1

K.Fackrell I.Campbell Tr.Williams

B.Martinez
A.Amos
K.Clark
D.Lowry
Z.Smith
B.Goodson
D.Savage
C.Sullivan

000000---00

. <u>.</u>

9-0 0-0 0-0 0-0 0-0 0-0 200 H

T.Lancaster P.Smith M.Adams O.Burks R.Gary J.Jackson K.Keke

±Ϊ

GREEN BAY DEFENSIVE STATISTICS (official)

K.King J.Alexander

GREEN BAY, Wis. (AP) — Aaron Jones rushed for a season-high 134 yards and a touchdown on just 16 carries, Aaron Rodgers threw for 195 yards and the Green Bay Packers did enough to beat the Washington Redskins, 20-15, on Sunday.

Jones had his third 100-yard rushing game of the season and hauled in six catches for 58 yards. With fewer than three minutes left in the game, the third-year running back had more total yards (192) than the Redskins (187).

Dwayne Haskins completed 16 of 27 passes for 170 yards and a touchdown with an interception for Washington (3-10), which was officially

eliminated from playoff contention. The rookie quarterback was sacked four times.

Adrian Peterson became just the sixth back in NFL history to reach the 14,000-yard mark, running for 76 yards and a score. He now has 14,036 yards in a 13-year career. Curits Martin is fifth all-time with 14,101 yards.

Derrius Guice exited after only five carries with a knee injury.

Kenny Clark and Kyler Fackrell combined for a sack of Háskins on Washington's opening drive for an 11-yard loss. Haskins and the Redskins started the day with three straight three-and-outs in the franchise's first-verver December trip to Lambeau Field.

Jones scored from 4 yards out on the Packres' opening drive. It was Jones' 12th rushing touchdown and 15th TD of the season. Rodgers found Robert Tonyan for a 12-yard touchdown on Green Bay's other first-quarter score.

Haskins led Washington on an 11-play, 95-yard drive that was capped by a 2-yard score by Peterson with 3:44 to play in the first quarter. Dustin Hopkins missed the extra point.

Green Bay (10-3) led 14-6 at halftime.

After Mason Crosby's field goal, Hopkins nailed a 52-yarder to cut it to 17-9 before the end of the third. Crosby was good on a 33-yard attempt with 2:34 to go to seal the win.

Haskins linked up with Terry McLaurin on a 13-yard score late. Haskins was stopped by Blake Martinez on the two-point conversion.

OFFICIALS — Referee: Clay Martin (19); Umpire: Fred Bryan (11); Down Judge: Jerod Phillips (6); Line Judge: Gary Arthur (108); Field Judge: Nathan Jones (42); Side Judge: Greg Gautreaux (80); Back Judge: Gregory Wilson (119); Replay Official: Tom Sifferman

STARTING LINEUPS

	Washingto	n Redskins	ins			Green Ba	Bay Packers	S		
	Offense		Defense		o	fense		De	fense	
٧R	17 T.McLaurin	DT	93 Jon.Allen	WR	17 D./	Adams		94	D.Lowry	
5	72 D.Penn	ᄗ	94 D.Payne	디	69 D.E	Bakhtiari		97	K.Clark	
LG	77 E.Flowers	DT	98 M.Ioannidis	LG	74 E.J	lenkins		95	T.Lancaster	
C	73 C.Roullier	SLB	90 M.Sweat	C	63 C.L	insley		9	P.Smith	
RG	75 B.Scherff	MLB	55 C.Holcomb	RG	77 B.1	B.Turner	Ш	50	B.Martinez	
P	76 M.Moses	MLB	53 J.Bostic	RT	75 B.E	Bulaga		93	B.Goodson	
읻	66 T.Bergstrom	WLB	91 R.Kerrigan	TE	80 J.G	ìraham		55	Z.Smith	
Ħ	88 H.Hentges	СВ	23 Q.Dunbar	TE	89 M.	Lewis		23	J.Alexander	
QB	7 D.Haskins	S	39 J.Reaves	TE	87 J.S	ternberger		<u>&</u>	Tr.Williams	
B	26 A.Peterson	SS	20 L.Collins	QB	12 A.F	Rodgers		∽	A.Amos	
B	45 M.Burton	FS	35 M.Nicholson	RB	33 A.J	lones		26	26 D.Savage	

GREEN BAY SUBSTITUTIONS — K 2 M.Crosby, P 6 J.Scott, WR 13 A.Lazard, WR 16 J.Kumerow, S 25 W.Redmond, RB 30 J.Williams, RB 32 T.Ervin, S 35 L.Campbell, CB 37 J.Jackson, CB 39 C.Sullivan, LB 42 D.Burks, LS 43 H.Bradley, LB 44 T.Summers, RB 45 D.Vitale, LB 51 K.Fackrell, LB 52 R.Gary, G 62 L.Patrick, T/G 70 A.Light, WR 81 G.Allison, WR 83 M.Valdes-Scantling, TE 85 R.Tonyan, DL 90 M.Adams, DL 96 K.Keke. DID NOT PLAY — QB 8 T.Boyle, INACTIVES — WR 11 R.Grant, CB 20 K.King, RB 22 D.Williams, CB 28 T.Brown, CB 29 K.Hollman G/T 67 A.Pankey, T 73 Y.Nijman.

D.Hopkins		FIELD GOALS (made () & missed (52) M.Crost	() & missed) M.Crosb	~ ~	ω	(32) (33 4
VISITOR: HOME:	Washingt Green Bay	Ashington Redskins reen Bay Packers	1 0 L	00N	ယယယ	
Team Packers	Otr Time 1 9:06	Play Description (Extra Point) (Drive Info A.Jones 4 yd. run (M.Crosby kick) (7-50, 3:44).	(D		<u>Visito</u>	
Packers		R.Tonyan 12 yd. pass from A.Rodgers (M.Crosb	VI.Crosby kick) (5-57, 3:06)0	3:06)		i
Redskins	2 3:44	A.Peterson 2 yd. run (kick failed, wr) (11-95, 5:4	11-95, 5:46)			i
Packers			6			i
Redskins		(12-46, 6:34)	9			i
Packers	4 2:34	M.Crosby 33 yd. Field Goal (14-74, 7:24)			9	i
Redskins	4 1:17	T.McLaurin 13 yd. pass from D.Haskins (run failed) (8-75, 1:17)	led) (8-75, 1:	7		i

P.Smith	R.Gary	B.Goodson	D.Lowry	Z.Smith	K.Clark	T.Lancaster	A.Amos	B.Martinez	
		2							
_	0	2	4	_	4	ω	ω	6	D
_	_	0	0	_	_	_	_	0	뒫
ω	ω	4	5	Ŋ	61	7	7	16	\exists
		0-0	0-0	0-0	14.5	0-0	1-4	0-0	얈
ω	_	0	0	2	_	0	0	0	BH
		0							
		0							,
0-0	0-0	0-0							
0	0	0	0	0	0	0	2	_	ŏ
Totals	D.Savage	K.Keke	J.Jackson	I.Campbell	C.Sullivan	K.Fackrell	Tr.Williams	J.Alexander	
		_							
		0							
		0							
71	_	_	_	_	2	3 0	ω	ω	Ħ
		2							
7	0	0	0	0	0	0	0	0	MBD
		0							
0	0	0	0	0	0	0	0	0	H
-3	0-0	0-0	0-0						
5	0	0	0	0	_	0	0	_	ĕ
			-	-	-	-			

FUMBLES A.Peterson C.Thompson T.McLaurin R.Anderson Total	KICK RETURNS S.Sims (t'back) Returns	PUNT RETURNS S.Sims (out of bounds) (t'back) Returns	PUNTING T.Way Total	INTERCEPTIONS Total	PASS RECEIVING C.Thompson T.McLaurin S.Sims K.Harmon	PASSING D.Haskins Total	A.Peterson A.Peterson D.Guice W.Smallwood D.Haskins Total
n 1 1 0 0 0 2 2 2 2 2 2 2 2 2 2 2 2 2 2 2	TURNS NO	TURNS NO	N	PTIONS	□ CEIVING	ATT 27 27 27 27	od.
Own Lost Rec 0 1 0 1 0 1 0 2 0 2	O YDS	YDS	YDS / 264 264	o 8	16 -444 - 16	CMP YDS 16 170 16 170	/ashingte ATT 20 5 2 1 2 28
Yds TD	AVG 19.0 0.0 19.0	AVG 0.0 6.0	AVG 44.0 44.0	YDS 0	43 43 57 40 30	S SKYD 70 4/29 70 4/29	Washington Redskins ATT YDS AV 20 76 8 5 42 8 2 4 2 2 1 -1 -1 28 121
PF Rec 0 0 0 0 0 0 1 1 1 1 1 1 1 1 1 1 1 1 1 1	000C	-00- C	NET TB 35.5 0 35.5 0	AVG	AVG 6.1 14.3 10.0 30.0	។ 1	cins AVG 3.8 8.4 2.0 -1.0 4.3
Yds T	19 0 19	وم ه وه د	i IN20 2 2	٥ لم	30 30 30 30	Z	13 13 23 4 -1 23
D Bds	000 T	6000 d	54 54	0 TD	- 00-0 5	RT 74.6 74.6	10001 TD
FUMBLES A Rodgers D.Savage Z.Smith Total	KICK RETURNS (t'back) Returns	PUNT RETURNS T.Ervin Returns	PUNTING J.Scott Total	INTERCEPTIONS A.Amos Total	PASS RECEIVING AJORES D. Adams D. Adams J. Graham AL azard R. Tonyan G. Allison M.Lewis Total	PASSING A.Rodgers Total	RUSHING A.Jones J.Williams A.Rodgers Total
Fum Lc 0 0	NS NO	NS NO	8 0 4 4	SNC	/ING	ATT C	o.
Own FumLost Rec 1 1 0 0 0 0 1 1 0	YDS	YDS 51	YDS A	N	0 0 0 0 0 0 0	CMP YDS 18 195 18 195	ATT 16 7 5
:Yds TD	AVG 0.0	AVG 12.8	AVG 40.3	YDS S	58 58 41 49 19 11 11 19 19	S SKYD 95 4/28 95 4/28	Green Bay Packers ATT YDS A 16 134 17 24 18 16 28 174
PF Rec 0 0 0 1 0 1 0 2 0	0 OC	FC 2	NET TB 33.8 1 33.8 1	AVG 3.0 3.0	AVG 9.7 10.3 16.3 15.0 12.0 11.0 10.8	7 TD LG	8.4 3.4 3.2 6.2
Yds	0 LG	18 18 [2 2 2	۵۵.۵	25 125 125 127 121 121 121 25	25 G 0 Z	LG 42 7 13
Out DBds	6 00	G 0	2 44	0 000	-00-000 5	RT 96.6 96.6	1 00 1 TD

Visitor	Home	Visitor	Home
Redskins	Packers	Redskins	Packers
TOTAL FIRST DOWNS 18	18	FGs - PATs had blocked0-0	0-0
By Rushing	9	Net Punting Average	33.8
By Passing11	9	TOTAL RETURN YARDS (not inc. kickoffs)6	54
By Penalty	0	: No. and Yards Punt Returns	
THIRD-DOWN EFFICIENCY 4-11-36% 5-13-38%	5-13-38%		
	2-2-100%	No. and Yards Interception Returns	1-3
TOTAL NET YARDS	341	PENALTIES Number and Yards	5-34
Total Offensive Plays59	60	FUMBLES Number and Lost2-0	<u>-</u>
ve play	5.7	TOUCHDOWNS 2	2
NET YARDS RUSHING	174	Rushing1	_
Total Rushing Plays	28	Passing	_
	6.2	EXTRA POINTS Made-Attempts	2-2
Tackles for a loss-number and yards3-5	1-5	Kicking Made-Attempts0-1	2-2
NET YARDS PASSING141	167		0-0
att. to pass	4-28	tempts	2-2
Gross yards passing	195	2-2-100%	2-4-50%
PASS ATT-COMP-INT	28-18-0	GOAL-TO-GO EFFICIENCY1-1-100%	0-0-0%
Average gain per pass play	5.2	SAFETIES	0
KICKOFFS Number-In EZ-Touchbacks 4-3-3	5-5-4	FINAL SCORE	20
PUNTS Number and Average6-44.0	4-40.3	TIME OF POSSESSION	30:24
Had Blocked 0	0	•	

Green Bay Packers

RUSHING
D.Montgomery
M.Trubisky
T.Cohen
C.Patterson
Total

Chicago F ATT Y 14 4 8 8 1 1 27

YDS 39 29 28 0 96

90898**5**

Total

24

21 21t 17

2 002

RUSHING A.Jones J.Williams A.Rodgers

23 23 100



21, CHICAGO 7

GREEN BAY, Wis. (AP) — Aaron Rodgers and the Green Bay Packers' wait to see if a longtime foe would help them clinch a playoff spot was whole lot easier than the lateral-filled final play they had to survive to beat the Chicago Bears in the rivals' 200th game.

Leading by eight points with just one second remaining, Tramon Williams fell on Jespe 21-13 victory over the Bears Sunday. A few hours later, the Packers were playoff bound. Tramon Williams fell on Jesper Horsted's fumble at the 2-yard line to end Green Bay's Packers were playoff bound, when the Dallas Cowboys beat the Los Angeles Rams.

With the win, Green Bay (11-3) swept the Bears for the 15th time in the last 26 seasons and the seventh time in 11 seasons. The Packers defeated Chicago, 10-3, in the season opener. Green Bay now leads the series 99-95-6.

The Packers improved to 19-5 against the Bears with Rodgers as the starting quarterback. Rodgers completed just 16 of 33 passes for 203 yards. The two-time MVP entered the day with a 103.2 career passer rating against the Bears, the highest in league history of quarterbacks with at least 250 passes against Chicago. He had a 78.2 rating on Sunday.

their three-game win streak end Mitchell Trubisky completed his first five pass attempts for the Bears (7-7), but for only 18 yards. Chicago's offense opened the game with three straight punts and a turnover on downs. Trubisky finished 28 of 53 for 321 yards, a touchdown and two interceptions, and the Bears had

The Packers got on the board first on a 29-yard strike from Rodgers to Davante Adams in the first quarter. Adams beat Buster Skrine off the line for his fourth buckdown in the last four weeks. Adams finished with 103 yards on seven catches.

Eddy Pfilerio Moncked in a 30-yard field goal late in the first half for the Bears.

The Packers opened the second half with an impressive five-play, 73-yard drive that featured a 34-yard reception to Adams, a season-long

season. The play helped set up another score for Jones from 2 yards and the Packers took a commanding 21-3 lead in the third quarter.

Piñeiro added a 27-yard field goal at the start of the fourth and Trubisky found Anthony Miller for a 2-yard score to cut it to 21-13 with 8:09. The Packers opened the second half with an impressive five-play, 73-yard drive that featured a 34-yard reception to Adams, a season-long 17-yard scamper by Rodgers, and a 21-yard touchdown run by Aaron Jones, his 13th rushing TD of the season.

After another stalled possession by Chicago, Rodgers and Jake Kumerow linked up for a 45-yard gain, Kumerow's longest reception of the

to go. Miller had nine catches for 118 yards and the score.

Defensive lineman Dean Lowry picked off Trubisky with 6:33 left, Lowry's first career interception.

Kenny Clark had two sacks and Rashan Gary had another for the Packers. Nick Kwiatkoski had the lone sack for Chicago.

Allen Robinson had seven catches for 125 yards for the Bears.

OFFICIALS — 🙎 — Referee: Scott Novak (1); Umpire: Ramon George (128); Down Judge: Derick Bowers (74); Line Judge: Walt Coleman IV (65); Field Judge: Mike Weatherford (116); Side Judge: Chad Hill (125); Back Judge: Terrence Miles (111); Replay Official: Earnie Frantz STARTING LINEUPS

GREEN BAY SUBSTITUTIONS — K 2 M.Grosby, P 6 J.Scott, WR 13 A.Lazard, WR 16 J.Kumerow, S 25 W.Redmond, RB 30 J.Williams, RB 32 T.Ervin, CB 37 J.Jackson, CB 39 G.Suilivan, LB 42 O.Burks, LS 43 H.Badiey, LB 47 Summers, FB 45 D.Vitale, LB 51 K.Fackrell, LB 52 R.Gazy, G 62 L.Partick, TIG 70 A.Light, WR 81 G.Allison, TE 85 R.Tonyan, TE 87 J.Stemberger, D. 10 90 M.Adams, DL 95 T.Lansaster, DL 96 K.Keke, DID NOT PLAY — OB 8 T.Boyle, INACTIVES — WR 11 R.Grant, RB 22 D.Williams, CB 28 T.Brown, CB 29 K.Hollman, T 68 J.Veldheer, T 73 C.Linsley B.Turner B.Bulaga D.Bakhtiari E.Jenkins Offense D.Adams M.Valdes-Scantling A.Rodgers M.Lewis J.Graham Green Bay Packers Defense 94 D.Low 97 K.Clar 91 P.Sm 33 34 55 23 R.Clark P.Smith B.Martinez Z.Smith J.Alexander K.King Tr.Williams A.Amos D.Savage I.Campbell PASS RECEIVING A.Miller A.Robinson T.Cohen R. Ridely D.Montgomery J.Horisted C.Patterson J.Holtz J.Horsted T.Cohen M.Trubisky C.Patterson (t'back) Returns (downed) (out of bounds) Returns P.O'Donnell PASSING M.Trubisky Total PUNT RETURNS T.Cohen Total **FUMBLES** Total Total INTERCEPTIONS 555**⊼ Hum Lost** N 044 , 2<mark>0</mark> 222**0** CMP 29 29 55 **5 8**404 334 334 3/15 3/15 ⊸∸a 000**0 2**22 26 26 م م م م م م ~~₹ Out TDBds 0 0 64.5 64.5 ---**T 2**88 ----**5** 급 -0000000-**1** J.Alexander J.Alexander A.Amos D.Savage K.King PASS RECEIVING D.Adams G.Allison A.Lazard **PASSING** A.Rodgers Total M.Lewis R.Tonyan J.Graham Total PUNTING J.Scott Total J.Kumerow J.Williams C.Sullivan Tr.Williams (downed) (out of bounds) Returns PUNT RETURNS T.Ervin **FUMBLES** otal INTERCEPTIONS KICK RETURNS T.Ervin Fum Lost ಜಜች ~~**8** 0 0 0 0 0 S 00 CMP 16 250 250 Rec 0 202**5** 203 203 SKYD 12.0 0.0 12.0 12.0 33.0 33.0 AVG 7.0 0.0 0.0 0.0 7.0 뀨 ~~**4** Rec Opp -00-R 000**7** 00**E** 49 49 IN20 2 2 0 0 -11 0 9 49056749 120012**5** ئە₀55 00**=** 0 0 0 0 0 。。。**昔****T** -0000000-**J**

Violibor	Lama	Violici
Bears	Packers	Bears
TOTAL FIRST DOWNS	12	FGs - PATs had blocked0-0
By Rushing	IJ	Net Punting Average
By Passing	7	TOTAL RETURN YARDS (not inc. kickoffs) 19
By Penalty	0	No. and Yards Punt Returns
I EFFICIENCY 9-20-45%	5-15-33%	No. and Yards Kickoff Returns
. 0-3-0%	1-3-33%	No. and Yards Interception Returns 0-0
TOTAL NET YARDS 415	292	PENALTIES Number and Yards 4-35
Total Offensive Plays83	58	FUMBLES Number and Lost2-1
Average gain per offensive play5.0	5.0	TOUCHDOWNS1
NET YARDS RUSHING96	100	Rushing0
Total Rushing Plays 27	24	Passing
Average gain per rushing play3.6	4.2	EXTRA POINTS Made-Attempts
Tackles for a loss-number and yards2-4	<u>-</u> 1	Kicking Made-Attempts1-1
NET YARDS PASSING	192	FIELD GOALS Made-Attempts2-2
Times thrown - yards lost att. to pass3-15	1-11	RED-ZONE EFFICIENCY 1-3-33%
Gross yards passing 334	203	GOAL-TO-GO EFFICIENCY1-1-100%
PASS ATT-COMP-INT	33-16-0	SAFETIES
Average gain per pass play	5.6	FINAL SCORE
KICKOFFS Number-In EZ-Touchbacks 4-2-2	4-3-2	TIME OF POSSESSION
PUNTS Number and Average 4-38.8	7-35.7	
Had Blocked	0	

2-14 4-30 0-0

33.0 26 1-12 2-71

1-1-100%

0-0-0%

FIELD GOALS (made () & missed)

E.Pineiro

(30) (27)

Y.Nijman, LB

93 B.Goodson

RB WAR THE RG C G LT WA

Offense
84 C.Patte
72 C.Len
68 J.Dani
65 C.Whi
69 R.Cov
73 C.Luc
81 J.Hol
112 A.Ro
17 A.Mi
10 M.Tı
29 T.Cc 3 J.Daniels
5 C.Whitehair
6 R.Coward
7 A.Robinson
7 A.Miller

K.Pierre-Louis N.Kwiatkoski

RB WARTER RG C LT WAR

L.Floyd K.Fuller

C.Patterson C.Leno

96 91 98 52

E.Goldman B.Nichols K.Mack

A. Hicks

Chicago

Bears

M.Trubisky T.Cohen

20 21 39

E.Jackson H.Clinton-Dix P.Amukamara

A.Jones

						١			
	13			:	3-67, 5:00	.Miller 2 yd. pass from M.Trubisky (E.Pineiro kick) (13-67, 5:03)	A.Miller 2 yd.	4 8:09	Bears
		:				d. Field Goal (11-75	E.Pineiro 27 y	4 14:56	Bears
	: : : : :					run (M.Crosby kick) (5-66, 1:57)	A.Jones 2 yd.	3 7:48	Packers
	:	:				1. run (M.Crosby kick) (5-73, 2:16)	A.Jones 21 yo	3 12:44	Packers
	:	:				0 yd. Field Goal (8-52, 3:18)	E.Pineiro 30 y	2 1:45	Bears
	0)	(4-35, 2:	d. pass from A.Rodgers (M.Crosby kick) (4-35, 2:08)	D.Adams 29 y	1 4:47	Packers
Home	Visitor					iption (Extra Point) (Drive Info)	Play Descri	Otr Time	Team
	0	0	14	0		7	y Packers	Green Bay Packers	HOME:
	୍ରାସ	46	o ω	ယ လ		01-	Bears	Chicago Bear	VISITOR:

		Þ	뒫	Ϊ	SCK	QB B	H	꿁		PD		S	Þ	Ħ	Ħ		QBH			Ē	B
B.Martinez		5	0	15	0-0	0	0	0		_	C.Sullivan	2	_	0	ω		_			<u></u>	_
J.Alexander		2	_	00	0-0	0	0	0		2	Z.Smith	_	2	0	ω		2		0	0-0	0
K.Clark		0	ω	6	2-9	2	0	0		0	K.King	2	0	0	2		0			<u>-1</u>	0
P.Smith		4	_	6	0-0	_	0	0		0	I.Campbell	_	_	0	2		0			0-0	0
T.Lancaster		0	0	4	0-0	0	0	0	9	0	D.Lowry	0	_	0	_		0			1-7	_
Tr.Williams	4	0	0	0 4	0-0	0	0	_	9	_	M.Adams	0	0	0	0	0-0	1 0			0-0	0
A.Amos	ω	0	_	ω	0-0	0	0	0	0-9	0	K.Fackrell	0	0	0	0		_	0	0	0-0	0
R.Gary	ω	0	_	ω	1-6	_	0	0	0-0	0	Totals	46	17	7	63		9	-	-	2-14	7
D.Savage	2	_	0	ω	0-0	0	0	0	0-9	_											

1 23, M

MINNEAPOLIS (AP) — Sporting fresh division title shirts that few expected them to wear this year, the Green Bay Packers had the message printed across their chests in the jubilant visitors' locker room: "The North is not enough."

With Aaron Rodgers taking a back seat while the ground game and the pass rush led the way, the Packers became NFC North champions for the first time in three years and delivered Minnesota's first defeat at home this season.

Aaron Jones rushed for 154 yards and two second-half touchdowns, 2-a Darius Smith had five tackles for loss to lead a stifling performance by the defense, and the Packers seat the Vikings, 23-10, on Monday night.

The Packers (12-3) made Mart LaFleur the 10th rookle coach in NFL history to reach 12 victories, with Green Bay winning for the first time in four tries at U.S. Bank Stadium with a dominant finish after trailing 10-9 at halftime, Green Bay stayed in position for a first-round bye in the playoffs, and the top seed — with home-field advantage until the Super Bowl — is still in sight.

The Packers stormed back from three first-half turnovers, including the rare interception by Rodgers, to silence the deafening crowd and seal the Vikings (10-5) into the sixth playoff seed. The green-and-gold-clad fans in attendance squeezed some "Go, Pack, Go!" chants in during the ample down time as the Packers took control in the second half.

Kirk Cousins was sacked five times, with a whopping 3½ by Smith, and he threw an interception in the third quarter that set up the first score by Jones, who leads the league with 16 rushing touchdowns. The Vikings had 139 total yards, as Cousins fell to 0-9 in his career in Monday in the rare.

night games.

The Vikings had only seven first downs and never netted a drive longer than 31 yards in this concerning regression. They wasted a fine performance by their defense, which has produced 10 turnovers in the last two games.

Minnesota's trustration over a stalled offense that averaged nearly 30 points over the previous 10 games only increased in the second half. Stefon Diggs caught a 28-yard pass on third-and-18 in the third quarter, but Cousins was intercepted later on the drive when Diggs was tangled up with Jaire Alexander and Kevin King made a leaping grab before a 39-yard return.

The Vikings punted on fourth-and-1 from their 45 to white-flag their ensuing possession.

OFFICIALS — Referee: Bill Vinovich (52); Umpire: Bruce Stritesky (102); Down Judge: Phil McKinnely (110); Line Judge: Mark Perlman (9); Field Judge: Mearl Robinson (31); Side Judge: Gary Cavaletto (60); Back Judge: Steve Patrick (17); Replay Official: Mark Butterworth

STARTING LINEUPS

A.Jones G.Allison Total	FUMBLES FI T.Ervin D.Adams J.Graham	KICK RETURNS (t'back) Returns	PUNT RETURNS T.Ervin Returns	PUNTING P J.Scott Total	INTERCEPTIONS K.King Total	A.Lazard A.Lazard J.Williams A.Jones A.Joraham T.Ervin M.Valdes-Scantling M.Lewis	A.Rodgers Total PASS RECEIVIN	PASSING A	RUSHING A.Jones J.Williams A.Rodgers Total
4 0 4	b	0ω 0	S ₄₄	თთ ნ ⊀	0,		ه ₄₀ ه	; ; ; ;	മ
2 0 -		ŏ	22		~~0	26 2 2 5 3			ATT 23 32 32
000	Yds			AVG 46.8 46.8	చ్బు	2 1 141	1 6 0	IS SC	Bay Packers YDS A 154 33 -3 184
000		୦.୦ ୦.୦	6.5 6.5	4.4. K			s 17		ackers
000	Food	, T	7 0 4	227	39. 0 39.0	825 600 800 800 800 800 800 800 800 800 800	<u> </u>		5.5 5.5 5.8
000			_	00 0	oo E				. o. F
000	_	٥ و	≐≐ົດ	22 0	ಡಿಜಿಪ	∞N555500-550		Z	56t -1 56
000	Out	00 0	600	88 6	00 T	00000000	68.3 68.3	꿈	2002 T
E.Kendricks Total	FUMBLES A.Barr M.Hughes H.Smith	KICK RETUR (t'back) Returns	PUNT RETUR M.Hughes Returns	PUNTING B.Colquitt Total	INTERCEPTION A.Harris Total	A.Abdullah S.Diggs S.Liggs S.Mam I.Smith K.Rudolph O.Johnson M.Boone	K.Cousins S.Diggs Total	PASSING	RUSHING M.Boone A.Abdullah A.Thielen Total
	ES Fum!	KICK RETURNS NO (*back) Returns	PUNT RETURNS NO M.Hughes Returns	PUNTING NO B.Colquitt 8 Total 8	INTERCEPTIONS A.Harris Total	A.Abdullah S.Diggs C.Ham I.Smith K.Rudolph O.Johnson M.Boone	K.Cousins 31 S.Diggs 1 Total 32	ATT	M.Boone M.Boone A.Abdullah A.Thielen Total
	ES FumLos	RETURNS NO	ETURNS NO	∞ ∞ N	CEPTIONS	A.Abdullah S.Diggs C.Ham K.Banith K.Banith O.Johnson M.Boone	31 1 32 32	ATT CM	HING One Jullah elen
	ES Fum!	ñ	PUNT RETURNS NO YDS M.Hughes 1 23 Returns 1 23	NO YDS 8 377 8 377	CEPTIONS NO	16 NNW6	31 16 123 1 0 0 32 16 123	ATT CMP	HING One Jullah elen
	ES FumLos	ETURNS NO YDS 5 0 0 0	YDS 23 23	NO YDS AVG 8 377 47.1 8 377 47.1	CEPTIONS	A.Abdullah 6 31 S.Diggs 3 57 C.Ham 2 12 K.Rudolph 1 7 O.Johnson 1 6 M.Boone 1 5	31 16 123 1 0 0 32 16 123	ATT CMP YDS	HING One Jullah elen
	Own ES FumLost Rec Vds TD FF	ETURNS NO YDS AVG 5 0 0.0 0 0 0.0	YDS AVG 23 23.0 23 23.0	NO YDS 8 377 8 377	CEPTIONS NO	16 444NNW6	31 16 122 5/40 1 0 0/0 32 16 122 5/40 CEIVING NO YDS	ATT CMP YDS SK/YD	Minnesota Vikings ATT VDS A one 11 28 olidah 4 27 elen 16 57
	ES FumLos	ETURNS NO YDS 5 0 0 0	YDS 23 23	NO YDS AVG NET TB 8 377 47.1 43.9 0 8 377 47.1 43.9 0	DEPTIONS NO YDS AVG 1 10 10.0 1 10 10.0	31 52 35 7 19.0 2 12 6.0 1 7 7.0 1 6.0 1 6.0 1 7.6 1 7	31 16 122 5/40 1 28 1 0 0/0 0 0 32 16 122 5/40 1 28 32 10 128 5/40 1 28	ATT CMP YDS SKYD TD LG	Minnesota Vikings HING ATT VDS AVG one 11 28 25 blillah 4 27 6.8 blen 16 57 3.6
0 0 0 0 0 3 2 25	Own Opp ES FumLost Rec Yds TD FF Rec Yds T 0 0 0 0 1 0 0 1 0 0 1 0 0 1 0 0 1 0 0 0 1 0 0 0 1 0 0 0 1 0	ETURNS NO YDS AVG 5 0 0.0 0 0 0.0	YDS AVG 23 23.0 23 23.0	NO YDS AVG NET 1 8 377 47.1 43.9 8 377 47.1 43.9	CEPTIONS NO YDS A 1 10 1 1 10 1	6 31 2 57 2 12 2 12 1 7 1 6 1 122	31 16 122 5/40 1 28 1 0 0/0 0 0 32 16 122 5/40 1 28 32 10 128 5/40 1 28	ATT CMP YDS SKYD TD LG	Minnesota Vikings ATT VDS A one 11 28 olidah 4 27 elen 16 57
0 0 0 0 0 0 3 2	Own Opp ES FumLost Rec Yds TD FF Rec Y 0 0 0 0 1 0 8 0 0 0 0 1	1ETURNS NO YDS AVG FC 5 0 0.0 0 0 0 0 0 0 0 0 0 0 0 0 0 0 0 0	YDS AVG FC 23 23.0 4 23 23.0 4	NO YDS AVG NET TB 8 377 47.1 43.9 0 8 377 47.1 43.9 0	DEPTIONS NO YDS AVG 1 10 10.0 1 10 10.0	31 52 10 3 57 19.0 28 2 12 60 7 1 7 20 5 1 6 60 6 1 5 50 5	31 16 122 5/40 1 28 1 0 0/0 0 0 32 16 122 5/40 1 28 32 10 128 5/40 1 28	2	ATT CMP YDS SK/YD TD LG IN
	4 0 - 0 0 0 0 0 0 0 0 0 0 0 0 0 0 0 0 0	Own Opp ES FumLost Rec Yds TD FF Rec Yds TD 1 0 1 0 0 0 0 0 1 1 0 0 0 0 0 0 1 1 0 0 0 0	PETURNS NO YDS AVG FC LG 3 0 0.0 0 0 0 0.0 0 0	JRNS NO YDS AVG FC LG 4 26 6.5 4 11 4 26 6.5 4 11 OWN FumLost Rec Yds TD FF Rec Yds TD 1 1 0 0 0 0 0 0 1 1 1 0 0 0 0 0 0 1 1 1 0 0 0 0	NO YDS AVG HZ.2 0 2 5 224 46.8 42.2 0 2 5 224 46.8 42.2 0 2 JRNS NO YDS AVG FC LG 4 26 6.5 4 11 4 26 6.5 4 11 Own FumLost Rec Yds TD FF Rec Yds TD 1 1 0 0 0 0 0 0 0 0 0 0 0 0 0 0 0 0 0 0	NO YDS AVG NET TB IN20 S S S S S S S S S	ITIONS NO YDS AVG NET TB IN20 5 234 46.8 42.2 0 2 5 5 234 46.8 42.2 0 2 5 5 24 4 11 1 1 0 0 0 0 0 0 0 0 0 0 0 0 0 0 0	HEVING NO YDS AVG LG 234 46.8 42.2 0 2 2 0 0 0 0 0 0 0 0 0 0 0 0 0 0 0	ATT CMP YDS SKYYD TD LG IN 40 26 216 3/17 0 18 1 1 4 4 26 216 3/17 0 18 1 1 1 4 4 26 216 3/17 0 18 1 1 1 1 1 1 1 1 1 1 1 1 1 1 1 1 1

OT Total	Visitor	Home	Visitor	ноте
0 10181	Packers	Vikings	Packers	Vikings
0 10	TOTAL FIRST DOWNS 22	7	FGs - PATs had blocked	0-0
Visitor Home	By Rushing	<u> </u>	Net Punting Average	43.9
		6	TOTAL RETURN YARDS (not inc. kickoffs)65	33
	By Penalty	0	No. and Yards Punt Returns	1-23
	IENCY 5-14-36%	4-15-27%	No. and Yards Kickoff Returns	0-0
9 10	FOURTH-DOWN EFFICIENCY 0-0-0%	0-2-0%	No. and Yards Interception Returns	1-10
	TOTAL NET YARDS	139	PENALTIES Number and Yards	3-30
	Total Offensive Plays	53	FUMBLES Number and Lost4-2	0-0
	Average gain per offensive play5.1		TOUCHDOWNS 2	_
	NET YARDS RUSHING 184		Rushing2	0
F FR Int PD	Total Rushing Plays32		Passing	_
		3.6	EXTRA POINTS Made-Attempts1-2	<u>-</u>
0 0-0 1	Tackles for a loss-number and yards		Kicking Made-Attempts0-1	<u> </u>
0 0-0 1	NET YARDS PASSING		: Passing Made-Attempts1-1	0-0
0 0-0 0	Times thrown - yards lost att. to pass		FIELD GOALS Made-Attempts3-3	<u>-</u>
0 0-0 0	Gross yards passing 216	122	RED-ZONE EFFICIENCY 1-3-33%	0-1-0%
0 0-0	PASS ATT-COMP-INT40-26-1	32-16-1	GOAL-TO-GO EFFICIENCY0-1-0%	0-1-0%
	Average gain per pass play	2.2	SAFETIES	0
0 1-39 3	KICKOFFS Number-In EZ-Touchbacks 5-5-5	3-3-3	FINAL SCORE	10
	PUNTS Number and Average5-46.8	8-47.1	TIME OF POSSESSION	22:28
	Had Blocked	0		

Z.Smith
B.Martinez
K.Clark
D.Lowry
K.King
P.Smith
B.Goodson
K.Fackrell

Tr.Williams J.Alexander R.Gary A.Amos

30 - - 0 2 - - **5**

2222 1000100BH

D.Savage

T.Lancaster C.Sullivan **Totals**



23, DETRU

II 20

DETROIT — Aaron Rodgers was on the money when Green Bay needed him most.

Rodgers threw a short and accurate pass to Aaron Jones, whose 31-yard reception set up Mason Crosby's 33-yard field goal as time expired to lift the Packers to a 23-20 win over the Detroit Lions that earned them a No. 2 seed and a first-round bye.

The Packers (13-3) fell behind the last-place Lions by two touchdowns in the second quarter and didn't lead until Crosby made his second game-winning kick against Detroit his season.

Green Bay won a fifth straight game despite Rodgers struggling for much of the afternoon. Rodgers was 27 of 55 for 323 yards with two foundrowns and an interception. He connected on less than half of his attempts for the second time this season and finished with his second-lowest rating of the year.

The Lions (3-12-1) closed with nine straight losses for their longest losing streak in a season since going 0-16 in 2008.

The Lions (3-12-1) closed with nine straight losses for their longest losing streak in a season since going 0-16 in 2008. David Blough was 12 of 29 for 122 yards with an interception — and a 19-yard douchdown reception — filling in for Matthew Stafford, who had a season-ending back injury.

Despite playing only for pride, the Lions looked as if they were more motivated to win early in the game against a team with a lot at stake. With nothing to lose, Detroit scored on a trick play midway through the first quarter. Blough handed off to receiver Danny Amendola, who threw back across the field to the rookie quarterback for a TD.

Kerryon Johnson converted a fourth down with a 1-yard TD run late in the first half, giving Detroit a 14-0 that stunned everyone not on their

sideline.

Crossby and Matt Prater made field goals over the last 20 seconds of the first half, leaving the Lions with a 17-3 lead.

Rodgers started to make more accurate passes in the second half, such as a 20-yard TD pass to Davante Adams and a 28-yard pass to Allen Lazard with 5:19 left for another score.

In Packers pulled into a 20-all the after linebacker Blake Martinez had a sack and interception on consecutive snaps.

Jones, who overcame having his hand stepped on, finished with 100 yards rushing on 25 carries and had 43 yards receiving. Adams had seven receptions for 93 yards and a score.

Tota **ΡΑ**. R

Total

OFFICIALS — Referee: Shawn Hochuli (83); Umpire: Paul King (121); Down Judge: Ed Camp (134); Line Judge: Greg Bradley (98); Field Judge: Tom Hill (97); Side Judge: James Coleman (95); Back Judge: Rich Martinez (39); Replay Official: Carl Madsen

STARTING LINEUPS

TIME OF POSSESSION	4-1-0	5-5-5	:::: 5	Z-Touchbacks5-5-5	Iss play	Average gain per pass play		,					0 0-0 0		3 0-0	2 1 0	wry	D.Lowry
CINAL SCORE	30-13-1				Na slave	PASS ALL-COMP-INI	ი -	o 0	52 1-7	19 -	မ္သ	Totals	0 0 0 0 0 0 0 0 0 0 0 0 0 0 0 0 0 0 0 0		ω o 0-0	2 1 0	ā ;	K.Kina
GOAL-TO-GO EFFICIE	141		-			Gross yards passing			2 5	- 0	0 -	R.Keke P.Smith		- 0	4 د 0-0	۷ ۵ م م	J.Alexander K.Fackrell	J.Alexand K Fackrell
RED-ZONE EFFICIENC	1-7		1-11	att. to pass	tat	Times thrown - yards los	0 0-0 0	0	1 0-0	0		I.Campbell	0 0-0 0		5 0-0	2 3 1	vage	D.Savage
: FIELD GOALS Made-A	134 :	. 312			:	NET YARDS PASSING	0	4 0	3 0-0	2 1	_	Z.Smith	0 0-0 0		5 0-0	4 1 1	301	A.Amos
Kicking Made-Attempts	3-7	0-0		and yards		Tackles for a loss-numbe		0	2 0-0	0 -	2	Tr.Williams	0 0-0 0	0	6 0-0	5 1 1	큿	K.Clark
EXTRA POINTS Made-	6.8	4.0	:	play		Average gain per rushing			ع ا و و	- b	~ E	C.Sullivan	0 1-22 1	- [12 1-7	ග 🏻	B.Martinez	B.Ma
Passing	25 :	: 30				Total Rushing Plays					=				1	T		
Rushing	171	. 120			NG	NET YARDS RUSHING				cial)	S (offic	GREEN BAY DEFENSIVE STATISTICS (official)	Y DEFENSI	REEN BA	ត្ន			
TOUCHDOWNS	5.4	5.0		e play	ensive pla	Average gain per offensiv	. 23 20						al (8-68, 1:20).	yd. Field Go	M.Crosby 33		ers	Packers
FUMBLES Number and	56	. 86			S	Total Offensive Plays	. 20), 2:33)	A.Lazard 28 vd. pass from A.Rodgers (M.Crosby kick) (7-40, 2:33)	า A.Rodgers (N	yd. pass fron	A.Lazard 28		ers	Packers
PENALTIES Number a	305	. 432				TOTAL NET YARDS	207					3)	al (12-51, 4:32,	yd. Field Go	VI.Crosby 40	12:07		Packers
No. and Yards Intercept	1-1-100% :		2-2-100%	ENCY		FOURTH-DOWN EFFICI					95, 5:50)	M.Crosby kick) (12-	m A.Rodgers (N	yd. pass froi	0.Adams 20			Pack
No. and Yards Kickoff F	3-12-25%		8-20-40%	:	CIENCY	THIRD-DOWN EFFICIEN	17					3)	W.Prater 42 vd. Field Goal (4-51, 0:20)	vd. Field Goa	I.Prater 42	00:0		Lions
No. and Yards Punt Ret	ω	:				By Penalty	: 30					-80, 5:52)	al (10-76 9-53)	yd. run (M.t	(.Jonnson 1	0.51.3		Lions
TOTAL RETURN YARD	о	: 18				By Passing					73, 4:14)	D.Blough 19 yd. pass from D.Amendola (M.Prater kick) (8-73, 4:14)	n D.Amendola	yd. pass from).Blough 19	7:59		Lions
Net Punting Average	9	. 6				By Rushing	Visitor Home	۷is				ive Info)	Play Description (Extra Point) (Drive Info)	iption (Ext	olay Descr		B .	Team
FGs - PATs had block	17	: 25			SN/	TOTAL FIRST DOWNS	0 20	ω		0	10	7				Detroit Lions	Ψ	HOME:
	Lions	kers	Packers				0 Total 0 23	4 Ιω		~ ω	ω N	o -			ckers	Green Bay Pa	TOR:	TISIV
	Home :	Visitor	۷is				! !	(42) (56)	(4	,		M.Prater		5)	(32) 51WL (40) (33)	(32) 51	osby	W. Crosby
							<u> </u>				ğ	FIELD GOALS (made () & missed)	LD GOALS (r		(40)	9	2	2
							T 79 J.Leglue.	0 A.Light,	tale, T/G 7	FB 45 D.Vi	.Williams,	wn o'r athistir, it eo n turjair, it o'r atheritorijer, it o's witewis, bt so withdalis, to so btousoir, bt so Italicaster, bt so ninewe. NOT PLAY — 08 8 T.Boyle. INACTIVES — WR 11 R.Grant, S 25 W.Redmond, RB 30 J.Williams, FB 45 D.Vitale, T/G 70 A.Light, T 79 J.Leglue	Grant, S 25 W.	— WR 11 R.	ACTIVES	B 8 T.Boyle.	PLAY — Q	NOT
							_	atrick, T 68) G 62 L.P.	3 52 R.Gary	ackrell, LE	MB 41 6 Allicon II 8 5 B Thoman TE 82 I Sternheard TE 80 M Lowic DI 00 M Adams II 80 3 B Condon DI 10 TE 1 1 1000 E DI 10 M C 10	dley, LB 44 T.St	LS 43 H.Brat	12 0.Burks, 17 87 1 81	C.Sullivan, LB 4	Kson, CB 39	J.Jac
Total 0 0	00	0	00	00	0	ial 1		1, RB 32 T.	K.Hollman	ams, CB 29	22 D.Willia	GREEN BAY SUBSTITUTIONS — K 2 M.Crosby, P 6 J.Scott, WR 16 J.Kumerow, RB 22 D.Williams, CB 29 K.Hollman, RB 32 T.Ervin, CB 37	3 J.Scott, WR 1	A.Crosby, P (NS - K2 N	JBSTITUTIO	EN BAY SI	GRE
Ē	SIDBds	ec Yds	_ ∓ - ∓ - #6	; Yds IL	ost Hec	FUMBLES FumLost		21 T	DB	K.Johnson		RB		I.Campbell	35		33 A.Jones	RB
! ! !	Out	큥	l Opp	 !				32	DB	D.Blough		QB		D.Savage	S 26			8
							J.Coleman	27	CB C	D.Amendola	80 D./	WR		A.Amos		zard	13 A.Lazard	¥R:
								23 :	CB (E	J.James		≓:		Tr Williams		M.Valdes-Scantling CB		₩.
Returns		ه ب	00		, , , , , , , , , , , , , , , , , , ,	Returns 4	-Mavbin	44	0LB	T.Grosby		곱 :		K.Kina				≓ :
(t'back)	ة د	3.G	ر م	223	בר מפא	Tenin 4		29	G (G.Glasgow		BG		J.Alexander	CB 23			꼭 ;
	;						D Kennard C	40	2 5	F Rannow				7 Smith	25 25 26 26		77 R Tilrner	B C
Returns 1	0			8.5	17	urns 2			- -	1.Decker	76 O /	5 =		P.OIIIII				. و
(tr)hack) 2	00	00	00	0.0	o ((t'hack)	on Sr.		3 9	C.Lacy		∀R		K.Clark		=		5 =
J.Agnew 1	0				17	T.Ervin 2	T.Flowers T.E.		문	K.Golladay	19 K.C	WR		D.Lowry	DE 94		17 D.Adams	WR
PUNT RETURNS NO	₫				_	PUNT RETURNS NO	Defense PU			Offense	ō			nse	Defense		Offense	
	:			i	!	•		sn	Detroit Lions	ō					ackers	Green Bay Packers	_	

JMBLES Allison tal	ICK RETURNS Ervin Eturns	JNT RETURNS irvin owned) oack) turns	JNTING Scott tal	TERCEPTIONS Wartinez tal	rvin	Allison Jones Valdes-Scantling Tonyan Lewis	ASS RECEIVING Adams azard	tal	NSSING Rodgers	Williams Rodgers	JSHING
Fum_L	0 0 4 4	NO NO	55 O	ର		Q	NG	55	AT (
Own Lost Rec		YDS 17 0 0 17	YDS 221 221	N	27	4-22234	N 0 ∨ 4 ∠	27	CMP \	30221	Green ATT
ec Yds	888 888		AVG 44.2 44.2	ĭ	ω		≾	323	YDS S	<u>.</u> .	Bay P
0 T	AVG 22.3 22.3	AVG 8.5 0.0 8.5		YDS 22 22	323	129 129 129	8 888	1/11	SK/YD 1/11	120	Bay Packers YDS A
Opp FF Rec 0 0	, F	π 0ω00ω	38.0 38.0	AVG 22.0 22.0	5.0	21.5 21.5 4.5 12.0	13.3 17.3	2	₽₽	10.0 4.5 0.5	
	00()		B		63	-1 -162 N	,No.F	33	ಜೄ		
Yds TE	ವಜ ್	តែ០០គឺ ៤	IN20 2	22 22 22	355	₄ 2.623.46	284 284 284	_	∠₹	1250	กัน
Out TDBds 0 1 0 1	00 T	£0000	51 51 51	00 T	200	000000	ਰ	72.0	RT 72.0	0000	o T
FUMBLES J.Coleman Total	KICK RETURNS (t'back) Returns	J.Agnew (downed) (t'back) Returns	PUNTING S.Martin Total	INTERCEPTIONS A.Oruwariye Total	Total	J.James D.Blough L.Thomas J.McKissic J.Agnew	PASS RECEIVING K.Golladay D.Amendola	D.Amendola Total	PASSING D.Blough	K.Johnson B.Scarbrough D.Blough Total	RUSHING
Own Fum Lost Rec	NS NO	3NS NO	7 7 N	SNO			VING	30	ATT 0		
Own ost Rec	YDS	YDS	YDS 317 317	N	13	N	2 2 3 0	3-	ZMP 1	25 25	A Det
n C Yds			AVG 45.3 45.3	YDS	141		72 16		YDS S	53 42 171	Detroit Lions
6 0 0	AVG 0.0	AVG 11.0 0.0 11.0	NET 40.0 40.0		#	75007		1/7	SKYD		_ "
A		_	0.0 T	AVG 0.0	10.8	19.0 15.0 2.5 2.0	24.0 8.0		٥Ħ	5.5 6.8 6.8	AVG
꿃용	٦, 000	_00_ T	-								
Rec 0			→→B IN		42		\$ 5	19t 42	25 62 62 62	46.722	<u>ა</u> ნ
Opp Out : Rec Yds TDBds 0 0 0 0	ი	1001 6	TB IN20 1 2 1 2	ە 00 د	42	19t 15 4	4 င်္ဂ 422 င်္ဂ	-0	LG IN RT	40 6 15	៤ ⁴ ០

Tota

		0	Had Blocked
		7-45.3	PUNTS Number and Average5-44.2
25:04	TIME OF POSSESSION		uchbacks
	FINAL SCORE	4.3	Average gain per pass play
	SAFETIES 0	30-13-1	
1-1-100	: GOAL-TO-GO EFFICIENCY0-0-0% 1-1-100%	141	Gross yards passing
2-2-100	RED-ZONE EFFICIENCY 0-2-0% 2-2-100%	1-7	Times thrown - yards lost att. to pass1-11
2-2	: FIELD GOALS Made-Attempts3-4	134	NET YARDS PASSING 312
2	: Kicking Made-Attempts2-2	3-7	Tackles for a loss-number and yards0-0
2-2	EXTRA POINTS Made-Attempts	6.8	Average gain per rushing play4.0
	: Passing	25	Total Rushing Plays
	Rushing0	171	
	: TOUCHDOWNS 2		play
0	FUMBLES Number and Lost1-0		Total Offensive Plays
4-50	PENALTIES Number and Yards	305	
_	No. and Yards Interception Returns	1-1-100%	FOURTH-DOWN EFFICIENCY 2-2-100% 1-1-100%
0	No. and Yards Kickoff Returns	3-12-25%	THIRD-DOWN EFFICIENCY 8-20-40% 3-12-25%
7	: No. and Yards Punt Returns	ω	
	TOTAL RETURN YARDS (not inc. kickoffs) 39	ហ	
40	Net Punting Average	9	By Rushing
0-0	FGs - PATs had blocked0-0	17	TOTAL FIRST DOWNS 25
Lions	Packers	Lions	Packers
Home	Visitor	Home	Visitor



17 Davante Adams, WR, 6th Year, Fresno State

- Led the team with a career-high 111 receptions in 2018, the second most in team history behind only WR Sterling Sharpe's 112 in 1993, for a career-best 1,386 yards (12.5 avg.) and a career-high 13 TDs on his way to earning Pro Bowl honors for the second straight year, his first as an original selection.
- Was the only player in the NFL with 70-plus receptions and 10-plus TD catches each season from 2016-18. Joined Sharpe (1992-94) as the only players in team history to accomplish the feat in three straight seasons.
- Has 40 receiving TDs since 2016, No. 1 in the league over that span. Has caught at least one TD pass in 32 games since '16, tops in the NFL over that span.
- Was the lone player in the league to have 10-plus receiving TDs each season from 2016-18. Joined WR Don Hutson (1941-43) and Sharpe (1992-94) as the only players in team history to do so in three straight seasons.
- Leads the league with 29 receiving TDs in the red zone since 2016.
- Has posted nine games in his career with 10-plus catches, the most in franchise history (Sharpe and Donald Driver, seven each).

2019 SEASON: Started all 12 games he appeared in and led the team with 83 receptions for 997 yards (12.0 avg.) and five TDs (tied for team lead), giving him back-to-back 80-catch seasons...Ranked No. 5 in the NFL in receiving yards per game (83.1), joining Falcons WR Julio Jones and Buccaneers WR Mike Evans as the only players in the league to finish in the top five in the category in both 2018 and 2019...Became the first Packer to finish in the top five in the NFL in receiving yards per game in back-to-back seasons since Sharpe in 1992-93...Ranked No. 4 in the league in receptions per game (6.9)...Posted seven-plus receptions in eight games on the season, tied for No. 4 in the NFL...Matched his career high with a team-best five 100-yard receiving games, which was tied for No. 4 in the NFL, and led the team with 12 receptions of 20-plus yards...Was named an alternate for the Pro Bowl...Was inactive (toe) for four contests (Weeks 5-8).

- ►At Chicago (Sept. 5): Started and appeared on 62 of 64 snaps, tying for the team lead with four receptions for 36 yards (9.0 avg.), with three of the catches picking up first downs.
- ▶Vs. Minnesota (Sept. 15): Started and played 71 of 74 snaps, pacing the team with 106 yards receiving on seven catches (15.1 avg.)...Posted 81 receiving yards in the first quarter, the second most in his career in a first quarter to that point behind only the 90 yards he registered vs. New England in 2014...On the first play from scrimmage, found an opening near midfield to make the catch and take it down the sideline for a 39-yard gain to the Minnesota 36...On Green Bay's second series, came out of the slot to free himself from S Jayron Kearse for a 21-yard pickup to the Minnesota 19...With just under two minutes remaining in the game and the Packers holding a 21-16 lead, made a 7-yard catch over the middle on a second-and-6 to move the chains.
- ▶Vs. Denver (Sept. 22): Started and played 52 of 57 snaps, finishing with four receptions for 56 yards (14.0 avg.)...Early in the second quarter, made a back-shoulder catch near the sideline for 22 yards to the Denver 28 against CB Chris Harris.
- ▶Vs. Philadelphia (Sept. 26): Started and played 57 of 81 snaps, posting a career-high 180 receiving yards on 10 receptions (18.0 avg.)...lt marked his eighth career game with 10-plus receptions as he moved past Sharpe and Driver (seven each) to set a new team record...Joined Hutson as the only players in team history to post two games with 10-plus catches and 165-plus receiving yards...Posted a career-high seven receptions of 10-plus yards...Racked up 107 receiving yards on six catches (17.8 avg.) in the first quarter, the most receiving yards in a first quarter by a Packer since WR Javon Walker registered 121 yards at Indianapolis in the first quarter on Sept. 26, 2004...Finished the first half with 158 receiving yards, the most by a Packer in a first half since WR Antonio Freeman had 169 yards vs. Tennessee on Dec. 20, 1998...Posted two receptions of 40-plus yards for just the third time in his career (Weeks 8 and 11, 2018)...On the Packers' third play from scrimmage, beat CB Sidney Jones down the

sideline for a 58-yard gain to the Philadelphia 7 to set up RB Aaron Jones' 3-yard TD run two plays later...Made a 40-yard catch on a third-and-10 in the second quarter, spinning away from CB Avante Maddox to take it down the sideline to the Philadelphia 36...Made a 13-yard catch on a third-and-6 with a little more than 10 minutes remaining in the game, but sustained a toe injury on the play and did not return.

►At Dallas (Oct. 6): Inactive (toe).

►Vs. Detroit (Oct. 14): Inactive (toe).

►Vs. Oakland (Oct. 20): Inactive (toe).

►At Kansas City (Oct. 27): Inactive (toe).

- ►At L.A. Chargers (Nov. 3): Returned to action after missing four games, starting and appearing on 45 of 54 snaps...Led the team with seven receptions for 41 yards (5.9 avg.).
- ▶Vs. Carolina (Nov. 10): Started and played 54 snaps, pacing the team with seven receptions for 118 yards (16.9 avg.)...Early in the second quarter, beat CB Ross Cockrell down the right sideline to catch a 37-yard pass to the Carolina 10, setting up RB Aaron Jones' 1-yard TD run four plays later...On the opening drive of the second half, made an inside move on CB Donte Jackson before taking it up the sideline to find an opening for a 38-yard catch to the Green Bay 47 on second-and-26.
- ▶ At San Francisco (Nov. 24): Started and played 60 of 80 snaps, tying for the team lead with seven receptions for 43 yards (6.1 avg.) and a TD...Late in the third quarter, came in motion and caught a 2-yard TD pass from QB Aaron Rodgers on a jet flip...Beat CB K'Waun Williams on the following play, hauling in a pass from Rodgers in the back corner of the end zone for the two-point conversion, the fourth of his career as he surpassed Rodgers and WR Greg Jennings (three) for the most in team history (since 1994).
- ▶ At N.Y. Giants (Dec. 1): Started and played 52 of 67 snaps, posting a team-high six receptions for 64 yards (10.7 avg.) and two TDs...On Green Bay's opening drive, found an opening over the middle to make an 8-yard TD catch...Early in the fourth quarter, made an inside move to free himself from CB Sam Beal to make a 17-yard TD grab after the Giants were caught with 12 men on the field.
- ►Vs. Washington (Dec. 8): Started and played 52 of 62 snaps, finishing with four catches for 41 yards (10.3 avg.)...Recovered a K Dustin Hopkins onside kick with 1:17 remaining to seal the 20-15 win.
- ▶Vs. Chicago (Dec. 15): Started and played 55 of 59 snaps, leading the team with 103 receiving yards and a TD on seven receptions (14.7 avg.)...With just under five minutes remaining in the first quarter, came out of the slot on fourth-and-4 and got past DB Buster Skrine to make a leaping catch near the 5-yard line before taking it in for the 29-yard TD... Added a 34-yard grab on the second play from scrimmage of the second half, beating CB Kyle Fuller on a slant before taking it down the middle of the field to the Chicago 38.
- ▶ At Minnesota (Dec. 23): Started and played 62 of 77 snaps, matching his career high with 13 receptions for 116 yards (8.9 avg.), joining Hutson as the only players in franchise history to register two career games with 13-plus receptions...Posted six receptions of 10-plus yards, tied for the second most in a game in his career.
- ▶ At Detroit (Dec. 29): Started and played 78 of 88 snaps, pacing the team with seven receptions for 93 yards (13.3 avg.) and a TD...Late in the first half, beat CB Darius Slay down the sideline for a 33-yard gain to the Detroit 30...Late in the third quarter on third-and-10 at the Detroit 20, came out of the slot and made an inside move on CB Amani Oruwariye before taking it outside to free himself for a wide-open catch in the end zone for the 20-yard TD.

90 Montravius Adams, DL, 3rd Year, Auburn

- Played in all 16 games with one start in 2018, seeing action on defense and special teams. Posted 26 tackles (17 solo), 1½ sacks, six tackles for a loss, a forced fumble and three quarterback pressures.
- After a foot injury sidelined him for most of training camp and the first two regular-season games, saw action in seven games as a rookie in 2017,

recording five tackles (one solo) and a QB hit.

• Earned first-team All-Southeastern Conference honors from *The Associated Press* as a senior at Auburn in 2016 after recording 44 tackles (26 solo), 8½ tackles for a loss, 4½ sacks, a forced fumble, two fumble recoveries (one for a TD) and an interception.

2019 SEASON: Appeared in 14 games with two starts and posted 19 tackles (14 solo), a fumble recovery, three passes defensed, two QB hits and a QB pressure...Was inactive (shoulder) for two contests.

►At Chicago (Sept. 5): Started and appeared on 22 snaps, posting four tackles (two solo).

►Vs. Minnesota (Sept. 15): Started and played 19 snaps, recording a solo tackle.

►Vs. Denver (Sept. 22): Inactive (shoulder).

▶ Vs. Philadelphia (Sept. 26): Inactive (shoulder).

►At Dallas (Oct. 6): Returned to action, appearing on 23 plays on defense and nine on special teams...Recorded two tackles (both solo) and a QB pressure.

▶Vs. Detroit (Oct. 14): Appeared on 13 plays on defense and posted a pass defensed...Broke up QB Matthew Stafford's short pass over the middle intended for RB J.D. McKissic early in the second quarter...Also played six snaps on special teams.

►Vs. Oakland (Oct. 20): Played 27 snaps on defense and recorded four tackles (three solo).

►At Kansas City (Oct. 27): Appeared on 14 plays on defense and five on special teams...Late in the first half, got a hand up to break up QB Matt Moore's pass intended for TE Travis Kelce.

►At L.A. Chargers (Nov. 3): Played 24 snaps on defense and eight on special teams...Registered a season-high five tackles (career-high five solo).

▶Vs. Carolina (Nov. 10): Appeared on 15 plays on defense and two on special teams...Posted an assisted tackle, a fumble recovery, a QB hit and a pass defensed...Early in the second quarter, posted his first career fumble recovery when he recovered QB Kyle Allen's fumble at the Green Bay 48... Got a piece of an Allen pass intended for WR DJ Moore in the third quarter that was broken up by CB Kevin King.

►At San Francisco (Nov. 24): Played six snaps on defense and seven on special teams...Registered an assisted tackle on defense.

►At N.Y. Giants (Dec. 1): Appeared on six plays on defense and eight on special teams...Registered a solo tackle on defense.

►Vs. Washington (Dec. 8): Played six snaps on defense and five on special teams.

Vs. Chicago (Dec. 15): Appeared on 12 plays on defense and registered a QB hit...Also played six snaps on special teams.

►At Minnesota (Dec. 23): Played one snap on defense and six on special teams.

►At Detroit (Dec. 29): Appeared on one play on defense and 10 on special teams.

23 Jaire Alexander, CB, 2nd Year, Louisville

• Was named to the PFWA's All-Rookie team after leading the team with 15 passes defensed. Became just the second Packers CB to be honored since 1974 (CB Casey Havward, 2012).

• Appeared in 13 games with 11 starts as a rookie and ranked No. 2 on the team with 76 tackles (61 solo) while adding a half-sack, three tackles for a loss, an interception and a QB pressure.

• In Week 8 at the Los Angeles Rams, finished with five passes defensed, the most by a Green Bay defender during the 2018 season.

• Earned second-team All-Atlantic Coast Conference recognition as a sophomore in 2016 after posting a team-high five interceptions (tied for No. 11 in the country) along with a career-best 39 tackles (31 solo) and 14 passes defensed.

2019 SEASON: Started all 16 games and registered 63 tackles (41 solo), two interceptions, a forced fumble, a fumble recovery and a team-high 23 passes defensed...Was named an alternate for the Pro Bowl.

►At Chicago (Sept. 5): Started and played all 73 snaps, finishing with six tackles (two solo) and two passes defensed...Late in the first quarter,

got his right hand in to break up a pass from QB Mitchell Trubisky intended for WR Taylor Gabriel...Late in the fourth quarter with the Packers holding a 10-3 lead and the Bears driving, broke up a pass from Trubisky intended for TE Adam Shaheen near the sideline at the Green Bay 10.

▶Vs. Minnesota (Sept. 15): Started and played all 65 snaps, recording five tackles (three solo) and a team-high four passes defensed...Early in the second quarter, came up to break up a pass in the flat intended for FB C.J. Ham...Late in the first half, broke up a QB Kirk Cousins pass over the middle in the end zone intended for WR Stefon Diggs on second-and-goal from the 13.

▶Vs. Denver (Sept. 22): Started and played all 73 snaps, posting six tackles (all solo), a forced fumble, a fumble recovery and two passes defensed...On a first-and-goal from the 7 late in the first half, made a leaping deflection of QB Joe Flacco's pass intended for WR Emmanuel Sanders toward the back of the end zone...Registered his first forced fumble and fumble recovery as a pro on the same play early in the third quarter when he came up to rip the ball away from TE Noah Fant at the end of his 4-yard reception, giving the Packers the ball at the Denver 37...Late in the fourth quarter, drilled Sanders from behind to break up another pass.

►Vs. Philadelphia (Sept. 26): Started and played all 62 snaps, registering two tackles (one solo).

▶ At Dallas (Oct. 6): Started and appeared on 70 of 72 snaps, finishing with three tackles (two solo), his first interception of the season and a team-high three passes defensed...On the Cowboys' opening drive, intercepted a QB Dak Prescott pass that went off the hands of Amari Cooper, hauling in the ball at the Green Bay 16 and returning it 37 yards to the Dallas 47, a turnover that would lead to seven points for the Packers...On the Cowboys' opening drive of the second half, broke up Prescott's pass intended for Cooper on a slant to force a three-and-out...Broke up another pass in the third quarter, this time a slant to WR Michael Gallup.

▶Vs. Detroit (Oct. 14): Started and played 58 of 59 snaps, finishing with two tackles (both solo) and two passes defensed...With the Packers trailing, 22-20, broke up QB Matthew Stafford's third-down pass over the middle intended for WR Marvin Jones to force a Detroit punt, giving Green Bay possession for what would turn out to be the game-winning drive.

▶Vs. Oakland (Oct. 20): Started and played all 62 snaps, one of four Green Bay defensive players to do so, and registered three tackles (one solo)...On a fourth-and-goal from the Green Bay 1 early in the fourth quarter, came in to hit RB Josh Jacobs as he was upended for no gain as the Packers forced a turnover on downs.

▶ At Kansas City (Oct. 27): Started and played all 59 snaps, posting five tackles (four solo), including one for a loss, and a pass defensed... On Kansas City's opening drive of the game, tackled WR Sammy Watkins just short of the marker after he made a catch on third-and-2 to force a three-and-out for the Chiefs...Early in the second half, came up to drill RB Darwin Thompson for a 1-yard loss on a swing pass near the sideline... Midway through the fourth quarter, got his left hand in to break up a pass intended for TE Travis Kelce.

► At L.A. Chargers (Nov. 3): Started and appeared on 68 of 71 snaps, finishing with two tackles (one solo) and a pass defensed.

▶Vs. Carolina (Nov. 10): Started and played all 73 snaps, posting seven tackles (five solo) and a pass defensed...With just over two minutes remaining in the game, nearly picked off a QB Kyle Allen pass near the sideline, breaking up the throw intended for WR Curtis Samuel.

▶At San Francisco (Nov. 24): Started and played all 48 snaps, recording three tackles (all assisted) and a pass defensed...Broke up a QB Jimmy Garoppolo pass intended for RB Raheem Mostert in the first quarter.

▶ At N.Y. Giants (Dec. 1): Started and played all 67 snaps, posting two tackles (both solo) and a pass defensed...On the Giants' second drive, got his right hand in to break up a QB Daniel Jones pass intended for WR Darius Slayton on third down.

► Vs. Washington (Dec. 8): Started and played 63 of 65 snaps, finishing with three tackles (one solo) and a pass defensed.

►Vs. Chicago (Dec. 15): Started and played all 84 snaps, pacing the secondary with a season-high eight tackles (six solo), a tackle for a loss, an

interception and two passes defensed...On Chicago's second drive, came up to tackle WR Riley Ridley for a 1-yard loss after he made a reception... On the final play of the first half, picked off a Hail Mary pass by Trubisky at the Green Bay 11.

▶ At Minnesota (Dec. 23): Started and played all 54 snaps, recording two tackles (both solo) and a pass defensed...Helped to limit the WR duo of Stefon Diggs and Adam Thielen to a combined three catches for 57 yards (19.0 avg.) and a TD.

►At Detroit (Dec. 29): Started and played 59 of 60 snaps, finishing with four tackles (three solo) and a pass defensed...Early in the second quarter, broke up a QB David Blough pass intended for WR Danny Amendola near the sideline on third down to force a Detroit punt.

81 Geronimo Allison, WR, 4th Year, Illinois

- Was the only player on the Packers to have a catch of 60-plus yards in 2017 and 2018 (72-yarder in 2017, 64-yard touchdown in 2018).
- Despite being limited to just five games due to injury in 2018, registered a career-best 303 yards receiving and matched his career high with two receiving TDs on 20 receptions (15.2 avg.)
- Led the team with a career-high 122 receiving yards on a career-best six catches (20.3 avg.) in Week 3 vs. Cincinnati in 2017, highlighted by his career-long 72-yard grab in overtime that set up K Mason Crosby's gamewinning 27-yard field goal.

2019 SEASON: Appeared in all 16 games for the first time in his career with six starts and posted 34 receptions for 287 yards (8.4 avg.) and two TDs along with one carry for 7 yards...Registered one tackle on special teams.

▶ At Chicago (Sept. 5): Appeared on 32 plays on offense.

▶Vs. Minnesota (Sept. 15): Played 34 snaps and hauled in four passes for 25 yards (6.3 avg.) and a TD...On Green Bay's second possession, made a leaping catch over CB Nate Meadors in the end zone on a pass from QB Aaron Rodgers for a 12-yard TD.

►Vs. Denver (Sept. 22): Appeared on 26 plays and had one reception for a loss of 1 yard.

▶Vs. Philadelphia (Sept. 26): Played 64 of 81 snaps and posted a season-high 52 receiving yards and a TD on three receptions (17.3 avg.)... With under a minute remaining in the first half, made a leaping grab over the middle, absorbing a hit from S Johnathan Cyprien after making the catch for 31 yards to the Philadelphia 19...Two plays later, found an opening in the end zone to make a 19-yard TD catch from Rodgers with 14 seconds remaining in the half...Added a 7-yard carry and a tackle on special teams.

▶At Dallas (Oct. 6): Started in place of injured WR Davante Adams and played 64 of 74 snaps...Caught two passes for 28 yards (14.0 avg.), including a 22-yarder down to the Dallas 10 early in the third quarter that helped set up RB Aaron Jones' 5-yard TD run two plays later.

▶Vs. Detroit (Oct. 14): Started and appeared on 32 snaps before sustaining a head/chest injury on the first play from scrimmage in the third quarter on a helmet-to-helmet hit by DB Tracy Walker...Posted three catches for 40 yards (13.3 avg.), highlighted by a 21-yarder early in the second quarter when he created separation from CB Justin Coleman to make the grab near the sideline out to the Detroit 49.

▶Vs. Oakland (Oct. 20): Started and played 34 snaps, tying for the team lead with four receptions for 33 yards (8.3 avg.)...Midway through the second quarter, found an opening over the middle to make a 15-yard catch that converted a third-and-8.

► At Kansas City (Oct. 27): Started and played 44 snaps, hauling in a 7-vard reception in the third quarter.

►At L.A. Chargers (Nov. 3): Played 35 snaps on offense and caught two passes for 21 yards (10.5 avg.).

►Vs. Carolina (Nov. 10): Started and played 42 snaps, posting three receptions for 6 yards (2.0 avg.).

►At San Francisco (Nov. 24): Started and appeared on 54 plays, recording three catches for 9 yards (3.0 avg.).

► At N.Y. Giants (Dec. 1): Played 42 snaps and had two catches for 20 yards (10.0 avg.), including a 15-yard reception to the New York 20 on

fourth-and-10 late in the third quarter on a drive that would be capped off by Adams' TD catch.

►Vs. Washington (Dec. 8): Appeared on 36 plays and posted an 11-yard reception in the fourth quarter.

►Vs. Chicago (Dec. 15): Played 32 snaps and caught two passes for 19 yards (9.5 avg.).

►At Minnesota (Dec. 23): Appeared on 33 plays and caught a pass from Rodgers over the middle for a two-point conversion late in the third quarter to give the Packers a 17-10 lead...Also recovered a TE Jimmy Graham fumble with less than a minute remaining in the first half to retain possession for the Packers on a drive that would be capped off by a 19-yard Mason Crosby field goal.

►At Detroit (Dec. 29): Played 54 snaps and caught three passes for 17 yards (5.7 avg.).

31 Adrian Amos, S, 5th Year, Penn State

- Played in 60 games with 56 starts for the Chicago Bears over four seasons (2015-18), recording 305 tackles (244 solo), 17 passes defensed, three interceptions, three forced fumbles, three fumble recoveries, 13 tackles for a loss, two sacks and seven tackles on special teams.
- Was one of four NFL safeties (Malcolm Jenkins, Eddie Jackson, Mike Adams) to register at least three INTs, three forced fumbles and three fumble recoveries from 2016-18, according to pro-football-reference.com.
- Started all 16 games on a defense that finished No. 1 in the NFL in 2018 in points allowed per game (17.7), yards per play (4.78), takeaways (36) and interceptions (27), and set career highs in passes defensed (eight) and interceptions (two).
- Named to PFWA's All-Rookie team in 2015 after he became the first Bears rookie to lead the team in tackles (based on coaches review) since LB Brian Urlacher in 2000.

2019 SEASON: Started all 16 games and ranked No. 3 on the team with 87 tackles (64 solo)...Posted seven tackles for a loss, a sack, two interceptions, eight passes defensed, a QB hit and a QB pressure...Was the only defensive player to appear on every snap for the Packers this season.... Was named an alternate for the Pro Bowl...Posted three tackles on special teams.

▶At Chicago (Sept. 5): Started and played all 73 snaps, recording five tackles (three solo), a tackle for a loss and an interception...On a third-and-1 play early in the second quarter, teamed with DL Kenny Clark to stuff WR Cordarrelle Patterson in the backfield for a 2-yard loss to force a three-and-out...With just over two minutes remaining in the game and the Packers holding a 10-3 lead, came over the top to intercept a QB Mitchell Trubisky pass intended for WR Allen Robinson in the end zone on a third-and-10 play from the 16...Became the first player to register an INT in his first game with the Packers since CB Bryant Westbrook did so at New England on Oct. 13, 2002...Also led the team with two tackles on special teams.

▶Vs. Minnesota (Sept. 15): Started and played all 65 snaps... Registered four solo tackles, including two tackles for a loss...Late in the third quarter, came up to bring down TE Irv Smith Jr. for a 1-yard loss on a pass in the flat...Added a tackle on special teams.

►Vs. Denver (Sept. 22): Started and played all 73 snaps, recording a season-high 10 tackles (seven solo) and a QB pressure.

►Vs. Philadelphia (Sept. 26): Started and appeared on all 62 snaps, finishing with seven tackles (five solo), including a tackle for a loss.

▶ At Dallas (Oct. 6): Started and was one of two defensive players (LB Blake Martinez) to play all 72 snaps, posting four tackles (all solo) and a QB hit...On third-and-5 at the Green Bay 36 with 50 seconds remaining in the first half, came on a blitz and drilled QB Dak Prescott just as he released the ball, forcing an incompletion as the Cowboys were forced to settle for a 54-yard FG that they missed.

►Vs. Detroit (Oct. 14): Started and played all 59 snaps, joining Martinez as the only Green Bay defenders to appear on every play...Posted four tackles (two solo).

►Vs. Oakland (Oct. 20): Started and played all 62 snaps, one of four Green Bay defensive players to do so, and recorded six tackles (five solo)

and a season-high two passes defensed...Broke up a pass from QB Derek Carr intended for TE Derek Carrier inside the Green Bay 10-yard line midway through the third quarter...Midway through the fourth quarter, made a leaping deflection of Carr's pass intended for TE Darren Waller into the end zone that was picked off by CB Kevin King.

- ►At Kansas City (Oct. 27): Started and played all 59 snaps, leading the secondary with seven tackles (four solo) while adding a pass defensed...Late in the first quarter, sprinted down the field to make a perfectly timed breakup of a deep pass from QB Matt Moore to WR Tyreek Hill.

 ►At L.A. Chargers (Nov. 3): Started and played all 71 snaps, joining S Darnell Savage as the only Green Bay defenders to do so...Led the secondary with seven tackles (all solo).
- ▶Vs. Carolina (Nov. 10): Started and appeared on all 73 snaps, posting seven tackles (three solo) and a pass defensed...Midway through the third quarter, nearly picked off a QB Kyle Allen pass in the end zone, but his deflection went into the arms of CB Tramon Williams for the interception. ▶At San Francisco (Nov. 24): Started and played all 48 snaps, finishing with four tackles (three solo).
- ▶At N.Y. Giants (Dec. 1): Started and played all 67 snaps, pacing the secondary with six tackles (five solo) along with a pass defensed...On third-and-goal from the 9 late in the second quarter, came over to make a leaping breakup of QB Daniel Jones' pass intended for WR Sterling Shepard in the end zone to force the Giants to settle for a field goal.
- ▶Vs. Washington (Dec. 8): Started and played all 65 snaps, posting seven tackles (four solo), a sack, an interception and two passes defensed...On the first play of Washington's second drive, came free up the middle on a blitz to bring down QB Dwayne Haskins Jr. for a 4-yard sack... In the closing seconds of the first half, got in front of WR Kelvin Harmon near the sideline to intercept Haskins' pass at the Green Bay 24, returning it 3 yards...Became the first Green Bay DB to post a sack and an interception in a game since DB Micah Hyde at Minnesota on Nov. 23, 2014.
- ►Vs. Chicago (Dec. 15): Started and played all 84 snaps, recording three tackles (all solo), including a tackle of TE J.P. Holtz for a 1-yard loss on a pass in the flat on Chicago's opening drive.
- ►At Minnesota (Dec. 23): Started and played all 54 snaps, posting a solo tackle.
- ►At Detroit (Dec. 29): Started and played all 60 snaps, finishing with five tackles (four solo), including a tackle for a loss...Early in the second quarter, came up and upended TE Jesse James for a 2-yard loss on a screen pass.

69 David Bakhtiari, T, 7th Year, Colorado

- Earned first-team All-Pro honors from *The Associated Press* in 2018, the first Packers offensive tackle to earn first-team recognition since Forrest Gregg in 1967.
- Was a second-team *AP* All-Pro selection in 2016, 2017 and 2019, making him one of only two Green Bay tackles (Gregg, 1962-67) to earn *AP* All-Pro honors in four-plus consecutive seasons. Joined Chiefs RT Mitchell Schwartz as the only tackles in the league to earn *AP* All-Pro honors in each of the last four seasons (2016-19).
- Was selected to his first career Pro Bowl in 2016, having initially been named a first alternate before being selected as an injury replacement for Eagles T Jason Peters. Was also named a Pro Bowl alternate in 2014 and 2017-18.
- Has started all 106 regular-season games he has appeared in at LT since entering the league in 2013. Opened all 16 regular-season games in four of his first six seasons in the NFL.
- **2019 SEASON:** Started all 16 games at LT for the fifth time in his career...Earned second-team All-Pro honors, his fourth consecutive season receiving All-Pro recognition from *AP*...Was selected to his second career Pro Bowl, his first as an original selection...Part of an offense that ranked No. 2 in the league in giveaways (13, tied single-season franchise record), No. 1 in zero-turnover games (team-record nine) and No. 8 in redzone TD percentage (64.0)...Helped the offense register 18 rushing TDs on the season (tied for No. 7 in the NFL), the most by the Packers since 2009 (20)...Part of a line that helped the Packers register 10 games with two or

fewer sacks, tied for No. 9 in the NFL.

- ► At Chicago (Sept. 5): Started at LT and played all 64 snaps, helping to protect QB Aaron Rodgers as he connected on 18 of 30 passes for 203 yards and a TD with no INTs for a 91.4 rating.
- ▶Vs. Minnesota (Sept. 15): Started at LT and played all 74 snaps despite being limited during the week due to a back injury...Helped the offense rack up 144 yards on the ground on 33 attempts (4.4 avg.), highlighted by RB Aaron Jones' 116 yards and a TD on 23 carries (5.0 avg.).
- ▶Vs. Denver (Sept. 22): Started at LT and appeared on all 57 snaps, helping the Packers post their first game with zero sacks allowed since Nov. 28, 2016, at Philadelphia...Helped provide time for Rodgers to complete 17 of 29 passes for 235 yards and a TD for a 96.2 rating.
- ▶Vs. Philadelphia (Sept. 26): Started at LT and played all 81 snaps, helping to protect Rodgers as he threw for 422 yards and two TDs on 34-of-53 passing...Part of an offense that registered season highs for total net yards (491) and first downs (31)...Part of a line that allowed one sack/zero sacks in back-to-back games for the first time since a three-game streak in 2016 (Weeks 12-14)...Helped the offense control the clock for 36:43, the Packers' top mark in 60-minute game since Week 1 of 2017 vs. Seattle (39:13).
- ▶ At Dallas (Oct. 6): Started at LT and played all 74 snaps, helping to clear the way for Jones' 182 yards from scrimmage (107 rushing, 75 receiving) along with four rushing TDs as Jones matched the single-game franchise record for rushing TDs...Helped the offense control the clock for 36:43, the Packers' top mark in a 60-minute game since Week 1 of 2017 vs. Seattle (39:13).
- ▶Vs. Detroit (Oct. 14): Started at LT and played all 74 snaps, helping to clear the way for the offense to rack up 170 rushing yards on 29 carries (5.9 avg.), highlighted by RB Jamaal Williams' 104 yards on 14 attempts (7.4 avg.), the fewest carries needed by a Packer in a 100-yard rushing game since RB James Starks (10-112) vs. San Diego on Oct. 18, 2015.
- ▶ Vs. Oakland (Oct. 20): Started at LT and played all 60 snaps, helping the offense register a season-high 42 points and 481 total yards, highlighted by Rodgers' season-high 429 passing yards and five TDs with no INTs on 25-of-31 passing as he set a single-game franchise record with a perfect 158.3 passer rating...Helped the offense average 8.75 yards per play, the best average by the Packers since Nov. 16, 1997, at Indianapolis (10.02)...Part of a line that allowed just one sack, giving the Packers a streak of six consecutive games with two or fewer sacks allowed, the longest single-season streak by Green Bay since a 10-game streak in 2007. ▶ At Kansas City (Oct. 27): Started at LT and played 66 of 69 snaps,
- departing the game briefly in the third quarter due to injury before returning...Helped protect Rodgers as he threw for 305 yards and three TDs with no INTs on 23-of-33 passing for a 129.0 rating...Also blocked for Jones, who racked up a career-best 226 yards from scrimmage (67 rushing, 159 receiving), the fourth-best mark in team history and the top total since RB Ahman Green registered 227 scrimmage yards vs. Denver on Dec. 28, 2003...Had a key block of LB Damien Wilson on Jones' 67-yard TD catch on a screen pass midway through the fourth quarter.
- ► At L.A. Chargers (Nov. 3): Started at LT and played all 54 snaps.

 ► Vs. Carolina (Nov. 10): Started at LT and played all 68 snaps, helping the effence ruch for 162 yards and three TDs on 27 carries (6.0 and).
- the offense rush for 163 yards and three TDs on 27 carries (6.0 avg.)... Cleared holes for Jones (13-93) and Williams (13-63), the first Green Bay duo to both rush for 60-plus yards on 15 or fewer carries since RB Paul Ott Carruth and FB Gerry Ellis did so vs. Minnesota on Dec. 7, 1986...Blocked for Jones as he scored three rushing TDs, his second game on the season with three-plus rushing TDs as he became the first Packer to do so since FB Jim Taylor in 1962...Part of a line that allowed only two sacks to a Carolina defense that entered the game ranked No. 1 in the league in sacks.
- ► At San Francisco (Nov. 24): Started at LT and played all 80 snaps. ► At N.Y. Giants (Dec. 1): Started at LT and played all 67 snaps as the line did not allow a sack and protected Rodgers as he threw for 243 yards and four TDs on 21-of-33 passing.
- ▶Vs. Washington (Dec. 8): Started at LT and played all 62 snaps, helping to clear the way for the Packers' 174 yards rushing on 28 carries (8.4), highlighted by Jones' 134 yards and a TD on just 16 attempts (8.4)

avg.).

- ►Vs. Chicago (Dec. 15): Started at LT and played all 59 snaps...Was part of a line that allowed just one sack on the afternoon.
- ▶At Minnesota (Dec. 23): Started at LT and played all 77 snaps, helping to clear the way as the Packers posted season highs for rushing yards (184 yards on 32 carries, 5.8 avg.) and time of possession (37:32)... Blocked for Jones as he registered a career-high 154 rushing yards and two TDs on 23 carries (6.7 avg.).
- ▶At Detroit (Dec. 29): Started at LT and played all 86 snaps, helping the Packers rack up 432 total yards as they featured a 300-yard passer (Rodgers, 323) and a 100-yard rusher (Jones, 100) for the first time on the season...Part of a line that allowed just one sack of Rodgers on the afternoon, the third time in five games that the Packers allowed zero sacks/one sack.

8 Tim Boyle, QB, 2nd Year, Eastern Kentucky

- Spent his entire rookie season on the Packers' active roster in 2018. Was listed as a gameday inactive for every game with the exception of Week 2 vs. Minnesota (Sept. 16) when he was active but did not play.
- Started 19 of 36 games played over four seasons at Eastern Kentucky (2017) and Connecticut (2013-15).
- Led the Ohio Valley Conference with 2,134 passing yards as a redshirt senior in 2017, good for No. 5 in a single season in school history.
- **2019 SEASON:** Served as the backup QB for all 16 games and appeared in three contests...Dressed, but did not play in Weeks 1-6, 8-10 and 13-17.
- ►Vs. Oakland (Oct. 20): Made his regular-season NFL debut, taking over at QB for the final two series with the Packers holding a 42-17 lead.
- ▶At San Francisco (Nov. 24): Threw the first passes of his career in the regular season, connecting on 3 of 4 attempts for 15 yards as he took over at QB for the final series of the game...Posted his first career completion with a 5-yard pass to TE Robert Tonyan on his first snap.
- ►At N.Y. Giants (Dec. 1): Took over at QB for the final drive with the Packers leading, 31-13...Handed the ball off once to RB Jamaal Williams and took a knee for the final two plays to run out the clock in the win.

43 Hunter Bradley, LS, 2nd Year, Mississippi State

- As a rookie, handled snapping duties in all 16 games and had one tackle on special teams.
- Played in 41 career games at Mississippi State, serving as the primary long snapper since Week 2 of the 2015 season.
- Entered college as a tight end, but suffered two knee injuries in his first two years and moved to long snapper.
- **2019 SEASON:** Handled snapping duties in all 16 games and registered two tackles on special teams...Snapped for K Mason Crosby as he tied the single-season franchise record for FG percentage (22 of 24, 91.67).
- ►At Chicago (Sept. 5): Handled snapping duties on all punts and placements, helping P JK Scott register a career-high five punts inside the 20.
- ►Vs. Minnesota (Sept. 15): Snapped for Crosby's three extra points and Scott's eight punts (47.6-yard gross average, 42.0-yard net average)... Recorded a tackle on special teams.
- ►Vs. Denver (Sept. 22): Helped Scott register single-game career highs (min. four attempts) for gross punting average (53.0) and net punting average (47.3) with three of his four punts landing inside the 20.
- ►Vs. Philadelphia (Sept. 26): Snapped for Scott's two punts and Crosby's two field goals/three extra points.
- ►At Dallas (Oct. 6): Snapped for Scott's six punts (49.5-yard gross average, 46.5-yard net average) and Crosby's two field goals/four extra points.
- ►Vs. Detroit (Oct. 14): Snapped for Crosby's three field goals, including his 23-yard game winner as time expired, and Scott's three punts (51.7-yard gross and net average).
- ► Vs. Oakland (Oct. 20): Snapped for Crosby's six extra points and Scott's three punts (55.3-yard gross average, 39.7-yard net average).
- ► At Kansas City (Oct. 27): Snapped for Crosby's 35-yard FG and four extra points as well as Scott's three punts (35.3-yard gross average,

- 29.3-yard net average).
- ►At L.A. Chargers (Nov. 3): Snapped for Crosby's 54-yard field goal and Scott's five punts (37.6-yard gross average, 37.4-yard net average).
- ►Vs. Carolina (Nov. 10): Snapped for Crosby's 47-yard field goal and Scott's four punts (35.3-yard gross and net average).
- ► At San Francisco (Nov. 24): Snapped for Scott's six punts (37.2-yard gross average, 34.8-yard net average).
- ► At N.Y. Giants (Dec. 1): Snapped for Crosby's 47-yard field goal and four extra points and for Scott's three punts (46.7-yard gross average, 42.7-yard net average).
- ►Vs. Washington (Dec. 8): Snapped for Crosby's two field goals (32, 33) and two extra points and Scott's four punts (40.3-yard gross average, 33.8-yard net average).
- ►Vs. Chicago (Dec. 15): Handled snapping duties for Crosby's three extra points and Scott's seven punts (35.7-yard gross average, 33.0-yard net average)...Posted a tackle on special teams.
- ► At Minnesota (Dec. 23): Snapped for Crosby's three field goals (42, 33, 19) and Scott's five punts (46.8-yard gross average, 42.2-yard net average).
- ► At Detroit (Dec. 29): Snapped for Crosby's three field goals, including his 33-yard game-winning kick as time expired, and Scott's five punts (44.2-yard gross average, 38.0-yard net average).

75 Bryan Bulaga, T, 10th Year, Iowa

- Has played in 115 career regular-season games with 111 starts at right tackle, the most games played and started among offensive linemen on Green Bay's current roster.
- Started all 14 games he appeared in last season, helping the Packers rank No. 2 in the NFL in yards per carry (5.01) as RB Aaron Jones became the first Packer to lead the league in yards per carry (5.47) since the NFL went to a 16-game schedule in 1978.
- Started a career-high 16 games in 2016 and helped the offense rank in the top 10 in the NFL in several categories, including points per game (No. 4, 27.0), yards per game (No. 8, 368.8) and first downs (No. 7, 349).
- Opened the final 12 games of 2010 and the entire postseason at RT after taking over for injured veteran Mark Tauscher (shoulder), the most regular-season starts by a Packers rookie tackle since Tauscher's 14 in 2000, and was named to the *Pro Football Weekly*/PFWA All-Rookie team.
- **2019 SEASON:** Started all 16 games at RT for the second time in his career...Part of an offense that ranked No. 2 in the league in giveaways (13, tied single-season franchise record), No. 1 in zero-turnover games (team-record nine) and No. 8 in red-zone TD percentage (64.0)...Helped the offense register 18 rushing TDs on the season (tied for No. 7 in the NFL), the most by the Packers since 2009 (20)...Part of a line that helped the Packers register 10 games with two or fewer sacks, tied for No. 9 in the NFL.
- ► At Chicago (Sept. 5): Started at RT and played all 64 snaps, helping to protect QB Aaron Rodgers as he connected on 18 of 30 passes for 203 yards and a TD with no INTs for a 91.4 rating.
- ►Vs. Minnesota (Sept. 15): Started at RT and played all 74 snaps, helping the offense rack up 144 yards on the ground on 33 attempts (4.4 avg.), highlighted by RB Aaron Jones' 116 yards and a TD on 23 carries (5.0 avg.).
- ▶Vs. Denver (Sept. 22): Started at RT and appeared on all 57 snaps, helping the Packers post their first game with zero sacks allowed since Nov. 28, 2016, at Philadelphia...Helped provide time for Rodgers to complete 17 of 29 passes for 235 yards and a TD for a 96.2 rating.
- ►Vs. Philadelphia (Sept. 26): Started at RT and played the first 30 offensive snaps before departing the game due to a shoulder injury.
- ▶ At Dallas (Oct. 6): Started at RT and played all 74 snaps, the 100th regular-season start of his career...Helped to clear the way for Jones' 182 yards from scrimmage (107 rushing, 75 receiving) along with four rushing TDs as Jones matched the single-game franchise record for rushing TDs... Helped the offense control the clock for 36:43, the Packers' top mark in a 60-minute game since Week 1 of 2017 vs. Seattle (39:13).
- ▶Vs. Detroit (Oct. 14): Started at RT and played all 74 snaps, helping

to clear the way for the offense to rack up 170 rushing yards on 29 carries (5.9 avg.), highlighted by RB Jamaal Williams' 104 yards on 14 attempts (7.4 avg.), the fewest carries needed by a Packer in a 100-yard rushing game since RB James Starks (10-112) vs. San Diego on Oct. 18, 2015.

▶Vs. Oakland (Oct. 20): Started at RT and played 54 of 60 snaps, coming out of the game for the final two series with the Packers holding a 42-17 lead...Helped the offense register a season-high 42 points and 481 total yards, highlighted by Rodgers' season-high 429 passing yards and five TDs with no INTs on 25-of-31 passing as he set a single-game franchise record with a perfect 158.3 passer rating...Part of a line that allowed just one sack, giving the Packers a streak of six consecutive games with two or fewer sacks allowed, the longest single-season streak by Green Bay since a 10-game streak in 2007.

▶ At Kansas City (Oct. 27): Started at RT and played 56 of 69 snaps, missing the final 13 snaps on offense due to a finger injury...Helped protect Rodgers as he threw for 305 yards and three TDs with no INTs on 23-of-33 passing for a 129.0 rating...Also blocked for Jones, who racked up a career-best 226 yards from scrimmage (67 rushing, 159 receiving), the fourth-best mark in team history and the top total since RB Ahman Green registered 227 scrimmage yards vs. Denver on Dec. 28, 2003.

►At L.A. Chargers (Nov. 3): Started at RT and played all 54 snaps.

►Vs. Carolina (Nov. 10): Started at RT and played all 68 snaps, helping the offense rush for 163 yards and three TDs on 27 carries (6.0 avg.)... Cleared holes for Jones (13-93) and Williams (13-63), the first Green Bay duo to both rush for 60-plus yards on 15 or fewer carries since RB Paul Ott Carruth and FB Gerry Ellis did so vs. Minnesota on Dec. 7, 1986...Blocked for Jones as he scored three rushing TDs, his second game on the season with three-plus rushing TDs as he became the first Packer to do so since FB Jim Taylor in 1962...Part of a line that allowed only two sacks to a Carolina defense that entered the game ranked No. 1 in the league in sacks.

►At San Francisco (Nov. 24): Started, but left the game after just nine snaps (first play of the third series) due to a knee injury, and did not return

▶At N.Y. Giants (Dec. 1): Returned to action despite sustaining a knee injury in the previous game, one that limited him in practice during the week...Started at RT and played all 67 snaps as the line did not allow a sack and protected Rodgers as he threw for 243 yards and four TDs on 21-of-33 passing.

▶Vs. Washington (Dec. 8): Started at RT and played 60 of 62 snaps, helping to clear the way for the Packers' 174 yards rushing on 28 carries (8.4), highlighted by Jones' 134 yards and a TD on just 16 attempts (8.4 avg.)...Did not play the final two snaps of the game as the Packers ran out the clock on kneeldowns.

►Vs. Chicago (Dec. 15): Started at RT and played all 59 snaps...Was part of a line that allowed just one sack on the afternoon.

▶At Minnesota (Dec. 23): Started at RT and played all 77 snaps, helping to clear the way as the Packers posted season highs for rushing yards (184 yards on 32 carries, 5.8 avg.) and time of possession (37:32)... Blocked for Jones as he registered a career-high 154 rushing yards and two TDs on 23 carries (6.7 avg.).

▶At Detroit (Dec. 29): Started at RT and played the first 53 snaps before departing the game late in the third quarter due to a concussion... Helped the Packers rack up 432 total yards as they featured a 300-yard passer (Rodgers, 323) and a 100-yard rusher (Jones, 100) for the first time on the season...Part of a line that allowed just one sack of Rodgers on the afternoon, the third time in five games that the team allowed zero sacks/one sack.

42 Oren Burks, LB, 2nd Year, Vanderbilt

- Played in the final 14 contests with four starts and posted 16 tackles (13 solo) on defense as a rookie. Ranked No. 2 on the team with 10 tackles on special teams.
- Played in 45 games with 40 starts in four seasons with the Commodores and registered 237 tackles (136 solo), 15½ tackles for a loss, 4½ sacks, five interceptions, 27 passes defensed, two forced fumbles and three fumble recoveries. Played various positions throughout his collegiate career:

inside linebacker in 2017, linebacker/safety hybrid in 2016, free safety in 2015 and safety in 2014.

• Was named to the Butkus Award watch list in 2017 and went on to post career highs in tackles (82), solo tackles (45) and tackles for a loss (seven) in his first season at inside linebacker.

2019 SEASON: Played in 12 contests and posted eight tackles (four solo) on defense...Was tied for the team lead with nine tackles on special teams...Was inactive (chest) for the first four games of the season.

►At Dallas (Oct. 6): Made his season debut, appearing on 11 plays on defense and 20 on special teams...Registered two tackles on defense (one solo) and two tackles on special teams.

►Vs. Detroit (Oct. 14): Appeared on five plays on defense and 23 on special teams, finishing with two tackles (one solo) on defense.

►Vs. Oakland (Oct. 20): Played 14 snaps on defense and 19 on special teams, recording three tackles (one solo on defense)...Added a tackle on special teams, drilling WR Trevor Davis on the opening kickoff at the Oakland 18.

►At Kansas City (Oct. 27): Appeared on 20 plays on special teams and posted two tackles.

► At L.A. Chargers (Nov. 3): Played eight snaps on defense and 25 on special teams (tied for the most on the team).

►Vs. Carolina (Nov. 10): Appeared on four plays on defense and 16 on special teams.

►At San Francisco (Nov. 24): Played 26 snaps on special teams, tied for the team lead, and one on defense.

►At N.Y. Giants (Dec. 1): Appeared on eight plays on defense and 17 on special teams...Was tied for the team lead with two tackles on special teams and registered a solo tackle on defense.

▶Vs. Washington (Dec. 8): Played 19 snaps on special teams.

►Vs. Chicago (Dec. 15): Played three snaps on defense and 20 on special teams.

►At Minnesota (Dec. 23): Appeared on 21 plays on special teams.

► At Detroit (Dec. 29): Played three snaps on defense and 22 on special teams...Registered a tackle on special teams.

35 Ibraheim Campbell, S, 5th Year, Northwestern

- Played in three games with one start for the Packers in 2018 and registered 20 tackles (16 solo), a tackle for a loss, a forced fumble and a pass defensed.
- Prior to joining the Packers last season, played in 43 games with 11 starts in four sesasons with the Cleveland Browns (2015-17), Houston Texans (2017), Dallas Cowboys (2018) and N.Y. Jets (2018).
- Was originally selected in the fourth round (No. 115 overall) by the Cleveland Browns in 2015.

2019 SEASON: Played in seven games with three starts and posted 15 tackles (nine solo) and a forced fumble...Registered two tackles on special teams...Was activated from reserve/physically unable to perform on Nov. 5...Re-signed with the Packers on Aug. 8 and was placed on reserve/PUP on Sept. 3.

▶Vs. Carolina (Nov. 10): Appeared on 42 snaps on defense in his season debut, recording six tackles (five solo) and a forced fumble...Midway through the third quarter, forced a fumble on a RB Christian McCaffrey run, one that Carolina recovered...Also played 15 snaps on special teams.

► At San Francisco (Nov. 24): Played 21 snaps on defense and 21 on special teams...Registered two tackles (one solo) on defense.

► At N.Y. Giants (Dec. 1): Started as the third safety, appearing on 33 snaps and recording three tackles (all assisted)...Also appeared on 14 plays on special teams.

►Vs. Washington (Dec. 8): Appeared on 15 plays on defense and 17 on special teams...Posted a solo tackle on defense and a tackle on special teams.

▶Vs. Chicago (Dec. 15): Started as the third safety, appearing on three snaps on defense and 20 on special teams...Registered two tackles (one solo) on defense and a tackle on special teams.

► At Minnesota (Dec. 23): Appeared on 15 plays on defense and 16 on special teams.

►At Detroit (Dec. 29): Started as the third safety, playing three snaps on defense and 22 on special teams...Posted a solo tackle on defense.

97 Kenny Clark, DL, 4th Year, UCLA

- Named a Pro Bowl alternate in 2018 after recording a career-high six sacks (No. 2 on the team) and finishing No. 3 on the team with 73 tackles (36 solo) despite missing three games.
- In 2017, started all 15 games he appeared in, leading the Green Bay defensive line in tackles (78) and ranking No. 2 in both sacks $(4\frac{1}{2})$ and solo tackles (39).
- Played in all 16 games with two starts as a rookie (2016) and became the youngest player to appear in a season opener for the Packers since Arnie Herber (20 years old) in 1930.
- **2019 SEASON:** Started all 16 games and ranked No. 2 on the team with a career-high 89 tackles (52 solo)...Registered six sacks (tied career high), a forced fumble, 11 tackles for a loss, 28 QB hits (No. 3 on the team) and 32 QB pressures (tied for No. 3 on the team)...Was named an alternate for the Pro Bowl.
- ▶At Chicago (Sept. 5): Started at NT and played 56 snaps, leading the defensive line with eight tackles (three solo), a half-sack, a tackle for a loss and two QB pressures...On a third-and-1 play early in the second quarter, blew past C James Daniels to stuff WR Cordarrelle Patterson in the backfield for a 2-yard loss to force a three-and-out...Early in the third quarter, shed Daniels to get to Trubisky for a shared zero-yard sack with LB Preston Smith to force a three-and-out...Helped limit the Bears to just 46 rushing yards on 15 carries (3.1 avg.) with a long rush of 8 yards.
- ▶Vs. Minnesota (Sept. 15): Started at NT and played 56 snaps, finishing with seven tackles (four solo), a sack, a forced fumble, five QB hits and two QB pressures...Late in the first quarter, shed a block by C Garrett Bradbury to get to QB Kirk Cousins for the sack, forcing a fumble on the play that was recovered by DL Dean Lowry at the Minnesota 33... The sack gave him at least one sack in each of his last four games against the Vikings as he brought his total to five sacks in the last four games vs. Minnesota.
- ►Vs. Denver (Sept. 22): Started at NT and played 56 snaps, posting six tackles (three solo), a QB pressure and a QB hit.
- ▶Vs. Philadelphia (Sept. 26): Started at NT and played 60 of 62 snaps, leading the defensive line with seven tackles (three solo), including a tackle for a loss, and a QB pressure.
- ►At Dallas (Oct. 6): Started at NT and played 64 of 72 snaps, recording three tackles (all assisted) and five QB hits.
- ▶Vs. Detroit (Oct. 14): Started at NT and played 54 of 59 snaps, posting two tackles (both solo) and two QB pressures as he helped limit the Lions to just 56 rushing yards on 20 attempts (2.8 avg.) with a long run of 10 yards.
- ►Vs. Oakland (Oct. 20): Started at NT and played 46 snaps, ranking No. 2 on the team with nine tackles (five solo) along with two QB pressures...Left the game briefly during the second quarter due to a shin injury, but did return.
- ►At Kansas City (Oct. 27): Started at NT and played 50 of 59 snaps, posting four tackles (three solo), a team-high four QB pressures and a OB hit
- ►At L.A. Chargers (Nov. 3): Started at NT and played 55 of 71 snaps, recording four tackles (three solo), two QB hits and two QB pressures.
- ▶Vs. Carolina (Nov. 10): Started at NT and played 63 of 73 snaps, registering five tackles (three solo), four QB hits and six QB pressures.
- ▶At San Francisco (Nov. 24): Started at NT and played 42 snaps, posting three tackles (all solo), a tackle for a loss, a QB hit and a QB pressure...Drilled RB Tevin Coleman for a 2-yard loss on a third-quarter run.
- ►At N.Y. Giants (Dec. 1): Started at NT and played 52 of 67 snaps, finishing with six tackles (four solo), including a tackle for a loss, four QB pressures and two QB hits...On the opening drive of the game, got into the backfield to tackle RB Saquon Barkley for a 3-yard loss on third-and-1 to force a three-and-out.
- ►Vs. Washington (Dec. 8): Started at NT and played 56 of 65 snaps, posting six tackles (two solo), 1½ sacks, a QB pressure and a QB hit...

- On Washington's opening drive, got past C Chase Roullier to bring down QB Dwayne Haskins Jr. for a shared 11-yard sack with LB Kyler Fackrell to force a three-and-out...Midway through the third quarter, shed blocks from Roullier and G Brandon Scherff to sack Haskins for a 9-yard loss on third down
- ▶Vs. Chicago (Dec. 15): Started and played 65 of 84 snaps, matching his career high (twice before) with a team-high two sacks...Finished with six tackles (all solo), three tackles for a loss, two QB hits and two QB pressures...On the Bears' second play from scrimmage, dragged down RB Tarik Cohen on a run for a 3-yard loss...On Chicago's second series, blew by RG Rashaad Coward to get to QB Mitchell Trubisky for a 7-yard sack... Early in the third quarter, chased Trubisky out of bounds for a 2-yard sack.
- ►At Minnesota (Dec. 23): Started at NT and played 50 of 54 snaps, finishing with seven tackles (three solo), a sack, four QB hits and a QB pressure...Midway through the fourth quarter, beat C Garrett Bradbury to get to Cousins for a 6-yard sack.
- ▶ At Detroit (Dec. 29): Started at NT and played 54 of 60 snaps, leading the defensive line with six tackles (five solo), a tackle for a loss and a QB pressure...Early in the second quarter, shed a block from G Oday Aboushi to get into the backfield and bring down RB Kerryon Johnson for a 2-yard loss.

2 Mason Crosby, K, 13th Year, Colorado

- With 1,575 career points, ranks No. 1 on the all-time franchise scoring list, having surpassed K Ryan Longwell (1,054) in 2015.
- Is the all-time franchise leader in field goals (329), 50-yard field goals (35) and extra points (588).
- Has kicked the seven longest field goals in franchise history (58-yarder in 2011, two 57-yarders in 2013, 56-yarders in 2010, 2011 and 2015, 55-yarder in 2014).
- Has not missed a game in his career, playing in 208 straight contests in the regular season, the second-longest streak in franchise history (QB Brett Favre, 255). Is one of four NFL players in the league to appear in every regular-season game since 2007 (Sam Koch, L.P. LaDouceur, Philip Rivers).
- Registered a franchise-record 10 straight 100-point seasons (2007-16), one of only three players in NFL history to register 100-plus points in 10-plus consecutive seasons (Jason Elam, 16, 1993-2008; Adam Vinatieri, 13, 1996-2008).
- Set a franchise record with 23 consecutive field goals made (2010-11), topping K Chris Jacke's mark of 17 straight in 1993.
- Holds the NFL postseason record for most consecutive FGs made with 23 straight from 2010-16.
- **2019 SEASON:** Played in all 16 games for the 11th straight season and connected on 22 of 24 field-goal attempts (91.67 pct.), tying Jan Stenerud's single-season franchise record (22 of 24 in 1981)...Made 40 of 41 extra points...Ranked No. 5 in the league in FG percentage, the highest ranking by a Green Bay kicker since Longwell in 2003 (No. 4)...Matched his career high with 49 touchbacks and set a single-season career high for touchback percentage at 62.0 (49 of 79)...Registered two tackles on special teams...Was named a first alternate for the Pro Bowl.
- ▶At Chicago (Sept. 5): Connected on his lone FG attempt of the evening, a 39-yarder with just over five minutes remaining in the game to extend the Packers' lead to 10-3, the eventual final score...Registered touchbacks on all three of his kickoffs.
- ►Vs. Minnesota (Sept. 15): Made all three of his extra points and posted touchbacks on all four of his kickoffs.
- ▶Vs. Denver (Sept. 22): Connected on two field goals (42, 41) and all three extra points...Registered touchbacks on five of his six kickoffs.
- ▶Vs. Philadelphia (Sept. 26): Made both of his field-goal attempts (30, 31) and all three extra points...Recorded touchbacks on three of his six kickoffs and a tackle on special teams.
- ▶At Dallas (Oct. 6): Connected on both of his field-goal attempts (20, 38) and all four extra points...Posted touchbacks on four of his seven kickoffs and registered a tackle when he upended RB Tony Pollard on a first-quarter kickoff return.

- ▶Vs. Detroit (Oct. 14): Registered three field goals (37, 48, 23), with the 23-yarder coming as time expired to give Green Bay the 23-22 win...It marked his fourth straight season (2016-19) that he connected on a gamewinning FG...Recorded a touchback on three of his five kickoffs.
- ►Vs. Oakland (Oct. 20): Connected on all six of his extra points and posted a touchback on five of seven kickoffs.
- ▶ At Kansas City (Oct. 27): Appearing in his 200th career regularseason game, made all four of his extra points and a 35-yard FG...Posted touchbacks on two of his six kickoffs.
- ►At L.A. Chargers (Nov. 3): Connected on his lone FG attempt of the day, a 54-yarder late in the third quarter, and posted one touchback on three kickoffs.
- ►Vs. Carolina (Nov. 10): Made a 47-yard field goal late in the third quarter and all three of his extra points...Posted one touchback on five kickoffs.
- ►At San Francisco (Nov. 24): Posted touchbacks on both of his kickoffs.
- ► At N.Y. Giants (Dec. 1): Made his lone FG of the afternoon, a 47-yarder early in the second quarter, and all four extra points.
- ►Vs. Washington (Dec. 8): Connected on both of his field-goal attempts (32, 33 yards) and both extra points and registered a touchback on four of his five kickoffs.
- ►Vs. Chicago (Dec. 15): Made all three of his extra points and posted two touchbacks on four kickoffs.
- ►At Minnesota (Dec. 23): Connected on all three of his FG attempts (42, 33, 19) and posted touchbacks on all five of his kickoffs.
- ▶At Detroit (Dec. 29): Made 3 of 4 field-goal attempts, including a 33-yard game-winning kick as time expired to give Green Bay the 23-20 victory...Registered touchbacks on all five of his kickoffs, giving him back-to-back games with five touchbacks for the first time in his career.

32 Tyler Ervin, RB, 4th Year, San Jose State

- Was originally selected by the Houston Texans in the fourth round (No. 119 overall) of the 2016 NFL Draft.
- Before joining the Packers, played in 31 regular-season games and two postseason contests for the Texans (2016-18) and Jacksonville Jaguars (2019)
- **2019 SEASON:** Played in four games for the Packers and had 11 punt returns for 106 yards (9.6 avg.)...Also returned six kickoffs for 160 yards (26.7 avg.) and had one reception for 6 yards and one carry for 10 yards... Was claimed off waivers by Green Bay from Jacksonville on Dec. 3...Played in six contests for the Jaguars and had five punt returns for 9 yards (1.8 avg.) and five kickoff returns for 107 yards (21.4 avg.)
- ▶Vs. Washington (Dec. 8): Had four punt returns for 51 yards (12.8 avg.) in his Green Bay debut, the most punt-return yards by a Packer since WR Trevor Davis recorded 63 yards at Cleveland on Dec. 10, 2017... All four of his punt returns went for 10-plus yards (10, 12, 18, 11), the first time a Packer had four punt returns of 10-plus yards in a game since Derrick Mayes posted four at Minnesota on Dec. 1, 1997.
- ▶Vs. Chicago (Dec. 15): Returned two kickoffs for 71 yards (35.5 avg.), highlighted by a 45-yarder in the second quarter that was the longest kickoff return by a Packer since WR Jeff Janis registered a 47-yarder at Oakland on Dec. 20, 2015.
- ► At Minnesota (Dec. 23): Posted four punt returns for 26 yards (6.5 avg.) and had a 6-yard reception.
- ►At Detroit (Dec. 29): Returned two punts for 17 yards (8.5 avg.) and posted a 22.3-yard average on four kickoff returns, including a 33-yarder in the first quarter out to the Detroit 43...Posted a 10-yard carry late in the second quarter.

51 Kyler Fackrell, LB, 4th Year, Utah State

- Set career highs in starts (seven), sacks (team-best 10½), tackles (52) and solo tackles (37) in 2018 while playing in all 16 games. Also tied for the team lead with 13 tackles for a loss.
- Among linebackers, ranked No. 7 in the league in 2018 in sacks.
- Was one of only three players in the league (Steelers LB T.J. Watt, Rams

- DT Aaron Donald) to have two three-sack games during the 2018 season.
- Played in all 16 games and made his first two career starts in 2017, seeing time on defense and special teams for the second straight season. Was tied for No. 2 on the team with 20 quarterback pressures.
- **2019 SEASON:** Played in all 16 games and posted 33 tackles (13 solo), a sack, three tackles for a loss, 21 QB hits (No. 4 on the team) and 32 QB pressures (tied for No. 3 on the team)...Added four tackles on special teams.
- ►At Chicago (Sept. 5): Played 23 snaps on defense and posted two tackles (one solo) and two QB pressures...Also registered a tackle on special teams.
- ►Vs. Minnesota (Sept. 15): Appeared on 21 plays on defense and a team-high 25 on special teams...Recorded an assisted tackle, three QB hits and two QB pressures.
- ►Vs. Denver (Sept. 22): Played 24 snaps on defense and posted two tackles (one solo), two QB pressures and two QB hits.
- ►Vs. Philadelphia (Sept. 26): Appeared on 13 plays on defense and three on special teams...Registered a QB pressure.
- ►At Dallas (Oct. 6): Played 29 snaps on defense and 14 on special teams...Recorded an assisted tackle, three QB hits and a QB pressure.
- ▶Vs. Detroit (Oct. 14): Appeared on 17 plays on defense and posted three tackles (two solo), half-sack, two QB pressures and a QB hit...Early in the third quarter, beat RT Rick Wagner to sack QB Matthew Stafford along with LB Preston Smith for a 9-yard loss to force a three-and-out for the Lions...Also played eight snaps on special teams.
- ►Vs. Oakland (Oct. 20): Played 28 snaps on defense and 11 on special teams...Posted three tackles (one solo) on defense, including a stop of RB Jalen Richard for a 2-yard loss on a third-and-2 run in the fourth quarter... Added a QB pressure.
- ►At Kansas City (Oct. 27): Appeared on 33 plays on defense and 14 on special teams, recording two tackles (one solo), including one for a loss, and two QB hits...Tripped up WR Sammy Watkins for a 2-yard loss on a screen pass in the first quarter...Added a tackle on special teams.
- ►At L.A. Chargers (Nov. 3): Played 24 snaps on defense and 10 on special teams...Posted four tackles (two solo), a tackle for a loss and a QB hit.
- ▶Vs. Carolina (Nov. 10): Played 29 snaps on defense and 12 on special teams...Recorded two assisted tackles, two QB hits and a QB pressure...On the final play of the game, made the initial hit on RB Christian McCaffrey in the backfield before he was tackled by LB Preston Smith for just a 1-yard gain on second-and-goal from the 2.
- ► At San Francisco (Nov. 24): Played 19 snaps on defense and eight on special teams...Posted an assisted tackle and a QB hit.
- ► At N.Y. Giants (Dec. 1): Appeared on 28 plays on defense and registered three tackles (one solo), a team-high six QB pressures and two QB hits...Also added a tackle on special teams.
- ▶Vs. Washington (Dec. 8): Played 33 snaps on defense and posted three tackles (all assisted), a half-sack and a team-high five QB pressures... On Washington's opening drive, fought off a block from T Morgan Moses to bring down QB Dwayne Haskins Jr. for a shared 11-yard sack with DL Kenny Clark to force a three-and-out...Also appeared on 10 plays on special teams.
- ►Vs. Chicago (Dec. 15): Played 42 snaps on defense and ranked second on the team with five QB pressures along with a QB hit.
- ▶ At Minnesota (Dec. 23): Appeared on 22 plays on defense and registered three tackles (two solo), two QB hits and two QB pressures...Also played 14 snaps on special teams.
- ►At Detroit (Dec. 29): Played 37 snaps and recorded three tackles (two solo), two QB pressures and a QB hit...Added a tackle on special teams.

52 Rashan Gary, LB, Rookie, Michigan

- Earned first-team All-Big Ten recognition from the league's coaches as a sophomore and as a junior, also earning second-team honors from *The Associated Press* in both of those seasons.
- Was part of Michigan defenses that ranked in the top five in the country in total defense in all three of his seasons with the Wolverines (No. 2 in

2018, No. 3 in 2017, No. 1 in 2016).

- Was named to the watch lists for the Walter Camp Player of the Year, Bronko Nagurski Trophy, Chuck Bednarik Award and Ted Hendricks Award in 2018.
- Started all nine games he appeared in as a junior at defensive end in 2018 and registered 44 tackles (18 solo), 3½ sacks, seven tackles for a loss and five QB hits.
- **2019 SEASON:** Played in all 16 games and posted 30 tackles (14 solo), two sacks, three tackles for a loss, a fumble recovery, seven QB hits and 19 QB pressures (No. 5 on the team).
- ►At Chicago (Sept. 5): Appeared on six plays on defense and registered a QB pressure and a QB hit.
- ►Vs. Minnesota (Sept. 15): Played 14 snaps on defense and four on special teams...Posted an assisted tackle and two QB pressures.
- ▶Vs. Denver (Sept. 22): Played 26 snaps and registered a season-high six tackles (one solo), a sack, a fumble recovery, two QB pressures and a QB hit...Posted his first fumble recovery as a pro when he recovered QB Joe Flacco's fumble forced on LB Preston Smith's sack, giving Green Bay the ball at the Denver 5 to set up a TD...Late in the fourth quarter, shed a block by RT Elijah Wilkinson to bring down Flacco for a 7-yard loss, the first sack of his career.
- ►Vs. Philadelphia (Sept. 26): Appeared on 18 plays on defense and two on special teams...Registered two tackles (both assisted) and a QB pressure.
- ►At Dallas (Oct. 6): Played 22 snaps on defense and three on special teams...Posted four tackles (two solo) and two QB pressures.
- ►Vs. Detroit (Oct. 14): Appeared on nine plays on defense and posted a QB pressure...Also played two snaps on special teams.
- ►Vs. Oakland (Oct. 20): Played 18 snaps on defense and three on special teams, recording four tackles (one solo) and two QB pressures.
- ►At Kansas City (Oct. 27): Appeared on 14 plays on defense and two on special teams...Posted a solo tackle, a QB hit and a QB pressure.
- ►At L.A. Chargers (Nov. 3): Played 18 snaps on defense and three on special teams...Recorded three tackles (two solo).
- ►Vs. Carolina (Nov. 10): Appeared on 16 plays on defense and one on special teams...Registered a QB pressure.
- ►At San Francisco (Nov. 24): Played 13 snaps on defense and two on special teams.
- ▶At N.Y. Giants (Dec. 1): Appeared on 12 plays on defense and recorded a solo tackle, a QB hit and a QB pressure.
- ▶Vs. Washington (Dec. 8): Played 13 snaps on defense and two on special teams...Posted three tackles (all solo) and a QB hit, including a tackle for a loss in the second quarter of RB Adrian Peterson (3-yard loss) after LB Za'Darius Smith forced a Peterson fumble.
- ▶Vs. Chicago (Dec. 15): Appeared on 18 plays on defense and posted three tackles (all solo), a sack, two QB pressures and a QB hit...Late in the second quarter, fought off a block from RT Cornelius Lucas III to get to QB Mitchell Trubisky for a 6-yard sack.
- ► At Minnesota (Dec. 23): Played 15 snaps on defense and registered two tackles (both assisted), two QB pressures and a QB hit.
- ►At Detroit (Dec. 29): Appeared on 13 plays on defense and posted a QB pressure.

93 B.J. Goodson, LB, 4th Year, Clemson

- Was acquired by the Packers in a trade with the N.Y. Giants on Sept. 3, 2019.
- Was selected by the Giants in the fourth round (No. 109 overall) of the 2016 NFL Draft and went on to play in 37 games with 20 starts during his three seasons with New York.
- Appeared in 15 games with a career-high 13 starts in 2018 and posted career bests in tackles (60, No. 5 on the team), solo tackles (43) and passes defensed (four), and registered the first two interceptions and the first fumble recovery of his career.
- **2019 SEASON:** Played in 15 games with nine starts and registered 45 tackles (24 solo), a QB hit, a QB pressure and a pass defensed...Registered three tackles on special teams...Was inactive (healthy scratch) for one

contest.

- ►At Chicago (Sept. 5): Appeared on three plays on special teams in his Packers debut.
- ▶Vs. Minnesota (Sept. 15): Made his first start in a Green Bay uniform, opening at ILB and appearing on 38 snaps...Recorded five tackles (two solo) and a QB hit.
- ►Vs. Denver (Sept. 22): Started and appeared on 25 snaps, posting five tackles (one solo) and a QB pressure...Also played 18 snaps on special teams.
- ►Vs. Philadelphia (Sept. 26): Played seven snaps on defense and 21 on special teams...Posted two tackles (both solo) and a pass defensed on defense and a tackle on special teams.
- ► At Dallas (Oct. 6): Started and appeared on 19 defensive plays, finishing with four tackles (three solo)...Also played 21 snaps on special teams.
- ►Vs. Detroit (Oct. 14): Started and played 34 snaps, tying for the team lead with a season-high seven tackles (four solo)...Also appeared on eight plays on special teams and registered a tackle.
- ►Vs. Oakland (Oct. 20): Started and appeared on 40 plays on defense, finishing with four tackles (all assisted)...Also played 12 snaps on special teams and recorded a tackle.
- ► At Kansas City (Oct. 27): Played three snaps on defense and four on special teams.
- ►At L.A. Chargers (Nov. 3): Appeared on 13 plays on defense and six on special teams...Registered two tackles (both solo).
- ►Vs. Carolina (Nov. 10): Started and played 20 snaps on defense, posting four tackles (two solo)...Also appeared on 10 plays on special teams.
- ► At San Francisco (Nov. 24): Started and played 13 snaps, recording two tackles (one solo)...Also appeared on eight plays on special teams.
- ►At N.Y. Giants (Dec. 1): Played 15 snaps on defense and three on special teams...Registered three tackles (two solo) on defense.
- ►Vs. Washington (Dec. 8): Started and played 14 snaps on defense, posting four tackles (two solo)...Also appeared on four plays on special teams
- ▶ Vs. Chicago (Dec. 15): Inactive (healthy scratch).
- ► At Minnesota (Dec. 23): Started and played 12 snaps, finishing with three tackles (all solo).
- ►At Detroit (Dec. 29): Played three snaps on defense and six on special teams.

80 Jimmy Graham, TE, 10th Year, Miami

- Is the only tight end in league history to have two seasons with 1,200-plus receiving yards and 10-plus receiving touchdowns (2011, 2013) and is the only TE to register four consecutive seasons with 85-plus catches (2011-14).
- Ranks No. 4 in NFL history among tight ends with 74 career TD catches and ranks No. 3 in the league (No. 1 among active players) in TD receptions among all players since entering the NFL in 2010.
- Has been selected to five career Pro Bowls (2011, 2013-14, 2016-17) and earned first-team All-Pro honors from *The Associated Press* in 2013. Has posted four seasons with 10-plus TD catches, tied for No. 2 in league annals among TEs behind only Patriots TE Rob Gronkowski (five).
- Registered 1,310 receiving yards with the New Orleans Saints in 2011, the second most in NFL history by a TE to that point behind only Gronkowski (1,327 in 2011), and posted 16 TD catches in 2013, No. 2 in a season among TEs behind only Gronkowski (17 in 2011).
- Has appeared in 153 games with 111 starts during his 10 NFL seasons, playing in 15 or 16 games in nine of his 10 years in the league.
- **2019 SEASON:** Played in all 16 games for the seventh time in his career with 10 starts and had 38 receptions for 447 yards (11.8 avg.) and three TDs...Was tied for No. 2 on the team with seven catches of 20-plus yards.
- ▶ At Chicago (Sept. 5): Played 35 snaps and caught three passes for 30 yards (10.0 avg.), highlighted by his 8-yard TD catch in the second quarter that proved to be the game-winning score...Hauled in the TD over DB Deon Bush on a jump-ball throw from QB Aaron Rodgers...Also drew a 38-yard pass-interference penalty on LB Roquan Smith on a deep pass

down the middle in the third quarter.

- ▶Vs. Minnesota (Sept. 15): Appeared on 54 snaps on offense.
- ▶Vs. Denver (Sept. 22): Played 24 snaps on offense.
- ▶Vs. Philadelphia (Sept. 26): Started and played 57 snaps, finishing with a season-high six receptions for 61 yards and a TD...Late in the third quarter, made an out-and-up move on S Andrew Sendejo to free himself for a 14-yard TD catch that tied the game.
- ▶At Dallas (Oct. 6): Started and appeared on 52 plays, hauling in three passes for 41 yards (13.7 avg.)...In the first quarter, found an opening down the sideline to haul in a 23-yard catch from a scrambling Rodgers... In the second quarter, came out of the slot on third-and-7 to beat S Jeff Heath on a crossing route for a 12-yard gain to the Dallas 12.
- ►Vs. Detroit (Oct. 14): Played 54 snaps and caught two passes for 17 yards (8.5 avg.), including a 9-yard reception to pick up a first down on second-and-7 on Green Bay's game-winning drive.
- ▶Vs. Oakland (Oct. 20): Appeared on 33 plays and was tied for the team lead with four receptions for a season-high 65 yards (16.3 avg.) and a TD...Posted two receptions of 25-plus yards (29, 25) for his second time in a Green Bay uniform (vs. Minnesota, Week 2 in 2018)...On Green Bay's opening drive, came out of the slot and across the field to make a catch near the sideline for 29 yards to the Oakland 21 on third-and-7...Midway through the third quarter, caught a pass near the sideline and then made S Lamarcus Joyner and LB Tahir Whitehead miss on his way to a 25-yard pickup to the Green Bay 40...Late in the third quarter, came across the field to beat S Erik Harris for a 3-yard TD catch that extended Green Bay's lead to 35-17.
- ►At Kansas City (Oct. 27): Started and played 42 snaps, posting three receptions for 20 yards (6.7 avg.)...Had a key block of LB Anthony Hitchens on RB Aaron Jones' 67-yard TD catch on a screen pass midway through the fourth quarter.
- ►At L.A. Chargers (Nov. 3): Started and played 35 snaps, hauling in four passes for 17 yards (4.3 avg.).
- ▶Vs. Carolina (Nov. 10): Started and appeared on 44 plays, posting two receptions for 59 yards (29.5 avg.)...Late in the first half, came out of the slot and found an opening in the middle of the field, making the catch and then breaking a tackle attempt by S Eric Reid to pick up extra yardage for a 48-yard reception to the Carolina 26, his longest catch of the season... Became the first Packers TE to post a reception of 45-plus yards in back-to-back seasons (54-yarder vs. San Francisco in 2018) since Ron Kramer did it in four straight seasons (1961-64).
- ►At San Francisco (Nov. 24): Started and played 38 snaps, posting a 7-yard reception.
- ►At N.Y. Giants (Dec. 1): Appeared on 28 plays and posted a 16-yard reception over the middle to the New York 31 on third-and-4.
- ▶Vs. Washington (Dec. 8): Started and played 32 snaps, ranking No. 2 on the team with 49 receiving yards on three catches (16.3 avg.)...Posted a pair of 20-plus-yard receptions, hauling in a 20-yarder from Rodgers on Green Bay's first play from scrimmage to the Washington 30 and then a 25-yarder late in the first quarter to the Washington 32.
- ►Vs. Chicago (Dec. 15): Started and played 25 snaps, catching one pass for zero yards.
- ►At Minnesota (Dec. 23): Started and played 41 snaps, hauling in a 16-yard reception in the second quarter.
- ►At Detroit (Dec. 29): Started and appeared on 48 plays, posting four receptions for 49 yards (12.3 avg.)...Early in the third quarter, caught a pass in the flat and took it for a 20-yard gain out to midfield on third-and-9,

11 Ryan Grant, WR, 6th Year, Tulane

- Prior to joining the Packers, had appeared in 80 games with 26 starts, registering 123 receptions for 1,333 yards (10.8 avg.) and seven TDs.
- Started 17 of the 30 games he played in from 2017-18 and posted 80 receptions for 907 yards (11.3 avg.) and five TDs.
- Was drafted by Washington in the fifth round (No. 142 overall) of the 2014 NFL Draft and played four seasons (2014-17) for the Redskins.
- 2019 SEASON: Was inactive for 10 games (Weeks 7-10, 12-17) as a healthy scratch...Signed with Green Bay on Oct. 16...Was with the Oakland

Raiders earlier in the season, appearing in three games (Weeks 1-3) and catching four passes for 14 yards (3.5 avg.).

24 Raven Greene, S, 2nd Year, James Madison

- Played in eight games as a rookie before being placed on injured reserve (ankle) on Dec. 8. Registered three tackles (two solo), a sack and a pass defensed on defense as well as contributing on special teams with five tackles, a forced fumble and a 26-yard carry on a fake punt.
- Started 39 of 58 games played in five years for James Madison, amassing 292 tackles (161 solo) and five tackles for a loss. Posted 34 passes defensed as well as 14 interceptions for 258 yards, both school records.
- Was a first-team All-Colonial Athletic Association honoree as a fifth-year senior in 2017 after posting 82 tackles (44 solo), five interceptions, 12 passes defensed, a forced fumble and a fumble recovery.
- **2019 SEASON:** Played in two games with one start and has posted seven tackles (four solo) and a pass defensed...Was placed on injured reserve (ankle) on Sept. 16.
- ►At Chicago (Sept. 5): Made his first career start, opening as the third safety and appearing on 56 snaps...Recorded a career-high six tackles (four solo) and a pass defensed...With just over two minutes remaining in the game and the Packers holding a 10-3 lead, broke up a pass from QB Mitchell Trubisky intended for RB Mike Davis near the goal line.
- ▶Vs. Minnesota (Sept. 15): Played 15 snaps on defense and six on special teams before leaving the game due to an ankle injury sustained on the first play from scrimmage in the third quarter.

29 Ka'dar Hollman, CB, Rookie, Toledo

- Played in 42 games with 35 starts at the University of Toledo, totaling 114 tackles (85 solo), two interceptions, 29 passes defensed, a forced fumble and a fumble recovery. Started all 27 games over his final two seasons (2017-18).
- As a senior in 2018, started all 13 games and set career highs in tackles (43), solo tackles (33) and passes defensed (13, tied for No. 1 in the Mid-American Conference).
- Began his collegiate career as a walk-on, earning a scholarship after the 2016 season. Was awarded the team's Binder Memorial Award as the team's top walk-on in 2016, and was UT's 2018 nominee for the Burlsworth Trophy, awarded annually to the best player in the nation who began his career as a walk-on.
- **2019 SEASON:** Played in four games, seeing time on special teams and defense...Was inactive for 12 contests (Weeks 1-2 with neck injury, Weeks 3-4, 8-10, 12-16 as healthy scratch).
- ►At Dallas (Oct. 6): Made his NFL debut, appearing on five plays on special teams.
- ►Vs. Detroit (Oct. 14): Appeared on eight plays on special teams.
- ► Vs. Oakland (Oct. 20): Saw the first action of his career on defense, appearing on four plays, and also played five snaps on special teams.
- ► At Detroit (Dec. 29): Played 15 snaps on special teams...Downed a first-quarter JK Scott punt at the Detroit 7.

37 Josh Jackson, CB, 2nd Year, Iowa

- Played in all 16 games with 10 starts as a rookie and posted 59 tackles (37 solo), a tackle for a loss, a QB pressure and 13 passes defensed (No. 2 on the team). Added three tackles on special teams and a recovery of a blocked punt for a TD.
- Named a permanent team captain on defense for Iowa in 2017 and was a consensus first-team All-American as well as first-team All-Big Ten by the league's coaches and media.
- Set career highs as a junior in '17 in games started (13), tackles (48), solo tackles (34), passes defensed (26, No. 1 in the nation), interception return yards (168, No. 2 in the nation) and forced fumbles (one), while his career-best eight interceptions led the nation and tied the single-season school record.
- **2019 SEASON:** Played in 14 games and posted four tackles (two solo) on defense and six tackles on special teams...Was inactive for two contests (healthy scratch).

- ►At Chicago (Sept. 5): Appeared on three plays on defense and eight on special teams.
- ►Vs. Minnesota (Sept. 15): Played one snap on defense and 12 on special teams.
- ►Vs. Denver (Sept. 22): Played 15 snaps and registered two tackles (both assisted) on defense...Also appeared on 13 plays on special teams.
- ►Vs. Philadelphia (Sept. 26): Appeared on 10 plays on defense and 19 on special teams.
- ►At Dallas (Oct. 6): Played 35 snaps on defense and 19 on special teams
- ►Vs. Detroit (Oct. 14): Appeared on 25 plays on special teams, tied for the team high, and registered a tackle.
- ►Vs. Oakland (Oct. 20): Played five snaps on defense and 18 on special teams.
- ▶At Kansas City (Oct. 27): Appeared on 13 plays on special teams.
- ► At L.A. Chargers (Nov. 3): Inactive (healthy scratch).
- ►Vs. Carolina (Nov. 10): Inactive (healthy scratch).
- ►At San Francisco (Nov. 24): Played 10 snaps on special teams and led the team with two tackles.
- ►At N.Y. Giants (Dec. 1): Appeared on eight plays on defense and 13 on special teams...Registered a solo tackle on defense and a tackle on special teams.
- ►Vs. Washington (Dec. 8): Played 26 snaps on defense and recorded a solo tackle...Also appeared on 17 plays on special teams.
- ►Vs. Chicago (Dec. 15): Appeared on 16 plays on special teams and posted a tackle.
- ►At Minnesota (Dec. 23): Played 18 snaps on special teams and registered a tackle.
- ▶ At Detroit (Dec. 29): Appeared on 22 plays on special teams.

74 Elgton Jenkins, G, Rookie, Mississippi State

- Played in 49 career contests with 34 starts at Mississippi State, opening games at four different positions on the offensive line (26 at center, five at left tackle, two at left guard, one at right tackle).
- Helped the Bulldogs rank in the top 20 in the country in rushing offense as a junior (No. 11, 251.7 ypg) and as a senior (No. 20, 223.6 ypg).
- Earned first-team All-America honors from The Athletic and fourth-team honors from *Phil Steele's College Football* as a senior in 2018. Was also the recipient of the Kent Hull Trophy, awarded annually to the top offensive lineman in the state of Mississippi.
- As a senior, led an offensive line that helped the Bulldogs rank No. 2 in the Southeastern Conference in both rushing yards (223.6 ypg) and yards per carry (5.66 avg., No. 12 in nation).
- **2019 SEASON:** Appeared in all 16 games and started the final 14 contests at LG...Was part of an offense that ranked No. 2 in the league in giveaways (13, tied single-season franchise record), No. 1 in zero-turnover games (team-record nine) and No. 8 in red-zone TD percentage (64.0)... Helped the offense register 18 rushing TDs on the season (tied for No. 7 in the NFL), the most by the Packers since 2009 (20)...Part of a line that helped the Packers register 10 games with two or fewer sacks, tied for No. 0 in the NEL
- ► At Chicago (Sept. 5): Appeared on two plays on special teams.
- ►Vs. Minnesota (Sept. 15): Saw the first action of his NFL career on offense, appearing on 18 snaps at LG as he rotated in periodically for Lane Taylor.
- ▶Vs. Denver (Sept. 22): Made his first NFL start, opening at LG and playing all 57 snaps...Helped the Packers post their first game with zero sacks allowed since Nov. 28, 2016, at Philadelphia, and provided time for QB Aaron Rodgers to complete 17 of 29 passes for 235 yards and a TD for a 96.2 rating.
- ▶Vs. Philadelphia (Sept. 26): Started at LG and played all 81 snaps, helping to protect Rodgers as he threw for 422 yards and two TDs on 34-of-53 passing...Part of an offense that registered season highs for total net yards (491) and first downs (31)...Part of a line that allowed one sack/zero sacks in back-to-back games for the first time since a three-game streak in 2016 (Weeks 12-14).

- ▶ At Dallas (Oct. 6): Started at LG and played all 74 snaps, helping to clear the way for RB Aaron Jones' 182 yards from scrimmage (107 rushing, 75 receiving) along with four rushing TDs as Jones matched the single-game franchise record for rushing TDs...Helped the offense control the clock for 36:43, the Packers' top mark in a 60-minute game since Week 1 of 2017 vs. Seattle (39:13).
- ▶Vs. Detroit (Oct. 14): Started at LG and played all 74 snaps, helping to clear the way for the offense to rack up 170 rushing yards on 29 carries (5.9 avg.), highlighted by RB Jamaal Williams' 104 yards on 14 attempts (7.4 avg.), the fewest carries needed by a Packer in a 100-yard rushing game since RB James Starks (10-112) vs. San Diego on Oct. 18, 2015.
- ▶Vs. Oakland (Oct. 20): Started at LG and played all 60 snaps, helping the offense register a season-high 42 points and 481 total yards, highlighted by Rodgers' season-high 429 passing yards and five TDs with no INTs on 25-of-31 passing as he set a single-game franchise record with a perfect 158.3 passer rating...Part of a line that allowed just one sack, giving the Packers a streak of six consecutive games with two or fewer sacks allowed, the longest single-season streak by Green Bay since a 10-game streak in 2007.
- ▶ At Kansas City (Oct. 27): Started at LG and played all 69 snaps, helping to protect Rodgers as he threw for 305 yards and three TDs with no INTs on 23-of-33 passing for a 129.0 rating...Also blocked for Jones, who racked up a career-best 226 yards from scrimmage (67 rushing, 159 receiving), the fourth-best mark in team history and the top total since RB Ahman Green registered 227 scrimmage yards vs. Denver on Dec. 28, 2003.
- ▶ At L.A. Chargers (Nov. 3): Started at LG and played all 54 snaps. ▶ Vs. Carolina (Nov. 10): Started at LG and played all 68 snaps, helping the offense rush for 163 yards and three TDs on 27 carries (6.0 avg.)... Cleared holes for Jones (13-93) and Williams (13-63), the first Green Bay duo to both rush for 60-plus yards on 15 or fewer carries since RB Paul Ott Carruth and FB Gerry Ellis did so vs. Minnesota on Dec. 7, 1986...Blocked for Jones as he scored three rushing TDs, his second game on the season with three-plus rushing TDs as he became the first Packer to do so since FB Jim Taylor in 1962...Part of a line that allowed only two sacks to a Carolina defense that entered the game ranked No. 1 in the league in sacks.
- ► At San Francisco (Nov. 24): Started at LG and played all 80 snaps. ► At N.Y. Giants (Dec. 1): Started at LG and played all 67 snaps as the line did not allow a sack and protected Rodgers as he threw for 243 yards and four TDs on 21-of-33 passing.
- ►Vs. Washington (Dec. 8): Started at LG and played all 62 snaps, helping to clear the way for the Packers' 174 yards rushing on 28 carries (8.4), highlighted by Jones' 134 yards and a TD on just 16 attempts (8.4 avg.).
- ►Vs. Chicago (Dec. 15): Started at LG and played all 59 snaps...Was part of a line that allowed just one sack on the afternoon.
- ▶At Minnesota (Dec. 23): Started at LG and played all 77 snaps, helping to clear the way as the Packers posted season highs for rushing yards (184 yards on 32 carries, 5.8 avg.) and time of possession (37:32)... Blocked for Jones as he registered a career-high 154 rushing yards and two TDs on 23 carries (6.7 avg.).
- ▶ At Detroit (Dec. 29): Started at LG and played all 86 snaps, helping the Packers rack up 432 total yards as they featured a 300-yard passer (Rodgers, 323) and a 100-yard rusher (Jones, 100) for the first time on the season...Part of a line that allowed just one sack of Rodgers on the afternoon, the third time in five games that the Packers allowed zero sacks/one sack.

33 Aaron Jones, RB, 3rd Year, Texas-El Paso

- Since entering the NFL in 2017, ranks No. 3 in the league (min. 200 att.) among running backs with an average of 5.02 yards per carry. Is one of only three players in the NFL (Saints RB Alvin Kamara, Ravens RB Mark Ingram) to post 80-plus carries and average 4.5-plus yards per carry each of the last three seasons (2017-19).
- Ranked No. 1 in the league in yards per carry (5.47) in 2018, the first Packer to lead the league in the category since the NFL went to a 16-game

schedule in 1978.

 His average of 5.47 yards per carry last season was the second-best single-season mark in franchise history among Packers with 100-plus carries behind only FB Gerry Ellis (5.49 in 1985).

• Is the only RB in team history to post 75-plus carries with an average of 5.45 yards per carry or better in both of his first two seasons in the NFL. **2019 SEASON:** Started all 16 games and led the team with a career-high 1,084 yards rushing on 236 carries (4.6 avg.), the first 1,000-yard rusher for the Packers since RB Eddie Lacy in 2014...His 236 rushing attempts were the fewest carries needed by a 1,000-yard rusher for Green Bay since RB John Brockington in 1971 (1,105 yards on 216 carries)...Was tied with Titans RB Derrick Henry for the NFL lead in rushing TDs with 16, the first Packer to rank No. 1 in the the league in the category since FB Jim Taylor in 1962...His rushing-TD total ranks No. 2 in single-season franchise history behind only Taylor (19 in 1962)... Was tied with Panthers RB Christian McCaffrey for the league lead in total TDs with 19, tied for the second most in team history behind only RB Ahman Green's 20 in 2003...Became the first Packer since Taylor (1962) to lead the league in total TDs...Posted multiple rushing TDs a league-high five times, tied with Taylor (1962) for the most in a season in team history...Among players with 200-plus carries, ranked No. 7 in the league in yards per attempt... Was tied for No. 6 in the league with five 100-yard rushing games...Ranked No. 2 on the team with a career-high 49 receptions for a career-best 474 yards (9.7 avg.) and a career-best three TDs...Among running backs, ranked No. 8 in the league in receiving yards and tied for No. 8 in receiving TDs...Led the team and ranked No. 8 in the NFL with 1,558 yards from scrimmage, the most by a Packers RB since Lacy (1,566) in 2014...Joined Green (2003) as the only running backs in franchise history to post 1,500-plus yards from scrimmage and 19-plus TDs in a single season... Was named an alternate for the Pro Bowl.

►At Chicago (Sept. 5): Led the team with 39 rushing yards on 13 carries (3.0 avg.) and added one reception for 0 yards.

▶Vs. Minnesota (Sept. 15): Paced the team with 116 rushing yards on a career-high 23 carries (5.0 avg.)...Had a 15-yard run around the right end to the Minnesota 15 on Green Bay's opening drive to set up RB Jamaal Williams' 15-yard TD catch on a screen on the next play...On Green Bay's third drive, scored on a 2-yard run to give the Packers a 21-0 lead...Picked up six first downs on the ground and added four receptions for 34 yards (8.5 avg.), giving him 150 yards from scrimmage.

▶Vs. Denver (Sept. 22): Posted two rushing TDs as he recorded a rushing TD in his fifth straight home game, matching the longest streak in team history (Taylor, 1964; Green, 2003)...Scored on a 7-yard run up the middle with just under two minutes remaining in the first half and then scored on a 1-yard run early in the third quarter when he bounced it out to the right for the score...Finished with 19 yards rushing on 10 carries (1.9 avg.) and added a 4-yard reception.

▶Vs. Philadelphia (Sept. 26): Started and posted 21 yards and a TD on 13 carries (1.6 avg.) along with six catches for 37 yards (6.2 avg.)... Scored from 3 yards out on Green Bay's opening drive of the game, giving him a rushing TD in his sixth straight home game, the longest streak in franchise history as he surpassed Taylor and Green.

▶At Dallas (Oct. 6): Posted 182 yards from scrimmage (107 rushing, 75 receiving) and tied a single-game franchise record with four rushing TDs (18, 3, 5, 1), becoming the first Packer to do so since Dorsey Levens (Jan. 2, 2000, vs. Arizona)...Became just the fourth NFL player since 1950 to post 100-plus rushing yards, 75-plus receiving yards and four rushing TDs in a game as he joined Gale Sayers, Dub Jones and Shaun Alexander as the only players to accomplish that feat...Became the first NFL player to register four rushing TDs in a game against the Dallas Cowboys...Led the team with seven receptions for 75 yards receiving (10.7 avg.)...Matched his career highs with six carries of 10-plus yards (vs. Miami, Nov. 11, 2018) and three receptions of 10-plus yards (at Seattle, Nov. 15, 2018), setting a career high with nine plays from scrimmage of 10-plus yards, the most by a Packer since WR Javon Walker posted nine vs. Jacksonville on Dec. 19, 2004...Earned NFC Offensive Player of the Week honors for his performance, his first time winning the award, as he became the first Green

Bay RB to earn the honor since Lacy in 2014 (Week 12 at Minnesota).

▶Vs. Detroit (Oct. 14): Rushed for 47 yards on 11 carries (4.3 avg.) and caught four passes for 13 yards (3.3 avg.).

▶Vs. Oakland (Oct. 20): Led the team with 50 yards rushing on 12 carries (4.2 avg.) and was tied for the team lead with four receptions for 33 yards (8.3 avg.), highlighted by his 21-yard TD catch in the first quarter... On Green Bay's opening drive, came out of the backfield to make the TD catch in the end zone with LB Nicholas Morrow in coverage, making an adjustment at the last second before hauling in the reception...Had a key block on S Karl Joseph near midfield to help spring WR Marquez Valdes-Scantling on his 74-yard TD catch in the fourth quarter.

▶ At Kansas City (Oct. 27): Posted a career-high 159 receiving yards and two TDs on seven receptions (22.7 avg.), the second-most receiving yards in a game by a RB in franchise history behind only Andy Uram (174 yards, vs. Chicago Cardinals on Nov. 1, 1942)...Added 67 rushing yards on 13 carries (5.2 avg.), giving him a career-best 226 yards from scrimmage, the fourth-best single-game total in team annals and the best mark since Green's 227-yard game vs. Denver on Dec. 28, 2003...His average of 11.3 yards per touch set a single-game franchise mark among RBs with 200-plus yards from scrimmage...Joined Rams RB Todd Gurley (at Tennessee on Dec. 24, 2017) as the only NFL players since 1950 to have 65-plus rushing yards, 150-plus receiving yards, seven-plus receptions and two receiving TDs in a single game...Had two receptions of 50-plus yards, the first Green Bay RB to do so in a game since Paul Hornung at Baltimore on Dec. 12, 1965 (TD receptions of 65 and 50 yards)...Posted five receiving first downs, the most by a Green Bay RB since Green had five vs. Minnesota on Sept. 7, 2003...On the Packers' opening drive, came in motion and caught a quick flip from Rodgers before taking it in for a 4-yard TD...Later in the first quarter, was split out wide to the left and beat LB Anthony Hitchens down the sideline for a 50-yard catch to the Kansas City 10, setting up RB Jamaal Williams' 1-yard TD run two plays later... Earned NFC Offensive Player of the Week honors for his performance for the second time this season.

►At L.A. Chargers (Nov. 3): Started and led the team with 30 yards rushing on eight carries (3.8 avg.).

▶Vs. Carolina (Nov. 10): Started and led the team with 93 rushing yards and three TDs (5, 1, 13 yards) on just 13 carries (7.2 avg.)...It marked his second game of the season with three-plus rushing TDs (also Week 5 at Dallas) as he became the first Packer to have multiple games in a season with three-plus rushing TDs since Taylor (three games) in 1962... Had three runs of 10-plus yards, highlighted by his season-long 28-yard pickup on Green Bay's opening drive of the second half to the Carolina 25... Two plays later, scored on a 13-yard run, his third TD of the day, to give the Packers a 21-10 lead.

► At San Francisco (Nov. 24): Started and rushed for 38 yards on 13 carries (2.9 avg.).

► At N.Y. Giants (Dec. 1): Started and rushed for 18 yards on 11 carries (1.6 avg.) along with four receptions for 13 yards (3.3 avg.).

▶Vs. Washington (Dec. 8): Started and posted 134 yards rushing and a TD on just 16 carries (8.4 avg.), his second game since 2018 with 15-plus rushing attempts and an average of 8.3-plus yards per carry, tied with Titans RB Derrick Henry for No. 1 in the league over that span...Added a team-high 58 yards receiving on a team-best six catches (9.7 avg.), giving him his second game of the season with 190-plus yards from scrimmage on 25 or fewer touches, tied for the most in franchise history with Hutson (two in 1942)...Became the first Packer to post 130-plus rushing yards, an average of 8.3-plus yards per carry and 50-plus receiving yards in a game since Taylor did so at the Los Angeles Rams on Dec. 13, 1964... Scored on a 4-yard run up the middle to cap Green Bay's opening drive and later added his long run of the season on a 42-yard pickup early in the second quarter...Had a key reception midway through the fourth quarter, coming out of the slot and getting behind CB Fabian Moreau to make a 25-yard reception to the Green Bay 32 to convert a third-and-14.

▶Vs. Chicago (Dec. 15): Led the team with 51 rushing yards and two TDs on 13 carries (3.9 avg.), his fourth game on the season with multiple rushing TDs, the most by a Packer since Green had four in 2003...On Green

Bay's opening drive of the second half, bounced off a tackle attempt by CB Prince Amukamara near the line of scrimmage and then broke another tackle attempt by S Eddie Jackson near the goal line on his way to a 21-yard TD run...Scored again on the next drive, running up the middle and through a tackle attempt by DB Kevin Tolliver II for a 2-yard TD.

▶ At Minnesota (Dec. 23): Led the team with a career-best 154 rushing yards and two TDs on 23 carries (6.7 avg.), tied for his most carries in a game...It marked his fifth game on the season with multiple rushing TDs as he tied Taylor's single-season team mark set in 1962...Became the first player in franchise history and the 10th player in NFL history to register a 150-yard rushing game and a 150-yard receiving game in the same season...Late in the third quarter, bounced a run out to the left to find a crease on his way to the end zone for a 12-yard TD...With just under six minutes remaining in the game and the Packers leading, 17-10, took a handoff from Rodgers down the left sideline for a 56-yard TD, the longest TD run by a Packer since RB James Starks' 65-yarder vs. San Diego on Oct. 18, 2015... Finished with 109 yards rushing on 13 carries (8.4 avg.) in the second half, the most rushing yards by a Packer in a second half since Lacy registered 110 yards at Dallas on Dec. 15, 2013.

►At Detroit (Dec. 29): Led the team with 100 rushing yards on 25 attempts (4.0 avg.), his fifth 100-yard rushing game of the season...With under a minute remaining and the game tied at 20, caught a screen pass in the middle of the field from Rodgers near the 50 before taking it for a 31-yard gain down to the Detroit 20, helping set up K Mason Crosby's game-winning 33-yard FG as time expired.

96 Kingsley Keke, DL, Rookie, Texas A&M

- Played in all 52 games with 35 starts in his four seasons with the Aggies, recording 150 tackles (57 solo), 21 tackles for a loss, 12 sacks, seven passes defensed, three fumble recoveries and a forced fumble.
- Started all 13 games as a senior in 2018 and led the team with a careerhigh seven sacks. Ranked No. 2 on the team with a career-best 11 tackles for a loss.
- Helped the A&M defense finish No. 3 in the country in run defense in 2018 with an average of 95.2 yards allowed per game, the best mark posted by the Aggies since 1994 (92.4 ypg).
- Started all 13 contests as a junior in 2017 and registered a career-high 54 tackles (21 solo), 2½ tackles for a loss, a sack, two passes defensed and two fumble recoveries.

2019 SEASON: Played in 14 games and was inactive for two contests (healthy scratch)...Posted 11 tackles (seven solo) and a QB pressure.

- ► At Chicago (Sept. 5): Inactive (healthy scratch).
- ▶ Vs. Minnesota (Sept. 15): Inactive (healthy scratch).
- ►Vs. Denver (Sept. 22): Made his NFL debut, appearing on 12 snaps on defense.
- ▶Vs. Philadelphia (Sept. 26): Played seven snaps on defense.
- ►At Dallas (Oct. 6): Appeared on seven plays on defense and one on special teams.
- ▶Vs. Detroit (Oct. 14): Played two snaps on special teams.
- ►Vs. Oakland (Oct. 20): Appeared on seven plays on defense and two on special teams...Registered two tackles (both solo) on defense along with a QB pressure.
- ►At Kansas City (Oct. 27): Played two snaps on defense and one on special teams.
- ▶At L.A. Chargers (Nov. 3): Appeared on 11 plays on defense and one on special teams...Posted a career-high four tackles (one solo).
- ►Vs. Carolina (Nov. 10): Played 11 snaps on defense and registered a solo tackle.
- ►At San Francisco (Nov. 24): Appeared on eight plays on defense and recorded an assisted tackle.
- ►At N.Y. Giants (Dec. 1): Played 15 snaps on defense and posted a solo tackle.
- ►Vs. Washington (Dec. 8): Appeared on three plays on defense and registered a solo tackle.
- ▶Vs. Chicago (Dec. 15): Played seven snaps on defense.
- ► At Minnesota (Dec. 23): Appeared on one play on defense.
- ►At Detroit (Dec. 29): Played four snaps on defense and recorded a solo tackle.

20 Kevin King, CB, 3rd Year, Washington

Was inactive (shoulder) for one contest.

- In 2018, started all six games he appeared in during a season shortened by groin and hamstring injuries. Recorded 22 tackles (16 solo), a tackle for a loss, an interception, a fumble recovery and a pass defensed.
- Appeared in nine games with five starts as a rookie in 2017, registering 31 tackles (23 solo), a tackle for a loss and eight passes defensed before being placed on injured reserve (shoulder) on Dec. 6.
- Played in all 48 games with 35 starts in his four seasons at Washington and registered 165 tackles (107 solo), 8½ tackles for a loss, six interceptions, 28 passes defensed, two forced fumbles and two fumble recoveries. Earned honorable mention All-Pacific-12 recognition as a junior and senior. **2019 SEASON:** Appeared in 15 games with 14 starts and posted a career-best 59 tackles (45 solo), a sack, a team-leading and career-high five interceptions, and a career-best 18 passes defensed (No. 2 on the team)...Was tied for No. 4 in the league in interceptions...His five INTs were

the most by a Packer since S Ha Ha Clinton-Dix registered five in 2016...

- ▶ At Chicago (Sept. 5): Appeared on 42 plays on defense and posted five tackles (all solo), a sack and a pass defensed...On the first play of the second quarter, nearly intercepted a QB Mitchell Trubisky pass intended for WR Cordarrelle Patterson on third down, breaking up the pass to force a punt...Posted his first career sack when he tripped up Trubisky as he scrambled toward the sideline for a 2-yard loss with less than a minute remaining in the first half.
- ▶Vs. Minnesota (Sept. 15): Started and played 64 of 65 snaps, finishing with two assisted tackles and an interception...With just over five minutes remaining in the game and the Packers holding a 21-16 lead, made a leaping interception of a QB Kirk Cousins pass intended for WR Stefon Diggs in the back of the end zone on a first-and-goal play from the 8.
- ►Vs. Denver (Sept. 22): Started and played 68 of 73 snaps, matching his career high with eight tackles (career-high eight solo).
- ▶Vs. Philadelphia (Sept. 26): Started and played 55 of 62 snaps before departing the game in the fourth quarter (groin)...Led the team with a career-best four passes defensed and added a solo tackle.
- ▶ At Dallas (Oct. 6): Started and played 37 snaps despite being limited during the week due to a groin injury, leading the secondary with six tackles (five solo) along with an interception, a forced fumble and two passes defensed...Early in the second quarter, drilled WR Tavon Austin at the end of his 14-yard run, forcing a fumble that Austin recovered...Midway through the third quarter, broke up QB Dak Prescott's pass over the middle intended for WR Michael Gallup, nearly interepting the pass...Posted an interception with just under 10:30 remaining in the fourth quarter, blanketing Gallup in coverage before picking Prescott off at the Dallas 44 and returning it 15 yards to the Dallas 29 to help set up a Mason Crosby FG that extended the Packers' lead to 34-17.
- ▶Vs. Detroit (Oct. 14): Started and played 58 of 59 snaps, finishing with four tackles (two solo) and a pass defensed...Midway through the third quarter, broke up a third-down pass from QB Matthew Stafford intended for WR Kenny Golladay near the end zone to force the Lions to settle for a field goal.
- ▶Vs. Oakland (Oct. 20): Started and played 58 of 62 snaps, posting five tackles (one solo) and an interception...Midway through the fourth quarter, made a leaping interception in the end zone on a QB Derek Carr pass intended for TE Darren Waller, a turnover that led to seven points with QB Aaron Rodgers finding WR Marquez Valdes-Scantling for a 74-yard TD pass three plays later.
- ► At Kansas City (Oct. 27): Started and played all 59 snaps, recording four tackles (all solo).
- ►At L.A. Chargers (Nov. 3): Started, but was limited to just 20 snaps on the afternoon...Registered two tackles (both solo), including one tackle for a loss, and a pass defensed.
- ▶Vs. Carolina (Nov. 10): Started and played all 73 snaps, finishing with six tackles (five solo), a tackle for a loss and a team-high three passes defensed...On Carolina's opening drive, brought down CB Curtis Samuel near the sideline after he made a 3-yard catch on third-and-6...Midway through the second quarter, brought down WR DJ Moore for a 1-yard loss

on a screen pass...Broke up a QB Kyle Allen pass intended for Moore in the third quarter that was deflected at the line by DL Montravius Adams...On the Panthers' final drive with the Packers leading, 24-16, made a leaping deflection of an Allen pass intended for Moore in the end zone with just over a minute remaining.

►At San Francisco (Nov. 24): Started and played 34 of 48 snaps, posting four tackles (three solo).

▶ At N.Y. Giants (Dec. 1): Started and played 48 of 67 snaps, recording two tackles (both solo), an interception and two passes defensed... Early in the second quarter, turned at just the right time to make an interception of a QB Daniel Jones pass intended for WR Darius Slayton, returning the pick 11 yards to the Green Bay 47.

▶ Vs. Washington (Dec. 8): Inactive (shoulder).

►Vs. Chicago (Dec. 15): Returned to action and appeared on all 84 snaps, posting two tackles (both solo).

▶ At Minnesota (Dec. 23): Started and played all 54 snaps, finishing with five tackles (three solo), a tackle for a loss and an interception...With the Packers trailing, 17-9, midway through the third quarter, made a leaping interception of a Cousins deep pass intended for Diggs at the Green Bay 8, returning it 39 yards to the Green Bay 47, the longest INT return of his career and the longest by a Packer since CB Damarious Randall's 44-yarder vs. Detroit on Sept. 25, 2016...Early in the fourth quarter, came up to tackle TE Irv Smith Jr. on a pass in the flat for a 1-yard loss...Helped to limit the WR duo of Diggs and Adam Thielen to a combined three catches for 57 yards (19.0 avg.) and a TD.

►At Detroit (Dec. 29): Started and played 58 of 60 snaps, recording three tackles (two solo) and a pass defensed...Midway through the second quarter, broke up a pass from QB David Blough intended for TE Logan Thomas.

16 Jake Kumerow, WR, 2nd Year, Wisconsin-Whitewater

- Appeared in five games for the Packers in 2018, including a pair of starts (Weeks 16-17) that saw him record six receptions for 87 yards (14.5 avg.), highlighted by a 49-yard TD catch at the N.Y. Jets in Week 16.
- Spent the first 12 weeks of the 2018 season on injured reserve due to a shoulder injury he sustained on an 82-yard TD catch vs. Pittsburgh in the preseason.
- Entered the NFL with the Cincinnati Bengals as an undrafted free agent in 2015 and spent the entire season and the first 16 weeks of the 2016 season on Cincinnati's practice squad before being elevated to the active roster for the season finale.

2019 SEASON: Appeared in 14 games with four starts, seeing time on offense and special teams...Registered 12 receptions for 219 yards (18.3 avg.) and a TD...Among players with 10-plus receptions this season, ranked No. 5 in the league in yards per catch...Added four tackles on special teams...Was inactive for two contests (shoulder).

►At Chicago (Sept. 5): Appeared on one play on offense and 12 on special teams.

►Vs. Minnesota (Sept. 15): Played six snaps on offense and five on special teams...Posted a 12-yard reception.

▶ Vs. Denver (Sept. 22): Inactive (shoulder).

▶ Vs. Philadelphia (Sept. 26): Inactive (shoulder).

►At Dallas (Oct. 6): Started and played 50 snaps on offense, posting a 9-yard reception late in the third quarter down to the Dallas 1 to set up an Aaron Jones TD run on the next play.

►Vs. Detroit (Oct. 14): Started and appeared on a season-high 65 snaps, hauling in two passes for 17 yards (8.5 avg.)...His catches came on back-to-back plays in the second quarter, including a 7-yarder to convert a third-and-6.

▶Vs. Oakland (Oct. 20): Started and played 43 snaps, hauling in two passes for 54 yards (27.0 avg.), highlighted by his 37-yard TD grab at the end of the first half...Beat CB Daryl Worley down the sideline and hauled in the pass from QB Aaron Rodgers near the Oakland 10-yard line before keeping his feet in bounds and extending the ball to the pylon for the TD.

► At Kansas City (Oct. 27): Played 35 snaps and caught two passes for 48 yards (24.0 avg.), highlighted by a 34-yard grab in the first quarter...

On Green Bay's opening drive, made a diving catch for 34 yards down to the Kansas City 11 with S Daniel Sorensen in tight coverage to convert a third-and-9.

►At L.A. Chargers (Nov. 3): Played 13 snaps on offense and 10 on special teams...Posted a tackle on special teams.

►Vs. Carolina (Nov. 10): Played 23 snaps on offense and caught two passes for 23 yards (11.5 avg.)...Also appeared on 10 plays on special teams and registered a tackle.

►At San Francisco (Nov. 24): Appeared on 22 plays on offense and 12 on special teams.

► At N.Y. Giants (Dec. 1): Started and played 14 snaps on offense along with 11 snaps on special teams...Recorded a tackle on special teams.

►Vs. Washington (Dec. 8): Played seven snaps on offense and 13 on special teams...Made a key block on S Landon Collins to help spring Jones on his season-long 42-yard run in the second quarter.

►Vs. Chicago (Dec. 15): Played 11 snaps on offense and 10 on special teams...Midway through the third quarter on third-and-4, got past CB Kyle Fuller to make the catch from Rodgers before making S Ha Ha Clinton-Dix miss as he took it down the sideline for a 49-yard gain to the Chicago 11... It matched the longest reception of his career (49-yard TD at the N.Y. Jets on Dec. 23, 2018)...Added a tackle on special teams.

►At Minnesota (Dec. 23): Appeared on 28 plays on offense and 13 on special teams.

►At Detroit (Dec. 29): Played 17 snaps on offense and 13 on special teams, posting a 7-yard reception.

95 Tyler Lancaster, DL, 2nd Year, Northwestern

- Started his rookie season on Green Bay's practice squad before being signed to the active roster on Oct. 6. Played in the final 12 games with his five starts coming in the final six weeks of the season, posting 33 tackles (21 solo), a tackle for a loss, four QB pressures and two QB hits.
- Started and played a career-high 51 snaps on defense in Week 15 at Chicago, leading the team with a career-high 10 tackles (six solo).
- Played in 40 games over four seasons at Northwestern, starting the final 39 contests for the Wildcats. Racked up 101 tackles (46 solo), 18½ tackles for a loss, 3½ sacks, three passes defensed and two forced fumbles.

2019 SEASON: Appeared in all 16 games with 10 starts and posted 36 tackles (19 solo), 1½ sacks, four tackles for a loss, a forced fumble, a fumble recovery, a QB hit and three QB pressures.

► At Chicago (Sept. 5): Played 14 snaps on defense.

►Vs. Minnesota (Sept. 15): Appeared on 32 plays on defense and seven on special teams...Recorded a solo tackle on defense.

►Vs. Denver (Sept. 22): Started at DE in place of an injured Montravius Adams (shoulder) and played 38 snaps, recording eight tackles (four solo), including a tackle for a loss.

► Vs. Philadelphia (Sept. 26): Started at DE and played 30 snaps, posting two tackles (both assisted).

► At Dallas (Oct. 6): Started at DE and appeared on 16 defensive plays, recording two tackles (one solo).

►Vs. Detroit (Oct. 14): Started at DE and played 58 snaps, posting two assisted tackles and a QB pressure.

►Vs. Oakland (Oct. 20): Started at DE and played 33 snaps, recording three tackles (two solo) and a QB pressure.

▶ At Kansas City (Oct. 27): Played just 11 snaps on defense, but had one of the key plays of the game late in the third quarter when he posted his first career forced fumble and his first career fumble recovery...With the game tied at 17 and the Chiefs taking over at their own 25-yard line, punched the ball out from RB LeSean McCoy on a run up the middle, a fumble that he also recovered at the Kansas City 27, field position that the Packers would use to go ahead five plays later on a 3-yard TD pass from QB Aaron Rodgers to RB Jamaal Williams...Added an assisted tackle.

▶ At L.A. Chargers (Nov. 3): Started and appeared on 29 plays on defense...On the Chargers' opening drive on second-and-goal from the 9, fought off a block from C Scott Quessenberry to get to QB Philip Rivers for a shared 2-yard sack with LB Za'Darius Smith, the first sack of his career.

▶Vs. Carolina (Nov. 10): Started at DE and played 19 snaps on

defense, posting two tackles (one solo), a sack and a QB hit...Late in the third quarter, shed a block from LG Greg Van Roten to bring down QB Kyle Allen for an 8-yard loss, the first full sack of his career.

- ► At San Francisco (Nov. 24): Started at DE and played 21 snaps.
- ►At N.Y. Giants (Dec. 1): Played 23 snaps on defense and registered two tackles (one solo).
- ►Vs. Washington (Dec. 8): Started at DE and appeared on 23 plays, recording seven tackles (four solo), including a stop of RB Adrian Peterson for a 1-yard loss on a run early in the second quarter.
- ►Vs. Chicago (Dec. 15): Appeared on 20 plays on defense and registered four tackles (all solo).
- ►At Minnesota (Dec. 23): Started at DE and played 22 snaps, posting a solo tackle and a QB pressure.
- ►At Detroit (Dec. 29): Played 24 snaps on defense.

13 Allen Lazard, WR, 1st Year, Iowa State

- Played in one game for the Packers last season and registered a 7-yard catch. Was signed to Green Bay's active roster from the Jacksonville Jaguars' practice squad on Dec. 18 after spending the first 15 weeks of the season on Jacksonville's practice squad.
- Entered the NFL as an undrafted free agent with the Jacksonville Jaguars in May 2018.
- Appeared in 48 games at Iowa State, finishing as the school's career leader in receptions (241), receiving yards (3,360) and 100-yard receiving games (12). Earned first-team All-Big 12 honors in 2016 and 2017.
- **2019 SEASON:** Appeared in all 16 games with three starts and caught 35 passes for 477 yards (13.6 avg.) and three TDs...Ranked No. 2 on the team in receiving yards...Had one carry for 21 yards...Was tied for No. 3 on the team with seven tackles on special teams.
- ▶ At Chicago (Sept. 5): Appeared on 10 plays on special teams.
- ►Vs. Minnesota (Sept. 15): Played one snap on offense and nine on special teams.
- ►Vs. Denver (Sept. 22): Appeared on five snaps on offense and 12 on special teams.
- ►Vs. Philadelphia (Sept. 26): Played 14 snaps on offense and 13 on special teams.
- ►At Dallas (Oct. 6): Appeared on 17 plays on special teams and one on offense...Posted a tackle on special teams.
- ▶Vs. Detroit (Oct. 14): Saw his most significant action of the season, leading the team with four receptions for 65 yards (16.3 avg.) and a TD, with all of his catches coming in the fourth quarter...With just over nine minutes remaining in the game, made a 35-yard TD catch with CB Justin Coleman in tight coverage, hauling in the pass from QB Aaron Rodgers in the end zone for his first NFL touchdown...Added three receptions (12, 3, 15) on the Packers' game-winning drive, with the 12- and 15-yarders picking up first downs...Added a tackle on special teams.
- ▶Vs. Oakland (Oct. 20): Made his first career start, opening the game as the Packers started with three WRs, and played 51 snaps...Caught three passes for 42 yards (14.0 avg.), highlighted by a leaping 26-yard reception over CB Daryl Worley in the third quarter down to the Oakland 3-yard line, setting up a TD pass from QB Aaron Rodgers to TE Jimmy Graham on the next play.
- ► At Kansas City (Oct. 27): Played 46 snaps on offense and caught a career-high five passes for 42 yards (8.4 avg.).
- ►At L.A. Chargers (Nov. 3): Appeared on 25 plays on offense and posted a team-high 44 yards receiving on three catches (14.7 avg.)... Added a career-best two tackles on special teams.
- ▶Vs. Carolina (Nov. 10): Played 30 snaps on offense and 11 on special teams, posting three receptions for 27 yards (9.0 avg.), his fifth straight game with three-plus catches...With just under five minutes remaining in the first quarter, made a diving catch over the middle to pick up 19 yards to the Carolina 20 on third-and-9...Added a tackle on special teams.
- ►At San Francisco (Nov. 24): Played 52 snaps on offense and nine on special teams...Registered a 7-yard reception and picked up 21 yards on an end around early in the second quarter on the first carry of his career.
- ▶ At N.Y. Giants (Dec. 1): Played 37 snaps and posted the first 100-

yard receiving outing of his career, pacing the team with a career-high 103 yards and a TD on three receptions (34.3 avg.)...Became the first Packer to post three receptions of 20-plus yards in a game this season... On Green Bay's second play from scrimmage, came in motion and beat CB Janoris Jenkins to make a sliding catch at the New York 22 for a careerlong 43-yard catch...Capped off Green Bay's second drive with a 37-yard TD catch, beating S Antoine Bethea to make the grab in the end zone...On the opening drive of the second half, found an opening over the middle to make a 23-yard grab...Also tied for the team lead with two tackles on special teams.

- ►Vs. Washington (Dec. 8): Played 34 snaps and caught two passes for 19 yards (9.5 avg.), including a 17-yard catch over the middle late in the first half on a third-and-8.
- ►Vs. Chicago (Dec. 15): Played 46 snaps and posted two receptions for 14 yards (7.0 avg.).
- ► At Minnesota (Dec. 23): Started and played 58 of 77 snaps, ranking No. 2 on the team with five receptions for 45 yards (9.0 avg.) as he tied his single-game career high for catches.
- ▶ At Detroit (Dec. 29): Started and played 67 of 88 snaps, ranking No. 2 on the team with 69 receiving yards on four receptions (17.3 avg.)... Midway through the third quarter, came across the field to make a diving catch near the sideline with CB Darius Slay in coverage for an 18-yard pickup to the Detroit 45...With 5:19 remaining in the contest and the Packers trailing, 20-13, made a leaping catch over Slay down the middle of the field for a 28-yard TD to tie the game.

79 John Leglue, T, Rookie, Tulane

- Was originally signed by the Denver Broncos as an undrafted free agent in 2019 before joining the New Orleans' Saints practice squad after training camp.
- Saw action in 49 games with 38 starts at Tulane (15 at right tackle, 13 at right guard, nine at center and one at left tackle).
- **2019 SEASON:** Was signed by Green Bay off of the Saints' practice squad on Dec. 21...Was inactive for two contests (healthy scratch in Weeks 16-17)...Spent the first 14 games of the season on the Saints' practice squad.

89 Marcedes Lewis, TE, 14th Year, UCLA

- Has played in 202 games since entering the NFL in 2006, the second most among tight ends over that span behind only Jason Witten (208).
- Is one of only nine tight ends in NFL history to play in 200-plus regularseason games and post 350-plus receptions.
- Appeared in 170 contests for the Jacksonville Jaguars during his 12 seasons with the team (2006-17), the third most in franchise history. Played in either 15 or 16 regular-season games in nine of his seasons in Jacksonville.
- Finished his career with the Jaguars ranked No. 3 in team history in receiving yards (4,502) and receptions (375) and No. 2 in receiving TDs (33), tops among tight ends in all three categories.
- Was named to the Pro Bowl in 2010, the first tight end in team history to be honored, after posting career highs in receptions (58), receiving yards (700) and receiving TDs (10).
- **2019 SEASON:** Played in all 16 games for the eighth time in his career with 11 starts and posted 15 receptions for 156 yards (10.4 avg.) and a TD.
- ►At Chicago (Sept. 5): Started and played 34 snaps, hauling in two passes for 14 yards (7.0 avg.).
- ►Vs. Minnesota (Sept. 15): Started and appeared on 31 plays, helping block for the Packers' 144 rushing yards on 33 attempts (4.4 avg.).
- ►Vs. Denver (Sept. 22): Started and played 31 snaps, posting a 19-yard reception on Green Bay's opening drive of the game to the Denver 44.
- ►Vs. Philadelphia (Sept. 26): Played 18 snaps and caught two passes for 19 yards (9.5 avg.).
- ►At Dallas (Oct. 6): Appeared on 34 plays on offense and posted two receptions for 17 yards (8.5 avg.).
- ▶Vs. Detroit (Oct. 14): Played 29 snaps and caught two passes for

50 yards (25.0 avg.), a pair of 25-yard grabs...lt marked the first time he had posted two receptions of 25-plus yards in a game since Dec. 29, 2013 (at Indianapolis) when he played for the Jacksonville Jaguars...Early in the third quarter, got behind S Tavon Wilson to make a diving grab to the Detroit 38...Early in the fourth quarter, turned his route up the field and beat LB Jahlani Tavai down the sideline as he hauled in the 25-yard pass from a scrambling Aaron Rodgers to the Detroit 45.

►Vs. Oakland (Oct. 20): Started, appearing on 24 plays on offense and seven on special teams.

►At Kansas City (Oct. 27): Started and played 43 snaps, posting an 11-yard reception.

►At L.A. Chargers (Nov. 3): Played 19 snaps on offense and one on special teams.

►Vs. Carolina (Nov. 10): Started and played 38 snaps, helping to clear holes for the Packers' 163 rushing yards and three TDs on 27 carries (6.0 avg.).

►At San Francisco (Nov. 24): Started and played 28 snaps.

►At N.Y. Giants (Dec. 1): Started and played 27 snaps, posting his first TD in a Green Bay uniform...Midway through the fourth quarter, hauled in a 1-yard pass from QB Aaron Rodgers for the score with LB Deone Bucannon in coverage.

►Vs. Washington (Dec. 8): Started and played 39 snaps, making a 5-yard catch and helping to block for Green Bay's 174 yards rushing on just 28 carries (6.2 avg.).

►Vs. Chicago (Dec. 15): Started and played 32 snaps in his 200th career regular-season game...Posted a 6-yard reception.

►At Minnesota (Dec. 23): Started and played 41 snaps, catching one pass for 2 yards and helping to clear the way for the Packers' season-high 184 rushing yards on 32 carries (5.8 avg.).

►At Detroit (Dec. 29): Played 32 snaps and posted a 12-yard reception

70 Alex Light, T/G, 2nd Year, Richmond

- Played in three games as a rookie in 2018, seeing limited action on offense and special teams. Was inactive for 12 games (healthy scratch) and was on the reserve/suspended list for one contest.
- Saw his most significant action vs. Detroit (Dec. 30), appearing on 23 snaps at right guard in the second half.
- Started 38 of 44 games played in four seasons (2014-17) for Richmond. Was a first-team All-Colonial Athletic Association honoree as a senior in 2017

2019 SEASON: Played in 13 games, seeing time on offense and special teams...Was inactive (healthy scratch) for three contests.

► At Chicago (Sept. 5): Inactive (healthy scratch).

▶Vs. Minnesota (Sept. 15): Played three snaps on special teams.

▶Vs. Denver (Sept. 22): Appeared on six plays on special teams.

▶Vs. Philadelphia (Sept. 26): Saw the most significant action of his career to that point on offense, appearing on the final 51 snaps at RT after starting T Bryan Bulaga departed the game in the second quarter due to a shoulder injury...Helped to protect QB Aaron Rodgers as he threw for 422 yards and two TDs on 34-of-53 passing while only being sacked once on the evening...Part of an offense that registered season highs for total net yards (491) and first downs (31).

►At Dallas (Oct. 6): Appeared on two plays on offense as an extra lineman and six plays on special teams.

►Vs. Detroit (Oct. 14): Played seven snaps on special teams and appeared on one play on offense as an extra lineman.

►Vs. Oakland (Oct. 20): Took over at RT for Bulaga for the final six snaps of the game with the Packers holding a 42-17 lead.

►At Kansas City (Oct. 27): Played 16 snaps on offense, taking over for injured LT David Bakhtiari for three snaps midway through the third quarter and then for an injured Bulaga at RT for the final 13 plays.

► At L.A. Chargers (Nov. 3): Appeared on one play on special teams. ► Vs. Carolina (Nov. 10): Played five snaps on special teams.

At Can Francisco (New Od). Played a correct high 71 or

►At San Francisco (Nov. 24): Played a career-high 71 snaps on offense, taking over at RT for Bulaga (knee) on the third series of the game.

► At N.Y. Giants (Dec. 1): Took over at RT for the final three snaps of the game with the Packers running out the clock...Also appeared on five plays on special teams.

►Vs. Washington (Dec. 8): Played the final two snaps of the game at RT as the Packers took a knee to run out the block...Also appeared on four plays on special teams.

▶Vs. Chicago (Dec. 15): Appeared on three plays on special teams.

► At Minnesota (Dec. 23): Inactive (healthy scratch).

► At Detroit (Dec. 29): Inactive (healthy scratch).

63 Corey Linsley, C, 6th Year, Ohio State

- Has started at center in all 86 contests he played in since entering the league in 2014.
- Was the only player on offense to play every snap for the Packers in 2018, the third time in his career that he played 100 percent of the offensive snaps in a season (2014, 2017).
- Has helped the offense average 4.49 yards per carry from 2014-19, which ranked No. 4 in the league over that span.
- Started all 16 games in 2018 and was named a Pro Bowl alternate for the first time in his career as he helped the Packers rank No. 2 in the NFL in yards per carry (5.01) and giveaways (15) and No. 1 in rushing first-down percentage (29.4).
- Started every game in 2014, becoming the first rookie center to open every game for the Packers since the league went to a 16-game schedule in 1978. Was named to the PFWA's All-Rookie team, the first Green Bay center to be honored since its inception in 1974.

2019 SEASON: Started all 16 games at C for the fourth time in his career...Part of an offense that ranked No. 2 in the league in giveaways (13, tied single-season franchise record), No. 1 in zero-turnover games (team-record nine) and No. 8 in red-zone TD percentage (64.0)...Helped the offense register 18 rushing TDs on the season (tied for No. 7 in the NFL), the most by the Packers since 2009 (20)...Part of a line that helped the Packers register 10 games with two or fewer sacks, tied for No. 9 in the NFL.

► At Chicago (Sept. 5): Started at C and played all 64 snaps, helping to protect QB Aaron Rodgers as he connected on 18 of 30 passes for 203 yards and a TD with no INTs for a 91.4 rating.

▶Vs. Minnesota (Sept. 15): Started at C and played all 74 snaps, helping the offense rack up 144 yards on the ground on 33 attempts (4.4 avg.), highlighted by RB Aaron Jones' 116 yards and a TD on 23 carries (5.0 avg.).

▶Vs. Denver (Sept. 22): Started at C and appeared on all 57 snaps, helping the Packers post their first game with zero sacks allowed since Nov. 28, 2016, at Philadelphia...Helped provide time for Rodgers to complete 17 of 29 passes for 235 yards and a TD for a 96.2 rating.

▶Vs. Philadelphia (Sept. 26): Started at C and played all 81 snaps, helping to protect Rodgers as he threw for 422 yards and two TDs on 34-of-53 passing...Part of an offense that registered season highs for total net yards (491) and first downs (31)...Part of a line that allowed one sack/zero sacks in back-to-back games for the first time since a three-game streak in 2016 (Weeks 12-14).

► At Dallas (Oct. 6): Started at C, but departed the game after 19 snaps due to a concussion sustained on the third offensive series, the first time he had missed a regular-season snap since Week 15 of 2016 at Chicago (missed one snap due to an equipment issue).

▶Vs. Detroit (Oct. 14): Started at C and played all 74 snaps, helping to clear the way for the offense to rack up a season-high 170 rushing yards on 29 carries (5.9 avg.), highlighted by RB Jamaal Williams' 104 yards on 14 attempts (7.4 avg.), the fewest carries needed by a Packer in a 100-yard rushing game since RB James Starks (10-112) vs. San Diego on Oct. 18, 2015.

▶Vs. Oakland (Oct. 20): Started at C and played 54 of 60 snaps, coming out of the game for the final two series with the Packers holding a 42-17 lead...Helped the offense register 481 total yards, highlighted by Rodgers' season-high 429 passing yards and five TDs with no INTs on 25-of-31 passing as he set a single-game franchise record with a perfect

158.3 passer rating...Part of a line that allowed just one sack, giving the Packers a streak of six consecutive games with two or fewer sacks allowed, the longest single-season streak by Green Bay since a 10-game streak in 2007.

▶At Kansas City (Oct. 27): Started at C and played all 69 snaps, helping to protect Rodgers as he threw for 305 yards and three TDs with no INTs on 23-of-33 passing for a 129.0 rating...Also blocked for Jones, who racked up a career-best 226 yards from scrimmage (67 rushing, 159 receiving), the fourth-best mark in team history and the top total since RB Ahman Green registered 227 scrimmage yards vs. Denver on Dec. 28, 2003

► At L.A. Chargers (Nov. 3): Started at C and played all 54 snaps.

▶Vs. Carolina (Nov. 10): Started at C and played all 68 snaps, helping the offense rush for 163 yards and three TDs on 27 carries (6.0 avg.)... Cleared holes for Jones (13-93) and Williams (13-63), the first Green Bay duo to both rush for 60-plus yards on 15 or fewer carries since RB Paul Ott Carruth and FB Gerry Ellis did so vs. Minnesota on Dec. 7, 1986...Blocked for Jones as he scored three rushing TDs, his second game on the season with three-plus rushing TDs as he became the first Packer to do so since FB Jim Taylor in 1962...Part of a line that allowed only two sacks to a Carolina defense that entered the game ranked No. 1 in the league in sacks.

► At San Francisco (Nov. 24): Started at C and played all 80 snaps. ► At N.Y. Giants (Dec. 1): Started at C and played all 67 snaps as the line did not allow a sack and protected Rodgers as he threw for 243 yards and four TDs on 21-of-33 passing.

▶Vs. Washington (Dec. 8): Started at C and played all 62 snaps, helping to clear the way for the Packers' 174 yards rushing on 28 carries (8.4), highlighted by Jones' 134 yards and a TD on just 16 attempts (8.4 avg.).

►Vs. Chicago (Dec. 15): Started at C and played all 59 snaps...Was part of a line that allowed just one sack on the afternoon.

▶ At Minnesota (Dec. 23): Started at C and played all 77 snaps, helping to clear the way as the Packers posted season highs for rushing yards (184 yards on 32 carries, 5.8 avg.) and time of possession (37:32)...Blocked for Jones as he registered a career-high 154 rushing yards and two TDs on 23 carries (6.7 avg.).

►At Detroit (Dec. 29): Started at C, but departed the game due to a back injury early in the second quarter after playing 20 snaps, and did not return.

94 Dean Lowry, DL, 4th Year, Northwestern

- Has only missed one game in his career, appearing in 63 regular-season contests with 35 starts since entering the league in 2016.
- Saw action in all 16 games and made eight starts in 2018, setting career highs in tackles (57), solo tackles (39), sacks (three) and passes defensed (four) while also registering the first forced fumble of his career.
- Played in all 16 games with 11 starts in 2017 and registered 34 tackles (22 solo), two sacks, seven tackles for a loss, a fumble recovery for a touchdown, two passes defensed, eight QB hits and six QB pressures.
- Earned NFC Defensive Player of the Week honors vs. Tampa Bay (Week 13, 2017) after recording four tackles (all solo), a sack, a QB pressure, a QB hit and a fumble recovery he returned 62 yards for a touchdown. Became just the seventh Green Bay player (since 1982) to register a sack and a defensive TD in the same game.

2019 SEASON: Started all 16 games and recorded a career-high 62 tackles (33 solo), five tackles for a loss, an interception, two passes defensed, a fumble recovery, nine QB hits and 11 QB pressures.

► At Chicago (Sept. 5): Started at DE and played 47 snaps, finishing with four tackles (one solo) and a QB hit...Helped limit the Bears to just 46 rushing yards on 15 carries (3.1 avg.) with a long rush of 8 yards.

▶ Vs. Minnesota (Sept. 15): Started at DE and appeared on 43 plays, posting three tackles (one solo), a tackle for a loss, a fumble recovery, four QB pressures and a QB hit...In the third quarter, got his hands up to break up a QB Kirk Cousins pass intended for TE Irv Smith Jr.

►Vs. Denver (Sept. 22): Started at DE and played 45 snaps, finishing with a career-high nine tackles (five solo), three tackles for a loss and a QB hit.

►Vs. Philadelphia (Sept. 26): Started at DE and played 54 snaps, recording three tackles (all solo) and two QB hits.

►At Dallas (Oct. 6): Started at DE and played 32 snaps, posting two tackles (both solo), a QB hit and a QB pressure.

▶Vs. Detroit (Oct. 14): Started at DE and appeared on 42 plays, recording four tackles (all solo) and helping to limit the Lions to just 56 rushing yards on 20 carries (2.8 avg.) with a long run of 10 yards...Stopped RB Kerryon Johnson for no gain on a run late in the first quarter.

►Vs. Oakland (Oct. 20): Started at DE and played 48 snaps, recording two tackles (both solo).

►At Kansas City (Oct. 27): Started at DE and appeared on 38 plays, posting three tackles (two solo), two QB hits and a QB pressure.

►At L.A. Chargers (Nov. 3): Started at DE and played 41 snaps, finishing with three tackles (all assisted) and a QB hit.

►Vs. Carolina (Nov. 10): Started at DE and appeared on 35 plays, posting five tackles (three solo) and a QB pressure.

►At San Francisco (Nov. 24): Started at DE and played 27 snaps, recording two tackles (one solo) and a QB pressure.

▶ At N.Y. Giants (Dec. 1): Started at DE and played 42 snaps, finishing with six tackles (four solo) and a tackle for a loss...Early in the third quarter, stopped RB Saquon Barkley for a 2-yard loss on a run up the middle.

►Vs. Washington (Dec. 8): Started at DE and played 39 snaps, posting five tackles (one solo).

▶Vs. Chicago (Dec. 15): Started at DE and played 34 snaps, posting an assisted tackle, the first interception of his career and a QB pressure...With just over 6:30 remaining in the game, picked off QB Mitchell Trubisky's short pass intended for RB Tarik Cohen at the Chicago 40 and returned it 7 yards.

▶ At Minnesota (Dec. 23): Started at DE and played 31 snaps, tying for the lead on the defensive line with seven tackles (two solo) while adding a pass defensed and a QB pressure...Batted down a Cousins pass intended for WR Adam Thielen midway through the first quarter.

▶ At Detroit (Dec. 29): Started at DE and played 44 snaps, recording three tackles (two solo) and a QB pressure.

61 Cole Madison, G, 1st Year, Washington State

- Selected by the Packers in the fifth round (No. 138 overall) of the 2018 NFL Draft. Spent the 2018 season on the reserve/did not report list.
- Started all 47 games he appeared in for Washington State at right tackle, tied for the second-most starts in school history.
- Was a three-time All-Pacific-12 selection, earning second-team honors as a senior in 2017 and honorable mention as a junior and as a sophomore.
- Helped the Cougars rank in the top five in the country in passing offense in all four of his seasons, the lone FBS team to accomplish that feat from 2014-17, including No. 1 rankings in 2014-15.

2019 SEASON: Was inactive (healthy scratch) for the first 10 games... Was placed on injured reserve (knee) due to an injury sustained in practice on Nov. 20.

50 Blake Martinez, LB, 4th Year, Stanford

- Led the team in tackles both of the past two seasons (158 in 2017 and 147 in 2018), the first Packer to do so in back-to-back years since LB A.J. Hawk (2012-13).
- Has started all 36 games since 2017 and 45 of 49 games he has played in since entering the NFL in 2016.
- Finished No. 3 on the team with career-best five sacks in 2018, and was No. 3 on the team with 10 tackles for a loss.
- Played in 13 games with nine starts at ILB and ranked No. 5 on the team with 62 tackles (46 solo) as a rookie in 2016. Became the first Green Bay rookie to start on defense in Week 1 since LB Nick Perry in 2012.

2019 SEASON: Started all 16 games and led the team with 203 tackles (127 solo), setting the single-season franchise record for tackles (since 1975) as he eclipsed the previous high of 194 tackles by LB Nick Barnett in 2005...Became just the second player in franchise history (Barnett, 2003-05) to lead the team in tackles in three consecutive seasons...Added three sacks, six tackles for a loss, a forced fumble, an interception, three passes

defensed, five QB pressures and a QB hit...Led the team or tied for the team lead in tackles in 15 of 16 games this season...Posted a double-digit tackle total in 12 games on the season.

- ►At Chicago (Sept. 5): Started and played all 73 snaps, finishing with a team-high 13 tackles (six solo), two tackles for a loss, a sack and a QB pressure...On the Bears' opening drive, came up the middle to sack QB Mitchell Trubisky for a 6-yard loss on third down to force a punt...Late in the first half, brought down RB Mike Davis for a 1-yard loss on a third-down screen play to force a three-and-out.
- ►Vs. Minnesota (Sept. 15): Started and appeared on all 65 plays, posting a team-best 17 tackles (career-high 14 solo).
- ►Vs. Denver (Sept. 22): Started and played all 73 snaps, pacing the team with 15 tackles (10 solo), including two tackles for a loss...Late in the first half, came up to drill RB Royce Freeman for a 4-yard loss on a swing pass from QB Joe Flacco...Late in the fourth quarter, came up to tackle RB Phillip Lindsay for a 4-yard loss on a screen pass.
- ►Vs. Philadelphia (Sept. 26): Started and played all 62 snaps, pacing the team with 17 tackles (13 solo)...Stopped RB Miles Sanders for no gain on a second-quarter run.
- ►At Dallas (Oct. 6): Started and was one of only two defenders (S Adrian Amos) to play all 72 snaps...Led the team with 11 tackles (eight solo).
- ▶Vs. Detroit (Oct. 14): Started and played all 59 snaps, joining Amos as the only players on Green Bay's defense to do so...Registered six tackles (four solo) and helped to limit the Lions to just 56 rushing yards on 20 carries (2.8 avg.) with a long run of 10 yards.
- ▶Vs. Oakland (Oct. 20): Started and played all 62 snaps, one of four Green Bay defensive players to do so, and registered a career-high 20 tackles (10 solo) and a forced fumble...It marked the most tackles by a Packer in a game since LB Desmond Bishop registered 20 tackles vs. St. Louis on Oct. 16, 2011...Made a key play late in the first half, hitting QB Derek Carr on a scramble as he tried to extend the ball out to the pylon before Carr fumbled the ball out of bounds in the end zone to give Green Bay the ball at the 20.
- ▶At Kansas City (Oct. 27): Started and played all 59 snaps despite playing with a club cast on his injured hand, pacing the team with nine tackles (four solo).
- ►At L.A. Chargers (Nov. 3): Started and played 70 of 71 snaps, leaving the game for one play due to injury...Led the team with 13 tackles (eight solo).
- ►Vs. Carolina (Nov. 10): Started and appeared on all 73 plays, pacing the team with 12 tackles (eight solo).
- ►At San Francisco (Nov. 24): Started and played all 48 snaps, finishing with a team-high eight tackles (five solo) and a sack...On the final play of the first quarter, came through unblocked off the left end to sack QB Jimmy Garoppolo for a 7-yard sack on third down to force a San Francisco punt.
- ► At N.Y. Giants (Dec. 1): Started and played 59 of 67 snaps, leading the team with 11 tackles (seven solo).
- ▶Vs. Washington (Dec. 8): Started and played all 65 snaps, pacing the team with 16 tackles (10 solo) while adding a pass defensed...Broke up a short pass from QB Dwayne Haskins Jr. intended for WR Steven Sims Jr. in the second quarter.
- ►Vs. Chicago (Dec. 15): Started and played 81 of 84 snaps, finishing with a team-high 15 tackles (10 solo), a pass defensed and two QB pressures.
- ►At Minnesota (Dec. 23): Started and played all 54 snaps, tying for the team lead with eight tackles (four solo).
- ▶At Detroit (Dec. 29): Started and played all 60 snaps, pacing the team with 12 tackles (six solo) while adding a sack, an interception, a QB hit and a QB pressure...Midway through the fourth quarter, came on a blitz up the middle to bring down QB David Blough for a 7-yard sack...On the next play, intercepted Blough's deep pass over the middle intended for WR Chris Lacy and returned it 22 yards to the Green Bay 45, setting up the offense for a game-tying drive...Became the first Packers LB to register a sack and an interception in the same game since Nick Perry did so vs. Chicago on Oct. 20, 2016.

73 Yosh Nijman, T, Rookie, Virginia Tech

- · Signed by Green Bay as an undrafted free agent on May 3, 2019.
- Played in 45 games with 32 starts at Virginia Tech (2015-18), lining up as a starter at left tackle for two seasons (2016-17) before moving to right tackle as a senior.

2019 SEASON: Was placed on injured reserve (elbow/triceps) on Dec. 21 after sustaining an injury the previous day during practice...Was inactive (healthy scratch) for three games (Weeks 13-15)...Was signed to the active roster on Nov. 26 after spending the first 12 weeks of the season on Green Bay's practice squad.

62 Lucas Patrick, G, 3rd Year, Duke

- Appeared in a career-high 14 contests with a career-best four starts in 2018, opening two games at left guard and two at right guard.
- Played in 12 games with two starts in 2017, opening at LG in Week 4 vs. Chicago and at RG in Week 17 at Detroit.
- Spent the entire 2016 season on Green Bay's practice squad. Was originally signed by the Packers as an undrafted free agent on June 1, 2016, after participating in Green Bay's rookie camp that May on a tryout basis.
- **2019 SEASON:** Played in 14 games and was inactive (healthy scratch) for one contest...Dressed, but did not play in one game.
- ► At Chicago (Sept. 5): Appeared on two plays on special teams.
- ▶Vs. Minnesota (Sept. 15): Inactive (healthy scratch).
- ►Vs. Denver (Sept. 22): Played six snaps on special teams and one on offense as an extra lineman.
- ►Vs. Philadelphia (Sept. 26): Appeared on two plays on offense as an extra lineman and five on special teams.
- ▶At Dallas (Oct. 6): Saw his most significant action of the season, playing the final 55 snaps of the game at center after Corey Linsley departed after the third offensive series due to a concussion...Helped to clear the way for RB Aaron Jones' 182 yards from scrimmage (107 rushing, 75 receiving) along with four rushing TDs as Jones matched the single-game franchise record for rushing TDs...Helped the offense control the clock for 36:43, the Packers' top mark in a 60-minute game since Week 1 of 2017 vs. Seattle (39:13).
- ▶Vs. Detroit (Oct. 14): Appeared on seven plays on special teams.
- ►Vs. Oakland (Oct. 20): Took over at C for Linsley for the final six snaps of the game with the Packers holding a 42-17 lead.
- ► At Kansas City (Oct. 27): Played five snaps on special teams.
- ► At L.A. Chargers (Nov. 3): Appeared on one play on special teams. ► Vs. Carolina (Nov. 10): Played two snaps as an extra lineman and played five snaps on special teams.
- ▶ At San Francisco (Nov. 24): Dressed, but did not see any action.
- ►At N.Y. Giants (Dec. 1): Appeared on two plays on offense as an extra lineman and five snaps on special teams.
- ▶ Vs. Washington (Dec. 8): Took over at RG for the final two snaps of the game with the Packers taking a knee to run out the clock.
- ▶Vs. Chicago (Dec. 15): Played three snaps on special teams.
- ► At Minnesota (Dec. 23): Appeared on four plays on special teams.
- ▶ At Detroit (Dec. 29): Took over at C early in the second quarter for an injured Linsley (back) and played the final 68 snaps...Helped the Packers rack up 432 total yards as they featured a 300-yard passer (QB Aaron Rodgers, 323) and a 100-yard rusher (Jones, 100) for the first time on the season...Part of a line that allowed just one sack of Rodgers on the afternoon.

25 Will Redmond, S, 4th Year, Mississippi State

- Played in five games for the Packers in 2018, seeing time on defense and special teams, and posted one tackle on special teams.
- Originally selected by the San Francisco 49ers in the third round of the 2016 NFL Draft with the No. 68 overall selection. Spent his entire rookie season on injured reserve (knee) and the first eight games of the 2017 season on injured reserve (ankle).
- Spent time on the Kansas City Chiefs' practice squad in 2017.
- **2019 SEASON:** Appeared in 13 games with four starts and posted 30 tackles (23 solo) and a pass defensed...Was tied for the team lead with

nine tackles on special teams...Was inactive for three contests.

- ► At Chicago (Sept. 5): Played 17 snaps on special teams.
- ►Vs. Minnesota (Sept. 15): Appeared on 12 plays on defense and 16 on special teams.
- ►Vs. Denver (Sept. 22): Played 27 snaps on defense and recorded four tackles (two solo).
- ▶Vs. Philadelphia (Sept. 26): Made his first NFL start, opening as a third safety and appearing on 26 snaps on defense before departing the game (concussion)...Led the secondary with a career-high eight tackles (seven solo).
- ▶At Dallas (Oct. 6): Saw significant action, appearing on 55 of 72 snaps and posting five tackles (all solo), including a tackle for a loss... Midway through the third quarter, came up to bring down RB Ezekiel Elliott for a 2-yard loss on a first-down run at the Green Bay 7...Also led the team with a career-high three tackles on special teams, including a stop of WR Tavon Austin for a 1-yard loss on a first-quarter punt return.
- ▶Vs. Detroit (Oct. 14): Started and played 57 of 59 snaps, recording two tackles (one solo) and a pass defensed...With the Packers trailing, 22-20, broke up QB Matthew Stafford's deep pass intended for WR Marvin Jones midway through the fourth quarter.
- ▶Vs. Oakland (Oct. 20): Started and played all 62 snaps, one of four Green Bay defensive players to do so, and matched his career high with eight tackles (six solo)...Made a key tackle late in the first half, hustling down the middle of the field to trip up TE Darren Waller at the Green Bay 3...Two plays later, QB Derek Carr fumbled the ball out of bounds in the end zone for a touchback.
- ►At Kansas City (Oct. 27): Started as the third safety and played 10 snaps...Also appeared on 19 plays on special teams.
- ►At L.A. Chargers (Nov. 3): Played 22 snaps on defense and 17 on special teams...Recorded three tackles (two solo) on defense and led the team with three tackles on special teams, matching his career high.
- ►Vs. Carolina (Nov. 10): Played five snaps on defense and 12 on special teams...Registered a tackle on special teams.
- ►At San Francisco (Nov. 24): Inactive.
- ►At N.Y. Giants (Dec. 1): Inactive (foot).
- ►Vs. Washington (Dec. 8): Appeared on 16 plays on special teams and led the team with two tackles.
- ▶Vs. Chicago (Dec. 15): Played 17 snaps on special teams.
- ►At Minnesota (Dec. 23): Appeared on 11 plays on special teams before departing the game in the third quarter due to a hamstring injury, and did not return.
- ► At Detroit (Dec. 29): Inactive (hamstring).

12 Aaron Rodgers, QB, 15th Year, California

- Ranks No. 1 in NFL history (min. 1,500 attempts) in career passer rating (102.4), interception percentage (1.39) and TD/INT ratio (4.33, 364/84).
- Set an NFL single-season record in 2018 with his interception percentage of 0.34 (two INTs on 597 attempts), besting the previous mark held by Chiefs QB Damon Huard (0.41 in 2006). Also set a league record last season for consecutive passing attempts without an INT (402).
- Has posted eight seasons (2009, 2011-12, 2014-16, 2018-19) with 500-plus passing attempts and fewer than 10 INTs, the most in NFL history ahead of Patriots QB Tom Brady (six) and Falcons QB Matt Ryan (three). Has registered three seasons with 500-plus attempts and five or fewer INTs, the most in NFL history (three QBs with one in their careers).
- Has been named the NFL's Most Valuable Player by *The Associated Press* twice in his career (2011, 2014), one of only eight players in league history to win the award multiple times.
- Has been selected to the Pro Bowl in eight of the last 11 seasons (2009, 2011-12, 2014-16, 2018-19).
- Is the only quarterback in league history to record a 100-plus passer rating in six consecutive seasons (2009-14).
- Is one of only three QBs in NFL history with 40,000-plus passing yards and 3,000-plus rushing yards (Fran Tarkenton, John Elway).
- In 174 career regular-season starts (since 2008), has posted 60 games with 300-plus passing yards (No. 5 in the NFL over that span), 107 without

- an interception (No. 1, min. 15 attempts) and 90 with a 100-plus passer rating (No. 2).
- In the franchise record books, holds seven of the top eight single-season marks for passer rating (2009-14, 2016), four of the top six for passing TDs (2011-12, 2014, 2016), six of the top seven for completion percentage (2010-14, 2016) and five of the top seven for passing yards (2009, 2011, 2014, 2016, 2018).
- 2019 SEASON: Started all 16 games for the eighth time in his career and completed 353 of 569 passes (62.0 pct.) for 4,002 yards and 26 TDs with four INTs for a 95.4 rating... Was selected to his eighth career Pro Bowl, tied for the third-most selections in team history behind only QB Brett Favre and T Forrest Gregg (nine each)...It marked his second consecutive season with 4,000-plus passing vards, 25-plus passing TDs and four or fewer INTs, the only QB in NFL history to achieve those totals in a single season...Posted 25-plus TD passes for the 10th time in his career, tied for No. 6 in NFL history...Eclipsed the 4,000-yard passing mark for the eighth time in his career, further extending his franchise record (Favre, five)... Led the league in interception percentage (0.70) for the fourth time in his career, joining Sammy Baugh (five times) and Tom Brady (four times) as the only players in league history to lead the league in the category in four-plus seasons...Was tied for the league lead in zero-INT games (min. 15 att.) with 12...Was tied for No. 8 in the NFL in TD passes...Completed 12 passes of 40-plus yards on the season, which was tied for No. 4 in the NFL...Completed a pass of 25-plus yards to 11 different players on the season, tied for the most in a season in team history (1988 and 2018)... Rushed for 183 yards and a TD on 46 carries (4.0 avg.).
- ▶At Chicago (Sept. 5): Connected on 18 of 30 passes (60.0 pct.) for 203 yards and a TD with no INTs for a 91.4 rating...On Green Bay's first offensive play of the second quarter, found WR Marquez Valdes-Scantling on a deep pass down the middle of the field for a 47-yard gain to the Chicago 27...Three plays later, connected with TE Jimmy Graham for an 8-yard TD pass...Added 8 rushing yards on three carries (2.7 avg.).
- ▶Vs. Minnesota (Sept. 15): Completed 22 of 34 passes for 209 yards and two TDs with no INTs for a 101.2 rating...Posted a perfect 158.3 passer rating in the first quarter for the eighth time in his career as a starter, connecting on 9 of 10 passes for 134 yards and two TDs.
- ▶Vs. Denver (Sept. 22): Threw for 235 yards and a TD on 17-of-29 passing (58.6 pct.) for a 96.2 rating...It marked his seventh straight game without an INT at Lambeau Field as he brought his streak of passing attempts without an INT at home to 253...On Green Bay's opening drive, found Valdes-Scantling down the middle of the field for a 40-yard TD pass after the Broncos jumped offside.
- ▶Vs. Philadelphia (Sept. 26): Threw for a season-high 422 yards and two TDs with one INT on 34-of-53 passing (64.2 pct.) for a 93.4 rating...It marked his eighth career 400-yard game, further extending his franchise mark...Moved past Tarkenton (342) for No. 9 in NFL history for the most career TD passes on his TD throw to WR Geronimo Allison in the second quarter...Connected with Allison on a 19-yard TD over the middle with nine seconds remaining in the first half...Finished the first half with 241 passing yards and a TD on 16-of-22 passing (123.5 rating), his most passing yards in a first half since Dec. 24, 2016, vs. Minnesota (268)...Led the Packers with 46 rushing yards on five carries (9.2 avg.), picking up first downs on three of the carries.
- ▶ At Dallas (Oct. 6): Connected on 22 of 34 passes (64.7 pct.) for 238 yards and an 85.2 rating...Completed passes to nine different players, a season high...Posted four completions of 20-plus yards for the third straight game, with each one going to a different player (23-yarder to Graham, 23-yarder to TE Robert Tonyan, 22-yarder to RB Aaron Jones, 22-yarder to Allison).
- ▶Vs. Detroit (Oct. 14): Threw for 283 yards and two TDs with one INT on 24-of-39 passing (61.5 pct.) for a 90.0 rating...Threw a 5-yard TD pass to RB Jamaal Williams in the second quarter and a 35-yarder to WR Allen Lazard in the fourth quarter...Led the Packers on two scoring drives in the fourth quarter, the first a seven-play, 79-yard drive that was capped off with the TD pass to Lazard and the second a 14-play, 77-yard gamewinning drive that ran out the final 6:46 and was capped off with K Mason

Crosby's 23-yard FG as time expired...Posted a 12-yard run on that final drive as he went over 3,000 rushing yards for his career, becoming the 13th player in team history eclipse the 3,000-yard mark.

▶Vs. Oakland (Oct. 20): Set a single-game franchise record (min. 15 att.) with a perfect 158.3 passer rating after connecting on 25 of 31 passes (80.6 pct.) for 429 yards and five TDs with no INTs, eclipsing the previous franchise mark of 155.4 by him at Cleveland in 2009...Also posted a rushing TD (3-varder in the third guarter), making him just the second QB in NFL history (Redskins QB Mark Rypien; Nov. 10, 1991) to throw for 400-plus yards with five-plus passing TDs, a rushing TD and no INTs... Posted the third-most passing yards in a game with a perfect passer rating (since 1950)...His fourth TD pass of the day (3-yarder to Graham in the third guarter) was the 350th of his career as he reached the mark in his 172nd career game, the fastest to 350 TD passes in NFL history (Saints QB Drew Brees, 180 games)...His average of 13.84 yards per attempt was a single-game career high (min. 15 att.) and was the best by a Green Bay QB since Favre registered a 14.52-yard average (363 yards on 25 att.) at Indianapolis on Nov. 16, 1997...His 13.84-yard average was the best in team history in a game with 30-plus attempts...Posted his 22nd career game with four-plus TD passes, moving into the No. 5 spot in NFL history as he moved past Dolphins QB Dan Marino (21)...Threw TD passes to two different RBs (21-yarder to Jones in the first guarter, 2-yarder to Williams in the second quarter) for the first time in his career...Threw a 20-plus-yard completion to six different players on the afternoon, the most in a game by the Packers since Dec. 12, 1983, at Tampa Bay (also six players)... Completed a career-high nine passes of 20-plus yards, the most by a Green Bay QB since Favre had nine at Oakland on Dec. 22, 2003...Threw a 74-vard TD pass to Valdes-Scantling in the fourth guarter, his 18th TD pass of 70-plus yards since 2008, the most in the league over that span... Led the Packers on six TD drives on the eight series that he played... Earned NFC Offensive Player of the Week honors for his performance, his franchise-record 17th time winning the award.

► At Kansas City (Oct. 27): Threw for 305 yards and three TDs with no INTs on 23-of-33 passing (69.7 pct.) for a 129.0 rating, giving him backto-back games with 300-plus passing yards, three-plus passing TDs and no INTs for the sixth time in his career (no other QB in team history has done it once)...All three of his TD passes went to RBs (two to Jones, one to Williams), the first time the Packers had three TD passes to RBs in a single game since Favre threw two to RB Edgar Bennett and one to RB Dorsey Levens vs. Chicago on Nov. 12, 1995...It gave him TD passes to two different RBs for the second straight game after never doing it in his first 171 career starts...Added 29 rushing yards on six carries (4.8 avg.), including scrambles of 15 and 9 yards over a three-play span on the Packers' TD drive that was capped off with his 3-yard TD pass to Williams that gave Green Bay a 24-17 lead early in the fourth quarter...On the third-and-1 play from the 3, threw the ball off his back foot as he was under heavy pressure from DE Emmanuel Ogbah and DT Derrick Nnadi, finding Williams in the back right corner of the end zone for the score...After the Chiefs tied the game at 24 with just over nine minutes remaining, connected with a split-out Jones on a screen that he took 67 yards for what proved to be the game-winning TD, giving him a TD pass of 65-plus yards in the fourth quarter of back-to-back games as he became the first Packers QB to do so since Arnie Herber in 1935.

▶ At L.A. Chargers (Nov. 3): Completed 23 of 35 passes (65.7 pct.) for 161 yards and a TD for an 85.5 passer rating...Threw a 10-yard TD pass to Williams in the fourth quarter and then ran it in for the two-point conversion, giving him three career two-point conversions to tie for the second most in team history (since 1994).

▶Vs. Carolina (Nov. 10): Connected on 17 of 29 passes (58.6 pct.) for 233 yards with no INTs for an 84.4 rating...Led the Packers on three drives of 75-plus yards, with two of them resulting in TDs...Matched his season high with three completions of 35-plus yards (48-yarder to Graham, 38-and 37-yarders to Adams).

► At San Francisco (Nov. 24): Completed 20 of 33 passes for 104 yards with one TD and no INTs for a 75.8 rating...Threw a 2-yard TD pass to WR Davante Adams on a jet flip late in the third guarter.

▶At N.Y. Giants (Dec. 1): Threw for 243 yards and four TDs with no INTs on 21-of-33 passing (63.6 percent), his sixth straight game without throwing an INT...It marked his 23rd career game with four-plus TD passes as he moved into a tie with Favre for the No. 4 spot in NFL history behind only Peyton Manning (35), Drew Brees (34) and Tom Brady (29)...Threw TD passes of 8 and 17 yards to Adams, a 37-yarder to Lazard, and a 1-yard score to TE Marcedes Lewis...Rushed for 24 yards on three carries (8.0 avg.), highlighted by a 15-yard scramble on third-and-5 in the first quarter. ▶Vs. Washington (Dec. 8): Completed 18 of 28 passes for 195 yards and a TD with no INTs for a 96.6 rating...Posted his seventh straight game without an INT...Found TE Robert Tonyan for a 12-yard TD in the back of the end zone late in the first quarter...Connected with Jones on a 25-yard pass midway through the fourth quarter with the Packers holding a 17-9 lead, picking up a third-and-14 with the pass on a drive that would be capped off with a 33-yard Mason Crosby FG to extend Green Bay's lead... Rushed for 16 yards on five carries (3.2 avg.).

▶Vs. Chicago (Dec. 15): Threw for 203 yards and a TD on 16-of-33 passing (48.5 percent) with no INTs, his eighth straight game without an interception, the second-longest streak in franchise history (min. 15 att. per game) behind only his nine-game streak in 2018...Brought his streak of attempts without an INT to 265, the third-longest streak in franchise annals behind his NFL-record streak of 402 in 2018 and QB Bart Starr's streak of 294 in 1964-65...Found Adams for a 29-yard TD pass with just under five minutes remaining in the first quarter on fourth-and-4...Rushed for 23 yards on three carries (7.7 avg), highlighted by his season-long 17-yard scramble up the middle early in the third quarter down to the Chicago 21 before Jones scored on a TD run the next play.

▶ At Minnesota (Dec. 23): Threw for 216 yards on 26-of-40 passing (65.0 pct.)... Saw his streak of consecutive passing attempts without an INT come to an end at 277 when he was picked off by S Anthony Harris early in the second quarter.

▶ At Detroit (Dec. 29): Connected on 27 of 55 passing attempts (49.1 percent) for 323 yards and two TDs with one INT for a 72.0 rating... Brought his passing-yardage total for the season to 4,002 yards, the eighth 4,000-yard season of his career...Late in the third quarter, led the Packers on their longest scoring drive of the year, going 95 yards on 12 plays and capping off the drive with a 20-yard TD pass to Adams...With the Packers trailing, 20-13, with just over five minutes remaining in the game, found Lazard for a 28-yard TD pass down the middle of the field to tie the game... Taking over possession with 1:20 remaining in the contest, led the offense on an eight-play, 68-yard drive that was capped off with Crosby's 33-yard game-winning FG as time expired...Earlier on the drive, found Jones on a screen pass for a 31-yard gain down to the Detroit 20.

26 Darnell Savage, S, Rookie, Maryland

- Earned All-Big Ten honors from media and coaches in each of his final two years, being named honorable mention in 2017 and second team in 2018. Started all 36 games over his final three seasons at Maryland.
- In 2018, ranked No. 2 in the Big Ten, trailing only teammate LB Tre Watson (five), and No. 13 in the country with four interceptions.
- Led the team with a career-high 11 passes defensed and tied for the team lead with three interceptions as a junior in 2017.
- Set career highs with 59 tackles and 45 solo tackles as a sophomore in 2016 and as a junior in 2017.

2019 SEASON: Started all 14 games he appeared in and recorded 61 tackles (41 solo), a tackle for a loss, two interceptions, a team-high two forced fumbles, seven passes defensed, a QB hit and two QB pressures... Was inactive (ankle) for two contests (Weeks 6-7).

▶ At Chicago (Sept. 5): Started and played all 73 snaps, becoming the first rookie safety to start for the Packers in Week 1 since Morgan Burnett in 2010...Registered three tackles (all solo), a pass defensed, a QB pressure and a QB hit...Late in the first half, broke up a QB Mitchell Trubisky pass over the middle intended for WR Allen Robinson on third down to force a Chicago punt.

►Vs. Minnesota (Sept. 15): Started and played all 65 snaps, leading the secondary with seven tackles (six solo) along with a forced fumble

and two passes defensed...Posted his first forced fumble as a pro when he punched the ball out from QB Kirk Cousins at the end of his 11-yard scramble late in the first quarter, a fumble that the Vikings recovered...Late in the first half, got a hand in to break up Cousins' pass over the middle intended for WR Stefon Diggs, deflecting the ball into the arms of LB Preston Smith for the interception to the Minnesota 47.

▶Vs. Denver (Sept. 22): Started and appeared on all 73 snaps, posting seven tackles (five solo), a QB pressure and his first interception as a pro... Late in the third quarter, came up to make a diving interception of an errant throw by QB Joe Flacco at the Green Bay 28.

►Vs. Philadelphia (Sept. 26): Started and played all 62 snaps, finishing with three tackles (all solo).

►At Dallas (Oct. 6): Started, but was limited to just 19 snaps after sustaining an ankle injury in the second quarter that prevented him from returning to the game...Posted four tackles (all assisted).

▶Vs. Detroit (Oct. 14): Inactive (ankle).

►Vs. Oakland (Oct. 20): Inactive (ankle).

► At Kansas City (Oct. 27): Started and played all 59 snaps in his first game back from an ankle injury...Registered five tackles (all solo).

►At L.A. Chargers (Nov. 3): Started and played all 71 snaps, joining S Adrian Amos as the only Green Bay defensive players to do so...Recorded four tackles (three solo).

►Vs. Carolina (Nov. 10): Started and appeared on all 73 snaps, posting seven tackles (four solo) and a pass defensed.

►At San Francisco (Nov. 24): Started and played 46 of 48 snaps, finishing with six tackles (four solo).

►At N.Y. Giants (Dec. 1): Started and played all 67 snaps, recording three tackles (two solo) and an interception...Early in the fourth quarter, picked off QB Daniel Jones' overthrown pass intended for WR Sterling Shepard over the middle, returning the pick 28 yards to the New York 38.

►Vs. Washington (Dec. 8): Started and played all 65 snaps, posting a solo tackle and a forced fumble...On Washington's opening drive of the second half, came up to punch the ball out from RB Chris Thompson after he made the catch on a screen pass, a fumble that was recovered by the Redskins.

▶Vs. Chicago (Dec. 15): Started and played all 84 snaps, finishing with three tackles (two solo) and a pass defensed...Late in the first half, batted down a Trubisky pass intended for TE Jesper Horsted near the 5-yard line on third down to force the Bears to settle for a field goal.

►At Minnesota (Dec. 23): Started and played all 54 snaps, posting three tackles (one solo).

►At Detroit (Dec. 29): Started and played all 60 snaps, recording five tackles (two solo), including a tackle for a loss...Midway through the second quarter, came across the field to bring down RB Kerryon Johnson for a 2-yard loss on a run to the right.

6 JK Scott, P, 2nd Year, Alabama

- Averaged 44.7 yards per punt as a rookie in 2018, the third-best singleseason mark (min. 35 punts) in team history behind only Tim Masthay (45.6 in 2011) and Craig Hentrich (45.0 in 1997).
- Became the first punter in team history to register a punt of 58-plus yards in each of his first three NFL games and was the first NFL punter to do so since Redskins P Tress Way in 2014.
- Holds University of Alabama records for career punting yards (11,074), attempts (243) and average yards per punt (45.6).
- Selected to an All-America team in three of his four seasons at Alabama, earning first-team honors in 2014 and second-team honors in '16 and '17. **2019 SEASON:** Appeared in all 16 games and posted a 44.0-yard gross average and a 39.9-yard net average on 77 punts with 29 inside the 20 (tied for No. 9 in the NFL)...Posted the most punts inside the 20 by a Packer since Masthay recorded 30 in 2012.
- ▶ At Chicago (Sept. 5): Punted a career-high nine times on the evening posting a 47.6-yard gross average and a 43.6-yard net average with a career-best five punts placed inside the 20...Became the first Packers punter to register five punts inside the 20 since Masthay did so vs. Minnesota on Oct. 2, 2014...Posted a pair of 63-yard punts, including one with under

two minutes remaining in the game that put the ball at the Chicago 10 after the Bears were called for a holding on the return.

►Vs. Minnesota (Sept. 15): Punted eight times on the afternoon (47.6-yard gross average, 42.0-yard net average) with one inside the 20.

▶Vs. Denver (Sept. 22): Set single-game career highs (min. four att.) with a 53.0-yard gross average and a 47.3-yard net average with three of his four punts placed inside the 20...Boomed a 66-yard punt in the third quarter, the second-longest punt of his career behind only his 67-yarder at Seattle (Nov. 15, 2018).

►Vs. Philadelphia (Sept. 26): Posted a 41.5-yard gross and net average on two punts, placing one inside the 20.

▶ At Dallas (Oct. 6): Punted six times and registered a gross average of 49.5 yards and a net average of 46.5 yards with two inside the 20...His net average was the best by a Packers punter in a game with six-plus punts since Hentrich recorded a 47.3-yard net average on six punts vs. the N.Y. Jets on Nov. 13, 1994.

▶Vs. Detroit (Oct. 14): Posted a gross and net average of 51.7 yards on his three punts with one inside the 20...His net average was the best by a Green Bay punter in a game with three-plus punts since Masthay posted a 55.3-yard net average on three punts at Minnesota on Oct. 23, 2011.

▶Vs. Oakland (Oct. 20): Registered a 55.3-yard gross average with a net average of 39.7 yards on three punts with one inside the 20...All three of his punts went for 50-plus yards (52, 57, 57).

►At Kansas City (Oct. 27): Punted three times on the evening, posting a 35.3-yard gross average and a 29.3-yard net average with one punt inside the 20.

► At L.A. Chargers (Nov. 3): Posted a 37.6-yard gross average and a 37.4-yard net average on five punts with two inside the 20.

►Vs. Carolina (Nov. 10): Posted a 35.3-yard gross and net average on four punts with two of them placed inside the 20.

► At San Francisco (Nov. 24): Punted six times on the evening, posting a 37.2-yard gross average and a 34.8-yard net average.

►At N.Y. Giants (Dec. 1): Posted a 46.7-yard gross average and a 42.7-yard net average on three punts with two inside the 20.

►Vs. Washington (Dec. 8): Placed two of his four punts inside the 20 and recorded a 40.3-yard gross average and a 33.8-yard net average.

▶Vs. Chicago (Dec. 15): Punted seven times on the afternoon (35.7-yard gross average, 33.0-yard net average) with two punts inside the 20.

►At Minnesota (Dec. 23): Posted a 46.8-yard gross average and a 42.2-yard net average on five punts with two inside the 20.

►At Detroit (Dec. 29): Punted five times on the afternoon, recording a gross average of 44.2 yards with a net average of 38.0 yards...Placed two punts inside the 20, with one downed at the Detroit 7 and the other at the Detroit 10.

91 Preston Smith, LB, 5th Year, Mississippi State

- Is the only player in the NFL to register 25-plus sacks (36.5), five-plus interceptions (five) and five-plus forced fumbles (five) since 2015.
- Has played in all 80 games since entering the league in 2015, one of only four NFL linebackers to do so over that span (Demario Davis, Damien Wilson, Lorenzo Alexander).
- Played in all 64 games with 50 starts for the Washington Redskins from 2015-18, including starts in all 48 games over the last three seasons.
- His $24\frac{1}{2}$ sacks were the second most among Washington players from 2015-18 (Ryan Kerrigan, $46\frac{1}{2}$).

2019 SEASON: Started all 16 games for the fourth straight season and registered a career-high 75 tackles (42 solo), a career-best 12 sacks, an interception, a forced fumble, two passes defensed, 29 QB hits (No. 2 on the team) and 43 QB pressures (No. 2 on the team)...Ranked No. 8 in the league in sacks...Was tied for No. 2 in the league in third-down sacks with seven...Posted four games with 1½-plus sacks, tied for No. 4 in the NFL... Was named an alternate for the Pro Bowl...Joined LB Za'Darius Smith as the only teammate duo in the league this season with 12-plus sacks each... The duo became the first in team history to both register 12-plus sacks in the same season.

► At Chicago (Sept. 5): Started and played 72 of 73 snaps, finishing

with eight tackles (three solo), a team-high 1 sacks, a pass defensed, two QB pressures and five QB hits...On the Bears' first drive, batted down a QB Mitchell Trubisky pass intended for WR Allen Robinson...Early in the third quarter, posted a shared zero-yard sack of Trubisky with DL Kenny Clark to force a three-and-out...Sealed the win with a fourth-down sack with just over a minute remaining in the game, running a stunt with LB Za'Darius Smith to beat LG Cody Whitehair on his way to bringing down Trubisky for an 11-yard loss.

▶Vs. Minnesota (Sept. 15): Started and played 57 of 65 snaps, posting four tackles (three solo), an interception, four QB pressures and three QB hits...Late in the first half, made an interception after S Darnell Savage got a hand in to break up QB Kirk Cousins' pass over the middle intended for WR Stefon Diggs, snaring the deflected pass and taking it 5 yards to the Minnesota 47...It gave him at least one interception in each of the last four seasons, one of only three NFL linebackers to accomplish that feat (Jamie Collins, C.J. Mosley)...Early in the third quarter on a third-and-12, fought off two blocks and drilled RB Dalvin Cook out of bounds a yard short of the first-down marker to force a three-and-out.

▶Vs. Denver (Sept. 22): Started and appeared on 63 of 73 plays, matching his career high with three sacks (at Philadelphia, Dec. 26, 2015)...On Denver's opening drive, fought off a block from RT Elijah Wilkinson to get to QB Joe Flacco for a 4-yard sack to force a three-and-out after the Broncos began the drive at the Green Bay 43...Late in the first half, blew by Wilkinson to sack Flacco for a 7-yard loss as he punched the ball out, a fumble that was recovered by LB Rashan Gary at the Denver 5 that set up a Green Bay TD...Beat Wilkinson again late in the fourth quarter to bring down Flacco for a 6-yard sack to force a turnover on downs... Finished with six tackles (four solo), three QB pressures and a QB hit... Earned NFC Defensive Player of the Week honors for his performance.

►Vs. Philadelphia (Sept. 26): Started and played 52 of 62 snaps, posting three tackles (one solo), two QB pressures and a team-high three QB hits.

►At Dallas (Oct. 6): Started and played 54 of 71 snaps, finishing with four tackles (three solo), a sack, four QB hits and three QB pressures... Midway through the second quarter, made an inside move to quickly beat RT La'el Collins on his way to a 3-yard sack of QB Dak Prescott on third down to force a Dallas punt...Late in the third quarter, got a hand up to break up Prescott's pass intended for WR Michael Gallup.

▶Vs. Detroit (Oct. 14): Started and appeared on 53 of 59 plays, recording five tackles (two solo), 1½ sacks and a QB hit...Early in the third quarter, came around the left end to sack QB Matthew Stafford along with LB Kyler Fackrell for a 9-yard loss to force a three-and-out for the Lions...Later in the third quarter, got a great jump and beat RT Rick Wagner to quickly sack Stafford for an 8-yard loss on third down to force a punt.

▶Vs. Oakland (Oct. 20): Started and played 44 snaps, finishing with two tackles (one solo), a QB hit and a QB pressure.

► At Kansas City (Oct. 27): Started and played 45 snaps, posting five tackles (four solo), two QB hits and two QB pressures.

►At L.A. Chargers (Nov. 3): Started and played 56 snaps, recording a career-high nine tackles (six solo), a sack and three QB pressures...Late in the first quarter, beat RT Trey Pipkins III to bring down QB Philip Rivers for a 9-yard sack.

▶Vs. Carolina (Nov. 10): Started and played 62 snaps, matching his career high with nine tackles (seven solo) along with two sacks, two QB hits and two QB pressures...On a third-and-7 in the second quarter, blew by LT Dennis Daley to bring down QB Kyle Allen for a 7-yard sack... Midway through the fourth quarter, beat LT Taylor Moton to get to Allen for another third-down sack, this time for an 11-yard loss on third-and-8... On the final play of the game, went low to make a tackle of RB Christian McCaffrey for just a 1-yard gain on second-and-goal from the 2 to seal the Packers' 24-16 win.

▶At San Francisco (Nov. 24): Started and played 40 of 48 snaps, finishing with four tackles (two solo), a half-sack and a QB pressure...Freed himself from a RT Mike McGlinchey block early in the third quarter for a shared 9-yard sack of QB Jimmy Garoppolo with Za'Darius Smith.

►At N.Y. Giants (Dec. 1): Started and played 57 of 67 snaps, posting two tackles (one solo), four QB pressures and two QB hits.

▶Vs. Washington (Dec. 8): Started and appeared on 59 of 65 plays, recording three tackles (two solo), a sack, four QB pressures and three QB hits...Early in the second quarter, knocked back LT Donald Penn on his way to bringing down QB Dwayne Haskins Jr. for a 5-yard sack on third down to force a Washington punt.

▶Vs. Chicago (Dec. 15): Started and played 72 of 84 snaps, posting six tackles (four solo), a tackle for a loss, a team-high six QB pressures and a QB hit...Late in the first quarter, fought off a block from RT Cornelius Lucas III to bring down RB David Montgomery for a 1-yard loss on a run to the right side.

► At Minnesota (Dec. 23): Started and played 53 of 54 snaps, finishing with four tackles (one solo), a half-sack, four QB pressures and a QB hit... Late in the fourth quarter, fought off a block from RG Josh Kline to bring down Cousins for a shared 4-yard sack with Za'Darius Smith.

▶ At Detroit (Dec. 29): Started and played 41 of 60 snaps, registering an assisted tackle, a pass defensed and two QB pressures...With just under 10 minutes remaining in the third quarter, batted down a QB David Blough pass.

55 Za'Darius Smith, LB, 5th Year, Kentucky

- Appeared in all 16 games with eight starts for the Ravens in 2018 and posted 45 tackles (26 solo) and a team-leading 8½ sacks for a Baltimore defense that finished No. 1 in the NFL in overall defense (292.9 ypg) and No. 2 in scoring defense (17.9 ppg).
- According to Sportradar, ranked No. 3 among NFL linebackers with 25 QB hits and was tied for No. 6 in total pressures (sacks/hurries/knockdowns) with 35 in 2018.
- Of his 18½ sacks with Baltimore, 12½ came on third down, the most on the Ravens from 2015-18.
- During his four seasons in Baltimore (2015-18), helped the Ravens rank in the top five in the league in overall defense (No. 3, 319.4 ypg), run defense (No. 2, 96.8 ypg) and scoring defense (No. 5, 20.5 ppg) over that span.

2019 SEASON: Started all 16 games and posted a career-best 78 tackles (44 solo), a career-high and team-leading 13½ sacks, a team-best 51 QB hits and a team-high 65 QB pressures...Ranked No. 6 in the league in sacks, and his sack total ranks tied for No. 5 in single-season team history...Posted the most sacks in franchise history by a player in his first season with the Packers...Was selected as a first alternate for the Pro Bowl... Posted four games with two-plus sacks, tied with Cardinals DE Chandler Jones and Buccaneers LB Shaquil Barrett for the most in the league... Was the first Packer to have four games with two-plus sacks in a season since DE Aaron Kampman in 2006...Joined LB Preston Smith as the only teammate duo in the league this season with 12-plus sacks each...The duo became the first in team history (since 1982) to both register 12-plus sacks in the same season.

► At Chicago (Sept. 5): Started and played 67 of 73 snaps, posting five tackles (four solo), a sack, a team-best four QB pressures and a team-high six QB hits...Late in the second quarter, drove back RT Bobby Massie to get to QB Mitchell Trubisky for a 1-yard sack, his first in a Green Bay uniform.

► Vs. Minnesota (Sept. 15): Started and appeared on 56 of 65 defensive plays, finishing with seven tackles (three solo), a team-high six QB pressures and two QB hits.

▶Vs. Denver (Sept. 22): Started and played 59 of 73 snaps, finishing with five tackles (two solo), seven QB pressures, two QB hits and two sacks, the fourth game of his career with two-plus sacks...On a third-and-goal from the 2 late in the first half, beat LT Garett Bolles to bring down QB Joe Flacco for a 10-yard sack as the Broncos were forced to settle for a field goal...On the final play of the game, shed a block from LG Dalton Risner to bring down Flacco for a 12-yard sack.

▶Vs. Philadelphia (Sept. 26): Started and played 47 of 62 snaps, recording an assisted tackle, two QB pressures and a QB hit.

►At Dallas (Oct. 6): Started and played 52 of 71 snaps, posting four tackles (three solo), two sacks, a team-high six QB hits and three QB pressures...In the first quarter, drove back LT Cameron Fleming on his way to a 10-yard sack of QB Dak Prescott on third down to force a Dallas punt...

On a second-and-goal from the Green Bay 9 in the third quarter, tossed aside Fleming to get to Prescott as he tripped him up for a 9-yard sack.

▶Vs. Detroit (Oct. 14): Started and played 50 of 59 snaps, tying for the team lead with seven tackles (three solo) while adding a sack, five QB pressures and three QB hits...Late in the first half on a third-and-13, beat LG Kenny Wiggins and then shed a block from RB Kerryon Johnson to get to QB Matthew Stafford for a 5-yard sack to force a punt.

►Vs. Oakland (Oct. 20): Started and played 49 snaps, posting four tackles (two solo), three QB pressures and a QB hit.

▶ At Kansas City (Oct. 27): Started and appeared on 46 plays, recording three tackles (two solo), two sacks, three QB hits and a QB pressure... On the first play of the second quarter, blew by LT Cam Erving to get to QB Matt Moore for a 6-yard sack...On the Chiefs' first drive of the second half, beat LG Martinas Rankin to bring down Moore for a 12-yard sack on third-and-7 and force a Kansas City punt.

▶At L.A. Chargers (Nov. 3): Started and played 56 snaps, finishing with a career-high 10 tackles (five solo), a sack, two QB hits and two QB pressures...On the Chargers' opening drive on second-and-goal from the 9, drove back RT Sam Tevi to get to QB Philip Rivers for a shared 2-yard sack with DL Tyler Lancaster.

►Vs. Carolina (Nov. 10): Started and played 64 snaps, posting season highs for QB hits (eight) and QB pressures (seven) along with two tackles (one solo).

▶ At San Francisco (Nov. 24): Started and played 40 of 48 snaps, finishing with seven tackles (five solo), 1½ sacks, two QB pressures and a QB hit...Early in the second quarter, drove back LT Justin Skule to get to QB Jimmy Garoppolo for a 10-yard sack...Shed a block from Skule early in the third quarter for a shared 9-yard sack of Garoppolo with Preston Smith...Posted an additional tackle for a loss in the first quarter when he brought down RB Tevin Coleman after Coleman recovered a Garoppolo fumble at the Green Bay 47.

►At N.Y. Giants (Dec. 1): Started and played 58 of 67 snaps, posting four tackles (two solo), a tackle for a loss, five QB pressures and a teamhigh six QB hits...Brought down QB Daniel Jones for a 4-yard loss in the third quarter on a run up the middle.

▶ Vs. Washington (Dec. 8): Started and appeared on 61 of 65 plays, recording five tackles (four solo), a tackle for a loss, a forced fumble, three QB pressures and two QB hits...In the second quarter, came up the middle to drill RB Adrian Peterson in the backfield and force a fumble, one that was recovered by Peterson at the Green Bay 32 for a loss of 3 yards...Late in the third quarter, tackled QB Dwayne Haskins Jr. for a 1-yard loss on a run to the left.

▶Vs. Chicago (Dec. 15): Started and played 77 of 84 snaps, finishing with three tackles (one solo), four QB pressures and two QB hits.

▶ At Minnesota (Dec. 23): Started and played 47 of 54 snaps, posting a career-high 3½ sacks to become the first Packer to do so since LB Clay Matthews registered 3½ vs. Chicago on Sept. 13, 2012...Finished the game with eight tackles (six solo), five tackles for a loss, a team-high six QB pressures and two QB hits...Late in the first quarter, got into the backfield to bring down RB Mike Boone for a 2-yard loss on a run to the left... Midway through the second quarter, beat LT Riley Reiff to get to Cousins for a 13-yard sack...Late in the second quarter, shed a block from RG Josh Kline to bring Boone down in the backfield for a 2-yard loss...In the third quarter, came up the middle and blew by C Garrett Bradbury to trip up Cousins for an 8-yard sack...Late in the fourth quarter, drove back Reiff to bring down Cousins for a shared 4-yard sack with Preston Smith...With just over two minutes remaining in the game, came on a stunt and drove back Bradbury on his way to bringing down Cousins for a 9-yard sack.

►At Detroit (Dec. 29): Started and played 54 of 60 snaps, recording three tackles (one solo), a tackle for a loss, a team-high five QB pressures and a team-best four QB hits...On Detroit's first drive, knifed through the line to bring down RB Bo Scarbrough for a 3-yard loss on a run to the left.

87 Jace Sternberger, TE, Rookie, Texas A&M

• Finished No. 1 in the country among tight ends in 2018 in receiving TDs (10) and ranked No. 2 in receiving yards (832) and yards per catch (17.3).

- Earned first-team All-Southeastern Conference honors from the coaches and media in his lone season at Texas A&M after playing at Kansas (2015-16) and Northeast Oklahoma A&M (2017).
- Set single-school records at A&M for tight ends in receiving yards and receiving TDs.

2019 SEASON: Appeared in six games with one start and has posted two tackles on special teams...Has been inactive (healthy scratch) for two contests...Was on injured reserve (ankle) for the first eight games before being activated on Nov. 2...Was placed on injured reserve on Sept. 3.

►At L.A. Chargers (Nov. 3): Made his NFL debut, appearing on one snap on offense and 11 on special teams.

►Vs. Carolina (Nov. 10): Played 15 snaps on offense and 10 on special teams...Posted a tackle on special teams.

► At San Francisco (Nov. 24): Inactive (healthy scratch).

► At N.Y. Giants (Dec. 1): Played 16 snaps on offense and 10 on special teams...Registered a tackle on special teams.

▶Vs. Washington (Dec. 8): Made his first NFL start as the Packers opened with three TEs...Played six snaps on offense and three on special teams.

►Vs. Chicago (Dec. 15): Played 14 snaps on offense and four on special teams.

► At Minnesota (Dec. 23): Inactive (healthy scratch).

►At Detroit (Dec. 29): Played 12 snaps on offense and nine snaps on special teams.

39 Chandon Sullivan, CB, 2nd Year, Georgia State

- Originally entered the NFL as an undrafted free agent with Philadelphia on May 11, 2018. Spent the first seven weeks of the season on the Eagles' practice squad before being promoted to the active roster on Oct. 26.
- Appeared in five games with one start for the Eagles last season, totaling 12 tackles (eight solo) and a pass defensed. Made his first NFL start in Week 12, recording four tackles (three solo) and a pass defensed vs. the N.Y. Giants (Nov. 25).
- Played in every game for Georgia State from 2014-17, a school-record 49 games, with 44 starts, and totaled 182 tackles (144 solo), seven INTs, 25 passes defensed, seven tackles for a loss, two sacks, two fumble recoveries, two defensive TDs, a forced fumble and a blocked kick.

2019 SEASON: Played in all 16 games, seeing time on defense and special teams...Posted 26 tackles (17 solo), an interception, a forced fumble, a QB hit and eight passes defensed...Returned three kickoffs for 48 yards (16.0 avg.) and posted two tackles on special teams.

► At Chicago (Sept. 5): Appeared on eight plays on special teams.

▶ Vs. Minnesota (Sept. 15): Played five snaps on special teams.

▶Vs. Denver (Sept. 22): Appeared on 10 plays on special teams.

►Vs. Philadelphia (Sept. 26): Saw his first defensive action of the season, appearing on five plays along with 15 snaps on special teams.

▶At Dallas (Oct. 6): With injuries in the secondary, saw his most significant action of the season by playing 38 snaps...Early in the second quarter, made his first career interception, dropping back to make a leaping grab of a QB Dak Prescott pass intended for WR Randall Cobb at the Green Bay 21...Got back up to return the INT out to the Green Bay 28... Added three tackles (two solo).

►Vs. Detroit (Oct. 14): Appeared on 22 plays on defense and recorded two tackles (both solo)...Also played 22 snaps on special teams.

►Vs. Oakland (Oct. 20): Played 19 snaps on defense and 12 on special teams...Posted two tackles (both solo) on defense.

▶ At Kansas City (Oct. 27): Appeared on 35 plays on defense and 13 on special teams...With just over five minutes remaining in the game, had a perfectly timed breakup of a pass over the middle from QB Matt Moore intended for TE Travis Kelce on third-and-3, forcing the Chiefs to punt as the Packers took over before running the clock out to win the game... Posted his first career kickoff returns, returning three for 48 yards (16.0 avg.).

►At L.A. Chargers (Nov. 3): Appeared on 36 plays on defense and 11 on special teams...Recorded four tackles (one solo).

▶Vs. Carolina (Nov. 10): Played 10 snaps on special teams, taking

over as the kickoff returner (did not have an returns) after WR Tremon Smith departed the game in the second quarter due to a concussion... Added a tackle on special teams.

- ►At San Francisco (Nov. 24): Appeared on 20 plays on defense and registered four tackles (two solo)... Also played 14 snaps on special teams.
- ▶At N.Y. Giants (Dec. 1): Played 28 snaps on defense, finishing with three tackles (two solo) and a pass defensed...On the Giants' final offensive play of the game, got his left hand into break up QB Daniel Jones' pass intended for WR Sterling Shepard on fourth down to force a turnover on downs...Added a tackle on special teams.
- ▶Vs. Washington (Dec. 8): Played 49 snaps on defense, posting two solo tackles and a pass defensed...Late in the first quarter on a third-and-1, came on a blitz and got both hands up to break up a QB Dwayne Haskins Jr. pass and force a three-and-out...Also appeared on 14 plays on special teams.
- ▶Vs. Chicago (Dec. 15): Played 56 snaps on defense, recording three tackles (two solo), a pass defensed, a QB hit and the first forced fumble of his career...Midway through the second quarter, broke up a deep pass from QB Mitchell Trubisky intended for WR Anthony Miller near the goal line...Helped clinch the win on the final play of the game when he forced a fumble by TE Jesper Horsted at the Green Bay 7 after Horsted took a lateral from Trubisky, with the fumble recovered by CB Tramon Williams at the Green Bay 2...Also appeared on 11 plays on special teams.
- ▶At Minnesota (Dec. 23): Played 26 snaps on defense and posted a pass defensed, breaking up a QB Kirk Cousins pass down the middle intended for TE Irv Smith Jr. late in the fourth quarter...Also appeared on 15 plays on special teams.
- ►At Detroit (Dec. 29): Appeared on 22 plays on defense and 14 on special teams...Posted three tackles (two solo) and a team-high two passes defensed.

44 Ty Summers, LB, Rookie, Texas Christian

- Played in 51 games with 32 starts for Texas Christian (2014-18) and recorded 319 tackles (168 solo), the second most by a Horned Frog in the first 18 seasons of the tenure of Head Coach Gary Patterson.
- Tallied 14 games with 10-plus tackles from 2015-18, ranking No. 3 in the Big 12 over that time span (Kansas LB Joe Dineen, 22 and TCU LB Travin Howard, 17), according to sports-reference.com.
- Earned second-team All-Big 12 honors in 2016 after ranking No. 2 on the team and in the conference with 121 tackles (59 solo).
- His eight games with 10-plus tackles in 2016 were tied for the most in the Power 5 conferences (ACC, Big 10, Big 12, SEC, Pac-12), according to sports-reference.com.
- **2019 SEASON:** Played in all 16 games on special teams and registered seven tackles (tied for No. 3 on the team).
- ► At Chicago (Sept. 5): Played 19 snaps on special teams in his NFL debut and registered a tackle.
- ►Vs. Minnesota (Sept. 15): Appeared on 20 plays on special teams and posted two tackles.
- ▶Vs. Denver (Sept. 22): Played 14 snaps on special teams and registered a tackle for the third straight game.
- ► Vs. Philadelphia (Sept. 26): Appeared on 17 plays on special teams. ► At Dallas (Oct. 6): Played 18 snaps on special teams.
- ►Vs. Detroit (Oct. 14): Appeared on 25 plays on special teams, tied for the most on the team.
- ▶Vs. Oakland (Oct. 20): Played 19 snaps on special teams.
- ►At Kansas City (Oct. 27): Appeared on 20 plays on special teams and registered a tackle.
- ►At L.A. Chargers (Nov. 3): Played 25 snaps on special teams, tied for the most on the team, and posted a tackle.
- ►Vs. Carolina (Nov. 10): Played nine snaps on special teams, but departed the game in the second quarter (concussion).
- ►At San Francisco (Nov. 24): Appeared on 26 plays on special teams, tied for the team lead.
- ► At N.Y. Giants (Dec. 1): Played 17 snaps on special teams.
- ▶Vs. Washington (Dec. 8): Appeared on 18 plays on special teams.

- ►Vs. Chicago (Dec. 15): Played 20 snaps on special teams and recorded a tackle.
- ► At Minnesota (Dec. 23): Appeared on 21 plays on special teams.
- ► At Detroit (Dec. 29): Played 22 snaps on special teams.

65 Lane Taylor, G, 7th Year, Oklahoma State

- Has started all 47 games he has played in since 2016, the most by a Green Bay player over that span.
- Has started games at three different spots on the offensive line (46 at left guard, two at left tackle, one at right guard) during his career.
- In his first three seasons as a starter (2016-18), helped the Packers rank No. 1 in the NFL over that span with an average of 4.66 yards per carry, the best three-year mark by the team since 1961-63 (4.72 avg.)
- Helped clear holes for RB Aaron Jones in 2018, who became the first Packer to lead the league in yards per carry (5.47) since the NFL went to a 16-game schedule in 1978.
- **2019 SEASON:** Started the first two games at LG...Was placed on injured reserve (biceps) on Sept. 21.
- ► At Chicago (Sept. 5): Started at LG and played all 64 snaps, helping to protect QB Aaron Rodgers as he connected on 18 of 30 passes for 203 yards and a TD with no INTs for a 91.4 rating.
- ▶Vs. Minnesota (Sept. 15): Started at LG and played 56 of 74 snaps with rookie G Elgton Jenkins rotating in for him periodically during the game...Helped the offense rack up 144 yards on the ground on 33 attempts (4.4 avg.), highlighted by RB Aaron Jones' 116 yards and a TD on 23 carries (5.0 avg.).

85 Robert Tonyan, TE, 2nd Year, Indiana State

- Played in all 16 games with one start in 2018, posting four catches for 77 yards (19.3 avg.) and a touchdown.
- Caught a 54-yard TD pass from QB Aaron Rodgers at Seattle last season in Week 11, becoming the first Packer to post a TD catch of 50-plus yards on his first career reception since WR Jessie Clark (75-yard TD catch) vs. Tampa Bay on Oct. 2, 1983.
- Joined the Packers in December 2017 and spent the final four weeks that season on Green Bay's practice squad. Originally entered the NFL with the Detroit Lions in May 2017 as an undrafted free agent.
- **2019 SEASON:** Played in 11 games with one start and had 10 receptions for 100 yards (10.0 avg.) and a TD...Was inactive (hip) for five contests (Weeks 6-10).
- ▶ At Chicago (Sept. 5): Appeared on 20 plays on offense and posted a 28-yard reception in the fourth quarter... Found an opening in the middle of the field to haul in the pass from Rodgers and take it to the Chicago 40... Also played 13 snaps on special teams and recorded a tackle.
- ► Vs. Minnesota (Sept. 15): Started as the Packers opened up with two TEs and played 21 snaps...Also appeared on 16 plays on special teams.
- ►Vs. Denver (Sept. 22): Played 15 snaps on offense and had a 4-yard reception...Also saw action on 14 plays on special teams.
- ▶Vs. Philadelphia (Sept. 26): Appeared on 19 plays on offense and 16 on special teams...Made an 11-yard catch down the seam down to the Philadelphia 7 late in the fourth quarter between S Andrew Sendejo and CB Avante Maddox.
- ▶ At Dallas (Oct. 6): Played seven snaps on offense and hauled in a 22-yard catch...Made a leaping grab over S Xavier Woods and got both feet in bounds at the Dallas 26...Sustained a hip injury on the catch and left the game after the next play.
- ▶Vs. Detroit (Oct. 14): Inactive (hip).
- ►Vs. Oakland (Oct. 20): Inactive (hip).
- ► At Kansas City (Oct. 27): Inactive (hip).
- ► At L.A. Chargers (Nov. 3): Inactive (hip).
- ►Vs. Carolina (Nov. 10): Inactive (hip).
- ▶ At San Francisco (Nov. 24): Returned to action after missing five games, appearing on 27 snaps and hauling in two passes for 8 yards (4.0 avg.)...Also played eight snaps on special teams.
- ►At N.Y. Giants (Dec. 1): Appeared on 20 plays on offense and 10 on special teams.

- ►Vs. Washington (Dec. 8): Played 20 snaps on offense and posted his first TD catch of the season when he hauled in a 12-yard pass in the back of the end zone late in the first quarter.
- ►Vs. Chicago (Dec. 15): Appeared on nine plays on offense and 15 on special teams, posting a 5-yard reception.
- ►At Minnesota (Dec. 23): Played 23 snaps on offense and 13 on special teams.
- ►At Detroit (Dec. 29): Appeared on 16 plays on offense and posted two receptions for 9 yards (4.5 avg.).

77 Billy Turner, G/T, 6th Year, North Dakota State

- Played in 42 games with 27 starts from 2014-18 and started games at four positions (14 at right guard, eight at left guard, four at right tackle, one at left tackle).
- Appeared in 20 games with 11 starts for Denver from 2016-18, highlighted by a career-high 16 games played with 11 starts for the Broncos last season.
- Helped block for RB Phillip Lindsay in '18, who ranked No. 3 in the league in yards per carry (5.40), the third-best average among running backs in franchise history behind only Clinton Portis (5.52 in 2002, 5.49 in 2003).
- Played in 20 games with 14 starts for the Miami Dolphins from 2014-16, including a 2015 campaign that saw him start a career-high 12 games (all at RG).
- **2019 SEASON:** Started all 16 games for the first time in his career, opening every contest at RG...Part of an offense that ranked No. 2 in the league in giveaways (13, tied single-season franchise record), No. 1 in zero-turnover games (team-record nine) and No. 8 in red-zone TD percentage (64.0)...Helped the offense register 18 rushing TDs on the season (tied for No. 7 in the NFL), the most by the Packers since 2009 (20)...Part of a line that helped the Packers register 10 games with two or fewer sacks, tied for No. 9 in the NFL.
- ► At Chicago (Sept. 5): Started at RG and played all 64 snaps, helping to protect QB Aaron Rodgers as he connected on 18 of 30 passes for 203 yards and a TD with no INTs for a 91.4 rating.
- ▶Vs. Minnesota (Sept. 15): Started at RG and played all 74 snaps, helping the offense rack up 144 yards on the ground on 33 attempts (4.4 avg.), highlighted by RB Aaron Jones' 116 yards and a TD on 23 carries (5.0 avg.).
- ▶Vs. Denver (Sept. 22): Started at RG and appeared on all 57 snaps, helping the Packers post their first game with zero sacks allowed since Nov. 28, 2016, at Philadelphia...Helped provide time for Rodgers to complete 17 of 29 passes for 235 yards and a TD for a 96.2 rating.
- ▶Vs. Philadelphia (Sept. 26): Started at RG and played all 81 snaps, helping to protect Rodgers as he threw for 422 yards and two TDs on 34-of-53 passing...Part of an offense that registered season highs for total net yards (491) and first downs (31)...Part of a line that allowed one sack/zero sacks in back-to-back games for the first time since a three-game streak in 2016 (Weeks 12-14).
- ▶ At Dallas (Oct. 6): Started at RG and played all 74 snaps, helping to clear the way for Jones' 182 yards from scrimmage (107 rushing, 75 receiving) along with four rushing TDs as Jones matched the single-game franchise record for rushing TDs...Sealed off LB Jaylon Smith to create a lane up the middle on Jones' 18-yard TD run in the first quarter...Helped the offense control the clock for 36:43, the Packers' top mark in a 60-minute game since Week 1 of 2017 vs. Seattle (39:13).
- ▶Vs. Detroit (Oct. 14): Started at RG and played all 74 snaps, helping to clear the way for the offense to rack up 170 rushing yards on 29 carries (5.9 avg.), highlighted by RB Jamaal Williams' 104 yards on 14 attempts (7.4 avg.), the fewest carries needed by a Packer in a 100-yard rushing game since RB James Starks (10-112) vs. San Diego on Oct. 18, 2015... Part of a line that allowed just one sack, giving the Packers a streak of five consecutive games with two or fewer sacks allowed, the longest single-season streak by Green Bay since a 10-game streak in 2007.
- ▶Vs. Oakland (Oct. 20): Started at RG and played all 60 snaps, helping the offense register a season-high 42 points and 481 total yards, highlighted by Rodgers' season-high 429 passing yards and five TDs with no

- INTs on 25-of-31 passing as he set a single-game franchise record with a perfect 158.3 passer rating...Part of a line that allowed just one sack, giving the Packers a streak of six consecutive games with two or fewer sacks allowed, the longest single-season streak by Green Bay since a 10-game streak in 2007.
- ▶At Kansas City (Oct. 27): Started at RG and played all 69 snaps, helping to protect Rodgers as he threw for 305 yards and three TDs with no INTs on 23-of-33 passing for a 129.0 rating...Also blocked for Jones, who racked up a career-best 226 yards from scrimmage (67 rushing, 159 receiving), the fourth-best mark in team history and the top total since RB Ahman Green registered 227 scrimmage yards vs. Denver on Dec. 28, 2003.
- ▶ At L.A. Chargers (Nov. 3): Started at RG and played all 54 snaps. ▶ Vs. Carolina (Nov. 10): Started at RG and played all 68 snaps, helping the offense rush for 163 yards and three TDs on 27 carries (6.0 avg.)... Cleared holes for Jones (13-93) and Williams (13-63), the first Green Bay duo to both rush for 60-plus yards on 15 or fewer carries since RB Paul Ott Carruth and FB Gerry Ellis did so vs. Minnesota on Dec. 7, 1986... Blocked for Jones as he scored three rushing TDs, his second game this season with three-plus rushing TDs as he became the first Packer to do so since FB Jim Taylor in 1962...Part of a line that allowed only two sacks to a Carolina defense that entered the game ranked No. 1 in the league in sacks.
- ► At San Francisco (Nov. 24): Started at RG and played all 80 snaps. ► At N.Y. Giants (Dec. 1): Started at RG and played all 67 snaps as the line did not allow a sack and protected Rodgers as he threw for 243 yards and four TDs on 21-of-33 passing.
- ▶Vs. Washington (Dec. 8): Started at RG and played 60 of 62 snaps, helping to clear the way for the Packers' 174 yards rushing on 28 carries (8.4), highlighted by Jones' 134 yards and a TD on just 16 attempts (8.4 avg.)...Did not play the final two snaps of the game as the Packers ran out the clock on kneeldowns.
- ►Vs. Chicago (Dec. 15): Started at RG and played all 59 snaps...Was part of a line that allowed just one sack on the afternoon.
- ▶At Minnesota (Dec. 23): Started at RG and played all 77 snaps, helping to clear the way as the Packers posted season highs for rushing yards (184 yards on 32 carries, 5.8 avg.) and time of possession (37:32)... Blocked for Jones as he registered a career-high 154 rushing yards and two TDs on 23 carries (6.7 avg.).
- ▶At Detroit (Dec. 29): Started at RT and played all 86 snaps, helping the Packers rack up 432 total yards as they featured a 300-yard passer (Rodgers, 323) and a 100-yard rusher (Jones, 100) for the first time on the season...Part of a line that allowed just one sack of Rodgers on the afternoon, the third time in five games that the Packers allowed zero sacks/one sack.

83 Marquez Valdes-Scantling, WR, 2nd Year, South Florida

- Has averaged 16.4 yards per catch since entering the league in 2018, No. 6 in the league over that span among players with 60-plus catches.
- Posted 38 catches for 581 yards and two TDs in 2018, an average of 15.3 yards per catch that was the top mark posted by a Green Bay rookie (min. 25 rec.) since WR James Lofton's 17.8-yard average in 1978.
- Ranked No. 6 among NFL rookies in receiving yards and had four receptions of 40-plus yards, tied for the most among league rookies (Falcons WR Calvin Ridley, Bills WR Robert Foster).
- Registered two 100-yard receiving games last season, tied for No. 2 in franchise history among rookies behind only Billy Howton (six in 1952).
- Became the first Packer since WR Max McGee in 1959 to register two 100-yard receiving games on three or fewer catches in a season, and was only the third NFL player to accomplish that feat since the 1970 AFL-NFL merger (Rams WR Drew Hill, 1980; Patriots WR Stanley Morgan, 1978, 1980, 1984).
- **2019 SEASON:** Played in all 16 games with 10 starts and posted 26 receptions for 452 yards (17.4 avg.) and two TDs...Among players with 25-plus receptions this season, ranked No. 8 in the NFL in yards per catch...Ranked tied for No. 7 in the NFL with five receptions of 40-plus yards...Has posted nine 40-yard catches since Week 6 last season, tied for

No. 3 in the NFL over that span behind only Buccaneers WR Mike Evans (11) and Chiefs WR Tyreek Hill (11)...His nine catches of 40-plus yards in 2018-19 were the most by a Packer in his first two NFL seasons since WR Greg Jennings recorded nine in 2006-07...Registered 9 rushing yards on two carries (4.5 avg.).

▶At Chicago (Sept. 5): Started and played 42 snaps, pacing the team with 52 yards receiving on four catches (13.0 avg.)...On Green Bay's first offensive play of the second quarter, caught a deep pass down the middle of the field for a 47-yard gain to the Chicago 27 with CB Prince Amukamara in coverage, helping to set up QB Aaron Rodgers' 8-yard TD pass to TE Jimmy Graham three plays later that would turn out to be the game-winning TD.

►Vs. Minnesota (Sept. 15): Started and played 65 of 74 snaps, posting three receptions for 19 yards (6.3 avg.)...Had a 14-yard catch over the middle on third down on Green Bay's second series with CB Trae Waynes in coverage.

▶Vs. Denver (Sept. 22): Started and appeared on 50 of 57 plays, pacing the offense with six receptions for 99 yards (16.5 avg.) and a TD... Scored on a 40-yard TD pass in the first quarter, matching the longest TD reception of his career...With the Broncos jumping offside and giving the Packers a free play, beat S Kareem Jackson down the middle of the field to make the catch in the end zone for the score...On the next series, made a 27-yard catch near the sideline, tapping both feet in bounds at the Denver 40 to convert a third-and-15.

▶Vs. Philadelphia (Sept. 26): Started and played 70 of 81 snaps, finishing with three receptions for 47 yards (15.7 avg.)...Late in the third quarter, beat CB Avante Maddox to make a catch over the middle for a 26-yard gain to the Philadelphia 29 on third-and-7...Beat Maddox on a slant late in the fourth quarter for a 17-yard pickup to the Philadelphia 18.

►At Dallas (Oct. 6): Started and appeared on 70 of 74 snaps, recording an 18-yard reception on Green Bay's second drive...Got both feet in bounds near the sideline with CB Byron Jones in tight coverage for the 18-yard pickup to the Dallas 29.

▶Vs. Detroit (Oct. 14): Started and played 57 snaps, posting two receptions for 48 yards (24.0 avg.), highlighted by his 46-yard grab on the first play of the fourth quarter...Made the catch down the right sideline with CB Rashaan Melvin draped all over him, hauling in the pass at the Detroit 15...Added a 9-yard carry late in the third quarter...Left the game late in the first half due to injury, but did return.

▶Vs. Oakland (Oct. 20): Was limited to just 20 snaps due to ankle/ knee injuries, but posted a career-high 133 yards and a TD on two catches (66.5 avg.), setting a single-game franchise record for the most receiving vards in a game on two or fewer receptions (RB Paul Hornung, two catches for 115 yards at Baltimore on Dec. 12, 1965)...His 133 yards receiving were the most by an NFL player on two or fewer receptions since Rams WR Tavon Austin (2-138) on Nov. 10, 2013...Became the first Packer to post a pair of 50-yard catches in a game since WR Greg Jennings at St. Louis on Sept. 27, 2009...Tied a career franchise record with his third career 100-yard receiving game on three or fewer catches...On the opening play from scrimmage in the second half, beat CB Gareon Conley on a play-action pass for a 59-yard catch to the Oakland 19, which set up Rodgers' 3-yard TD run four plays later...With just under 6:30 remaining in the game, caught a pass from Rodgers on an out route at the Green Bay 31, making CB Gareon Conley miss on his tackle attempt right after the catch before taking it down the sideline for a 74-yard TD, the longest reception of his career.

►At Kansas City (Oct. 27): Started and played 43 snaps, posting a 10-yard reception.

► At L.A. Chargers (Nov. 3): Started and played 37 snaps.

▶Vs. Carolina (Nov. 10): Played 11 snaps on offense.

►At San Francisco (Nov. 24): Played 30 snaps and posted a 7-yard reception

► At N.Y. Giants (Dec. 1): Appeared on 18 plays on offense.

►Vs. Washington (Dec. 8): Played 10 snaps on offense.

▶Vs. Chicago (Dec. 15): Started and played seven snaps on offense.

▶At Minnesota (Dec. 23): Played 11 snaps on offense and had a

6-yard reception.

►At Detroit (Dec. 29): Started and played 20 snaps, posting two receptions for 19 yards (9.5 avg.).

68 Jared Veldheer, T, 10th Year, Hillsdale

- Originally selected by the Oakland Raiders in the third round (No. 69 overall) of the 2010 NFL Draft.
- Played in 118 regular-season games with 113 starts for the Raiders (2010-13), Arizona Cardinals (2014-17) and Denver Broncos (2018).
- Has started 91 games at left tackle, 21 at right tackle and one at center. Has started every game he has played in since Week 7 of his rookie season. **2019 SEASON:** Played in two games, seeing action on offense and special teams, and was inactive for one contest...Was activated from the exempt/commissioner permission list on Dec. 9...Was claimed off waivers from the New England Patriots on Nov. 29.

▶Vs. Chicago (Dec. 15): Inactive (healthy scratch).

► At Minnesota (Dec. 23): Made his debut with the Packers, appearing on four plays on special teams.

▶ At Detroit (Dec. 29): Saw his first action on offense with the Packers, taking over at RT for an injured Bryan Bulaga (concussion) late in the third quarter...Played the final 35 snaps of the game and was part of a line that allowed only one sack of QB Aaron Rodgers on the afternoon.

45 Danny Vitale, FB, 4th Year, Northwestern

- Appeared in the final five games of the season for the Packers in 2018 after being signed to the active roster from the practice squad on Dec. 1.
- Played in 24 games with nine starts for the Cleveland Browns in 2016-17, hauling in seven passes for 46 yards (6.6 avg.). Led the Browns with nine tackles on special teams in 2017.
- Was selected by the Tampa Bay Buccaneers in the sixth round (No. 197 overall) of the 2016 NFL Draft.

2019 SEASON: Played in 15 games with four starts and posted seven receptions for 97 yards (13.9 avg.) and a 3-yard carry...Among fullbacks/running backs with five-plus receptions, ranked No. 1 in the league in yards per catch...Had three receptions of 20-plus yards on the season...Was named an alternate for the Pro Bowl...Was tied for No. 3 on the team with seven tackles on special teams...Was inactive for one contest.

► At Chicago (Sept. 5): Started and played 11 snaps on offense...Also appeared on 19 plays on special teams.

►Vs. Minnesota (Sept. 15): Appeared on eight plays on offense and 20 on special teams...Registered a tackle on special teams.

▶Vs. Denver (Sept. 22): Started and played 19 snaps on offense... Posted a career-long 27-yard reception in the third quarter, setting up RB Aaron Jones' 1-yard TD run two plays later...Got behind LB Josey Jewell on a wheel route to make the catch before getting tripped up at the 1-yard line.

►Vs. Philadelphia (Sept. 26): Played 20 snaps on offense and 17 on special teams...Posted his first NFL carry, picking up 3 yards on a run up the middle early in the second quarter, and added two receptions for 15 yards (7.5 avg.).

► At Dallas (Oct. 6): Played 12 snaps on offense and 19 on special teams... Had a 9-vard reception early in the third quarter.

►Vs. Detroit (Oct. 14): Started, appearing on 10 plays on offense and 19 on special teams...Posted a tackle on special teams.

▶Vs. Oakland (Oct. 20): Played 17 snaps on offense and 16 on special teams, posting a career-high 43 receiving yards on two receptions (21.5 avg.)...Came out of the backfield to find an opening down the sideline on the Packers' second drive, hauling in the pass from QB Aaron Rodgers for 22 yards to the Green Bay 42...Early in the second quarter, caught a pass in the flat and picked up 21 yards to the Green Bay 43.

►At Kansas City (Oct. 27): Appeared on 14 plays on offense and 15 on special teams...Led the team with a season-high three tackles on special teams.

►At L.A. Chargers (Nov. 3): Played four snaps on offense and 12 on special teams...Recorded a tackle on special teams.

▶ Vs. Carolina (Nov. 10): Appeared on 13 plays on offense and nine

on special teams.

- ▶At San Francisco (Nov. 24): Played nine snaps on offense and posted a 3-yard reception...Also appeared on 18 plays on special teams.
- ►At N.Y. Giants (Dec. 1): Started and played 12 snaps on offense... Also appeared on eight plays on special teams and posted a tackle.
- ►Vs. Washington (Dec. 8): Played 12 snaps on offense and 11 on special teams.
- ►Vs. Chicago (Dec. 15): Appeared on five snaps on offense and 13 on special teams.
- ►At Minnesota (Dec. 23): Played eight snaps on offense and 17 on special teams.
- ►At Detroit (Dec. 29): Inactive (knee).

22 Dexter Williams, RB, Rookie, Notre Dame

- Led Notre Dame in rushing as a senior in 2018 with a career-high 995 yards on 158 carries (6.3 avg.), an average of 110.6 rushing yards per game.
- Also paced the Fighting Irish in rushing touchdowns with 12 in just nine games, the most by a Notre Dame RB since Jonas Gray posted the same number in 11 games in 2011. Registered a 97-yard TD run at Virginia Tech last season, the second-longest run in school history.
- Posted four games with 140-plus rushing yards in '18, highlighted by his career-high 202-yard output vs. Florida State.
- Was one of only eight FBS players in 2018 to average at least 6.3 yards per attempt (min. 150 carries) with 12-plus rushing TDs.
- **2019 SEASON:** Appeared in four games and had five carries for 11 yards (2.2 avg.)...Was inactive (healthy scratch) for 12 contests (Weeks 1-6, 10, 12-16).
- ►Vs. Oakland (Oct. 20): Made his NFL debut, appearing on six plays on offense and 11 on special teams...Had three carries for 2 yards (0.7 avg.) late in the fourth quarter with the Packers leading, 42-17.
- ► At Kansas City (Oct. 27): Played 11 snaps on special teams.
- ► At L.A. Chargers (Nov. 3): Appeared on six plays on special teams. ► At Detroit (Dec. 29): With RB Jamaal Williams and FB Danny Vitale both sidelined due to injuries, played four snaps on offense and had two carries for 9 yards (4.5 avg.).

30 Jamaal Williams, RB, 3rd Year, Brigham Young

- Is the only player in franchise history to register 400-plus rushing yards and 200-plus receiving yards in each of his first three seasons in the NFL.
- Posted 95 rushing yards and 61 receiving yards at the N.Y. Jets last season in Week 16, becoming just the third Packer since the 1970 AFL-NFL merger to have 95-plus rushing yards and 60-plus receiving yards in a game (RB John Brockington, Nov. 17, 1974, at Minnesota; RB Dorsey Levens, Nov. 16, 1997, at Indianapolis).
- Rushed for a team-high 556 yards in 2017, the fourth most by a Green Bay rookie in team history, and four touchdowns on 153 carries (3.6 avg.). Added 262 receiving yards and two TDs on 25 catches (10.5 avg.), the most receiving yards by a Green Bay rookie RB since Keith Woodside totaled 352 yards in 1988.
- After moving into the starting lineup in Week 11 as a rookie, posted 672 yards from scrimmage over that span (No. 11 in the NFL) and 455 rushing yards (No. 10). Registered 100-plus yards from scrimmage in four of the final six games.
- **2019 SEASON:** Played in 14 games with two starts and rushed for 460 yards and a TD on 107 carries (4.3 avg.)...Posted a career-high 39 receptions for 253 yards (6.5 avg.) and was tied for the team lead with a career-high five receiving TDs...Ranked tied for No. 2 in the league among RBs in receiving TDs (Chargers RB Austin Ekeler, eight)...His five receiving TDs were tied for the second most by a Green Bay RB in a single season (Johnny McNally, 10 in 1931)...Added five tackles on special teams...Was inactive for two contests.
- ▶ At Chicago (Sept. 5): Played 26 snaps on offense and carried the ball five times for 0 yards (0.0 avg.)...Added a pair of receptions for 15 yards (7.5 avg.).
- ►Vs. Minnesota (Sept. 15): Appeared on 35 plays on offense and rushed for 28 yards on nine attempts (3.1 avg.)...Added three catches for

- 13 yards (4.3 avg.) an a TD...Capped off Green Bay's opening drive with a 15-yard TD reception on a screen pass from QB Aaron Rodgers.
- ►Vs. Denver (Sept. 22): Led the team with a season-high 59 yards rushing on 12 carries (4.9 avg.) while adding two receptions for 27 yards (13.5 avg.)...Registered five rushing first downs and three runs of 10-plus yards.
- ▶Vs. Philadelphia (Sept. 26): Made his first start of the season as the Packers opened the game with two RBs...Caught a pass on the Packers' first play from scrimmage, but sustained a concussion on a late hit by Eagles DE Derek Barnett and did not return to the game.
- ▶ At Dallas (Oct. 6): Inactive (concussion), his first game missed due to injury in his career as his streak of games played came to an end at 36. ▶ Vs. Detroit (Oct. 14): Returned to action and paced the team with 104 rushing yards on just 14 carries (7.4 avg.), the fewest attempts by a Green Bay player in a 100-yard rushing game since RB James Starks (10-112) vs. San Diego on Oct. 18, 2015...Posted a career-long 45-yard run in the second quarter, Green Bay's longest carry of the season, as he took it up the middle and made a cut to make S Tavon Wilson miss on his way to the Detroit 10 to help set up a 37-yard Mason Crosby FG just before halftime... Added four receptions for 32 yards (8.0 avg.) and a TD, scoring from 5 yards out as he came in motion and took the pass from QB Aaron Rodgers out of the shotgun midway through the second quarter...His 136 yards from scrimmage was the second-highest single-game output of his career behind only his 156-yard effort at the N.Y. Jets in Week 16 last season.
- ▶Vs. Oakland (Oct. 20): Was tied for the team lead with four receptions for 26 yards (6.5 avg.) and a TD, scoring from 2 yards out on a pass in the flat from Rodgers late in the first half for his career-high third TD catch of the season...Rushed three times for 5 yards (1.7 avg.).
- ▶ At Kansas City (Oct. 27): Rushed for 22 yards and a TD on seven carries (3.1 avg.) and added three catches for 14 yards (4.7 avg.) and a score, his third career game with a rushing TD/receiving TD (two in 2017)...Late in the first quarter, took the shotgun handoff from Rodgers for a 1-yard TD run up the middle...Early in the fourth quarter on third-and-1 from the Kansas City 3, initially came across the middle before circling to the back corner of the end zone to make a diving TD catch with LB Ben Niemann in coverage.
- ▶At L.A. Chargers (Nov. 3): Started as the Packers opened with two RBs, finishing with 10 rushing yards on two carries (5.0 avg.) and six receptions for 39 yards (6.5 avg.) and a TD...Caught a 10-yard TD pass with 6:21 remaining in the game, giving him a TD reception for the fourth consecutive game as he tied Green (2003) for the longest single-season streak by a RB in team history.
- ►Vs. Carolina (Nov. 10): Rushed for 63 yards on 13 carries (4.8 avg.), picking up a season-high five first downs.
- ► At San Francisco (Nov. 24): Led the team with 45 rushing yards on 11 carries (4.1 avg.) and was tied for the team lead with seven receptions for 35 yards (5.0 avg.), matching his single-game career high for catches... Added a tackle on special teams.
- ►At N.Y. Giants (Dec. 1): Led the team with 41 yards rushing on 10 carries (4.1 avg.) and added four receptions for 26 yards (6.5 avg.)...Also posted a tackle on special teams.
- ►Vs. Washington (Dec. 8): Rushed for 24 yards on seven carries (3.4 avg.).
- ►Vs. Chicago (Dec. 15): Posted 26 rushing yards on eight carries (3.3 avg.) and added a 7-yard reception...Registered a tackle on special teams.
- ►At Minnesota (Dec. 23): Rushed for 33 yards on six carries (5.5 avg.) with two receptions for 19 yards (9.5 avg.) before exiting the game in the fourth quarter with a shoulder injury.
- ► At Detroit (Dec. 29): Inactive (shoulder).

38 Tramon Williams, CB, 13th Year, Louisiana Tech

- Has appeared in 159 of a possible 160 regular-season games for the Packers (2007-14, 2018), the third most among defensive backs in franchise history behind only LeRoy Butler (181), Willie Wood (166).
- Has 38 career interceptions (including playoffs), the most among active NFL players.

- Returned to the Packers and started all 16 games in 2018 after spending three seasons with the Cleveland Browns (2015-16) and Arizona Cardinals (2017).
- Has three career TDs, including INT returns of 43 yards (2011) and 70 yards (2010 postseason) and a 94-yard punt return (2007).
- Ranked No. 1 in the NFL with a combined nine interceptions in 2010 (six in regular season, three in postseason) and was chosen for the Pro Bowl as an injury replacement.
- Was one of only two NFL players (CB Terence Newman) to register at least one interception each season from 2007-17.
- **2019 SEASON:** Played in all 16 games with seven starts and posted 41 tackles (18 solo), a tackle for a loss, two interceptions, a forced fumble, a team-high two fumble recoveries and 11 passes defensed (No. 3 on the team).
- ►At Chicago (Sept. 5): Started at CB and played all 73 snaps, finishing with three tackles (all solo) and two passes defensed...Early in the second quarter, got his right hand in to break up a pass from QB Mitchell Trubisky intended for WR Allen Robinson...Late in the third quarter, came over to drill Robinson as he made a leaping catch near the pylon but landed out of bounds.
- ▶Vs. Minnesota (Sept. 15): Appeared on 21 plays on defense...On the final play of the game, knocked down a WR Stefon Diggs lateral to force a fumble, one that he also recovered at the Minnesota 37 to seal the victory with no time remaining...It marked his first game with a forced fumble and a fumble recovery since Nov. 10, 2013, vs. Philadelphia.
- ►Vs. Denver (Sept. 22): Played 45 snaps on defense and posted two assisted tackles.
- ►Vs. Philadelphia (Sept. 26): Appeared on 48 snaps and registered three tackles (one solo).
- ►At Dallas (Oct. 6): Played 65 of 72 snaps and registered four tackles (one solo) and two passes defensed.
- ►Vs. Detroit (Oct. 14): Appeared on 33 snaps and posted two tackles (one solo), a QB hit and a pass defensed...With the Packers trailing, 22-20, made a diving breakup of QB Matthew Stafford's pass over the middle intended for TE T.J. Hockenson.
- ▶ Vs. Oakland (Oct. 20): Appeared on 37 plays on defense.
- ►At Kansas City (Oct. 27): Started as the third CB and played 53 of 59 snaps, posting two tackles (one solo).
- ►At L.A. Chargers (Nov. 3): Started as the third CB and appeared on 69 of 71 snaps, finishing with six tackles (one solo).
- ▶Vs. Carolina (Nov. 10): Played 53 snaps on defense and registered two tackles (both solo) and an interception....Midway through the third quarter, picked off a QB Kyle Allen pass in the end zone intended for WR Jarius Wright, catching the deflection as Amos nearly intercepted the pass himself...The pick gave him an INT in 12 of his 13 seasons in the NFL.
- ►At San Francisco (Nov. 24): Played 33 snaps on defense and posted two assisted tackles and a pass defensed.
- ▶At N.Y. Giants (Dec. 1): Started as the third CB, appearing on 44 snaps and recording three tackles (all assisted), an interception and two passes defensed...Midway through the fourth quarter, ran stride for stride with WR Darius Slayton and made a leaping interception of QB Daniel Jones' pass at the Green Bay 38.
- ▶Vs. Washington (Dec. 8): Started in place of CB Kevin King (shoulder) and played 60 of 65 snaps...Registered three tackles (one solo).
- ▶Vs. Chicago (Dec. 15): Started as the third CB, appearing on 63 of 84 snaps, and posted four tackles (all solo), a fumble recovery and a pass defensed...With just under two minutes remaining in the game, broke up a QB Mitchell Trubisky pass over the middle intended for WR Anthony Miller...Clinched the win on the final play of the game when he recovered a TE Jesper Horsted fumble at the Green Bay 2 after two laterals by the Bears.
- ►At Minnesota (Dec. 23): Played 30 snaps and registered three tackles (one solo) and a pass defensed...Late in the first half, broke up a QB Kirk Cousins pass intended for WR Laquon Treadwell in the flat to force a three-and-out, nearly making the interception on the play.
- ▶ At Detroit (Dec. 29): Started as the third CB and played 45 of 60

snaps, posting two tackles (both solo)...Late in the third quarter, came up to bring down CB Jamal Agnew for a 2-yard loss on a screen pass...On the next play, broke up a pass from QB David Blough intended for WR Chris Lacy near the sideline, nearly picking off the pass as the Packers forced a three-and-out.

National Football League Game Summary

NFL Copyright © 2019 by The National Football League. All rights reserved. This summary and play-by-play is for the express purpose of assisting media in their coverage of the game; any other use of this material is prohibited without the written permission of the National Football League. Updated: 12/31/2019

Date: Sunday, 12/29/2019 Start Time: 1:02 PM EST **Green Bay Packers at Detroit Lions**

> at Ford Field, Detroit **Game Day Weather -**

Game Weather: Controlled Climate Played Indoors on Turf: Field Turf

Temp: 68° F (20.0° C) Humidity: 70%,

Outdoor Weather: 44 deg F, Winds E at 8mph, Humidity 96%,

Officials -

Referee: Hochuli, Shawn (83) Line Judge: Bradley, Greg (98)

Back Judge: Martinez, Rich (39)

Umpire: King, Paul (121) Field Judge: Hill, Tom (97)

Down Judge: Camp, Ed (134) Side Judge: Coleman, James (95)

Replay Official: Madsen, Carl (0)

- Lineups -

	Green Bay Packers					Detroit Lions						
	Offense		Defense			Offense			Defense			
WR	17 D.Adams	DE	94 D.Lowry	WR	19	K.Golladay	DE	90	T.Flowers			
LT	69 D.Bakhtiari	NT	97 K.Clark	WR	15	C.Lacy	DT	98	D.Harrison Sr.			
LG	74 E.Jenkins	OLB	91 P.Smith	LT	68	T.Decker	DT	99	J.Atkins			
С	63 C.Linsley	ILB	50 B.Martinez	LG	76	O.Aboushi	LB	35	M.Killebrew			
RG	77 B.Turner	OLB	55 Z.Smith	C	77	F.Ragnow	OLB	42	D.Kennard			
RT	75 B.Bulaga	СВ	23 J.Alexander	RG	60	G.Glasgow	СВ	29	R.Melvin			
TE	80 J.Graham	СВ	20 K.King	RT	65	T.Crosby	OLB	44	J.Reeves-Maybin			
WR	83 M.Valdes-Scantling	д СВ	38 T.Williams	TE	83	J.James	СВ	23	D.Slay			
WR	13 A.Lazard	S	31 A.Amos	WR	80	D.Amendola	СВ	27	J.Coleman			
QB	12 A.Rodgers	S	26 D.Savage	QB	10	D.Blough	DB	32	T.Wilson			
RB	33 A.Jones	S	35 I.Campbell	RB	33	K.Johnson	DB	21	T.Walker			

Substitutions Substitutions -

K 2 M.Crosby, P 6 J.Scott, WR 16 J.Kumerow, RB 22 D.Williams, CB 29 K.Hollman, RB 32 T.Ervin, CB 37 J.Jackson, CB 39 C.Sullivan, LB 42 O.Burks, LS 43 H.Bradley, LB 44 T.Summers, LB 51 K.Fackrell, LB 52 R.Gary, G 62 L.Patrick, T 68 J.Veldheer, WR 81 G.Allison, TE 85 R.Tonyan, TE 87 J.Sternberger, TE 89 M.Lewis, DL 90 M.Adams, LB 93 B.Goodson, DL 95 T.Lancaster, DL 96 K.Keke

K 5 M.Prater, P 6 S.Martin, WR 14 T.Fulgham, CB 24 A.Oruwariye, S 25 W.Harris, RB 31 T.Johnson, CB 38 M.Ford, CB 39 J.Agnew, RB 41 J.McKissic, RB 43 B.Scarbrough, LS 48 D.Muhlbach, S 49 C.Moore, LB 53 J.Cabinda, LB 54 S.Longa, LB 57 A.Pittman, DT 61 J.Meder, G 63 B.Benzschawel, T 70 D.Skipper, DT 75 F.Herron, TE 82 L.Thomas, TE 89 I.Nauta, DE 94 A.Bryant, DE 95 R.Okwara

Did Not Play -Did Not Play —

QB 8 T.Boyle QB 1 K.Sloter

> Not Active **Not Active**

WR 11 R.Grant, S 25 W.Redmond, RB 30 J.Williams, FB 45 D.Vitale, T/G 70 A.Light, T 79 J.Leglue

CB 28 M.Jackson, CB 30 D.Virgin, RB 36 W.Hills, DE 69 J.Wynn, T 71 R.Wagner, T 74 C.Benenoch, DT 91 A.Robinson

Field Goals (made () & missed) _

M.Crosby	(32) 51WL (40) (33)	M.Prater		(42) (56)			
		1	2	3	4	ОТ	Total
VISITOR:	Green Bay Packers	0	3	7	13	0	23
HOME:	Detroit Lions	7	10	0	3	0	20

Scoring Plays

Team	Qtr	Time	Play Description (Extra Point) (Drive Info)	Visitor	Home
Lions	1	7:59	D.Blough 19 yd. pass from D.Amendola (M.Prater kick) (8-73, 4:14)	0	7
Lions	2	3:13	K.Johnson 1 yd. run (M.Prater kick) (11-80, 5:52)	0	14
Packers	2	0:20	M.Crosby 32 yd. Field Goal (10-76, 2:53)	3	14
Lions	2	0:00	M.Prater 42 yd. Field Goal (4-51, 0:20)	3	17
Packers	3	3:10	D.Adams 20 yd. pass from A.Rodgers (M.Crosby kick) (12-95, 5:50)	10	17
Packers	4	12:07	M.Crosby 40 yd. Field Goal (12-51, 4:32)	13	17
Lions	4	11:08	M.Prater 56 yd. Field Goal (4-38, 0:59)	13	20
Packers	4	5:19	A.Lazard 28 yd. pass from A.Rodgers (M.Crosby kick) (7-40, 2:33)	20	20
Packers	4	0:00	M.Crosby 33 yd. Field Goal (8-68, 1:20)	23	20

National Football League Game Summary

NFL Copyright © 2019 by The National Football League. All rights reserved. This summary and play-by-play is for the express purpose of assisting media in their coverage of the game; any other use of this material is prohibited without the written permission of the National Football League.

Updated: 12/31/2019

Paid Attendance: 62,840 Time: 3:20

Green Bay Packers vs Detroit Lions 12/29/2019 at Ford Field

Final Individual Statistics

	Gree	en Bay	y Pac	kers								Detroi	t Lior	าร			
RUSHING			ATT	YDS	AVG	LG	TD	RUSH	IING				ATT	YDS	AVG	LG	TD
A.Jones			25	100	4.0	14	0	T.Johr	nson				3	65	21.7	40	0
T.Ervin			1	10	10.0	10	0	K.Johr	nson				11	53	4.8	20	1
D.Williams			2	9	4.5	5	0	B.Scar	broug	h			9	42	4.7	15	0
A.Rodgers			2	1	0.5	2	0	D.Blou	ıgh				2	11	5.5	6	0
Total			30	120	4.0	14	0	Total					25	171	6.8	40	1
PASSING	ATT	СМР	YDS	SK/YD	TD L	G IN	RT	PASS	ING		ATT	СМР	YDS	SK/YD	TD L	.G IN	RT
A.Rodgers	55	27	323	1/11	2 3	3 1	72.0	D.Blou	ıgh		29	12	122	1/7	0 4	42 1	39.7
								D.Ame	endola		1	1	19	0/0	1 1	L 9 0	158.3
Total	55	27	323	1/11	2 3	3 1	72.0	Total			30	13	141	1/7	1 4	42 1	55.0
PASS RECEIVING		TAR	REC	YDS	AVG	LG	TD	PASS	RECE	IVING		TAR	REC	YDS	AVG	LG	TD
D.Adams		13	7	93	13.3	33	1	K.Goll	aday			4	3	72	24.0	42	0
A.Lazard		8	4	69	17.3	28	1	D.Ame	endola			4	2	16	8.0	9	0
J.Graham		7	4	49	12.3	20	0	C.Lacy	/			7	2	12	6.0	7	0
G.Allison		4	3	17	5.7	7	0	J.Jam	es			3	2	5	2.5	7	0
A.Jones		6	2	43	21.5	31	0	D.Blou	ıgh			1	1	19	19.0	19	1
M.Valdes-Scantling		7	2	19	9.5	11	0	L.Tho	mas			3	1	15	15.0	15	0
R.Tonyan		3	2	9	4.5	9	0	J.McK	issic			2	1	4	4.0	4	0
M.Lewis		1	1	12	12.0	12	0	J.Agne	ew			2	1	-2	-2.0	-2	0
J.Kumerow		2	1	7	7.0	7	0	T.Johr	nson			2	0	0	0.0	0	0
T.Ervin		3	1	5	5.0	5	0	T.Fulg	ham			1	0	0	0.0	0	0
Total		54	27	323	12.0	33	2	Total				29	13	141	10.8	42	1
INTERCEPTIONS			NO	YDS	AVG	LG	TD	INTE	RCEP1	TIONS			NO	YDS	AVG	LG	TD
B.Martinez			1	22	22.0	22	0	A.Oru	wariye				1	0	0.0	0	0
Total			1	22	22.0	22	0	Total					1	0	0.0	0	0
PUNTING	NO	YDS	AVG	NET	ТВ	IN20	LG	PUNT	ING		NO	YDS	AVG	NET	ТВ	IN20	LG
J.Scott	5	221	44.2	38.0	1	2	51	S.Mar	tin		7	317	45.3	40.0	1	2	52
Total	5	221	44.2	38.0	1	2	51	Total			7	317	45.3	40.0	1	2	52
PUNT RETURNS		NO	YDS	AVG	FC	LG	TD	PUNT	RETU	JRNS		NO	YDS	AVG	FC	LG	TD
T.Ervin		2	17	8.5	3	16	0	J.Agne	ew			1	11	11.0	1	11	0
[DOWNED]		1	0	0.0	0	0	0	[DOW				2	0	0.0	0	0	0
[TOUCHBACK]		1	0	0.0	0	0	0	_	CHBAC	K]		1	0	0.0	0	0	0
Total		2	17	8.5	3	16	0	Total				1	11	11.0	1	11	0
KICKOFF RETURNS		NO	YDS	AVG	FC	LG	TD	KICK	OFF R	ETURNS		NO	YDS	AVG	FC	LG	TD
T.Ervin		4	89	22.3	0	33	0	[TOU	CHBAC	K]		5	0	0.0	0	0	0
Total		4	89	22.3	0	33	0	Total				0	0	0.0	0	0	0
Green Bay F	ackers																
FUMBLES				FUM	LOST	0/	WN-REC	YDS	TD	FORCED	OPF	P-REC	YDS	TD	OUT-	BDS	
G.Allison				1	C		0	0	0	0		0	0	0		1	
Total				1	C		0	0	0	0		0	0	0		1	
Detroit Lion	s							VP 5		F0F 5==	 -		VP 5				
FUMBLES				FUM	LOST	01	WN-REC	YDS	TD	FORCED	OPF	P-REC	YDS	TD	OUT-	BDS	
J.Coleman				0	C		0	0	0	1		0	0	0		0	
Total				0	C		0	0	0	1		0	0	0		0	

Green Bay Packers vs Detroit Lions 12/29/2019 at Ford Field

Final Team Statistics

	Visitor Packers	Home Lions
TOTAL FIRST DOWNS	25	17
By Rushing	6	9
By Passing	18	5
By Penalty	1	3
THIRD DOWN EFFICIENCY	8-20-40%	3-12-25%
FOURTH DOWN EFFICIENCY	2-2-100%	1-1-100%
TOTAL NET YARDS	432	305
Total Offensive Plays (inc. times thrown passing)	86	56
Average gain per offensive play	5.0	5.4
NET YARDS RUSHING	120	171
Total Rushing Plays	30	25
Average gain per rushing play	4.0	6.8
Tackles for a loss-number and yards	0-0	3-7
NET YARDS PASSING	312	134
Times thrown - yards lost attempting to pass	1-11	1-7
Gross yards passing	323	141
PASS ATTEMPTS-COMPLETIONS-HAD INTERCEPTED	55-27-1	30-13-1
Avg gain per pass play (inc.# thrown passing)	5.6	4.3
KICKOFFS Number-In End Zone-Touchbacks	5-5-5	4-1-0
PUNTS Number and Average	5-44.2	7-45.3
Had Blocked	0	0
FGs - PATs Had Blocked	0-0	0-0
Net Punting Average	38.0	40.0
TOTAL RETURN YARDAGE (Not Including Kickoffs)	39	11
No. and Yards Punt Returns	2-17	1-11
No. and Yards Kickoff Returns	4-89	0-0
No. and Yards Interception Returns	1-22	1-0
PENALTIES Number and Yards	9-97	4-50
FUMBLES Number and Lost	1-0	0-0
TOUCHDOWNS	2	2
Rushing	0	1
Passing	2	1
EXTRA POINTS Made-Attempts	2-2	2-2
Kicking Made-Attempts	2-2	2-2
FIELD GOALS Made-Attempts	3-4	2-2
RED ZONE EFFICIENCY	0-2-0%	2-2-100%
GOAL TO GO EFFICIENCY	0-0-0%	1-1-100%
SAFETIES	0	0
FINAL SCORE	23	20
TIME OF POSSESSION	34:56	25:04

Green Bay Packers vs Detroit Lions 12/29/2019 at Ford Field

Ball Possession And Drive Chart

Green Bay Packers

#	Time Recd	Time Lost		How Ball Obtained	Drive Began	# Play	Yds Gain	Yds Pen	Net Yds	1st Down	Last Scrm	How Given Up
1	13:16	12:13	1:03	Punt	GB 20	3	2	0	2	0	GB 22	Punt
2	7:59	2:27	5:32	Kickoff	GB 43	10	32	-15	17	2	DET 40	Punt
3	1:05	12:45	3:20	Punt	GB 37	6	9	0	9	1	GB 46	Punt
4	10:36	9:05	1:31	Punt	GB 34	4	17	0	17	1	DET 49	Punt
5	3:13	0:20	2:53	Kickoff	GB 10	10	76	0	76	3	* DET 14	Field Goal
6	15:00	11:04	3:56	Kickoff	GB 29	9	43	-5	38	2	DET 33	Missed FG
7	9:00	3:10	5:50	Punt	GB 5	12	95	0	95	6	DET 20	Touchdown
8	1:39	12:07	4:32	Punt	GB 27	12	51	0	51	4	DET 22	Field Goal
9	11:08	10:36	0:32	Kickoff	GB 23	3	0	0	0	0	GB 23	Punt
10	7:52	5:19	2:33	Interception	DET 40	7	40	0	40	2	DET 28	Touchdown
11	3:34	1:40	1:54	Punt	GB 26	6	14	-10	4	1	GB 30	Interception
12	1:20	0:00	1:20	Punt	GB 17	8	53	15	68	3	* DET 15	Field Goal

(331) Average GB 28

#	Time Recd	Time Lost		How Ball Obtained	Drive Began	# Play	Yds Gain	Yds Pen	Net Yds	1st Down	Last Scrm	How Given Up
1	15:00	13:16	1:44	Kickoff	DET 25	4	16	15	31	2	GB 44	Punt
2	12:13	7:59	4:14	Punt	DET 27	8	83	-10	73	4	* GB 19	Touchdown
3	2:27	1:05		Punt	DET 7	3	8	0	8	0	DET 15	Punt
4	12:45	10:36		Punt	DET 10	4	10	0	10	1	DET 20	Punt
5	9:05	3:13	5:52	Punt	DET 20	11	83	-3	80	4	* GB 1	Touchdown
6	0:20	0:00	0:20	Kickoff	DET 25	4	51	0	51	2	GB 24	Field Goal
7	11:04	9:00	2:04	Missed FG	DET 41	5	17	0	17	1	GB 42	Punt
8	3:10	1:39		Kickoff	DET 25	3	1	0	1	0	DET 26	Punt
9	12:07	11:08		Kickoff	DET 25	4	3	35	38	1	GB 37	Field Goal
10	10:36	7:52	2:44	Punt	DET 44	5	5	0	5	1	DET 49	Interception
11	5:19	3:34	1:45	Kickoff	DET 25	4	23	0	23	1	DET 48	Punt
12	1:40	1:20	0:20	Interception	DET 26	3	5	0	5	0	DET 31	Punt

(300) Average DET 25

^{*} inside opponent's 20

Time of	Possession by Quarter	1st	2nd	3rd	4th	ОТ	Total
Visitor	Green Bay Packers	7:40	6:39	11:25	9:12		34:56
Home	Detroit Lions	7:20	8:21	3:35	5:48		25:04

Kickoff Drive No.-Start AveragePackers: 4 - GB 26
Lions: 5 - DET 25

Green Bay Packers vs Detroit Lions 12/29/2019 at Ford Field

Final Defensive Statistics

Green Bay Packers			R	egular	Defens	ive Pl	lays					S	Special '	Team	ıs			Misc		
	TKL	AST	СОМВ	SK	/ YDS	TFL	Q	IN	PD	FF	FR	TKL	AST	FF	FR	BL	TKL	AST	FF	FR
B.Martinez	5	2	7	1	7	1	1	1	1	0	0	0	0	0	0	0	0	0	0	0
K.Clark	3	3	6	0	0	1	0	0	0	0	0	0	0	0	0	0	0	0	0	0
J.Alexander	5	0	5	0	0	0	0	0	1	0	0	0	0	0	0	0	0	0	0	0
A.Amos	5	0	5	0	0	1	0	0	0	0	0	0	0	0	0	0	0	0	0	0
D.Savage	3	0	3	0	0	1	0	0	0	0	0	0	0	0	0	0	0	0	0	0
K.King	2	1	3	0	0	0	0	0	1	0	0	0	0	0	0	0	0	0	0	0
K.Fackrell	2	0	2	0	0	0	0	0	0	0	0	1	0	0	0	0	0	0	0	0
C.Sullivan	2	0	2	0	0	0	0	0	0	0	0	0	0	0	0	0	0	0	0	0
D.Lowry	2	0	2	0	0	0	0	0	0	0	0	0	0	0	0	0	0	0	0	0
T.Williams	1	1	2	0	0	1	0	0	1	0	0	0	0	0	0	0	0	0	0	0
P.Smith	1	0	1	0	0	0	0	0	1	0	0	0	0	0	0	0	0	0	0	0
I.Campbell	1	0	1	0	0	0	0	0	0	0	0	0	0	0	0	0	0	0	0	0
K.Keke	1	0	1	0	0	0	0	0	0	0	0	0	0	0	0	0	0	0	0	0
Z.Smith	0	1	1	0	0	0	2	0	0	0	0	0	0	0	0	0	0	0	0	0
J.Kumerow	0	0	0	0	0	0	0	0	0	0	0	0	0	0	0	0	1	0	0	0
Total	33	8	41	1	7	5	3	1	5	0	0	1	0	0	0	0	1	0	0	0

TKL = Tackle AST = Assist COMB = Combined QH=QB Hit IN = Interception PD = Pass Defense FF = Forced Fumble FR = Fumble Recovery

Detroit Lions			R	egular	Defensi	ive Pla	ays					S	pecial '	Гeam	s			Misc		
	TKL	AST	СОМВ	SK	/ YDS	TFL (QH	IN	PD	FF	FR	TKL	AST	FF	FR	BL	TKL	AST	FF	FR
R.Melvin	8	1	9	0	0	0	0	0	0	0	0	0	0	0	0	0	0	0	0	0
T.Wilson	3	3	6	0	0	0	0	0	1	0	0	0	0	0	0	0	0	0	0	0
J.Atkins	3	2	5	0	0	0	0	0	0	0	0	0	0	0	0	0	0	0	0	0
W.Harris	4	0	4	1	11	1	1	0	1	0	0	0	0	0	0	0	0	0	0	0
A.Oruwariye	4	0	4	0	0	0	0	1	1	0	0	0	0	0	0	0	0	0	0	0
T.Walker	3	1	4	0	0	0	0	0	2	0	0	2	0	0	0	0	0	0	0	0
J.Reeves-Maybin	2	2	4	0	0	0	0	0	0	0	0	0	0	0	0	0	0	0	0	0
D.Harrison Sr.	2	2	4	0	0	0	0	0	0	0	0	0	0	0	0	0	0	0	0	0
A.Bryant	1	3	4	0	0	0	0	0	0	0	0	0	0	0	0	0	0	0	0	0
D.Slay	3	0	3	0	0	0	0	0	1	0	0	0	0	0	0	0	0	0	0	0
J.Coleman	3	0	3	0	0	0	0	0	0	1	0	0	0	0	0	0	0	0	0	0
M.Killebrew	3	0	3	0	0	0	0	0	0	0	0	1	0	0	0	0	0	0	0	0
S.Longa	2	1	3	0	0	0	0	0	0	0	0	0	0	0	0	0	0	0	0	0
R.Okwara	0	2	2	0	0	0	2	0	0	0	0	0	0	0	0	0	0	0	0	0
F.Herron	0	2	2	0	0	0	0	0	0	0	0	0	0	0	0	0	0	0	0	0
T.Flowers	0	1	1	0	0	0	2	0	0	0	0	0	0	0	0	0	0	0	0	0
A.Pittman	0	1	1	0	0	0	1	0	0	0	0	0	0	0	0	0	0	0	0	0
L.Thomas	0	0	0	0	0	0	0	0	0	0	0	2	0	0	0	0	0	0	0	0
J.Cabinda	0	0	0	0	0	0	0	0	0	0	0	1	0	0	0	0	0	0	0	0
J.James	0	0	0	0	0	0	0	0	0	0	0	0	0	0	0	0	1	0	0	0
Total	41	21	62	1	11	1	6	1	6	1	0	6	0	0	0	0	1	0	0	0

Green Bay Packers vs Detroit Lions 12/29/2019 at Ford Field

First Half Summary

PERIOD SCORES

TIME OF POSSESSION

		Scoring riays	
		Scoring Plays -	
Lions	7 10 = 17	Lions	15:41
Packers	0 3 = 3	Packers	14:19

Team	Qtr	Time	Play Description (Extra Point) (Drive Info)		Visitor	Home
Lions	1	7:59	D.Blough 19 yd. pass from D.Amendola (M.Prater kick) (8-73, 4:14)		0	7
Lions	2	3:13	K.Johnson 1 yd. run (M.Prater kick) (11-80, 5:52)		0	14
Packers	2	0:20	M.Crosby 32 yd. Field Goal (10-76, 2:53)		3	14
Lions	2	0:00	M.Prater 42 yd. Field Goal (4-51, 0:20)		3	17
				Green Bay Packers	Detroit	Lions
TOTAL FIRS	ST DOWN	S		7		13
First D	owns Rusl	ning-Pass	sing-by Penalty	3 - 4 - 0	6	- 5 - 2
THIRD DOW	N EFFICI	ENCY		3-9-33%	2-6	5-33%
TOTAL NET	YARDS			136		251
Total C	Offensive P	lays		32		33
NET YARDS	RUSHIN	G		57		117
NET YARDS	S PASSING	3		79		134
Gross	Yards Pas	sing		90		134
Times	thrown-ya	rds lost at	ttempting to pass	1-11		0-0
Pass Attem	pts-Comp	letions-F	lad Intercepted	18 - 6 - 0	17 -	10 - 0
Punts-Numl	ber and A	verage		4 - 44.3		3 - 46
Penalties-N	umber an	d Yards		5 - 47		2 - 20
Fumbles-Nu	umber and	l Lost		1 - 0		0 - 0
Red Zone E	fficiency			0-1-0%	2-2-	100%
Average Drive Start GB 29						ET 19

	Gr	een Ba	y Pack	ers					I	Detroit	Lions					
RUSHING			ATT	YDS	AVG	LG	TD	RUSHING			ATT	YDS	AVG	;	LG	TD
A.Jones			10	38	3.8	14	0	T.Johnson			3	65	21.7	7	40	C
T.Ervin			1	10	10.0	10	0	K.Johnson			7	24	3.4	4	14	1
D.Williams			2	9	4.5	5	0	B.Scarbrough			5	23	4.6	5	15	C
								D.Blough			1	5	5.0)	5	C
Total			13	57	4.4	14	0	Total			16	117	7.3	3	40	1
PASSING	ATT	СМР	YDS	SK/YD	TD LG	IN	RT	PASSING	ATT	СМР	YDS	SK/YD	TD	LG	IN	RT
A.Rodgers	18	6	90	1/11	0 33	0	50.7	D.Blough	16	9	115	0/0	0	42	0	78.9
								D.Amendola	1	1	19	0/0	1	19	0	158.3
Total	18	6	90	1/11	0 33	0	50.7	Total	17	10	134	0/0	1	42	0	103.6
PASS RECEIVING		TAR	REC	YDS	AVG	LG	TD	PASS RECEIVING		TAR	REC	YDS	AVG	ì	LG	TD
D.Adams		4	2	50	25.0	33	0	K.Golladay		4	3	72	24.0)	42	С
J.Graham		3	2	22	11.0	18	0	D.Amendola		3	2	16	8.0)	9	C
A.Jones		4	1	12	12.0	12	0	J.James		2	2	5	2.5	5	7	C
G.Allison		1	1	6	6.0	6	0	D.Blough		1	1	19	19.0)	19	1
M.Valdes-Scantling		3	0	0	0.0	0	0	L.Thomas		2	1	15	15.0)	15	C
T.Ervin		1	0	0	0.0	0	0	C.Lacy		3	1	7	7.0)	7	C
A.Lazard		1	0	0	0.0	0	0	T.Johnson		1	0	0	0.0)	0	C
								J.McKissic		1	0	0	0.0)	0	C
Total		17	6	90	15.0	33	0	Total		17	10	134	13.4	4	42	1

Green Bay Packers			Re	egular	Defens	ive Pla	ays					Spe	cial Te	ams				Misc		
	TKL	AST	СОМВ	SK	/ YDS	TFL	Q	IN	PD	FF	FR	TKL	AST	FF	FR	BL	TKL	AST	FF	FR
J.Alexander	4	0	4	0	0	0	0	0	1	0	0	0	0	0	0	0	0	0	0	0
A.Amos	4	0	4	0	0	1	0	0	0	0	0	0	0	0	0	0	0	0	0	0
B.Martinez	4	0	4	0	0	0	0	0	0	0	0	0	0	0	0	0	0	0	0	0
D.Savage	3	0	3	0	0	1	0	0	0	0	0	0	0	0	0	0	0	0	0	0
Total	15	0	15	0	0	2	0	0	1	0	0	0	0	0	0	0	0	0	0	0

Green Bay Packers vs Detroit Lions 12/29/2019 at Ford Field

First Half Summary

Detroit Lions			Re	egular	Defens	ive Pla	ays					S	Special '	Team	าร			Misc		
	TKL	AST	СОМВ	SK	/ YDS	TFL	QН	IN	PD	FF	FR	TKL	AST	FF	FR	BL	TKL	AST	FF	FR
R.Melvin	5	1	6	0	0	0	0	0	0	0	0	0	0	0	0	0	0	0	0	0
D.Harrison Sr.	2	2	4	0	0	0	0	0	0	0	0	0	0	0	0	0	0	0	0	0
J.Coleman	2	0	2	0	0	0	0	0	0	1	0	0	0	0	0	0	0	0	0	0
W.Harris	2	0	2	1	11	1	1	0	0	0	0	0	0	0	0	0	0	0	0	0
Total	11	3	14	1	11	1	1	0	0	1	0	0	0	0	0	0	0	0	0	0

First Quarter **Play By Play** 12/29/2019

GB wins the coin toss and elects to defer. DET elects to Receive, and GB elects to defend the east goal.

M.Crosby kicks 65 yards from GB 35 to end zone, Touchback.

De

1-10-DET 46

1-20-DET 36

2-5-GB 49

1-10-GB 36

2-7-GB 33

1-10-GB 19

Detroit Lions at 15:	00	
1-10-DET 25	(15:00) (Shotgun) D.Blough pass incomplete short left to K.Golladay (K.King) [Z.Smith].	
	PENALTY on GB-Z.Smith, Roughing the Passer, 15 yards, enforced at DET 25 - No Play.	X1
1-10-DET 40	(14:57) K.Johnson up the middle to 50 for 10 yards (I.Campbell).	R2
<u>1-10-50</u>	(14:25) B.Scarbrough left end to DET 47 for -3 yards (T.Williams; Z.Smith).	
2-13-DET 47	(13:49) (Shotgun) D.Blough pass short right to D.Amendola to GB 44 for 9 yards (J.Alexander).	
3-4-GB 44	(13:28) (No Huddle, Shotgun) D.Blough pass incomplete short right to C.Lacy.	
4-4-GB 44	(13:25) S.Martin punts 44 yards to end zone, Center-D.Muhlbach, Touchback.	
Green Bay Packers	at 13:16	
1-10-GB 20	(13:16) (Shotgun) A.Rodgers pass incomplete deep middle to J.Graham.	
2-10-GB 20	(13:11) A.Jones left end to GB 22 for 2 yards (R.Melvin).	
3-8-GB 22	(12:27) (Shotgun) A.Rodgers pass incomplete deep right to M.Valdes-Scantling.	
4-8-GB 22	(12:21) J.Scott punts 51 yards to DET 27, Center-H.Bradley, fair catch by J.Agnew.	
Detroit Lions at 12:	13	
1-10-DET 27	(12:13) (Shotgun) D.Blough pass incomplete short middle to K.Golladay.	
2-10-DET 27	(12:10) (Shotgun) K.Johnson right tackle to DET 29 for 2 yards (K.Clark).	
3-8-DET 29	(11:29) (Shotgun) D.Blough pass deep middle to K.Golladay to DET 46 for 17 yards (A.Amos).	P3

GB 0 DET 7, 8 plays, 73 yards, 4:14 drive, 7:01 elapsed

P4

R5

P6

Ρ1

R2

S.Martin kicks 55 yards from DET 35 to GB 10. T.Ervin to GB 43 for 33 yards (T.Walker).

(10:56) K.Johnson up the middle ran ob at GB 34 for 20 yards (J.Alexander).

(9:18) B.Scarbrough up the middle to GB 33 for 3 yards (K.Fackrell).

(8:45) T.Johnson left end pushed ob at GB 19 for 14 yards (K.Fackrell).

M.Prater extra point is GOOD, Center-D.Muhlbach, Holder-S.Martin.

(1:18) (Shotgun) D.Blough pass incomplete short right to J.McKissic.

(1:13) S.Martin punts 48 yards to GB 37, Center-D.Muhlbach, fair catch by T.Ervin.

PENALTY on DET-T.Crosby, Offensive Holding, 10 yards, enforced at DET 46 - No Play.

(9:52) (Shotgun) D.Blough pass short left to K.Golladay to GB 36 for 13 yards (K.King).

(8:07) (Shotgun) D.Amendola pass short left to D.Blough for 19 yards, TOUCHDOWN.

(10:27) (Shotgun) B.Scarbrough up the middle to GB 49 for 15 yards (B.Martinez).

Green Bay Packers at 7:59, (1st play from scrimmage 7:53)

Green day Fackers	at 7:59, (1st play from scrimmage 7:55)
1-10-GB 43	(7:53) (Shotgun) A.Rodgers pass incomplete short left to A.Jones.
2-10-GB 43	(7:49) A.Rodgers pass incomplete short right. ball thrown away
3-10-GB 43	(7:41) (Shotgun) A.Rodgers pass deep right to D.Adams ran ob at DET 40 for 17 yards.
<u>1-10-DET 40</u>	(7:08) (Shotgun) A.Jones up the middle to DET 38 for 2 yards (J.Coleman).
2-8-DET 38	(6:22) A.Jones up the middle to DET 31 for 7 yards (J.Reeves-Maybin; T.Flowers).
3-1-DET 31	(5:35) A.Jones up the middle to DET 31 for no gain (D.Harrison Sr.).
4-1-DET 31	(4:51) A.Jones up the middle to DET 29 for 2 yards (S.Longa; J.Atkins).
<u>1-10-DET 29</u>	(4:09) (Shotgun) A.Rodgers pass incomplete deep left to T.Ervin.
2-10-DET 29	(4:04) D.Williams left end to DET 25 for 4 yards (R.Melvin). DET-R.Melvin was injured during the play.
3-6-DET 25	(3:22) (Shotgun) A.Rodgers pass short left to A.Jones to DET 19 for 6 yards (T.Wilson).
	PENALTY on GB-D.Adams, Offensive Pass Interference, 10 yards, enforced at DET 25 - No Play.
3-16-DET 35	(3:02) PENALTY on GB, Illegal Substitution, 5 yards, enforced at DET 35 - No Play.
3-21-DET 40	(2:41) (Shotgun) A.Rodgers pass incomplete short middle to M.Valdes-Scantling.
4-21-DET 40	(2:36) J.Scott punts 33 yards to DET 7, Center-H.Bradley, downed by GB-K.Hollman.
Detroit Lions at 2:27	1
1-10-DET 7	(2:27) (Shotgun) B.Scarbrough up the middle to DET 7 for no gain (B.Martinez).
2-10-DET 7	(1:49) (Shotgun) B.Scarbrough up the middle to DET 15 for 8 yards (B.Martinez).

Green Bay Packers at 1:05

3-2-DET 15

4-2-DET 15

Green Bay Packers vs Detroit Lions at Ford Field

1-10-GB 37 (1:05) A.Jones left tackle to GB 39 for 2 yards (D.Harrison Sr.).

2-8-GB 39 (:23) A.Jones left tackle to GB 43 for 4 yards (R.Okwara; D.Harrison Sr.).

END OF QUARTER		Time	F	irst D	owns		Efficiencies			
	Score	Poss	R	P	X	T	3 Down	4 Down		
Green Bay Packers	0	7:40	1	1	0	2	1/4	1/1		
Detroit Lions	7	7:20	2	3	1	6	1/3	0/0		

Play By Play	Second Quarter 12/2	9/2019
Green Bay Packers co	ontinued.	
3-4-GB 43	(15:00) (Shotgun) A.Rodgers pass short left to A.Jones pushed ob at DET 45 for 12 yards (R.Melvin).	P3
1-10-DET 45	(14:25) (Shotgun) A.Jones up the middle to DET 43 for 2 yards (A.Bryant; D.Harrison Sr.).	
2-8-DET 43	(13:44) (Shotgun) A.Rodgers pass deep right to D.Adams ran ob at DET 26 for 17 yards. Detroit challenged the pass completion ruling, and the play was REVERSED. (Shotgun) A.Rodgers pass incomplete deep right to D.Adams.	
3-8-DET 43	(13:40) (Shotgun) A.Rodgers sacked at GB 46 for -11 yards (W.Harris).	
4-19-GB 46	(12:55) J.Scott punts 44 yards to DET 10, Center-H.Bradley, downed by GB-J.Jackson.	
Detroit Lions at 12:4		D.7
1-10-DET 10	(12:45) K.Johnson up the middle to DET 24 for 14 yards (D.Savage).	R7
1-10-DET 24	(12:05) (Shotgun) K.Johnson right tackle to DET 22 for -2 yards (K.Clark).	
2-12-DET 22	(11:31) (Shotgun) D.Blough pass short right to J.James to DET 20 for -2 yards (A.Amos).	
3-14-DET 20	(10:51) (Shotgun) D.Blough pass incomplete short right to D.Amendola (J.Alexander).	
4-14-DET 20	(10:44) S.Martin punts 46 yards to GB 34, Center-D.Muhlbach, fair catch by T.Ervin.	
Green Bay Packers		
1-10-GB 34	(10:36) A.Jones up the middle to GB 48 for 14 yards (R.Melvin).	R4
<u>1-10-GB 48</u>	(10:01) A.Jones left tackle to DET 49 for 3 yards (R.Melvin).	
2-7-DET 49	(9:25) A.Rodgers pass incomplete deep left to A.Lazard.	
3-7-DET 49	(9:19) (Shotgun) A.Rodgers pass incomplete deep left to M.Valdes-Scantling (D.Slay) [T.Flowers].	
4-7-DET 49	(9:13) J.Scott punts 49 yards to end zone, Center-H.Bradley, Touchback.	
Detroit Lions at 9:05	5	
1-10-DET 20	(9:05) D.Blough pass short right to J.James to DET 27 for 7 yards (J.Alexander).	
2-3-DET 27	(8:27) D.Skipper reported in as eligible. D.Blough pass deep middle to K.Golladay to GB 31 for 42 yards (J.Alexander).	P8
<u>1-10-GB 31</u>	(7:39) (Shotgun) D.Blough pass incomplete deep right to J.James.	
	PENALTY on DET-T.Crosby, Offensive Holding, 10 yards, enforced at GB 31 - No Play.	
1-20-GB 41	(7:32) (Shotgun) D.Blough pass incomplete short left to L.Thomas (K.King).	
2-20-GB 41	(7:27) (Shotgun) D.Blough pass short right to L.Thomas to GB 26 for 15 yards (D.Savage).	
3-5-GB 26	(6:48) (Shotgun) D.Blough pass short right to C.Lacy to GB 19 for 7 yards (B.Martinez).	P9
1-10-GB 19	(6:04) K.Johnson right end to GB 21 for -2 yards (D.Savage).	
2-12-GB 21	(5:27) (Shotgun) D.Blough pass short left to D.Amendola to GB 14 for 7 yards (J.Alexander).	
	PENALTY on GB-J.Alexander, Unnecessary Roughness, 7 yards, enforced at GB 14.	X10
	Timeout #1 by GB at 05:05.	
<u>1-7-GB 7</u>	(5:05) K.Johnson up the middle to GB 6 for 1 yard (K.Clark; K.King).	
2-6-GB 6	(4:23) (Shotgun) D.Blough pass incomplete short left to C.Lacy [Z.Smith].	
3-6-GB 6	(4:16) (Shotgun) D.Blough scrambles left tackle to GB 1 for 5 yards (C.Sullivan).	
4-1-GB 1	(3:17) K.Johnson left tackle for 1 yard, TOUCHDOWN.	R11
	M.Prater extra point is GOOD, Center-D.Muhlbach, Holder-S.Martin.	
	GB 0 DET 14, 11 plays, 80 yards, 1 penalty, 5:52 drive, 11:47 elapsed]
S Martin kicks 61 var	rds from DET 35 to GB 4. T.Ervin to GB 20 for 16 yards (J.Cabinda).]
•	ternberger, Illegal Block Above the Waist, 10 yards, enforced at GB 20.	
	at 3:13, (1st play from scrimmage 3:08)	
1-10-GB 10	(3:08) A.Rodgers pass incomplete deep left to A.Jones. GB-A.Jones was injured during the play.	
2-10-GB 10	(3:01) (Shotgun) A.Rodgers pass short left to J.Graham ran ob at GB 14 for 4 yards (T.Wilson).	
3-6-GB 14	(2:50) (No Huddle) A.Rodgers pass short left to J.Graham to GB 32 for 18 yards (T.Walker).	P5
3-0-GB 14		13
1 10 CP 22	Penalty on DET, Defensive Too Many Men on Field, declined.	
1-10-GB 32 Two Minute Werning	(2:27) (Shotgun) D.Williams up the middle to GB 37 for 5 yards (J.Atkins).	
Two-Minute Warning		D.C
2-5-GB 37	(2:00) (Shotgun) A.Rodgers pass deep right to D.Adams pushed ob at DET 30 for 33 yards (D.Slay).	P6
1-10-DET 30	(1:55) (Shotgun) T.Ervin left tackle to DET 20 for 10 yards (W.Harris).	R7
1-10-DET 20	(1:12) (Shotgun) A.Rodgers pass short left to G.Allison to DET 14 for 6 yards (J.Coleman, R.Melvin). FUMBLES (J.Coleman), ball out of bounds at DET 14.	
2-4-DET 14	(:34) (Shotgun) A.Rodgers pass incomplete short left to D.Adams.	

Green Bay Packers vs Detroit Lions at Ford Field

3-4-DET 14 (:30) (Shotgun) A.Rodgers pass incomplete short right to A.Jones.

4-4-DET 14 (:24) M.Crosby 32 yard field goal is GOOD, Center-H.Bradley, Holder-J.Scott.

GB 3 DET 14, 10 plays, 76 yards, 2:53 drive, 14:40 elapsed

M.Crosby kicks 65 yards from GB 35 to end zone, Touchback.

Detroit Lions at 0:20

1-10-DET 25	(:20) (Shotgun) T.Johnson right tackle ran ob at GB 35 for 40 yards (A.Amos).	R12
<u>1-10-GB 35</u>	(:11) (Shotgun) D.Blough pass incomplete short middle to T.Johnson.	
2-10-GB 35	(:07) (Shotgun) T.Johnson up the middle to GB 24 for 11 yards (A.Amos).	R13
	Timeout #1 by DET at 00:03.	

 $\underline{\text{1-10-GB 24}} \hspace{1.5cm} \textbf{(:03) M.Prater 42 yard field goal is GOOD, Center-D.Muhlbach, Holder-S.Martin.} \\$

		GB 3 DE	Т 17,	4 play	ys, 51	yards,	0:20 drive, 1	5:00 elapsed	
END OF QUARTER		Time	F	irst D	owns		Efficiencies		
	Score	Poss	R	P	X	T	3 Down	4 Down	
Green Bay Packers	3	6:39	2	3	0	5	2/5	0/0	
Detroit Lions	17	8:21	4	2	1	7	1/3	1/1	

Third Quarter **Play By Play** 12/29/2019

GB elects to Receive, and DET elects to defend the East goal.

S.Martin kicks 53 yards from DET 35 to GB 12. T.Ervin to GB 29 for 17 yards (M.Killebrew).

1-10-GB 29	(14:56) A.Jones left end pushed ob at GB 30 for 1 yard (S.Longa).

2-9-GB 30 (14:24) A.Rodgers pass incomplete deep middle to A.Lazard.

3-9-GB 30 (14:17) (Shotgun) A.Rodgers pass short right to J.Graham ran ob at 50 for 20 yards (T.Walker).

1-10-50 (13:46) (Shotgun) A.Jones up the middle to DET 45 for 5 yards (J.Reeves-Maybin).

2-5-DET 45 (13:02) A.Jones left end pushed ob at DET 36 for 9 yards (T.Walker).

1-10-DET 36 (12:23) (Shotgun) PENALTY on GB-B.Bulaga, False Start, 5 yards, enforced at DET 36 - No Play.

1-15-DET 41 (12:02) (Shotgun) A.Rodgers pass incomplete deep right to A.Lazard.

(11:53) (Shotgun) A.Rodgers pass short left to M.Valdes-Scantling pushed ob at DET 33 for 8 yards (M.Killebrew). 2-15-DET 41

3-7-DET 33 (11:15) (No Huddle, Shotgun) A.Rodgers pass incomplete deep left to T.Ervin.

4-7-DET 33 (11:09) M.Crosby 51 yard field goal is No Good, Wide Left, Center-H.Bradley, Holder-J.Scott.

Detroit Lions at 11:04

1-10-DET 41 ((11:04) (Shotgun)) B.Scarbrough right tackle to DET 45 for 4 yards (B.Martinez; K.Clark).	

2-6-DET 45 (10:32) (Shotgun) B.Scarbrough up the middle to GB 46 for 9 yards (P.Smith). R14

P8

R9

1-10-GB 46 (9:55) D.Blough pass incomplete short right to C.Lacy.

2-10-GB 46 (9:49) D.Blough pass incomplete short right to J.James (P.Smith).

3-10-GB 46 (9:45) (Shotgun) D.Blough pass short right to J.McKissic pushed ob at GB 42 for 4 yards (C.Sullivan).

4-6-GB 42 (9:09) S.Martin punts 37 yards to GB 5, Center-D.Muhlbach, downed by DET-C.Moore.

Green Bay Packers at 9:00

1-10-GB 15

2-3-DET 38

1-10-GB 5	(9:00) (Shotgun) A.Rodgers pass short right to A.Lazard pushed ob at GB 15 for 10 yards (R.Melvin).

P10

2-5-GB 20 (8:03) A.Rodgers pass short left to M.Lewis to GB 32 for 12 yards (A.Bryant).

P11

P12

P13

P14

P15

P16

(7:21) (Shotgun) A.Jones up the middle to GB 37 for 5 yards (S.Longa). 1-10-GB 32

(6:42) A.Rodgers pass deep right to A.Lazard ran ob at DET 45 for 18 yards. 2-5-GB 37

(5:32) (Shotgun) A.Rodgers pass short right to J.Graham ran ob at DET 31 for 7 yards (R.Melvin).

(6:05) (Shotgun) A.Rodgers pass short right to J.Kumerow ran ob at DET 38 for 7 yards. 1-10-DET 45

(8:36) (Shotgun) A.Jones up the middle to GB 20 for 5 yards (T.Wilson; F.Herron). DET-F.Herron was injured during the play. He is Out.

1-10-DET 31 (4:54) (Shotgun) A.Rodgers pass short middle to D.Adams to DET 25 for 6 yards (A.Oruwariye).

2-4-DET 25 (4:12) A.Rodgers pass short left to T.Ervin to DET 20 for 5 yards (M.Killebrew).

(3:25) (Shotgun) A.Rodgers pass incomplete deep middle to D.Adams (T.Walker). 1-10-DET 20

2-10-DET 20

(3:21) (Shotgun) A.Rodgers pass incomplete deep right to A.Lazard.

Timeout #1 by DET at 03:16.

3-10-DET 20 (3:16) (Shotgun) A.Rodgers pass deep right to D.Adams for 20 yards, TOUCHDOWN.

M.Crosby extra point is GOOD, Center-H.Bradley, Holder-J.Scott.

GB 10 DET 17, 12 plays, 95 yards, 5:50 drive, 11:50 elapsed

M.Crosby kicks 65 yards from GB 35 to end zone, Touchback.

Detroit Lions at 3:10

1-10-DET 25 (3:	:10) K.Johnson up the	e middle to DET 28 for	3 yards (K.Keke).
-----------------	-----------------------	------------------------	-------------------

2-7-DET 28 (2:37) (Shotgun) D.Blough pass short left to J.Agnew to DET 26 for -2 yards (T.Williams).

3-9-DET 26 (1:56) (Shotgun) D.Blough pass incomplete deep left to C.Lacy (T.Williams).

4-9-DET 26 (1:50) S.Martin punts 48 yards to GB 26, Center-D.Muhlbach. T.Ervin to GB 27 for 1 yard (L.Thomas).

Green Bay Packers at 1:39

1-10-GB 27 (1:39) A.Jones up the middle to GB 31 for 4 yards (T.Walker; F.Herron).

2-6-GB 31 (:53) (Shotgun) A.Rodgers pass short left to G.Allison pushed ob at GB 38 for 7 yards (J.Coleman).

(:19) A.Rodgers pass short left to D.Adams to GB 42 for 4 yards (A.Oruwariye). 1-10-GB 38

END OF QUARTER		1 ime	First Downs				Efficiencies		
	Score	Poss	R	P	X	T	3 Down	4 Down	
Green Bay Packers	10	11:25	1	8	0	9	2/3	0/0	
Detroit Lions	17	3:35	1	0	0	1	0/2	0/0	

	Green day rackers vs Detroit Lions at Pord Field	
Play By Play	Fourth Quarter	12/29/2019
Green Bay Packers	continued.	
2-6-GB 42	(15:00) A.Rodgers pass incomplete deep left to J.Graham.	
3-6-GB 42	(14:54) (Shotgun) A.Rodgers pass short right to D.Adams pushed ob at DET 48 for 10 yards (D.Slay).	P17
<u>1-10-DET 48</u>	(14:15) (Shotgun) A.Jones up the middle to DET 37 for 11 yards (T.Wilson).	R18
<u>1-10-DET 37</u>	(13:40) A.Rodgers pass short right to R.Tonyan ran ob at DET 28 for 9 yards.	
2-1-DET 28	(13:05) (No Huddle, Shotgun) A.Jones up the middle to DET 22 for 6 yards (T.Wilson; R.Okwara).	R19
1-10-DET 22	(12:24) (Shotgun) A.Rodgers pass incomplete short right to G.Allison.	
2-10-DET 22	(12:21) (Shotgun) A.Rodgers pass incomplete short left to A.Jones (T.Wilson).	
	Timeout #1 by GB at 12:16.	
3-10-DET 22	(12:16) (Shotgun) A.Rodgers pass incomplete deep middle to J.Graham (T.Walker).	
4-10-DET 22	(12:11) M.Crosby 40 yard field goal is GOOD, Center-H.Bradley, Holder-J.Scott.	
	GB 13 DET 17, 12 plays, 51 yards, 4:32 drive, 2:53 elapsed	
M.Crosby kicks 65	yards from GB 35 to end zone, Touchback.	
Detroit Lions at 12	2:07	
1-10-DET 25	(12:07) D.Blough pass incomplete deep left to C.Lacy.	
	PENALTY on GB-J.Alexander, Defensive Pass Interference, 30 yards, enforced at DET 25 - No Play.	X15
1-10-GB 45	(12:01) (Shotgun) K.Johnson up the middle to GB 42 for 3 yards (B.Martinez; K.Clark).	
2-7-GB 42	(11:26) D.Blough pass incomplete deep left to D.Amendola.	
3-7-GB 42	(11:20) (Shotgun) PENALTY on GB-P.Smith, Neutral Zone Infraction, 5 yards, enforced at GB 42 - No Play.	
3-2-GB 37	(11:20) (Shotgun) D.Blough pass incomplete deep left. Ball thrown away.	
4-2-GB 37	(11:13) M.Prater 56 yard field goal is GOOD, Center-D.Muhlbach, Holder-S.Martin.	
	GB 13 DET 20, 4 plays, 38 yards, 2 penalties, 0:59 drive, 3:52 elapsed	
S.Martin kicks 65 y	ards from DET 35 to GB 0. T.Ervin pushed ob at GB 23 for 23 yards (T.Walker).	
Green Bay Packer	s at 11:08, (1st play from scrimmage 11:02)	
1-10-GB 23	(11:02) (Shotgun) A.Rodgers pass incomplete deep middle to D.Adams.	
2-10-GB 23	(10:56) (Shotgun) A.Rodgers pass incomplete short left to M.Valdes-Scantling.	
3-10-GB 23	(10:50) (Shotgun) A.Rodgers pass incomplete short middle to R.Tonyan (W.Harris).	
4-10-GB 23	(10:46) J.Scott punts 44 yards to DET 33, Center-H.Bradley. J.Agnew to DET 44 for 11 yards (K.Fackrell).	
Detroit Lions at 10	0:36	
1-10-DET 44	(10:36) B.Scarbrough left tackle to DET 48 for 4 yards (K.King).	
2-6-DET 48	(10:01) B.Scarbrough right end to 50 for 2 yards (D.Lowry).	
3-4-50	(9:28) (Shotgun) D.Blough scrambles right end to GB 44 for 6 yards (K.Clark).	R16
1-10-GB 44	(8:46) D.Blough sacked at DET 49 for -7 yards (B.Martinez).	
2-17-DET 49	(8:03) D.Blough pass deep middle intended for C.Lacy INTERCEPTED by B.Martinez at GB 23. B.Martinez ran ob at GB 45 for 22 yards (J.James). PENALTY on DET-D.Amendola, Unnecessary Roughness, 15 yards, enforced at GB 45.	
Green Bay Packer	s at 7:52	
1-10-DET 40	(7:52) (Shotgun) A.Jones up the middle to DET 37 for 3 yards (A.Bryant; J.Reeves-Maybin).	
2-7-DET 37	(7:18) A.Jones left tackle to DET 31 for 6 yards (M.Killebrew).	
3-1-DET 31	(6:40) (Shotgun) A.Jones up the middle to DET 31 for no gain (J.Atkins; A.Bryant).	
4-1-DET 31	(5:57) (Shotgun) A.Rodgers pass short left to D.Adams ran ob at DET 28 for 3 yards (D.Slay). DET-A.Bryant was injured during the play.	P20
1-10-DET 28	(5:33) (Shotgun) A.Rodgers pass incomplete deep right to D.Adams.	
2-10-DET 28	(5:28) (Shotgun) A.Rodgers pass incomplete short right to D.Adams.	
3-10-DET 28	(5:24) (Shotgun) A.Rodgers pass deep middle to A.Lazard for 28 yards, TOUCHDOWN [R.Okwara]. The Replay Official reviewed the runner broke the plane ruling, and the play was Upheld. The ruling on the field stands. M.Crosby extra point is GOOD, Center-H.Bradley, Holder-J.Scott.	P21
	GB 20 DET 20, 7 plays, 40 yards, 2:33 drive, 9:41 elapsed	
M.Crosby kicks 65	yards from GB 35 to end zone, Touchback.	I
Detroit Lions at 5:	19	
1-10-DET 25	(5:19) (Shotgun) K.Johnson left tackle to DET 45 for 20 yards (A.Amos).	R17
1-10-DET 45	(4:39) (Shotgun) K.Johnson left tackle to DET 48 for 3 yards (D.Lowry).	
2-7-DET 48	(3:56) (Shotgun) D.Blough pass incomplete deep right to J.Agnew.	

Green Bay Packers vs Detroit Lions at Ford Field

	GB 23 DET 20, 8 plays, 68 yards, 1 penalty, 1:20 drive, 15:00 elapsed	
4-5-DET 15	(:03) M.Crosby 33 yard field goal is GOOD, Center-H.Bradley, Holder-J.Scott.	٦
	Timeout #3 by GB at 00:03.	
3-4-DET 14	(:26) A.Rodgers kneels to DET 15 for -1 yards.	
	Timeout #3 by DET at 00:26.	
2-7-DET 17	(:29) A.Jones right tackle to DET 14 for 3 yards (J.Atkins).	
	Timeout #2 by DET at 00:29.	
<u>1-10-DET 20</u>	(:33) A.Jones up the middle to DET 17 for 3 yards (A.Pittman; T.Wilson).	
	Timeout #2 by GB at 00:33.	
<u>1-10-GB 49</u>	(:45) (Shotgun) A.Rodgers pass short middle to A.Jones to DET 20 for 31 yards (W.Harris) [R.Okwara].	P25
2-6-GB 38	(:50) (No Huddle, Shotgun) A.Rodgers pass short right to M.Valdes-Scantling pushed ob at GB 49 for 11 yards (A.Oruwariye) [T.Flowers].	P24
<u>1-10-GB 34</u>	(1:13) (Shotgun) A.Rodgers pass short right to G.Allison to GB 38 for 4 yards (R.Melvin).	
	PENALTY on DET-T.Wilson, Unnecessary Roughness, 15 yards, enforced at GB 19.	X23
1-10-GB 17	(1:20) (Shotgun) A.Rodgers scrambles left tackle to GB 19 for 2 yards (T.Wilson).	
Green Bay Packers	at 1:20	
4-5-DET 31	(1:27) S.Martin punts 52 yards to GB 17, Center-D.Muhlbach, fair catch by T.Ervin.	
3-5-DET 31	(1:32) (Shotgun) D.Blough pass incomplete short middle to T.Fulgham.	
2-5-DET 31	(1:36) (Shotgun) D.Blough pass incomplete short left to T.Johnson.	
1-10-DET 26	(1:40) (Shotgun) D.Blough pass short right to C.Lacy pushed ob at DET 31 for 5 yards (J.Alexander).	
Detroit Lions at 1:4	gain (J.Kumerow).	
3-20-GB 30	(1:49) (Shotgun) A.Rodgers pass deep left intended for J.Kumerow INTERCEPTED by A.Oruwariye at DET 26. A.Oruwariye to DET 26 for no	
2-20-GB 30	(1:55) (Shotgun) A.Rodgers pass incomplete deep middle to M.Valdes-Scantling.	
Two-Minute Warnin	g	
	PENALTY on GB-J.Kumerow, Offensive Pass Interference, 10 yards, enforced at GB 40 - No Play.	
2-10-GB 40	(2:02) (Shotgun) A.Rodgers pass incomplete deep right to J.Kumerow (A.Oruwariye).	
<u>1-10-GB 40</u>	(2:08) A.Rodgers pass short right to R.Tonyan pushed ob at GB 40 for no gain (W.Harris) [A.Pittman].	
3-9-GB 27	(2:44) (Shotgun) A.Rodgers pass short right to A.Lazard to GB 40 for 13 yards (A.Oruwariye). GB-A.Lazard was injured during the play.	P22
2-10-GB 26	(2:48) A.Jones left end pushed ob at GB 27 for 1 yard (J.Reeves-Maybin).	
1-10-GB 26	(3:34) (Shotgun) A.Jones up the middle to GB 26 for no gain (J.Atkins).	
Green Bay Packers		
4-7-DET 48	(3:45) S.Martin punts 42 yards to GB 10, Center-D.Muhlbach. T.Ervin to GB 26 for 16 yards (L.Thomas).	
3-7-DET 48	(3:49) (Shotgun) D.Blough pass incomplete short middle to L.Thomas [Z.Smith].	

END OF QUARTER		Time	F	irst D	owns		Effici	encies
	Score	Poss	R	P	\mathbf{X}	T	3 Down	4 Down
Green Bay Packers	23	9:12	2	6	1	9	3/8	1/1
Detroit Lions	20	5:48	2	0	1	3	1/4	0/0

Miscellaneous Statistics Report

Green Bay Packers vs Detroit Lions 12/29/2019 at Ford Field

Ten Longest Plays for Green Bay Packers

Yards	Qtr	Play Start	Play Description
33	2	2-5-GB 37	(2:00) (Shotgun) A.Rodgers pass deep right to D.Adams pushed ob at DET 30 for 33 yards (D.Slay).
31	4	1-10-GB 49	(:45) (Shotgun) A.Rodgers pass short middle to A.Jones to DET 20 for 31 yards (W.Harris) [R.Okwara].
28	4	3-10-DET 28	(5:24) (Shotgun) A.Rodgers pass deep middle to A.Lazard for 28 yards, TOUCHDOWN [R.Okwara]. The Replay Official reviewed the runner broke the plane ruling, and the play was Upheld. The ruling on the field stands.
20	3	3-9-GB 30	(14:17) (Shotgun) A.Rodgers pass short right to J.Graham ran ob at 50 for 20 yards (T.Walker).
20	3	3-10-DET 20	(3:16) (Shotgun) A.Rodgers pass deep right to D.Adams for 20 yards, TOUCHDOWN.
18	2	3-6-GB 14	(2:50) (No Huddle) A.Rodgers pass deep middle to J.Graham to GB 32 for 18 yards (T.Walker). Penalty on DET, Defensive Too Many Men on Field, declined.
18	3	2-5-GB 37	(6:42) A.Rodgers pass deep right to A.Lazard ran ob at DET 45 for 18 yards.
17	1	3-10-GB 43	(7:41) (Shotgun) A.Rodgers pass deep right to D.Adams ran ob at DET 40 for 17 yards.
17	4	1-10-GB 17	(1:20) (Shotgun) A.Rodgers scrambles left tackle to GB 19 for 2 yards (T.Wilson). PENALTY on DET-T.Wilson, Unnecessary Roughness, 15 yards, enforced at GB 19.
14	2	1-10-GB 34	(10:36) A.Jones up the middle to GB 48 for 14 yards (R.Melvin).

Ten Longest Plays for Detroit Lions

Yards	Qtr	Play Start	Play Description
42	2	2-3-DET 27	(8:27) D.Skipper reported in as eligible. D.Blough pass deep middle to K.Golladay to GB 31 for 42 yards (J.Alexander).
40	2	1-10-DET 25	(:20) (Shotgun) T.Johnson right tackle ran ob at GB 35 for 40 yards (A.Amos).
20	4	1-10-DET 25	(5:19) (Shotgun) K.Johnson left tackle to DET 45 for 20 yards (A.Amos).
19	1	1-10-GB 19	(8:07) (Shotgun) D.Amendola pass short left to D.Blough for 19 yards, TOUCHDOWN.
17	1	3-8-DET 29	(11:29) (Shotgun) D.Blough pass deep middle to K.Golladay to DET 46 for 17 yards (A.Amos).
15	1	1-20-DET 36	(10:27) (Shotgun) B.Scarbrough up the middle to GB 49 for 15 yards (B.Martinez).
15	2	2-20-GB 41	(7:27) (Shotgun) D.Blough pass short right to L.Thomas to GB 26 for 15 yards (D.Savage).
14	1	2-7-GB 33	(8:45) T.Johnson left end pushed ob at GB 19 for 14 yards (K.Fackrell).
14	2	1-10-DET 10	(12:45) K.Johnson up the middle to DET 24 for 14 yards (D.Savage).
14	2	2-12-GB 21	(5:27) (Shotgun) D.Blough pass short left to D.Amendola to GB 14 for 7 yards (J.Alexander).

Touchdown Sco	ring Information	Offense	Defense	Special Teams
VISITOR	Green Bay Packers	2	0	0
HOME	Detroit Lions	2	0	0

Player Scoring Information

Club	Player	TD	Rush TD	Rec K TD	O TD	Punt In TD	t TD	Fum TD	Misc TD	FG	ХP	2Pt Rush	2Pt Rec	Sfty	Points
GB	M.Crosby	0	0	0	0	0	0	0	0	3	2	0	0	0	11
GB	A.Lazard	0	0	1	0	0	0	0	0	0	0	0	0	0	6
GB	D.Adams	0	0	1	0	0	0	0	0	0	0	0	0	0	6
DET	M.Prater	0	0	0	0	0	0	0	0	2	2	0	0	0	8
DET	K.Johnson	0	1	0	0	0	0	0	0	0	0	0	0	0	6
DET	D.Blough	0	0	1	0	0	0	0	0	0	0	0	0	0	6

Possession Detail	First H	alf	Second	Half	Game		
	Visitor	Home	Visitor	Home	Visitor	Home	
Largest Lead	0	14	3	7	3	14	
Drives Leading	0	4	0	4	0	8	
Time of Possession Leading	0:00	9:43	0:00	7:18	0:00	17:01	
Largest Deficit	-14	0	-7	-3	-14	-3	
Drives Trailing	4	0	5	0	9	0	
Time of Possession Trailing	13:16	0:00	17:23	0:00	30:39	0:00	
Times Score Tied Up		0		1		1	
Lead Changes		1		1		2	

Playtime Percentage

Percent of playtime per player on offense, defense and special teams

Percent of playtime per player on offense, defense and special teams Green Bay Packers Detroit Lions											
	Offense		Defense	Special Teams		Offense		Defense	Special Teams		
E Jenkins	G	88 100%	Derense	6		T Crosby	Т	60 100%	Derense	4	13%
D Bakhtiari	T	88 100%		6		G Glasgow	G	60 100%		4	13%
B Turner	G	88 100%		6		F Ragnow	С	60 100%		4	13%
A Rodgers	QB	88 100%		O	1770	O Aboushi	G	60 100%		4	13%
D Adams	WR	78 89%				T Decker	T	60 100%		4	1370
A Jones	RB	75 85%				D Blough	QB	60 100%			
L Patrick	С	68 77%		6	19%	=	WR	51 85%		6	19%
A Lazard	WR	67 76%		9	29%	D Amendola	WR	44 73%		3	19%
G Allison	WR	54 61%		4		T Fulgham	WR	44 73%		8	26%
B Bulaga	Т	53 60%		3	10%	J James	TE	39 65%		9	29%
J Graham	TE	48 55%				L Thomas	TE	28 47%		15	48%
J Veldheer	Т	35 40%		6	19%	K Johnson	RB	27 45%		13	40 70
M Lewis	TE	32 36%		3	10%	K Golladay	WR	23 38%			
M Valdes-Scantling	WR	20 23%				B Scarbrough		17 28%			
C Linsley	С	20 23%				_	RB			11	250/
J Kumerow	WR	17 19%		13	42%	J Agnew T Johnson	СВ			11	35%
T Ervin	RB	17 19%		11	35%	J McKissic	RB	8 13%		8	26%
R Tonyan	TE	16 18%		18	58%		RB T	8 13% 2 3%		10	220/
J Sternberger	TE	12 14%		9	29%	D Skipper				10	32%
D Williams	RB	4 5%		10	32%	J Cabinda	LB	1 2%	00 1000/	26	84%
D Savage	SS		60 100%	11	35%	T Wilson	SS		88 100%	8	26%
B Martinez	LB		60 100%	7	23%	T Walker	FS		88 100%	5	16%
A Amos	FS		60 100%	4	13%	J Reeves-Maybin	LB		82 93%	15	48%
J Alexander	СВ		59 98%	1	3%	R Melvin	CB		80 91%	_	1/0/
K King	СВ		58 97%	2	6%	J Coleman	СВ		78 89%	5	16%
K Clark	NT		54 90%	6	19%	T Flowers	DE		73 83%	2	6%
Z Smith	LB		54 90%	1	3%	D Slay	CB		62 70%	1	3%
T Williams	СВ		45 75%	3	10%	M Killebrew	FS		57 65%	26	84%
D Lowry	DE		44 73%	8	26%	A Bryant	DE		54 61%	6	19%
P Smith	LB		41 68%	2	6%	J Atkins	DT		51 58%	0	2404
K Fackrell	LB		37 62%	12	39%	R Okwara	DE		46 52%	8	26%
T Lancaster	NT		24 40%	5	16%	D Harrison	DT		39 44%	20	(50/
C Sullivan	CB		22 37%	14	45%	W Harris	SS		36 41%	20	65%
I Campbell	FS		18 30%	19	61%	A Oruwariye	СВ		32 36%	10	32%
R Gary	LB		13 22%	6	19%	F Herron	DE		30 34%	6	19%
K Keke	DE		4 7%			D Kennard	LB		30 34%	1	3%
O Burks	LB		3 5%	22	71%	A Pittman	LB		17 19%	18	58%
B Goodson	LB		3 5%	6	19%	S Longa	LB		13 15%	13	42%
M Adams	DE		1 2%	10	32%	J Meder	DT		12 14%	1	3%
J Jackson	CB			22	71%	M Ford	CB			26	84%
T Summers	LB			22	71%	C Moore	FS			20	65%
K Hollman	СВ			15	48%	S Martin	Р			15	48%
M Crosby	K			11	35%	D Muhlbach	LS			11	35%
J Scott	Р			11	35%	M Prater	K			4	13%
H Bradley	LS			11	35%	I Nauta	TE			4	13%

B Benzschawel C 4 13%