


# **WEEKLY MEDIA INFORMATION PACKET**

GREEN BAY PACKERS AT TAMPA BAY BUCCANEERS
3:25 PM CT | SUNDAY, OCTOBER 18, 2020 | RAYMOND JAMES STADIUM



Packers Communications • Lambeau Field Atrium • 1265 Lombardi Avenue • Green Bay, WI 54304 920/569-7500 • 920/569-7201 fax

Jason Wahlers, Sarah Quick, Tom Fanning, Nathan LoCascio

### VOL. XXII; NO. 8

GREEN BAY (4-0) AT TAMPA BAY (3-2) Sunday ● Oct. 18 ● 3:25 p.m. CDT Raymond James Stadium

### **PACKERS AND BUCCANEERS SQUARE OFF**

The Green Bay Packers travel to Florida to take on the Tampa Bay Buccaneers this Sunday.

This is Green Bay's first visit to Tampa since a 20-3 win in 2014 in Week 16.

➤ The teams last played in 2017, a 26-20 overtime victory by Green Bay in Week 13.

▶ The Packers have won each of the last three matchups. ▶ This will mark the third time that Aaron Rodgers and Tom Brady have faced off as starting quarterbacks. The first meeting took place in 2014 in Green Bay, with Rodgers and the Packers defeating the Brady-led Patriots, 26-21. Rodgers completed 24 of 38 passes for 368 yards, two touchdowns, zero interceptions and a passer rating of 112.6 while Brady finished with a rating of 102.5 after completing 22 of 35 passes for 245 yards with two TDs and zero INTs. Brady and New England got the best of Rodgers and the Packers in Foxborough in 2018, winning 31-17. Brady threw for a passer rating of 99.0 and 294 yards on 22 of 35 passing with a TD and zero INTs while Rodgers had a rating of 99.2 after

### **COMING OFF THE BYE**

and zero INTs.

► Green Bay is coming off the bye week, its third Week 5 bye (1995, 2009). The previous two times the Packers had a Week 5 bye, they followed it up with a win in 2009 and a loss in 1995

completing 24 of 43 passes for 259 yards with two TDs

- ► The Packers are on a nine-game regular-season winning streak, the longest current streak in the NFC and Green Bay's longest winning streak since 2010-11 (15 games). It is tied for the fifth-longest regular-season winning streak in franchise history.
- The Packers have started 4-0 for the 13th time in franchise history and the first time since 2015.
- The Packers beat the Atlanta Falcons in Week 4, marking the fifth time in the last six years that Green Bay won the game heading into the bye week.
- Since 2007, the Packers have won the game going into the bye and coming out of the bye five times (2016, 2012, 2011, 2010, 2007).
- Green Bay is facing an NFC opponent (Tampa Bay) for the 10th time after the bye since 2006.
- Dating back to 2000, this will be the 12th time that Green Bay will play a road game in the week following the bye. The Packers have won six of the contests. Of the previous 11 games, eight have been decided by single digits, including two overtime contests.
- ▶ The Packers have won six of the previous nine matchups against NFC teams in the week after the bye.
- In games immediately following its bye week, Green Bay has won 16 of its last 24 (.667), including wins in seven of the last 11.
- Since 2009, Green Bay is 63-40-1 (.597) overall after the bye, including a 5-1 record last season.

### REGULAR-SEASON WEEK 6 WITH THE CALL

FOX will broadcast the game to a national audience. Play-by-play man **Joe Buck** joins analyst **Troy Aikman** with **Erin Andrews** reporting from the sidelines.



- Milwaukee's WTMJ (620 AM), airing Green Bay games since November 1929, heads up the Packers Radio Network that is made up of 50 stations in four states. Wayne Larrivee (play-by-play), two-time Packers Pro Bowler Larry McCarren (analyst) and three-time Packers Pro Bowler and two-time All-Pro John Kuhn (sideline) will call the action. McCarren first joined the team's broadcasts in 1995 and enters his 25th season calling Packers games. After originally being paired together in 1999, McCarren and Larrivee enter their 22nd season of broadcasts together. They surpassed Jim Irwin and Max McGee for the most regular-season and postseason games broadcast for the Packers with 313 at the 2018 season opener against Chicago.
- ► The broadcast is also available on Sirius Satellite Radio (WTMJ feed), WTMJ.com via desktop computer and on numerous devices through NFL Game Pass.
- Sports USA will air the game on radio across the country. Larry Kahn (play-by-play) and Hank Bauer (analyst) will call the action.
- ĎIRECTÝ subscribers can watch the game on Channel 715.

REGULAR SEASON			
Date	Opponent	Time (CT)	TV/Att.
Sun., Sept. 13	at Minnesota Vikings	W, 43-34	0
Sun., Sept. 20	DETROIT LIONS	W, 42-21	0
Sun., Sept. 27	at New Orleans Saints	W, 37-30	748
Mon., Oct. 5	ATLANTA FALCONS	W, 30-16	0
Sun., Oct. 11	BYE		
Sun., Oct. 18	at Tampa Bay Buccaneers	3:25 p.m.	FOX
Sun., Oct. 25	at Houston Texans	*12 p.m.	FOX
Sun., Nov. 1	MINNESOTA VIKINGS	*12 p.m.	FOX
Thu., Nov. 5	at San Francisco 49ers	7:20 p.m.	FOXNFLN
Sun., Nov. 15	JACKSONVILLE JAGUARS	*12 p.m.	FOX
Sun., Nov. 22	at Indianapolis Colts	*12 p.m.	FOX
Sun., Nov. 29	CHICAGO BEARS	*7:20 p.m.	NBC
Sun., Dec. 6	PHILADELPHIA EAGLES	*3:25 p.m.	CBS
Sun., Dec. 13	at Detroit Lions	*12 p.m.	FOX
Dec. 19/Dec. 20	CAROLINA PANTHERS	TBD	TBD
Sun., Dec. 27	TENNESSEE TITANS	*7:15 p.m.	NBC
Sun., Jan. 3	at Chicago Bears	*12 p.m.	FOX
* Ctart time and broadcast may shift due to NEL flevible scheduling			

#### NFL POSTSEASON DATES

Jan. 3-10	Al C allu Ni C Wild Calu i layolis
Jan. 16-17	AFC and NFC Divisional Playoffs
Jan. 24	AFC and NFC Championship Games
Jan. 31	Pro Bowl, Allegiant Stadium, Las Vegas
Feb. 7	Super Bowl LV, Raymond James Stadium, Tampa Bay



# THE DOPE SHEET

### HEAD COACH MATT LAFLEUR

### **LAFLEUR LEADS THE PACK**

Green Bay Packers Head Coach **Matt LaFleur** (la-flew-er) enters his second season looking to build off the success he quided the team to in Year 1.

■ LaFleur has led Green Bay to a 17-3 record in his first 20 regular-season games, tying for No. 2 in NFL history for the most wins by a head coach in his first 20 regular-season games:

	ns in First 20 r-Season Games
1. George Seifert, 1989-90	18
2t. Matt LaFleur, 2019-20	17
2t. Paul Brown, 1946-47	17
2t. Guy Chamberlin, 1922-23	17
2t. Dick Rauch, 1925-26	17

- LaFleur is the first Packer head coach to start both of his first two seasons 3-0.
- ► LaFleur joined Phil Bengston (1968-69) as the only head coaches in franchise history to win the season opener in their first two seasons.
- ► LaFleur led the biggest one-year win improvement in franchise history last season:

<u>Seasons</u>	Win Improvement
1. 2018 (6) to 2019 (13	) +7
2t. 1928 (6) to 1929 (12)	+6
2t. 1958 (1) to 1959 (7)	+6
2t. 1971 (4) to 1972 (10)	+6
2t. 1988 (4) to 1989 (10)	+6

LaFleur (13-3) finished with the most NFL wins by a Packer head coach in their first season:

Head Coach, 1st Season 1. Matt LaFleur, 2019 2t. Mike Holmgren, 1992 2t. Mike Sherman, 2000	Regular-Season Record 13-3 9-7 9-7
4t. Forrest Gregg, 1984	8-8
4t. Mike McCarthy, 2006	8-8
4t. Ray Rhodes, 1999	8-8
7. Vince Lombardi, 1959	7-5

- ► LaFleur joined Jim Caldwell and Steve Mariucci as the only head coaches with 13-plus wins to go undefeated in their division in their first season.
- ► LaFleur tied for the third-most wins by an NFL head coach in their first season:

Re	gular-Season
Head Coach, First Season	Record
1t. Jim Caldwell, IND, 2009	14-2
1t. George Seifert, SF, 1989	14-2
3t. Matt LaFleur, GB, 2019	13-3
3t. Jim Harbaugh, SF, 2011	13-3
3t. Steve Mariucci, SF, 1997	13-3

► LaFleur led Green Bay to seven home wins, the most by a Packers head coach in his first season:

Head Coach, First Season	Home Record
1. Matt LaFleur, 2019	7-1
2t. Mike Holmgren, 1992	6-2
2t. Mike Sherman, 2000	6-2
4t. Forrest Gregg, 1984	5-3
4t. Ray Rhodes, 1999	5-3

- ► LaFleur became the first coach in franchise history to lead his team to a division title in his first season.
- ► LaFleur guided Green Bay to a 6-0 record in the NFC North. Dating back to 1967, it was just the second time (6-0 in 2011) that Green Bay had gone undefeated in division games.
- ▶ Dating back to 2002 when the NFC North was formed, the Packers are the only team to go undefeated in the division in a single regular season (2019, 2011).
- ▶ While LaFleur was the first Packer head coach to lead his team to the postseason in his first year, he was the fourth consecutive head coach to win his first postseason game. The other three head coaches to win their first playoff game led Green Bay to the postseason in their second seasons (Mike McCarthy, Mike Sherman and Mike Holmoren).
- ▶ Dating back to 1970, LaFleur joined McCarthy as the only head coaches in franchise history to lead their teams to the NFC Championship Game in their first appearance in the postseason.
- ► LaFleur became the first head coach to reach a conference championship in his first season since Jim Harbaugh led San Francisco to the NFC Championship Game in 2011
- ► LaFleur is the first head coach in franchise history to win seven of his first eight NFL games and the first to win his first three road NFL contests.
- ▶ LaFleur is the 19th NFL head coach and the first since Jim Harbaugh in 2011 to win at least seven of his first eight games (Elias Sports Bureau).
- ► He joined Vince Lombardi (3-0) as the **only head coaches in franchise history** to win their first three NFL games.
- ▶ It was the first time since 2015 and just the third time (2011) in the last 12 seasons that Green Bay has started
- ► According to the Elias Sports Bureau, LaFleur joined John Harbaugh (2008) and Don Coryell (1973) as the only head coaches since the merger (1970) to win each of their first two games, both against divisional opponents.
- ▶ With a win at Chicago in Week 1 of 2019, LaFleur became the sixth head coach in franchise history to win his first game, joining Curly Lambeau, Vince Lombardi, Phil Bengston, Forrest Gregg and Ray Rhodes. He joins Lombardi as the only Packers head coaches to beat the Bears in their first game.
- ▶ LaFleur became only the second coach to make his head-coaching debut in the NFL's prime-time kickoff game (since 2002), joining Jim Zorn, who made his debut with Washington in a losing effort against the New York Giants (16-7) in 2008.
- ▶ LaFleur is in his 12th season in the NFL in 2020, having served as an offensive coordinator for two sea-

sons (Los Angeles Rams, 2017; Tennessee Titans, 2018), a quarterbacks coach for six seasons (Washington Redskins, 2010-13; Atlanta Falcons, 2015-16) and an offensive assistant for two seasons (Houston Texans, 2008-09).



Two years after he co-founded the Packers with Curly Lambeau, George Calhoun began writing a piece called The Dope Sheet, which served as the official press release from 1921-24.

# THE DOPE SHEET (194)

#### OFFENSIVE OUTBURST TO OPEN SEASON

The Packers opened the season with four victories fueled by excellent offensive performances.

- Green Bay is the first team in NFL history to score 150plus points with no turnovers in the first four games of the season.
- ► The Packers have scored 152 points this season, the most in team history through four games since Green Bay joined the NFL in 1921 (previous high was 148 in 2011)
- ▶ Green Bay has posted four consecutive games with 30-plus points and no turnovers for just the second time in franchise history (Weeks 14-17 in 2016). According to the Elias Sports Bureau, it is tied for the second-longest streak in the NFL since turnovers were first tracked in 1933 (2010 New England Patriots did it in seven straight games).
- ► This season marks just the second time in franchise history that the Packers have opened the season scorring 30-plus points in each of the first four games. The only other time it happened was in 1919 when Green Bay started the 11-game season scoring 30-plus points in nine straight games (53, 61, 54, 87, 76, 33, 85, 53, 46).
- ▶ Green Bay joined the 1991 Buffalo Bills (87 points, 1,119 yards) as the only teams in NFL history to register 85-plus points and 1,000-plus total yards in the first two games of the season (per the Elias Sports Bureau).
- ▶ It is the first time since 1919 that the Packers scored 40-plus points in both of their first two games. Green Bay leads the NFL in 40-point games this season:

<u>Team</u>	40-Point Games
1. Green Bay	2
2t. Cleveland	1
2t. Dallas	1
2t. Las Vegas	1
2t. Miami	1

- Dating back to 1940, Green Bay is tied for the sixth-most 40-plus point games it has recorded in a single season. In 2011, the Packers registered the most with six (profootball-reference.com).
- ► The Packers lead the NFL in points per game this season:

Team	Points Per Game
1. Green Bay	38.0
2. Seattle	33.8
3. Dallas	32.6
4. Cleveland	31.2
5. Buffalo	30.8

- ➤ This season was the **first time in team history** (since 1940) that the Packers rushed for 400-plus yards (417) and averaged 6-plus yards per carry (6.22) in the first two games of the season. The last NFL team to do it was the 2008 Atlanta Falcons (423 yards, 6.04 avg.).
- ► The Packers rushed for 259 yards and two TDs on 35 carries (7.4 avg.) in the Week 2 win over Detroit, the most rushing yards by Green Bay in a game since Dec. 28, 2003, vs. Denver (262 yards on 34 carries).
- ► Week 2 marked Green Bay's first game with 250-plus rushing yards and 40-plus points since Dec. 11, 1994, vs. Chicago (257 yards rushing and 40 points).

- ▶ Dating back to last season, the Packers have allowed zero sacks/one sack in each of the last five regularseason games, the longest streak since a five-game streak in 2014-15.
- ► Green Bay leads the NFL this season in sacks allowed and sacks per pass attempt:

Team	Sacks Allowed
1. Green Bay	3
2. Tennessee	4
3t. Indianapolis	5
3t. New Orleans	5
5t. Kansas City	6
5t. Pittsburgh	6

Team	Sacks Per Pass Att.
1. Green Bay	2.16%
2. Kansas City	3.11%
<ol><li>Indianapolis</li></ol>	3.16%
4t. New Orleans	3.85%
4t. Tennessee	3.85%

► Green Bay ranks at the top or near the top of the NFL in the following offensive categories this season:

<u>Team</u>	Total Yards Per Play
1. Green Bay	6.83
2. Seattle	6.55
3. Dallas	6.54

<u>Team</u>	Total Yards Per Game	
<ol> <li>Dallas</li> </ol>	488.0	
2. Green Bay	445.5	
3. Buffalo	409.8	

<u>Team</u>	Avg. Time of Possession	
1. Green Bay	34:20	
2. Pittsburgh	33:12	
3. New England	32:26	

<u>Team</u>	Passing Yards Per Game
1. Dallas	381.4
2. Buffalo	316.3
3. Green Bay	294.8
4. Kansas City	287.8

<u>Team</u>	Passing Yards Per Play
1. L.A. Rams	8.68
<ol><li>Buffalo</li></ol>	8.55
3. Green Bay	8.48

<u>Team</u>	First Downs Per Game
<ol> <li>Dallas</li> </ol>	29.4
2. New England	26.0
3. Green Bay	25.8
4. Arizona	25.6

<u>Team</u>	Rushing Yards Per Game
<ol> <li>Cleveland</li> </ol>	188.4
2. New England	179.8
<ol><li>Baltimore</li></ol>	160.8
4. Minnesota	160.6
5. Green Bay	150.8

<u>Team</u>	Rushing Yards Per Play
<ol> <li>Baltimore</li> </ol>	5.58
<ol><li>Cleveland</li></ol>	5.48
<ol><li>Minnesota</li></ol>	5.21
4. New England	5.14
5. Green Bay	5.07

# THE DOPE SHEET

#### OWNING OCTOBER

- ► Under Head Coach Matt LaFleur, the Packers are 5-0 in the month of October.
- ► The Packers were one of five teams to win four games in the month of October in 2019.
- ▶ Green Bay had a plus-36 point differential in October 2019, ranking No. 5 in the NFL. This season, the Packers have a plus-14 point differential, No. 6 in the NFL.
- ▶ Dating back to 2008, the Packers hold the secondbest record in the NFC and the third-best mark in the league in the month of October:

Team Oc	tober (Since 2008)	Pct.
1. New England	42-9	.824
2. New Orleans	37-11	.770
3. Green Bay	33-12	.733
4. Pittsburgh	34-13	.723
5. Seattle	27-20-1	.573

► From 2008-19, Green Bay recorded at least a .500 record in the month of October 10 times.

Season	October Record
2020	1-0
2019	4-0
2018	1-2
2017	1-2
2016	2-2
2015	3-0
2014	3-1
2013	4-0
2012	3-1
2011	4-0
2010	3-2
2009	2-1
2008	2-1

- Green Bay has an .826 winning percentage (19-4) at home in October since 2008, No. 2 in the NFC and No. 3 in the NFL.
- ► The Packers have a .636 winning percentage (14-8) on the road in October since 2008, No. 2 in the NFC and No. 4 in the NFL. Green Bay is one of five teams to have a winning road record in the month of October since 2008.
- ▶ Green Bay opened this October by scoring 30 points. The Packers ranked No. 2 in the NFL in October in points per game in 2019:

Player	October PPG (2019)
1. Houston	33.5
2. Green Bay	32.5
3. New England	32.0
4. Minnesota	31.8
5. Carolina	28.0

- ▶ Dating back to 2008, QB Aaron Rodgers leads the NFL (min. 500 pass attempts) in passer rating (109.8) and passing touchdowns (101) in the month of October, while ranking No. 4 in passing yards (12,549).
- ▶ In his last 12 starts in the month of October (since 10/20/16), Rodgers has completed 284 of 425 passes (66.8 pct.) for 3,546 yards (295.5 per game) and 30 TDs with just one INT for a 115.1 passer rating.

- In October 2019, Rodgers completed 94 of 137 passes (68.6 percent) for 1,255 yards (313.8 per game) with 10 TDs and one INT for a 118.7 passer rating, the fourthhighest passer rating in an October of his career (129.4 in 2011, 123.9 in 2009 and 121.5 in 2012).
- ► Rodgers ranks **No. 1** in the **NFL** in passer rating this October (min. 15 pass att.):

sser Rating
7.5
30.2
25.4
5.8
5.3
֡

 Rodgers also leads the NFL in completion percentage and is No. 2 in yards per attempt so far this October (min. 15 pass attempts).

Player October	Completion Pct.
1. Aaron Rodgers, GB	81.82
2. Ben Roethlisberger, PIT	79.41
3. Kyler Murray, ARI	75.00
4. Jared Goff, LAR	74.19
5. Drew Brees, NO	72.22

Player	October Yards Per Att.	
1. Aaron Rodg	gers, GB 9.91	
2. Deshaun Wats	son, HOU 9.69	
3. Justin Herbert	, LAC 9.39	
4. Ryan Fitzpatric	ck, MIA 9.11	
5. Derek Carr, LV		

- Rodgers led the NFL in October 2019 with 21 completions of 20-plus yards and was tied for No. 1 with five completions of 40-plus yards.
- ▶ RB Aaron Jones registered 111 yards from scrimage and a touchdown in last week's game. Since 2019, he ranks No. 1 in the NFL in TDs and No. 3 in the league in yards from scrimmage in the month of October:

Player Total TD	Total TDs (Since 2019)		
1. Aaron Jones, GB	8		
2t. Dalvin Cook, MIN	7		
2t. Chase Edmonds, ARI	7		
2t. Todd Gurley, LAR/ATL	7		
2t. Adam Thielen, MIN	7		

Player		om Scrimmage ne (Since 2019)
1. Christian McCaf	frey, CAR	149.7
2. Dalvin Cook, MI	N	137.8
3. Aaron Jones	, GB	132.4
4. Michael Thomas	s, NO	126.3
5. Stefon Diggs, N	IIN/BUF	126.0

- ▶ Jones was the **only player in the league** in October 2019 with 250-plus rushing yards (271) and 250-plus receiving yards (280), and he became the **first Packer** to have 250-plus rushing yards and 250-plus receiving yards in a calendar month since the 1970 merger.
- ▶ Jones led the league with seven total TDs in October 2019. It was the most TDs by a Packer in the month of October since RB Terdell Middleton (eight in 1978) and the most in a calendar month since RB Ahman Green had seven in December 2000.

# THE DOPE SHEET (1911)

#### ON THE ROAD AGAIN

Green Bay has performed well on the road over the years and this season has been no different.

- ► The Packers opened with two road wins to stretch their regular-season road winning streak to five, the team's longest since 2011 and tied for the third-longest since the NFL/AFL merger.
- ► Green Bay is one of nine teams undefeated on the road this season.
- ► The Packers **lead the NFL** in points per game on the road in 2020:

Team Points I	Per Game On The Road
1. Green Bay	40.0
2. Seattle	34.5
<ol><li>San Francisco</li></ol>	33.5
4. L.A. Rams	33.0
5. Baltimore	32.0

► The Packers **are No. 2** in the **NFL** in touchdown-drive efficiency (percentage of drives that result in a TD) on the road in 2020 (Sportradar):

Team TD-Drive	Efficiency On The Road
1. New Orleans	44.4%
2t. Green Bay	42.9%
2t. Seattle	42.9%
4. San Francisco	40.0%
5. L.A. Rams	39.4%

- ▶ With the Packers traveling to Houston to take on the Texans in Week 7, it is the third straight year that Green Bay will play two consecutive road games right after the bye. It is the only set of back-to-back road games for the Packers this year, the fewest in a season for Green Bay since 2013 (zero).
- ► Dating back to 2019, the Packers are **tied for No. 5 in the NFL** in road winning percentage:

Team	Road W-L Record	Pct.
1t. Baltimore	9-1	.900
1t. Kansas City	9-1	.900
1t. San Francisc	o 9-1	.900
1t. Seattle	9-1	.900
5t. Green Bay	8-2	.800
5t. Buffalo	8-2	.800
5t. New Orleans	8-2	.800
8. Tennessee	7-3	.700

- ▶ Green Bay was 6-2 (.750) on the road during the 2019 regular season, marking just the fourth time since 1978 (7-1 in 2011 / 6-2 in 2007 and 2004), when the NFL went to a 16-game schedule, that Green Bay won six-plus road games in the regular season (pro-football-reference.com).
- ► Since 2000, Green Bay is one of only six NFL teams to have a regular-season road record above .500:

W-L Record	Pct.
107-55-0	.660
93-67-1	.581
94-68-1	.580
91-71-0	.562
89-74-0	.546
85-77-0	.525
78-84-0	.481
77-85-0	.475
77-86-0	.472
76-85-1	.471
	107-55-0 93-67-1 94-68-1 91-71-0 89-74-0 <b>85-77-0</b> 78-84-0 77-85-0 77-86-0

### TAKING CARE OF THE BALL

- ► The Packers have not turned the ball over through four games this season. According to the Elias Sports Bureau, it ties (2014, 2016, 2019) for the most consecutive games without a turnover by the Packers since 1933, the first year turnovers were tracked.
- ► Green Bay is just the fourth team since the merger to not have a turnover in the first four games of the season (1995 Rams / 2013 Titans / 2017 Saints).
- ► Green Bay was **No. 2** in the NFL in 2019 in giveaways with a franchise-record-tying 13. So far this season, the Packers lead the NFL with zero giveaways:

<u>Team</u>	<u>Giveaways</u>
1. Green Bay	0
2. Tennessee	1
3t. Detroit/Kansas City	3

- ➤ The Packers finished 2019 tied for No. 3 in the NFL in turnover differential (+12) and are tied for No. 7 in the league this season (+3).
- ▶ Green Bay has won the TO margin in three games this season, all victories. The Packers won the turnover margin in nine games during the 2019 regular season (9-0 record), the most in a season for Green Bay since 2015 (10 games) and the first time the Packers have posted a perfect record when winning the TO margin since 2012 (8-0 record).
- ► The Packers have a league-best four zero-turnover games in 2020. Dating back to 2019, Green Bay is No. 1 in the NFL in zero-turnover games with 13 (New Orleans is No. 2 with nine).
- Green Bay set the franchise record for the most zero-turnover games in a season last year (according to the Elias Sports Bureau):

	Games with
<u>Season</u>	Zero Turnovers
1. 2019	9
2t. 2016, 2015, 2009	8

- Green Bay has zero turnovers through two road games this season. The Packers had five turnovers in road games in 2019, the second fewest in the league (New Orleans, two) and the fewest on the road in team history (previous low was six in 2011).
- ▶ In 2019, QB Aaron Rodgers did not throw an interception in eight straight games (Games 7-14) and 277 attempts, the second-longest streak of his career (402 in 2018).
- ▶ Rodgers' eight straight games without an INT was the second-longest streak in team history behind his nine-game streak in 2018 and was the longest streak in the NFL last season (min. 15 pass att.); pro-football-reference.com.
- Since 1932, Rodgers ranks No. 1 in the NFL in touch-down/interception ratio, according to Sportradar (min. 1,500 att.):

Quarterback TD/IN	T Ratio (Since 1932)
1. Aaron Rodgers, GB	4.49 (377/84)
<ol><li>Russell Wilson, SEA</li></ol>	3.46 (246/71)
3. Tom Brady, NE	3.02 (553/183)

# THE DOPE SHEET

# THE DOPE ON THIS WEEK'S

### **OPPONENT:**

Packers at Buccaneers:

Regular season, all-time: 32-21-1 All-time, Postseason: 1-0

All-time, at Tampa Bay: 13-14 (2-7 at Raymond James

Stadium)

Streaks: Green Bay has won three consecutive games against Tampa Bay dating back to the 2011 season

Last meeting, regular season:

Dec. 3, 2017, Lambeau Field, Packers won, 26-20 (OT)

### **COACHES CAPSULES**

Matt LaFleur: 17-3-0, .850; (1-1 postseason); 2nd NFL season Bruce Arians: 59-41-1, .589 (1-2 postseason); 7th NFL season Head to Head: 0-0.

vs. Opponent: LaFleur 0-0 vs. Buccaneers; Arians 1-0 vs. Packers

(1-0 postseason)

 $\mathbf{MATT}$   $\mathbf{LaFLEUR}...In$  his second season as the Packers' 15th head coach.

- ► In his 12th season in the NFL, having previously served as an offensive coordinator for two seasons (Los Angeles Rams, 2017; Tennessee Titans, 2018), a quarterbacks coach for six seasons (Washington Redskins, 2010-13; Atlanta Falcons, 2015-16), and an offensive assistant for two seasons (Houston Texans, 2008-09).
- In his first season leading the Packers in 2019, because the first coach in club history to lead the team to the playoffs in his debut season. Also led the largest one-year win improvement in team history (plus-seven wins).
- Became only the fifth coach in NFL history to win 13-plus regularseason games in his first season as a head coach (Jim Caldwell, George Seifert, Jim Harbaugh, Steve Mariucci).
- Guided the Titans' offense in 2018 to a No. 7 league ranking in rushing (126.4 ypg) as Tennessee registered 11 games with 100plus rushing yards, tied for No. 2 in the NFL.
- Helped the Rams lead the league in scoring with an average of 29.9 points per game in 2017, more than doubling their average from 2016 (14.0 ppg).
- ► Tutored QB Matt Ryan, who led the league in passer rating (117.1) in 2016 on his way to being named NFL Most Valuable Player by The Associated Press, and QB Robert Griffin III, who became the first QB in Washington franchise history to win AP Offensive Rookie of the Year in 2012.

**BRUCE ARIANS...**In his second season as the Buccaneers' 12th head coach.

- Is a two-time Associated Press NFL Coach of the Year, earning the award in 2012 (Indianapolis Colts) and in 2014 (Arizona Cardinals). Is the only coach in NFL history to earn the award multiple times in a three-year span with different teams and is one of only 12 coaches in NFL history to win the award multiple times.
- ▶ In his first season with the Buccaneers in 2019, led Tampa Bay to a two-win improvement over the previous season, guiding the team to a 5-3 record over the last eight games to finish 7-9. The team's seven wins were its most since 2016. In addition, the Buccaneers' 5-3 record on the road matched the third-best road mark in team history.
- Prior to arriving in Tampa, spent five seasons as the head coach of the Arizona Cardinals (2013-17) in addition to a 12-game stint as interim head coach for the Indianapolis Colts (2012), compiling a regular-season record of 58-33-1. During that 92-game stretch he was a head coach, his 58 wins ranked fourth in the NFL, trailing only Bill Belichick (73), Pete Carroll (63) and Mike Tomlin (59).

#### THE PACKERS-BUCCANEERS SERIES

- Sunday marks the 56th overall meeting between these former NFC Central rivals, including the postseason. They launched the series in 1977, when the expansion Bucs moved to the Packers' division after an inaugural 1976 campaign in the AFC West.
- ► From the second meeting in 1992 through the first meeting in 1998, the Packers won 12 of 13 contests. The Bucs' lone win in that stretch came in overtime (Dec. 10, 1995).

### **NOTABLE CONNECTIONS**

Packers defensive backs coach Jerry Gray played one season as a defensive back for the Buccaneers in 1993...Packers offensive coordinator Nathaniel Hackett served as the Buccaneers' quarterbacks coach from 2006-07...Buccaneers defensive coordinator Todd Bowles spent two years as a college scouting assistant for the Packers from 1995-96... Packers senior analyst Butch Barry served as Tampa Bay's assistant offensive line coach from 2015-18...Packers WR Marquez Valdes-Scantling is from St. Petersburg, Fla., and played collegiately at the University of South Florida...Buccaneers LS Zach Triner spent time with the Packers late in the 2017 season and during the 2018 offseason...Packers G/T Billy Turner and Buccaneers OLB Shaquil Barrett played together for the Denver Broncos from 2016-18... Turner played with Buccaneers DL Ndamukong Suh for the Dolphins from 2015-16, and was coached by Buccaneers guarterbacks coach Clyde Christensen when Christensen served as the Dolphins' offensive coordinator in 2016...Packers RB Tyler Ervin, LB Za'Darius Smith and T Rick Wagner all played with Buccaneers C Ryan Jensen during Jensen's tenure with the Ravens from 2014-17...Wagner also played with Buccaneers C A.Q. Shipley for the Ravens in 2013...Packers T David Bakhtiari and Buccaneers QB Tom Brady both attended Junipero Serra High School in San Mateo, Calif. ... Brady and Packers director of player engagement Grey Ruegamer played together for the New England Patriots from 2000-02...Packers WR Darrius Shepherd and Buccaneers DL Khalil Davis played together at Blue Springs High School in Blue Springs, Mo. ... Packers TE Marcedes Lewis (2017) and Hackett (2017-18) both spent time with the Jaquars while Buccaneers RB Leonard Fournette (2017-19), WR Jaydon Mickens (2017-18) and T Josh Wells (2014-18) were on the roster... Ervin and Packers CB Parry Nickerson also played with Fournette for the Jaguars in 2019... Lewis played with Buccaneers offensive coordinator Byron Leftwich when Leftwich was the Jaguars' QB in 2006...Buccaneers QB Blaine Gabbert also played alongside Lewis in Jacksonville from 2011-13... Gabbert and Buccaneers G Aaron Stinnie both played for Packers head coach Matt LaFleur when he served as the Titans offensive coordinator in 2018...Buccaneers special teams coordinator Keith Armstrong held the same position for the Falcons when LaFleur (2015-16) and Packers tight ends coach Justin Outten (2016-18) were on the staff...Packers wide receivers coach Jason Vrable served on Bowles' coaching staff when Bowles was the head coach of the New York Jets from 2015-18...Vrable coached Buccaneers RB LeSean McCov while with the Bills from 2015-16...Packers outside linebackers coach Mike Smith coached Buccaneers DL Rakeem Nunez-Roches while serving as the assistant defensive line coach for the Chiefs in 2016-17...Buccaneers assistant head coach/run game coordinator Harold Goodwin coached Barry when Barry was an offensive lineman at Central Michigan in 2000-01...Packers guarterbacks/passing game coordinator Luke Getsy and Buccaneers specialists coach Chris Boniol coached together for Mississippi State in 2018...Packers vice president of communications Jason Wahlers spent nine years with the Buccaneers public relations department from 2002-10...Former college teammates include: Packers DL Montravius Adams and Buccaneers CBs Carlton Davis and Jamel Dean (Auburn): Packers G Lucas Patrick and Buccaneers CB Ross Cockrell (Duke); Packers CB Josh Jackson and Buccaneers OLB Anthony Nelson and T Tristan Wirfs (Iowa); Packers S Raven Greene, Stinnie and Buccaneers T Josh Wells (James Madison); Packers S Adrian Amos and Buccaneers WR Chris Godwin and T Donovan Smith (Penn State): Turner, Shepherd and Buccaneers T Joe Haed (North Dakota State); Packers CB Kevin King and Mickens (Washington).

#### LAST MEETING. REGULAR SEASON

Dec. 3, 2017, Lambeau Field, Packers won, 26-20 (OT)

- Rookie RB Aaron Jones scored a 20-yard touchdown on his only carry of the game to lift the Packers to victory with 5:59 remaining in overtime.
- DL Dean Lowry picked up a Jameis Winston fumble forced by fellow DL Kenny Clark, returning it 62 yards for a second-quarter touchdown.

# THE DOPE SHEET (YAT

#### 2020 SCHEDULE NOTES

NF	L Regular- Offense	Season Rank <u>Defense</u>
at Minnesota Vikings (1-4)	17	26
Detroit Lions (1-3)	25	28
at New Orleans Saints (3-2)	15	7
Atlanta Falcons (0-5)	12	31
at Tampa Bay Buccaneers (3-2	2) 19	2
at Houston Texans (1-4)	22	22
at San Francisco 49ers (2-3)	21	5
Jacksonville Jaguars (1-4)	18	29
at Indianapolis Colts (3-2)	23	1
Chicago Bears (4-1)	27	9
Philadelphia Eagles (1-3-1)	28	13
Carolina Panthers (3-2)	6	14
Tennessee Titans (3-0)	11	30

#### A LOOK AT THE SCHEDULE

The Green Bay Packers' 2020 NFL regular-season schedule is highlighted by five prime-time contests (subject to flexible scheduling) on the original schedule for the seventh straight year (2014-20).

- ▶ The Packers opened the season at the Minnesota Vikings for the first time in team history, marking the third straight year that Green Bay faced a divisional foe in Week 1, which last happened in 1996-98 when the Packers were in the NFC Central. The previous time the two teams met in Week 1 was in 2008 on Monday Night Football at Lambeau Field.
- ► For the third consecutive year, Green Bay opened the season with two NFC North games as they hosted the Detroit Lions in Week 2. It was the earliest the Lions had visited Green Bay since 2003 (Week 2).
- ▶ In Week 3, Green Bay traveled to New Orleans to face the Saints in a Sunday night contest, marking the third straight prime-time meeting at the Saints (2008 on MNF, 2014 on SNF). The winning team had scored 34-plus points in seven of the previous nine matchups and that continued this season as Green Bay won, 37-30.
- ➤ The Packers had another night game in Week 4, this time against the Atlanta Falcons, marking the second time in three years (2018) that Green Bay had a MNF contest going into its bye.
- ► After the third Week 5 bye (1995, 2009) for the Packers, they will play their only set of back-to-back road games, the fewest in a season for Green Bay since 2013 (zero).
- ► The Packers make their first trip to Tampa since a 20-3 win in 2014 to take on the Buccaneers in Week 6 and then head to Houston to face the Texans in Week 7. It is

- the fifth matchup between the Packers and Texans, with Green Bay holding a 3-1 lead, including a 2-0 mark in Houston.
- ▶ Green Bay returns home and to an NFC North opponent in Week 8 when it hosts the Vikings, marking the first time since 2009 that Minnesota and Green Bay will square off twice by Week 8.
- ► The Packers then face a long trip on a short turnaround, traveling west to take on the San Francisco 49ers on a Thursday night in Week 9. It is the first-ever Thursday meeting between the teams.
- ► The Packers next take on two AFC South teams, hosting the Jacksonville Jaguars in Week 10 and visiting the Indianapolis Colts in Week 11. The Packers are 4-2 all-time against the Jaguars, including wins in both of the last two matchups (2012 in Green Bay and 2016 in Jacksonville), while Green Bay is looking for its first regular-season win in Indinapolis, having lost the previous four games at the Colts.
- Green Bay will then return to Lambeau Field, finishing the regular season with four of its last six games at home for the first time since 1977.
- ► The matchup against Chicago in Week 12 on a Sunday night at Lambeau Field marks the 15th consecutive regular season that the Packers and Bears have squared off in primetime. It also will be the third and final home game in November, the most for Green Bay in the month of November since 2014.
- ▶ The Packers stay at home to face the Philadelphia Eagles in Week 13. It is the Eagles' first visit to Lambeau Field in the month of December. In the last six meetings in Green Bay, four have been decided by seven points or less.
- ► In Week 14, Green Bay goes to Detroit to face the Lions. The Packers swept the season series last season for the ninth time in the last 16 years.
- ▶ Week 15 brings a game against the Carolina Panthers that will take place on either Saturday or Sunday. The date and time will be determined at least four weeks in advance of the game. Five of the last six matchups between the teams have been decided by eight points or less, including a 24-16 victory by Green Bay last season at Lambeau Field. The Packers have a 5-2 mark at home vs. Carolina, scoring 30-plus points in five of those games.
- ▶ Green Bay's last regular-season home game is slated for a Sunday night versus the Tennessee Titans in Week 16, the second-ever prime-time game against the Titans (MNF in 2004). It is one of two prime-time contests in 2020 for Green Bay against teams that played in the conference championship games last season (San Francisco).
- ► For the fourth time in the last five years, Green Bay will end the regular season on the road, traveling to Chicago to take on the Bears. It is the first time since 2013 that the Packers will close out the regular season at Chicago and marks only the second regular-season meeting between the teams at Soldier Field in the month of January (2004 season).

#### CONSECUTIVE-SELLOUT STREAK ON PAUSE

Due to health-and-safety concerns, the Packers made the decision to not have fans at the first two home games of the 2020 season and did not sell tickets, which puts a pause to the franchise's sellout streak at 350 regular-season games (not including replacement games).

- ▶ The league's longest-tenured stadium, Lambeau Field is hosting its 64th season of football in 2020. For the victory over Seattle in the Divisional round of the 2019 playoffs, 78,998 Packers fans filled Lambeau Field for the second-highest paid attendance in stadium history (79,704 in the Divisional round of the 2014 playoffs versus Dallas).
- Across American professional sports, only Boston's Fenway Park (1912) and Chicago's Wrigley Field (1914) have longer tenures.

### **BREAKING DOWN THE ROSTER**

The Packers enter Week 6 of the 2020 season with a 51-man roster that is composed of 24 offensive players, 24 defensive players and three specialists.

- Of the 51 players on Green Bay's roster, 30 of them (58.8 percent) were draft picks of the Packers. Green Bay has seven players that were drafted in the first round, including six that were selected by the Packers.
- Green Bay has 12 players on the roster that began their careers as undrafted free agents.
- Nearly 40 percent of the players (20 of 51, 39.2 percent) on Green Bay's roster entered the league as a sixthround or seventh-round pick or as an undrafted player.
- ▶ Of the 51 players on the roster, 45 of them (88.2 percent) are 28 years old or younger (as of October 13, 2020) and 21 players (41.2 percent) are 24 years old or younger.
- ▶ Of the 51 players on the roster, 17 of them (33.3 percent) played collegiately outside of the "Power Five" conferences (ACC. Big 10. Big 12. Pac-12 and SEC).

#### GREEN BAY'S ROSTER ...

BY AGE	<u>(as of October 13,</u>	2020)
21-24	,	21 players
25-28		24 players
29-32		3 players
33-nlus		3 players

#### BY EXPERIENCE

DIENFLINE	
R-1	10 players
2-3	21 players
4-5	9 players
6-9	8 players
10-plus	3 players

#### BY DRAFT ROUND

1st	7 players
2nd/3rd	12 players
4th/5th	12 players
6th/7th	8 players
Undrafted	12 players

#### BY COLLEGIATE CONFERENCE

SEC	11 players
Big 10	9 players
Pac-12	7 players
NCAA Division I FCS	6 players
ACC	5 players
American	3 players
Mountain West	3 players
FBS Independents	1 player
Conference USA	1 player
MAC	1 player
Big 12	2 players
NCAA Division II	1 player
Sun Belt	1 player

### **PRONUNCIATION GUIDE**

DI AVERS

PLATEN3	
Montravius Adams	mon-TRAY-vee-us
Jaire Alexander	ji-air
Adrian Amos	AY-miss
David Bakhtiari	bock-tee-R-ee
Reggie Begelton	BEG-ul-tin
Damarea Crockett	duh-mar-ee-ay
Josiah Deguara	duh-gwa-rah
Kabion Ento	kay-be-on N-toe
Devin Funchess	
Tipa Galeai	tee-puh nah-lee-eye
Ka'dar Hollman	kuh-DARR HOLE-man
Elgton Jenkins	EL-ton
Kingsley Keke	KEE-KEE
Allen Lazard	luh-ZARD
John Lovett	love-it
Kamal Martin	kuh-MALL
Yosh Nijman (rh	nymes with Josh) NY-man
Willington Previlon	PREV-ih-lahn
Za'Darius Smith	zuh-DARE-ee-us
Equanimeous St. Brown	eck-wah-nihm-ee-ous
Simon Stepaniak	step-uh-nack
Jace Sternberger	JAYCE
Chandon Sullivan	CHAN-din
Marquez Valdes-Scantling	mar-KWEZ

### **COACHES**

COACHES	
Wendel Davis	WEN-del
Ryan Downard	DOWN-erd
Kevin Koger	KO-ger
Matt LaFleur	la-flew-er
Mark Lovat	luh-VOTT
Ruvell Martin	ROO-vell
Shawn Mennenga	MEN-in-guh
Kirk Olivadottia	h-luh-vuh-DOT-ee
Justin Outten	OW-ten
Mike Pettine	PETT-in
Adam Stenavich	STEN-uh-vitch
Rayna Stewart	ruh-NAY

### **ROSTER/ALPHABETICAL**

NO.	NAME	POS	HT.	WT.	AGE	EXP	. COLLEGE	HOMETOWN	HOW ACQ.
17	Adams, Davante	WR	6-1	215	27	7	Fresno State	Palo Alto, Calif.	D2-14
90	Adams, Montravius	DL	6-4	304	25	4	Auburn	Vienna, Ga.	D3-17
23	Alexander, Jaire	CB		196	23	3	Louisville	Charlotte, N.C.	D1-18
31	Amos, Adrian	S		214	27	6	Penn State	Baltimore, Md.	UFA-19 (CHI)
69 51	Bakhtiari, David Barnes, Krys	T LB		310 229	29 22	8 R	Colorado UCLA	San Mateo, Calif. Bakersfield, Calif.	D4a-13 FA-20
8	Boyle, Tim	QB		232	26	3	Eastern Kentucky	Middletown, Conn.	FA-20 FA-18
43	Bradley, Hunter	LS		241	26	3	Mississippi State	Collierville, Tenn.	D7b-18
42	Burks, Oren	LB		233	25	3	Vanderbilt	Lorton, Va.	D3-18
97	Clark, Kenny	DL		314	25	5	UCLA	Rialto, Calif.	D1-16
2	Crosby, Mason	K		207	36	14	Colorado	Georgetown, Texas	D6c-07
81 28	Deguara, Josiah Dillon, AJ	TE RB		238 247	23 22	R R	Cincinnati Boston College	Folsom, Calif.	D3-20 D2-20
32	Ervin, Tyler	RB		192	27	5	San Jose State	Groton, Mass. Colton, Calif.	W (JAX)-19
53	Garvin, Jonathan	LB		257	21	Ř	Miami	Lake Worth, Fla.	D7b-20
52	Gary, Rashan	LB	6-5	277	22	2	Michigan	Paramus, N.J.	D1a-19
24	Greene, Raven	S		197	25	3	James Madison	Virginia Beach, Va.	FA-18
29	Hollman, Ka'dar	CB		196	26	2	Toledo	Burlington, N.J.	D6a-19
37 74	Jackson, Josh	CB		196 311	24 24	3	lowa	Corinth, Texas	D2-18
33	Jenkins, Elgton Jones, Aaron	G RB		208	25	2	Mississippi State Texas-El Paso	Clarksdale, Miss. El Paso, Texas	D2-19 D5b-17
96	Keke, Kingsley	DL		288	24	2	Texas A&M	Richmond, Texas	D5-19
20	King, Kevin	CB		200	25	4	Washington	Oakland, Calif.	D2a-17
95	Lancaster, Tyler	DL		313	25	3	Northwestern	Plainfield, III.	FA-18
89	Lewis, Marcedes	TE		267	36	15	UCLA	Long Beach, Calif.	FA-18
63 10	Linsley, Corey	C QB		301	29 21	7 R	Ohio State	Boardman, Ohio	D5a-14
45	Love, Jordan Lovett, John	TE		219 234	24	2	Utah State Princeton	Bakersfield, Calif. Hyattsville, Md.	D1-20 W (KC)-20
94	Lowry, Dean	DL		296	26	5	Northwestern	Rockford, III.	D4b-16
35	Nickerson, Parry	CB		182	26	3	Tulane	Harvey, La.	FA-20
73	Nijman, Yosh	T		314	24	1	Virginia Tech	Maplewood, N.J.	FA-19
62	Patrick, Lucas	G		313	27	4	Duke	Brentwood, Tenn.	FA-16
56	Ramsey, Randy	LB		238	25	1	Arkansas Missississi Ctata	Fort Lauderdale, Fla.	FA-19
25 12	Redmond, Will Rodgers, Aaron	S QB		186 225	26 36	5 16	Mississippi State California	Memphis, Tenn. Chico, Calif.	FA-18 D1-05
76	Runyan, Jon	G		307	23	R	Michigan	Philadelphia, Pa.	D6a-20
26	Savage, Darnell	Š		198	23	2	Maryland	Bear, Del.	D1b-19
6	Scott, JK	Р		208	24	3	Alabama	Denver, Colo.	D5b-18
36	Scott, Vernon	S		202	23	R	TCU	Arlington, Texas	D7a-20
82	Shepherd, Darrius		5-11		24	2	North Dakota State	Blue Springs, Mo.	FA-19
91 55	Smith, Preston	LB LB		265 272	27 28	6 6	Mississippi State	Stone Mountain, Ga. Greenville, Ala.	UFA-19 (WAS) UFA-19 (BAL)
87	Smith, Za'Darius Sternberger, Jace	TE		251	24	2	Kentucky Texas A&M	Kingfisher, Okla.	D3-19
39	Sullivan, Chandon	CB		189	24	3	Georgia State	Winder, Ga.	FA-19
44	Summers, Ty	LB		241	24	2	TCU	San Antonio, Texas	D7-19
86	Taylor, Malik	WR		220	24	1	Ferris State	Montrose, Mich.	FA-19
85	Tonyan, Robert	TE		237	26	3	Indiana State	McHenry, III.	FA-17
77 83	Turner, Billy Valdes-Scantling, Marquez	G/T	6-5 6-4	310 206	28 26	7	North Dakota State South Florida	Arden Hills, Minn. St. Petersburg, Fla.	UFA-19 (DEN) D5c-18
71	Wagner, Rick	T		315	30	8	Wisconsin	West Allis, Wis.	FA-20
30	Williams, Jamaal	RB		213	25	4	Brigham Young	Fontana, Calif.	D4b-17
	e Squad (16)								
84	Begelton, Reggie	WR		200	27	1	Lamar	Beaumont, Texas	FA-20
41 49	Black, Henry Dafney, Dominique	S TE		204 243	23 23	R R	Baylor Indiana State	Shreveport, La. West Des Moines, Iowa	FA-20 FA-20
16	Foster, Robert	WR		196	26	3	Alabama	Monaca, PA	FA-20
50	Galeai, Tipa	LB		229	23	R	Utah State	Euless, Texas	FA-20
80	Griffin-Stewart, Nakia	TE	6-5	252	23	R	Pittsburgh	Tenafly, N.J.	FA-20
67	Hanson, Jake	С		296	23	R	Oregon	Eureka, Calif.	D6b-20
59	Harris, De'Jon	LB		231	22	R	Arkansas	Marrero, La.	FA-20
68 78	Johnson, Zack Pope, Ryan	G T	6-6 6-7	301 320	23 23	R 1	North Dakota State	Spring Lake Park, Minn.	FA-20
78 99	Pope, Ryan Previlon, Willington	DL		287	23	R	San Diego State Rutgers	Lakewood, Calif. Orange, N.J.	FA-20 FA-20
46	Samuels, Stanford	CB		187	21	R	Florida State	Pembroke Pines, Fla.	FA-20
98	Scott, Delontae	DL	6-5	246	23	R	SMU	Irving, Texas	FA-20
22	Williams, Dexter		5-11		23	2	Notre Dame	Winter Garden, Fla.	D6b-19
88	Winfree, Juwann	WR		210	24	2	Colorado	Englewood, N.J.	FA-20
93	Winn, Billy	DL	6-4	305	31	8	Boise State	Las Vegas, Nev.	FA-20
	re/NFIN (2)					_			
72 27	Stepaniak, Simon Taylor, Patrick	G RB		316 217	23 22	R R	Indiana Memphis	Hamilton, Ohio Humble, Texas	D6c-20 FA-20
		110	0 2	211	22		Wichiphila	Humble, revas	17.20
	Reserve (6)			40-	٠.		0-1	Disco Disco A 1	
48	Ento, Kabion	CB		187	24	1	Colorado	Pine Bluff, Ark.	FA-19
58 13	Kirksey, Christian Lazard, Allen	LB WR		235 227	28 24	7 2	Iowa Iowa State	St. Louis, Mo. Urbandale, Iowa	FA-20 FA-18 (PS-Jax.)
54	Martin, Kamal	LB		240	22	R	Minnesota	Burnsville, Minn.	D5-20
19	St. Brown, Equanimeous	WR	6-5	214		3	Notre Dame	Anaheim, Calif.	D6-18
65	Taylor, Lane	G		324	30	8	Oklahoma State	Arlington, Texas	FA-13
Reserv 11	re/Opt-Out (1) Funchess, Devin	WR	6-4	225	26	6	Michigan	Farmington Hills, Mich.	UFA-20 (IND)

### **ROSTER/NUMERICAL**

NO.	NAME	POS.	HT.	WT.	AGE	EXP	COLLEGE	HOMETOWN	HOW ACQ.
2	Mason Crosby	K	6-1		36	14	Colorado	Georgetown, Texas	D6c-07
6	JK Scott	Р		208	24	3	Alabama	Denver, Colo.	D5b-18
8	Tim Boyle	QB		232	26	3	Eastern Kentucky	Middletown, Conn.	FA-18
10 12	Jordan Love Aaron Rodgers	QB QB		219 225	21 36	R 16	Utah State California	Bakersfield, Calif. Chico, Calif.	D1-20 D1-05
17	Davante Adams	WR		215	27	7	Fresno State	Palo Alto, Calif.	D2-14
20	Kevin King	CB		200	25	4	Washington	Oakland, Calif.	D2a-17
23	Jaire Alexander	CB		196	23	3	Louisville	Charlotte, N.C.	D1-18
24 25	Raven Greene Will Redmond	S S	5-11	197	25 26	3 5	James Madison Mississippi State	Virginia Beach, Va. Memphis, Tenn.	FA-18 FA-18
26	Darnell Savage	S		198	23	2	Maryland	Bear, Del.	D1b-19
28	AJ Dillon	RB		247	22	R	Boston College	Groton, Mass.	D2-20
29	Ka'dar Hollman	CB		196	26	2	Toledo	Burlington, N.J.	D6a-19
30 31	Jamaal Williams Adrian Amos	RB S		213 214	25 27	4 6	Brigham Young Penn State	Fontana, Calif. Baltimore, Md.	D4b-17
32	Tyler Ervin	RB		192	27	5	San Jose State	Colton, Calif.	UFA-19 (CHI) W (JAX)-19
33	Aaron Jones	RB		208	25	4	Texas-El Paso	El Paso, Texas	D5b-17
35	Parry Nickerson	CB	5-10	182	26	3	Tulane	Harvey, La.	FA-20
36	Vernon Scott	S		202	23	R	TCU	Arlington, Texas	D7a-20
37 39	Josh Jackson Chandon Sullivan	CB CB		196 189	24 24	3	lowa	Corinth, Texas Winder, Ga.	D2-18 FA-19
42	Oren Burks	LB		233	25	3	Georgia State Vanderbilt	Lorton, Va.	D3-18
43	Hunter Bradley	LS		241	26	3	Mississippi State	Collierville, Tenn.	D7b-18
44	Ty Summers	LB		241	24	2	TCU	San Antonio, Texas	D7-19
45	John Lovett	TE		234	24	2	Princeton	Hyattsville, Md.	W (KC)-20
51 52	Krys Barnes Rashan Gary	LB LB		229 277	22 22	R 2	UCLA Michigan	Bakersfield, Calif. Paramus, N.J.	FA-20 D1a-19
53	Jonathan Garvin	LB		257	21	Ŕ	Miami	Lake Worth, Fla.	D7b-20
55	Za'Darius Smith	LB		272	28	6	Kentucky	Greenville, Ala.	UFA-19 (BAL)
56	Randy Ramsey	LB	6-3		25	1	Arkansas	Fort Lauderdale, Fla.	FA-19
62	Lucas Patrick	G	6-3	313 301	27 29	4 7	Duke Ohio Ctoto	Brentwood, Tenn.	FA-16 D5a-14
63 69	Corey Linsley David Bakhtiari	C T		310	29	8	Ohio State Colorado	Boardman, Ohio San Mateo, Calif.	D5a-14 D4a-13
71	Rick Wagner	Ť		315	30	8	Wisconsin	West Allis, Wis.	FA-20
73	Yosh Nijman	Т		314	24	1	Virginia Tech	Maplewood, N.J.	FA-19
74	Elgton Jenkins	G		311	24	2	Mississippi State	Clarksdale, Miss.	D2-19
76 77	Jon Runyan Billy Turner	G G/T	6-4 6-5	307 310	23 28	R 7	Michigan North Dakota State	Philadelphia, Pa. Arden Hills, Minn.	D6a-20 UFA-19 (DEN)
81	Josiah Deguara	TE		238	23	Ŕ	Cincinnati	Folsom, Calif.	D3-20
82	Darrius Shepherd	WR		186	24	2	North Dakota State	Blue Springs, Mo.	FA-19
83	Marquez Valdes-Scantling	WR		206	26	3	South Florida	St. Petersburg, Fla.	D5c-18
85	Robert Tonyan	TE WR		237	26 24	3	Indiana State	McHenry, III.	FA-17 FA-19
86 87	Malik Taylor Jace Sternberger	TE		220 251	24	2	Ferris State Texas A&M	Montrose, Mich. Kingfisher, Okla.	D3-19
89	Marcedes Lewis	TE	6-6	267	36	15	UCLA	Long Beach, Calif.	FA-18
90	Montravius Adams	DL	6-4	304	25	4	Auburn	Vienna, Ga.	D3-17
91	Preston Smith	LB		265	27	6	Mississippi State	Stone Mountain, Ga.	UFA-19 (WAS)
94 95	Dean Lowry Tyler Lancaster	DL DL		296 313	26 25	5 3	Northwestern Northwestern	Rockford, III. Plainfield, III.	D4b-16 FA-18
96	Kingsley Keke	DL		288	24	2	Texas A&M	Richmond, Texas	D5-19
97	Kenny Clark	DL		314	25	5	UCLA	Rialto, Calif.	D1-16
	e Squad (16)								
16 22	Robert Foster	WR RB		196 212	26 23	3	Alabama Notra Dama	Monaca, PA	FA-20
41	Dexter Williams Henry Black	S		204	23	R	Notre Dame Baylor	Winter Garden, Fla. Shreveport, La.	D6b-19 FA-20
46	Stanford Samuels	CB		187	21	R	Florida State	Pembroke Pines, Fla.	FA-20
49	Dominique Dafney	TE		243	23	R	Indiana State	West Des Moines, Iowa	FA-20
50	Tipa Galeai	LB	6-5	229	23	R	Utah State	Euless, Texas	FA-20
59 67	De'Jon Harris Jake Hanson	LB C	6-0	231 296	22 23	R R	Arkansas Oregon	Marrero, La. Eureka, Calif.	FA-20 D6b-20
68	Zack Johnson	G		301	23	R	North Dakota State	Spring Lake Park, Minn.	FA-20
78	Ryan Pope	Ť		320	23	1	San Diego State	Lakewood, Calif.	FA-20
80	Nakia Griffin-Stewart	TE	6-5	252	23	R	Pittsburgh	Tenafly, N.J.	FA-20
84	Reggie Begelton	WR		200	27	1	Lamar	Beaumont, Texas	FA-20
88 93	Juwann Winfree Billy Winn	WR DL	6-1 6-4	210 305	24 31	2 8	Colorado Boise State	Englewood, N.J. Las Vegas, Nev.	FA-20 FA-20
98	Delontae Scott	DL		246	23	R	SMU	Irving, Texas	FA-20
99	Willington Previlon	DL		287		R	Rutgers	Orange, N.J.	FA-20
Reserv	re/NFIN (2)								
27 72	Patrick Taylor Simon Stepaniak	RB G		217 316	22 23	R R	Memphis Indiana	Humble, Texas Hamilton, Ohio	FA-20 D6c-20
		<u> </u>	J -F	510					
Injured 13	Reserve (6) Allen Lazard	WR	6-F	227	24	2	Iowa State	Urbandale, Iowa	FA-18 (PS-Jax.)
19	Equanimeous St. Brown	WR		214	24	3	Notre Dame	Anaheim, Calif.	D6-18
48	Kabion Ento	CB		187	24	1	Colorado	Pine Bluff, Ark.	FA-19
54	Kamal Martin	LB		240	22	R	Minnesota	Burnsville, Minn.	D5-20
58 65	Christian Kirksey Lane Taylor	LB G		235 324	28 30	7 8	lowa Oklahoma State	St. Louis, Mo. Arlington, Texas	FA-20 FA-13
		a	0-3	J24	JU	0	OKIAHUHIA ƏLALE	Anniyion, 18x45	FA-13
Reserv 11	re/Opt-Out (1) Devin Funchess	WR	6-4	225	26	6	Michigan	Farmington Hills, Mich.	UFA-20 (IND)

### ROSTER/POSITIONAL

QUARTERBACKS (3)  8 Boyle, Tim	10 Love, JordanQB
RUNNING BACKS (4)           28 Dillon, AJ         RB           32 Ervin, Tyler         RB	30 Williams, Jamaal
WIDE RECEIVERS (4)  17 Adams, Davante	82 Shepherd, Darrius WR 86 Taylor, Malik WR
TIGHT ENDS (5)           45 Lovett, John         TE           85 Tonyan, Robert         TE           89 Lewis, Marcedes         TE	81 Deguara, Josiah TE 87 Sternberger, Jace TE
OFFENSIVE LINE (8)           62 Patrick, Lucas         G           69 Bakhtiari, David         T           73 Nijman, Yosh         T           76 Runyan, Jon         G	63 Linsley, Corey C 71 Wagner, Rick T 74 Jenkins, Elgton G 77 Turner, Billy G/T
LINEBACKERS (8)           42 Burks, Oren         LB           51 Barnes, Krys         LB           53 Garvin, Jonathan         LB           56 Ramsey, Randy         LB	44 Summers, Ty LB 52 Gary, Rashan LB 55 Smith, Za'Darius LB 91 Smith, Preston LB
DEFENSIVE BACKS (11)           20 King, Kevin         CB           24 Greene, Raven         S           26 Savage, Darnell         S           31 Amos, Adrian         S           36 Scott, Vernon         S           39 Sullivan, Chandon         CB	23 Alexander, Jaire CB 25 Redmond, Will S 29 Hollman, Ka'dar CB 35 Nickerson, Parry CB 37 Jackson, Josh CB
DEFENSIVE LINE (5) 90 Adams, Montravius DL 95 Lancaster, Tyler DL 97 Clark, Kenny DL	94 Lowry, Dean DL 96 Keke, Kingsley DL
SPECIALISTS (3)  2 Crosby, Mason K 43 Bradley, Hunter LS	6 Scott, JK P

### ROSTER/HOW BUILT

		IXOS I L	MITON DO	·-·	
YEAR	DRAFTEES (30)	FREE AGENTS (11)	COLLEGE FREE AGENTS (8)	TRADES/WAIVERS (2)	PRACTICE SQUAD (0)
2005	QB A. Rodgers (1)				
2007	K M. Crosby (6c)				
2013	T D. Bakhtiari (4a)				
2014	WR D. Adams (2)				
	C C. Linsley (5a)				
2016	DL K. Clark (1)		G L. Patrick (FA-16)		
0047	DL D. Lowry (4b)	TED T (51.43)			
2017	CB K. King (2a) DL M. Adams (3)	TE R. Tonyan (FA-17)			
	RB J. Williams (4b)				
	RB A. Jones (5b)				
2018	CB J. Alexander (1)	TE M. Lewis (FA-18)	QB T. Boyle (FA-18)		
	CB J. Jackson (2)	S W. Redmond (FA-18)	S R. Greene (FA-18)		
	LB O. Burks (3)		DL T. Lancaster (FA-18)		
	P J. Scott (5b)				
	WR M. Valdes-Scantling (5c) LS H. Bradley (7b)				
2019	LB R. Gary (1a)	S A. Amos (UFA-19 CHI)	T Y. Nijman (FA-19)	RB T. Ervin (W JAX -19)	
	S D. Savage (1b)	LB P. Smith (UFA-19 WAS)	LB R. Ramsey (FA-19)	(	
	G E. Jenkins (2)	LB Z. Smith (UFA-19 BAL)	WR D. Shepherd (FA-19)		
	TE J. Sternberger (3)	CB C. Sullivan (FA-19)			
	DL K. Keke (5)	WR M. Taylor (FA-19)			
	CB K. Hollman (6a) LB T. Summers (7)	G/T B. Turner (UFA-19 DEN)			
2020	QB J. Love (1)	CB P. Nickerson (FA-20)	LB K. Barnes (FA-20)	TE J. Lovett (W KC -20)	
	RB A. Dillon (2)	T R. Wagner (FA-20)	ED III DUINOU (III EO)	12 0. 201011 (11 110 20)	
	TE J. Deguara (3)				
	G J. Runyan (6a)				
	S V. Scott (7a)				
	LB J. Garvin (7b)				

### **DEPTH CHART**

Unofficial, Oct. 13, 2020

0	F	F	Ε	N	S	E
---	---	---	---	---	---	---

WR:	17	Davante Adams	86	Malik Taylor		
LT:	69	David Bakhtiari	73	Yosh Nijman		
LG:	74	Elgton Jenkins	<u>76</u>	Jon Runyan		
C:	63	Corey Linsley	62	Lucas Patrick		
RG:	62	Lucas Patrick	<u>76</u>	Jon Runyan		
RT:	77	Billy Turner	71	Rick Wagner		
TE:	89	Marcedes Lewis	87	Jace Sternberger	45	John Lovett
TE:	85	Robert Tonyan	<u>81</u>	Josiah Deguara		
WR:	83	Marquez Valdes-Scantling	82	Darrius Shepherd		
QB:	12	Aaron Rodgers	8	Tim Boyle	<u>10</u>	Jordan Love
RB:	33	Aaron Jones	30	Jamaal Williams	32	Tyler Ervin
					<u>28</u>	AJ Dillon

#### **DEFENSE**

DE:	94	Dean Lowry	90	Montravius Adams		
NT:	97	Kenny Clark	90	Montravius Adams		
DE:	95	Tyler Lancaster	96	Kingsley Keke		
OLB:	91	Preston Smith	56	Randy Ramsey	<u>53</u>	Jonathan Garvin
ILB:	<u>51</u>	Krys Barnes	44	Ty Summers	42	Oren Burks
OLB:	55	Za'Darius Smith	52	Rashan Gary		
CB:	23	Jaire Alexander	29	Ka'dar Hollman		
CB:	20	Kevin King	35	Parry Nickerson		
CB:	39	Chandon Sullivan	37	Josh Jackson		
S:	31	Adrian Amos	25	Will Redmond	<u>36</u>	Vernon Scott
S:	26	Darnell Savage	24	Raven Greene		

#### **SPECIAL TEAMS**

K:	2	Mason Crosby		
P:	6	JK Scott		
H:	6	JK Scott		
PR:	32	Tyler Ervin	37	Josh Jackson
KR:	32	Tyler Ervin	39	Chandon Sullivan
LS:	43	Hunter Bradley		

#### COACH LOCATIONS AT LAMBEAU FIELD

- ▶ Coaches' Box: Butch Barry (senior analyst), Luke Butkus (assistant offensive line), Wendel Davis (defensive quality control), Ryan Downard (assistant defensive backs), Nathaniel Hackett (offensive coordinator), Kevin Koger (offensive quality control), Connor Lewis (offensive quality control), Christian Parker (defensive quality control) and Rayna Stewart (special teams quality control).
- ► Sideline: Maurice Drayton (assistant special teams), Luke Getsy (quarterbacks/passing game coordinator), Jerry Gray (defensive backs), Ruvell Martin (coaching assistant - minority fellowship), Shawn Mennenga (special teams coordinator), Jerry Montgomery (defensive line), Kirk Olivadotti (inside linebackers), Justin Outten (tight ends), Mike Pettine (defensive coordinator), Ben Sirmans (running backs), Mike Smith (outside linebackers), Adam Stenavich (offensive line) and Jason Vrable (wide receivers).

\*Locations may vary in away stadiums

## Rookies are underlined ##

## **GAME-BY-GAME STARTERS**

					21	120 REGULAR							
	,					OFFENS	E						
DATE	OPPONENT	WR	TE	LT	LG	C	RG	RT	TE	WR	QB	RB	RB
9/13	at Minnesota	D. Adams	M. Lewis	D. Bakhtiari	L. Patrick	C. Linsley	L. Taylor	E. Jenkins	J. Deguara	A. Lazard	A. Rodgers	A. Jones	
9/20	Detroit	D. Adams	M. Lewis	D. Bakhtiari	E. Jenkins	C. Linsley	L. Patrick	R. Wagner	R. Tonyan	A. Lazard	A. Rodgers	A. Jones	
9/27	at New Orleans	M. Valdes-Scantling	M. Lewis	D. Bakhtiari	E. Jenkins	C. Linsley	L. Patrick	B. Turner	R. Tonyan	A. Lazard	A. Rodgers	A. Jones	
10/5	Atlanta	M. Taylor		D. Bakhtiari	E. Jenkins	C. Linsley	L. Patrick	B. Turner	R. Tonyan	M. Valdes-Scantling	A. Rodgers	A. Jones	J. Williams
10/18	at Tampa Bay												
10/25	at Houston	-											
11/1	Minnesota	-											
11/5	at San Francisco												
11/15	Jacksonville	-											
11/22	at Indianapolis												
11/29	Chicago	-											
12/6	Philadelphia	-											
12/13	at Detroit												
12/20	Carolina	-											
12/27	Tennessee	-											
1/3	at Chicago												

							ILAR SEASON FENSE	ı						
DATE	OPPONENT	DE	NT	DE	OLB	OLB	ILB	ILB	OLB	CB	CB	CB	S	S
9/13	at Minnesota	D. Lowry	K. Clark	K. Keke		P. Smith	C. Kirksey	K. Barnes	Z. Smith	J. Alexander	K. King		A. Amos	D. Savage
9/20	Detroit	D. Lowry	T. Lancaster	K. Keke		P. Smith	C. Kirksey		Z. Smith	J. Alexander	K. King	C. Sullivan	A. Amos	D. Savage
9/27	at New Orleans	D. Lowry	T. Lancaster		R. Gary	P. Smith	C. Kirksey	K. Barnes	Z. Smith	J. Alexander	K. King		A. Amos	D. Savage
10/5	Atlanta	D. Lowry	T. Lancaster	K. Keke		P. Smith	K. Barnes	T. Summers	Z. Smith	J. Alexander	K. King		A. Amos	D. Savage
10/18	at Tampa Bay	-												
10/25	at Houston													
11/1	Minnesota													
11/5	at San Francisco													
11/15	Jacksonville													
11/22	at Indianapolis													
11/29	Chicago													
12/6	Philadelphia													
12/13	at Detroit													
12/20	Carolina													
12/27	Tennessee													
1/3	at Chicago													

Rookies <u>underlined</u>.

### PLAYER PARTICIPATION

				2	020 REG	ULAR SEAS	SON GR	EEN BAY	PACKER	S PLAYER	R PARTIC	IPATION	ı							
	@ MIN	DET	@ NO	ATL	@ TB	@ H0U	MIN	@ SF	JAX	@ IND	CHI	PHI	@ DET	CAR	TEN	@ CHI				
PLAYERS	9/13	9/20	9/27	10/5	10/18	10/25	11/1	11/5	11/15	11/22	11/29	12/6	12/13	12/20	12/27	1/3	GP	GS	DNP	IN
Adams, Davante	WR	WR	GXGI	GXGI	-	-	-	-	-	-	-	-	-	-	-	-	2	2	0	2
Adams, Montravius	GXGI	P	P	P	-	-		-	-	•	-	-	-	-	-	-	3	0	0	1
Alexander, Jaire	CB S	CB S	CB S	CB S	-	-	-	-	-	-	-	-	-	-	-	-	4	4	0	0
Amos, Adrian					-	-		-	-	-	-	-	-		-	-	4	4	0	
Bakhtiari, David	LT ILB	LT P	LT ILB	LT ILB	-	-	-	-	-	-	-	-	-	-	-	-	4	3	0	0
Barnes, Krys	PS	PS	PS	P P	-	-	-	-		-	-	-	-	-	-	-	1	0	0	0
Begelton, Reggie	PS	PS PS	PS	PS	-	-	-	-	-		-		-	-		-	0	0	0	0
Black, Henry	R/PUP	R/PUP	R/PUP	R/PUP		-		-	-	-	-	-	-	-	-		0	0	0	0
Bolton, Curtis	R/PUP P	R/PUP P		R/PUP P	-	-	-	-		-	-	-	-		-	-	3	0	1	0
Boyle, Tim	P	P	X P	P	-	-	-	-	-	-	-	-	-		-		4	0	0	0
Bradley, Hunter	P	P	P	P	-	-	-	-	-	-	-	-	-	-	-	-	4		0	
Burks, Oren	NT	GXGI	GXGI	GXGI	-	-	-	-	-	-	-	-	-		-	-	1	0	0	3
Clark, Kenny	P	P	P	P	-	-	-	-	-	-	-	-	-	-	-	-	4	0	0	0
Crosby, Mason Deguara, Josiah	TE	GXGI	GXGI	P	-	-	-	-	-	-	-	-	-	-	-	-	2	1	0	2
	P	P	P	P	-	-	-	-	-	-	-	-	-	-	-	-	4	0	0	0
Dillon, AJ	IR.	IR.	IR.	IR.	-	-	-	-		-	-	-	-	-	-	-	0	0	0	0
Ento, Kabion	P	In P	P	P	-	-	-	-	-		-	-	-	-	-	-	4	0	0	0
Ervin, Tyler					-	-	-	-	•	-	-	-	-	-	-	-				
Galeai, Tipa	P P	PS P	PS P	PS P	-	_	-	-	-	-	-	-	-	-	-	-	1	0	0	0
Garvin, Jonathan	P	P	OLB	GXGI													3	1	0	1
Gary, Rashan	GXGI	P	DLR	D D	-	_	-	-	-	-	-	-	-	-	-	-	3	0	0	1
Greene, Raven	A	Λ.	PS	PS	-		-			-				-		-	0	0	0	0
Griffin-Stewart, N.	PS	PS	PS	PS	-	-	-	-	-	-	-	-	-	-	-	-	0	0	0	0
Hanson, Jake Harris, De'Jon	PS PS	PS PS	PS PS	PS P										-			1	0	0	0
	PS P	PS P	PS P	P	-	-	-	-	-	-	-	-	-	-	-	-	4	0	0	0
Hollman, Ka'dar Jackson, Josh	P	P	P	P	-	-	-	-		-	-	-	-	-	-	-	4	0	0	0
	RT	LG	LG	LG	-	-	-	-	-	-	-	-	-	-	-	-	4	4	0	0
Jenkins, Elgton Johnson, Zack	PS	PS	PS	PS	-	-	-		-	-	-	_	-	-	-	-	0	0	0	0
Jonnson, Zack Jones, Aaron	RB	RB	RB	RB	-	-	-	-	-	-	-	-	-	-	-	-	4	4	0	0
Keke, Kingsley	DE	DE	P	DF	-	-	-		-	-	-	-	-	-	-		4	3	0	0
	CB	CB	CB	CB	-	-	-	-	-	-	-	_	-	-	-	-	4	4	0	0
King, Kevin	ILB	ILB	ILB	IR	-	-	-		-	-	-	-	-	-			3	3	0	0
Kirksey, Christian	P	NT	NT	NT	-	-	-	-	-	-	-	-	-	-	-	-	4	3	0	0
Lancaster, Tyler Lazard, Allen	WR	WR	WR	IR	-	-	-		-	-	-	-	-	-			3	3	0	0
Lewis, Marcedes	TE	TE	TE	GXGI	-		-	-	-	-	-	-		-	-	-	3	3	0	1
Linsley, Corey	C	C	C	C	-	-	-	-	-	-	-	-	-	-	-	-	4	4	0	0
Love, Jordan	N	N	N	N	-	-	-	-	-	-	-	-	-		-	-	0	0	0	4
Lovett. John	P	P	P	P	_	_					_	_					4	0	0	0
Lowry, Dean	DE	DE	DE	DE	-	-	-	-	-	-	-		-		-	-	4	4	0	0
Martin, Kamal	IR	IR	IR	IR	_	_											0	0	0	0
Nickerson, Parry	N N	N N	N N	N N	-	-	-	-	-	-	-	-	-	-	-	-	0	0	0	4
Nijman, Yosh	P	P	P	P	-	_	-	-		-	_			-			4	0	0	0
Patrick, Lucas	LG	RG	RG	RG	-	-	-	-	-	-	-	-	-	-	-	-	4	4	0	0
Pope, Ryan	Λ.	PS	PS	PS	-	_	-	-	-	-	_	-	-	-		-	0	0	0	0
Previlon, Willington	PS	X	PS	PS	-	-	-	-	-	-	-	-	-	-	-	-	0	0	1	0
Ramsey, Randy	GXGI	GXGI	GXGI	P	-	-	-	-		-	-	-	-	-		-	1	0	0	3
Redmond, Will	P	Р	P	P	-	-	-	-	-	-	-		-	-	-	-	4	0	0	0
Rodgers, Aaron	QB	QB	QB	QB	-	-	-	-		-	-	-	-	-	-	-	4	4	0	0
Runyan, Jon	P	P	P	P	-	-	-	-		-	-	-	-	-		-	4	0	0	0
Samuels, Stanford	PS	PS	PS	PS	-	-	-	-			-	-	-	-	-	-	0	0	0	0
Savage, Darnell	S	S	S	S	-	-	-	-	-	-	-	-	-	-		-	4	4	0	0
Scott, Caleb	۸	۸	۸	PS	-	-	-		-	-	-	-	-	-	-		0	0	0	0
Scott, Delontae	PS	PS	PS	PS	-	-	-	-	-	-	-	-	-	-	-	-	0	0	0	0
Scott, JK	P	P	P	P	-	-	-	-	-	-	-	-	-	-	-	-	4	0	0	0
Scott, Vernon	P	P	P	Active	-	-	-	-	-	-	-	-	-	-	-	-	7	0	0	0
Shepherd, Darrius	PS	PS	P	P	-	-	-	-	-	-	-	-	-	-	-	-	2	0	0	0
Smith, Preston	OLB	OLB	OLB	OLB	-	-	-	-	-	-	-	-	-	-	-	-	4	4	0	0
Smith, Za'Darius	OLB	OLB	OLB	OLB	-	-	-	-	-	-	-	-	-	-	-	-	4	4	0	0
St. Brown, E.	GXGI	IR	IR	IR	-	-	-	-	-	-	-	-	-	-	-	-	0	0	0	1
Stepaniak, Simon	R/NFIN	R/NFIN	R/NFIN	R/NFIN	-	-	-	-	-	-	-	-	-	-	-	-	0	0	0	0
Sternberger, Jace	P	P	P	P	-	-	-	-	-	-	-	-	-	-	-	-	4	0	0	0
Sullivan, Chandon	P	СВ	P	P	-	-	-	-	-		-	-	-	-	-	-	4	1	0	0
Summers, Ty	P	P	P	ILB	-	-	-	-	-	-	-	-	-	-	-	-	4	1	0	0
Taylor, Lane	RG	GXGI	IR .	IR	-	-	-	-	-	-	-	-	-	-	-	-	1	1	0	1
Taylor, Malik	P	Р	P	WR	-	-	-	-	-	-	-	-	-	-	-	-	4	1	0	0
Taylor, Patrick	R/NFIN	R/NFIN	R/NFIN	R/NFIN	-	-	-	-	-	-	-	-	-	-	-	-	0	0	0	0
Tonyan, Robert	Р	TE	TE	TE	-	-	-	-	-	-	-	-	-	-	-	-	4	3	0	0
Turner, Billy	GXGI	X	RT	RT	-	-	-	-	-	-	-	-	-	-	-	-	2	2	1	1
Valdes-Scantling, M.	P	P	WR	WR	-	-	-	-	-	-	-	-	-	-	-	-	4	2	0	0
Wagner, Rick	P	RT	P	P	-	-	-	-	-	-	-	-	-	-	-	-	4	1	0	0
Williams, Dexter	PS	PS	PS	PS	-	-	-	-	-	-	-	-	-	-	-	-	0	0	0	0
	P	P	P	RB	-	-	-	-	-	-	-	-	-	-	-	-	4	1	0	0
									_			_		_						
Williams, Jamaal Winn, Billy	۸	PS	P	P	-	-	-	-	- 1	-	-	-	-	-	-	-	2	0	0	0

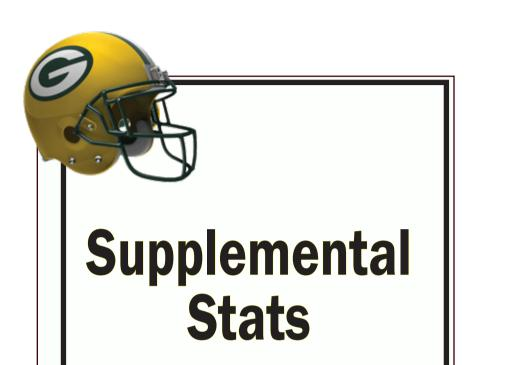
### LEGEND:

CAPS=Starter, GXGI=Game Inactive/Injury, P=Player was a substitution, N=On Inactive List, X=Did Not Play (Non-injury), IR=Injured Reserve, NOT=Not on Roster, PS=Practice Squad, R/PUP=Reserve/PUP, R/NFIN=Reserve/NFIN, ^=With Other Team

## WEEKLY INACTIVES

9/13	at	Minnesota:	M. Adams, R. Greene, J. Love, P. Nickerson, R. Ramsey, E. St. Brown, B. Turner
9/20		Detroit:	K. Clark, J. Deguara, J. Love, P. Nickerson, R. Ramsey, L. Taylor
9/27	at	New Orleans:	D. Adams, K. Clark, J. Deguara, J. Love, P. Nickerson, R. Ramsey
10/5		Atlanta:	D. Adams, K. Clark, R. Gary, J. Love, M. Lewis, P. Nickerson
10/18	at	Tampa Bay:	
10/25	at	Houston:	
11/1		Minnesota:	
11/5	at	San Francisco:	
11/15		Jacksonville:	
11/22	at	Indianapolis:	
11/29		Chicago:	
12/6		Philadelphia:	
12/13	at	Detroit:	
12/19 or 12/20		Carolina:	
12/27		Tennessee:	
1/3/21	at	Chicago:	
SEASON TO	OTALS	: D. Adams, (2), N	I. Adams (1), K. Clark (3), J. Deguara (2), R. Gary (1), R. Greene (1), M. Le

SEASON TOTALS: D. Adams, (2), M. Adams (1), K. Clark (3), J. Deguara (2), R. Gary (1), R. Greene (1), M. Lewis (1), J. Love (4), P. Nickerson (4), R. Ramsey (3), E. St. Brown (1), L. Taylor (1), B. Turner (1)



### GREEN BAY PACKERS / REGULAR SEASON WEEK 4 / THROUGH MONDAY, OCTOBER 5, 2020

WON 4, LOST 0					1	MATT L	AFLEUI	R (4 0	AMES)	RUSHING	NO.		DS	AVG		LONG		TE
09/13 W	43-34	at Mini	nesota							A. Jones	65		374	5.8		75t		4
	42-21	Detroit								J. Williams	29		80	3.7		18		0
	37-30	at New		ns						T. Ervin	4		43	10.8		21		0
10/05 W :	30-16	Atlanta	1							A. Dillon	8		34	4.3		12		0
		0000	TEAR	OTAT	IOTIOO					A. Rodgers	6		31	5.2		13 19		(
		2020	JIEAN	ISIAI	ISTICS		OB		OPP.	A. Lazard	2		17 -4	8.5				(
FIDOT DOWNO							GB			T. Boyle	5			-0.8		0		0
FIRST DOWNS	-61						103 30		<b>89</b> 31	TEAM	119		603	5.1		75t		4
	shing						61			OPPONENTS	88	4	123	4.8		49		5
	ssing naltv						12		51 7	RECEIVING	TAR	NO.	YD	S .	AVG	LONG	i	TD
	ird Down-	Mada/A	**				23/45	- 1	7/41	D. Adams	20	17	19:	2	11.3	40		2
	ird Down						51.1%		1.5%	A. Jones	23	15	13	5	9.0	30		2
	urth Down						4/7	4	3/7	A. Lazard	17	13	25	4	19.5	72		2
	urth Down						57.1%	42	2.9%	R. Tonyan	14	13	17		13.3	27		5
TOTAL NET YARD							1,782		,413	J. Williams	13	13	119		9.2	29		0
	g. Per Gan	ne					445.5		53.3	M. Valdes-Scantling	25	12	21		17.5	45t		1
	tal Plays						261		233	T. Ervin	6	5	26		5.2	8		0
	g. Per Play	,					6.8		6.1	J. Sternberger	5	3	36		12.0	23		0
NET YARDS RUSI							603		423	M. Lewis	3	2	22		11.0	18t		1
	g. Per Gan	ne					150.8	1	05.8	D. Shepherd	4	2	21		10.5	19		0
	tal Rushes						119		88	J. Deguara	2	1	12		12.0	12		0
	g. Per Rus						5.1		4.8	A. Rodgers	1	1	-6		-6.0	-6		0
NET YARDS PASS							1,179		990	M. Taylor	1	1	20		20.0	20		0
	g. Per Gan	ne					294.8	2	47.5	TEAM	134	98	1,2		12.4	72		13
	cked/Yard						3/35	- 1	2/86	OPPONENTS	129	96	1,07	76	11.2	52t		7
Gr	oss Yards						1,214	1	,076	INTERCEPTIONS	NO.	١	DS	AVG		LONG		TD
Att	empts/Co	mpletio	ns			1	39/98	13	3/96	C. Sullivan	1		7	7.0		7t		1
Pc	t. of Comp	letion					70.5%	72	2.2%	J. Alexander	1		-4	-4.0		-4		O
Ha	d Intercep	ted					0		2	TEAM	2		3	1.5		7t		1
PUNTS/AVERAGE						7	7/41.0	13/	45.2									
	t Punting a	Average	Э				36.1		43.9	FUMBLES	FUM		LST	FF		REC		TD
PUNT RETURN/A							4/4.3		14.0	A. Jones	1		0	0		0		0
KICKOFF RETURN						7	7/19.4		26.0	TEAM	1							0
INTERCEPTION R		/G.					2/1.5		0.0/	OPPONENTS	4		1	0		0		0
PENALTIES/YARD						1	9/163	23	/196	PUNTING	NO.	YDS	AVG	NET	ТВ	IN	LG	В
FUMBLES/BALL L	.OST						1/0		3/1	J. Scott	7	287	41.0	36.1	1	4	54	0
TOUCHDOWNS							18		12	TEAM	7	287	41.0	36.1	1	4	54	0
	shing						4		5	OPPONENTS	13	588	45.2	43.9	0	3	67	0
	ssing						13		7	DILLET DETUDUO								70
	turns						1		0	PUNT RETURNS T. Frvin	RET 3	FC 7	YDS 11		VG 3.7	LONG 11		TD
EXTRA POINTS/A							16/17		8/9									0
TWO POINT CON		AII.					1/1		3/3	J. Jackson	1	0	6 17		3.0	6 11		0
FIELD GOALS/ATT							8/8		5/6	TEAM	4	7 0			1.3			0
AVG. TIME OF PO	ISSESSIUI	N					34:20	2	5:40	OPPONENTS	1	U	14		4.0	14		0
SCORE BY PERIO	DS	Q1		12	Q3	Q4		OT	PTS	KICKOFF RETURNS	NO.	Υ	DS	AVG		LONG		TD
TEAM		16		56	45	35		0	152	T. Ervin	7	1	36	19.4		34		0
OPPONENTS		28		16	16	41		0	101	TEAM	7		36	19.4		34		0
SCORING	TD	RU	PA	RT	K-PAT	FG	2PT	S	PTS	OPPONENTS	8	2	208	26.0		38		0
M. Crosby	0	0	0	0	16/17	8/8	0	0	40	FIELD GOALS	4.40		0.00	20.20		40.40		50+
A. Jones	6	4	2	0	0/0	0/0	0	ō	36	M. Crosby	1-19 0/0		<b>0-29</b> 0/0	30-39 3/3		40-49 4/4		1/1
R. Tonyan	5	0	5	0	0/0	0/0	ō	ō	30	TEAM	0/0		0/0	3/3		4/4		1/1
D. Adams	2	ō	2	ō	0/0	0/0	ō	ō	12	OPPONENTS	0/0		1/1	3/3		1/1		0/1
A. Lazard	2	0	2	0	0/0	0/0	Ó	0	12	UPPUNEN 15	U/U		1/1	3/3		1/1		U/ I
M. Lewis	1	ō	1	0	0/0	0/0	0	0	6	M. Crosby: (31G, 43G)	(43G, 35	G) (520	, 33G, 49	9G) (480	i)			
C. Sullivan	1	ō	0	1	0/0	0/0	ō	ō	6	OPP: (35G) (57WR) (4	15G, 35G,	34G) (2	(3G)					
M. Valdes-Scantli		ō	1	Ö	0/0	0/0	ō	ō	6									
J. Alexander	9	0	Ó	0	0/0	0/0	0	1	2									
J. Williams	0	0	0	0	0/0	0/0	1	0	2									
			13	1	16/17	8/8	1	1	152									
	18	4																
TEAM OPPONENTS	18 12		7	0	8/9	5/6	3	0	101									

2-Pt Conv: J. Williams 1, TM 1-1, OPP 3-3

PASSING	ATT	CMP	YDS	CMP%	YDS/ATT	TD	TD%	INT	INT%	LONG	SACK/	LOST	RATING
A. Rodgers	139	98	1,214	70.5	8.7	13	9.4	0	0.0	72	3/	35	128.4
TEAM	139	98	1,214	70.5	8.7	13	9.4	0	0.0	72	3/	35	128.4
OPPONENTS	133	96	1,076	72.2	8.1	7	5.3	2	1.5	52t	12/	86	107.2

### **DEFENSIVE STATS**

	2020 R	EGULAR S			AY PACKERS DEFENSIVI WEEK 4)	E STATS	S			
PLAYER	SOLO	ASST.	TOTAL	TFL	SACKS/YDS.	PR	FR	FF	INT./YDS.	PD
C. Kirksey	19	8	27	0	0.0/0.0	0	0	0	0/0	0
K. Barnes	12	11	23	2	0.0/0.0	0	0	0	0/0	0
D. Savage	15	7	22	1	0.0/0.0	0	0	0	0/0	1
J. Alexander	14	4	18	2	1.0/4.0	1	0	0	1/-4	2
K. King	12	4	16	0	0.0/0.0	0	0	0	0/0	0
Z. Smith	12	4	16	6	5.0/42.0	8	1	1	0/0	0
T. Summers	12	4	16	0	0.0/0.0	0	0	0	0/0	0
A. Amos	11	3	14	0	0.0/0.0	1	0	0	0/0	1
W. Redmond	8	3	11	0	0.0/0.0	1	0	0	0/0	1
R. Greene	6	4	10	1	1.0/11.0	1	0	0	0/0	0
P. Smith	5	3	8	0	0.5/2.5	1	0	0	0/0	0
K. Keke	7	0	7	1	2.0/13.0	2	0	1	0/0	1
R. Gary	3	4	7	1	1.5/12.5	4	0	0	0/0	0
C. Sullivan	4	2	6	0	0.0/0.0	0	0	0	1/7	2
T. Lancaster	1	5	6	0	0.0/0.0	0	0	0	0/0	0
D. Lowry	1	2	3	0	0.0/0.0	0	0	0	0/0	0
M. Adams	0	3	3	0	0.0/0.0	0	0	0	0/0	0
O. Burks	2	0	2	0	0.0/0.0	0	0	0	0/0	0
J. Jackson	2	0	2	0	0.0/0.0	0	0	0	0/0	1
V. Scott	2	0	2	1	1.0/1.0	1	0	0	0/0	0
K. Clark	1	1	2	0	0.0/0.0	0	0	0	0/0	0
J. Garvin	1	0	1	0	0.0/0.0	0	0	0	0/0	0
K. Hollman	1	0	1	0	0.0/0.0	0	0	0	0/0	2
B. Winn	0	1	1	0	0.0/0.0	0	0	0	0/0	1
TOTALS	151	73	224	15	12.0/86.0	20	1	2	2/3	12
			DEF	ENSIVE	SCORES					

INT (1) (8:37) M.Stafford pass short left intended for D.Amendola INTERCEPTED by C.Sullivan at DET 7. C.Sullivan for 7 yards. vs. DET (09/20/20)

FR (0)

Safety (1) (11:43) K.Cousins sacked in End Zone for -4 yards, SAFETY (J.Alexander). @ MIN (09/13/20)

**SPECIAL TEAMS BIG PLAYS** 

FR (0)

Regular Season defensive and special teams statistics are based on press box statistics.

### **SPECIAL TEAMS STATS**

	2020	REGUI	AR SEASO	N SPECIAL TEAL	VIS STATS			
PLAYER	TACKLES	SOLO	ASSISTS	FOR FUMBLES	<b>FUMBLE REC</b>	BLKD FG	BLKD PAT	<b>BLKD PUNT</b>
Vernon Scott	3	3	0	0	0	0	0	0
Krys Barnes	2	2	0	0	0	0	0	0
Oren Burks	2	2	0	1	0	0	0	0
Will Redmond	2	1	1	0	0	0	0	0
Raven Greene	1	1	0	0	0	0	0	0
Ka'dar Hollman	1	0	1	0	0	0	0	0
2020 TOTALS	11	9	2	1	0	0	0	0
OPPONENTS	13	9	4	0	1	0	0	0

#### TAMPA BAY BUCCANEERS / REGULAR SEASON WEEK 5 / THROUGH THURSDAY, OCTOBER 8, 2020

		o / HE	JENII	JEHOUN	LLIN U	711110	Juli		RUSHING	MO	YI	10	AVG	LONG		
WON 3, LOST 2			-4.1/	Orlean					R. Jones II	NO. 74	35		4.9	37		
09/13 09/20	L 23-3 W 31-1		at Nev Caroli	v Orleans					L. Fournette	24	12		5.1	46t		
9/20 9/27	W 28-1		at Der					5.226	S. Miller	2	7	7	3.5	6		
9/2 <i>1</i> 0/04	W 38-3			hargers				5,226 6,383	T. Brady	15	6	3	0.4	4		
0/04	L 19-2		at Chi					0,303	K. Vaughn	3	4		1.3	3		
0/00	L 15-2			-					L. McCoy	2	-	2	-1.0	3		
		2020	TEAM S	TATISTICS					TEAM	120	49		4.1	46t		
						TB	- 1	OPP.	OPPONENTS	109	29	92	2.7	14		
IRST DOWNS						106		88	RECEIVING	TAR	NO.	YDS	Α	VG LO	NG	
	Rushing					27		18	M. Evans	35	22	271			0	
	Passing					64		60	S. Miller	21	15	250		6.7 4		
	Penalty					15		10	O. Howard	19	11	146		3.3 3		
	Third Dowr					27/65		3/60	C. Godwin	13	11	143		3.0 3		
	Third Dowr					41.5%	38	3.3%	R. Gronkowski	20	12	140		1.7 2		
	Fourth Dov					3/4		2/5	J. Watson	11	7	94		3.4 3		
	Fourth Dov	n Efficien	СУ			75.0%		0.0%	R. Jones II	23	15	76		.1 1		
OTAL NET YAR						1,825		,491	T. Johnson	6	4	61		5.3 3		
	Avg. Per G	ime				365.0	2	98.2	L. McCov	13	9	55		i.1 1		
	Total Plays					324		305	C. Brate	8	6	47		.8 2		
	Avg. Per Pl	ay				5.6		4.9	L. Fournette	8	7	34		.0 2		
ET YARDS RU						497		292		6	4	27		.9 i		
	Avg. Per G					99.4		58.4	K. Vaughn J. Mickens	2	2	22		1.0 1		
	Total Rush					120		109	J. Mickens T. Hudson	4	1	9		1.0 1		
	Avg. Per Ri	ısh				4.1		2.7		1	0	0	-		)	
ET YARDS PAS						1,328		,199	K. Barner	1	0	0			)	
	Avg. Per G					265.6		39.8	C. Grayson	191	126	1,37		0.9 5		_
S	Sacked/Yar	ds Lost				8/47	17	/128	TEAM	175	127	1,37			u 2t	
G	Gross Yard	S				1,375		,327	OPPONENTS	170	121	1,32	, ,,	J.4 /	21	
	Attempts/C		S		1	96/126		/127	INTERCEPTIONS	NO.	YE	OS	AVG	LONG		
	Pct. of Con					64.3%	70	).9%	C. Davis III	3	3	9	13.0	34		
	Had Interce	pted				4		6	M. Edwards	1	3	0	30.0	30		
UNTS/AVERAG	GE				2	20/46.7		46.6	J. Whitehead	1	(	)	0.0	0		
	Net Punting	Average				42.0		40.5	L. David	1		5	-5.0	-5		
UNT RETURN/						10/6.8	8	3/9.3	TEAM	6	6	4	10.7	34		
CICKOFF RETUR	RN/AVG.					5/19.8	3/	39.7	OPPONENTS	4	17	75	43.8	78t		
NTERCEPTION		IVG.				6/10.7		43.8						-		
PENALTIES/YAF	RDS					42/410	32	/352	FUMBLES	FUM		LST	FF	REC		
UMBLES/BALL	LOST					6/3		6/3	T. Brady	4		1	0	2		
OUCHDOWNS						16		13	M. Edwards	1		1	0	0		
F	Rushing					4		4	K. Vaughn	1		1	0	0		
P	Passing					12		7	L. Fournette	0		0	0	1		
F	Returns					0		2	TEAM	6		3	0	3		
XTRA POINTS/						14/15	1	3/13	OPPONENTS	6		3	0	0		
WO POINT CO	NVERSION	/ATT.				0/1		0/0	PUNTING	NO.	YDS	AVG	NET	TB IN	LG	
IELD GOALS/A	TTEMPTS					9/11		7/8	B. Pinion	20	934	46.7	42.0	1 8	59	
VG. TIME OF F	POSSESSI	ON				30:43	2	9:17	TEAM	20	934	46.7	42.0	1 8	59	
CORE BY PERI	ione	01	02	Q3	04		DT	PTS	OPPONENTS	21	979	46.6	40.5	1 9	61	
EAM	1000	48	30	32	29	,	0	139			313	40.0	40.0		01	
PPONENTS		14	51	21	26		0	112	PUNT RETURNS	RET	FC	YDS	AV			
		14					۰		J. Mickens	10	6	68	6.			
CORING		RU PA	RT	K-PAT	FG	2PT	S	PTS	TEAM	10	6	68	6.		4	
. Succop	-	0 0	0	14/15	9/11	0	0	41	OPPONENTS	8	7	74	9.	3 1	В	
. Evans		0 6	0	0/0	0/0	0	0	36	MICKULE DETUDUO		3/5		****			
Fournette		2 0	0	0/0	0/0	0	0	12	KICKOFF RETURNS	NO.	YE		AVG	LONG		
Howard		0 2	0	0/0	0/0	0	0	12	J. Mickens	3	6		22.0	25		
Brady	1	1 0	0	0/0	0/0	0	0	6	K. Barner	1	3		33.0	33		
. Brate	1	0 1	0	0/0	0/0	0	0	6	M. Edwards	1			0.0	0		_
	1	0 1	0	0/0	0/0	0	0	6	TEAM	5	9		19.8	33		
. Godwin	1	1 0	0	0/0	0/0	0	0	6	OPPONENTS	3	11	19	39.7	47		
		0 1	0	0/0	0/0	0	0	6	FIELD GOALS	1-19	20-	-29	30-39	40-49		
. Jones II	1			0/0	0/0	0	0	6	R. Succop	0/0	2		5/5	2/3		
C. Godwin R. Jones II G. Miller K. Vaughn		0 1	0													
R. Jones II S. Miller	1	0 1	0	0/0	0/0	0	1	2	TEAM	0/0	2	/2	5/5	2/3		
l. Jones II i. Miller i. Vaughn	1 0					0	1	139	TEAM OPPONENTS	0/0 0/0	2, 3,		5/5 1/1	2/3 1/2		

2-Pt Conv: TM 0-1, OPP 0-0

R. Succop: (54B, 38G) (33G) (43G, 35G) (26G, 44WL) (39G, 35G, 46G, 25G) **OPP:** (29G, 21G) (23G) (56G) (53G, 47WL) (47G, 38G)

PASSING	ATT	CMP	YDS	CMP%	YDS/ATT	TD	TD%	INT	INT%	LONG	SACK/	LOST	RATING
T. Brady	196	126	1,375	64.3	7.0	12	6.1	4	2.0	50	8/	47	96.8
TEAM	196	126	1,375	64.3	7.0	12	6.1	4	2.0	50	8/	47	96.8
OPPONENTS	179	127	1,327	70.9	7.4	7	3.9	6	3.4	72t	17/	128	91.2

### **OFFENSE - TEAM STATS - GAME-BY-GAME**

				2020 F	REGULAF	SEASO	N PACKE	RS GAM	E-BY-GA	ME OFFI	ENSE						
	09/13	09/20	09/27	10/05	10/18	10/25	11/01	11/05	11/15	11/22	11/29	12/06	12/13	12/20	12/27	01/03	
	@ MIN	DET	@	AT!	@ TD	@	MIN	@	IAV	@	CIII	D	@ DET	CAD	TEN	@	Total
EIDET DOWNE	MIN	DET	NO	ATL	TB	HOU	MIN	SF	JAX	IND	CHI	PHI	DET	CAR	TEN	CHI	Total
FIRST DOWNS Total	31	26	24	22													103
Rushing	11	9	6	4													30
Passing	17	13	14	17													61
Penalty	3	4	4	1													12
THIRD DOWNS																	
Attempts	11	12	11	11													45
Converted	6	6	5	6													23
Percentage	54.5%	50.0%	45.5%	54.5%													51.19
FOURTH DOWNS																	
Attempts	2	1	2	2													7
Converted	1	1	1	1													4
Percentage	50.0%	100.0%	50.0%	50.0%													57.19
TOT. OFFENSE																	
Net Yards	522	488	369	403													1,78
Plays	76	66	59	60													261
Avg./Play	6.9	7.4	6.3	6.7													6.8
RUSHING																	
Net Yards	158	259	98	88													603
Rush. Att.	32	35	26	26													119
Avg./Att.	4.9	7.4	3.8	3.4													5.1
PASSING																	
Net Yards	364	229	271	315													1,17
Attempts	44	30	32	33													139
Completions	32	18	21	27													98
Intercepted	0	0	0	0													0
Gross Yards	364	240	283	327													1,21
Sacked	0.0	1.0	1.0	1.0													3.0
Yards Lost	0	11	12	12													35
ADVANCES																	
Rushes	32	35	26	26													119
Completions	32	18	21	27													98
Totals	64	53	47	53													217
Total Drives	10	10	11	9													40
PENALTIES .																	
Number	6	8	2	3													19
Yards	63	60	10	30													163
<u>FUMBLES</u>																	
Number	1	0	0	0													1
Lost	0	0	0	0													0
PUNTING																	
Net Yards	40	128	38	81													287
Punts	1	3	1	2													7
Net Avg.	40.0	42.7	24.0	30.5													35.7
Gross Avg.	40.0	42.7	38.0	40.5													41.0
SCORING																	
Points	43	42	37	30													152
Q1	3	3	3	7													16
02	19	14	10	13													56
Q3	7	17	14	7													45
Q4	14	8	10	3													35
OΤ	0	0	0	0													0
TD Rushing	1	2	1	0													4
TD Passing	4	2	3	4													13
TD KO Returns	0	0	0	0													0
TD Punt Returns	0	0	0	0													0
TD Sp. Teams	0	0	0	0													0
TD Def. Returns	0	1	0	0													1
FG Attempts	2	2	3	1													8
FG Made	2	2	3	1													8
Safety	1	0	0	0													1
2-Pt Attempts	0	1	0	0													1
2-Pt Made	0	1 34:46	0 31:40	0 29:38													1
TOP	41:16																34:2

### **DEFENSE - TEAM STATS - GAME-BY-GAME**

				2020 F	REGIII AE	SEASO	N PACKE	RS GAM	F-RY-GA	ME DEFI	FNSF						
	09/13	09/20	09/27	10/05	10/18	10/25	11/01	11/05	11/15	11/22	11/29	12/06	12/13	12/20	12/27	01/03	
	@		@		@	@		@		@			@			@	
	MIN	DET	NO	ATL	TB	HOU	MIN	SF	JAX	IND	CHI	PHI	DET	CAR	TEN	CHI	Total
FIRST DOWNS	0.5	19	21	0.4													89
Total	25			24													
Rushing	10	8	5	8													31
Passing	12 3	10 1	14 2	15 1													51 7
Penalty	3	'	- 2	'													'
THIRD DOWNS	6	12	11	12													41
Attempts	3	6	5	3													17
Converted	50.0%	50.0%	5 45.5%	25.0%													41.5
Percentage	30.076	30.076	43.370	23.076													41.0
FOURTH DOWNS				4													-
Attempts Converted	1	1 0	1	2													7
Percentage	0.0%	0.0%	100.0%	50.0%													42.9
	0.070	0.070	100.070	30.070													72.3
TOT. OFFENSE Net Yards	382	307	397	327													1,41
	49	58	58	68													233
Plays Avg./Play	7.8	5.3	6.8	4.8													6.1
	7.0	0.0	0.0	4.0													0.1
RUSHING Net Yards	134	89	122	78													423
Rush. Att.	22	21	20	25													88
Avg./Att.	6.1	4.2	6.1	3.1													4.8
	0.1		0.1	0.1													7.0
PASSING Net Yards	248	218	275	249													990
Attempts	25	33	36	39													133
Attempts Completions	19	20	29	28													96
Intercepted	1	1	0	0													2
Gross Yards	259	244	288	285													1,07
Sacked	2.0	4.0	2.0	4.0													12.0
Yards Lost	11	26	13	36													86
ADVANCES																	
Rushes	22	21	20	25													88
Completions	19	20	29	28													96
Totals	41	41	49	53													184
Total Drives	10	11	11	9													41
PENALTIES																	
Number	5	7	8	3													23
Yards	20	70	83	23													196
FUMBLES																	
Number	0	0	3	0													3
Lost	0	0	1	0													1
PUNTING																	
Net Yards	80	271	115	122													588
Punts	2	5	3	3													13
Net Avg.	40.0	53.0	38.3	37.0													44.2
Gross Avg.	40.0	54.2	38.3	40.7													45.2
SCORING																	
Points	34	21	30	16													101
Q1	7	14	7	0													28
Q2	3	0	10	3													16
Q3	0	0	10	6													16
Q4	24	7	3	7													41
OT .	0	0	0	0													0
TD Rushing	2	1	0	2													5
TD Passing	2	2	3	0													7
TD KO Returns	0	0	0	0													0
TD Punt Returns	0	0	0	0													0
TD Sp. Teams	0	0	0	0													0
TD Def. Returns	0	0	0	0													0
FG Attempts	1	1	3	1													6
FG Made	1	0	3	1													5
Safety	0	0	0	0													0
2-Pt Attempts	3	0	0	0													3
2-Pt Made	3 18:44	0 25:14	0 28:20	0 30:22													3 25:4
TOP																	

### SACKS / QB HITS / PASSES DEFENSED

				2020 REGULAR SEASON
				QUARTERBACK SACKS
DATE	OPPONENT	SACKS	YARDS	PLAYERS
09/13	at Minnesota	2.0	11	Jaire Alexander 1.0-4.0, Za'Darius Smith 1.0-7.0
09/20	Detroit	4.0	26	Rashan Gary 1.5-12.5, Vernon Scott 1.0-1.0, Za'Darius Smith 1.0-10.0, Preston Smith 0.5-2.5
09/27	at New Orleans	2.0	13	Kingsley Keke 2.0-13.0
10/05	Atlanta	4.0	36	Za'Darius Smith 3.0-25.0, Raven Greene 1.0-11.0
10/18	at Tampa Bay			
10/25				
11/01	Minnesota			
11/05	at San Francisco			
11/15	Jacksonville			
11/22	at Indianapolis			
11/29	Chicago			
12/06	Philadelphia			
12/13	at Detroit			
12/20	Carolina			
12/27	Tennessee			
01/03	at Chicago			
TOTAL	S	12.0	86	ZA'DARIUS SMITH 5.0-42.0, KINGSLEY KEKE 2.0-13.0, RASHAN GARY 1.5-12.5, VERNON SCOTT 1.0-1.0, JAIRE ALEXANDER 1.0-4.0, RAVEN GREENE 1.0-11.0, PRESTON SMITH 0.5-2.5

			QUARTERBACK HITS
DATE	OPPONENT	QBH	PLAYERS
09/13	at Minnesota	4	Rashan Gary 2, Jaire Alexander 1, Za'Darius Smith 1
09/20	Detroit	7	Rashan Gary 2, Za'Darius Smith 2, Will Redmond 1, Vernon Scott 1, Preston Smith 1
09/27	at New Orleans	2	Kingsley Keke 2
10/05	Atlanta	7	Za'Darius Smith 5, Adrian Amos 1, Raven Greene 1
10/18	at Tampa Bay		
10/25	at Houston		
11/01	Minnesota		
11/05	at San Francisco		
11/15	Jacksonville		
11/22	at Indianapolis		
11/29	Chicago		
12/06	Philadelphia		
12/13	at Detroit		
12/20	Carolina		
12/27	Tennessee		
01/03	at Chicago		
TOTAL	S	20	ZA'DARIUS SMITH 8, RASHAN GARY 4, KINGSLEY KEKE 2, RAVEN GREENE 1, JAIRE ALEXANDER 1, WILL REDMOND 1, ADRIAN AMOS 1, PRESTON SMITH 1, VERNON SCOTT 1

			PASSES DEFENSED
DATE	OPPONENT	PD	PLAYERS
09/13	at Minnesota	1	Jaire Alexander 1
09/20	Detroit	4	Chandon Sullivan 2, Josh Jackson 1, Will Redmond 1
09/27	at New Orleans	3	Jaire Alexander 1, Kingsley Keke 1, Billy Winn 1
10/05	Atlanta	4	Ka'dar Hollman 2, Adrian Amos 1, Darnell Savage 1
10/18	at Tampa Bay		
10/25	at Houston		
11/01	Minnesota		••
11/05	at San Francisco		
11/15	Jacksonville		-
11/22	at Indianapolis		
11/29	Chicago		
12/06	Philadelphia		-
12/13	at Detroit		
12/20	Carolina		
12/27	Tennessee		-
01/03	at Chicago		••
TOTAL	DTALS 12		JAIRE ALEXANDER 2, KA'DAR HOLLMAN 2, CHANDON SULLIVAN 2, JOSH JACKSON 1, WILL REDMOND 1, adrian amos 1, Kingsley Keke 1, Darnell Savage 1, Billy Winn 1

### **INTERCEPTIONS**

INTERCEPTIONS		(AS OF OCT 13, 2020, 3:40 AM CDT)	2020 : REGULAR SEASON
PACKERS INTERCEPTIONS			
PLAYERS	TIMES	WHERE/WHEN	
Jaire Alexander	1	1 at Minnesota - (9/13)	
Chandon Sullivan	1	1 Detroit - (9/20)	
2020 TOTALS	2		

### **FUMBLES**

(AS OF OCT 13, 2020, 3:40 AM CDT) 2020 : RE												
PLAYER	FUMBLES	LOST	OWN RECOVERED	OWN REC YARDS	FUMBLED GAMES							
Aaron Jones	1	0	0	0	0 - at Minnesota (9/13);							
2020 TOTALS	1	0	0	0								

### **INDIVIDUAL GXG STATS: PUNTING**

			2020 REGUI	AR SEASON IND	IVIDUAL GAME	-BY-GAME STATS			
PUNTI	NG:				JK S	COTT			
DATE	OPP.	NO.	YDS	AVG	ТВ	IN 20	LG	NET	BLK
09/13	at Minnesota	1	40	40.0	0	1	40	40.0	0
09/20	Detroit	3	128	42.7	0	3	54	42.7	0
09/27	at New Orleans	1	38	38.0	0	0	38	24.0	0
10/05	Atlanta	2	81	40.5	1	0	44	30.5	0
10/18	at Tampa Bay								
10/25	at Houston								
11/01	Minnesota								
11/05	at San Francisco								
11/15	Jacksonville								
11/22	at Indianapolis								
11/29	Chicago								
12/06	Philadelphia								
12/13	at Detroit								
12/20	Carolina								
12/27	Tennessee								
01/03	at Chicago								
TOTAL	S	7	287	41.0	1	4	54	36.1	0

### INDIVIDUAL GXG STATS: FIELD GOALS

	2020 REGULAR SEASON INDIVIDUAL GAME-BY-GAME STATS											
FIELD	GOALS:					MASON	CROSBY					
DATE	OPP.	0-19	20-29	30-39	40-49	50+	TOTAL	FGM	FGA	PCT	LG	
09/13	at Minnesota	0/0	0/0	1/1	1/1	0/0	2/2	2	2	100.0%	43	
09/20	Detroit	0/0	0/0	1/1	1/1	0/0	2/2	2	2	100.0%	43	
09/27	at New Orleans	0/0	0/0	1/1	1/1	1/1	3/3	3	3	100.0%	52	
10/05	Atlanta	0/0	0/0	0/0	1/1	0/0	1/1	1	1	100.0%	48	
10/18	at Tampa Bay											
10/25	at Houston											
11/01	Minnesota											
11/05	at San Francisco											
11/15	Jacksonville											
11/22	at Indianapolis											
11/29	Chicago											
12/06	Philadelphia											
12/13	at Detroit											
12/20	Carolina											
12/27	Tennessee											
01/03	at Chicago											
TOTAL	S	0/0	0/0	3/3	4/4	1/1	8/8	8	8	100.0%	52	

### **INDIVIDUAL GXG STATS: KICKOFF RETURNS**

		2	2020 REGULAR SEASO	N INDIVIDUAL GAME-	BY-GAME STATS		
KICKO	FF RETURNS:			TYLER	ERVIN		
DATE	OPP.	NO.	YDS	AVG	LG	FC	TD
09/13	at Minnesota	1	18	18.0	18	0	0
09/20	Detroit	2	34	17.0	19	0	0
09/27	at New Orleans	2	30	15.0	17	0	0
10/05	Atlanta	2	54	27.0	34	0	0
10/18	at Tampa Bay						
10/25	at Houston						
11/01	Minnesota						
11/05	at San Francisco						
11/15	Jacksonville						
11/22	at Indianapolis						
11/29	Chicago						
12/06	Philadelphia						
12/13	at Detroit						
12/20	Carolina						
12/27	Tennessee						
01/03	at Chicago						
TOTAL	S	7	136	19.4	34	0	0

### **INDIVIDUAL GXG STATS: PUNT RETURNS**

			2	020 REGUL	AR SEASO	N INDIVIDU	JAL GAME	-BY-GAME	STATS				
PUNT	RETURNS:			TYLER	ERVIN					JOSH JA	ACKSON		
DATE	OPP.	NO.	YDS	AVG	LG	FC	TD	NO.	YDS	AVG	LG	FC	TD
09/13	at Minnesota	1	0	0.0		1	0	0	0	0.0		0	0
09/20	Detroit	1	0	0.0		2	0	1	6	6.0	6	0	0
09/27	at New Orleans	0	0	0.0		3	0	0	0	0.0		0	0
10/05	Atlanta	1	11	11.0	11	1	0	0	0	0.0		0	0
10/18	at Tampa Bay												
10/25	at Houston												
11/01	Minnesota												
11/05	at San Francisco												
11/15	Jacksonville												
11/22	at Indianapolis												
11/29	Chicago												
12/06	Philadelphia												
12/13	at Detroit												
12/20	Carolina												
12/27	Tennessee												
01/03	at Chicago												
TOTAL	S	3	11	3.7	11	7	0	1	6	6.0	6	0	0

### **SCORING DRIVES**

							1000			
		PACK	ERS 202	20 RI	EGUL	AR S	EASO	N SCORING DRIVES		
			DRIVE				FIRST			
DATE	OPPONENT	ACQUIRED	START	PLAYS	YARDS	Q TIME		SCORING PLAY	GB	_
09/13	at Minnesota	Kickoff	GB 25	13	63	Q1 7:33	5	M. Crosby: 31-yard FG	3	0
		Kickoff	GB 44	8	31	Q2 3:31	3	M. Crosby: 43-yard FG	8	7
		Punt	GB 40	11	60	Q2 5:25	4	D. Adams: 24-yard pass from A. Rodgers	15	7
		Interception Downs		2	45	Q2 0:11	1	M. Valdes-Scantling: 45-yard pass from A. Rod	gers 22 29	7
		Kickoff	GB 39 GB 25	7	61 75	Q3 4:11 Q4 3:51	3	D. Adams: 1-yard pass from A. Rodgers A. Lazard: 4-yard pass from A. Rodgers	36	- 1
		Kickoff	GB 25	8	75 75	Q4 4:36	5	A. Jones: 5-yard run	43	
00/20	Detroit	Kickoff	GB 25	12	50	Q1 4:51	3	M. Crosby: 43-yard FG	3	7
09/20	Detroit	Kickoff	GB 25	9	75	Q1 4:51	5	Q2: A. Jones: 7-yard pass from A. Rodgers	10	
		Punt	GB 38	4	62	Q2 0:46	4	R. Tonyan: 11-yard pass from A. Rodgers	17	
		Kickoff	GB 25	1	75	Q3 0:12	1	A. Jones: 75-yard run	24	
		Punt	GB 14	12	69	Q3 6:01	4	M. Crosby: 35-yard FG	34	
		Kickoff	GB 26	7	74	Q4 5:01	3	A. Jones: 14-yard run	42	21
09/27	at New Orleans	Punt	GB 31	10	35	Q1 5:38	3	M. Crosby: 52-yard FG	3	0
00,2,	at How Orloans	Kickoff	GB 25	12	60	Q1 5:55	4	Q2: M. Crosby: 33-yard FG	6	7
		Punt	50 vard line	3	50	Q2 1:27	2	A. Lazard: 5-yard pass from A. Rodgers	13	7
		Kickoff	GB 25	7	75	Q3 2:02	2	A. Jones: 1-yard run	20	17
		Kickoff	GB 25	6	75	Q3 3:38	4	M. Lewis: 18-yard pass from A. Rodgers	27	
		Fumble	GB 43	7	26	Q4 3:32	2	M. Crosby: 49-yard FG	30	
		Punt	GB 36	7	64	Q4 4:36	5	R. Tonyan: 1-yard pass from A. Rodgers	37	27
10/05	Atlanta	Punt	GB 27	7	73	Q1 3:32	4	A. Jones: 6-yard pass from A. Rodgers	7	0
		Kickoff	GB 25	11	75	Q2 5:10	5	R. Tonyan: 19-yard pass from A. Rodgers	13	3
		Punt	50 yard line		50	Q2 0:51	3	R. Tonyan: 8-yard pass from A. Rodgers	20	3
		Kickoff	GB 49	4	51	Q3 2:02	2	R. Tonyan: 21-yard pass from A. Rodgers	27	9
		Kickoff	GB 25	10	45	Q4 6:57	4	M. Crosby: 48-yard FG	30	_
	at rampa bay									
10/25	at Houston									
11/01	Minnesota									
11/05	at San Francisco									
11/15	Jacksonville									
11/22	at Indianapolis									
_										
_										
				_						_
					-					
01/03	at omougo						3.4			
	AVG			7.7	59.8	3:51.36				
	TOTALS			193	1,494	96:24	84			

### **DRIVE CHARTS - OPENING DRIVES**

	2020 REGULAR SEASON																	
	PACKERS											OPPONENT						
FIRST HALF SECOND HALF									FIRS	T HALF		;	SECO	ND HAL	F			
DATE OPPONENT PLAYS YDS TIME RESULT						PLAYS	YDS	TIME	RESULT	PLAYS	YDS	TIME	RESULT	PLAYS	YDS	TIME	RESULT	
09/13	at Minnesota	13	63	7:33	FG	7	32	4:32	Punt	8	75	4:03	TD	6	26	3:03	Punt	
09/20	Detroit	12	50	4:51	FG	1	75	0:12	TD	8	75	4:27	TD	3	4	1:39	Punt	
09/27	at New Orleans	10	35	5:38	FG	7	75	2:02	TD	3	9	1:52	Punt	12	58	7:03	FG	
10/05	Atlanta	7	73	3:32	TD	6	9	3:18	Punt	3	4	1:27	Punt	8	67	4:22	TD	
10/18	at Tampa Bay																	
10/25	at Houston																	
11/01	Minnesota																	
11/05	at San Francisco																	
11/15	Jacksonville																	
11/22	at Indianapolis																	
11/29	Chicago																	
12/06	Philadelphia																	
12/13	at Detroit																	
12/20	Carolina																	
12/27	Tennessee																	
01/03	at Chicago																	

### **DRIVE EFFICIENCY - GAME-BY-GAME**

	2020 REGULAR SEASON GREEN BAY PACKERS DRIVES ENDED BY													
						(THROUG								
DATE	TEAMS	DRIVES	3/0UT	TD	FGA	FGM	PNT	DWN	TRN	SAF	CLK	POINTS	PTS/DRV	EFF
9/13	Green Bay	10	1	5	2	2	1	1	0	1	1	41	4.10	0.700
	at Minnesota	10	2	4	1	1	2	1	1	0	0	34	3.40	0.600
9/20	Green Bay	10	1	4	2	2	3	0	0	0	1	35	3.50	0.600
	Detroit	11	5	3	1	0	5	1	1	0	0	21	1.91	0.273
9/27	Green Bay	11	1	4	3	3	1	1	0	0	1	37	3.36	0.636
	at New Orleans	11	4	3	3	3	3	0	1	0	0	30	2.73	0.545
10/5	Green Bay	9	1	4	1	1	2	1	0	0	1	30	3.33	0.556
	Atlanta	9	3	2	1	1	3	2	0	0	1	16	1.78	0.333
10/18	Green Bay													
	at Tampa Bay													
10/25	Green Bay													
	at Houston													
11/1	Green Bay													
	Minnesota													
11/5	Green Bay													
	at San Francisco													
11/15	Green Bay													
	Jacksonville													
11/22	Green Bay													
	at Indianapolis													
11/29	Green Bay													
	Chicago													
12/6	Green Bay													
	Philadelphia													
12/13	Green Bay													
	at Detroit													
12/20	Green Bay													
	Carolina													
12/27	Green Bay													
	Tennessee													
1/3	Green Bay													
	at Chicago													
TOTALS	PACKERS	40	4	17	8	8	7	3	0	1	4	143	3.58	0.625
	OPPONENTS	41	14	12	6	5	13	4	3	0	1	101	2.46	0.439

## YARDS GAINED BY DOWN

	PACKERS 2020 REGULAR SEASON YARDS GAINED BY DOWN																								
PACKERS										OPPONENT															
		1ST DOWN		2ND DOWN		3RD DOWN		4TH DOWN		1ST DOWN		2ND DOWN		3RD DOWN		4TH DO		NWC							
Date	Opponent	Att	Yds	Avg	Att	Yds	Avg	Att	Yds	Avg	Att	Yds	Avg	Att		Avg	Att	Yds	Avg	Att	Yds	Avg	Att	Yds	Avg
09/13	at Minnesota	35	215	6.1	28	189	6.8	11	116	10.5	2	2	1.0	28	314	11.2	14	44	3.1	6	24	4.0	1	0	0.0
09/20	Detroit	31	235	7.6	22	151	6.9	12	92	7.7	1	10	10.0	26	158	6.1	19	105	5.5	12	44	3.7	1	0	0.0
09/27	at New Orleans	29	211	7.3	17	31	1.8	11	126	11.5	2	1	0.5	26	211	8.1	20	101	5.1	11	66	6.0	1	19	19.0
10/05	Atlanta	27	145	5.4	20	109	5.5	11	129	11.7	2	20	10.0	31	189	6.1	21	74	3.5	12	39	3.3	4	25	6.3
10/18	at Tampa Bay																								
10/25	at Houston																								
11/01	Minnesota																								
11/05	at San Francisco																								
11/15	Jacksonville																								
11/22	at Indianapolis																								
11/29	Chicago																								
12/06	Philadelphia																								
12/13	at Detroit																								
12/20	Carolina																								
12/27	Tennessee																								
01/03	at Chicago																								
TOTALS		122	806	6.6	87	480	5.5	45	463	10.3	7	33	4.7	111	872	7.9	74	324	4.4	41	173	4.2	7	44	6.3

### **THIRD-DOWN EFFICIENCY**

			DACKE	De anan Di	CUII AD CE	LCON THIR	D DOWN FF	FIGIENCY						
PACKERS 2020 REGULAR SEASON THIRD DOWN EFFICIENCY PACKERS														
Date	Date Opponent 3rd & 1 3rd & 2 3rd & 3 3rd & 4 3rd & 5 3rd & 6 3rd & 7 3rd & 8 3rd & 9 3rd & 10+ 1													
09/13	at Minnesota	1/2	0/0	0/0	0/1	2/2	1/2	2/2	0/0	0/0	0/2	6/11		
09/20	Detroit	0/0	1/1	1/2	1/2	0/0	1/2	0/1	1/1	0/0	1/3	6/12		
09/27	at New Orleans	1/2	2/2	0/0	0/0	0/2	0/0	0/1	0/1	0/0	2/3	5/11		
10/05	Atlanta	1/1	0/0	1/2	0/0	0/0	1/1	1/1	0/0	0/1	2/5	6/11		
12/31	at Tampa Bav			1/2			17.1			0/1		0/11		
12/31	at Houston													
12/31	Minnesota													
12/31	at San Francisco													
12/31	Jacksonville													
12/31	at Indianapolis													
12/31	Chicago													
12/31	Philadelphia													
12/31	at Detroit													
12/31	Carolina													
12/31	Tennessee													
12/31	at Chicago													
	TOTALS	3/5	3/3	2/4	1/3	2/4	3/5	3/5	1/2	0/1	5 / 13	23 / 45		
		60.0%	100.0%	50.0%	33.3%	50.0%	60.0%	60.0%	50.0%	0.0%	38.5%	51.1%		
		3RD &	1-3: 8 / 12 =	66.7%	3RD &	4-6: 6 / 12 =	50.0%	3R						

			OPPON	ENT 2020 R	EGULAR SE	ASON THIR	D DOWN EI	FFICIENCY					
OPPONENT													
Date	Opponent	3rd & 1	3rd & 2	3rd & 3	3rd & 4	3rd & 5	3rd & 6	3rd & 7	3rd & 8	3rd & 9	3rd & 10+	Total	
09/13	at Minnesota	2/2	0/0	0/0	0/0	0/0	0/0	0/0	1/3	0/0	0/1	3/6	
09/20	Detroit	3/4	1/1	0/0	1/1	0/0	0/1	0/0	0/0	0/0	1/5	6/12	
09/27	at New Orleans	1/1	1/1	0/1	0/1	1/2	1/1	0/0	0/0	0/1	1/3	5/11	
10/05	Atlanta	0/0	0/0	0/0	0/2	3/4	0/3	0/0	0/0	0/0	0/3	3 / 12	
12/31	at Tampa Bay												
12/31	at Houston												
12/31	Minnesota												
12/31	at San Francisco												
12/31	Jacksonville												
12/31	at Indianapolis												
12/31	Chicago												
12/31	Philadelphia												
12/31	at Detroit												
12/31	Carolina												
12/31	Tennessee												
12/31	at Chicago												
	TOTALS	6/7	2/2	0/1	1/4	4/6	1/5	0/0	1/3	0/1	2 / 12	17 / 41	
		85.7%	100.0%	0.0%	25.0%	66.7%	20.0%	0.0%	33.3%	0.0%	16.7%	41.5%	
		3RD &	1-3: 8 / 10 =	: 80.0%	3RD &	4-6: 6 / 15 =	: 40.0%	3R					

## **FOURTH-DOWN EFFICIENCY**

				2020 BE	CIII AR SE	ASON FOUR	TH DOWN	EEEICIENG	٧٠				
				PACE		HOUN I UUI	IIII DOWN	LITIOILING	/1	OPPO	NENT		
Date	Opponent	4th & 1	4th & 2	4th & 3	4th & 4	4th & 5+	Total	4th & 1	4th & 2	4th & 3	4th & 4	4th & 5+	Total
09/13	at Minnesota	1/2	0/0	0/0	0/0	0/0	1/2	0/0	0/0	0/1	0/0	0/0	0/1
09/20	Detroit	0/0	0/0	0/0	0/0	1/1	1/1	0/0	0/0	0/0	0/0	0/1	0/1
09/27	at New Orleans	1/2	0/0	0/0	0/0	0/0	1/2	1/1	0/0	0/0	0/0	0/0	1/1
10/05	Atlanta	0/1	1/1	0/0	0/0	0/0	1/2	0/0	1/1	1/1	0/0	0/2	2/4
10/18	at Tampa Bay												
10/25	at Houston												
11/01	Minnesota												
11/05	at San Francisco												
11/15	Jacksonville												
11/22	at Indianapolis												
11/29	Chicago												
12/06	Philadelphia												
12/13	at Detroit												
12/20	Carolina						-						
12/27	Tennessee												
01/03	at Chicago						-						
	TOTALS	2/5	1/1	0/0	0/0	1/1	4/7	1/1	1/1	1/2	0/0	0/3	3/7
		40.0%	100.0%	0.0%	0.0%	100.0%	57.1%	100.0%	100.0%	50.0%	0.0%	0.0%	42.9%

## **INSIDE THE 20**

DATE	OPPONENT	OFFENSE	DEFENSE
09/13	at Minnesota	FG - 31 yards	TD - Run
		Downs	FG - 35 yards
		FG - 43 yards	TD - Run
		TD - Pass	TD - Pass
		TD - Pass	
		TD - Run	
09/20	Detroit	TD - Pass	TD - Run
		TD - Pass	TD - Pass
		Punt	
		FG - 35 yards	
		TD - Run	
09/27	at New Orleans	FG - 33 yards	TD - Pass
		TD - Pass	TD - Pass
		TD - Run	FG - 35 yards
		TD - Pass TD - Pass	FG - 34 yards
10/05	Atlanta	TD - Pass	FG - 23 yards
		Downs	TD - Run
		TD - Pass TD - Pass	TD - Run
10/18	at Tampa Day		-
10/16	at Tampa Bay at Houston		
			-
11/01	Minnesota		-
11/05	at San Francisco		
11/15	Jacksonville		
11/22	at Indianapolis		
11/29	Chicago		
12/06	Philadelphia		
12/13	at Detroit		
12/20	Carolina		
12/27	Tennessee		
01/03	at Chicago		-

	OFFENSE	DEFENSE
Inside the 20	20	13
Scores	17	13
Touchdowns	13	9
Field Goals	4	4
Total Points in 20	103	76
Fumbles	0	0
Interceptions	0	0
Missed Field Goals	0	0
Lost on Downs	2	0
End of Half/Game	0	0
TDs Outside	4	3
Red Zone Percentage	80	50

## **GOAL-TO-GO SITUATIONS**

DATE	OPPONENT	OFFENSE	DEFENSE
09/13	at Minnesota	Field Goal - 31 yards	TD - Run
		Lost on Downs	TD - Run
		TD - Pass	
		TD - Pass	
		TD - Run	
09/20	Detroit	NONE	TD - Run
			TD - Pass
09/27	at New Orleans	TD - Pass	NONE
		TD - Run	
		TD - Pass	
10/05	Atlanta	TD - Pass	Field Goal - 23 yards
		Lost on Downs	TD - Run
		TD - Pass	TD - Run
10/18	at Tampa Bay		
10/25	at Houston		
11/01	Minnesota		
11/05	at San Francisco		
11/15	Jacksonville		
11/22	at Indianapolis		
11/29	Chicago		
12/06	Philadelphia		
12/13	at Detroit		
12/20	Carolina		
12/27	Tennessee		
01/03	at Chicago		

OFFENSE	DEFENSE
11	7
9	7
8	6
1	1
59	45
0	0
0	0
0	0
2	0
0	0
100	0
	9 8 1 59 0 0 2

## **BIG PLAYS OF 20+ YARDS**

2020 REG	ULAR SEASON -	BIG P	LAYS OF 20+ YARDS										
DATE	OPPONENT	QTR	PACKERS PLAYER	RUN	PASS	DOWN	RESULT	QTR	OPP. PLAYER	RUN	PASS	DOWN	RESULT
09/13	at Minnesota	2	Aaron Rodgers -> Davante Adams		24T	2-9-MIN 24	TD	1	Kirk Cousins -> Adam Thielen		25	2-3-MIN 32	TD
		2	Aaron Rodgers -> Marquez Valdes-Scantling		45T	2-10-MIN 45	TD	2	Alexander Mattison run	21		1-10-MIN 25	FG
		3	Aaron Rodgers -> Marquez Valdes-Scantling		39	3-5-MIN 41	TD	2	Kirk Cousins -> Kyle Rudolph		22	1-10-MIN 46	FG
		4	Tyler Ervin run	21		2-2-GB 33	TD	3	Kirk Cousins -> Bisi Johnson		29	1-10-MIN 23	TD
		4	Aaron Rodgers -> Allen Lazard		38	3-7-MIN 43	TD	4	Kirk Cousins -> Adam Thielen		37T	1-10-GB 37	TD
		4	Aaron Rodgers -> Davante Adams		40	1-20-GB 37	TD	4	Kirk Cousins -> Bisi Johnson		22	1-10-GB 25	TD
09/20	Detroit	2	Aaron Rodgers -> Aaron Jones		22	2-5-GB 39	TD	1	Matthew Stafford -> T.J. Hockenson		29	2-5-DET 30	TD
		3	Aaron Jones run	75T		1-10-GB 25	TD	1	Adrian Peterson run	25		2-9-GB 34	TD
		3	Aaron Rodgers -> Aaron Jones		30	2-15-GB 34	Punt	4	Matthew Stafford -> Marvin Hall		24T	1-10-GB 24	TD
		3	Aaron Rodgers -> Allen Lazard		25	3-2-GB 33	FG	4	Matthew Stafford -> Quintez Cephus		36	1-10-DET 10	Downs
		4	Aaron Rodgers -> Marquez Valdes-Scantling		41	3-4-GB 32	TD						
09/27	at New Orleans	2	Aaron Rodgers -> Allen Lazard		48	1-10-50	TD	1	Alvin Kamara run	49		1-10-NO 33	TD
		3	Aaron Rodgers -> Allen Lazard		72	3-10-GB 25	TD	2	Drew Brees -> Alvin Kamara		21	3-15-NO 20	FG
		4	Aaron Rodgers -> Jace Sternberger		23	1-10-GB 36	TD	3	Drew Brees -> Alvin Kamara		52T	1-10-NO 48	TD
10/05	Atlanta	1	Aaron Rodgers -> Robert Tonyan		27	2-10-GB 27	TD	4	Matt Ryan -> Christian Blake		21	1-10-ATL 34	Downs
		1	Aaron Jones run	23		1-10-ATL 29	TD						
		1	Aaron Rodgers -> Jamaal Williams		29	2-1-GB 43	Downs						
		2	Aaron Rodgers -> Malik Taylor		20	4-2-ATL 28	TD						
		3	Aaron Rodgers -> Aaron Jones		23	1-10-GB 49	TD						
		3	Aaron Rodgers -> Robert Tonyan		21T	3-3-ATL 21	TD						
		4	Aaron Rodgers -> Robert Tonyan		20	3-1-GB 35	Punt						
10/18	at Tampa Bay												
10/25	at Houston					-							
11/01	Minnesota												
11/05	at San					-							
	Francisco												
11/15	Jacksonville					-							
11/22	at Indianapolis					-			-			-	
11/29	Chicago		-			-			-				
12/06	Philadelphia					-			-			-	
12/13	at Detroit					-							
12/20	Carolina		-			-			-			-	
12/27	Tennessee					-							
01/03	at Chicago					-							

TOTALS

21 - 706 (33.6), 4 TDS (3 RUNS, 1 TD, 18 PASSES, 3 TDS)

14 - 413 (29.5), 3 TDS (3 RUNS, 0 TDS, 11 PASSES, 3 TDS)

## BIG PLAYS: RUSH 10+, RECEPTIONS 20+, RETURNS 30+

			RUSHES				RECEPTIONS				RETURNS		
DATE	OPPONENT	GAIN	PLAYER	QTR	RESULT	GAIN	PLAYER	QTR	RESULT	GAIN	PLAYER	QTR	RESULT
09/13	at Minnesota	19	Allen Lazard	1	Downs	24t	Davante Adams	2	TD				
		15	Aaron Jones	3	Punt	45t	Marquez Valdes-Scantling	2	TD				
		21	Tyler Ervin	4	TD	39	Marquez Valdes-Scantling	3	TD				
		12	Tyler Ervin	4	TD	38	Allen Lazard	4	TD				
						40	Davante Adams	4	TD				
09/20	Detroit	12	Aaron Jones	1	FG	22	Aaron Jones	2	TD				
		11	Jamaal Williams	2	Punt	30	Aaron Jones	3	Punt				
		13	Jamaal Williams	2	TD	25	Allen Lazard	3	FG				
		75t	Aaron Jones	3	TD	41	Marquez Valdes-Scantling	4	TD				
		18	Jamaal Williams	3	Punt								
		11	Aaron Jones	3	FG								
		14t	Aaron Jones	4	TD								
		12	AJ Dillon	4	Game								
09/27	at New Orleans	13	Aaron Rodgers	1	FG	48	Allen Lazard	2	TD				
		13	Aaron Jones	2	Punt	72	Allen Lazard	3	TD				
		19	Aaron Jones	4	TD	23	Jace Sternberger	4	TD				
10/05	Atlanta	23	Aaron Jones	1	TD	27	Robert Tonyan	1	TD	34	Tyler Ervin (KR)	3	TD
		11	Aaron Jones	4'	FG	29	Jamaal Williams	1	Downs				
		12	Aaron Jones	4	FG	20	Malik Taylor	2	TD				
						23	Aaron Jones	3'	TD				
						21t	Robert Tonyan	3'	TD				
						20	Robert Tonyan	4	Punt				
10/18	at Tampa Bay												
10/25	at Houston												
11/01	Minnesota												
11/05	at San Francisco												
11/15	Jacksonville												
11/22	at Indianapolis												
11/29	Chicago												
12/06	Philadelphia												
12/13	<u> </u>												
12/20	Carolina												
12/27	Tennessee												
_	at Chicago												

<sup>&#</sup>x27; - result within the same drive

### **BIG-YARDAGE GAMES**

		2020 REGULAR SEASON BIG YAR	DAGE GAMES				
		100-YARD PASS RECEIV	ERS				
DATE	OPPONENT	PLAYER	REC.	YDS.	AVG.	LG	TD
9/13	at Minnesota	Davante Adams	14	156	11.1	40	2
9/27	at New Orleans	Allen Lazard	6	146	24.3	72	1
		100-YARD RUSHERS	;				
DATE	OPPONENT	PLAYER	ATT.	YDS.	AVG.	LG	TD
9/20	vs. Detroit	Aaron Jones	18	168	9.3	75T	2
		300-YARD PASSERS					
DATE	OPPONENT	PLAYER	REC.	YDS.	COMP.	LG	TD
9/13	at Minnesota	Aaron Rodgers	44	364	32	45T	4
10/5	vs. Atlanta	Aaron Rodgers	33	327	27	29	4
		2020 OPPONENTS BIG YARDA					
		100-YARD PASS RECEIV	ERS				
DATE	OPPONENT	PLAYER	REC.	YDS.	AVG.	LG	TD
9/13	at Minnesota	Adam Thielen	6	110	18.3	37T	2
9/27	at New Orleans	Alvin Kamara	13	139	10.7	52T	2

## **COMPLETIONS BY DISTANCE**

				2020 REG	<b>ULAR SEA</b>	SON			
Date	Opponent	Quarterback	Loss	0-9	10-19	20-29	30-39	40-49	50+
09/13	at Minnesota	Rodgers	2	18 (2)	7	1 (1)	2	2 (1)	
09/20	Detroit	Rodgers	1	5 (1)	7 (1)	3	1	1	
09/27	at New Orleans	Rodgers		12 (2)	6 (1)	1		1	1
10/05	Atlanta	Rodgers	1	13 (2)	7 (1)	6 (1)			
10/18	at Tampa Bay								
10/25	at Houston								
11/01	Minnesota								
11/05	at San Francisco								
11/15	Jacksonville								
11/22	at Indianapolis								
11/29	Chicago								
12/06	Philadelphia								
12/13	at Detroit								
12/20	Carolina								
12/27	Tennessee								
01/03	at Chicago							-	
	PLAYER TOTALS	Rodgers	4	48 (7)	27 (3)	11 (2)	3	4 (1)	1
		TEAM TOTALS	4	48 (7)	27 (3)	11 (2)	3	4 (1)	1

## WEEKLY INDIVIDUAL STATISTICAL LEADERS

				2020 REGUL	AR S	EASON GI	REEN	I BAY PACK	ERS	WEEK-BY-WEEK	LE	ADERS (THROUGH WEE	K 4)					
								RUSHIN	G					П				
		SCORING		PASSING YAI	RDS	CARRIE	S	YARDS		RECEPTIONS	:	RECEIVING YARDS	TACKLES		SOLO TACKL	ES	SACKS	
DATE	OPPONENT	PLAYER	NO.	PLAYER	NO.	PLAYER	NO.	PLAYER	NO.	PLAYER N	0.	PLAYER NO.	PLAYER N	0.	PLAYER	NO.	PLAYER	NO.
09/13	at Minnesota	D. Adams	12	A. Rodgers	364	A. Jones	16	A. Jones	66	D. Adams 1	14	D. Adams 156	C. Kirksey 1	2	C. Kirksey		J. Alexander Z. Smith	1.0
09/20	Detroit	A. Jones	18	A. Rodgers	240	A. Jones	18	A. Jones	168	A. Jones	4	A. Jones 68	C. Kirksey 1	2	C. Kirksey	10	R. Gary	1.5
09/27	at New Orleans	M. Crosby	13	A. Rodgers	283	A. Jones	16	A. Jones	69	A. Lazard	6	A. Lazard 146	T. Summers	9	T. Summers	6	K. Keke	2.0
10/05	Atlanta	R. Tonyan	18	A. Rodgers	327	A. Jones	15	A. Jones	71	J. Williams	8	R. Tonyan 98	Z. Smith	1	Z. Smith T. Summers	6	Z. Smith	3.0
10/18	at Tampa Bay	-																
10/25	at Houston	-																
11/01	Minnesota	-																
11/05	at San Francisco	-												П				
11/15	Jacksonville	-																
11/22	at Indianapolis	-		-														
11/29	Chicago	-		-									-					
12/06	Philadelphia	-																
12/13	at Detroit	-																
12/20	Carolina	-																
12/27	Tennessee	-																
01/03	at Chicago																	
	UDING TIES)	D. ADAMS A. JONES M. CROSBY R. TONYAN	1	A. RODGERS	4	A. JONES	4	A. JONES		J. WILLIAMS A. JONES D. ADAMS A. LAZARD		R. TONYAN 1 A. JONES D. ADAMS A. LAZARD	C. KIRKSEY		C. KIRKSEY T. SUMMERS	2	Z. SMITH	2

								OPPON	ENT	3									
				PASSING				RUSHING	G			RECEIVING							
		SCORING		YARDS		CARRIES	S	YARDS		RECEPTION	NS	YARDS		TACKLES		SOLO TACK	LES	SACKS	
DATE	OPPONENT	PLAYER NO	), P	LAYER N	10.	PLAYER	NO.	PLAYER	NO.	PLAYER	NO.	PLAYER 1	VO.	PLAYER	NO.	PLAYER	NO.	PLAYER	NO.
09/13	at Minnesota	D. Cook 16	5 K	Cousins 2	259	D. Cook		D. Cook A. Mattison	50	A. Thielen	6	A. Thielen 1	110	E. Kendricks	11	E. Kendricks H. Hill	7	-	
09/20	Detroit	K. Johnson 6 M. Jones Jr. M. Hall	N	1. Stafford 2	244	K. Johnson	8	A. Peterson	41	D. Swift	5	T. Hockenson	62	J. Okudah	7	J. Okudah	7	J. Collins Sr.	1.0
09/27	at New Orleans	A. Kamara 12 W. Lutz	2 D	. Brees 2	288	L. Murray		L. Murray A. Kamara	58	A. Kamara	13	A. Kamara 1	139	M. Jenkins	9	M. Jenkins	7	D. Davis	1.0
10/05	Atlanta	T. Gurley II 12	2 N	1. Ryan 2	285	T. Gurley II	16	T. Gurley II	57	O. Zaccheaus	8	O. Zaccheaus		D. Jones F. Oluokun	8	D. Jones K. Sheffield	6	C. Harris	1.0
10/18	at Tampa Bay	-	-			-										-			
10/25	at Houston	-	Ţ-	-												-			
11/01	Minnesota	-	-			-													
11/05	at San Francisco	-	-	-												-			
11/15	Jacksonville	-	-			-										-			
11/22	at Indianapolis	-	-	-												-			
11/29	Chicago	-	-			-						-				-			
12/06	Philadelphia	-	-									-				-			
12/13	at Detroit	-	-			-						-				-			
12/20	Carolina	-	-	-		-										-			
12/27	Tennessee	-				-		-								-			
01/03	at Chicago	-	-			-						-		-		-			

## TURNOVER CHART

		2020 REGULAR SEASON - DEFENSIVE TAKEAWAYS				
DATE	OPPONENT	TAKEAWAY	QTR.	SCORE	YD-LINE	RESULT
09/13	at Minnesota	J. Alexander INT (K. Cousins)	2	15-7	MIN-41	TD
09/20	Detroit	C. Sullivan INT (M. Stafford)	3	34-21	DET-7	TD
09/27	at New Orleans	Z. Smith FR (Z. Smith FF)	4	27-27	GB-43	FG
10/05	Atlanta	None				
10/18	at Tampa Bay	••				
10/25	at Houston	•				
11/01	Minnesota					
11/05	at San Francisco	-				
11/15	Jacksonville	••				
11/22	at Indianapolis	••				
11/29	Chicago	•				
12/06	Philadelphia	••				
12/13	at Detroit	••				
12/20	Carolina	••				
12/27	Tennessee	**				
01/03	at Chicago					

			2020 REGULAR SEASON - OFFENSIVE GIVEAWAYS				
DATE	OPPONENT	GIVEAWAY		QTR.	SCORE	YD-LINE	RESULT
9/13	at Minnesota	None					
9/20	Detroit	None					
9/27	at New Orleans	None					
10/5	Atlanta	None					
10/18	at Tampa Bay						
10/25	at Houston						
11/01	Minnesota						
11/05	at San Francisco						
11/15	Jacksonville						
11/22	at Indianapolis						
11/29	Chicago						
12/06	Philadelphia						
12/13	at Detroit						
12/20	Carolina						
12/27	Tennessee						
01/03	at Chicago						

	2020 REGULAR SEASON - TURNOVERS							
Offense:	0 Giveaways 0 Points (0 TD, 0 FG)	Ratio						
Defense:	3 Takeaways 17 Points (2 TD, 1 FG)	+3 (3 takes, 0 gives)						
Special Teams:	0 Giveaways 0 Points (0 TD, 0 FG)	Points Off Turnovers Ratio						
	0 Takeaways 0 Points (0 TD, 0 FG)	+17 (17 scored, 0 allowed)						

47

# TAKEAWAY/GIVEAWAY CHART

			2780	11.41			
		GB +/-	GB	POINTS OFF	GB	POINTS OFF	POINTS OFF
DATE	OPPONENT	RATIO	TAKES	TAKES	GIVES	GIVES	TO RATIO
09/13	at Minnesota	+1	1 (0 FUM, 1 INT)	7	0 (0 FUM, 0 INT)	0	+7
09/20	Detroit	+1	1 (0 FUM, 1 INT)	7	0 (0 FUM, 0 INT)	0	+7
09/27	at New Orleans	+1	1 (1 FUM, 0 INT)	3	0 (0 FUM, 0 INT)	0	+3
10/05	Atlanta	0	0 (0 FUM, 0 INT)	0	0 (0 FUM, 0 INT)	0	0
10/18	at Tampa Bay						
10/25	at Houston						
11/01	Minnesota						
11/05	at San Francisco						
11/15	Jacksonville						
11/22	at Indianapolis						
11/29	Chicago						
12/06	Philadelphia						
12/13	at Detroit						
12/20	Carolina						
12/27	Tennessee						
01/03	at Chicago						
	TOTALS	+3	3 (1 FUM, 2 INT)	17	0 (0 FUM, 0 INT)	0	+17

## **TEAM HIGHS AND LOWS**

		2020 RE	GULAR SEASON GREEN BAY PACKERS OFFENSIVE HIGHS A	ND LOWS		
HIGH	DATE	OPPONENT	(THROUGH WEEK 4) CATEGORY	OPPONENT	DATE	LOW
43 19	9/13	at Minnesota	Points	vs. Atlanta	10/5 9/13	30
19	9/13	at Minnesota	Points in a Quarter	at Minnesota vs. Detroit	9/13	3
				at New Orleans vs. Atlanta	9/27	
25	9/20	vs. Detroit	Points in a Half	vs. Atlanta vs. Atlanta	10/5 10/5	10
5	9/13	at Minnesota	Total Touchdowns	at New Orleans	9/27	4
76	9/13	at Minnesota	Total Plays	vs. Atlanta at New Orleans	10/5 9/27	59
522	9/13	at Minnesota	Total Net Yards	at New Orleans	9/27	369
31 11	9/13 9/13	at Minnesota at Minnesota	Total First Downs First Downs Rushing	vs. Atlanta vs. Atlanta	10/5 10/5	22
17	9/13	at Minnesota	First Downs Passing	vs. Detroit	9/20	13
4 54.6%	9/20 9/13	vs. Detroit at Minnesota	First Down Penalties Third Down Efficiency	vs. Atlanta at New Orleans	10/5 9/27	45.5%
7.4	9/20	vs. Detroit	Average Yards Per Play Total Net Yards Rushing	at New Orleans	9/27	6.3
259 35	9/20 9/20	vs. Detroit vs. Detroit	Total Net Yards Rushing Rushing Attempts	vs. Atlanta at New Orleans	10/5 9/27	88 26
				vs. Atlanta	10/5	
7.4 2	9/20 9/20	vs. Detroit vs. Detroit	Rushing Average Yards Rushing Touchdowns	vs. Atlanta vs. Atlanta	10/5 10/5	3.4
364	9/13	at Minnesota	Total Net Yards Passing	vs. Detroit	9/20 9/20	229 30
44 32	9/13	at Minnesota at Minnesota	Passing Attempts Passing Completions	vs. Detroit	9/20	30 18
4	9/13 9/13	at Minnesota	Passing Completions Passing Touchdowns	vs. Detroit vs. Detroit	9/20 9/20	2 7.4
9.3	10/5	vs. Atlanta	Passing Touchdowns Passing Yards Average	vs. Detroit	9/20	7.4
0	9/13	at Minnesota	Passes Thrown for Interception	at Minnesota vs. Detroit	9/13 9/20	0
				at New Orleans	9/27	
1	9/20	vs. Detroit	Times Sacked	vs. Atlanta at Minnesota	10/5 9/13	0
12	9/27	at New Orleans	Times Sacked Sack Yards Lost	at Minnesota	9/13	0
1	9/20 9/20	vs. Detroit vs. Detroit	QB Sacks Total Punts	at Minnesota at Minnesota	9/13 9/13	0
				at New Orleans	9/27	
128 42.7	9/20	vs. Detroit vs. Detroit	Total Punt Yards	at New Orleans	9/27	38
42.7 42.7 2	9/20 9/20	vs. Detroit	Punt Gross Average Yards Punt Net Average Yards	at New Orleans at New Orleans	9/27 9/27	38 24
2	9/20	vs. Detroit	Punt Returns	at New Orleans at Minnesota	9/27	0
11	10/5	vs. Atlanta	Punt Return Yards	at Minnesota at New Orleans	9/13 9/27	0
11.0	10/5	vs. Atlanta	Punt Return Yards Average	at Minnesota	9/13	0.0
2	9/20	vs. Detroit	Kickoff Returns	at New Orleans at Minnesota	9/27 9/13	1
54	10/5	vs. Atlanta	Kickoff Return Yards	at Minnesota	9/13	18
8 63	9/20 9/13	vs. Detroit at Minnesota	Total Penalties Penalty Yards	at New Orleans at New Orleans	9/27 9/27	2 10
1	9/13	at Minnesota	Total Fumbles	vs. Detroit	9/20	0
				at New Orleans	9/27	
0	9/13	at Minnesota	Fumbles Lost	vs. Atlanta at Minnesota	10/5 9/13	0
				vs. Detroit	9/20	
				at New Orleans vs. Atlanta	9/27 10/5	
41:16	9/13	at Minnesota	Time of Possession	vs. Atlanta	10/5	29:38
0	9/13	at Minnesota	Turnovers	at Minnesota vs. Detroit	9/13 9/20	0
				at New Orleans	9/27	
				vs. Atlanta	10/5	
		2020 RE	GULAR SEASON GREEN BAY PACKERS DEFENSIVE HIGHS A	ND LOWS		
	DATE		(THROUGH WEEK 4)		L DATE	1 1000
HIGH 34	9/13	OPPONENT at Minnesota	CATEGORY Points	opponent vs. Atlanta	10/5	16
24	9/13	at Minnesota	Points in a Quarter	at Minnesota	9/13	0
				vs. Detroit vs. Atlanta	9/20 10/5	
24	9/13	at Minnesota	_Points in a Half	vs. Atlanta	10/5	3 2
4 68	9/13 10/5	at Minnesota vs. Atlanta	Total Touchdowns Total Plays	vs. Atlanta at Minnesota	10/5 9/13	49
397	9/27	at New Orleans	Total Net Yards	vs. Detroit	9/20	307
25 10	9/13 9/13	at Minnesota at Minnesota	Total First Downs First Downs Rushing	vs. Detroit at New Orleans	9/20 9/27	19
15	10/5	vs. Atlanta	First Downs Passing	vs. Detroit	9/20	10
3	9/13	at Minnesota	First Down Penalties	vs. Detroit vs. Atlanta	9/20 10/5	1
50.0%	9/13	at Minnesota	Third Down Efficiency	vs. Atlanta	10/5	25.0%
7.8	9/13 9/13	at Minnesota	Average Yards Per Play	vs. Atlanta	10/5	4.8 78
134 25	10/5	at Minnesota vs. Atlanta	Total Net Yards Rushing Rushing Attempts	vs. Atlanta at New Orleans	10/5 9/27	20
6.1	9/13	at Minnesota	Rushing Average Yards	vs. Atlanta	10/5	3.1
2 275	9/13 9/27	at Minnesota at New Orleans	Rushing Touchdowns Total Net Yards Passing	at New Orleans vs. Detroit	9/27 9/20	0 218
39 29	10/5	vs. Atlanta	Passing Attempts	at Minnesota	9/13	25
3	9/27 9/27	at New Orleans at New Orleans	Passing Completions Passing Touchdowns	at Minnesota vs. Atlanta	9/13 10/5	19
9.2	9/13	at Minnesota	Passing Yards Average	vs. Atlanta	10/5	5.8
1	9/13	at Minnesota	Passes Thrown for Interception	at New Orleans vs. Atlanta	9/27 10/5	0
4	9/20	vs. Detroit	Times Sacked	at Minnesota	9/13	2
36	10/5	vs. Atlanta	Sack Yards Lost	at New Orleans at Minnesota	9/27 9/13	11
4	9/20	vs. Detroit	QB Sacks	at Minnesota	9/13	2
5	9/20	vs. Detroit	Total Punts	at New Orleans at Minnesota	9/27 9/13	2
271	9/20	vs. Detroit	Total Punt Yards	at Minnesota	9/13	80
54.2 53	9/20 9/20	vs. Detroit	Punt Gross Average Yards Punt Net Average Yards	at New Orleans vs. Atlanta	9/27 10/5	38.3 37
1	9/20	at New Orleans	Punt Net Average Yards Punt Returns	at Minnesota	9/13	0
				vs. Detroit	9/20	
14	9/27	at New Orleans	Punt Return Yards	vs. Atlanta at Minnesota	10/5 9/13	0
				vs. Detroit	9/20	
	1			vs. Atlanta	10/5	1

### **TEAM HIGHS AND LOWS**

			선생님 - 이 기계 등 기계			
14.0	9/27	at New Orleans	Punt Return Yards Average	at Minnesota vs. Detroit vs. Atlanta	9/13 9/20 10/5	0.0
3	9/27	at New Orleans	Kickoff Returns	vs. Detroit	9/20	1
78	9/27	at New Orleans	Kickoff Return Yards	vs. Detroit	9/20	27
8	9/27	at New Orleans	Total Penalties	vs. Atlanta	10/5	3
83	9/27	at New Orleans	Penalty Yards	at Minnesota	9/13	20
3	9/27	at New Orleans	Total Fumbles	at Minnesota vs. Detroit vs. Atlanta	9/13 9/20 10/5	0
1	9/27	at New Orleans	Fumbles Lost	at Minnesota vs. Detroit vs. Atlanta	9/13 9/20 10/5	0
30:22	10/5	vs. Atlanta	Time of Possession	at Minnesota	9/13	18:44
1	9/13	at Minnesota	Turnovers	vs. Atlanta	10/5	0

50

### **INDIVIDUAL SINGLE-GAME HIGHS**

Tamakalanna		S INDIVIDUAL SINGLE-GAME I		40/05	0	To del Occidentill	on False	40.00
Touchdowns	3	Robert Tonyan	vs. Falcons	10/05	2	Todd Gurley II	vs. Falcons	10/0
		Aaron Jones	vs. Lions	09/20	-	Alvin Kamara	at Saints	09/2
					-	Dalvin Cook	at Vikings	09/1
	44	Asses Dadases	-4 V/II-1	09/13	00	Adam Thielen	at Vikings	09/1
Passes Attempted	44	Aaron Rodgers	at Vikings		39	Matt Ryan	vs. Falcons	10/0
Passes Completed	32	Aaron Rodgers	at Vikings	09/13	29	Drew Brees	at Saints	09/2
Completion Percentage	81.8	Aaron Rodgers	vs. Falcons	10/05	80.5	Drew Brees	at Saints	09/2
Passing Yards	364 9.9	Aaron Rodgers	at Vikings	09/13	288	Drew Brees	at Saints	09/2
Yards Per Attempt		Aaron Rodgers	vs. Falcons	10/05		Kirk Cousins	at Vikings	09/1
Touchdown Passes	4	Aaron Rodgers	vs. Falcons	10/05	3	Drew Brees	at Saints	09/2
		Aaron Rodgers	at Vikings	09/13	10	41.1.17		00.10
Pass Receptions	14	Davante Adams	at Vikings	09/13	13	Alvin Kamara	at Saints	09/2
Receiving Yards	156	Davante Adams	at Vikings	09/13	139	Alvin Kamara	at Saints	09/2
Touchdown Receptions	3	Robert Tonyan	vs. Falcons	10/05	2	Alvin Kamara	at Saints	09/2
						Adam Thielen	at Vikings	09/1
Rushing Yards	168	Aaron Jones	vs. Lions	09/20	58	Alvin Kamara	at Saints	09/2
						Latavius Murray	at Saints	09/2
Rushing Attempts	18	Aaron Jones	vs. Lions	09/20	16	Todd Gurley II	vs. Falcons	10/0
Rushing Average	9.3	Aaron Jones	vs. Lions	09/20	5.8	Adrian Peterson	vs. Lions	09/2
Rushing Touchdowns	2	Aaron Jones	vs. Lions	09/20	2	Todd Gurley II	vs. Falcons	10/0
						Dalvin Cook	at Vikings	09/1
Yards From Scrimmage	236	Aaron Jones	vs. Lions	09/20	197	Alvin Kamara	at Saints	09/2
Combined Net Yards	236	Aaron Jones	vs. Lions	09/20	197	Alvin Kamara	at Saints	09/2
nterceptions Made	1	Chandon Sullivan	vs. Lions	09/20				
		Jaire Alexander	at Vikings	09/13				
nterceptions Thrown					1	Matthew Stafford	vs. Lions	09/2
•						Kirk Cousins	at Vikings	09/1
NT Return Yards	7	Chandon Sullivan	vs. Lions	09/20				
Tackles	12	Christian Kirksey	vs. Lions	09/20	11	Eric Kendricks	at Vikings	09/1
		Christian Kirksey	at Vikings	09/13			,	
Sacks	3.0	Za'Darius Smith	vs. Falcons	10/05	1.0	Charles Harris	vs. Falcons	10/0
						Demario Davis	at Saints	09/2
						Jamie Collins Sr.	vs. Lions	09/2
Punts	3	JK Scott	vs. Lions	09/20	5	Jack Fox	vs. Lions	09/2
Punts Inside the 20	3	JK Scott	vs. Lions	09/20	2	Jack Fox	vs. Lions	09/2
Punting Average	42.7	JK Scott	vs. Lions	09/20	54.2	Jack Fox	vs. Lions	09/2
Punt Returns	1	Tyler Ervin	vs. Falcons	10/05	1	Deonte Harris	at Saints	09/2
ant notarno		Tyler Ervin	vs. Lions	09/20	i i	Doonto Harrio	ut ounto	00/2
		Josh Jackson	vs. Lions	09/20				
		Tyler Ervin	at Vikings	09/13				
Punt Return Yards	11	Tyler Ervin	vs. Falcons	10/05	14	Deonte Harris	at Saints	09/2
Kickoff Returns	2	Tyler Ervin	vs. Falcons	10/05	3	Deonte Harris	at Saints	09/2
Alokoli Hoturiio		Tyler Ervin	at Saints	09/27	-	Doonto Harris	at ounts	00/2
		Tyler Ervin	vs. Lions	09/20				
Cickoff Return Yards	54	Tyler Ervin	vs. Falcons	10/05	78	Deonte Harris	at Saints	09/2
Field Goals Attempted	3	Mason Crosby	at Saints	09/27	3	Wil Lutz	at Saints	09/2
Field Goals Made	3	Mason Crosby	at Saints	09/27	3	Wil Lutz	at Saints	09/2
iciu uvais mauc	J	Wason Grosby	at Janus	03/21	J	WII LUIZ	at Janus	03/2
ONON RECIII AR SEASON (	OREEM I	BAY PACKERS LONGEST PLAYS	2					
Run From Scrimmage	75	Aaron Jones	vs. Lions	09/20	49	Alvin Kamara	at Saints	09/2
Touchdown Run	75	Aaron Jones	vs. Lions	09/20	5	Todd Gurley II	vs. Falcons	10/0
	72		at Saints	09/20	52	Drew Brees	at Saints	09/2
Passing Long	45	Aaron Rodgers			52	Drew Brees Drew Brees		
Touchdown Pass Long		Aaron Rodgers	at Vikings	09/13			at Saints	09/2
Pass Reception	72	Allen Lazard	at Saints	09/27	52	Alvin Kamara	at Saints	09/2
Touchdown Reception	45	Marquez Valdes-Scantling	at Vikings	09/13	52	Alvin Kamara	at Saints	09/2
nterception Return	7	Chandon Sullivan	vs. Lions	09/20	-			
Longest INT Return for TD		Chandon Sullivan	vs. Lions	09/20	ļ			
Punt Return	11	Tyler Ervin	vs. Falcons	10/05	14	Deonte Harris	at Saints	09/2
Kickoff Return	34	Tyler Ervin	vs. Falcons	10/05	38	K.J. Osborn	at Vikings	09/1
Punt	54	JK Scott	vs. Lions	09/20	67	Jack Fox	vs. Lions	09/2
Field Goal	52	Mason Crosby	at Saints	09/27	45	Wil Lutz	at Saints	09/2
	52	Mason Crosby	at Saints	09/27	57	Matt Prater		09/2

## TEAM RECORD WHEN...

	PACK	ERS REGULAR S	EASON RECORD WHEN		
	2020 Season	FROM 1992		2020 Season	FROM 1992
CATEGORY	W-L-T	W-L-T	CATEGORY	W-L-T	W-L-T
PACKERS AT LAMBEAU FIELD	2-0	170-54-2	ON SUNDAY NIGHT	1-0	28-15
PACKERS ON THE ROAD	2-0	114-112	ON THURSDAY NIGHT	0-0	12-10
PACKERS ON GRASS	2-0	232-99-2	ON MONDAY NIGHT	1-0	28-22
PACKERS ON ARTIFICIAL TURF	2-0	52-67	ON SATURDAY	0-0	4-1
PACKERS IN DOMES	0-0	40-42			
PACKERS OUTDOORS	0-0	240-124-2	KICKOFF AT 12:00 CDT	2-0	154-83-2
			KICKOFF AT 3:00/3:05/3:15/3:35 CDT	0-0	57-35
PACKERS SCORE FIRST	3-0	188-62-2			
OPPONENT SCORES FIRST	1-0	94-104	VS. NFC	4-0	217-121-2
			VS. NFC NORTH OVERALL	2-0	126-62-2
PACKERS LEAD AFTER 1ST QUARTER	1-0	161-43-1	VS. NFC NORTH AT HOME	1-0	73-20-2
PACKERS TRAIL AFTER 1ST QUARTER	3-0	54-80	VS. NFC NORTH ON THE ROAD	1-0	53-42
PACKERS LEAD AT HALFTIME	3-0	218-41-2	VS. AFC	0-0	67-45
PACKERS TRAIL AT HALFTIME	1-0	53-107-1			
SCORE TIED AT HALFTIME	0-0	13-17	OPPONENTS HAVE 100-YARD RUSHER	0-0	50-54-1
PACKERS LEAD AFTER 3RD QUARTER	3-0	238-28-2	WITH A 300-YARD PASSER	2-0	80-39
PACKERS TRAIL AFTER 3RD QUARTER	0-0	31-130-1	VERSUS A 100-YARD RECEIVER	2-0	89-64-2
GAME GOES TO OVERTIME	0-0	10-8-2	VERSUS A 300-YARD PASSER	0-0	46-32-2
			WITH A 100-YARD RECEIVER	2-0	50-39
PACKERS HAVE 100-YARD RUSHER	1-0	79-20-1	OPPONENTS HAVE 1 100-YARD RECEIVER	2-0	34-45
PACKERS HAVE 300 NET PASSING YARDS	2-0	80-39			
PACKERS HAVE 1 100-YARD RECEIVER	2-0	132-57			

BY PACKERS		BY OPPONENT
	RUSHING	
* Never Has Happened *	300 YARDS RUSHING	* Never Has Happened *
218 yards, Ahman Green vs. Denver, 12/28/03	200 YARDS RUSHING	210 yards, Adrian Peterson vs. Minnesota, 12/02/12
168 yards, Aaron Jones vs. Detroit, 09/20/20	100 YARDS RUSHING	108 yards, Christian McCaffrey vs. Carolina, 11/10/19
106 yards/106 yards, Ryan Grant/DeShawn Wynn vs. Detroit, 12/28/08	TWO 100-YARD RUSHERS	* Never Has Happened *
* Never Has Happened *	FIVE TOUCHDOWNS RUSHING	* Never Has Happened *
4 tds, Aaron Jones: (3, 5, 1, 18) @ Dallas, 10/06/19	FOUR TOUCHDOWNS RUSHING	4 tds, DeAngelo Williams: (1, 1, 1, 1) vs. Carolina, 11/30/08
3 tds, Aaron Jones: (5, 1, 13) vs. Carolina, 11/10/19	THREE TOUCHDOWNS RUSHING	3 tds, Rob Kelley: (10, 1, 4) @ Washington, 11/20/16
2 tds, Aaron Jones: (75, 14) vs. Detroit, 09/20/20	TWO TOUCHDOWNS RUSHING	2 tds, Todd Gurley II: (5, 3) vs. Atlanta, 10/05/20
Brandon Jackson: (6, 4)/Ryan Grant: (3, 56) vs. Seattle, 12/27/09	TWO PLAYERS WITH TWO TD RUSHING	* Never Has Happened *
	RECEIVING	
132 yards/104/103 yards, Davante Adams/Jimmy Graham/Marquez Valdes-Scantling vs. San Francisco, 10/15/18	TWO 100-YARD RECEIVERS	125 yards/118 yards, Allen Robinson II/Anthony Miller vs. Chicago, 12/15/19
209 yards, Jordy Nelson vs. N.Y. Jets, 09/14/14	200 YARDS RECEIVING	226 yards, Amari Cooper @ Dallas, 10/06/19
146 yards, Allen Lazard @ New Orleans, 09/27/20	100 YARDS RECEIVING	139 yards, Alvin Kamara @ New Orleans, 09/27/20
* Never Has Happened *	FIVE TOUCHDOWN RECEPTIONS	* Never Has Happened *
* Never Has Happened *	FOUR TOUCHDOWN RECEPTIONS	* Never Has Happened *
3 tds, Robert Tonyan: (19, 8, 21) vs. Atlanta, 10/05/20	THREE TOUCHDOWN RECEPTIONS	3 tds, Vincent Jackson: (23, 5, 29) @ San Diego 11/06/11
2 tds, Davante Adams: (24, 1) @ Minnesota, 09/13/20	TWO TOUCHDOWN RECEPTIONS	2 tds, Alvin Kamara: (11, 52) @ New Orleans 09/27/20
Jordy Nelson: (3, 11)/Randall Cobb: (22, 3) @ Chicago, 09/28/14	TWO PLAYERS WITH TWO TO RECEPTIONS	* Never Has Happened *
* Mayor Hoo Honnanad *	PASSING	E00 yarda Bhilia Biyara ya Can Biaga 40/40/45
* Never Has Happened *	500 YARDS PASSING	503 yards, Philip Rivers vs. San Diego, 10/18/15
14 att., Aaron Rodgers @ Minnesota, 09/13/20	40+ PASS ATTEMPTS	53 att., Mitchell Trubisky vs. Chicago, 12/15/19
55 att., Aaron Rodgers @ Detroit, 12/29/19	50+ PASS ATTEMPTS	53 att., Mitchell Trubisky vs. Chicago, 12/15/19
429 yards, Aaron Rodgers vs. Oakland, 10/20/19	400 YARDS PASSING	463 yards, Dak Prescott @ Dallas, 10/06/19
327 yards, Aaron Rodgers vs. Atlanta, 10/05/20	300 YARDS PASSING SEVEN TOUCHDOWN PASSES	334 yards, Mitchell Trubisky vs. Chicago, 12/15/19
* Never Has Happened *	SEVEN TOUCHDOWN PASSES	* Never Has Happened *
5 tds, Aaron Rodgers: (1, 4, 73, 40, 56, 18) vs. Chicago, 11/09/14 5 tds, Aaron Rodgers: (21, 2, 37, 3, 74) vs. Oakland,	SIX TOUCHDOWN PASSES	* Never Has Happened *  5 tds, Matthew Stafford: (8, 13, 2, 5, 12) vs. Detroit,
10/20/19	FIVE TOUCHDOWN PASSES	01/01/12
4 tds, Aaron Rodgers: (6, 19, 8, 21) vs. Atlanta, 10/05/20	FOUR TOUCHDOWN PASSES	4 tds, Kirk Cousins: (14, 3, 75, 22) vs. Minnesota 09/16/18
* Never Has Happened *	FOUR OR MORE INTERCEPTION GAME	* Never Has Happened *
8 tds, Aaron Rodgers: (5, 18, 1) @ New Orleans, 09/27/20	THREE TOUCHDOWN PASSES	3 tds, Drew Brees: (11, 10, 52) @ New Orleans, 09/27/20
* Never Has Happened *	THREE INTERCEPTION GAME	* Never Has Happened *
? int, Ha Ha Clinton-Dix @ Chicago, 12/18/16	TWO INTERCEPTION GAME	2 int, Harrison Smith vs. Minnesota, 12/23/17
1 ints, Brett Favre vs. Chicago, 12/25/05	FOUR INTERCEPTIONS THROWN	4 ints, Nick Foles vs. St. Louis, 10/11/15
3 ints, Aaron Rodgers @ Carolina, 12/17/17	THREE INTERCEPTIONS THROWN	3 ints, Daniel Jones @ N.Y. Giants, 12/01/19
2 ints, Brett Hundley @ Detroit, 12/31/17	TWO INTERCEPTIONS THROWN	2 ints, Mitchell Trubisky vs. Chicago, 12/15/19
	COMBINED YARDS	100 1 007 1 01 1 1 1 0 1 1 1 1
100 yards/323 yards, Aaron Jones/Aaron Rodgers @ Detroit, 12/29/19	100-YARD RUSHER AND 300-YARD PASSER	108 yards/307 yards, Christian McCaffrey/Kyle Allen vs. Carolina, 11/10/19
156 yards/364 yards, Davante Adams/Aaron Rodgers @ Minnesota, 09/13/20	100-YARD RECEIVER AND 300-YARD PASSER	125/118 yards/334 yards, Allen Robinson II/Anthony Miller/Mitchell Trubisky vs. Chicago, 12/15/19
154 yards/116 yards, Aaron Jones/Davante Adams @ Minnesota, 12/23/19	100-YARD RUSHER AND 100-YARD RECEIVER	108 yards/120 yards, Christian McCaffrey/DJ Moore vs. Carolina, 11/10/19
120 yards/315 yards/113 yards, Eddie Lacy/Aaron Rodgers Jordy Nelson @ Baltimore, 10/13/13	100-YARD RUSHER, 300-YARD PASSER, 100-YARD RECEIVER	108 yards/307 yards/120 yards, Christian McCaffrey/Kyle Allen DJ Moore vs. Carolina, 11/10/19

## THE LAST TIME

### DEFENSE

	DEFENSE	
7 yards, Chandon Sullivan: (8:37) 9-M.Stafford pass short left intended for 80-D.Amendola INTERCEPTED by 39-C.Sullivan at DET 7. 39-C.Sullivan for 7 yards, TOUCHDOWN. vs. Detroit, 09/20/20	INTERCEPTED PASS RETURNED FOR A TOUCHDOWN	27 yards, Khalil Mack: (:50) (Shotgun) 9-D.Kizer pass short middle intended for 88-T.Montgomery INTERCEPTED by 52- K.Mack [95-R.Robertson-Harris] at 68 ; 75.2-K.Mack Not- yards, TOUCHDOWN. vs. Chicago, 09/09/18
62 yards, Dean Lowry. (4:31) 66-L.Wester reported in as eligible. 3-J.Winston sacked at GB 38 for -8 yards (97-K.Clark). FUMBLES (97-K.Clark). FECOVERED by GB-94-D.Lowry at GB 38. 94-D.Lowry for 62 yards, TOUCHDOWN. VS. Tampa Bay, 12/03/17	FUMBLE RETURNED FOR A TOUCHDOWN	15 yards, Desmond Trufant: (14:17) (Shotgun) 12- Andogers sacked at 68 21 for -9 yards (44-VBeasley); FUMBLES: (44-VBeasley); ReVORTED by ATL-21-D Turlant at 68 15.21-D. Turlant for 15 yards, TOUCHDOWN. The Replay Official reviewed the backward pass ruling, and the play was Upbeld. The ruling on the field stands. @ Atlanta, 09/17/17
Jaire Alexander: (11:43) 8-K.Cousins sacked in End Zone for -4 yards, SAFETY (23-J.Alexander). @ Minnesota, 09/13/20	SAFETY SCORED	Mark Barron: (2:54) 33-A.Jones up the middle tackled in End Zone for -1 yards, SAFETY (26-M.Barron). @ L.A. Rams, 10/28/18
Green Bay 22, Buffalo 0 vs. Buffalo, 09/30/18	SHUTOUT	Detroit 31, Green Bay 0 vs. Detroit, 12/30/18
4.0 sk, Kabeer Gbaja-Biamila @ Chicago, 01/02/05	FOUR SACK GAME	4.0 sk, Chris Clemons @ Seattle, 09/24/12
3.0 sk, Za'Darius Smith vs. Atlanta, 10/05/20	THREE SACK GAME	3.0 sk, Ezekiel Ansah @ Detroit, 12/31/17
2.0 sk, Kingsley Keke @ New Orleans, 09/27/20	TWO SACK GAME SPECIAL TEAMS	2.0 sk, Arik Armstead @ San Francisco, 11/24/19
108 yards, Randall Cobb: 6-T.Morstead kicks 73 yards from NO 35 to GB -8. 18-R.Cobb for 108 yards, TOUCHDOWN. VS. New Orleans, 09/08/11	KICKOFF RETURNED FOR A TOUCHDOWN	99 yards, Andre Roberts: 2-M.Crosby kicks 64 yards from GB 35 to NYJ 1. 19-A.Roberts for 99 yards, TOUCHDOWN. @ N.Y. Jets, 12/23/18
55 yards, Micah Hyde: (5:04) 6-S.Martin punts 45 yards to GB 45, Center-48-D.Muhlbach. 33-M.Hyde for 55 yards, TOUCHDOWN. vs. Detroit, 12/28/14	PUNT RETURNED FOR A TOUCHDOWN	75 yards, Marcus Thigpen: (2:27) 8-T.Masthay punts 31 yards to BUF 25, Center-61-B.Goode. 11-M.Thigpen for 75 yards, TOUCHDOWN. @ Buffalo, 12/14/14
* Never Has Happened *	BLOCKED FIELD GOAL RETURNED FOR A TOUCHDOWN	Lamar King: (8:10) 8-R.Longwell 50 yard field goal is BLOCKED (92-L King), Center-60-R.Davis, Holder-11-M.Hasselbeck, RECOVERED by SEA-24-S.Spring at SEA 93, 24-S-Springs for 61 yards, TOUCHDOWN, PENALTY on GB-11-M.Hasselbeck, Unsportsmanlike Conduct, 15 yards, enforced between downs. vs. Seattle, 11/07/99
Geronimo Allison: (7:33) 6-M.Wile punt is BLOCKED by 81- G.Allison, Center-47-K.McDermott, RECOVERED by GB-37- J.Jackson at MIN -1. TOUCHDOWN. vs. Minnesota, 09/16/18	BLOCKED PUNT RETURNED FOR A TOUCHDOWN	Bryan Braman: (5:35) 8-T.Masthay punt is BLOCKED by 50- B.Braman, Center-61-B.Goode, RECOVERED by HST-11-D.Posey at GB 0. TOUCHDOWN. @ Houston, 10/14/12
52 yards, Mason Crosby: (7:36) 2-M.Crosby 52 yard field goal is GOOD, Center-43-H.Bradley, Holder-6-J.Scott. @ New Orleans, 09/27/20	MADE FIELD GOAL OF 50 YARDS OR LONGER	56 yards, Matt Prater: (11:13) 5-M.Prater 56 yard field goal is GOOD, Center-48-D.Muhlbach, Holder-6-S.Martin. @ Detroit, 12/29/19
38 yards, Mason Crosby: (6:50) 2-M.Crosby 38 yard field goal is BLOCKED (91-A.Robinson), Center-54-D.Hart, Holder-8-J.Vogel. vs. Detroit, 11/06/17	BLOCKED FIELD GOAL	50 yards, Greg Zuerlein: (4:19) 4-6. Zuerlein 50 yard field goal is BLOCKED (95-D. Jones), Center-44-J.McQuaide, Holder-6- J. Hekker. Vs. St. Louis, 10/11/15
JK Scott: (13:20) 51-K-Fackrell reported in as eligible. 6-J.Scott punt is BLOCKED by 38-B. Bolden, Center-43-H.Bradley, RECOVERED by MIA-88-L.Garroo at GB 28. 88-L.Carroo to GB 28 for no gain (44-A.Morrison). VS. Miami, 11/11/18	BLOCKED PUNT	Matt Wile: (7:33) 6-M.Wile punt is BLOCKED by 81-G.Allison, Center-47-K.McDermott, RECOVERED by GB-37-J.Jackson at MIN -1. TOUCHDOWN. Vs. Minnesota, 09/16/18
Mason Crosby: 2-M.Crosby extra point is No Good, Wide Left, Center-43-H.Bradley, Holder-6-J.Scott. vs. Atlanta, 10/05/20	MISSED POINT AFTER TOUCHDOWN ATTEMPT	Elliott Fry: 1-E.Fry extra point is No Good, Wide Right, Center-47-J.Harris, Holder-4-S.Hofrichter. VS. Atlanta, 10/05/20
Dan Bailey: 5-D.Bailey extra point is Blocked (28-T.Brown), Center-58-A.Cutting, Holder-2-B.Colquitt. vs. Minnesota, 09/15/19	POINT AFTER TOUCHDOWN ATTEMPT BLOCKED	Mason Crosby: 2-M.Crosby extra point is Blocked (77- R.Hageman), Center-61-B.Goode, Holder-8-T.Masthay. VS. Atlanta, 12/08/14
Jermaine Whitehead: 2-M.Crosby kicks onside 14 yards from GB 35 to GB 49. RECOVERED by GB-35-J.Whitehead. @ Detroit, 12/31/17	SUCCESSFUL ONSIDE KICK	Jayron Kearse: 2-K.Forbath kicks onside 12 yards from MIN 35 to MIN 47. RECOVERED by MIN-27-J.Kearse. vs. Minnesota, 12/24/16
5 fg, Mason Crosby: (37, 40, 31, 48, 36) vs. Minnesota, 09/16/18	FIVE FIELD GOALS	5 fg, Matt Prater: (26, 22, 41, 51, 54) vs. Detroit, 10/14/19
4 fg, Mason Crosby: (29, 39, 51, 27) vs. San Francisco, 10/15/18	FOUR FIELD GOALS	4 fg, Michael Badgley: (29, 40, 34, 43) @ L.A. Chargers, 11/03/19
3 fg, Mason Crosby: (52, 33, 49) @ New Orleans, 09/27/20	THREE FIELD GOALS	3 fg, Wil Lutz: (45, 35, 34) @ New Orleans, 09/27/20
	TEAM/MISCELLANEOUS	
522 yards, Green Bay 522, Minnesota 382 @ Minnesota, 09/13/20	500 TOTAL YARDS OF OFFENSE	563 yards, Dallas 563, Green Bay 335 @ Dallas, 10/06/19
403 yards, Green Bay 403, Atlanta 327 vs. Atlanta, 10/05/20	400 TOTAL YARDS OF OFFENSE	415 yards, Chicago 415, Green Bay 292 vs. Chicago, 12/15/19

### THE LAST TIME

ST: (2-04). L Taylor and J. Tretter reported in as eligible. E. Laoy right taskle for 1 yard, TOUCHDOWN, ST: (3:38), (Shotpun). A Rodgers pass short right to D. Adams for 6 yards. TOUCHDOWN, ST: (1-04-5), (Ne Huddle, Shotpun). A Rodgers pass deep right to J. Nelson for 27 yards, TOUCHDOWN, ST: (1-04-5), (Ne Huddle, Shotpun). A Rodgers pass deep right to J. Nelson for 27 yards, TOUCHDOWN, ST: (14-52) (Shotpun). A Rodgers pass short left to E. Laoy for 32 yards, TOUCHDOWN, DEF: (10-94), (No Huddle, Shotpun). M Sanchez pass Huddle, Shotpun). M Sanchez pass short right intended for 8 Celek INTERCEPTED by J. Peppers at (3-8 48, J. Peppers for 52 yards, TOUCHDOWN, DEF: (8-07), (No Huddle, Shotpun). M Sanchez pass short right intended for 8 Celek INTERCEPTED by J. Peppers at (3-8 48, J. Peppers for 52 yards, TOUCHDOWN, PENALTY on PH-Huddle, Shotpun). For (2-18) D. Jones punts 50 yards to 68 25, Centra-J. Obrenblos. M. Hyde for 75 yards, TOUCHDOWN, PENALTY on 68, Unsportsmanlike Conduct, 15 yards, enforced between downs. Sv. 9. Philádelphia, 11/16/14

### TOUCHDOWN ON OFFENSE, DEFENSE AND SPECIAL TEAMS

Jamaal Williams: TWO-POINT CONVERSION ATTEMPT. 30-J.Williams rushes up the middle. ATTEMPT SUCCEEDS. VS. Detroit, 09/20/20

#### MADE TWO-POINT CONVERSION

Dalvin Cook/Dalvin Cook/Kirk Coussins: Two-Point COWERSION ATTEMPT. 33-D. Cook rushes up the middle. ATTEMPT SUCCEEDS, (Pass formation) TWO-POINT COWERSION ATTEMPT. 33-D. Cook rushes up the middle. ATTEMPT SUCCEEDS. TwO-POINT COWERSION ATTEMPT. 8-K. Cousins pass to 19-A. Thielen is complete. ATTEMPT SUCCEEDS. PENALTY on GB-20-K. King, Defensive Holding, 5 yards, enforced between downs. @ Minnesoda, 09/13/20

Aaron Rodgers: TWO-POINT CONVERSION ATTEMPT. 12-A.Rodgers pass to 83-M.Valdes-Scantling is incomplete. ATTEMPT FAILS. @ Detroit. 10/07/18

FAILED TWO-POINT CONVERSION

SUCCEEDS.PENALTY on GB-20-K.King, Detensive Holding, 5 yards, enforced between downs. @ Minnesota, 09/13/20 Dwayne Haskins Jr.: TWO-POINT CONVERSION ATTEMPT. 7-D.Haskins rushes left tackle. ATTEMPT FAILS. VS. Washington, 12/08/19

Green Bay 53, Philadelphia 20 vs. Philadelphia, 11/16/14

50 POINTS 40 POINTS New Orleans 51, Green Bay 29 @ New Orleans, 11/24/08
Washington 42. Green Bay 24 @ Washington, 11/20/16

Green Bay 44, N.Y. Jets 38 @ N.Y. Jets, 12/23/18
Miami 23, Green Bay 20 vs. Miami, 10/17/10
Minnesota 26, Green Bay 26 vs. Minnesota, 11/24/13

Green Bay 42. Detroit 21 vs. Detroit. 09/20/20

OVERTIME WIN
OVERTIME LOSS

Miami 23, Green Bay 20 VS. Miami, 10/17/10 Green Bay 44, N.Y. Jets 38 @ N.Y. Jets, 12/23/18

OVERTIME TIE

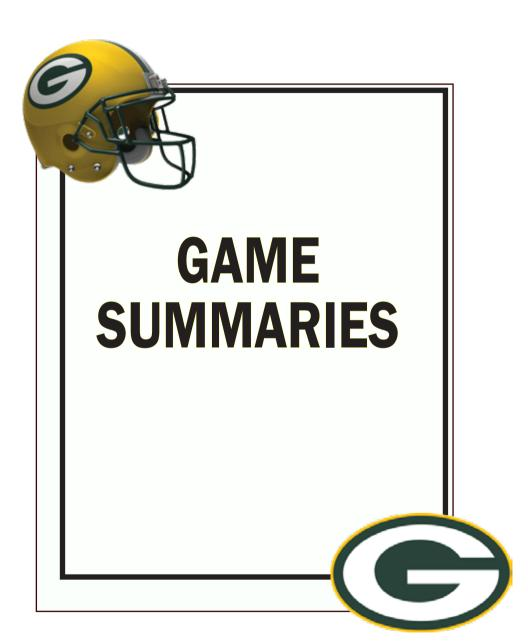
Minnesota 26, Green Bay 26 vs. Minnesota, 11/24/13

### TRANSACTIONS BY DATE

ATE			TRANSACTION	9/5	T	John Leglue	Released
/6	WR	Reggie Begelton	Signed to a reserve/future contract	9/5	T/G	Alex Light	Released
/6	FB CB	Elijah Wellman	Signed to a reserve/future contract	9/5	FB DI	John Lovett Willington Previlon	Released
15 18	S	DaShaun Amos Raven Greene	Signed to a reserve/future contract Activated from injured reserve;	9/5	LB	Greg Roberts	Released Released
10	3	naveli dicelle	designated for return	9/5	CB	Stanford Samuels	Released
21	TE	Evan Baylis	Signed	9/5	LB	Delontae Scott	Released
21	T	Cody Conway	Signed	9/5	WR	Darrius Shepherd	Released
21	RB	Damarea Crockett	Signed	9/5	G	Simon Stepaniak	Placed on reserve/non-football injury
21	CB	Kabion Ento	Signed	9/5	CB	Will Sunderland	Waived/injured
21	TE	James Looney	Signed	9/5	RB	Patrick Taylor	Placed on reserve/non-football injury
21	LB WR	Randy Ramsey	Signed	9/5	WR	Malik Turner	Released
21	WR	Darrius Shepherd	Signed	9/5	RB	Dexter Williams	Released
21 21	QB	Malik Taylor	Signed	9/5	LB	Tim Williams	Released
21	LB	Manny Wilkins Tim Williams	Signed Signed	9/6	DL	Treyvon Hester	Reverted to injured reserve
24	K	Mason Crosby	Signed contract extension	9/6	LB	Will Sunderland Krys Barnes	Reverted to injured reserve Signed to practice squad
12	TE	Jimmy Graham	Released	9/6	WR	Reggie Begelton	Signed to practice squad
17	LB	Christian Kirksey	Signed	9/6	S	Henry Black	Signed to practice squad
17	T	Rick Wagner	Signed	9/6	RB	Damarea Crockett	Signed to practice squad
27	S	Will Redmond	Signed	9/6	LB	Tipa Galeai	Signed to practice squad
30	RB	Tyler Ervin	Re-signed	9/6	C	Jake Hanson	Signed to practice squad
2	WR	Devin Funchess	Signed	9/6	G	Zack Johnson	Signed to practice squad
21	LB	Jamal Davis	Claimed off waivers from MIA	9/6	T/G	Alex Light	Signed to practice squad
21	DL	Gerald Willis	Claimed off waivers from MIA	9/6	TE	John Lovett	Signed to practice squad
27	QB	Manny Wilkins	Released	9/6	DL	Willington Previlon	Signed to practice squad
29	LB	Krys Barnes	Signed	9/6	LB	Greg Roberts	Signed to practice squad
29	S	Henry Black	Signed	9/6	CB	Stanford Samuels	Signed to practice squad
29 29	CB	Travis Bruffy Marc-Antoine Dequoy	Signed	9/6	DL	Delontae Scott	Signed to practice squad
29 29	LB	Tipa Galeai	Signed Signed	9/6	WR	Darrius Shepherd	Signed to practice squad
29	S	Frankie Griffin	Signed	9/7	CB LB	Kabion Ento Kamal Martin	Placed on injured reserve Placed on injured reserve
29	FB	Jordan Jones	Signed	9/7	CB	Parry Nickerson	Signed
29	QB	Jalen Morton	Signed	9/9	WR	Robert Foster	Signed to practice squad
29	DL	Willington Previlon	Signed	9/9	LB	De'Jon Harris	Signed to practice squad
29	СВ	Stanford Samuels	Signed	9/9	CB	Will Sunderland	Released from injured reserve; injury
29	LB	Delontae Scott	Signed				settlement
29	CB	Will Sunderland	Signed	9/10	DL	Treyvon Hester	Released from injured reserve; injury
29	RB	Patrick Taylor	Agreed to terms	0/40			settlement
1	G	Zack Johnson	Signed	9/10	RB	Damarea Crockett	Released from practice squad
1	WR	Darrell Stewart	Signed	9/10	T/G DI	Alex Light	Released from practice squad
1_	DL	Treyvon Hester	Signed	9/10		Daylon Mack	Signed to practice squad
26	LB	Jonathan Garvin	Signed	9/10	RB I B	Dexter Williams Krys Barnes	Signed to practice squad Signed to active roster
1	G	Simon Stepaniak	Signed	9/12	LB	Tipa Galeai	Elevated from practice squad to active
1	S	Vernon Scott	Signed	3/12	LU	ripa daloai	roster for gameday
'5 '1	G QB	Jon Runyan Jordan Love	Signed	9/12	TE	John Lovett	Elevated from practice squad to active
1	RB	AJ Dillon	Signed	r			roster for gameday
9	I B	Kamal Martin	Signed Signed	9/14	LB	Tipa Galeai	Reverted to practice squad
10	C	Jake Hanson	Signed	9/14	TE	John Lovett	Reverted to practice squad
24	TE	Josiah Deguara	Signed	9/16	DL	Daylon Mack	Released from practice squad
27	DL	Gerald Willis	Released	9/16	T DL	Ryan Pope	Signed to practice squad
28	WR	Devin Funchess	Reserve/Opt-Out	9/10	TE	Billy Winn John Lovett	Signed to practice squad Elevated from practice squad to active
31	FB	Jordan Jones	Released	9/19	IE	JUIIII LUVELL	roster for gameday
31	G	Cole Madison	Released	9/19	DL	Willington Previlon	Elevated from practice squad to active
3	QB	Jalen Morton	Released				roster for gameday
3	FB	Elijah Wellman	Released	9/19	WR		n Placed on injured reserve
5	FB	John Lovett	Claimed off waivers from KC	9/21	TE	John Lovett	Reverted to practice squad
10	LB	Jamal Davis	Released	9/21	DL	Willington Previlon	Reverted to practice squad
12	S	Frankie Griffin	Released	9/22	LB	Greg Roberts	Released from practice squad
12	WR	Malik Turner	Signed	9/22	G TF	Lane Taylor	Placed on injured reserve
15	WR	Travis Fulgham	Claimed off waivers from DET	9/23	TE	Nakia Griffin-Stewart John Lovett	Signed to practice squad Signed to active roster
15	DL	Kenny Clark	Signed contract extension	9/26	WR	Darrius Shepherd	Signed to active roster
15 15	CB	Marc-Antoine Dequoy James Looney	Released Released	9/26	DI	Billy Winn	Elevated from practice squad to active
15	WR	Darrell Stewart	Released	5/20	DL	Say Trum	roster for gameday
19	T	Travis Bruffy	Released	9/28	DL	Billy Winn	Reverted to practice squad
19	WR	Travis Fulgham	Released	9/30	WR	Caleb Scott	Signed to practice squad
5	CB	DaShaun Amos	Released	10/1	WR	Juwann Winfree	Signed to practice squad
5	LB	Krys Barnes	Released	10/3	LB	Christian Kirksey	Placed on injured reserve
5	TE	Evan Baylis	Released	10/3	WR	Allen Lazard	Placed on injured reserve
5	WR	Reggie Begelton	Released	10/5	WR	Reggie Begelton	Signed to active roster
5	S	Henry Black	Released	10/5	LB	De'Jon Harris	Elevated from practice squad to active roster for gameday
5	LB	Curtis Bolton	Placed on reserve/physically unable to perform	10/5	DL	Billy Winn	Elevated from practice squad to active roster for gameday
5 5	T	Cody Conway	Released	10/6	WR	Reggie Begelton	Released
	RB	Damarea Crockett	Released	10/6	LB	Curtis Bolton	Released from reserve/physically unab
5	LB	Tipa Galeai	Released				to perform
5	DI	Jake Hanson	Released Waived/injured	10/6	WR	Caleb Scott	Released from practice squad
5 5	G	Treyvon Hester Zack Johnson	Waived/injured Released	10/8	WR	Reggie Begelton	Signed to practice squad
		Jake Kumerow	Released	10/12	TE	Dominique Dafney	Signed to practice squad

## TRANSACTIONS BY PLAYER

Amos, DaShaun - CB	Greene, Raven - S	Ramsey, Randy - LB
1/15/20 Signed to reserve/future	1/18/20 Activated from injured	1/21/20 Signed
contract	reserve; designated for return	
9/5/20 Released	Griffin, Frankie - S	3/27/20 Signed
Barnes, Krys - LB	4/29/20 Signed	Roberts, Greg - LB
4/29/20 Signed	8/12/20 Released	9/5/20 Released
9/5/20 Released	Griffin-Stewart, Nakia - TE	9/6/20 Signed to practice squad 9/22/20 Released from practice squad
9/6/20 Signed to practice squad 9/12/20 Signed to active roster	9/23/20 Signed to practice squad Hanson, Jake - C	9/22/20 Released from practice squad Runyan, Jon - G
Baylis, Evan - TE	7/10/20 Signed	6/5/20 Signed
1/21/20 Signed	9/5/20 Released	Samuels, Stanford - CB
9/5/20 Released	9/6/20 Signed to practice squad	4/29/20 Signed
Begelton, Reggie - WR	Harris, De'Jon - LB	9/5/20 Released
1/6/20 Signed to reserve/future	9/9/20 Signed to practice squad	9/6/20 Signed to practice squad
contract	10/5/20 Elevated from practice squad	Scott, Caleb - WR
9/5/20 Released	to active roster for gameday	9/30/20 Signed to practice squad
9/6/20 Signed to practice squad	10/6/20 Reverted to practice squad	10/6/20 Released from practice squad
10/5/20 Signed to active roster	Hester, Treyvon - DL 5/1/20 Signed	Scott, Delontae - DL
10/6/20 Released 10/8/20 Signed to practice squad		4/29/20 Signed 9/5/20 Released
Black, Henry - S	9/5/20 Waived/injured 9/6/20 Reverted to injured reserve	9/6/20 Signed to practice squad
4/29/20 Signed	9/10/20 Released from injured	Scott, Vernon - S
9/5/20 Released	reserve; injury settlement	6/1/20 Signed
9/6/20 Signed to practice squad	Johnson, Zack - G	Shepherd, Darrius - WR
Bolton, Curtis - LB	5/1/20 Signed	1/21/20 Signed
9/5/20 Placed on reserve/physically	9/5/20 Released	9/5/20 Released
unable to perform	9/6/20 Signed to practice squad	9/6/20 Signed to practice squad
10/6/20 Released from reserve/	Jones, Jordan - FB	9/26/20 Signed to active roster
physically unable to perform	4/29/20 Signed	St. Brown, Equanimeous - WR
Bruffy, Travis - T	7/31/20 Released	9/19/20 Placed on injured reserve
4/29/20 Signed	Kirksey, Christian - LB	Stepaniak, Simon - G
8/19/20 Released Clark, Kenny - DL	3/17/20 Signed 10/3/20 Placed on injured reserve	6/1/20 Signed 9/5/20 Placed on reserve/non-
8/15/20 Signed contract extension	Kumerow, Jake - WR	football injury
Conway, Cody - T	9/5/20 Released	Stewart, Darrell - WR
1/21/20 Signed	Lazard, Allen - WR	5/1/20 Signed
9/5/20 Released	10/3/20 Placed on injured reserve	8/15/20 Released
Crockett, Damarea - RB	Leglue, John - T	Sunderland, Will - CB
1/21/20 Signed	9/5/20 Released	4/29/20 Signed
9/5/20 Released	Light, Alex - T/G	9/5/20 Waived/injured
9/6/20 Signed to practice squad	9/5/20 Released	9/6/20 Reverted to injured reserve
9/10/20 Released from practice squad Crosby, Mason - K	9/6/20 Signed to practice squad 9/10/20 Released from practice squad	9/9/20 Released from injured
2/24/20 Signed contract extension	9/10/20 Released from practice squad Looney, James - TE	reserve; injury settlement  Taylor, Lane - G
Dafney, Dominique - TE	1/21/20 Signed	9/22/20 Placed on injured reserve
10/12/20 Signed to practice squad	8/15/20 Released	Taylor, Malik - WR
Davis II, Jamal - LB	Love, Jordan - QB	1/21/20 Signed
4/21/20 Claimed off waivers from MIA	7/1/20 Signed	Taylor, Patrick - RB
8/10/20 Released	Lovett, John - TE	4/29/20 Agreed to terms
Deguara, Josiah - TE	8/5/20 Claimed off waivers from KC	9/5/20 Placed on reserve/non-
7/21/20 Signed	9/5/20 Released	football injury
Dequoy, Marc-Antoine - CB	9/6/20 Signed to practice squad	Turner, Malik - WR
4/29/20 Signed 8/15/20 Released	9/12/20 Elevated from practice squad to active roster for gameday	8/12/20 Signed 9/5/20 Released
Dillon, AJ - RB	9/14/20 Reverted to practice squad	Wagner, Rick - T
7/1/20 Signed	9/19/20 Elevated from practice squad	3/17/20 Signed
Ento. Kabion - CB	to active roster for gameday	Wellman, Elijah - FB
1/21/20 Signed	9/21/20 Reverted to practice squad	1/6/20 Signed to reserve/future
9/7/20 Placed on injured reserve	9/26/20 Signed to active roster	contract
Ervin, Tyler - RB	Mack, Daylon - DL	8/3/2020 Released
3/30/20 Re-signed	9/10/20 Signed to practice squad	Wilkins, Manny - QB
Foster, Robert - WR	9/16/20 Released from practice squad	1/21/20 Signed
9/9/20 Signed to practice squad	Madison, Cole - G	4/27/20 Released
Fulgham, Travis - WR	7/31/20 Released	Williams, Dexter - RB
8/15/20 Claimed off waivers from DET 8/19/20 Released	Martin, Kamal - LB 7/9/20 Signed	9/5/20 Released 9/10/20 Signed to practice squad
8/19/20 Released Funchess, Devin - WR	7/9/20 Signed 9/7/20 Placed on injured reserve	Williams. Tim - LB
4/2/20 Signed	Morton, Jalen - QB	1/21/20 Signed
7/28/20 Placed on reserve/opt-out	4/29/20 Signed	9/5/20 Released
Galeai, Tipa - LB	8/3/20 Released	Willis, Gerald - DL
4/29/20 Signed	Nickerson, Parry - CB	4/21/20 Claimed off waivers from MIA
9/5/20 Released	9/7/20 Signed	7/27/20 Released
9/6/20 Signed to practice squad	Pope, Ryan - T	Winn, Billy - DL
9/12/20 Elevated from practice squad	9/16/20 Signed to practice squad	9/16/20 Signed to practice squad
to active roster for gameday	Previlon, Willington - DL	9/26/20 Elevated from practice squad
9/14/20 Reverted to practice squad	4/29/20 Signed	to active roster for gameday
Garvin, Jonathan - LB	9/5/20 Released	9/28/20 Reverted to practice squad
5/26/20 Signed	9/6/20 Signed to practice squad	10/5/20 Elevated from practice squad
Graham, Jimmy - TE 3/12/20 Released	9/19/20 Elevated from practice squad	to active roster for gameday
OF 12/20 NEIBASBU	to active roster for gameday 9/21/20 Reverted to practice squad	10/6/20 Reverted to practice squad
	5/21/20 Neverted to practice squad	





Minnocoto Vikings Startors

### WEEK 1

Green Bay Packers 43, Minnesota Vikings 34 0 👄 U.S. Bank Stadium 👄 Sep 13, 2020



D. Savage

43 34 Green Bay Packers 14 Minnesota Vikings

IAII	IIIIe	SOLA VIN	illys Stai	rei	3	
OFFEN	SE		DEFENSE			
WR	81	B. Johnson	LE	95	I. Odenigbo	
LT	71	R. Reiff	NT	93	S. Stephen	
LG	78	D. Dozier	DT	94	J. Johnson	
C	56	G. Bradbury	DE	90	J. Holmes	
RG	65	P. Elflein	SLB	55	A. Barr	
RT	75	B. O'Neill	MLB	54	E. Kendricks	
TE	82	K. Rudolph	WLB	50	E. Wilson	
WR	19	A. Thielen	CB	27	C. Dantzler	
QB	8	K. Cousins	CB	21	M. Hughes	
RB	33	D. Cook	S	22	H. Smith	
rn.	20	C Hem	FC	44	A Hamin	

Gr	een	Bay Pa	ckers Sta	rte	rs	
OFFEN	SE		DEFENS	E		
WR	17	D. Adams	DE	94	D. Lowry	
TE	89	M. Lewis	NT	97	K. Clark	
LT	69	D. Bakhtiari	DE	96	K. Keke	
LG	62	L. Patrick	OLB	91	P. Smith	
C	63	C. Linsley	ILB	58	C. Kirksey	
RG	65	L. Taylor	ILB	51	K. Barnes	
RT	74	E. Jenkins	OLB	55	Z. Smith	
TE	81	J. Deguara	CB	23	J. Alexander	
WR	13	A. Lazard	CB	20	K. Kina	

ch (52), Umpire: Tony Michalek (115), Down Judge: Mike Carr (63), Line Judge: Jeff Seeman (45), Field Judge: David Meslow (118), Side Judge: Don Willard (58), Back Judge: Perry

**Scoring Drives** 

TEAM	QTR	TIME	SCORING PLAY	GB	MIN
Packers	1	07:27	M.Crosby 31 yd. Field Goal (13-63, 7:33)	3	0
Vikings	1	03:24	D.Cook 1 yd. run (D.Bailey kick) (8-75, 4:03)	3	7
Packers	2	11:39	K.Cousins sacked in end zone by J.Alexander for a Safety	5	7
Packers	2	08:08	M.Crosby 43 yd. Field Goal (8-31, 3:31)	8	7
Packers	2	00:39	D.Adams 24 yd. pass from A.Rodgers (M.Crosby kick) (11-60, 5:25)	15	7
Packers	2	00:14	M.Valdes-Scantling 45 yd. pass from A.Rodgers (M.Crosby kick) (2-45, 0:11)	22	7
Vikings	2	00:00	D.Bailey 35 yd. Field Goal (3-58, 0:14)	22	10
Packers	3	00:09	D.Adams 1 yd. pass from A.Rodgers (M.Crosby kick) (8-61, 4:11)	29	10
Vikings	4	13:53	A.Thielen 37 yd. pass from K.Cousins (D.Cook run) (4-77, 1:16)	29	18
Packers	4	10:02	A.Lazard 4 yd. pass from A.Rodgers (M.Crosby kick) (7-75, 3:51)	36	18
Vikings	4	07:55	D.Cook 3 yd. run (D.Cook run) (7-65, 2:07)	36	26
Packers	4	03:19	A.Jones 5 yd. run (M.Crosby kick) (8-75, 4:36)	43	26
Vikings	4	01:21	A.Thielen 19 yd. pass from K.Cousins (K.Cousins-A.Thielen pass) (9-75, 1:58)	43	34

4

Green Bay	Packers							
PASSING	ATT	CP	YDS	SK/YD	TD	LG	INT	RTG

Aaron Rodgers	44	32	364	0/0	4	45	0	127.5	Kirk Co
TOTAL	44	32	364	0/0	4	45	0	127.5	TOTAL
RUSHING	1	ATT	YDS		AVG		LG	TD	RUSHII
Aaron Jones		16	66		4.1		15	1	Dalvin (
Tyler Ervin		3	38		12.7		21	0	Alexand
Jamaal Williams		7	21		3.0		5	0	Kirk Co
Allen Lazard		1	19		19.0		19	0	TOTAL
AJ Dillon		2	14		7.0		8	0	
Aaron Rodgers		1	2		2.0		2	0	
Tim Boyle		2	-2		-1.0		-1	0	
TOTAL		32	158		4.9		21	1	
RECEIVING	1	00	YDS	ı	AVG		LG	TD	RECEIV
Davante Adams		14	156	1	11.1		40	2	Adam T
Marquez Valdes-Scantling		4	96	2	24.0		45t	1	Alexand
Allen Lazard		4	63	1	15.8		38	1	Bisi Jol
Jamaal Williams		4	21		5.3		15	0	Kyle Ru
Aaron Jones		4	10		2.5		6	0	Justin .
Josiah Deguara		1	12	1	12.0		12	0	Irv Smi
Tulor Envis		4	c		6.0		c	0	Doluin i

TOT SOLO AST SCK VDS INT

Minnesota	Vikings							
PASSING	ATT	CP	YDS	SK/YD	TD	LG	INT	RTG

A. Jones

TOTAL	25 19	259	2/11 2	37 1	118.6
RUSHING	ATT	YDS	AVG	LG	TE
Dalvin Cook	12	50	4.2	12	2
Alexander Mattison	6	50	8.3	21	(
Kirk Cousins	4	34	8.5	16	(
TOTAL	22	134	6.1	21	2

25 19 259 2/11 2 37

NO YDS AVG

1 118.6

LG

RECEIVING	NO	YDS	AVG	LG	T
Davante Adams	14	156	11.1	40	
Marquez Valdes-Scantling	4	96	24.0	45t	
Allen Lazard	4	63	15.8	38	
Jamaal Williams	4	21	5.3	15	
Aaron Jones	4	10	2.5	6	
Josiah Deguara	1	12	12.0	12	
Tyler Ervin	1	6	6.0	6	
TOTAL	32	364	11.4	45T	

Adam Thielen	6	110	18.3	37t	2
Alexander Mattison	4	30	7.5	9	0
Bisi Johnson	3	56	18.7	29	0
Kyle Rudolph	2	28	14.0	22	0
Justin Jefferson	2	26	13.0	17	0
Irv Smith Jr.	1	11	11.0	11	0
Dalvin Cook	1	-2	-2.0	-2	0
TOTAL	19	259	13.6	37T	2

Christian Kirksey	12	6	6	0.0	0.0	0
Krys Barnes	6	4	2	0.0	0.0	0
Darnell Savage	5	3	2	0.0	0.0	0

TOP DEFENSE	TOT	SOLO	AST	SCK	YDS	INT
Eric Kendricks	11	7	4	0.0	0.0	0
Anthony Harris	8	5	3	0.0	0.0	0
Holton Hill	7	7	Λ	0.0	0.0	0

FIELD GOALS	FGA/FGM	PERCENT	RESULTS
Mason Crosby	2-2	100.0	(31, 43)
TOTAL	2-2	100.0	

FIELD GOALS	FGA/FGM	PERCENT	RESULTS
Dan Bailey	1-1	100.0	(35)
TOTAL	1-1	100.0	

MINNEAPOLIS (AP) — Aaron Rodgers took full advantage of the young cornerbacks and the empty building in Minnesota, passing for 364 yards and four touchdowns to lead the Packers past the Vikings, 43-34. Davante Adams thrived all over the field with a franchise-record-tying 14 catches for 156 yards and two touchdowns. Marquez Valdes-Scantling and Allen Lazard each reached the end zone, too, as Green Bay had its way with a new-look Minnesota defense. Aaron Jones rushed for 66 yards and a touchdown for the Packers, who posted their highest score against the Vikings since a 44-31 victory at the Metrodome on Oct. 27, 2013. This was the most points Minnesota has allowed since coach Mike Zimmer was hired in 2014. Dalvin Cook rushed 12 times for 50 yards, two touchdowns and two two-point conversions. Adam Thielen caught six passes for 110 yards, two scores and another two-pointer, but Cousins underthrew him in the final minute of the first half, when Jaire Alexander, who also recorded a safety on an untouched cornerback blitz in the second quarter, made a bobbling interception.

Team Statistics	<b>Packers</b>	Vikings
First Downs	31	25
3rd Down Eff. (Made/Att/Pct)	6/11/55%	3/6/50%
4th Down Eff. (Made/Att/Pct)	1/2/50%	0/1/0%
Total Net Yards	522	382
Total Plays	76	49
Yards Per Play	6.9	7.8
Rushes/Net Yards	32/158	22/134
Net Passing	364	248
Pass Attempts/Completions	44/32	25/19
Had Intercepted	0	1
Sacked/Yards Lost	0/0	2/11
Punts/Average	1/40.0	2/40.0
Penalties/Yards	6/63	5/20
Fumbles/Lost	1/0	0/0
Possession Time	41:16	18:44

TOP DEFENSE



#### WEEK 2 Detroit Lions 21, Green Bay Packers 42



21

42

Detroit Lions Green Bay Packers 0 👄 Lambeau Field 👄 Sep 20, 2020

W. Harris

ATT CP YDS SK/YD TD LG INT RTG

**Detroit Lions Starters** 

WR M Hall DT 71 D Shelton T. Decker O. Aboushi D. Hand J. Collins Sr. LT LG 68 93 58 76 LB F. Ragnow J. Jackson J. Davis C. Jones 40 65 T. Crosby TE 88 T. Hockens CB 24 A. Oruwarive **Green Bay Packers Starters** 

14

D. Lowry T. Lancaster M Lewis MT 95 D. Bakhtiar E. Jenkins K. Keke P. Smith 69 74 DE OLB LG 91 C. Kirksey Z. Smith 11 0 L. Patrick OLB R. Wagner R. Tonyan CB 23 J. Alexande K. King TE CB 20 A. Lazard A. Rodgers RB A. Jones D. Savage

17

LS: Referee: Clete Blakeman (34), Umpire: Fred Bryan (11), Down Judge: Mark Hittner (28), Line Judge: Torn Stephan (68), Field Judge: Joe Blubaugh (57), Side Judge: Michael Banks (72), Back Judge: Scott in (38), Replay Official: Michael Chase, Replay Assistant: Ben Crowell

Scoring Drives

K. Johnson

RB

300111	ng vii	VC2			
TEAM	QTR	TIME	SCORING PLAY	DET	GB
Lions	1	10:33	K.Johnson 1 yd. run (M.Prater kick) (8-75, 4:27)	7	0
Packers	1	05:42	M.Crosby 43 yd. Field Goal (12-50, 4:51)	7	3
Lions	1	00:04	M.Jones 4 yd. pass from M.Stafford (M.Prater kick) (13-75, 5:38)	14	3
Packers	2	10:09	A.Jones 7 yd. pass from A.Rodgers (M.Crosby kick) (9-75, 4:55)	14	10
Packers	2	00:14	R.Tonyan 11 yd. pass from A.Rodgers (M.Crosby kick) (4-62, 0:46)	14	17
Packers	3	14:48	A.Jones 75 yd. run (M.Crosby kick) (1-75, 0:12)	14	24
Packers	3	08:32	C.Sullivan 7 yd. interception return (M.Crosby kick)	14	31
Packers	3	01:32	M.Crosby 35 yd. Field Goal (12-69, 6:01)	14	34
Lions	4	13:00	M.Hall 24 yd. pass from M.Stafford (M.Prater kick) (8-75, 3:32)	21	34
Packers	4	07:59	A.Jones 14 yd. run (J.Williams run) (7-74, 5:01)	21	42

**Detroit Lions** 

TOP DEFENSE

Jeff Okudah

Jahlani Tavai

Danny Shelton

Matthew Stafford	33	20	244	4/26	2	36	1	91.0
TOTAL	33	20	244	4/26	2	36	1	91.0
RUSHING	A	TT	YDS	Α	VG	LG	i	TD
Adrian Peterson		7	41		5.9	25	j	(
Kerryon Johnson		8	32		4.0	8	3	- 1
D'Andre Swift		5	12		2.4		j	(
Matthew Stafford		1	4		4.0	4	ı	(
TOTAL		21	89		4.2	25	j	- 1
RECEIVING	N	0	YDS	A	VG	LG	i	TD
D'Andre Swift		5	60	12	2.0	17	1	(
T.J. Hockenson		4	62	15	5.5	29	ł	(
Marvin Jones Jr.		4	23		5.8	8	3	- 1
Quintez Cephus		3	54	18	3.0	36	ò	(
Danny Amendola		2	21	10	0.5	13	3	(
Marvin Hall		1	24	24	4.0	24	t	- 1
Jamal Agnew		1	0	- (	0.0	(	)	(
TOTAL	2	20	244	12	2.2	36	j	2

FIELD GOALS	FGA/FGM	PERCENT	RESULTS
Matt Prater	1-0	0.0	57WR
TOTAL	1-0	0.0	
GREEN BAY, Wis. (AP) A and scored three touchdown	ns, including a 75-yai	d breakaway,	as the Green
Bay Packers rallied from an			
42-21, on Sunday. Jones al			
catches as the Packers (			
consecutive year and improv			
Matt LaFleur's tenure Jones	had a 14-vard touch	down run to	an alona with

SOLO AST SCK YDS INT

> 0 0.0 0.0 0

3

0.0 0.0 0

0.0

is 75-yarder. Rodgers was 18 of 30 for 240 yards with touchdown passes to Jones and Robert Tonyan. After winning, 43-34, at Minnesota last week, the Packers are the eighth team in the Super Bowl era to score at least 40 the ratkers are the eight team in the Super bow the at to Score at teast 40 points in each of their first two games. The last two teams to accomplish that feat -- New Orleans in 2009 and Denver on 2013 -- went on to reach the Super Bowl. Green Bay took the lead for good, 17-14, on Rodgers' 11-yard pass to Tonyan with 14 seconds left in the second quarter. Jones then raced through a hole on the right side and scored on the Packers' first play from scrimmage in the second half. Jones' 75-yard burst was the longest touchdown run by a Packer since Ahman Green had a 90-yarder against Dallas in 2004. The Packers extended the lead to 31-14 later in the third quarter when Rashan Gary pressured Matthew Stafford into throwing an interception that Chandon Sullivan returned for a 7-yard touchdown. **Green Bay Packers** 

Oleeli Day Faci	(CI 3							
PASSING	ATT	CP	YDS	SK/YD	TD	LG	INT	RTG
Aaron Rodgers	30	18	240	1/11	2	41	0	107.6
TOTAL	30	18	240	1/11	2	41	0	107.6
RUSHING	- 1	TTA	YE	OS .	AVG		LG	TD
Aaron Jones		18	10	68	9.3		75t	2
Jamaal Williams		8	-	63	7.9		18	0
AJ Dillon		5		17	3.4		12	0
Aaron Rodgers		2		12	6.0		8	0
Tim Boyle		2		-1	-0.5		0	0
TOTAL		35	2	59	7.4		75T	2
RECEIVING	1	NO	YD	S	AVG		LG	TD
Aaron Jones		4	6	88	17.0		30	- 1
Marquez Valdes-Scantling		3	6	64	21.3		41	0
Allen Lazard		3	4	15	15.0		25	0
Davante Adams		3	3	36	12.0		17	0
Robert Tonyan		2	2	25	12.5		14	- 1
Marcedes Lewis		1		4	4.0		4	0
Tyler Ervin		1		4	4.0		4	0
Aaron Rodgers		1		-6	-6.0		-6	0
TOTAL		18	24	10	13.3		41	2
TOP DEFENSE	T0	T	SOLO	AST	SI	CK	YDS	INT
Christian Kirksey	1	2	10	2	0	0.0	0.0	
Darnell Savage		4	2	2		0.0	0.0	
Jaire Alexander		4	3	1	0	0.0	0.0	0
FIELD GOALS	1	FGA/	FGM	PEF	RCEN	Т	RE	SULTS
Mason Crosby			2-2		100.	0	(	43, 35)
TOTAL			2-2		100.	0		

<b>Team Statistics</b>	Lions	<b>Packers</b>
First Downs	19	26
3rd Down Eff. (Made/Att/Pct)	6/12/50%	6/12/50%
4th Down Eff. (Made/Att/Pct)	0/1/0%	1/1/100%
Total Net Yards	307	488
Total Plays	58	66
Yards Per Play	5.3	7.4
Rushes/Net Yards	21/89	35/259
Net Passing	218	229
Pass Attempts/Completions	33/20	30/18
Had Intercepted	1	0
Sacked/Yards Lost	4/26	1/11
Punts/Average	5/54.2	3/42.7
Penalties/Yards	7/70	8/60
Fumbles/Lost	0/0	0/0
Possession Time	25:14	34:46



New Orleans Saints

### WEEK 3

Green Bay Packers 37, New Orleans Saints 30 0 
Mercedes-Benz Superdome 
Sep 27, 2020



37 30

14 10

### **New Orleans Saints Starters**

OFFENSE				DEFENSE					
WR	10	T. Smith	DE	91	T. Hendrickson				
G	75	A. Peat	DE	94	C. Jordan				
C	62	N. Easton	DT	90	M. Brown				
C	78	E. McCoy	DT	98	S. Rankins				
TE	89	J. Hill	LB	47	A. Anzalone				
T	71	R. Ramczyk	LB	56	D. Davis				
T	72	T. Armstead	CB	20	J. Jenkins				
QB	7	T. Hill	CB	23	M. Lattimore				
QB	9	D. Brees	S	27	M. Jenkins				

### Green Bay Packers Starter

0	-	. Day . acre	is otait		•	
OFFEN	ISE		DEFENS	E		
WR	83	M. Valdes-Scantling	DE	94	D. Lowry	
TE	89	M. Lewis	NT	95	T. Lancaster	
LT	69	D. Bakhtiari	OLB	52	R. Gary	
LG	74	E. Jenkins	OLB	91	P. Smith	
C	63	C. Linsley	ILB	58	C. Kirksey	
RG	62	L. Patrick	ILB	51	K. Barnes	
RT	77	B. Turner	OLB	55	Z. Smith	
TE	85	R. Tonyan	CB	23	J. Alexander	
WR	13	A. Lazard	CB	20	K. King	
QB	12	A. Rodgers	S	31	A. Amos	
RR	33	A lones	S	26	D Savane	

#### Scoring Drives

000111	ng Dir	463			
TEAM	QTR	TIME	SCORING PLAY	GB	NO
Packers	1	07:30	M.Crosby 52 yd. Field Goal (10-35, 5:38)	3	0
Saints	1	05:07	A.Kamara 11 yd. pass from D.Brees (W.Lutz kick) (4-77, 2:23)	3	7
Packers	2	14:12	M.Crosby 33 yd. Field Goal (12-60, 5:55)	6	7
Packers	2	10:32	A.Lazard 5 yd. pass from A.Rodgers (M.Crosby kick) (3-50, 1:27)	13	7
Saints	2	04:28	W.Lutz 45 yd. Field Goal (11-49, 6:04)	13	10
Saints	2	00:06	E.Sanders 10 yd. pass from D.Brees (W.Lutz kick) (11-61, 2:34)	13	17
Packers	3	12:58	A.Jones 1 yd. run (M.Crosby kick) (7-75, 2:02)	20	17
Saints	3	05:55	W.Lutz 35 yd. Field Goal (12-58, 7:03)	20	20
Packers	3	02:17	M.Lewis 18 yd. pass from A.Rodgers (M.Crosby kick) (6-75, 3:38)	27	20
Saints	3	00:33	A.Kamara 52 yd. pass from D.Brees (W.Lutz kick) (3-75, 1:44)	27	27
Packers	4	08:47	M.Crosby 49 yd. Field Goal (7-26, 3:32)	30	27
Packers	4	02:00	R.Tonyan 1 yd. pass from A.Rodgers (M.Crosby kick) (7-64, 4:36)	37	27
Saints	4	00:32	W.Lutz 34 yd. Field Goal (9-59, 1:28)	37	30

0 0 0

YDS INT

0.0 0.0

100.0

#### **Green Bay Packers** ATT CP YDS SK/YD TD LG INT RTG

Aaron Rodgers

TOP DEFENSE

Ty Summers

TOTAL

Maioninougeis	UL	21	200	1/12		12 0	124.5
TOTAL	32	21	283	1/12	3 7	72 0	124.9
RUSHING	A1	TT	YDS	AV	G	LG	TD
Aaron Jones	1	16	69	4	.3	19	1
Jamaal Williams		6	14	- 2	.3	6	0
Aaron Rodgers		2	12	6	.0	13	0
Tyler Ervin		1	5	5	.0	5	0
Allen Lazard		1	-2	-2	.0	-2	0
TOTAL	2	26	98	3.	8	19	1
RECEIVING	N	0	YDS	AV	G	LG	TD
Allen Lazard		6	146	24.	3	72	1
Robert Tonyan		5	50	10.	0	16	1
Jace Sternberger		3	36	12.	0	23	0
Aaron Jones		2	17	8.	5	12	0
Tyler Ervin		2	8	4.	0	5	0
Marcedes Lewis		1	18	18.	0	18t	1
Marquez Valdes-Scantling		1	5	5.	0	5	0
Jamaal Williams		1	3	3.	0	3	0
TOTAL	2	1	283	13.	5	72	3

32 21 283 1/12 3 72 0 124.9

Niya Daillea	U	J	J	0.0	0.0	U
Darnell Savage	7	5	2	0.0	0.0	0
FIELD GOALS	FGA/FGM	1	PERCE	NT	RESU	LTS
Mason Crosby	3-3	3	100	0.0	(52, 33,	49)

TOT SOLO AST SCK

NEW ORILEANS (AP) — Aaron Rodgers passed for 283 yards and three touchdowns, and the Packers scored 10 points in the final nine minutes to pull out a 37-30 victory over the New Orleans Saints on Sunday night. With receiver Davante Adams unable to play because of a hamstring injury, Rodgers nonetheless found ways to attack New Orleans (1-2) with a variety.
of passes, short and long. Allen Lazard caught six passes for 146 yards for
Green Bay (3-0), including gains of 48 and 72 yards on throws deep
downfield that each set up touchdowns. Saints running back Alvin Kamara
built on a sensational start to the season, gaining 197 yards from scrimmage
and scoring twice on short passes from Drew Brees, with shifty, tackle-
slipping runs after the catch. The game featured a quick sequence of
defensive highlights while the game was tied at 27 early in the fourth
quarter. Just two plays after Malcolm Jenkins and Marshon Lattimore
combined to stop running back Aaron Jones short on fourth-and-1,
Za'Darius Smith stripped Taysom Hill on a read-option run and recovered the
fumble to give Green Bay possession again near midfield. The Packers
parlayed the turnover into a go-ahead, 49-yard field goal by Mason Crosby
with 8:47 to play.

### **New Orleans Saints**

PASSING	ATT	CP	YDS	SK/YD	TD	LG	INT	RTG
Drew Brees	36	29	288	2/13	3	52	0	127.8
TOTAL	36	29	288	2/13	3	52	0	127.8
RUSHING		ATT	Υ	DS	AVG		LG	TD
Latavius Murray		12		58	4.8		10	0
Alvin Kamara		6		58	9.7		49	0
Taysom Hill		2		6	3.0		8	0
TOTAL		20	1	22	6.1		49	0

RECEIVING	NO	YDS	AVG	LG	TD
Alvin Kamara	13	139	10.7	52t	2
Emmanuel Sanders	4	56	14.0	18	- 1
Tre'Quan Smith	4	42	10.5	19	0
Jared Cook	2	21	10.5	13	0
Adam Trautman	2	17	8.5	10	0
Deonte Harris	2	5	2.5	3	0
Latavius Murray	1	7	7.0	7	0
Taysom Hill	1	1	1.0	1	0

TOP DEFENSE	TOT	SOLO	AST	SCK	YDS	IN.
Malcolm Jenkins	9	7	2	0.0	0.0	-
C.J. Gardner-Johnson	7	6	1	0.0	0.0	-
Demario Davis	7	6	- 1	1.0	12 0	

FIELD GOALS	FGA/FGM	PERCENT	RESULTS
Wil Lutz	3-3	100.0	(45, 35, 34)
TOTAL	3-3	100.0	

<b>Team Statistics</b>	<b>Packers</b>	Saints
First Downs	24	21
3rd Down Eff. (Made/Att/Pct)	5/11/45%	5/11/45%
4th Down Eff. (Made/Att/Pct)	1/2/50%	1/1/100%
Total Net Yards	369	397
Total Plays	59	58
Yards Per Play	6.3	6.8
Rushes/Net Yards	26/98	20/122
Net Passing	271	275
Pass Attempts/Completions	32/21	36/29
Had Intercepted	0	0
Sacked/Yards Lost	1/12	2/13
Punts/Average	1/38.0	3/38.3
Penalties/Yards	2/10	8/83
Fumbles/Lost	0/0	3/1
Possession Time	31:40	28:20



Atlanta Falcons

Green Bay Packers

### WEEK 4

Atlanta Falcons 16, Green Bay Packers 30 0 👄 Lambeau Field 👄 Oct 5, 2020



16 30

ons Starters	Ealcon	Atlanta
ons Starter	raicon	Atianta

OFFEN	ISE		DEFE	NSE		
WR	11	J. Jones	DE	56	D. Fowler Jr.	
WR	18	C. Ridley	DE	55	S. Means	
G	77	J. Carpenter	DT	96	T. Davison	
G	63	C. Lindstrom	DT	97	G. Jarrett	
C	51	A. Mack	LB	54	F. Oluokun	
TE	88	L. Stocker	LB	45	D. Jones	
T	70	J. Matthews	LB	43	M. Walker	
T	76	K. McGary	CB	26	I. Oliver	
QB	2	M. Ryan	CB	20	K. Sheffield	
RB	21	T. Gurley II	S	32	J. Hawkins	
FB	40	K. Smith	S	27	D. Kazee	

#### **Green Bay Packers Starters**

OFFEN	ISE		DEFENS	E		
WR	86	M. Taylor	DE	94	D. Lowry	
LT	69	D. Bakhtiari	NT	95	T. Lancaster	
LG	74	E. Jenkins	DE	96	K. Keke	
C	63	C. Linsley	OLB	91	P. Smith	
RG	62	L. Patrick	ILB	51	K. Barnes	
RT	77	B. Turner	ILB	44	T. Summers	
TE	85	R. Tonyan	OLB	55	Z. Smith	
WR	83	M. Valdes-Scantling	CB	23	J. Alexander	
QB	12	A. Rodgers	CB	20	K. King	
RB	33	A. Jones	S	31	A. Amos	
RB	30	J. Williams	S	26	D. Savage	

#### **Scoring Drives**

TEAM	QTR	TIME	SCORING PLAY	ATL	GB
Packers	1	10:01	A.Jones 6 yd. pass from A.Rodgers (M.Crosby kick) (7-73, 3:32)	0	7
Falcons	2	07:38	E.Fry 23 yd. Field Goal (20-94,10:36)	3	7
Packers	2	02:28	R.Tonyan 19 yd. pass from A.Rodgers (kick failed, wl) (11-75, 5:10)	3	13
Packers	2	00:46	R.Tonyan 8 yd. pass from A.Rodgers (M.Crosby kick) (7-50, 0:51)	3	20
Falcons	3	07:20	T.Gurley 5 yd. run (kick failed, wr) (8-67, 4:22)	9	20
Packers	3	05:18	R.Tonyan 21 yd. pass from A.Rodgers (M.Crosby kick) (4-51, 2:02)	9	27
Falcons	4	12:52	T.Gurley 3 yd. run (E.Fry kick) (13-75, 7:26)	16	27
Packers	4	05:55	M.Crosby 48 yd. Field Goal (10-45, 6:57)	16	30

#### **Atlanta Falcons**

PASSING	ATT	CP	YDS	SK/YD	TD	LG	INT	RTG	
Matt Ryan	39	28	285	4/36	0	21	0	92.4	
TOTAL	39	28	285	4/36	0	21	0	92.4	
RUSHING	I	TT	YE	os i	AVG		LG	TD	
Todd Gurley II		16		57	3.6		13	2	
Brian Hill		4		10	2.5		6	0	
Matt Ryan		2		10	5.0		6	0	
Ito Smith		2		3	1.5		3	0	
Russell Gage		1		-2	-2.0		-2	0	
TOTAL		25	7	78	3.1		13	2	
RECEIVING	1	00	YD	S I	AVG		LG	TD	
Olamide Zaccheaus		8	8	6 1	8.01		16	0	
Hayden Hurst		4	5	1 1	12.8		18	0	
Julio Jones		4	3	2	8.0		19	0	
Christian Blake		3	4	7 1	15.7		21	0	
Ito Smith		3	2	4	8.0		11	0	
Russell Gage		2	2	2 1	11.0		13	0	
Brian Hill		2	1	3	6.5		9	0	
Todd Gurley II		1		6	6.0		6	0	
Keith Smith		1		4	4.0		4	0	
TOTAL		28	28	5 1	0.2		21	0	

#### **Green Bay Packers**

TOP DEFENSE

Mason Crosby

Possession Time

TOTAL

PASSING	ATT	CP	YDS	SK/YD	TD	LG	INT	RTG
Aaron Rodgers	33	27	327	1/12	4	29	0	147.5
TOTAL	33	27	327	1/12	4	29	0	147.5
RUSHING	- 1	TTA	Y	DS	AVG		LG	TD
Aaron Jones		15		71	4.7		23	0
Jamaal Williams		8		10	1.3		5	0
Aaron Rodgers		1		5	5.0		5	0
AJ Dillon		1		3	3.0		3	0
Tim Boyle		1		-1	-1.0		-1	0
TOTAL		26		88	3.4		23	0
RECEIVING	- 1	NO.	YE	S	AVG		LG	TD
Jamaal Williams		8		95	11.9		29	0
Robert Tonyan		6		98	16.3		27	3
Aaron Jones		5	4	40	8.0		23	1
Marquez Valdes-Scantling		4	4	45	11.3		17	0
Darrius Shepherd		2	- :	21	10.5		19	0
Malik Taylor		1	- :	20	20.0		20	0
Tyler Ervin		1		8	8.0		8	0
TOTAL		27	32	27	12.1		29	4

TOP DEFENSE	TOT	SOLO	AST	SCK	YDS	INT
Deion Jones	8	6	2	0.0	0.0	(
Foyesade Oluokun	8	5	3	0.0	0.0	(
Kondall Choffield	6	6	0	0.0	0.0	

FIELD GOALS	FGA/FGM	PERCENT	RESULTS
Elliott Fry	1-1	100.0	(23)
TOTAL	1.1	100.0	

Za'Darius Smith	8	6	2	3.0	25.0	0
Raven Greene	7	4	3	1.0	11.0	0
Ty Summers	7	6	1	0.0	0.0	0
FIFI D GOALS	FGA/F	GM	PER	PENT	RESI	2T II

TOT SOLO AST SCK YDS

30:22

100.0

100.0

1.1

1-1

(48)

Team Statistics	Falcons	<b>Packers</b>
First Downs	24	22
3rd Down Eff. (Made/Att/Pct)	3/12/25%	6/11/55%
4th Down Eff. (Made/Att/Pct)	2/4/50%	1/2/50%
Total Net Yards	327	403
Total Plays	68	60
Yards Per Play	4.8	6.7
Rushes/Net Yards	25/78	26/88
Net Passing	249	315
Pass Attempts/Completions	39/28	33/27
Had Intercepted	0	0
Sacked/Yards Lost	4/36	1/12
Punts/Average	3/40.7	2/40.5
Penalties/Yards	3/23	3/30
Fumbles/Lost	0/0	0/0

GREEN BAY, Wis. (AP) — Tight End Robert Tonyan caught three of Aaron Rodgers' four touchdown passes, Za'Darius Smith recorded three sacks and the Packers remained unbeaten with a 30-16 victory over the winless Atlanta Falcons on Monday night. The Packers (4-0) have opened a season by scoring at least 30 points in four straight games for the first time in franchise history. Star receiver Davante Adams sat out a second straight game with a hamstring injury, receiver Allen Lazard is on injured reserve with a core problem, and a knee injury sidelined veteran tight end Marcedes Lewis. Yet that didn't slow down Rodgers, who capitalized on Atlanta's depleted secondary to finish 27 of 33 for 327 yards and four touchdowns. Tonyan had touchdown receptions of 19 and 8 yards to cap the Packers' final two first-half possessions before adding a 21-yard touchdown reception midway through the third quarter. Todd Gurley's two touchdown runs couldn't stop the Falcons from their first 0-4 start since 1999. Atlanta already was playing without safeties Ricardo Allen (elbow) and Keanu Neal (hamstring) as well as cornerback A.J. Terrell (COVID-19 reserve). That beleaguered secondary took more hits when Damontae Kazee got carted off the field and Jaylinn Hawkins left with a concussion in the second quarter. Green Bay capitalized by scoring touchdowns on three of its four first-half possessions to build a 20-3 halftime lead. The Packers' other first-half series ended less than a yard away from the end zone when Deion Jones stuffed Jamaal Williams on fourth-and-goal.

29:38

### **National Football League Game Summary**

NFL Copyright © 2020 by The National Football League. All rights reserved. This summary and play-by-play is for the express purpose of assisting media in their coverage of the game; any other use of this material is prohibited without the written permission of the National Football League.

Date: Monday, 10/5/2020	ckers Start Time: 8:00 PM CDT	
	at Lambeau Field, Green Bay, WI  Game Day Weather	
Game Weather: Clear Played Open Stadium on Turf: SISGrass		Temp: 53° F (11.7° C) Humidity: 46%, Wind: S 9 mph
	Officials —	
Referee: Cheffers, Carl (51)	Umpire: Woods, Steven (54)	Down Judge: McKenzie, Dana (8)

Replay Official: Lambert, Andrew (0)

Field Judge: Edwards, Scott (3)

				Lineups								
		Atlanta Falcons			Green Bay Packers							
	Offense		Defense			Offense			Defense			
WR	11 J.Jones	DE	55 S.Means	WR	86	M.Taylor	DE	94	D.Lowry			
LT	70 J.Matthews	DT	97 G.Jarrett	LT	69	D.Bakhtiari	NT	95	T.Lancaster			
LG	77 J.Carpenter	DT	96 T.Davison	LG	74	E.Jenkins	DE	96	K.Keke			
С	51 A.Mack	DE	56 D.Fowler	C	63	C.Linsley	OLB	91	P.Smith			
RG	63 C.Lindstrom	LB	45 D.Jones	RG	62	L.Patrick	ILB	51	K.Barnes			
RT	76 K.McGary	LB	54 F.Oluokun	RT	77	B.Turner	ILB	44	T.Summers			
TE	88 L.Stocker	LB	43 M.Walker	TE	85	R.Tonyan	OLB	55	Z.Smith			
WR	18 C.Ridley	CB	20 K.Sheffield	WR	83	M.Valdes-Scantling	CB	23	J.Alexander			
QB	2 M.Ryan	CB	26 I.Oliver	QB	12	A.Rodgers	CB	20	K.King			
HB	21 T.Gurley	S	32 J.Hawkins	RB	33	A.Jones	S	31	A.Amos			
FB	40 K.Smith	S	27 D.Kazee	RB	30	J.Williams	S	26	D.Savage			

K 1 E.Fry, P 4 S.Hofrichter, WR 13 C.Blake, WR 15 B.Powell, WR 17 O.Zaccheaus, RB 23 B.Hill, RB 25 I.Smith, CB 28 J.Miller, CB 33 B.Wreh-

Wilson, S 35 J.Carter, S 41 S.Neasman, C B 42 D.Abrams, L S 47 J.Harris, DE 50 J.Cominsky, LB 59 LReynolds, OL 61 M.Hennessy, T 73 M.Gono, TE 81 H.Hurst, WR 83 R.Gage, TE 87 J.Graham, DT 90 M.Davidson, DT 91 J.Tuioti-Mariner, DE 92 C.Harris, DE 93 A.Bailey

Substitutions

#### Substitutions

Side Judge: Flemming, Anthony (90)

K 2 M.Crosby, P 6 J.Scott, QB 8 T.Boyle, S 24 R.Greene, S 25 W.Redmond, RB 28 A.Dillon, CB 29 K.Hollman, RB 32 T.Ervin, S 36 V.Scott, CB 37 J.Jackson, CB 39 C.Sullivan, LB 42 O.Burks, LS 43 H.Bradley, TE 45 J.Lovett, LB 53 J.Garvin, LB 56 R.Ramsey, LB 59 D.Harris, T 71 R.Wagner, T 73 Y.Nijman, G 76 J.Runyan, TE 81 J.Deguara, WR 82 D.Shepherd, WR 84 R.Begelton, TE 87 J.Sternberger, DL 90 M.Adams, DL 93 B.Winn

\_\_\_\_\_ Did Not Play \_\_\_\_\_ Did Not Play \_\_\_\_

QB 8 M.Schaub, G 65 J.McCray

Line Judge: Oliver, David (24)

Back Judge: Prukop, Todd (30)

Not Active — Not Active – Not Active –

K 7 Y.Koo, S 22 K.Neal, RB 30 Q.Ollison, S 37 R.Allen, T 75 J.Wetzel, DT 94 D.Senat, DE 98 T.McKinley

QB 10 J.Love, WR 17 D.Adams, CB 35 P.Nickerson, LB 52 R.Gary, TE 89 M.Lewis, DL 97 K.Clark

\_\_\_\_ Field Goals (made ( ) & missed) \_\_

E.Fry	(23)	M.Crosby			(48)		
		1	2	3	4	ОТ	Total
VISITOR:	Atlanta Falcons	0	3	6	7	0	16
HOME:	Green Bay Packers	7	13	7	3	0	30

- Scoring Plays -

Team	Qtr	Time	Play Description (Extra Point) (Drive Info)	Visitor	Home	
Packers	1	10:01	A.Jones 6 yd. pass from A.Rodgers (M.Crosby kick) (7-73, 3:32)	0	7	
Falcons	2	7:38	E.Fry 23 yd. Field Goal (20-94,10:36)	3	7	
Packers	2	2:28	R.Tonyan 19 yd. pass from A.Rodgers (kick failed, wl) (11-75, 5:10)	3	13	
Packers	2	0:46	R.Tonyan 8 yd. pass from A.Rodgers (M.Crosby kick) (7-50, 0:51)	3	20	
Falcons	3	7:20	T.Gurley 5 yd. run (kick failed, wr) (8-67, 4:22)	9	20	
Packers	3	5:18	R.Tonyan 21 yd. pass from A.Rodgers (M.Crosby kick) (4-51, 2:02)	9	27	
Falcons	4	12:52	T.Gurley 3 yd. run (E.Fry kick) (13-75, 7:26)	16	27	
Packers	4	5:55	M.Crosby 48 yd. Field Goal (10-45, 6:57)	16	30	
Paid Attendar	nce: 0			Tir	ne: 2:56	

### **Final Individual Statistics**

Atlanta Falcons Green Bay Packers																	
RUSHING			ATT	YDS	AV	G	LG	TD	RUSHING				ATT	YDS	AVG	i LO	TD
T.Gurley			16	57	3.	6	13	2	A.Jones				15	71	4.7	23	3 0
B.Hill			4	10	2.	5	6	0	J.Williams				8	10	1.3	3 5	5 0
M.Ryan			2	10	5.	0	6	0	A.Rodgers				1	5	5.0	) !	5 0
I.Smith			2	3	1.	5	3	0	A.Dillon				1	3	3.0	) 3	3 0
R.Gage			1	-2	-2.	0	-2	0	T.Boyle				1	-1	-1.0	) -:	. 0
Total			25	78	3.	1	13	2	Total				26	88	3.4	23	3 0
PASSING	ATT	СМР	YDS	SK/YD	TD	LG	IN	RT	PASSING		ATT	СМР	YDS	SK/YD	TD	LG IN	RT
M.Ryan	39	28	285	4/36	0	21	0	92.4	A.Rodgers		33	27	327	1/12	4	29 0	147.5
Total	39	28	285	4/36	0	21	0	92.4	Total		33	27	327	1/12	4	29 0	147.5
PASS RECEIVING		TAR	REC	YDS	AV	G	LG	TD	PASS RECE	IVING		TAR	REC	YDS	AVG	i LG	TD.
O.Zaccheaus		9	8	86	10.	8	16	0	J.Williams			8	8	95	11.9	) 29	0
H.Hurst		6	4	51	12.	8	18	0	R.Tonyan			6	6	98	16.3	3 27	' 3
J.Jones		4	4	32	8.	0	19	0	A.Jones			5	5	40	8.0	) 23	1
C.Blake		5	3	47	15.	7	21	0	M.Valdes-Sca	antling		8	4	45	11.3	17	' 0
I.Smith		3	3	24	8.	0	11	0	D.Shepherd			3	2	21	10.5	19	0
R.Gage		3	2	22	11.	0	13	0	M.Taylor			1	1	20	20.0	) 20	0
B.Hill		2	2	13	6.	5	9	0	T.Ervin			2	1	8	8.0	) 8	0
T.Gurley		1	1	6	6.	0	6	0									
K.Smith		1	1	4	4.	0	4	0									
C.Ridley		5	0	0	0.	0	0	0									
Total		39	28	285	10.	2	21	0	Total			33	27	327	12.1	. 29	9 4
INTERCEPTIONS			NO	YDS	AV	G	LG	TD	INTERCEPT	TIONS			NO	YDS	AVG	L LG	TD.
Total			0	0		0	0	0	Total				0	0	C	) (	) (
PUNTING	NO	YDS	AVG	NET	T	в і	N20	LG	PUNTING		NO	YDS	AVG	NET	TB	IN20	LG
S.Hofrichter	3	122	40.7	37.0		0	0	44	J.Scott		2	81	40.5	30.5	1	. (	) 44
Total	3	122	40.7	37.0		0	0	44	Total		2	81	40.5	30.5	1	. (	) 44
PUNT RETURNS		NO	YDS	AVG	F	С	LG	TD	PUNT RETU	JRNS		NO	YDS	AVG	FC	LG	TD.
[OUT OF BOUNDS]		1	0	0.0		0	0	0	T.Ervin			1	11	11.0	1	. 11	. 0
[TOUCHBACK]		1	0	0.0		0	0	0	[OUT OF BO	UNDS]		1	0	0.0	C	) (	) (
Total		0	0	0.0		0	0	0	Total			1	11	11.0	1	. 11	. 0
KICKOFF RETURNS		NO	YDS	AVG	F	С	LG	TD	KICKOFF R	ETURNS		NO	YDS	AVG	FC	LG	TD.
B.Powell		1	26	26.0		0	26	0	T.Ervin			2	54	27.0	C	) 34	+ C
J.Graham		1	13	13.0		0	13	0	[TOUCHBACI	K]		2	0	0.0	C	) (	) (
[TOUCHBACK]		4	0	0.0		0	0	0									
Total		2	39	19.5		0	26	0	Total			2	54	27.0	C	34	0
Atlanta Falc	ons																
FUMBLES				FUM		ST	OV	VN-REC		FORCED	OPP	-REC	YDS	TD	OUT	-BDS	
Total				C	)	0		(	0 0	0		0	0	0		0	
Green Bay P	ackers																

FUMBLES

Total

OWN-REC YDS TD FORCED

0 0 0

OPP-REC YDS

0

0

FUM LOST

0 0

OUT-BDS

TD

0

### **Final Team Statistics**

TOTAL FIRST DOWNS         74         22           By Rushing         8         4           By Passing         15         17           By Pensity         1         1           THIRD DOWN EFFICIENCY         21-450%         6-11-55%           FOURTH DOWN EFFICIENCY         21-450%         12-250%           TOTAL NET YARDS         327         4043           TOTAL Offensive Plays (inc. times thrown passing)         68         60           Average gain per offensive play         48         67           NET YARDS RUSHING         78         88           Total Rushing Plays         25         26           Average gain per unshing play         31         34           Tackles for a loss-number and yards         25         26           Average gain per unshing play         31         34           Tackles for a loss-number and yards         25         413           Tackles for a loss-number and yards         28         327           Total Rushing Plays         31         34           Average gain per unshing low cast attempting to pass         43         6           Times thrown yards but attempting to pass         43         32           Times thrown yards but attempting to pass </th <th></th> <th>Visitor</th> <th>Home</th>		Visitor	Home
By Rushing         8         44           By Passing         15         17           By Penalty         1         1           THIRD DOWN EFFICIENCY         21-25%         6-11-55%           FOURTH DOWN EFFICIENCY         21-45%         12-25%           TOTAL NET YARDS         327         40-40           TOTAL NET YARDS (inc. times thrown passing)         68         60           Average gain per offensive play         48         60           RET YARDS RUSHING         78         88           Tatal Rushing Plays         25         26           Average gain per rushing play         3.1         3.4           Tackles for a loss-number and yards         249         315           Tates brown - yards lost attempting to pass         249         315           Times thrown - yards lost attempting to pass         4.3         4.1           Gross yards passing         28         3.27           Avagain per says play (inc. thrown passin)?         5.8         9.3           KICKOFFS Number-In-End Zone-Touchbacks         4.3         6.5           Had Blocked         0         0         0           FOS - PATS Had Blocked         0         0         0           No. and Yar		Falcons	Packers
By Passing         15         17           By Penalty         11         1           THIRD DOWN EFFICIENCY         31-22-58         6-11-55-58           FOURTH DOWN EFFICIENCY         24-50%         11-2-50-86           TOTAL NET YARDS         327         40-30           TOTAL NET YARDS (inc. times thrown passing)         68         60-0           Average gain per offensive play         4.8         6.7           NET YARDS RUSHING         78         88           Total Containing Plays         25         2-6           Average gain per rushing play         3.1         3.4           TEY YARDS PASSING         245         4-13           NET YARDS PASSING         245         4-13           TIME SHOWN - yards lost attempting to pass         4-3         1-12           Gross yards passing         25         4-13           TIME SHOWN - yards lost attempting to pass         4-3         1-12           Gross yards passing         25         3-27           PASS ATTEMPS-COMPLETIONS-HAD INTERCEPTED         39-25         3-27           Average gain per pass play (inc.# thrown passing)         5.8         9-3           KICKOFFS Number-in End Zone-Touchbacks         4-3-2         6-54	TOTAL FIRST DOWNS	24	22
By Penalty         1           THIRD DOWN EFFICIENCY         3-12-25%         6-11-55%           FOURTH DOWN EFFICIENCY         24-50%         1-2-60%           TOTAL NET YARDS         302         4003           Total Offensive Plays (inc. times thrown passing)         68         60           Average gain per offensive play         4.8         68           NET YARDS RUSHING         78         88           Total Rushing Plays         25         26           Average gain per rushing play         3.1         3.4           Tackles for a loss-number and yards         243         3.15           Tackles for a loss-number and yards         243         3.15           Times thrown - yards lost attempting to pass         4.38         3.15           Quistry Spassing         288         3.27           PASS ATTEMPTS-COMPLETIONS-HAD INTERCEPTED         39-28         3.227           Ayg gain per pass play (inc.# thrown passing)         5.8         9.3           KICKOFFS Number-In End Zone-Touchbacks         4.3         5.4           PUNTS Number and Average         3.0         3.0           BGS - PATS Had Blocked         0         0           TOTAL RETURN YARDAGE (Not Including Kicoffs)         0         0 </td <td>By Rushing</td> <td>8</td> <td>4</td>	By Rushing	8	4
THIRD DOWN EFFICIENCY         3.12-25%         6.11-55%           FOURTH DOWN EFFICIENCY         2.4-60%         1.2-20%           TOTAL NET YARDS         327         4.60           TOTAL Offensive Plays (inc. times thrown passing)         6.68         6.06           NET YARDS SUSHING         7.68         8.68           NET YARDS SUSHING         7.62         2.26           Average gain per tushing play         2.5         2.26           Tackles for a loss-number and yards         2.43         3.1         3.34           Tackles for a loss-number and yards         2.43         3.1         3.43           Tackles for a loss-number and yards         2.49         3.13         3.43           Tackles for a loss-number and yards         2.49         3.27         3.27           MET YARDS PASSING         2.49         3.27 <td>By Passing</td> <td>15</td> <td>17</td>	By Passing	15	17
FOURTH DOWN EFFICIENCY         24-50%         1-2-50%           TOTAL NET YARDS         327         403           Total Offensive Plays (inc. times thrown passing)         68         600           Average gain per offensive play         48         6.67           NET YARDS RUSHING         78         88           Total Rushing Plays         25         26           Average gain per rushing play         25         4-13           Tackles for a loss-number and yards         245         4-13           MET YARDS PASSING         249         316           Gross yards passing         286         327           FORSASTING         39-28         32-7           Averagine prass splay (inc.# thrown passing)         39-28         32-7           Averagine prass splay (inc.# thrown passing)         39-28         39-3           KICKOFFS Number-in End Zone-Touchbacks         43-2         6-5-8           PUTS Number and Average         3-0.7         2-0.0           FGs - PATS Had Blocked         0         0           FGs - PATS Had Blocked         0         0           No. and Yards Punt Returns         0         1           No. and Yards Evunt Returns         0         0           No. and Ya	By Penalty	1	1
TOTAL NET YARDS         327         408           Total Offensive Plays (inc. times thrown passing)         68         60           Average gain per offensive play         48         67           NET YARDS RUSHING         78         888           Total Rushing Plays         25         26           Average gain per rushing play         31         34           Tackles for a loss-number and yards         25         413           NET YARDS PASSING         29         315           Times thrown - yards lost attempting to pass         436         1-12           Gross yards passing         328         327           Avg gain per pass play (inc.# thrown passing)         58         93           KICKOFFS Number-in End Zone-Touchbacks         43-2         6-54           PUNTS Number and Average         340.7         2-40-5           Had Blocked         0         0           FG - PATS Had Blocked         0         0           No. and Yards Punt Returns         0         11           No. and Yards Punt Returns         20         0           No. and Yards Interception Returns         2         0           No. and Yards Interception Returns         2         0           No. and Yards I	THIRD DOWN EFFICIENCY	3-12-25%	6-11-55%
Total Offensive Plays (inc. times thrown passing)         68         60           Average gain per offensive play         4.8         6.7           NET YARDS RUSHING         76         28           Total Rushing Plays         25         26           Average gain per rushing play         3.1         3.4           Tackles for a loss-number and yards         25         4-13           NET YARDS RASSING         249         31.5           Times thrown - yards lost attempting to pass         4-36         1-12           Gross yards passing         285         327           PASS ATTEMPTS-COMPLETIONS-HAD INTERCEPTED         39-20         33-27-0           Avg gain per pass play (inc.# thrown passing)         5.8         9.3           KICKOFFS Number-In End Zone-Touchbacks         4-3-2         6-5-4           PUNTS Number and Average         30.0         6-6-4           PLAT Stand Blocked         0.0         0.0           FGS - PATS Had Blocked         0.0         0.0           No. and Yards Funt Returns         0.0         0.0           No. and Yards Funt Returns         0.0         0.0           No. and Yards Interception Returns         0.0         0.0           No. and Yards Interception Returns         2.3 </td <td>FOURTH DOWN EFFICIENCY</td> <td>2-4-50%</td> <td>1-2-50%</td>	FOURTH DOWN EFFICIENCY	2-4-50%	1-2-50%
Average gain per offensive play         4.8         6.7           NET YARDS RUSHING         78         88           Total Rushing Plays         25         28           Average gain per rushing play         3.1         3.4           Tackles for a loss-number and yards         2-5         4-13           NET YARDS PASSING         249         315           Times thrown - yards lost attempting to pass         249         32-2           PASS ATTEMPTS-COMPLETIONS-HAD INTERCEPTED         39-28-0         32-27           Ayg gain per pass play (inc.# thrown passing)         5.8         9.3           KICKOFFS Number-In End Zone-Touchbacks         4-3-2         6-54           PUNTS Number and Average         3-40         6-54           PUNTS Number and Average         3-40         6-64           FGs - PATs Had Blocked         0-0         0-0           FGs - PATs Had Blocked         0-0         0-0           Net Punting Average         37.0         3-0           TOTAL RETURN YARDAGE (Not Including Kickoffs)         0-0         0-0           PENALTIES Number and Yards Interception Returns         3-0         0-0           No. and Yards Interception Returns         2-0         0-0           TOUCHDOWNS         2-0	TOTAL NET YARDS	327	403
NET YARDS RUSHING         78         88           Total Rushing Plays         25         26           Average gain per ushing play         3.1         3.34           Tackles for a loss-number and yards         2.5         4.13           NET YARDS PASSING         249         315           Times thrown - yards lost attempting to pass         4.36         1.12           Gross yards passing         382         327           PASS ATTEMPTS-COMPLETIONS-HAD INTERCEPTED         39.28.0         33.27           Avg gain per pass play (in.c# thrown passing)         5.8         9.3           KICKOFFS Number-In End Zone-Touchbacks         4.3-2         6-54           PUNTS Number and Average         3.40.7         2.40.5           Had Blocked         0.0         0           FGs - PATS Had Blocked         0.0         0           No. and Yards Punt Returns         0.0         0           No. and Yards Returns         2.3         2.5           No. and Yards Interception Returns         2.3         3.3           No. and Yards Interception Returns         2.3         3.3           FUMBLES Number and Lost         2.0         4           FUMBLES Number and Lost         2.0         4	Total Offensive Plays (inc. times thrown passing)	68	60
Total Rushing Plays         26         28           Average gain per rushing play         3.1         3.4           Tackles for a loss-number and yards         2.6         4.13           NET YARDS PASSING         249         3.15           Times thrown - yards lost attempting to pass         4.36         1.12           Gross yards passing         285         327           PASS ATTEMPTS-COMPLETIONS-HAD INTERCEPTED         39-28         3.27           Avg gain per pass play (in# thrown passing)         5.8         9.33           KICKOFFS Number-In End Zone-Touchbacks         4.3-2         6-54           PUNTS Number and Average         3-40.7         2-40.5           Had Blocked         0.0         0           FGS - PATS Had Blocked         0.0         0           FGS - PATS Had Blocked         0.0         0           No. and Yards Plate Ruturs         0.0         0           No. and Yards Plut Returns         2.0         0           No. and Yards Kickoff Returns         2.39         2-54           No. and Yards Interception Returns         0.0         0           PEMBLES Number and Lost         0.0         0           TOUCHODWYS         2.9         4           Rushin	Average gain per offensive play	4.8	6.7
Average gain per rushing play         3.1         3.4           Tackles for a loss-number and yards         2.5         4.13           NET YARDS PASSING         249         315           Times thrown - yards lost attempting to pass         4.36         1.12           Gross yards passing         285         327           PASS ATTEMPTS-COMPLETIONS-HAD INTERCEPTED         39-28-0         33-27-0           Ayg gain per pass play (inc.# thrown passing)         5.8         9.3           KICKOFFS Number-in End Zone-Touchbacks         4.3-2         6-54           PUNTS Number and Average         34.07         2-40.5           Had Blocked         0-0         0           FGS - PATs Had Blocked         0-0         0           Net Punting Average         37.0         30.5           TOTAL RETURN YARDAGE (Not Including Kickoffs)         30         11           No. and Yards Punt Returns         0-0         1-11           No. and Yards Interception Returns         0-0         0           No. and Yards Interception Returns         0-0         0           PUMBLES Number and Lost         0-0         0           TOUCHDOWNS         2         0           Rushing         0-0         0	NET YARDS RUSHING	78	88
Tackles for a loss-number and yards         2-5         4-13           NET YARDS PASSING         249         315           Times thrown - yards lost attempting to pass         4-36         1-12           Gross yards passing         285         3227-           PASS ATTEMPTS-COMPLETIONS-HAD INTERCEPTED         39-28-0         33-27-0           Avg gain per pass play (inc.# thrown passing)         5.8         9.3           KICKOFFS Number-In End Zone-Touchbacks         4-3-2         6-5-4           PUNTS Number and Average         30.0         2-0.5           Had Blocked         0-0         0           Met Punting Average         37.0         30.5           TOTAL RETURN YARDAGE (Not Including Kickoffs)         0         1.1           No. and Yards Punt Returns         0         1.1           No. and Yards kickoff Returns         2.39         2-54           No. and Yards Interception Returns         0         0           PENALTIES Number and Lost         0.0         0           TOUCHDOWNS         2         0           Rushing         2         0           Passing         1         1           EXTRA POINTS Made-Attempts         1-2         3-4           Kicking Made-Attempt	Total Rushing Plays	25	26
NET YARDS PASSING         249         315           Times thrown - yards lost attempting to pass         4-36         1-12           Gross yards passing         285         327           PASS ATTEMPTS-COMPLETIONS-HAD INTERCEPTED         39-28-0         32-27           Avg gain per pass play (inc.# thrown passing)         5.8         9.3           KICKOFFS Number-in End Zone-Touchbacks         4-3-2         6-5-4           PUNTS Number and Average         3-40.7         2-40.5           Had Blocked         0         0         0           FGS - PATS Had Blocked         0         0         0           Net Punting Average         37.0         30.5         0           FGS - PATS Had Blocked         0         0         0           Net Punting Average         37.0         0         0           No. and Yards Number and Kickoff Returns         0         0         11           No. and Yards Interception Returns         0         0         0           PENALTIES Number and Yards         3-23         3-3         0           FUMBLES Number and Yards         3-2         4         0           TOUCHDOWNS         2         4         0         0           Rushing	Average gain per rushing play	3.1	3.4
Times thrown - yards lost attempting to pass         4-36         1-12           Gross yards passing         285         327           PASS ATTEMPTS-COMPLETIONS-HAD INTERCEPTED         39-26-0         33-27-0           Avg gain per pass play (inc.# thrown passing)         5.8         9.3           KICKOFFS Number-in End Zone-Touchbacks         4-3-2         6-5-4           PUNTS Number and Average         3-40.7         2-40.5           Had Blocked         0         0         0           FGS - PATS Had Blocked         0         0         0           Net Punting Average         37.0         30.5         0           TOTAL RETURN YARDAGE (Not Including Kickoffs)         0         1-11           No. and Yards Kickoff Returns         0         0         0           No. and Yards Interception Returns         0         0         0           PENALTIES Number and Yards         3-23         3-30         0           FUNDELES Number and Vards         3-23         3-30         0         0           TOUCHDOWNS         2         0         0         0         0         0         0         0         0         0         0         0         0         0         0         0         0<	Tackles for a loss-number and yards	2-5	4-13
Gross yards passing         285         327           PASS ATTEMPTS-COMPLETIONS-HAD INTERCEPTED         39-28-0         33-27-0           Avg gain per pass play (inc.# thrown passing)         5.8         9.3           KICKOFFS Number-in End Zone-Touchbacks         4-3-2         6-5-4           PUNTS Number and Average         34.07         2-40.5           Had Blocked         0-0         0           FGS - PATS Had Blocked         0-0         0           Net Punting Average         37.0         30.5           TOTAL RETURN YARDAGE (Not including Kickoffs)         0         11           No. and Yards but kckoff Returns         0-0         1-11           No. and Yards liketoff Returns         0-0         0-0           PENALTIES Number and Yards         3-23         3-30           FUMBLES Number and Yards         3-2         3-3           FUMBLES Number and Lost         0         0         0-0           TOUCHDOWNS         2         0         0           Rushing         2         3         3-2           Passing         1         1-1         1-1           EXTRA POINTS Made-Attempts         1-1         1-1         1-1           Kicking Made-Attempts         1-1	NET YARDS PASSING	249	315
PASS ATTEMPTS-COMPLETIONS-HAD INTERCEPTED         39-28-0         33-27-0           Avg gain per pass play (inc.# thrown passing)         5.8         9.3           KICKOFFS Number-In End Zone-Touchbacks         4-3-2         6-5-4           PUNTS Number and Average         3-40.7         2-40.5           Had Blocked         0         0           FGS - PATS Had Blocked         0-0         0           Net Punting Average         37.0         30.5           TOTAL RETURN YARDAGE (Not Including Kickoffs)         0         11           No. and Yards Punt Returns         0-0         0           No. and Yards Interception Returns         0-0         0           No. and Yards Interception Returns         0-0         0           FUMBLES Number and Yards         3-3         3-3           FUMBLES Number and Lost         0-0         0           TOUCHDOWNS         2         4           Rushing         2         4           Passing         1-2         3-4           EXTRA POINTS Made-Attempts         1-2         3-4           FIELD GOALS Made-Attempts         1-1         1-1           RED ZONE EFFICIENCY         2-3-67%         3-4-75%           GOAL TO GO EFFICIENCY	Times thrown - yards lost attempting to pass	4-36	1-12
Avg gain per pass play (inc.# thrown passing)         5.8         9.3           KICKOFFS Number-In End Zone-Touchbacks         4.3-2         6.5-4           PUNTS Number and Average         3.40.7         2.40.5           Had Blocked         0         0           FGS - PATS Had Blocked         0.0         0           Net Punting Average         37.0         30.5           TOTAL RETURN YARDAGE (Not Including Kickoffs)         0         11           No. and Yards Punt Returns         0-0         0-11           No. and Yards Interception Returns         0-0         0-0           PENALTIES Number and Yards         3-23         3-30           FUMBLES Number and Lost         0-0         0-0           TOUCHDOWNS         2         4           Rushing         2         0           Passing         1         1-2           EXTRA POINTS Made-Attempts         1-2         3-4           Kicking Made-Attempts         1-1         1-1           Kicking Made-Attempts         1-1         1-1           RED ZONE EFFICIENCY         2-3-67%         3-4-75%           GOAL TO GO EFFICIENCY         2-3-67%         2-3-67%           SAFETIES         3-0         3-3-67 </td <td>Gross yards passing</td> <td>285</td> <td>327</td>	Gross yards passing	285	327
KICKOFFS Number-In End Zone-Touchbacks         4-3-2         6-5-4           PUNTS Number and Average         3-40.7         2-40.5           Had Blocked         0         0           FGS - PATS Had Blocked         0-0         0           Net Punting Average         37.0         30.5           TOTAL RETURN YARDAGE (Not Including Kickoffs)         0         11           No. and Yards Punt Returns         0-0         1-11           No. and Yards Kickoff Returns         0-0         0-0           No. and Yards Interception Returns         0-0         0-0           PENALTIES Number and Yards         3-23         3-30           FUMBLES Number and Lost         0-0         0-0           TOUCHDOWNS         2         0           Rushing         2         0           Passing         1-2         3-4           EXTRA POINTS Made-Attempts         1-2         3-4           Kicking Made-Attempts         1-1         1-1           RED ZONE EFFICIENCY         2-3-67%         3-4-75%           GOAL TO GO EFFICIENCY         2-3-67%         3-3-67%           SAFETIES         0         0           FINAL SCORE         16         3-3	PASS ATTEMPTS-COMPLETIONS-HAD INTERCEPTED	39-28-0	33-27-0
PUNTS Number and Average         340.7         240.5           Had Blocked         0         0           FGS - PATS Had Blocked         0-0         0           Net Punting Average         37.0         30.5           TOTAL RETURN YARDAGE (Not Including Kickoffs)         0         11           No. and Yards Punt Returns         0-0         1-11           No. and Yards Kickoff Returns         2-39         2-54           No. and Yards Interception Returns         0-0         0-0           PENALTIES Number and Yards         3-23         3-30           FUMBLES Number and Lost         0-0         0-0           TOUCHDOWNS         2         4           Rushing         2         0           Passing         1-2         3-4           EXTRA POINTS Made-Attempts         1-2         3-4           Kicking Made-Attempts         1-2         3-4           FIELD GOALS Made-Attempts         1-1         1-1           RED ZONE EFFICIENCY         2-3-67%         3-4-75%           GOAL TO GO EFFICIENCY         2-3-67%         3-2-3-67%           SAFETIES         0         0           FINAL SCORE         1-6         3-6	Avg gain per pass play (inc.# thrown passing)	5.8	9.3
Had Blocked         0         0           FGs - PATs Had Blocked         0-0         0-0           Net Punting Average         37.0         30.5           TOTAL RETURN YARDAGE (Not Including Kickoffs)         0         11           No. and Yards Punt Returns         0-0         1-11           No. and Yards Kickoff Returns         2-39         2-54           No. and Yards Interception Returns         0-0         0-0           PENALTIES Number and Yards         3-23         3-30           FUMBLES Number and Lost         0-0         0-0           TOUCHDOWNS         2         4           Rushing         2         0           Passing         0         4           EXTRA POINTS Made-Attempts         1-2         3-4           Kicking Made-Attempts         1-2         3-4           FIELD GOALS Made-Attempts         1-1         1-1           RED ZONE EFFICIENCY         2-3-67%         3-4-75%           GOAL TO GO EFFICIENCY         2-3-67%         2-3-67%           SAFETIES         0         0           FINAL SCORE         16         3-0	KICKOFFS Number-In End Zone-Touchbacks	4-3-2	6-5-4
FGs - PATs Had Blocked         0-0         0-0           Net Punting Average         37.0         30.5           TOTAL RETURN YARDAGE (Not Including Kickoffs)         0         11           No. and Yards Punt Returns         0-0         1-11           No. and Yards Kickoff Returns         2-39         2-54           No. and Yards Interception Returns         0-0         0-0           PENALTIES Number and Yards         3-23         3-30           FUMBLES Number and Lost         0-0         0-0           TOUCHDOWNS         2         4           Rushing         2         0           Passing         0         4           EXTRA POINTS Made-Attempts         1-2         3-4           Kicking Made-Attempts         1-1         1-1         1-1           RED ZONE EFFICIENCY         2-3-67%         3-4-75%           GOAL TO GO EFFICIENCY         2-3-67%         2-3-67%           SAFETIES         0         0           FINAL SCORE         16         3-0	PUNTS Number and Average	3-40.7	2-40.5
Net Punting Average         37.0         30.5           TOTAL RETURN YARDAGE (Not Including Kickoffs)         0         11           No. and Yards Punt Returns         0-0         1-11           No. and Yards Kickoff Returns         2-39         2-54           No. and Yards Interception Returns         0-0         0-0           PENALTIES Number and Yards         3-23         3-30           FUMBLES Number and Lost         0-0         0-0           TOUCHDOWNS         2         4           Rushing         2         0           Passing         0         4           EXTRA POINTS Made-Attempts         1-2         3-4           Kicking Made-Attempts         1-1         1-1           FIELD GOALS Made-Attempts         1-1         1-1           RED ZONE EFFICIENCY         2-3-67%         3-4-75%           GOAL TO GO EFFICIENCY         2-3-67%         2-3-67%           SAFETIES         0         0           FINAL SCORE         16         3-0	Had Blocked	0	0
TOTAL RETURN YARDAGE (Not Including Kickoffs)         0         11           No. and Yards Punt Returns         0-0         1-11           No. and Yards Kickoff Returns         2-39         2-54           No. and Yards Interception Returns         0-0         0-0           PENALTIES Number and Yards         3-23         3-30           FUMBLES Number and Lost         0-0         0-0           TOUCHDOWNS         2         4           Rushing         2         0           Passing         0         4           EXTRA POINTS Made-Attempts         1-2         3-4           Kicking Made-Attempts         1-2         3-4           Kicking Made-Attempts         1-1         1-1           RED ZONE EFFICIENCY         2-3-67%         3-4-75%           GOAL TO GO EFFICIENCY         2-3-67%         2-3-67%           SAFETIES         0         0           FINAL SCORE         16         3-0	FGs - PATs Had Blocked	0-0	0-0
No. and Yards Punt Returns         0-0         1-11           No. and Yards Kickoff Returns         2-39         2-54           No. and Yards Interception Returns         0-0         0-0           PENALTIES Number and Yards         3-23         3-30           FUMBLES Number and Lost         0-0         0-0           TOUCHDOWNS         2         4           Rushing         2         0           PASSING         0         4           EXTRA POINTS Made-Attempts         1-2         3-4           Kicking Made-Attempts         1-2         3-4           FIELD GOALS Made-Attempts         1-1         1-1           RED ZONE EFFICIENCY         2-3-67%         3-4-75%           GOAL TO GO EFFICIENCY         2-3-67%         2-3-67%           SAFETIES         0         0           FINAL SCORE         16         3-0	Net Punting Average	37.0	30.5
No. and Yards Kickoff Returns         2-39         2-54           No. and Yards Interception Returns         0-0         0-0           PENALTIES Number and Yards         3-23         3-30           FUMBLES Number and Lost         0-0         0-0           TOUCHDOWNS         2         4           Rushing         2         0           Passing         0         4           EXTRA POINTS Made-Attempts         1-2         3-4           Kicking Made-Attempts         1-1         1-1           FIELD GOALS Made-Attempts         1-1         1-1           RED ZONE EFFICIENCY         2-3-67%         3-4-75%           GOAL TO GO EFFICIENCY         2-3-67%         2-3-67%           SAFETIES         0         0           FINAL SCORE         16         3-0	TOTAL RETURN YARDAGE (Not Including Kickoffs)	0	11
No. and Yards Interception Returns         0-0         0-0           PENALTIES Number and Yards         3-23         3-30           FUMBLES Number and Lost         0-0         0-0           TOUCHDOWNS         2         4           Rushing         2         0           Passing         0         4           EXTRA POINTS Made-Attempts         1-2         3-4           Kicking Made-Attempts         1-1         1-1           RED ZONE EFFICIENCY         2-3-67%         3-4-75%           GOAL TO GO EFFICIENCY         2-3-67%         2-3-67%           SAFETIES         0         0           FINAL SCORE         16         3-0	No. and Yards Punt Returns	0-0	1-11
PENALTIES Number and Yards         3-23         3-30           FUMBLES Number and Lost         0-0         0-0           TOUCHDOWNS         2         4           Rushing         2         0           Passing         0         4           EXTRA POINTS Made-Attempts         1-2         3-4           Kicking Made-Attempts         1-2         3-4           FIELD GOALS Made-Attempts         1-1         1-1           RED ZONE EFFICIENCY         2-3-67%         3-4-75%           GOAL TO GO EFFICIENCY         2-3-67%         2-3-67%           SAFETIES         0         0           FINAL SCORE         16         30	No. and Yards Kickoff Returns	2-39	2-54
FUMBLES Number and Lost         0-0         0-0           TOUCHDOWNS         2         4           Rushing         2         0           Passing         0         4           EXTRA POINTS Made-Attempts         1-2         3-4           Kicking Made-Attempts         1-2         3-4           FIELD GOALS Made-Attempts         1-1         1-1           RED ZONE EFFICIENCY         2-3-67%         3-4-75%           GOAL TO GO EFFICIENCY         2-3-67%         2-3-67%           SAFETIES         0         0           FINAL SCORE         16         30	No. and Yards Interception Returns	0-0	0-0
TOUCHDOWNS         2         4           Rushing         2         0           Passing         0         4           EXTRA POINTS Made-Attempts         1-2         3-4           Kicking Made-Attempts         1-2         3-4           FIELD GOALS Made-Attempts         1-1         1-1           RED ZONE EFFICIENCY         2-3-67%         3-4-75%           GOAL TO GO EFFICIENCY         2-3-67%         2-3-67%           SAFETIES         0         0           FINAL SCORE         16         30	PENALTIES Number and Yards	3-23	3-30
Rushing         2         0           Passing         0         4           EXTRA POINTS Made-Attempts         1-2         3-4           Kicking Made-Attempts         1-2         3-4           FIELD GOALS Made-Attempts         1-1         1-1           RED ZONE EFFICIENCY         2-3-67%         3-4-75%           GOAL TO GO EFFICIENCY         2-3-67%         2-3-67%           SAFETIES         0         0           FINAL SCORE         16         30	FUMBLES Number and Lost	0-0	0-0
Passing         0         4           EXTRA POINTS Made-Attempts         1-2         3-4           Kicking Made-Attempts         1-2         3-4           FIELD GOALS Made-Attempts         1-1         1-1           RED ZONE EFFICIENCY         2-3-67%         3-4-75%           GOAL TO GO EFFICIENCY         2-3-67%         2-3-67%           SAFETIES         0         0           FINAL SCORE         16         30	TOUCHDOWNS	2	4
EXTRA POINTS Made-Attempts         1-2         3-4           Kicking Made-Attempts         1-2         3-4           FIELD GOALS Made-Attempts         1-1         1-1           RED ZONE EFFICIENCY         2-3-67%         3-4-75%           GOAL TO GO EFFICIENCY         2-3-67%         2-3-67%           SAFETIES         0         0           FINAL SCORE         16         30	Rushing	2	0
Kicking Made-Attempts         1-2         3-4           FIELD GOALS Made-Attempts         1-1         1-1           RED ZONE EFFICIENCY         2-3-67%         3-4-75%           GOAL TO GO EFFICIENCY         2-3-67%         2-3-67%           SAFETIES         0         0           FINAL SCORE         16         30	Passing	0	4
FIELD GOALS Made-Attempts         1-1         1-1           RED ZONE EFFICIENCY         2-3-67%         3-4-75%           GOAL TO GO EFFICIENCY         2-3-67%         2-3-67%           SAFETIES         0         0           FINAL SCORE         16         30	EXTRA POINTS Made-Attempts	1-2	3-4
RED ZONE EFFICIENCY         2-3-67%         3-4-75%           GOAL TO GO EFFICIENCY         2-3-67%         2-3-67%           SAFETIES         0         0           FINAL SCORE         16         30	Kicking Made-Attempts	1-2	3-4
GOAL TO GO EFFICIENCY         2-3-67%         2-3-67%           SAFETIES         0         0           FINAL SCORE         16         30	FIELD GOALS Made-Attempts	1-1	1-1
SAFETIES         0         0           FINAL SCORE         16         30	RED ZONE EFFICIENCY	2-3-67%	3-4-75%
FINAL SCORE 16 30	GOAL TO GO EFFICIENCY	2-3-67%	2-3-67%
	SAFETIES	0	0
TIME OF POSSESSION         30:22         29:38	FINAL SCORE	16	30
	TIME OF POSSESSION	30:22	29:38

### **Ball Possession And Drive Chart**

#### Atlanta Falcons

#	Time Recd	Time Lost		How Ball Obtained	Drive Began	# Play	Yds Gain	Yds Pen	Net Yds	1st Down	Last Scrm	How Given Up
1	15:00	13:33	1:27	Kickoff	ATL 25	3	4	0	4	0	ATL 29	Punt
2	10:01	9:05		Kickoff	ATL 25	3	4	0	4	0	ATL 29	Punt
3	3:14	7:38		Downs	ATL 1	20	94	0	94	6	* GB 5	Field Goal
4	2:28	1:37	0:51	Kickoff	ATL 25	3	-5	0	-5	0	ATL 20	Punt
5	0:46	0:00	0:46	Kickoff	ATL 32	3	11	0	11	1	GB 49	End of Half
6	11:42	7:20	4:22	Punt	ATL 33	8	62	5	67	5	* GB 5	Touchdown
7	5:18	12:52	7:26	Kickoff	ATL 25	13	64	11	75	6	* GB 3	Touchdown
8	5:55	3:38	2:17	Kickoff	ATL 25	8	49	0	49	3	GB 26	Downs
9	1:46	0:05	1:41	Punt	ATL 20	8	44	0	44	3	GB 36	Downs

(211) Average ATL 23

#### Green Bay Packers

٠.	ccii buy	i acker	•									
#	Time Recd	Time Lost		How Ball Obtained	Drive Began	# Play	Yds Gain	Yds Pen	Net Yds	1st Down	Last Scrm	How Given Up
1	13:33	10:01	3:32	Punt	GB 27	7	73	0	73	4	* ATL 6	Touchdown
2	9:05	3:14	5:51	Punt	GB 34	9	65	0	65	2	* ATL 1	Downs
3	7:38	2:28	5:10	Kickoff	GB 25	11	75	0	75	5	* ATL 19	Touchdown
4	1:37	0:46	0:51	Punt	50	7	60	-10	50	3	* ATL 8	Touchdown
5	15:00	11:42	3:18	Kickoff	GB 21	6	9	0	9	1	GB 30	Punt
6	7:20	5:18	2:02	Kickoff	GB 49	4	51	0	51	2	ATL 21	Touchdown
7	12:52	5:55	6:57	Kickoff	GB 25	10	41	4	45	4	ATL 30	Field Goal
8	3:38	1:46	1:52	Downs	GB 26	6	30	0	30	1	ATL 44	Punt
9	0:05	0:00	0:05	Downs	GB 36	1	-1	0	-1	0	GB 36	End of Game

(293) Average GB 33

<sup>\*</sup> inside opponent's 20

Time of	Possession by Quarter	1st	2nd	3rd	4th	ОТ	Total
Visitor	Atlanta Falcons	5:37	8:59	9:40	6:06		30:22
Home	Green Bay Packers	9:23	6:01	5:20	8:54		29:38

Kickoff Drive No.-Start Average Falcons: 6 - ATL 26 Packers: 4 - GB 30

### **Final Defensive Statistics**

Atlanta Falcons			R	egular	Defens	ive Pl		Special Teams							Misc					
	TKL	AST	сомв	SK	/ YDS	TFL	Q	IN	PD	FF	FR	TKL	AST	FF	FR	BL	TKL	AST	FF	FR
D.Jones	6	2	8	0	0	1	0	0	0	0	0	0	0	0	0	0	0	0	0	0
F.Oluokun	5	3	8	0	0	0	0	0	0	0	0	0	0	0	0	0	0	0	0	0
K.Sheffield	6	0	6	0	0	0	0	0	1	0	0	0	0	0	0	0	0	0	0	0
J.Carter	4	1	5	0	0	0	0	0	0	0	0	0	0	0	0	0	0	0	0	0
D.Kazee	3	2	5	0	0	0	0	0	0	0	0	0	0	0	0	0	0	0	0	0
I.Oliver	3	1	4	0	0	0	0	0	0	0	0	0	0	0	0	0	0	0	0	0
S.Means	3	1	4	0	0	0	0	0	0	0	0	0	0	0	0	0	0	0	0	0
G.Jarrett	3	1	4	0	0	1	0	0	0	0	0	0	0	0	0	0	0	0	0	0
J.Hawkins	2	2	4	0	0	0	0	0	0	0	0	1	0	0	0	0	0	0	0	0
C.Harris	2	0	2	1	12	1	1	0	0	0	0	0	0	0	0	0	0	0	0	0
M.Walker	2	0	2	0	0	0	0	0	0	0	0	0	0	0	0	0	0	0	0	0
S.Neasman	2	0	2	0	0	1	0	0	0	0	0	0	0	0	0	0	0	0	0	0
D.Fowler	1	1	2	0	0	1	0	0	0	0	0	0	0	0	0	0	0	0	0	0
T.Davison	1	0	1	0	0	0	0	0	0	0	0	0	0	0	0	0	0	0	0	0
J.Cominsky	1	0	1	0	0	1	0	0	0	0	0	0	0	0	0	0	0	0	0	0
A.Bailey	0	1	1	0	0	0	0	0	0	0	0	0	0	0	0	0	0	0	0	0
J.Miller	0	0	0	0	0	0	0	0	0	0	0	1	0	0	0	0	0	0	0	0
C.Blake	0	0	0	0	0	0	0	0	0	0	0	1	0	0	0	0	0	0	0	0
Total	44	15	59	1	12	6	1	0	1	0	0	3	0	0	0	0	0	0	0	0

TKL = Tackle AST = Assist COMB = Combined QH=QB Hit IN = Interception PD = Pass Defense FF = Forced Fumble FR = Fumble Recovery

Green Bay Packers			R	egular	Defens	ive Pla	ays					S	pecial		Misc					
	TKL	AST	СОМВ	SK	/ YDS	TFL	QН	IN	PD	FF	FR	TKL	AST	FF	FR	BL	TKL	AST	FF	FR
Z.Smith	6	2	8	3	25	4	5	0	0	0	0	0	0	0	0	0	0	0	0	0
T.Summers	6	1	7	0	0	0	0	0	0	0	0	0	0	0	0	0	0	0	0	0
R.Greene	4	3	7	1	11	1	1	0	0	0	0	1	0	0	0	0	0	0	0	0
D.Savage	5	1	6	0	0	1	0	0	1	0	0	0	0	0	0	0	0	0	0	0
K.Barnes	4	2	6	0	0	0	0	0	0	0	0	0	0	0	0	0	0	0	0	0
J.Alexander	4	2	6	0	0	0	0	0	0	0	0	0	0	0	0	0	0	0	0	0
W.Redmond	3	2	5	0	0	0	0	0	0	0	0	0	0	0	0	0	0	0	0	0
A.Amos	4	0	4	0	0	0	1	0	1	0	0	0	0	0	0	0	0	0	0	0
T.Lancaster	1	3	4	0	0	0	0	0	0	0	0	0	0	0	0	0	0	0	0	0
K.Keke	3	0	3	0	0	0	0	0	0	0	0	0	0	0	0	0	0	0	0	0
K.King	2	1	3	0	0	0	0	0	0	0	0	0	0	0	0	0	0	0	0	0
P.Smith	2	0	2	0	0	0	0	0	0	0	0	0	0	0	0	0	0	0	0	0
J.Jackson	2	0	2	0	0	0	0	0	0	0	0	0	0	0	0	0	0	0	0	0
K.Hollman	1	0	1	0	0	0	0	0	2	0	0	0	0	0	0	0	0	0	0	0
C.Sullivan	0	1	1	0	0	0	0	0	0	0	0	0	0	0	0	0	0	0	0	0
D.Lowry	0	1	1	0	0	0	0	0	0	0	0	0	0	0	0	0	0	0	0	0
B.Winn	0	1	1	0	0	0	0	0	0	0	0	0	0	0	0	0	0	0	0	0
M.Adams	0	1	1	0	0	0	0	0	0	0	0	0	0	0	0	0	0	0	0	0
V.Scott	0	0	0	0	0	0	0	0	0	0	0	1	0	0	0	0	0	0	0	0
Total	47	21	68	4	36	6	7	0	4	0	0	2	0	0	0	0	0	0	0	0

### **First Half Summary**

	PERIOD SCORES		TIME OF POSSESSION
Falcons	0 3 = 3	Falcons	14:36
Packers	7 13 = 20	Packers	15:24

			Scotting Flays		
Team	Qtr	Time	Play Description (Extra Point) (Drive Info)	Visitor	Home
Packers	1	10:01	A.Jones 6 yd. pass from A.Rodgers (M.Crosby kick) (7-73, 3:32)	0	7
Falcons	2	7:38	E.Fry 23 yd. Field Goal (20-94,10:36)	3	7
Packers	2	2:28	R.Tonyan 19 yd. pass from A.Rodgers (kick failed, wl) (11-75, 5:10)	3	13
Packers	2	0:46	R.Tonyan 8 yd. pass from A.Rodgers (M.Crosby kick) (7-50, 0:51)	3	20

Average Drive Start	ATL 22	GB 34
Red Zone Efficiency	0-1-0%	3-4-75%
Fumbles-Number and Lost	0 - 0	0 - 0
Penalties-Number and Yards	0 - 0	1 - 10
Punts-Number and Average	3 - 40.7	0 - 0
Pass Attempts-Completions-Had Intercepted	16 - 11 - 0	22 - 18 - 0
Times thrown-yards lost attempting to pass	2-19	0-0
Gross Yards Passing	98	228
NET YARDS PASSING	79	228
NET YARDS RUSHING	29	45
Total Offensive Plays	31	34
TOTAL NET YARDS	108	273
THIRD DOWN EFFICIENCY	1-7-14%	3-5-60%
First Downs Rushing-Passing-by Penalty	3 - 4 - 0	2 - 12 - 0
TOTAL FIRST DOWNS	7	14
	Atlanta Falcons	Green Bay Packers

/trolugo 2 o otalit																	
	-	Atlanta	Falcon	ıs				Green Bay Packers									
RUSHING			ATT	YDS	AV	G	LG	TD	RUSHING			ATT	YDS	ΑV	G	LG	TD
T.Gurley			9	22	2.	4	8	0	A.Jones			7	38	5.	4	23	С
M.Ryan			1	6	6.	0	6	0	J.Williams			4	4	1.	0	5	(
B.Hill			2	3	1.	5	2	0	A.Dillon			1	3	3.	0	3	(
R.Gage			1	-2	-2.	0	-2	0									
Total			13	29	2.	2	8	0	Total			12	45	3.	8	23	(
PASSING	ATT	СМР	YDS	SK/YD	TD	LG	IN	RT	PASSING	ATT	СМР	YDS	SK/YD	TD	LG	IN	RT
M.Ryan	16	11	98	2/19	0	19	0	84.9	A.Rodgers	22	18	228	0/0	3	29	0	149.4
Total	16	11	98	2/19	0	19	0	84.9	Total	22	18	228	0/0	3	29	0	149.4
PASS RECEIVING		TAR	REC	YDS	AV	G	LG	TD	PASS RECEIVING		TAR	REC	YDS	ΑV	G	LG	TD
J.Jones		4	4	32	8.	0	19	0	J.Williams		6	6	77	12.	8	29	C
R.Gage		3	2	22	11.	0	13	0	R.Tonyan		4	4	57	14.	.3	27	2
H.Hurst		3	2	19	9.	5	14	0	M.Valdes-Scantling		5	2	31	15.	5	17	(
O.Zaccheaus		2	2	16	8.	0	10	0	D.Shepherd		2	2	21	10.	.5	19	(
B.Hill		1	1	9	9.	0	9	0	A.Jones		2	2	14	7.	0	8	1
C.Ridley		3	0	0	0.	0	0	0	M.Taylor		1	1	20	20.	0	20	(
									T.Ervin		2	1	8	8.	0	8	C
Total		16	11	98	8.	9	19	0	Total		22	18	228	12.	7	29	3
Atlanta Falcons				Regu	ılar D	efen	sive I	Plays		Special	Teams			-	Misc		

Atlanta Falcons		Regular Defensive Plays									Special Teams									Misc			
	TKL	AST	СОМВ	SK	/ YDS	TFL	Q	IN	PD	FF	FR	TKL	AST	FF	FR	BL	TKL	AST	FF	FR			
D.Jones	5	1	6	0	0	1	0	0	0	0	0	0	0	0	0	0	0	0	0	0			
F.Oluokun	4	1	5	0	0	0	0	0	0	0	0	0	0	0	0	0	0	0	0	0			
D.Kazee	3	2	5	0	0	0	0	0	0	0	0	0	0	0	0	0	0	0	0	0			
J.Hawkins	2	2	4	0	0	0	0	0	0	0	0	1	0	0	0	0	0	0	0	0			
Total	14	6	20	0	0	1	0	0	0	0	0	1	0	0	0	0	0	0	0	0			

### **First Half Summary**

<b>Green Bay Packers</b>		Regular Defensive Plays											Special Teams							Misc				
	TKL	AST	сомв	SK	/ YDS	TFL	QН	IN	PD	FF	FR	TKL	AST	FF	FR	BL	TKL	AST	FF	FR				
K.Barnes	3	2	5	0	0	0	0	0	0	0	0	0	0	0	0	0	0	0	0	0				
J.Alexander	2	2	4	0	0	0	0	0	0	0	0	0	0	0	0	0	0	0	0	0				
W.Redmond	2	2	4	0	0	0	0	0	0	0	0	0	0	0	0	0	0	0	0	0				
Z.Smith	3	0	3	1	8	2	2	0	0	0	0	0	0	0	0	0	0	0	0	0				
Total	10	6	16	1	8	2	2	0	0	0	0	0	0	0	0	0	0	0	0	0				

#### First Ouarter Play By Play 10/5/2020 ATL wins toss, elects to Receive, and GB elects to defend the North goal. M.Crosby kicks 65 yards from GB 35 to end zone, Touchback. Atlanta Falcons at 15:00 1-10-ATL 25 (15:00) T.Gurley left guard to ATL 29 for 4 yards (K.Keke). 2-6-ATL 29 (14:29) (No Huddle) T.Gurley right guard to ATL 29 for no gain (T.Lancaster). 3-6-ATL 29 (13:46) (Shotgun) M.Ryan pass incomplete deep right to C.Ridley (D.Savage). 4-6-ATL 29 (13:41) S.Hofrichter punts 44 yards to GB 27, Center-J.Harris, fair catch by T.Ervin. Green Bay Packers at 13:33 1-10-GB 27 (13:33) (Shotgun) A.Rodgers pass incomplete deep left to M.Valdes-Scantling. 2-10-GB 27 (13:28) (Shotgun) A.Rodgers pass short middle to R.Tonyan to ATL 46 for 27 yards (J.Hawkins; D.Kazee). (12:50) (Shotgun) A.Rodgers pass short right to A.Jones to ATL 38 for 8 yards (F.Oluokun). 1-10-ATL 46 2-2-ATL 38 (12:08) A.Jones right guard to ATL 29 for 9 yards (D.Jones; D.Kazee). R2 (11:28) (Shotgun) A.Jones up the middle to ATL 6 for 23 yards (D.Kazee). 1-10-ATL 29 R3 (10:44) (Shotgun) A.Jones up the middle to ATL 6 for no gain (M.Walker). 1-6-ATL 6 2-6-ATL 6 (10:05) (Shotgun) A.Rodgers pass short left to A.Jones for 6 yards, TOUCHDOWN. P4 M.Crosby extra point is GOOD, Center-H.Bradley, Holder-J.Scott. ATL 0 GB 7, 7 plays, 73 yards, 3:32 drive, 4:59 elapsed

M.Crosby kicks 65 yards from GB 35 to end zone, Touchback.

Atlanta	Falcons	at	10:01
1-10	-ATL 25		(10

2-10-ATL 25

	3-6-ATL 29	(9:19) (Shotgun) M.Ryan pass incomplete deep middle to C.Ridley.	
	4-6-ATL 29	(9:12) S.Hofrichter punts 37 yards to GB 34, Center-J.Harris, out of bounds.	
G	reen Bay Packers a	t 9:05	
	1-10-GB 34	(9:05) (Shotgun) A.Rodgers pass short left to J.Williams to GB 43 for 9 yards (T.Davison).	
	2-1-GB 43	(8:17) (Shotgun) A.Rodgers pass deep right to J.Williams to ATL 28 for 29 yards (D.Kazee).	P5
	1-10-ATL 28	(7:34) (Shotgun) A.Jones left tackle to ATL 20 for 8 yards (I.Oliver).	
	2-2-ATL 20	(6:51) (Shotgun) A.Jones right end to ATL 25 for -5 yards (D.Jones).	
	3-7-ATL 25	(6:03) (Shotgun) A.Rodgers pass deep middle to D.Shepherd to ATL 6 for 19 yards (J.Hawkins).	P6
		Penalty on ATL-G.Jarrett, Defensive Offside, declined.	
	<u>1-6-ATL 6</u>	(5:34) R.Wagner reported in as eligible. A.Jones left tackle to ATL 3 for 3 yards (I.Oliver; J.Hawkins).	
	2-3-ATL 3	(4:49) (Shotgun) A.Jones up the middle to ATL 3 for no gain (S.Means).	
	3-3-ATL 3	(4:06) (Shotgun) A.Rodgers pass short right to D.Shepherd to ATL 1 for 2 yards (F.Oluokun).	
	4-1-ATL 1	(3:19) (Shotgun) J.Williams up the middle to ATL 1 for no gain (D.Jones).	
A	tlanta Falcons at 3:	14	
	1-10-ATL 1	(3:14) M.Ryan pass short right to J.Jones to ATL 9 for 8 yards (K.Barnes).	
	2-2-ATL 9	(2:35) M.Gono reported in as eligible. T.Gurley right guard to ATL 13 for 4 yards (D.Savage; T.Lancaster).	R1

2-10-ATL 23

	3-3-ATL 3	(4:06) (Shotgun) A.Rodgers pass short right to D.Shepherd to ATL 1 for 2 yards (F.Oluokun).	
	4-1-ATL 1	(3:19) (Shotgun) J.Williams up the middle to ATL 1 for no gain (D.Jones).	
At	lanta Falcons at 3:	14	
	1-10-ATL 1	(3:14) M.Ryan pass short right to J.Jones to ATL 9 for 8 yards (K.Barnes).	
	2-2-ATL 9	(2:35) M.Gono reported in as eligible. T.Gurley right guard to ATL 13 for 4 yards (D.Savage; T.Lancaster).	R1
	1-10-ATL 13	(2:00) T.Gurley left end pushed ob at ATL 21 for 8 yards (K.Barnes).	
	2-2-ATL 21	(1:29) T.Gurley left guard to ATL 23 for 2 yards (K.King).	R2
	1-10-ATL 23	(1:06) T.Gurley left guard to ATL 23 for no gain (P.Smith). GB-D.Savage was injured during the play.	

END OF QUARTER		Time	F	irst D	owns		Efficiencies		
	Score	Poss	R	P	X	T	3 Down	4 Down	
Atlanta Falcons	0	5:37	2	0	0	2	0/2	0/0	
Green Bay Packers	7	9:23	2	4	0	6	1/2	0/1	

(:37) (Shotgun) M.Ryan pass short right to H.Hurst to ATL 28 for 5 yards (W.Redmond).

(10:01) M.Ryan pass incomplete short left to C.Ridley [Z.Smith].

(9:56) (Shotgun) T.Gurley up the middle to ATL 29 for 4 yards (K.Barnes; C.Sullivan).

Play By Play	Second Quarter	10/5/2020
Atlanta Falcons conti		
3-5-ATL 28	(15:00) (Shotgun) M.Ryan pass short left to R.Gage to ATL 41 for 13 yards (J.Alexander).	P3
1-10-ATL 41	(14:25) M.Ryan pass short right to H.Hurst pushed ob at GB 45 for 14 yards (T.Summers).	P4
1-10-GB 45	(13:56) M.Ryan pass incomplete deep middle to H.Hurst.	
2-10-GB 45	(13:49) (Shotgun) M.Ryan pass short right to O.Zaccheaus to GB 39 for 6 yards (K.King).	
3-4-GB 39	(13:13) (Shotgun) B.Hill left guard to GB 38 for 1 yard (K.Keke, R.Greene).	
4-3-GB 38	(12:30) (Shotgun) M.Ryan pass short middle to J.Jones to GB 19 for 19 yards (W.Redmond; J.Alexander) [A.Amos].	P5
1-10-GB 19	(11:44) R.Gage left end to GB 21 for -2 yards (Z.Smith).	
2-12-GB 21	(11:05) (Shotgun) M.Ryan pass short right to J.Jones to GB 20 for 1 yard (J.Alexander; W.Redmond).	
3-11-GB 20	(10:27) (No Huddle, Shotgun) M.Ryan pass short left to R.Gage to GB 11 for 9 yards (W.Redmond).	
	Timeout #1 by GB at 09:47.	
4-2-GB 11	(9:47) (Shotgun) M.Ryan scrambles right tackle to GB 5 for 6 yards (A.Amos).	R6
<u>1-5-GB 5</u>	(9:14) T.Gurley left tackle to GB 8 for -3 yards (D.Savage).	
2-8-GB 8	(8:26) T.Gurley left guard to GB 5 for 3 yards (Z.Smith, D.Lowry).	
3-5-GB 5	(7:46) (Shotgun) M.Ryan pass incomplete short middle to R.Gage.	
4-5-GB 5	(7:41) E.Fry 23 yard field goal is GOOD, Center-J.Harris, Holder-S.Hofrichter.	
	ATL 3 GB 7, 20 plays, 94 yards, 10:36 drive, 7:22 elapsed	
E.Fry kicks 65 yards	from ATL 35 to end zone, Touchback.	
Green Bay Packers	at 7:38	
1-10-GB 25	(7:38) (Shotgun) A.Rodgers pass short middle to M.Valdes-Scantling to GB 42 for 17 yards (D.Kazee).	P7
1-10-GB 42	(6:59) (Shotgun) A.Dillon right end to GB 45 for 3 yards (J.Hawkins).	
2-7-GB 45	(6:18) (Shotgun) A.Rodgers pass short left to T.Ervin to ATL 47 for 8 yards (D.Jones).	P8
1-10-ATL 47	(5:36) (Shotgun) A.Rodgers pass incomplete short left to T.Ervin.	
2-10-ATL 47	(5:30) (Shotgun) A.Rodgers pass incomplete short left to M.Valdes-Scantling (K.Sheffield).	
3-10-ATL 47	(5:27) (Shotgun) A.Rodgers pass incomplete deep right to M.Valdes-Scantling. ATL-D.Kazee was injured during the play.	
3-10-ATL 47	Penalty on GB-L. Patrick, Offensive Holding, offsetting, enforced at ATL 47 - No Play. Penalty on ATL-I. Oliver, Defensive Holding, offsetting. (5:18) (Shogum) A. Rodgers pass short left to M. Valdes-Scantling to ATL 33 for 14 yards (K. Sheffield).	Р9
1-10-ATL 33	(4:35) J. Williams up the middle to ATL 30 for 3 yards (D.Jones, S.Means).	
2-7-ATL 30	(3:55) (Shotgun) A.Rodgers pass short left to J.Williams pushed ob at ATL 15 for 15 yards (K.Sheffield).	P10
1-10-ATL 15	(3:19) (Shotgun) J.Williams up the middle to ATL 19 for -4 yards (D.Fowler).	
2-14-ATL 19	(2:38) (Shotgun) A.Rodgers pass incomplete deep right to M.Valdes-Scantling.	
3-14-ATL 19	(2:34) (Shotgun) A.Rodgers pass deep left to R.Tonyan for 19 yards, TOUCHDOWN.	P11
	M.Crosby extra point is No Good, Wide Left, Center-H.Bradley, Holder-J.Scott.	
	ATL 3 GB 13, 11 plays, 75 yards, 5:10 drive, 12:32 elapsed	
M.Crosby kicks 65 y	ards from GB 35 to end zone, Touchback.	
Atlanta Falcons at 2		
1-10-ATL 25	(2:28) (Shotgun) B.Hill up the middle to ATL 27 for 2 yards (R.Greene, B.Winn).	
Two-Minute Warning		
2-8-ATL 27	(2:00) (Shotgun) M.Ryan pass short right to J.Jones pushed ob at ATL 31 for 4 yards (J.Alexander).	
3-4-ATL 31	(1:55) (Shotgun) M.Ryan sacked at ATL 20 for -11 yards (R.Greene).	
	Timeout #2 by GB at 01:48.	
4-15-ATL 20	(1:48) S.Hofrichter punts 41 yards to GB 39, Center-J.Harris. T.Ervin to 50 for 11 yards (J.Hawkins).	
Green Bay Packers	at 1:37	
1-10-50	(1:37) (Shotgun) J.Williams right tackle to ATL 45 for 5 yards (F.Oluokun; A.Bailey).	
	Timeout #1 by ATL at 01:31.	
2-5-ATL 45	(1:31) (Shotgun) A.Rodgers pass short right to J.Williams pushed ob at ATL 36 for 9 yards (J.Carter).	P12
1-10-ATL 36	(1:26) (Shotgun) A.Rodgers pass short right to R.Tonyan pushed ob at ATL 33 for 3 yards (F.Oluokun).	
2-7-ATL 33	(1:21) (Shotgun) A.Rodgers scrambles up the middle to ATL 30 for 3 yards (F.Oluokun).	
	PENALTY on GB-E.Jenkins, Offensive Holding, 10 yards, enforced at ATL 33 - No Play.	
2-17-ATL 43	(1:16) (Shotgun) A.Rodgers pass short middle to J.Williams pushed ob at ATL 41 for 2 yards (F.Oluokun).	

		Timeout #2 by ATL at 00:58.	
4-2-AT	L 28	(:58) (Shotgun) A.Rodgers pass short middle to M.Taylor pushed ob at ATL 8 for 20 yards (S.Neasman).	P13
1-8-AT	L 8	(:50) (Shotgun) A.Rodgers pass short middle to R.Tonyan for 8 yards, TOUCHDOWN.	P14
		M.Crosby extra point is GOOD, Center-H.Bradley, Holder-J.Scott.	

### ATL 3 GB 20, 7 plays, 50 yards, 0:51 drive, 14:14 elapsed

M.Crosby kicks 46 yards from GB 35 to ATL 19. J.Graham to ATL 32 for 13 yards (V.Scott).

### Atlanta Falcons at 0:46, (1st play from scrimmage 0:42)

1-10-ATL 32	(:42) (Shotgun) M.Ryan pass short middle to O.Zaccheaus to ATL 42 for 10 yards (K.Barnes).	P7
1-10-ATL 42	(:27) (Shotgun) M.Ryan pass short middle to B.Hill to GB 49 for 9 yards (K.King; K.Barnes).	
	T'	

Timeout #3 by ATL at 00:18.

2-1-GB 49

END OF QUARTER		Score Time Poss	First Downs				Efficiencies		
	Score		R	P	X	T	3 Down	4 Down	
Atlanta Falcons	3	8:59	1	4	0	5	1/5	2/2	
Green Ray Packers	20	6.01	0	8	0	8	2/3	1/1	

(:18) (Shotgun) M.Ryan sacked at ATL 43 for -8 yards (Z.Smith).

Play By Play	Third Quarter	10/5/2020
	re, and ATL elects to defend the South goal.	.,.,
E.Fry kicks 64 yard	s from ATL 35 to GB 1. T.Ervin to GB 21 for 20 yards (J.Miller).	
Green Bay Packer	s at 15:00, (1st play from scrimmage 14:51)	
1-10-GB 21	(14:51) (Shotgun) J.Williams left tackle to GB 23 for 2 yards (S.Means, F.Oluokun).	
2-8-GB 23	(14:08) R.Wagner reported in as eligible. A.Jones up the middle to GB 25 for 2 yards (F.Oluokun).	
3-6-GB 25	(13:46) (No Huddle) A.Rodgers pass short right to M.Valdes-Scantling pushed ob at GB 33 for 8 yards (K.Sheffield).	P15
1-10-GB 33	(13:26) (No Huddle) A.Jones left tackle to GB 30 for -3 yards (J.Cominsky, D.Fowler).	
2-13-GB 30	(12:43) (Shotgun) A.Jones left tackle to GB 30 for no gain (G.Jarrett, J.Carter).	
3-13-GB 30	(11:56) (Shotgun) A.Rodgers pass incomplete deep right to D.Shepherd.	
4-13-GB 30	(11:49) J.Scott punts 37 yards to ATL 33, Center-H.Bradley, out of bounds.	
Atlanta Falcons at	11:42	
1-10-ATL 33	(11:42) M.Ryan pass deep left to H.Hurst to GB 49 for 18 yards (D.Savage).	P8
1-10-GB 49	(11:08) M.Ryan pass deep right to O.Zaccheaus to GB 33 for 16 yards (J.Jackson) [Z.Smith].	P9
1-10-GB 33	(10:26) T.Gurley left end to GB 28 for 5 yards (D.Savage).	
2-5-GB 28	(9:54) T.Gurley up the middle to GB 23 for 5 yards (W.Redmond).	R10
1-10-GB 23	(9:15) T.Gurley up the middle to GB 23 for no gain (T.Lancaster; Z.Smith).	
2-10-GB 23	(8:30) (No Huddle, Shotgun) M.Ryan scrambles up the middle to GB 22 for 1 yard (W.Redmond).	
	PENALTY on GB-Z.Smith, Defensive Offside, 5 yards, enforced at GB 23 - No Play.	
2-5-GB 18	(8:04) M.Ryan pass incomplete short right to C.Ridley.	
3-5-GB 18	(7:59) (Shotgun) T.Gurley right end ran ob at GB 5 for 13 yards (D.Savage).	R11
1-5-GB 5	(7:25) T.Gurley left tackle for 5 yards, TOUCHDOWN.	R12
	E.Fry extra point is No Good, Wide Right, Center-J.Harris, Holder-S.Hofrichter.	
	ATL 9 GB 20, 8 plays, 67 yards, 1 penalty, 4:22 drive, 7:40 elapsed	
E.Fry kicks 65 yard	s from ATL 35 to GB 0. T.Ervin to GB 34 for 34 yards (C.Blake).	
PENALTY on ATL-	C.Blake, Face Mask (15 Yards), 15 yards, enforced at GB 34.	
Green Bay Packer	s at 7:20, (1st play from scrimmage 7:12)	
1-10-GB 49	(7:12) (Shotgun) A.Rodgers pass short right to A.Jones pushed ob at ATL 28 for 23 yards (J.Carter).	P16
1-10-ATL 28	(6:39) A.Jones right end to ATL 22 for 6 yards (M.Walker).	
2-4-ATL 22	(6:07) A.Jones up the middle to ATL 21 for 1 yard (J.Carter).	
3-3-ATL 21	(5:24) (Shotgun) A.Rodgers pass deep right to R.Tonyan for 21 yards, TOUCHDOWN.	P17
	Penalty on ATL-J.Carter, Defensive Holding, declined.	
	M.Crosby extra point is GOOD, Center-H.Bradley, Holder-J.Scott.	
	ATL 9 GB 27, 4 plays, 51 yards, 2:02 drive, 9:42 elapsed	
M.Crosby kicks 65	yards from GB 35 to end zone, Touchback.	
Atlanta Falcons at		
1-10-ATL 25	(5:18) M.Ryan pass short right to I.Smith pushed ob at ATL 31 for 6 yards (K.Barnes).	
2-4-ATL 31	(4:45) I.Smith left guard to ATL 34 for 3 yards (T.Summers).	
3-1-ATL 34	(4:14) PENALTY on ATL-J.Matthews, False Start, 4 yards, enforced at ATL 34 - No Play.	
3-5-ATL 30	(3:58) (Shotgun) M.Ryan pass short right to O.Zaccheaus to ATL 36 for 6 yards (J.Jackson).	P13
1-10-ATL 36	(3:22) M.Ryan pass short right to I.Smith to ATL 47 for 11 yards (R.Greene).	P14
1-10-ATL 47	(2:39) M.Ryan pass incomplete deep left to H.Hurst.	***
2-10-ATL 47	(2:33) (Shotgun) I.Smith right guard to ATL 47 for no gain (M.Adams; T.Lancaster).	
3-10-ATL 47	(1:48) (Shotgun) M.Ryan scrambles right end to GB 49 for 4 yards (J.Alexander).	
J-10-1112 47	Timeout #1 by GB at 01:15.	
4-6-GB 49	(1:15) (Shotgun) M.Ryan pass incomplete deep right to C.Ridley [Z.Smith].	
T-0-GD 47	Penalty on GB-J.Jackson, Defensive Pass Interference, declined.	X15
1-10-GB 34	renainy on Gb-Jackson, Dejensive rass interjerence, aecunea.  PEMALTY on GB-Z.Smith, Roughing the Passer, 15 yards, enforced at GB 49 - No Play.  (1:10) M.Ryan pass short left to K.Smith to GB 30 for 4 yards (P.Smith).	A13
2-6-GB 30	(:30) M.Ryan pass short right to O.Zaccheaus pushed ob at GB 14 for 16 yards (D.Savage).	P16

END OF QUARTER		Time	First Downs			Efficiencies			
	Score	Poss	R	P	X	T	3 Down	4 Down	
Atlanta Falcons	9	9:40	3	5	1	9	2/3	0/0	
Green Bay Packers	27	5:20	0	3	0	3	2/3	0/0	

#### Atlanta Falcons vs Green Bay Packers at Lambeau Field

Play By Play	Fourth Quarter	10/5/2020
Atlanta Falcons conti	nued.	
1-10-GB 14	(15:00) M.Ryan pass short middle to B.Hill to GB 10 for 4 yards (T.Summers, Z.Smith).	
2-6-GB 10	(14:23) B.Hill right tackle to GB 4 for 6 yards (Z.Smith).	R17
<u>1-4-GB 4</u>	(13:39) B.Hill left guard to GB 3 for 1 yard (T.Summers).	
2-3-GB 3	(12:58) (Shotgun) T.Gurley left end for 3 yards, TOUCHDOWN.	R18
	E.Fry extra point is GOOD, Center-J.Harris, Holder-S.Hofrichter.	
	ATL 16 GB 27, 13 plays, 75 yards, 1 penalty, 7:26 drive, 2:08 elapsed	
E.Fry kicks 65 yards	from ATL 35 to end zone, Touchback.	
Green Bay Packers	at 12:52	
1-10-GB 25	(12:52) R.Wagner reported in as eligible. A.Jones left tackle to GB 36 for 11 yards (G.Jarrett).	R18
1-10-GB 36	(12:10) (Shotgun) A.Rodgers pass short left to A.Jones pushed ob at GB 42 for 6 yards (I.Oliver).	
2-4-GB 42	(11:32) (Shotgun) R.Wagner reported in as eligible. A.Rodgers pass short right to M.Valdes-Scantling to GB 48 for 6 yards (K.Sheffield).	P19
	Timeout #2 by GB at 10:46.	
1-10-GB 48	(10:46) (Shotgun) J.Williams right guard to ATL 49 for 3 yards (J.Carter).	
2-7-ATL 49	(10:06) (Shotgun) A.Rodgers pass short right to J.Williams pushed ob at ATL 44 for 5 yards (C.Harris).	
3-2-ATL 44	(9:28) (Shotgun) A.Rodgers sacked at ATL 45 for -1 yards (D.Jones).	
	PENALTY on ATL-J. Carter, Defensive Holding, 4 yards, enforced at ATL 44 - No Play.	X20
1-10-ATL 40	(8:55) (Shotgun) A.Jones up the middle to ATL 28 for 12 yards (D.Jones).	R21
1-10-ATL 28	(8:09) (Shotgun) A.Rodgers pass short right to A.Jones to ATL 31 for -3 yards (G.Jarrett).	
2-13-ATL 31	(7:24) (Shotgun) A.Rodgers sacked at ATL 43 for -12 yards (C.Harris).	
3-25-ATL 43	(6:40) (Shotgun) A.Rodgers pass short middle to J.Williams to ATL 30 for 13 yards (F.Oluokun; D.Jones).	
4-12-ATL 30	(5:59) M.Crosby 48 yard field goal is GOOD, Center-H.Bradley, Holder-J.Scott.	
	ATL 16 GB 30, 10 plays, 45 yards, 1 penalty, 6:57 drive, 9:05 elapsed	
M.Crosby kicks 66 ya	ards from GB 35 to ATL -1. B.Powell to ATL 25 for 26 yards (R.Greene).	'
Atlanta Falcons at 5	:55, (1st play from scrimmage 5:50)	
1-10-ATL 25	(5:50) M.Ryan pass short right to T.Gurley pushed ob at ATL 31 for 6 yards (T.Summers).	
2-4-ATL 31	(5:28) M.Ryan pass short middle to O.Zaccheaus to ATL 44 for 13 yards (R.Greene).	P19
1-10-ATL 44	(5:04) (No Huddle, Shotgun) M.Ryan pass short middle to O.Zaccheaus to GB 45 for 11 yards (A.Amos).	P20
1-10-GB 45	(4:42) (No Huddle, Shotgun) M.Ryan pass deep right to C.Blake pushed ob at GB 26 for 19 yards (A.Amos).	P21
1-10-GB 26	(4:37) T.Gurley left end pushed ob at GB 22 for 4 yards (K.Keke). GB-W.Redmond was injured during the play.	
2-6-GB 22	(4:30) M.Ryan pass incomplete deep middle to C.Blake.	
3-6-GB 22	(4:26) (Shotgun) M.Ryan sacked at GB 26 for -4 yards (Z.Smith).	
4-10-GB 26	(3:44) (Shotgun) M.Ryan pass incomplete deep middle to C.Ridley (A.Amos).	
Green Bay Packers	at 3:38	
1-10-GB 26	(3:38) A.Jones right end to GB 30 for 4 yards (I.Oliver).	
	Timeout #1 by ATL at 03:33.	
2-6-GB 30	(3:33) A.Rodgers scrambles left end to GB 35 for 5 yards (K.Sheffield).	
	Timeout #2 by ATL at 03:24.	
3-1-GB 35	(3:24) A.Rodgers pass short left to R.Tonyan to ATL 45 for 20 yards (K.Sheffield).	P22
	Timeout #3 by ATL at 03:16.	
1-10-ATL 45	(3:16) R.Wagner reported in as eligible. J.Williams left tackle to ATL 46 for -1 yards (S.Neasman, G.Jarrett).	
2-11-ATL 46	(2:32) J.Williams right tackle to ATL 44 for 2 yards (S.Means).	
Two-Minute Warning	!	
3-9-ATL 44	(2:00) A.Rodgers pass incomplete deep right to M.Valdes-Scantling.	
	Penalty on GB-J.Sternberger, Illegal Block Above the Waist, declined.	
4-9-ATL 44	(1:53) J.Scott punts 44 yards to end zone, Center-H.Bradley, Touchback. GB-J.Deguara was injured during the play.	
Atlanta Falcons at 1	:46	
1-10-ATL 20	(1:46) (Shotgun) M.Ryan pass short middle to H.Hurst to ATL 34 for 14 yards (T.Summers, R.Greene).	P22
1-10-ATL 34	(1:27) (No Huddle, Shotgun) M.Ryan pass deep left to C.Blake to GB 45 for 21 yards (A.Amos).	P23
1-10-GB 45	(1:10) (No Huddle, Shotgun) M.Ryan pass short middle to I.Smith to GB 38 for 7 yards (T.Summers; R.Greene).	

# Atlanta Falcons vs Green Bay Packers at Lambeau Field 2-3-GB 38 (:52) (No Huddle, Shotgun) M.Ryan pass short left to C.Blake ran ob at GB 31 for 7 yards (J.Alexander).

2-3-GD 36	(.52) (No Huddle, Shotgun) W. Kyan pass short left to C. Biake fan ob at GB 51 for 7 yards (J. Alexander).
1-10-GB 31	(:48) (Shotgun) M.Ryan sacked at GB 44 for -13 yards (Z.Smith).
2-23-GB 44	(:24) (No Huddle, Shotgun) M.Ryan pass incomplete short right to O.Zaccheaus (K.Hollman).
3-23-GB 44	(:18) (Shotgun) M.Ryan pass short middle to O.Zaccheaus ran ob at GB 36 for 8 yards (K.Hollman).
4-15-GB 36	(:10) (Shotgun) M.Ryan pass incomplete short right to C.Blake (K.Hollman).

# Green Bay Packers at 0:05

1-10-GB 36 (:05) T.Boyle kneels to GB 35 for -1 yards.

END OF OUARTER Time First De

END OF QUARTER		Time		irst D	owns		Efficiencies		
	Score	Poss	R	P	X	T	3 Down	4 Down	
Atlanta Falcons	16	6:06	2	6	0	8	0/2	0/2	
Green Bay Packers	30	8:54	2	2	1	5	1/3	0/0	

# **Miscellaneous Statistics Report**

#### Atlanta Falcons vs Green Bay Packers 10/5/2020 at Lambeau Field

#### Ten Longest Plays for Atlanta Falcons

Yards	Qtr	Play Start	Play Description
21	4	1-10-ATL 34	(1:27) (No Huddle, Shotgun) M.Ryan pass deep left to C.Blake to GB 45 for 21 yards (A.Amos).
19	2	4-3-GB 38	(12:30) (Shotgun) M.Ryan pass short middle to J.Jones to GB 19 for 19 yards (W.Redmond; J.Alexander) [A.Amos].
19	4	1-10-GB 45	(4:42) (No Huddle, Shotgun) M.Ryan pass deep right to C.Blake pushed ob at GB 26 for 19 yards (A.Amos).
18	3	1-10-ATL 33	(11:42) M.Ryan pass deep left to H.Hurst to GB 49 for 18 yards (D.Savage).
16	3	1-10-GB 49	(11:08) M.Ryan pass deep right to O.Zaccheaus to GB 33 for 16 yards (J.Jackson) [Z.Smith].
16	3	2-6-GB 30	(:30) M.Ryan pass short right to O.Zaccheaus pushed ob at GB 14 for 16 yards (D.Savage).
14	2	1-10-ATL 41	(14:25) M.Ryan pass short right to H.Hurst pushed ob at GB 45 for 14 yards (T.Summers).
14	4	1-10-ATL 20	(1:46) (Shotgun) M.Ryan pass short middle to H.Hurst to ATL 34 for 14 yards (T.Summers, R.Greene).
13	2	3-5-ATL 28	(15:00) (Shotgun) M.Ryan pass short left to R.Gage to ATL 41 for 13 yards (J.Alexander).
13	3	3-5-GB 18	(7:59) (Shotgun) T.Gurley right end ran ob at GB 5 for 13 yards (D.Sayage).

# Ten Longest Plays for Green Bay Packers

**Touchdown Scoring Information** 

ATL E.Frv

GB

GB

R.Tonyan

A.Jones

Lead Changes

Yards	Qtr	Play Start	Play Description
29	1	2-1-GB 43	(8:17) (Shotgun) A.Rodgers pass deep right to J.Williams to ATL 28 for 29 yards (D.Kazee).
27	1	2-10-GB 27	(13:28) (Shotgun) A.Rodgers pass short middle to R.Tonyan to ATL 46 for 27 yards (J.Hawkins; D.Kazee).
23	1	1-10-ATL 29	(11:28) (Shotgun) A.Jones up the middle to ATL 6 for 23 yards (D.Kazee).
23	3	1-10-GB 49	(7:12) (Shotgun) A.Rodgers pass short right to A.Jones pushed ob at ATL 28 for 23 yards (J.Carter).
21	3	3-3-ATL 21	(5:24) (Shotgun) A.Rodgers pass deep right to R.Tonyan for 21 yards, TOUCHDOWN.
20	2	4-2-ATL 28	(:58) (Shotgun) A.Rodgers pass short middle to M.Taylor pushed ob at ATL 8 for 20 yards (S.Neasman).
20	4	3-1-GB 35	(3:24) A.Rodgers pass short left to R.Tonyan to ATL 45 for 20 yards (K.Sheffield).
19	1	3-7-ATL 25	(6:03) (Shotgun) A.Rodgers pass deep middle to D.Shepherd to ATL 6 for 19 yards (J.Hawkins).
19	2	3-14-ATL 19	(2:34) (Shotgun) A.Rodgers pass deep left to R.Tonyan for 19 yards, TOUCHDOWN.
17	2	1-10-GB 25	(7:38) (Shotgun) A.Rodgers pass short middle to M.Valdes-Scantling to GB 42 for 17 yards (D.Kazee).

	-								-						
VISIT	TOR Atlanta Falcons					2		0		0					
HOME Green Bay Packers						4		0		0					
Playe	r Scoring Information														
Club	Player	TD	Rush	Rec KO T	D I	Punt Int	t TD			FG	ΧP		2Pt	Sfty	F
			TD	TD		TD		TD	TD			Rush	Rec		
ATL	T.Gurley	0	2	0	0	0	0	0	0	0	0	0	0	0	

0 0

0

0

0

0 0 3 0 0 0

0 0 1

Defense Special Teams

1

0

0

0

1

0 0

0 0 0

n

0	0 0	0 0	0 0	0 1	3 0	0 0	,			
First H	alf	Second	Half		Game					
Visitor	Home	Visitor	Home		Visitor	Home				
0	17	0	18		0	18				
0	3	0	5		0	8				
0:00	11:52	0:00	14:14		0:00	26:06				
-17	0	-18	0		-18	0				
4	0	4	0		8	0				
13:09	0:00	15:46	0:00		28:55	0:00				
	0		0			0				
	First H. Visitor 0 0 0:00 -17 4	First Half Visitor Home  0 17 0 3 0:00 11:52 -17 0 4 0	First Half         Second           Visitor         Home         Visitor           0         17         0           0         3         0           0:00         11:52         0:00           -17         0         -18           4         0         4	First Half         Second Half           Visitor         Home         Visitor         Home           0         17         0         18           0         3         0         5           0:00         11:52         0:00         14:14           -17         0         -18         0           4         0         4         0           13:09         0:00         15:46         0:00	First Half         Second Half           Visitor         Home         Visitor         Home           0         17         0         18           0         3         0         5           0:00         11:52         0:00         14:14           -17         0         -18         0           4         0         4         0           13:09         0:00         15:46         0:00	First Half         Second Half         Gam           Visitor         Home         Visitor         Home         Visitor           0         17         0         18         0           0         3         0         5         0           0:00         11:52         0:00         14:14         0:00           -17         0         -18         0         -18           4         0         4         0         8           13:09         0:00         15:46         0:00         28:55	First Half         Second Half         Game           Visitor         Home         Visitor         Home         Visitor         Home           0         17         0         18         0         18           0         3         0         5         0         8           0:00         11:52         0:00         14:14         0:00         26:06           -17         0         -18         0         -18         0           4         0         4         0         8         0           13:09         0:00         15:46         0:00         28:55         0:00			

1

Points 12

4

18

6

# **Playtime Percentage**


Percent of playtime per player on offense, defense and special teams

Atlanta Falcons

Green Ray Packers

Atlanta Falcons						Green Bay Packers						
		Offense	Defense	Special Te	eams			Offense	Defense	Special	Teams	
C Lindstrom	G	70 100%		3	13%	L Patrick	G	63 100%		5	22%	
K McGary	T	70 100%		3	13%	E Jenkins	G	63 100%		5	22%	
J Matthews	Т	70 100%		3	13%	B Turner	Т	63 100%				
M Ryan	QB	70 100%				C Linsley	С	63 100%				
A Mack	С	70 100%				D Bakhtiari	Т	63 100%				
O Zaccheaus	WR	53 76%		9	39%	A Rodgers	QB	62 98%				
R Gage	WR	47 67%				M Valdes-Scantling	WR	61 97%				
H Hurst	TE	45 64%				M Taylor	WR	45 71%				
C Ridley	WR	45 64%				R Tonyan	TE	42 67%				
T Gurley	RB	38 54%				J Williams	RB	36 57%		9	39%	
J Carpenter	G	37 53%		3	13%	D Shepherd	WR	36 57%				
L Stocker	TE	33 47%		12	52%	A Jones	RB	33 52%				
M Hennessy	G	33 47%		3	13%	T Ervin	RB	23 37%		7	30%	
C Blake	WR	19 27%		13	57%	J Sternberger	TE	14 22%		4	17%	
K Smith	FB	16 23%			65%	R Wagner	G	7 11%		5	22%	
B Hill	RB	16 23%		9	39%	J Deguara	TE	7 11%		1	4%	
I Smith	RB	16 23%				J Lovett	QB	6 10%		15	65%	
J Jones	WR	15 21%				A Dillon	RB	3 5%		6	26%	
J Graham	TE	6 9%			61%	R Begelton	WR	2 3%		2	9%	
M Gono	T	1 1%			13%	T Boyle	QB	1 2%				
I Oliver	CB		63 100%		22%	A Amos	FS		70 100%	3	13%	
K Sheffield	CB		63 100%		22%	J Alexander	СВ		70 100%			
D Jones	LB		63 100%		22%	D Savage	SS		67 96%	6	26%	
F Oluokun	LB		61 97%		22%	P Smith	LB		67 96%			
G Jarrett	DT		49 78%			Z Smith	LB		64 91%			
D Fowler	DE		45 71%			T Summers	LB		52 74%	18	78%	
S Neasman	СВ		42 67%	11	48%	R Greene	FS		50 71%	12	52%	
B Wreh-Wilson	CB		39 62%		4007	D Lowry	DE		43 61%	5	22%	
M Walker	LB		32 51%		48%	W Redmond	SS		39 56%	17	74%	
J Carter	SS		31 49%		26%	K Barnes	LB		38 54%	4	17%	
T Davison J Cominsky	DT DT		30 48% 29 46%		22% 30%	T Lancaster	NT		35 50%	7	30%	
C Harris	LB		29 46%		26%	K Keke	DE		35 50%	3	13%	
J Hawkins	FS		26 41%		30%	K King	СВ		30 43%			
S Means	DE		26 41%		26%	J Jackson	СВ		28 40%	11	48%	
A Bailey	DE		23 37%		22%	J Garvin	LB		24 34%			
D Kazee	SS		21 33%		22 /0	K Hollman	СВ		12 17%	11	48%	
M Davidson	DT		15 24%		22%	V Scott	FS		11 16%	13	57%	
J Tuioti-Mariner	DE		8 13%		52%	B Winn	DE		11 16%	1	4%	
L Reynolds	LB		5 1570		65%	M Adams	DE		10 14%	8	35%	
D Abrams	CB				52%	R Ramsey	LB		8 11%	7	30%	
B Powell	WR				35%	C Sullivan	СВ		3 4%	2	9%	
J Miller	СВ				35%	O Burks	LB		2 3%	18	78%	
E Fry	K				30%	D Harris	LB			13	57%	
S Hofrichter	P				26%	M Crosby	K			11	48%	
				-		*						

J Harris	LS	6	26%	J Scott	P	7	30%
				H Bradley	LS	7	30%
				J Runyan	G	5	22%
				Y Niiman	T	5	22%





Ht: 6-1 | Wt: 215 | Born: December 24, 1992 | NFL Games Played/Started: 88/81 | Acquired: D2-14

#### AT A GLANCE ...

- » Leads the NFL in receiving TDs (42) and games with at least one TD catch (33) since 2016.
- Was named to his third consecutive Pro Bowl last season, becoming the first Green Bay WR to be honored for three straight years since Sterling Sharpe (1992-94).
- » Ranked No. 5 in the NFL in receiving yards per game (83.1) in '19, joining Falcons WR Julio Jones and Buccaneers WR Mike Evans as the only players in the league to finish in the top five in the category in both 2018 and 2019.
- » Led the team with a career-high 111 receptions in 2018, the second most in team history behind only Sharpe's 112 in 1993, for a
- career-best 1,386 yards (12.5 avg.) and a career-high 13 TDs.

  Was the only player in the NFL with 70-plus receptions and 10-plus
  TD catches each season from 2016-18. Joined Sharpe (1992-94)
  as the only players in team history to accomplish the feat in three
  straight seasons.
- » Is one of only three players in team history (WR Don Hutson, 1941-43; Sharpe, 1992-94) to register 10-plus TD catches in three straight seasons (2016-18).
- » Has posted 10 games in his career with 10-plus catches, the most in franchise history (Sharpe and WR Donald Driver, seven each).
- » Registered 431 receptions from 2014-19, the second most in franchise history by a player in his first six NFL seasons behind only Sharpe (501).

2020 SEASON: Has started both games he has played in and has posted a team-high 17 receptions for 192 yards (11.3 avg.) and two TDs...Posted 17 catches in Weeks 1-2, tied for the second most through two games in franchise history (Jordy Nelson, 18 in 2014)...At Minnesota (Sept. 13): Started and played 70 of 78 snaps, matching Don Hutson's single-game franchise record (Nov. 22, 1942) for receptions with 14 catches for 156 yards (11.1 avg.) and two TDs. Became just the fourth NFL player in the last 10 seasons (Will Fuller, Antonio Brown, Wes Welker) to post 14-plus receptions for 150-plus yards and two-plus TDs in a game. Had nine catches for 103 yards (11.4 avg.) and a TD in the first half alone, matching his career high for receptions in a half (nine in the first half at Minnesota in 2019). Further extended his franchise record with his 10th game of 10-plus catches and became the first player in team history to register three games with 13-plus catches (Hutson, two). Became the first player in franchise annals to record three consecutive 100-yard games against Minnesota. His first TD came on a 24-yard grab late in the first half, tapping his feet in bounds on the sideline in front of S Anthony Harris...Vs. Detroit (Sept. 20): Started, but was limited to just 33 snaps after departing the game in the third quarter due to a hamstring injury. Posted three receptions for 36 yards (12.0 avg.)...At New Orleans (Sept. 27): Inactive (hamstring)...Vs. Atlanta (Oct. 5): Inactive (hamstring).

#### **REGULAR SEASON COMPARISON: RECEIVING - TAMPA BAY BUCCANEERS**

DATE OPP	W/L GP/GS	REC	YDS.	AVG.	TD	LG	TGTS	YAC
12/21/14 GB @ TB	W S	2	17	8.5	0	9	4	13
12/3/17 GB vs. TB	W S	4	42	10.5	0	14	6	31
TOTALS	2/0 2/2	6	59	9.8	0	14	10	44

DAV	DAVANTE ADAMS' NFL REGULAR SEASON RECEIVING STATISTICS														
	RECEIVING														
DATE	TEAM	GP	GS	NO.	YDS.	AVG.	LG	TD							
2014	Packers	16	11	38	446	11.7	45	3							
2015	Packers	13	12	50	483	9.7	40	1							
2016	Packers	16	15	75	997	13.3	66t	12							
2017	Packers	14	14	74	885	12.0	55t	10							
2018	Packers	15	15	111	1,386	12.5	57	13							
2019	Packers	12	12	83	997	12.0	58	5							
2020	Packers	2	2	17	192	11.3	40	2							
NFL TO	OTALS	88	81	448	5,386	12.0	66t	46							

DAV	DAVANTE ADAMS' NFL POSTSEASON RECEIVING STATISTICS													
	RECEIVING													
DATE	TEAM	GP	GS	NO.	YDS.	AVG.	LG	TD						
2014	Packers	2	2	8	124	15.5	46t	1						
2015	Packers	1	0	4	48	12.0	20	1						
2016	Packers	3	3	16	217	13.6	32	2						
2019	Packers	2	2	17	298	17.5	65	2						
NFL TO	OTALS	8	7	45	687	15.3	65	6						

#### SINGLE-GAME HIGHS: RUSHING/RECEIVING

Receptions 14 at Minnesota Vikings, Sep 13, 2020

13 at Minnesota Vikings, Dec 23, 2019 ...1 more at 13.

Receiving Yards 180 vs. Philadelphia Eagles, Sep 26, 2019 166 at Seattle Seahawks, Nov 15, 2018 Longest Receptions 66t vs. Seattle Seahawks, Dec 11, 2016

58 vs. Philadelphia Eagles, Sep 26, 2019
2 at Minnesota Vikings, Sep 13, 2020

2 at New York Giants, Dec 01, 2019

...7 more at 2.

All-purpose yards

Most TDs

Miscellaneous Tackles 166 at Seattle Seahawks, Nov 15, 2018 1 vs. Minnesota Vikings, Sep 15, 2019 1 vs. Buffalo Bills, Sep 30, 2018

...4 more at 1.

2 at Minnesota Vikings, Sep 13, 2020 2 at New York Giants, Dec 01, 2019

180 vs. Philadelphia Eagles, Sep 26, 2019

...7 more at 2.

#### 100-YARD RECEIVING GAMES (17): REGULAR SEASON

DATE	TEAM	NO.	YDS.	AVG.	LG	TD
11/30/14	PATRIOTS	6	121	20.2	45	0
10/20/16	BEARS	13	132	10.2	24	2
11/13/16	at Titans	6	156	26.0	46	0
11/28/16	at Eagles	5	113	22.6	50	2
12/11/16	SEAHAWKS	4	104	26.0	66t	1
11/19/17	RAVENS	8	126	15.8	33	0
10/07/18	at Lions	9	140	15.6	30	1
10/15/18	49ERS	10	132	13.2	38	2
10/28/18	at Rams	5	133	26.6	48	0
11/15/18	at Seahawks	10	166	16.6	57	0
12/16/18	at Bears	8	119	14.9	28	0
09/15/19	VIKINGS	7	106	15.1	39	0
09/26/19	EAGLES	10	180	18.0	58	0
11/10/19	PANTHERS	7	118	16.9	38	0
12/15/19	BEARS	7	103	14.7	34	1
12/23/19	at Vikings	13	116	8.9	18	0
09/13/20	at Vikings	14	156	11.1	40	2

#### 100-YARD RECEIVING GAMES (4): POSTSEASON

DATE	TEAM	NO.	YDS.	AVG.	LG	TD
01/11/15	COWBOYS	7	117	16.7	46t	1
01/08/17	GIANTS	8	125	15.6	31	1
01/12/20	SEAHAWKS	8	160	20.0	40t	2
01/19/20	at 49ers	9	138	15.3	65	0

#### 2020 GAME-BY-GAME REGULAR SEASON STATISTICS (PACKERS)

				REC	EIVING				RUS	SHING				
DATE	OPPONENT	P/S	NO.	YDS.	AVG.	LG	TD	NO.	YDS.	AVG.	LG	TD	W/L	SCORE
09/13	at Vikings	S	14	156	11.1	40	2	0	0	0.0	0	0	W	43-34
09/20	Lions	S	3	36	12.0	17	0	0	0	0.0	0	0	W	42-21
09/27	at Saints					GAME	INACTI	VE/INJUF	RY				W	37-30
10/05	Falcons					GAME	INACTI	VE/INJUP	RY				W	30-16
2020 T	OTALS	2-2	17	192	11.3	40	2	0	0	0.0	0	0	4-0	

#### 2019 GAME-BY-GAME POSTSEASON STATISTICS (PACKERS)

			(-	,				
			RI	ECEIVING				
DATE OPPONENT	P/S	NO.	YDS.	AVG.	LG	TD	W/L	SCORE
01/12 Seahawks	S	8	160	20.0	40t	2	W	28-23
01/19 at 49ers	S	9	138	15.3	65	0	L	20-37
2019 TOTALS	2-2	17	298	17.5	65	2	1-1	

#### 2020 GAME-BY-GAME REGULAR SEASON STATISTICS (PACKERS)

								- (		-,					
			I	KICKOFF	RETUR	NS			P	UNT RET	URNS				
DATE	OPPONENT	P/S	RET	YDS	AVG	LG	TD	NO	FC	YDS	AVG	LG	TD	W/L	SCORE
09/13	at Vikings	S	0	0	0.0	0	0	0	0	0	0.0	0	0	W	43-34
09/20	Lions	S	0	0	0.0	0	0	0	0	0	0.0	0	0	W	42-21
09/27	at Saints					GAN	ЛЕ INA	CTIVE/II	JURY					W	37-30
10/05	Falcons					GAN	/IE INA	CTIVE/II	JURY					W	30-16
2020 T	OTALS	2-2	0	0	0.0	0	0	0	0	0	0.0	0	0	4-0	

9

Ht: 6-4 | Wt: 304 | Born: July 24, 1995 | NFL Games Played/Started: 40/3 | Acquired: D3-17

#### AT A GLANCE ...

- » Has played in 33 regular-season games with three starts over the past three seasons (2018-20) while appearing in both 2019
- » Played in all 16 games with one start in 2018, posting 26 tackles (17 solo), 11/2 sacks, six tackles for a loss, a forced fumble and three quarterback pressures.
- » Earned first-team All-Southeastern Conference honors from The ■ Cancer inscream in-Sourieasiem conference monors from The Associated Press as a senior in 2016 after recording 44 tackles (26 solo), 8½ tackles for a loss, 4½ sacks, a forced fumble, two fumble recoveries (one for a TD) and an interception.
  ■ Was named second-team All-America by AP, the American Football Coaches Association and CBS Sports in 2016. Also was a confidence for the Pethar Lemberdit Nucleon Football Coaches Association and CBS Sports in 2016.
- semifinalist for the Rotary Lombardi Award.
- » Earned third-team All-SEC honors from AP as a junior in 2015 after posting 44 tackles (16 solo), three tackles for a loss, two sacks and two forced fumbles.
- As a senior at Dooly County High (Vienna, Ga.), registered 127 tackles, 34 tackles for a loss and seven sacks as he helped lead his team to the Class A state title game.

2020 SEASON: Has played in three games, recording three assisted tackles...Was inactive (toe) for one contest...At Minnesota (Sept. 13): Inactive (toe)...Vs. Detroit (Sept. 20): Made his first game appearance of the season, recording one assisted tackle while playing 12 snaps on defense and eight snaps on special teams... At New Orleans (Sept. 27): Appeared on 11 defensive snaps and 13 special teams snaps, recording one assisted tackle on defense... Vs. Atlanta (Oct. 5): Played on 10 defensive snaps and eight special teams snaps, making one assisted tackle on defense.

MON	TRAVIU	S ADAMS' I	NFL	. R	EG	UL	AR	SEA	SO	N DI	EFEN	ISI	VE S	TA	TI	STI	cs									
							TA	CKLE	S			IN	TERC	EPT	ION	S	0.	. FU	МВ			ST			MI	SC
DATE	TEAM	GP	GS	TK	S	Α	TFL	YDS	SK	YDS	QBH	NO	YDS	LG	TD	PD	FF	FR	YDS	ΤK	S	Α	FF	FR	S	Α
2017	Packers	7	0	5	1	4	0	0	0.0	0.0	1	0	0	0	0	0	0	0	0	0	0	0	0	0	0	0
2018	Packers	16	1	26	17	9	6	3	1.5	3.5	0	0	0	0	0	0	1	0	0	0	0	0	0	0	0	0
2019	Packers	14	2	19	14	5	0	0	0.0	0.0	2	0	0	0	0	3	0	1	0	0	0	0	0	0	0	0
2020	Packers	3	0	3	0	3	0	0	0.0	0.0	0	0	0	0	0	0	0	0	0	0	0	0	0	0	0	0
NFL T	OTALS	40	3	53	32	21	6	3	1.5	3.5	3	0	0	0	0	3	1	1	0	0	0	0	0	0	0	0

1	MON	TRAVIU	IS ADAN	IS' NF	L P	0	ST	SEA	SOI	N DI	EFEI	VISIV	ΈS	TAT	IS.	ГІС	S										
ı								T	ACKL	ES			IN	ITERO	EPT	ION	8	0.	. FU	МВ			ST			MI	SC
	DATE	TEAM	G	P GS	TK	S	Α	TFL	YDS	SK	YDS	QBH	NO	YDS	LG	TD	PD	FF	FR	YDS	TK	S	Α	FF	FR	S	Α
	2019	Packers		2 0	0	0	0	0	0	0.0	0.0	1	0	0	0	0	0	0	0	0	0	0	0	0	0	0	0
Ī	NFL T	OTALS		2 0	0	0	0	0	0	0.0	0.0	1	0	0	0	0	0	0	0	0	0	0	0	0	0	0	0

# SINGLE-GAME HIGHS: DEFENSIVE

Total Tackles 7 vs. Detroit Lions, Dec 30, 2018 5 at Los Angeles Chargers, Nov 03, 2019 1.0 vs. Miami Dolphins, Nov 11, 2018 Sacks 0.5 at Chicago Bears, Dec 16, 2018 Passes Defensed 1 vs. Carolina Panthers, Nov 10, 2019

1 at Kansas City Chiefs, Oct 27, 2019

...1 more at 1.

Forced Fumbles 1 at Chicago Bears, Dec 16, 2018 1 vs. Carolina Panthers, Nov 10, 2019 Fumble Recoveries Tackles For Loss 2 at New York Jets, Dec 23, 2018

2 at Chicago Bears, Dec 16, 2018

					- 1	TACKI	LES			IN	TERC	EPT	ION	S	0.	FUN	1B		ST	r i		MIS	C		
DATE	OPPONENT	P/S	TK :	S A	SK	YDS	TFL	YDS	QBH	NO	YDS	LG	TD I	PD	FF	FR Y	'DS	TK :	S A	FF	FR	S	Α	W/L	SCORE
09/13	at Vikings								G,	AME	INAC	TIV	E/IN	IJÜ	RY									W	43-34
09/20	Lions	Р	1 (	0 1	0.0	0.0	0	0	0	0	0	0	0	0	0	0	0	0	0 0	0	0	0	0	W	42-21
09/27	at Saints	Р	1 (	0 1	0.0	0.0	0	0	0	0	0	0	0	0	0	0	0	0	0 0	0	0	0	0	W	37-30
10/05	Falcons	Р	1	0 1	0.0	0.0	0	0	0	0	0	0	0	0	0	0	0	0	0 0	0	0	0	0	W	30-16
2020 T	OTALS	3-0	3	0 3	0.0	0.0	0	0	0	0	0	0	0	0	0	0	0	0	0 0	0	0	0	0	4-0	

Ht: 5-10 | Wt: 196 | Born: February 9, 1997 | NFL Games Played/Started: 33/31 | Acquired: D1-18

# AT A GLANCE ...

- » One of seven cornerbacks in the NFL with a sack and an interception so far in the 2020 season (stathead.com).
- Named a Pro Bowl alternate after starting all 16 games and leading the team with a career-high 23 passes defensed in 2019. Also started both postseason contests and ranked No. 2 on the team with 13 tackles (10 solo)
- » Was named to the PFWA's All-Rookie team after leading Green Bay with 15 passes defensed in 2018. Became just the second Packers CB to be honored since 1974 (CB Casey Hayward, 2012).

  Appeared in 13 games with 11 starts as a rookie and ranked No. 2
- on the team with 76 tackles (61 solo) while adding a half-sack, three tackles for a loss, an interception and a QB pressure.
- In Week 8 at the Los Angeles Rams, finished with five passes defensed, the most by a Green Bay defender during the 2018
- » Earned second-team All-Atlantic Coast Conference recognition as a sophomore in 2016 after posting a team-high five interceptions (tied for No. 11 in the country) along with a career-best 39 tackles 31 solo) and 14 passes defensed.
- » Posted a 9.9-yard average on 44 punt returns during his collegiate career, highlighted by a 10.5-yard average on 20 returns as a sophomore in 2016 that included a 69-yard touchdown return vs. Florida State (Sept. 17).

2020 SEASON: Started all four games and is tied for the team lead in interceptions (one) and passes defensed (two), and is tied for No. 2 on the team in tackles for a loss (two)...At Minnesota (Sept. 13): Posted five tackles (four solo, tied for No. 2 on the team), a tackle for a loss, a QB hit, a pass defensed, an interception and a sack for a safety. With Minnesota on their own 4-yard line early in the second quarter, blitzed off the left side and went untouched to sack QB Kirk Cousins for a safety. Became the went unbudged to sack up this budget is to a safety secane the first Packers DB with a safety since Doug Hart in the 1971 season opener at the New York Giants. According to Sportradar, Alexander and Hart (1971) are the only Packers to register an Alexander and Hart (1971) are the only Packers to register an interception and safety in the same game, dating back to 1948. With :34 seconds left in the first half, picked off Cousins on a deep pass down the right side intended for WR Adam Thielen, giving GB the ball at the MIN 41-yard line. Two plays later, the Packers scored on a 45-yard pass from QB Aaron Rodgers to WR Reseas Video Coastilizate to take 20.2 Alexand Designation 1985. Marguez Valdes-Scantling to take a 22-7 lead. Became the fifth NFL player to record a sack, interception and a safety in a single game since 2000, joining Rocky Boiman (Week 4, 2003), Calais Campbell (Week 5, 2016), James Harrison (Week 11, 2008) and Adalius Thomas (Week 2, 2006)...Vs. Detroit (Sept. 20): Finished tied for No. 2 on the team with four tackles (three solo)...**At New Orleans (Sept. 27):** Played all 61 defensive snaps, recording three solo tackles, a tackle for a loss and a pass defensed. Early in the second guarter, tackled RB Alvin Kamara for a loss of 2 yards the second quarter, tacklet no Alvin Rainiara for a loss of 2 yards to force a third-and-10 the Saints didn't convert, forcing a punt...Vs. Atlanta (Oct. 5): Tied for No. 4 on the team with a season high six tackles (four solo).

JA	AIR	E ALEX	ANDE	₹'S	NFL	REG	UL	AR	SE	ASO	N I	DEFI	ENS	IVE	ST	ATI	ST	ICS	5									
									TAC	KLES				IN	TERC	EPT	ION	S	0.	FU	MB			ST			MI	SC
DA	TE	TEAM		GP	GS	TK	S	Α	TFL	YDS	SK	YDS	QBH	NO	YDS	LG	TD	PD	FF	FR	YDS	ΤK	S	Α	FF	FR	S	Α
20	18	Packers		13	11	76	61	15	3	27	0.5	3.0	- 1	1	27	27	0	15	0	0	0	2	2	0	0	2	0	0
20	19	Packers		16	16	63	41	22	2	4	0.0	0.0	0	2	37	37	0	23	1	1	0	0	0	0	0	0	0	0
20	20	Packers		4	4	18	14	4	2	6	1.0	4.0	1	1	-4	0	0	2	0	0	0	0	0	0	0	0	0	0

31 157 116 41 7 37 1.5 7.0 2 4 60 37 0 40 1 1 0 2 2 0 0 2 0 0

J	AIR	E ALEX	ANDER	'S NFL	PC	ST	rsi	EAS	ON	DEF	ENS	IVE	ST	ATIS	TI	cs											
								T	ACKL	ES			IN	TERC	EPT	ION	S	0.	FU	MB			ST			MIS	SC
D	ATE	TEAM	G	P G	S TI	( 8	A	TFL	YDS	SK	YDS	QBH	NO	YDS	LG	TD	PD	FF	FR	YDS	ΤK	S	Α	FF	FR	S	Α
20	)19	Packers		2	2 13	10	3	0	0	0.0	0.0	0	0	0	0	0	1	0	0	0	0	0	0	0	0	0	0
N	FI T	OTALS		2	2 13	11	1 3	0	0	0.0	0.0	0	0	0	0	0	1	0	0	0	0	0	0	0	0	0	0

#### SINGLE-GAME HIGHS: DEFENSIVE

...5 more at 1.

Total Tackles 12 vs. Atlanta Falcons, Dec 09, 2018 Interceptions 1 at Minnesota Vikings, Sep 13, 2020 1 vs. Chicago Bears, Dec 15, 2019 10 vs. Minnesota Vikings, Sep 16, 2018 1.0 at Minnesota Vikings, Sep 13, 2020 .2 more at 1. 0.5 vs. Minnesota Vikings, Sep 16, 2018 Interception Return Yards 37 at Dallas Cowboys, Oct 06, 2019 Passes Defensed 5 at Los Angeles Rams, Oct 28, 2018 27 vs. Buffalo Bills, Sep 30, 2018 4 vs. Minnesota Vikings, Sep 15, 2019 Safeties 1 at Minnesota Vikings, Sep 13, 2020 Forced Fumbles 1 vs. Denver Broncos, Sep 22, 2019 Special Teams Tackles 1 at Washington, Sep 23, 2018 1 vs. Minnesota Vikings, Sep 16, 2018 Fumble Recoveries 1 vs. Denver Broncos, Sep 22, 2019 Tackles For Loss 1 at New Orleans Saints, Sep 27, 2020 Special Teams Fumble Recoveries 2 vs. Atlanta Falcons, Dec 09, 2018 1 at Minnesota Vikings, Sep 13, 2020

# 2020 GAME-BY-GAME REGULAR SEASON STATISTICS (PACKERS)

						- 7	OVI	FO			TATE	FEDA	-	ION	0	^	rán.	MD		0.			MIS	0		
						- 1/	ACKL	.E8			IIN	TERC	EPI	IUN	9	U.	FUI	MR		S			IAIIS	ı		
DATE	OPPONENT	P/S	TK	S	A	SK	YDS	TFL	YDS	QBH	NO	YDS	LG	TD	PD	FF	FR	YDS	TK	S A	FF	FR	S	Α	W/L	SCORE
09/13	at Vikings	S	5	4	1	1.0	4.0	1	4	1	1	-4	-4	0	1	0	0	0	0	0 0	0	0	0	0	W	43-34
09/20	Lions	S	4	3	1	0.0	0.0	0	0	0	0	0	0	0	0	0	0	0	0	0 0	0	0	0	0	W	42-21
09/27	at Saints	S	3	3	0	0.0	0.0	1	2	0	0	0	0	0	1	0	0	0	0	0 0	0	0	0	0	W	37-30
10/05	Falcons	S	6	4	2	0.0	0.0	0	0	0	0	0	0	0	0	0	0	0	0	0 0	0	0	0	0	W	30-16
2020 T	OTALS	4-4	18	14	4	1.0	4.0	2	6	1	1	-4	-4	0	2	0	0	0	0	0 0	0	0	0	0	4-0	

NFL TOTALS

Ht: 6-0 | Wt: 214 | Born: April 29, 1993 | NFL Games Played/Started: 80/76 | Acquired: UFA-19 (CHI)

#### AT A GLANCE ...

- » Named an alternate for the Pro Bowl after starting all 16 games and finishing No. 3 on the team with 87 tackles (64 solo) in his first season with the Packers. Also started both postseason contests.
- » Played in 60 games with 56 starts for the Chicago Bears over four seasons (2015-18), recording 305 tackles (244 solo), 17 passes defensed, three interceptions, three forced fumbles, three fumble recoveries, 13 tackles for a loss, two sacks and seven tackles on special teans.
- » Started all 16 games for a Chicago defense that finished No. 1 in the NFL in 2018 in points allowed per game (17.7), yards per play (4.78), takeaways (36) and interceptions (27). Set career highs in passes defensed (eight) and interceptions (two).
- » Appeared in one postseason contest for the Bears, recording six
- tackles (five solo), two passes defensed and an interception.

  Named to PFWA's All-Rookle team in 2015 after he became the first
  Bears rookle to lead the team in tackles (based on coaches' review)
  since LB Brian Urlacher in 2000.
- » In 49 career games (38 starts) at Penn State, the three-time All-Big Ten honorable mention safety notched 149 tackles, seven interceptions, 19 pass breakups, three sacks and nine tackles for a

2020 SEASON: Started all four games and has tallied 14 tackles (11 solo)...At Minnesota (Sept. 13): Posted two tackles (one solo) and joined LB Christian Kirksev as the only Packers to play all 52 defensive snaps...Vs. Detroit (Sept. 20): Saw action on 54 of a possible 59 defensive snaps and recorded two tackles (one solo)...At New Orleans (Sept. 27): Played all 61 snaps and finished No. 4 on the team with five tackles (four solo)...Vs. Atlanta (Oct. 5): Registered four tackles (all solo), a QB hit and a pass defensed while playing all 70 defensive snaps. With GB up 14 points with under four minutes to play in the game, broke up a pass in the endzone to WR Calvin Riddey on fourth and 10.

#### **REGULAR SEASON COMPARISON: DEFENSIVE - TAMPA BAY BUCCANEERS**

									TAC	KLES		ľ	MISC	
DATE OPP	W/L	GP/GS	TOT	SOLO	ASST	SACK	YDS.	INT	TFL	PD	QBH	TD	FF	FR
12/27/15 CHI @ TB	W	S	8	7	1	0.0	0	0	0	1	0	0	0	0
11/13/16 CHI @ TB	L	S	2	2	0	0.0	0	0	0	0	0	0	0	0
9/30/18 CHI vs. TB	W	S	2	2	0	0.0	0	0	0	0	0	0	0	0
TOTALS	2/1	3/3	12	11	1	0.0	0	0	0	1	0	0	0	0

ADR	IAN AMO	S' NFL REC	GUL	LAR	SE	AS	ON	DEF	EN	SIV	E ST	ΑT	IST	ıcs											
							TAC	KLES	3			IN	TERO	EPT	ION	S	0.	FU	MB		S	ī		MI	SC
DATE	TEAM	GP	GS	TK	S	Α	TFL	YDS	SK	YDS	QBH	NO	YDS	LG	TD	PD	FF	FR	YDS	TK S	Α	FF	FR	S	Α
2015	Bears	16	16	108	78	30	2	8	1.0	7.0	1	0	0	0	0	2	0	0	0	0 0	0	0	0	0	0
2016	Bears	15	14	60	50	10	3	8	0.0	0.0	0	0	0	0	0	5	1	1	21	3 3	0	0	0	0	0
2017	Bears	13	10	66	59	7	6	11	0.0	0.0	0	1	90	90t	1	3	2	1	4	2 2	0	0	0	0	0
2018	Bears	16	16	71	57	14	2	4	1.0	2.0	1	2	27	26	0	9	0	1	15	1 1	0	0	0	0	0
2019	Packers	16	16	87	64	23	6	8	1.0	4.0	1	2	12	9	0	8	0	0	0	3 3	0	0	0	0	0
2020	Packers	4	4	14	11	3	0	0	0.0	0.0	1	0	0	0	0	1	0	0	0	0 0	0	0	0	0	0
NFL T	OTALS	80	76	406	319	87	19	39	3.0	13.0	4	5	129	90t	1	28	3	3	40	9 9	0	0	0	0	0

ADR	AN AMO	S' NFL POS	TSI	EΑ	s	01	N DI	EFEI	NSI	VE S	TAT	IST	ics													
							Т	ACKL	ES			IN	TERC	EPT	ION	S	0.	. FU	MB			ST			MI	SC
DATE	TEAM	GP 0	is 1	ΓK	S	Α	TFL	YDS	SK	YDS	QBH	NO	YDS	LG	TD	PD	FF	FR	YDS	TK	S	Α	FF	FR	S	Α
2018	Bears	1	1	6	5	1	0	0	0.0	0.0	0	1	0	0	0	2	0	0	0	0	0	0	0	0	0	0
2019	Packers	2	2	6	3	3	0	0	0.0	0.0	0	0	0	0	0	1	0	0	0	0	0	0	0	0	0	0
NFL T	OTALS	3	3 1	12	8	4	0	0	0.0	0.0	0	1	0	0	0	3	0	0	0	0	0	0	0	0	0	0

#### SINGLE-GAME HIGHS: DEFENSIVE

Total Tackles 11 at Minnesota Vikings, Dec 31, 2017 11 vs. Detroit Lions, Oct 02, 2016

...1 more at 11. 1.0 vs. Washington, Dec 08, 2019

Sacks 1.0 at Buffalo Bills. Nov 04, 2018

...1 more at 1.0.

Passes Defensed 3 at Buffalo Bills, Nov 04, 2018

2 vs. Washington, Dec 08, 2019 ...2 more at 2.

1 at Philadelphia Eagles, Nov 26, 2017 1 at New Orleans Saints, Oct 29, 2017

...1 more at 1.

Forced Fumbles

1 vs. Detroit Lions, Nov 11, 2018 Fumble Recoveries

1 at New Orleans Saints, Oct 29, 2017

2 vs. Minnesota Vikings, Sep 15, 2019 Tackles For Loss

2 at Minnesota Vikings, Dec 31, 2017

...1 more at 2. 1 vs. Washington, Dec 08, 2019 Interceptions

Special Teams Tackles

1 at Chicago Bears, Sep 05, 2019 ...3 more at 1.

Interception Return Yards 90 at Baltimore Ravens, Oct 15, 2017 26 vs. Minnesota Vikings, Nov 18, 2018

2 at Chicago Bears, Sep 05, 2019 1 vs. Minnesota Vikings, Sep 15, 2019

...6 more at 1.

					T.	ACKL	ES.			IN	TERC	EPT	ION	S	0.	FUM	IB		S	T		MI	SC		
DATE	OPPONENT	P/S	TK	SI	SK	YDS	TFL	YDS	QBH	NO	YDS	LG	TD I	PD	FF	FR Y	DS	TK	S A	FF	FR	S	Α	W/L	SCORE
09/13	at Vikings	S	3	2 1	0.0	0.0	0	0	0	0	0	0	0	0	0	0	0	0	0 0	0	0	0	0	W	43-34
09/20	Lions	S	2	1.1	0.0	0.0	0	0	0	0	0	0	0	0	0	0	0	0	0 0	0	0	0	0	W	42-21
09/27	at Saints	S	5	4 1	0.0	0.0	0	0	0	0	0	0	0	0	0	0	0	0	0 0	0	0	0	0	W	37-30
10/05	Falcons	S	4	4 (	0.0	0.0	0	0	1	0	0	0	0	1	0	0	0	0	0 0	0	0	0	0	W	30-16
2020 T	OTALS	4-4	14	11 3	0.0	0.0	0	0	1	0	0	0	0	1	0	0	0	0	0 0	0	0	0	0	4-0	

Ht: 6-4 | Wt: 310 | Born: September 30, 1991 | NFL Games Played/Started: 110/110 | Acquired: D4a-13

#### AT A GLANCE ...

- » Last name is pronounced bock-tee-R-ee.
- » Earned second-team All-Pro honors from The Associated Press in 2019, joining Chiefs T Mitchell Schwartz as the only tackles in the league to earn AP All-Pro honors each of the last four seasons.
- Became just the second Green Bay tackle in team history (Forrest Gregg, 1962-67) to earn AP All-Pro recognition in four-plus consecutive seasons.
- » Was selected to his second career Pro Bowl last season (also 2016), his first as an original selection.
- 2016), his first as an original selection.

  \*\* Earned first-team AP All-Pro honors in 2018, the first Packers offensive tackle to earn first-team recognition since Gregg in 1967
- » Has started all 111 regular-season games he has appeared in at LT since entering the league in 2013. Opened all 16 regular-season games in five of his first seven seasons in the NFL.
- » In 2013, became the first rookie to start every game at LT for Green Bay since the league went to a 16-game schedule in 1978.
- Earned second-team All-Pacific-12 honors from the conference's coaches each of his last two seasons (sophomore and junior) at Colorado

2020 SEASON: Has started all four games at LT and has helped the Packers rank No. 1 in the NFL in scoring (38.0 ppg), yards per play (6.83 avg.), sacks allowed (three), time of possession (34:20) and giveaways (zero), No. 2 in total offense (445.5 ypg), No. 3 in passing offense (294.8 ypg), and No. 5 in rushing

offense (150.8) and yards per carry (5.07 avg.)... Part of a line that has allowed just three sacks on the season, the fewest allowed by the Packers in the first four games of the season since 2004 (three)... At Minnesota (Sept. 13): Started at LT and played all 78 snaps, helping the Packers register their first zero-sack game against the Vikings since Oct. 24, 2010, and their first game in franchise history with 40-plus points, 500-plus yards, 30-plus first downs and no turnovers. Blocked for OB Aaron Rodgers as he connected on 32 of 44 passes for 364 yards and four TDs with no INTs for a 127.5 rating... Vs. Detroit (Sept. 20): Started at LT and played 68 of 73 snaps, resting the final series with the Packers leading, 42-21. Helped clear holes for RB Aaron Jones' career-high 168 rushing yards and two TDs on 18 carries (9.3 avg.) as Jones finished with a career-best 236 yards from scrimmage, the third most in a game in franchise history. Part of an offense that racked up 259 yards rushing on 35 attempts (7.4 avg.). the top yardage total by Green Bay since Dec. 28, 2003, vs. Denver (262 yards on 34 carries). Also was part of a line that allowed just one sack of Rodgers on the afternoon...At New Orleans (Sept. 27): Started at LT and played all 62 snaps as the ina allowed just one sack on the evening and protected Rodgers as he connected on 21 of 32 passes for 283 yards and three TDs for a 124.9 rating...Vs. Atlanta (Oct. 5): Started at LT and played 163 snaps, helping protect Rodgers as he was sacked just once on the evening and protected Rodgers and completed 27 of 33 passes for 327 yards and four TDs with no INTs for a 147.5 rating.

DAV	D BAKHT	IARI'S N	IFL RE
DATE	TEAM	GP	GS
2013	Packers	16	16
2014	Packers	16	16
2015	Packers	14	14
2016	Packers	16	16
2017	Packers	12	12
2018	Packers	16	16
2019	Packers	16	16
2020	Packers	4	4
NFL T	OTALS	110	110

DAV	ID BAKHT	TIARI'S N	FL PO
DATE	TEAM	GP	GS
2013	Packers	1	1
2014	Packers	2	2
2015	Packers	1	1
2016	Packers	3	3
2019	Packers	2	2
NFL T	OTALS	9	9

Ht: 6-2 | Wt: 229 | Born: April 2, 1998 | NFL Games Played/Started: 4/3 | Acquired: FA-20

# AT A GLANCE ...

- » Leads all undrafted rookies with 23 total tackles (12 solo) and two tackles for a loss through Week 5 of the 2020 season.
- » Became the first undrafted rookie LB to start a Week 1 contest for the Packers since the 1970 NFL/AFL merger, doing so at Minnesota (Sept. 13, 2020).
- » Played in 43 games with 31 starts in his four seasons at UCLA, recording 212 tackles (139 solo), 21 tackles for a loss, five sacks, a forced fumble, two interceptions and 15 passes defensed.
- » Started all 11 games he played in as a senior in 2019 and recorded 74 tackles (49 solo), 10 tackles for a loss (matched his career high), a career-best four sacks, a forced fumble, an INT and a career-high eight passes defensed.
- » Was presented the Kenneth S. Washington Most Outstanding Senior Award at UCLA's team banquet following the 2019 season.
- Attended Liberty High School in Bakersfield, Calif., where he was a teammate of Packers OB Jordan Love. Was named to the PrepStar Dream Team and was selected to the Tacoma News-Tribune's Western 100 as a senior.

2020 SEASON: Has appeared in all four games with three starts and currently leads all NFL undrafted rookies with 23 total tackles (12 solo) and two tackles for a loss (league stats)...Also ranks No. 2 on the team in total tackles and is tied for No. 2 in tackles for a loss...At Minnesota (Sept. 13): Started and appeared on 15 snaps on defense and eight snaps on special teams, becoming the first undrafted rookie LB to start a Week 1 contest for the Packers since the 1970 NFL/AFL merger. Finished the game with six tackles (four solo) and two tackles for a loss while also notching one special teams tackle. Midway through the third quarter, corralled RB Dalvin Cook for a 2-yard loss on a screen pass...Vs. Detroit (Sept. 20): Played on 15 snaps on defense, finishing with three tackles (one solo). Also played 11 snaps on special teams...At New Orleans (Sept. 27): Started and finished with eight tackles (three solo) on 17 defensive snaps and one special teams tackle on 16 special teams snaps...Vs. Atlanta (Oct. 5): Started and appeared on 38 defensive snaps, making six tackles (four solo). Also appeared on four snaps on special teams

KRY	S BARNE	S' NFL REG	UL	AR S	SE/	ASO	N DI	EFE	NSI	VE S	ТА	TIST	ΓIC	s											
						TA	CKLE	S			IN	TERC	EPT	ION	S	0.	FU	MB			ST			MI	SC
DATE	TEAM	GP (	GS TI	S	Α	TFL	YDS	SK	YDS	QBH	NO	YDS	LG	TD	PD	FF	FR	YDS	TK	S	Α	FF	FR	S	Α
2020	Packers	4	3 2	3 12	11	2	3	0.0	0.0	0	0	0	0	0	0	0	0	0	2	2	0	0	0	0	0
NFL T	OTALS	4	3 2	12	11	2	3	0.0	0.0	0	0	0	0	0	0	0	0	0	2	2	0	0	0	0	0

# **SINGLE-GAME HIGHS: DEFENSIVE**

Total Tackles 8 at New Orleans Saints, Sep 27, 2020

6 vs. Atlanta Falcons, Oct 05, 2020 ...1 more at 6.

Tackles For Loss 2 at Minnesota Vikings, Sep 13, 2020

Special Teams Tackles 1 at New Orleans Saints, Sep 27, 2020

1 at Minnesota Vikings, Sep 13, 2020

					TA	CKL	ES			IN.	TERC	EPT	IONS	S	0.	FUI	ИB		S	Ī		MIS	C		
DATE	OPPONENT	P/S	TK	S	A SK	YDS	TFL	YDS	QBH	NO	YDS	LG	TD F	סי	FF I	FR۱	/DS	ΤK	S A	FF	FR	S	Α	W/L	SCORE
09/13	at Vikings	S	6	4	2 0.0	0.0	2	3	0	0	0	0	0	0	0	0	0	1	10	0	0	0	0	W	43-34
09/20	Lions	Р	3	1	2 0.0	0.0	0	0	0	0	0	0	0	0	0	0	0	0	0 0	0	0	0	0	W	42-21
09/27	at Saints	S	8	3	5 0.0	0.0	0	0	0	0	0	0	0	0	0	0	0	1	1 0	0	0	0	0	W	37-30
10/05	Falcons	S	6	4	2 0.0	0.0	0	0	0	0	0	0	0	0	0	0	0	0	0 0	0	0	0	0	W	30-16
2020 T	OTALS	4-3	23	12	11 0.0	0.0	2	3	0	0	0	0	0	0	0	0	0	2	2 0	0	0	0	0	4-0	

Ht: 6-4

Ht: 6-4 | Wt: 232 | Born: October 3, 1994 | NFL Games Played/Started: 6/0 | Acquired: FA-18

#### AT A GLANCE ...

- » Saw action in three games in 2019, completing 3 of 4 passing attempts (75.0 pct.) for 15 yards and an 80.2 passer rating. Was active but did not play in the other 13 contests.
- » Spent his rookie season in 2018 on the Packers' active roster. Was listed as a gameday inactive for every game with the exception of Week 2 vs. Minnesota (Sept. 16) when he was active but did not play.
- Signed by Green Bay as an undrafted free agent on May 4, 2018. Started 19 of 36 games played over four seasons at Eastern Kentucky (2017) and Connecticut (2013-15), finishing his career with 3,371 yards and 12 TDs on 334-of-602 passing (55.4 pct.) with 26 interceptions.

2020 SEASON: Has played in three games, taking over at QB for the final series in Weeks 1-2 and Week 4...At Minnesota (Sept. 13): Took over at QB for the final two snaps of the game (kneel-downs) as the Packers ran out the clock... Vs. Detroit (Sept. 20): Came in at QB for the final series with the Packers leading, 42-21. Handed the ball off to RB AJ Dillon three times and then had two kneel-downs to run out the clock...At New Orleans (Sept. 27): Served as the No. 2 QB, but did not see any action... Vs. Atlanta (Oct. 5): Came in for a kneel-down on the final snap of the game.

TIM	BOYLE'S	NFL REG	ULAF	R SEAS	ON PAS	SING	STATIS	STICS						
DATE	TEAM	GP	GS	ATT.	CMP.	PCT.	YDS	AVG.	TD	INT.	LG	SK	LST	RATE
2019	Packers	3	0	4	3	75.0	15	3.8	0	0	7	0	0	80.2
2020	Packers	3	0	0	0	0.0	0	0.0	0	0	0	0	0	0.0
TOTAL	.S	6	0	4	3	75.0	15	3.8	0	0	7	0	0	80.2

TIM	BOYLE'S	NFL RE	GULAF	SEASON RUSHING STATISTICS		
DATE	TEAM	NO.	YDS.	AVG.	LG	TD
2019	Packers	5	-7	-1.4	0	0
2020	Packers	5	-4	-0.8	0	0
TOTAL	.S	10	-11	-1.1	0	0

TIM	BOYLE'S	NFL REG	ULA	R SE	ASON	I PAS	SIN	G/RU	SHI	NG S	TA	TIS	TIC	5					
								PASS	ING							RUS	SHING		
DATE	TEAM	GP	GS	ATT.	CMP.	PCT.	YDS	AVG.	TD	INT.	LG	SK	LST	RATE	NO.	YDS.	AVG.	LG	TD
2019	Packers	3	0	4	3	75.0	15	3.8	0	0	7	0	0	80.2	5	-7	-1.4	0	0
2020	Packers	3	0	0	0	0.0	0	0.0	0	0	0	0	0	0.0	5	-4	-0.8	0	0
TOTAL	.S	6	0	4	3	75.0	15	3.8	0	0	7	0	0	80.2	10	-11	-1.1	0	0

# SINGLE-GAME HIGHS: QUARTERBACK

Pass Attempts 4 at San Francisco 49ers, Nov 24, 2019
Pass Completions 3 at San Francisco 49ers, Nov 24, 2019
Yards Passing 15 at San Francisco 49ers, Nov 24, 2019

Long Passes 7 at S

**Rush Attempts** 

7 at San Francisco 49ers, Nov 24, 2019 5 at San Francisco 49ers, Nov 24, 2019

3 vs. Oakland Raiders, Oct 20, 2019 2 vs. Detroit Lions, Sep 20, 2020

...2 more at 2.

										٠, -			,						
							PA	ISSIN	G					F	RUSHI	NG			
DATE	OPPONENT	P/S	ATT	CMP	YDS	PCT	Y/A	Y/C	TD	INT	LG	SK/YD	RATE	ATT	YDS	LG	TD	W/L	SCORE
09/13	at Vikings	Р	0	0	0	0.0	0.0	0.0	0	0	0	0/0	0.0	2	-2	-1	0	W	43-34
09/20	Lions	Р	0	0	0	0.0	0.0	0.0	0	0	0	0/0	0.0	2	-1	0	0	W	42-21
09/27	at Saints						DI	D NO	T PL	AY (N	ION-	INJURY)						W	37-30
10/05	Falcons	Р	0	0	0	0.0	0.0	0.0	0	0	0	0/0	0.0	1	-1	-1	0	W	30-16
2020 T	OTALS	3-0	0	0	0	0.0	0.0	0.0	0	0	0	0/0	0.0	5	-4	0	0	4-0	



Ht: 6-3 | Wt: 241 | Born: May 21, 1994 | NFL Games Played/Started: 36/0 | Acquired: D7b-18

# AT A GLANCE ...

- » Has handled snapping duties in all 36 regular-season games in his first three season (2018-20) while also appearing in two 2019 playoff names
- » Snapped for K Mason Crosby as he tied the single-season franchise record in 2019 for field-goal percentage (22 of 24, 91.67).
- record in 2019 for field-goal percentage (22 of 24, 91.67).

  » As a rookie in 2018, handled snapping duties in all 16 games and had one tackle on special teams.
- » Played in 41 career games for Mississippi State, serving as the primary long snapper since Week 2 of the 2015 season. The Bulldogs went to a bowl game all six seasons he was at MSU.
- » Participated in the 2018 East-West Shrine Game
- » Entered college as a tight end, but suffered two knee injuries in his first two years and moved to long snapper.

2020 SEASON: Has handled snapping duties in all four games...At Minnesota (Sept. 13): Handled snapping duties for K Mason Crosby's two field goals (31, 43) and five extra points along with P JK Scott's lone punt (40 yards, gross and net)...Vs. Detroit (Sept. 20): Snapped for Scott as he placed all three of his punts inside the 20 (42.7-yard gross and net average). Also snapped for Crosby's two field goals/four extra points...At New Orleans (Sept. 27): Snapped as Crosby kicked three field goals and four extra points and Scott punted once...Vs. Atlanta (Oct. 5): Snapped for Crosby's 48-yard field goal and three extra points and for Scott's two punts (40.5-yard gross average, 30.5-yard net average).

#### **HUNTER BRADLEY'S NFL REGULAR SEASON STATISTICS**

DATE	TEAM	GP
2018	Packers	16
2019	Packers	16
2020	Packers	4
NFL TO	OTALS	36

# **HUNTER BRADLEY'S NFL POSTSEASON STATISTICS**

DATE TEAM	TEAM GF
2019 Packe	Packers 2
NFL TOTALS	TALS 2

Ht: 6-3 | Wt: 233 | Born: March 21, 1995 | NFL Games Played/Started: 30/4 | Acquired: D3-18

# AT A GLANCE ...

- » Has played in 30 games with four stats in his first three seasons (2018-20) while also appearing in two 2019 playoff games. Has posted 15 tackles on special teams since entering the league, the nost on the Packers over that span
- Was tied for the team lead for special teams tackles in both the 2019 regular season (nine) and postseason (three) and ranked No.
- 2 on the team with 10 tackles on special teams as a rocklic in 2018. Played in 45 games with 40 starts in four seasons with the Commodores and registered 237 tackles (136 solo), 15½ tackles for a loss, 4½ sacks, five interceptions, 27 passes defensed, two forced fumbles and three fumble recoveries. Played various positions throughout his collegiate career: inside linebacker in 2017, linebacker/safety hybrid in 2016, free safety in 2015 and safety in 2014.
- » Was named to the Butkus Award watch list in 2017 and went on to post career highs in tackles (82), solo tackles (45) and tackles for a loss (seven) in his first season at inside linebacker.
- Was a candidate for the Senior CLASS Award in 2017, a finalist for the Wooden Citizenship Cup in 2017 and a member of the Allstate-AFCA Good Works Team in 2016, which honored 12 Division I-A football players from across the country for their commitment to community service. Also served as president of the Vanderbilt Student-Athlete Advisory Committee in 2016-17
- Attended South County High School (Lorton, Va.), where he earned first-team all-state honors and was named the district Defensive Player of the Year as a senior after posting 123 tackles, 17 tackles for a loss, 31/2 sacks, six forced fumbles and three interceptions.

2020 SEASON: Has appeared in all four games, totaling two tackles (both solo), two special teams tackles and a forced fumble on special teams... At Minnesota (Sept. 13): Appeared on three on special teams...At minnesora (Sept. 13): Appeared on united defensive snaps and 18 plays on special teams...Vs. Detroit (Sept. 20): Appeared on 23 plays on special teams...At New Orleans (Sept. 27): Played 13 snaps on defense and 24 snaps on special teams, recording two solo tackles, two special teams tackles and the first forced fumble of his career. On a kickoff without the first forced that force without the first forced that the special teams that midway through the first quarter, punched the ball out from Saints KR Deonte Harris at the NO 23, a fumble that was recovered by New Orleans...Vs. Atlanta (Oct. 5): Played two snaps on defense and 18 snaps on special teams.

Special Teams Forced Fumbles 1 at New Orleans Saints, Sep 27, 2020

# **OREN BURKS' NFL REGULAR SEASON DEFENSIVE STATISTICS**

							T/	ACKLI	ES			IN	TERC	EPT	ION	S	0	. FU	MB			ST			MI	SC
DATE	TEAM	GP	GS	TK	S	Α	TFL	YDS	SK	YDS	QBH	NO	YDS	LG	TD	PD	FF	FR	YDS	TK	S	Α	FF	FR	S	Α
2018	Packers	14	4	16	13	3	0	0	0.0	0.0	0	0	0	0	0	0	0	0	0	8	6	2	0	0	0	0
2019	Packers	12	0	8	4	4	0	0	0.0	0.0	0	0	0	0	0	0	0	0	0	5	4	1	0	0	0	0
2020	Packers	4	0	2	2	0	0	0	0.0	0.0	0	0	0	0	0	0	0	0	0	2	2	0	1	0	0	0
NFL T	OTALS	30	4	26	19	7	0	0	0.0	0.0	0	0	0	0	0	0	0	0	0	15	12	3	1	0	0	0

#### **OREN BURKS' NFL POSTSEASON DEFENSIVE STATISTICS**

							ACKL					TERC					. FU				ST			MI	SC
DATE	TEAM	GP G	ST	K	S	TFL	YDS	SK	YDS	QBH	NO	YDS	LG	TD	PD	FF	FR	YDS	TK	S	Α	FF	FR	S	Α
2019	Packers	2	0 :	3	0 3	3 0	0	0.0	0.0	0	0	0	0	0	0	0	0	0	3	2	1	0	0	0	0
NFL TO	OTALS	2	0 ;	3	0 3	3 0	0	0.0	0.0	0	0	0	0	0	0	0	0	0	3	2	1	0	0	0	0

#### SINGLE-GAME HIGHS: DEFENSIVE

Total Tackles 4 at Detroit Lions, Oct 07, 2018

3 vs. Oakland Raiders, Oct 20, 2019 2 more at 3

2 at New Orleans Saints Sen 27, 2020. Special Teams Tackles

2 at New York Giants. Dec 01, 2019

...2 more at 2.

					Ţ	ACK	LES			IN	TERC	EPT	ION	IS	0.	FU	MB		S	T		MIS	C		
DATE	OPPONENT	P/S	TK	S A	SK	YDS	TFL	YDS	QBH	NO	YDS	LG	TD	PD	FF	FR	YDS	ΤK	S A	FF	FR	S	Α	W/L	SCORE
09/13	at Vikings	Р	0	0 0	0.0	0.0	0	0	0	0	0	0	0	0	0	0	0	0	0 0	0	0	0	0	W	43-34
09/20	Lions	Р	0	0 0	0.0	0.0	0	0	0	0	0	0	0	0	0	0	0	0	0 0	0	0	0	0	W	42-21
09/27	at Saints	Р	2	2 0	0.0	0.0	0	0	0	0	0	0	0	0	0	0	0	2	2 0	1	0	0	0	W	37-30
10/05	Falcons	Р	0	0 0	0.0	0.0	0	0	0	0	0	0	0	0	0	0	0	0	0 0	0	0	0	0	W	30-16
2020 T	OTALS	4-0	2	2 0	0.0	0.0	0	0	0	0	0	0	0	0	0	0	0	2	2 0	1	0	0	0	4-0	

# AT A GLANCE ...

- » Earned his first trip to the Pro Bowl (injury replacement for Rams DT Aaron Donald) after a 2019 season where he started all 16 games, ranked No. 2 on the team with a career-high 89 tackles (52 solo) and tied his career high with six sacks.
- » Named a Pro Bowl alternate in 2018 after recording a career-high six sacks (No. 2 on the team) and finishing No. 3 on the team with
- 73 tackles (36 solo) despite missing three games.

  » In 2017, started all 15 games he appeared in, leading the Green Bay defensive line in tackles (78) and ranking No. 2 in both sacks (4½) and solo tackles (39).
- » Played in all 16 games with two starts as a rookie (2016) and became the youngest player to appear in a season opener for the Packers since Arnie Herber (20 years old) in 1930.
- » Played in all 39 games in his three seasons at UCLA with 29 starts, opening the final 29 games of his career for the Bruins. Finished
- with 164 tackles (96 solo), seven sacks and 20½ tackles for a loss.

  » Earned third-team All-America honors from The Associated Press and first-team All-Pacific-12 recognition from the coaches and media as a junior in 2015.
- Was named the CIF Eastern Division Defensive Player of the Year as a senior in 2012 at Wilmer Amina Carter High School in Rialto, Calif., where he posted 71 tackles, 11 sacks, five forced fumbles and a fumble recovery.

**2020 SEASON:** Suffered a groin injury in the season opener and missed Weeks 2-4...**At Minnesota (Sept. 13):** Recorded two tackles (one solo) in 15 defensive snaps before suffering a groin injury that ended his day late in the second quarter...Vs. Detroit (Sept. 20): Inactive (groin)...At New Orleans (Sept. 27): Inactive (groin)...Vs. Atlanta (Oct. 5): Inactive (groin).

# **REGULAR SEASON COMPARISON: DEFENSIVE - TAMPA BAY BUCCANEERS**

									TAC	KLES		I	/IISC	
DATE OPP	W/L	GP/GS	TOT	SOLO	ASST	SACK	YDS.	INT	TFL	PD	QBH	TD	FF	FR
12/3/17 GB vs. TB	W	S	7	3	4	1.5	10	0	0	0	2	0	1	0
TOTALS	1/0	1/1	7	3	4	1.5	10	0	0	0	2	0	- 1	0

KENI	NY CLAR	K'S NFL RE	GUL	AR S	SEA	SOI	N DI	FEN	ISIVI	E ST	ΑT	IST	CS	5											
						TA	CKLE	S			IN	TERC	EPT	ION	IS	0.	FU	MB			ST			MI	SC
DATE	TEAM	GP G	S TI	S	Α	TFL	YDS	SK	YDS	QBH	NO	YDS	LG	TD	PD	FF	FR	YDS	ΤK	S	ΑI	FF	FR	S	Α
2016	Packers	16	2 33	14	19	1	1	0.0	0.0	2	0	0	0	0	2	0	2	2	0	0	0	0	0	0	0
2017	Packers	15 1	5 78	39	39	6	24	4.5	26.5	6	0	0	0	0	1	2	0	0	0	0	0	0	0	0	0
2018	Packers	13 1	3 73	46	27	11	48	6.0	43.0	9	0	0	0	0	3	1	2	0	0	0	0	0	0	0	0
2019	Packers	16 1	6 89	52	37	11	34	6.0	36.5	28	0	0	0	0	0	1	0	0	0	0	0	0	0	0	0
2020	Packers	1	1 2	1	1	0	0	0.0	0.0	0	0	0	0	0	0	0	0	0	0	0	0	0	0	0	0
NFL TO	OTALS	61 4	7 27	152	123	29	107	16.5	106.0	45	0	0	0	0	6	4	4	2	0	0	0	0	0	0	0

KENI	NY CLAR	K'S NFL POS	TS	EA:	sc	) N	DEFE	ENS	IVE	STA	TIS	TIC	S												
						T	ACKLE	ES			IN	TERC	EPT	ION	S	0.	FU	MB			ST			MI	SC
DATE	TEAM	GP GS	TK	S	Α	TFL	YDS	SK	YDS	QBH	NO	YDS	LG	TD	PD	FF	FR	YDS	TK	S	Α	FF	FR	S	Α
2016	Packers	3 0	9	5	4	1	2	0.0	0.0	0	0	0	0	0	0	0	0	0	0	0	0	0	0	0	0
2019	Packers	2 2	7	5	2	1	2	1.0	2.0	3	0	0	0	0	0	0	0	0	0	0	0	0	0	0	0
NFL TO	OTALS	5 2	16	10	6	2	4	1.0	2.0	3	0	0	0	0	0	0	0	0	0	0	0	0	0	0	0

#### SINGLE-GAME HIGHS: DEFENSIVE

Total Tackles 10 at Washington, Sep 23, 2018 10 at Minnesota Vikings, Oct 15, 2017 2.0 vs. Chicago Bears, Dec 15, 2019

2.0 at Los Angeles Rams, Oct 28, 2018

...1 more at 2.0. Passes Defensed 1 vs. Arizona Cardinals, Dec 02, 2018 1 at Washington, Sep 23, 2018

4 more at 1

Forced Fumbles 1 vs. Minnesota Vikings, Sep 15, 2019

1 vs. Buffalo Bills, Sep 30, 2018

...2 more at 1.

**Fumble Recoveries** 1 vs. Buffalo Bills, Sep 30, 2018 1 vs. Chicago Bears, Sep 09, 2018

.2 more at 1.

4 at Los Angeles Rams, Oct 28, 2018 3 vs. Chicago Bears, Dec 15, 2019

Tackles For Loss

					1	ACK	LES			IN.	TERC	EPT	ION	S	0.	FU	MB		S	T		MIS	SC		
DATE	OPPONENT	P/S	TK	S A	SK	YDS	TFL	YDS	QBH	NO	YDS	LG	TD I	PD	FF	FR	YDS	TK	S A	FF	FR	S	Α	W/L	SCORE
09/13	at Vikings	S	2	1 1	0.0	0.0	0	0	0	0	0	0	0	0	0	0	0	0	0 0	0	0	0	0	W	43-34
09/20	Lions								G	AME	INA	CTIV	E/IN	IJŪ	RY									W	42-21
09/27	at Saints								G,	٩ME	INA	CTIV	E/IN	IJU	RY									W	37-30
10/05	Falcons								G,	٩ME	INA	CTIV	E/IN	IJU	RY									W	30-16
2020 T	OTALS	1-1	2	1 1	0.0	0.0	0	0	0	0	0	0	0	0	0	0	0	0	0 0	0	0	0	0	4-0	

Ht: 6-1 | Wt: 207 | Born: September 3, 1984 | NFL Games Played/Started: 212/0 | Acquired: D6c-07

# AT A GLANCE ...

- » With 1,615 career points, ranks No. 1 on the all-time franchise scoring list, having surpassed K Ryan Longwell (1,054) in 2015 With 13 points in Week 3 at New Orleans, moved past Hall of Famer Lou Groza (1,608 career points) into No. 20 in NFL history in
- Is the all-time franchise leader in field goals (337), 50-yard field goals (36) and extra points (604).
- » Has not missed a game in his career, playing in 212 straight contests in the regular season, the second-longest streak in franchise history (QB Brett Favre, 255).
- Has kicked the seven longest field goals in franchise history (58yarder in 2011, two 57-yarders in 2013, 56-yarders in 2010, 2011 and 2015, 55-yarder in 2014).
- » Tied a single-season franchise record for FG percentage when he connected on 22 of 24 field goals in 2019 (91.67 percent), matching K Jan Stenerud's mark set in 1981 (22 of 24).
- Registered a franchise-record 10 straight 100-point seasons (2007-16), one of only three players in NFL history to register 100plus points in 10-plus consecutive seasons (Jason Elam, 16, 1993-2008; Adam Vinatieri, 13, 1996-2008).
- Set a club record with 23 consecutive field goals made (2010-11), topping K Chris Jacke's mark of 17 straight in 1993.
- Is the only player in franchise history to record five FGs in a game three times in his career (Week 5 vs. Detroit in 2013, Week 11 at Minnesota in 2015, Week 2 vs. Minnesota in 2018).
   Holds the NFL postseason record for most consecutive FGs made
- with 23 straight from 2010-16.
- Has scored 143 points during his career in the postseason, No. 1 in team history and No. 5 in NFL playoff annals.

**2020 SEASON:** Has played in all four games and has converted all eight field-goal attempts and 16 of 17 extra-point attempts...Has eight field-gola attempts and 16 of 17 extra-point attempts...Has recorded touchbacks on 22 of 30 kickoffs (73.33 pct.)...Through Week 5, is tied for No. 6 in the NFL with an average of 10.0 points per game... At Minnesota (Sept. 13): Connected on both of his field-goal attempts (31, 43) and all five of his extra-point tries. His 11 points tied Detroit K Matt Prater for first among all NFL kickers in Week 1. Posted touchbacks on six of his eight kickoffs... Vs. Detroit (Sept. 20): Was true on two field-goal attempts (43, 35) and four extra points while recording touchbacks on seven of eight kickoffs... At New Orleans (Sept. 27): Converted all three field-goal attempts (52, 33, 49) and all four extra-point attempts to go along with five touchbacks on eight kickoffs. Became the first Packer since 1950 to score 10-plus points in each of the first three games of the season... Vs. Atlanta (Oct. 5): Made his lone field goal attempt, a 48-yarder in the fourth quarter, and three of his four extra-point attempts. Also recorded four touchbacks on six kickoffs.

#### REGULAR SEASON COMPARISON: KICKING - TAMPA BAY BUCCANEERS

DAT	E OPP	W/L	GP/GS	FGA	FGM	PCT	LONG	XPA	XPM	PTS	1-19	20-29	30-39	40-49	50+	KO	TB
11/2	0/11 GB vs. TB	W	Р	1	0	0%	0	5	5	5	0-0	0-1	0-0	0-0	0-0	6	0
12/2	1/14 GB @ TB	W	Р	3	2	66.7%	42	2	2	8	0-0	0-0	0-0	1-1	0-0	5	4
12/3	/17 GB vs. TB	W	Р	2	2	100%	37	2	2	8	0-0	0-0	1-1	0-0	0-0	5	4
9/28	/08 GB @ TB	L	Р	0	0	0%	0	3	3	3	0-0	0-0	0-0	0-0	0-0	4	0
11/8	/09 GB @ TB	L	Р	0	0	0%	0	4	4	4	0-0	0-0	0-0	0-0	0-0	5	3
TOT	ALS	3/2	5/0	6	4	66.7%	42	16	16	28	0-0	0-1	1-1	1-1	0-0	25	11

MAS	ON CROS	BY'S NF	L REGUL	AR SEAS	ON KICK	ING S	TATISTIC	cs			
DATE	TEAM	GP	FGM	FGA	PCT.	LG	XP	XPA	PCT.	BLK	PTS
2007	Packers	16	31	39	79.5	53	48	48	100.0	1	141
2008	Packers	16	27	34	79.4	53	46	46	100.0	2	127
2009	Packers	16	27	36	75.0	52	48	49	98.0	0	129
2010	Packers	16	22	28	78.6	56	46	46	100.0	2	112
2011	Packers	16	24	28	85.7	58	68	69	98.6	0	140
2012	Packers	16	21	33	63.6	54	50	50	100.0	0	113
2013	Packers	16	33	37	89.2	57	42	42	100.0	0	141
2014	Packers	16	27	33	81.8	55	53	55	96.4	3	134
2015	Packers	16	24	28	85.7	56	36	36	100.0	1	108
2016	Packers	16	26	30	86.7	53	44	47	93.6	1	122
2017	Packers	16	15	19	78.9	50	33	35	94.3	1	78
2018	Packers	16	30	37	81.1	53	34	36	94.4	0	124
2019	Packers	16	22	24	91.7	54	40	41	97.6	0	106
2020	Packers	4	8	8	100.0	52	16	17	94.1	0	40
NFL TO	OTALS	212	337	414	81.4	58	604	617	97.9	11	1,615

MAS	ON CROS	BY'S N	L POSTS	EASON	KICKING	STATI	STICS				
DATE	TEAM	GP	FGM	FGA	PCT.	LG	ХР	XPA	PCT.	BLK	PTS
2007	Packers	2	2	2	100.0	37	8	8	100.0	0	14
2009	Packers	1	1	2	50.0	20	6	6	100.0	0	9
2010	Packers	4	3	4	75.0	43	16	16	100.0	0	25
2011	Packers	1	2	2	100.0	47	2	2	100.0	0	8
2012	Packers	2	2	2	100.0	31	7	7	100.0	0	13
2013	Packers	1	2	2	100.0	34	2	2	100.0	0	8
2014	Packers	2	7	7	100.0	48	3	3	100.0	0	24
2015	Packers	2	4	4	100.0	43	5	5	100.0	0	17
2016	Packers	3	3	4	75.0	56	10	10	100.0	0	19
2019	Packers	2	0	0	0.0	0	6	6	100.0	0	6
NFL TO	OTALS	20	26	29	89.7	56	65	65	100.0	0	143

MAS	ON CROS	BY'S NFL	REGUL	AR SEAS	ON FIE	LD-GOAL	ACCUR/	ACY STAT	<b>FISTICS</b>		
DATE	TEAM	1-19	PCT.	20-29	PCT.	30-39	PCT.	40-49	PCT.	50÷	PCT.
2007	Packers	1-1	100.0	8-8	100.0	10-11	90.9	9-14	64.3	3-5	60.0
2008	Packers	1-1	100.0	8-8	100.0	10-13	76.9	5-6	83.3	3-6	50.0
2009	Packers	1-1	100.0	13-13	100.0	7-9	77.8	4-7	57.1	2-6	33.3
2010	Packers	1-1	100.0	7-8	87.5	4-5	80.0	8-10	80.0	2-4	50.0
2011	Packers	1-1	100.0	4-5	80.0	14-14	100.0	3-5	60.0	2-3	66.7
2012	Packers	0-0	0.0	5-5	100.0	5-7	71.4	9-12	75.0	2-9	22.2
2013	Packers	1-1	100.0	13-13	100.0	8-8	100.0	6-8	75.0	5-7	71.4
2014	Packers	0-0	0.0	7-7	100.0	11-12	91.7	5-7	71.4	4-7	57.1
2015	Packers	1-1	100.0	7-7	100.0	4-4	100.0	8-11	72.7	4-5	80.0
2016	Packers	1-1	100.0	6-6	100.0	13-15	86.7	5-6	83.3	1-2	50.0
2017	Packers	0-0	0.0	8-8	100.0	2-4	50.0	4-4	100.0	1-3	33.3
2018	Packers	0-0	0.0	4-4	100.0	10-11	90.9	11-15	73.3	5-7	71.4
2019	Packers	1-1	100.0	2-2	100.0	11-11	100.0	7-8	87.5	1-2	50.0
2020	Packers	0-0	0.0	0-0	0.0	3-3	100.0	4-4	100.0	1-1	100.0
NFL TO	OTALS	9-9	100.0	92-94	97.9	112-127	88.2	88-117	75.2	36-67	53.7

MAS	ON CROS	BY'S NFL	POSTSE	ASON F	IELD-GO	AL ACC	URACY S	TATIST	cs		
DATE	TEAM	1-19	PCT.	20-29	PCT.	30-39	PCT.	40-49	PCT.	50+	PCT.
2007	Packers	0-0	0.0	0-0	0.0	2-2	100.0	0-0	0.0	0-0	0.0
2009	Packers	0-0	0.0	1-1	100.0	0-0	0.0	0-0	0.0	0-1	0.0
2010	Packers	0-0	0.0	1-1	100.0	1-1	100.0	1-1	100.0	0-1	0.0
2011	Packers	0-0	0.0	0-0	0.0	1-1	100.0	1-1	100.0	0-0	0.0
2012	Packers	0-0	0.0	1-1	100.0	1-1	100.0	0-0	0.0	0-0	0.0
2013	Packers	0-0	0.0	1-1	100.0	1-1	100.0	0-0	0.0	0-0	0.0
2014	Packers	2-2	100.0	0-0	0.0	1-1	100.0	4-4	100.0	0-0	0.0
2015	Packers	0-0	0.0	2-2	100.0	1-1	100.0	1-1	100.0	0-0	0.0
2016	Packers	0-0	0.0	0-0	0.0	1-1	100.0	0-1	0.0	2-2	100.0
2019	Packers	0-0	0.0	0-0	0.0	0-0	0.0	0-0	0.0	0-0	0.0
NFL TO	DTALS	2-2	100.0	6-6	100.0	9-9	100.0	7-8	87.5	2-4	50.0

# SINGLE-GAME HIGHS: KICKER

Field Goals Made 5 vs. Minnesota Vikings, Sep 16, 2018 5 at Minnesota Vikings, Nov 22, 2015 ...1 more at 5.

6 vs. Minnesota Vikings, Sep 16, 2018 5 at Detroit Lions, Oct 07, 2018 Field Goal Attempts

...5 more at 5.

Longest Field Goals Made 58 at Minnesota Vikings, Oct 23, 2011 57 at Dallas Cowboys, Dec 15, 2013

...1 more at 57. 7 vs. Chicago Bears, Nov 09, 2014

PATs Made 7 vs. Tennessee Titans, Dec 23, 2012 ...1 more at 7.

PAT Attempts 7 vs. Chicago Bears, Nov 09, 2014 7 vs. Tennessee Titans, Dec 23, 2012

...1 more at 7.
17 vs. Minnesota Vikings, Sep 16, 2018
16 at Minnesota Vikings, Nov 22, 2015 Points ...2 more at 16.

Special Teams Tackles 2 at Dallas Cowboys, Nov 29, 2007

1 at Dallas Cowboys, Oct 06, 2019

...23 more at 1.

				FIELD GO	ALS			EXT	RA POINTS	;			
DATE	OPPONENT		FGM	FGA	PCT	LG	XP	XPA	PCT	BLK	PTS	W/L	SCORE
09/13	at Vikings	Р	2	2	100.0	43	5	5	100.0	0	11	W	43-34
09/20	Lions	Р	2	2	100.0	43	4	4	100.0	0	10	W	42-21
09/27	at Saints	Р	3	3	100.0	52	4	4	100.0	0	13	W	37-30
10/05	Falcons	Р	1	1	100.0	48	3	4	75.0	0	6	W	30-16
2020 T	OTALS	4	8	8	100.0	52	16	17	94.1	0	40	4-0	

Ht: 6-2 | Wt: 238 | Born: February 14, 1997 | NFL Games Played/Started: 2/1 | Acquired: D3-20

#### AT A GLANCE ...

- » Last name is pronounced duh-gwa-rah.
- Posted 1,117 receiving yards at the University of Cincinnati, joining Brent Celek (1,135 yards) as the only tight ends in school history to post 1,000-plus receiving yards.
- Registered 92 career receptions, the most in school history by a tight end, with 77 of those catches coming in his final two seasons.
- Earned first-team All-American Athletic Conference honors as a senior in 2019 after leading the Bearcats with 39 receptions for 504 yards (12.9 avg.) and seven TDs.
- His 504 receiving yards in 2019 were the second most in a season by a TE in school annals, trailing only Travis Kelce's 722 yards in
- Selected by the Packers in the third round (No. 94 overall) of the 2020 NFL Draft, the highest-drafted player out of the University of Cincinnati since Kelce was picked No. 61 overall by Kansas City in
- Posted 240 catches for 3,274 yards (13.6 avg.) and 42 TDs at Folsom (Calif.) High School, including 114 receptions for 1,671 yards (14.7 avg.) and 24 TDs as a senior as he earned all-state honors from MaxPrens.

#### **CAREER HIGHLIGHTS**

- Selected by the Packers in the third round (No. 94 overall) of the 2020 NFL Draft, becoming the highest-drafted player from the University of Cincinnati since Chiefs TE Travis Kelce in 2013 (No. 61 overall).
- Became just the fifth player from the University of Cincinnati to be drafted by Green Bay, joining Brandon Underwood (2009), Jay Bachman (1967), Ron Kostelnik (1961) and Fred Redeker (1947).
- Posted 1,117 receiving yards at the University of Cincinnati, joining Brent Celek (1,135 yards) as the only tight ends in school history to post 1,000-plus receiving yards.

- Registered 92 career receptions, the most in school history by a tight end, with 77 of those catches coming in his final two seasons.
- Appeared in 46 games with 27 starts during his four seasons with the Bearcats and posted 12 TD receptions.
   Earned first-team All-American Athletic Conference honors
- as a senior in 2019 after leading the Bearcats with 39 receptions for 504 yards (12.9 avg.) and seven TDs.

  His 504 receiving yards in 2019 were the second most in a
- season by a TE in school annals, trailing only Kelce's 722 vards in 2012.
- As a junior in 2018, earned second-team All-AAC recognition after ranking No. 2 on the Bearcats with 38 catches for 468 yards (12.3 avg.) and five TDs.
- yards (12.3 avg.) and Net Pos. Posted 240 catches for 3,274 yards (13.6 avg.) and 42 TDs at Folsom (Calif.) High School, including 114 receptions for 1,671 yards (14.7 avg.) and 24 TDs as a senior as he earned all-state honors from MaxPreps.
- Helped his high school post a 30-1 record over his final two seasons, including a CIF Division I state title as a senior in
- Earned his bachelor's degree and master's degree in sports administration

2020 SEASON: Has played in two games and has one reception for 12 yards...At Minnesota (Sept. 13): Started and played 24 snaps in his NFL debut as the Packers opened the game with two tight ends. Became just the second rookie Green Bay TE since the 1970 AFL-NFL merger to start in the season opener (Richard Rodgers, 2014). Helped spring WR Allen Lazard for a 19-yard run late in the first quarter, taking out CB Mike Hughes and S Anthony Harris with a block. Posted his first career catch midway through the second quarter when he hauled in a 12-yarder from QB Aaron Rodgers... Vs. Detroit (Sept. 20): Inactive (ankle/shin)... At New Orleans (Sept. 27): Inactive (ankle)... Vs. Atlanta (Oct. 5): Played seven snaps on offense and one on special teams, but departed late in the fourth quarter with a significant knee injury.

#### JOSIAH DEGUARA'S NFL REGULAR SEASON RUSHING/RECEIVING STATISTICS

					REC	EIVING				RUS	SHING		
DATE	TEAM	GP	GS	NO.	YDS.	AVG.	LG	TD	NO.	YDS.	AVG.	LG	TD
2020	Packers	2	1	1	12	12.0	12	0	0	0	0.0	0	0
NFL TO	OTALS	2	1	1	12	12.0	12	0	0	0	0.0	0	0

#### JOSIAH DEGUARA'S NFL REGULAR SEASON RETURN STATISTICS

			KICKOFF	RETURNS					PUNT RET	JRNS		
DATE TEAM RET. YDS. AVG. LG T							NO.	FC	YDS.	AVG.	LG	TD
2020	Packers	0	0	0.0	0	0	0	0	0	0.0	0	0
NFL T	OTALS	0	0	0.0	0	0	0	0	0	0.0	0	0

#### SINGLE-GAME HIGHS: RUSHING/RECEIVING

Recentions 1 at Minnesota Vikings, Sep 13, 2020 **Longest Receptions** 12 at Minnesota Vikings, Sep 13, 2020 Receiving Yards 12 at Minnesota Vikings, Sep 13, 2020 All-purpose vards 12 at Minnesota Vikings, Sep 13, 2020

				REC	EIVING				RUS	HING				
DATE	OPPONENT	P/S	NO.	YDS.	AVG.	LG	TD	NO.	YDS.	AVG.	LG	TD	W/L	SCORE
09/13	at Vikings	S	1	12	12.0	12	0	0	0	0.0	0	0	W	43-34
09/20	Lions					GAME	INACT	IVE/INJUR	Υ				W	42-21
09/27	at Saints					GAME	INACT	IVE/INJUR	Υ				W	37-30
10/05	Falcons	Р	0	0	0.0	0	0	0	0	0.0	0	0	W	30-16
2020 T	OTALS	2-1	1	12	12.0	12	0	0	0	0.0	0	0	4-0	

			l	KICKOFF	RETURI	NS .			P	UNT RET	URNS				
DATE	OPPONENT	P/S	RET	YDS	AVG	LG	TD	NO	FC	YDS	AVG	LG	TD	W/L	SCORE
09/13	at Vikings	S	0	0	0.0	0	0	0	0	0	0.0	0	0	W	43-34
09/20	Lions					GAN	1E INA	CTIVE/II	JURY					W	42-21
09/27	at Saints					GAN	1E INA	CTIVE/II	JURY					W	37-30
10/05	Falcons	Р	0	0	0.0	0	0	0	0	0	0.0	0	0	W	30-16
2020 T	10/05         Falcons         P         0         0         0.0         0           2020 TOTALS         2-1         0         0         0.0         0					0	0	0	0	0.0	0	0	4-0		

Ht: 6-0 | Wt: 247 | Born: May 2, 1998 | NFL Games Played/Started: 4/0 | Acquired: D2-20

#### AT A GLANCE ...

- » Was a three-time All-ACC first-team selection and finished his career as Boston College's all-time leader in rushing yards (4,238), rushing touchdowns (38) and all-purpose yards (4,618).
- » Registered 14 career 150-yard rushing games, the most by any ACC player over the last 20 seasons (Lamar Jackson, 13; Dalvin Cook. 12).
- His four career 200-yard rushing games rank No. 4 in ACC history, while his 20 career 100-yard rushing games are tied for No. 7 in ACC annals and No. 2 in RC history
- ACC annals and No. 2 in BC history.

  Was one of only two FBS players (Wisconsin RB Jonathan Taylor) to finish in the top 15 in the country in rushing yards per game each of the last three seasons (2017-19).
- » Posted 1,000-plus yards rushing in each of his three seasons with the Eagles, becoming the first player in school history to register 1,000-plus yards in each of his first three seasons.
- » Earned third-team All-America recognition from *The Associated Press* in 2019 after setting career highs in rushing attempts (318) and rushing yards (1,685), and tying his career best with 14 rushing TDs.
- » Attended Lawrence Academy in Groton, Mass., where he was named the 2015 NEPSAC Class B co-Player of the Year after leading his team to the ISL and Wayne Sanborn titles.

#### **CAREER HIGHLIGHTS**

- Selected by the Packers in the second round (No. 62 overall) of the 2020 NFL Draft, becoming the 16th Boston College player drafted by the Packers and the first since NT B.J. Raji was selected with the No. 9 overall pick in the 2009 NFL Draft.
- » Became the first Boston College running back to be taken in the first two rounds of the draft since William Green was selected in the first round (No. 16 overall) in the 2002 NFL Draft by the Cleveland Browns.
- Was a three-time All-ACC first-team selection and finished his career as Boston College's all-time leader in rushing yards (4,238), rushing touchdowns (38) and all-purpose yards (4,618).
- Was one of only two FBS players (Wisconsin RB Jonathan Taylor) to finish in the top 15 in the country in rushing yards per game each of the last three seasons (2017-19).

- » Posted 1,000-plus yards rushing in each of his three seasons with the Eagles, becoming the first player in school history to register 1,000-plus yards in each of his first three seasons.
- » Registered 14 career 150-yard rushing games, the most by any ACC player over the last 20 seasons (Lamar Jackson, 13; Dalvin Cook, 12).
- Despite playing just three seasons, finished his career ranked No. 4 in ACC history in rushing yards.
   Posted the fourth-best (1,685 yards in 2019) and the fifth-
- Posted the fourth-best (1,685 yards in 2019) and the fifthbest (1,589 in 2017) single-season rushing totals in school history.
- As a junior in 2019, set career highs in rushing attempts (318) and rushing yards (1,685), and tied his career best with 14 rushing TDs on his way to earning third-team All-America honors from The Associated Press and first-team All-ACC recognition.
- Rushed for 1,108 yards and 10 TDs on 227 carries (4.9 avg.) as a sophomore in 2018 as he earned first-team All-ACC honors.
- » Posted 1,589 rushing yards as a true freshman in 2017, the most by a freshman in school history and the second most by a freshman in ACC annals, on his way to being named the ACC Rookie of the Year and the ACC Offensive Rookie of the Year.
- Was named an FWAA Freshman All-American, the first Eagle to be named to the FWAA team since LB Luke Kuechly in 2009. Also earned a spot on the ESPN.com Freshman All-American team.
- » Majored in communications.

2020 SEASON: Has appeared in all four games and has 34 rushing yards on eight carries (4.3 avg.)... At Minnesota (Sept. 13): Carried the ball two times for 14 yards (7.0 avg.) in his NFL debut, appearing on five plays. First NFL carry came in the second quarter as he picked up 6 yards... Vs. Detroit (Sept. 20): Had 17 rushing yards on five carries (3.4 avg.), including a career-long 12-yard run on Green Bay's final possession... At New Orleans (Sept. 27): Appeared on six plays on special teams... Vs. Atlanta (Oct. 5): Played three snaps on offense and six on special teams and posted a 3-yard carry.

# AJ DILLON'S NFL REGULAR SEASON RUSHING/RECEIVING STATISTICS

					RU	SHING				REC	EIVING		
DATE	TEAM	GP	GS	NO.	YDS.	AVG.	LG	TD	NO.	YDS.	AVG.	LG	TD
2020	Packers	4	0	8	34	4.3	12	0	0	0	0.0	0	0
NFL T	OTALS	4	0	8	34	4.3	12	0	0	0	0.0	0	0

#### AJ DILLON'S NFL REGULAR SEASON RETURN STATISTICS

			KICKOFF	RETURNS					PUNT RETU	JRNS		
DATE	TEAM	RET.	YDS.	AVG.	LG	TD	NO.	FC	YDS.	AVG.	LG	TD
2020	Packers	0	0	0.0	0	0	0	0	0	0.0	0	0
NFL T	OTALS	0	0	0.0	0	0	0	0	0	0.0	0	0

#### SINGLE-GAME HIGHS: RUSHING/RECEIVING

| Rush Attempts | 5 vs. Detroit Lions, Sep 20, 2020 | 2 at Minnesota Vikings, Sep 13, 2020 | 17 vs. Detroit Lions, Sep 20, 2020 | 14 at Minnesota Vikings, Sep 13, 2020 |

Longest Runs
All-purpose yards

12 vs. Detroit Lions, Sep 20, 2020 8 at Minnesota Vikings, Sep 13, 2020 17 vs. Detroit Lions, Sep 20, 2020 14 at Minnesota Vikings, Sep 13, 2020

				RUS	SHING			-	RECI	EIVING				
DATE	OPPONENT	P/S	NO.	YDS.	AVG.	LG	TD	NO.	YDS.	AVG.	LG	TD	W/L	SCORE
09/13	at Vikings	Р	2	14	7.0	8	0	0	0	0.0	0	0	W	43-34
09/20	Lions	Р	5	17	3.4	12	0	0	0	0.0	0	0	W	42-21
09/27	at Saints	Р	0	0	0.0	0	0	0	0	0.0	0	0	W	37-30
10/05	Falcons	Р	1	3	3.0	3	0	0	0	0.0	0	0	W	30-16
2020 T	OTALS	4-0	8	34	4.3	12	0	0	0	0.0	0	0	4-0	

Ht: 5-10 | Wt: 192 | Born: October 7, 1993 | NFL Games Played/Started: 39/0 | Acquired: W (JAX)-19

#### AT A GLANCE ...

- » Appeared in the final four regular-season games and both postseason contests for the Packers last season after being claimed off waivers from Jacksonville on Dec. 3
- Had four punt returns for 51 yards (12.8 avg.) vs. Washington (Dec. 8) in his Green Bay debut, the first time a Packer had four punt returns of 10-plus yards in a game since WR Derrick Mayes posted four at Minnesota on Dec. 1, 1997
- » Before joining the Packers, played in 31 regular-season games with the Houston Texans (2016-18) and the Jacksonville Jaguars
- Appeared in 12 games as a rookie for Houston in 2016, finishing No. 3 in the AFC and No. 8 in the NFL with an average of 9.7 yards on punt returns (27 returns for 261 yards)
- Finished his San Jose State career ranked No. 1 in school history in all-purpose yards (6,146), kickoff return yards (2,374) and kickoff return TDs (three) and No. 2 in rushing yards (2,803)
- As a senior in 2015, ranked No. 11 in the country with a schoolrecord 1,601 rushing yards and No. 2 in the nation with a schoolrecord 2,637 all-purpose yards.

2020 SEASON: Has appeared in all four games and has 43 rushing yards on four carries (10.8 avg.) and five receptions for rushing yards on four carries (10.8 avg.) and five receptions for 26 yards (5.2 avg.). Has returned three punts for 11 yards (3.7 avg.) with seven fair catches and seven kickoffs for 136 yards (19.4 avg.)..At Minnesota (Sept. 13): Posted a career-high 38 rushing yards on just three carries (12.7 avg.), highlighted by a career-long 21-yard run early the fourth quarter to the Minnesota 46. Also had a 6-yard reception, a kickoff return for 18 yards and a punt return for zero yards...Vs. Detroit (Sept. 20): Recorded a 4-yard catch and two kickoff returns for 34 yards (17.0 avg.). 4-yard catch and two kickoff returns for 34 yards (17.0 avg.) before departing the game in the fourth quarter (concussion evaluation)...At New Orleans (Sept. 27): Had a 5-yard carry, two receptions for 8 yards (4.0 avg.) and two kickoff returns for 30 yards (15.0 avg.)...Vs. Atlanta (Oct. 5): Posted an 8-yard reception, an 11-yard punt return and two kickoff returns for 54 yards (27.0 avg.), highlighted by a season-long 34-yard return in the third quarter.

#### TYLER ERVIN'S NFL REGULAR SEASON RUSHING/RECEIVING STATISTICS

					RUS	SHING				REC	EIVING		
DATE	TEAM	GP	GS	NO.	YDS.	AVG.	LG	TD	NO.	YDS.	AVG.	LG	TD
2016	Texans	12	0	1	3	3.0	3	0	3	18	6.0	9	0
2017	Texans	4	0	4	12	3.0	6	0	8	38	4.8	7	0
2018	Texans	9	0	0	0	0.0	0	0	3	35	11.7	19	0
2019	Jaguars	6	0	0	0	0.0	0	0	0	0	0.0	0	0
2019	Packers	4	0	1	10	10.0	10	0	2	11	5.5	6	0
2019	TOTAL	10	0	1	10	10.0	10	0	2	11	5.5	6	0
2020	Packers	4	0	4	43	10.8	21	0	5	26	5.2	8	0
NFL TO	OTALS	39	0	10	68	6.8	21	0	21	128	6.1	19	0

#### TYLER ERVIN'S NFL POSTSEASON RUSHING/RECEIVING STATISTICS

					RU	SHING				REC	EIVING		
DATE	TEAM	GP	GS	NO.	YDS.	AVG.	LG	TD	NO.	YDS.	AVG.	LG	TD
2016	Texans	2	0	0	0	0.0	0	0	0	0	0.0	0	0
2019	Packers	2	0	2	25	12.5	18	0	1	7	7.0	7	0
NFL TO	OTALS	4	0	2	25	12.5	18	0	1	7	7.0	7	0

#### TYLER ERVIN'S NFL REGULAR SEASON RETURN STATISTICS

			KICKOFI	F RETURNS	3				PUNT RE	TURNS		
DATE	TEAM	RET.	YDS.	AVG.	LG	TD	NO.	FC	YDS.	AVG.	LG	TD
2016	Texans	14	263	18.8	33	0	27	23	261	9.7	57	0
2017	Texans	5	93	18.6	24	0	8	4	60	7.5	21	0
2018	Texans	10	253	25.3	36	0	21	7	175	8.3	27	0
2019	Jaguars	5	107	21.4	25	0	5	0	9	1.8	6	0
2019	Packers	6	160	26.7	45	0	11	10	106	9.6	18	0
2019	TOTAL	11	267	24.3	45	0	16	10	115	7.2	18	0
2020	Packers	7	136	19.4	34	0	3	7	11	3.7	11	0
NFL T	OTALS	47	1,012	21.5	45	0	75	51	622	8.3	57	0

TYLE	ER ERVIN	'S NFL PO	STSEASC	ON RETU	RN ST	ATIST	rics					
			KICKOFF	RETURNS					PUNT RETU	JRNS		
DATE	TEAM	RET.	YDS.	AVG.	LG	TD	NO.	FC	YDS.	AVG.	LG	TD
2016	Texans	1	14	14.0	14	0	4	2	23	5.8	16	0
2019	Packers	3	41	13.7	23	0	1	3	6	6.0	6	0
NFL TO	OTALS	4	55	13.8	23	0	5	5	29	5.8	16	0

# SINGLE-GAME HIGHS: RUSHING/RECEIVING

Rush Attempts	3 at Minnesota Vikings, Sep 13, 2020 3 vs. Jacksonville Jaguars, Sep 10, 2017	Kickoff Return Yards	156 at New England Patriots, Sep 09, 2018 89 at Detroit Lions, Dec 29, 2019
Rushing Yards	38 at Minnesota Vikings, Sep 13, 2020 10 at Detroit Lions, Dec 29, 2019	Longest Kickoff Return	45 vs. Chicago Bears, Dec 15, 2019 36 at New England Patriots, Sep 09, 2018
Longest Runs	21 at Minnesota Vikings, Sep 13, 2020 12 at Minnesota Vikings, Sep 13, 2020	Fair Catches	5 at New England Patriots, Sep 22, 2016 4 at Minnesota Vikings, Dec 23, 2019
Receptions	4 vs. Jacksonville Jaguars, Sep 10, 2017		2 more at 4.
Receiving Yards	3 at Cincinnati Bengals, Sep 14, 2017 19 at Jacksonville Jaguars, Oct 21, 2018	Punt Return Yards	57 at Jacksonville Jaguars, Nov 13, 2016 51 vs. Washington, Dec 08, 2019
necesting rulus	18 vs. Jacksonville Jaguars, Sep 10, 2017	Longest Punt Return	57 at Jacksonville Jaguars, Nov 13, 2016
Longest Receptions	19 at Jacksonville Jaguars, Oct 21, 2018 12 at New England Patriots, Sep 09, 2018	Punt Returns	27 vs. New York Giants, Sep 23, 2018 4 at Minnesota Vikings, Dec 23, 2019
All-purpose yards	188 at New England Patriots, Sep 09, 2018 121 at Detroit Lions, Dec 29, 2019	ruiit neturiis	4 vs. Washington, Dec 08, 2019 4 more at 4.
Kickoff Returns	5 at New England Patriots, Sep 09, 2018 4 at Detroit Lions, Dec 29, 2019	Special Teams Tackles	1 at New England Patriots, Sep 24, 2017 1 at Jacksonville Jaguars, Nov 13, 2016 3 more at 1.
		Miscellaneous Tackles	1 at Minnesota Vikings, Dec 23, 2019

# 2020 GAME-BY-GAME REGULAR SEASON STATISTICS (PACKERS)

				RU	SHING				REC	EIVING				
DATE	OPPONENT	P/S	NO.	YDS.	AVG.	LG	TD	NO.	YDS.	AVG.	LG	TD	W/L	SCORE
09/13	at Vikings	Р	3	38	12.7	21	0	1	6	6.0	6	0	W	43-34
09/20	Lions	Р	0	0	0.0	0	0	1	4	4.0	4	0	W	42-21
09/27	at Saints	Р	1	5	5.0	5	0	2	8	4.0	5	0	W	37-30
10/05	Falcons	Р	0	0	0.0	0	0	1	8	8.0	8	0	W	30-16
2020 T	OTALS	4-0	4	43	10.8	21	0	5	26	5.2	8	0	4-0	

				VIOVOET	DETUD	10				UNIT DET	LIDNO				
				KICKUFF	RETUR	NS			P	UNT RET	UKNS				
DATE	OPPONENT	P/S	RET	YDS	AVG	LG	TD	NO	FC	YDS	AVG	LG	TD	W/L	SCORE
09/13	at Vikings	Р	1	18	18.0	18	0	1	1	0	0.0	0	0	W	43-34
09/20	Lions	Р	2	34	17.0	19	0	1	2	0	0.0	0	0	W	42-21
09/27	at Saints	Р	2	30	15.0	17	0	0	3	0	0.0	0	0	W	37-30
10/05	Falcons	Р	2	54	27.0	34	0	1	1	11	11.0	11	0	W	30-16
2020 T	OTALS	4-0	7	136	19.4	34	0	3	7	11	3.7	11	0	4-0	

Ht: 6-4 | Wt: 257 | Born: July 28, 1999 | NFL Games Played/Started: 4/0 | Acquired: D7b-20

# AT A GLANCE ...

- » Was drafted by the Packers with the second of two selections in the seventh round (No. 242 overall), a pick obtained from Baltimore in 2018 in exchange for RB Ty Montgomery
- Appeared in 38 games with 24 starts at defensive end during his three seasons at Miami, recording 106 tackles (46 solo), 29 tackles for a loss, 121/2 sacks, four fumble recoveries, four forced fumbles and five passes defensed.
- » Played in 12 games with 11 starts as a junior in 2019 and posted 37 tackles (21 solo), nine tackles for a loss, five sacks and two forced fumbles.
- » Started all 13 games as a sophomore in 2018 and registered a career-high 60 tackles (20 solo), a career-best 17 tackles for a loss and a career-high 51/2 sacks.
- Ranked No. 4 in the Atlantic Coast Conference and No. 2 on the team with the 17 tackles for a loss in 2018.
- » As a senior at Lake Worth (Fla.) Community High School, posted a school-record 18 sacks, 97 tackles and 59 tackles for a loss.
- Became just the second defensive player from the University of Miami (Fla.) to be drafted by the Packers, joining LB Bob McDougal (ninth round, 1947).

#### **CAREER HIGHLIGHTS**

Was drafted by the Packers with the second of two selections in the seventh round (No. 242 overall), a pick obtained from Baltimore in 2018 in exchange for RB Ty Montgomery.

- Became just the second defensive player from the University of Miami (Fla.) to be drafted by the Packers, joining LB Bob
- McDougal (ninth round, 1947). Appeared in 38 games with 24 starts at defensive end during Appeared in 38 games with 24 starts at detensive end outing his three seasons at Miami, recording 106 tackles (46 solo), 29 tackles for a loss, 12½ sacks, four fumble recoveries, four forced fumbles and five passes defensed. Played in 12 games with 11 starts as a junior in 2019 and posted 37 tackles (21 solo), nine tackles for a loss, five sacks and two forced fumbles.
- Started all 13 games as a sophomore in 2018 and registered a career-high 60 tackles (20 solo), a career-best 17 tackles for a loss and a career-high 51/2 sacks.
- Ranked No. 4 in the Atlantic Coast Conference and No. 2 on the team with the 17 tackles for a loss in 2018.
- Saw action in all 13 games for the Hurricanes as a true freshman in 2017, posting nine tackles (five solo), three tackles for a loss and two sacks.
- As a senior at Lake Worth (Fla.) Community High School, posted a school-record 18 sacks, 97 tackles and 59 tackles for a loss
- Majored in religious studies.

2020 SEASON: Has played in all four contests...At Minnesota (Sept. 13): Played in first NFL game, seeing action on defense (six snaps) and special teams (two snaps)...Vs. Detroit (Sept. 20): Saw action for two snaps on defense... At New Orleans (Sept. 27): Due to injuries, saw increased action on defense, playing in 16 snaps while also seeing action on one play on special teams. Recorded first career solo tackle on defense... Vs. Atlanta (Oct. 5): Played in a season-high 24 defensive snaps.

JON	ATHAN (	GARVIN'S	NFL	RI	EG	U	LAF	R SE	ASC	ON D	EFE	NSI	VE :	ST/	١T١	STI	CS	;								
							T	ACKL	ES			IN	ITERC	EPT	ION	S	0.	. FU	MB			ST			MIS	SC
DATE	TEAM	GP	GS	TK	S	Α	TFL	YDS	SK	YDS	QBH	NO	YDS	LG	TD	PD	FF	FR	YDS	TK	S	Α	FF	FR	S	Α
2020	Packers	4	0	1	1	0	0	0	0.0	0.0	0	0	0	0	0	0	0	0	0	0	0	0	0	0	0	0
NFL T	OTALS	4	0	1	1	0	0	0	0.0	0.0	0	0	0	0	0	0	0	0	0	0	0	0	0	0	0	0

#### SINGLE-GAME HIGHS: DEFENSIVE

Total Tackles 1 at New Orleans Saints, Sep 27, 2020

					1	ACK	LES			IN.	TERC	EPT	ION	S	0.	FU	MB		S	T		MIS	C		
DATE	OPPONENT	P/S	ΤK	S A	SK	YDS	TFL	YDS	QBH	NO	YDS	LG	TD	PD	FF	FR	YDS	TK	S A	FF	FR	S	Α	W/L	SCORE
09/13	at Vikings	Р	0	0 0	0.0	0.0	0	0	0	0	0	0	0	0	0	0	0	0	0 0	0	0	0	0	W	43-34
09/20	Lions	Р	0	0 0	0.0	0.0	0	0	0	0	0	0	0	0	0	0	0	0	0 0	0	0	0	0	W	42-21
09/27	at Saints	Р	1	1 0	0.0	0.0	0	0	0	0	0	0	0	0	0	0	0	0	0 0	0	0	0	0	W	37-30
10/05	Falcons	Р	0	0 0	0.0	0.0	0	0	0	0	0	0	0	0	0	0	0	0	0 0	0	0	0	0	W	30-16
2020 T	OTALS	4-0	1	1 0	0.0	0.0	0	0	0	0	0	0	0	0	0	0	0	0	0 0	0	0	0	0	4-0	

Ht: 6-5 | Wt: 277 | Born: December 3, 1997 | NFL Games Played/Started: 19/1 | Acquired: D1a-19

# AT A GLANCE ...

- » Ranks No. 2 on the team with four pressures in 2020 and ranks No. 3 on the team with 1.5 sacks.
- » Played in all 16 games as a rookie and finished No. 5 on the team with 19 QB pressures. Also registered 30 tackles (14 solo), two sacks, three tackles for a loss, a fumble recovery and seven QB
- » Appeared in both 2019 playoff contests and registered two tackles (both assisted) and a QB pressure.
- » Earned first-team All-Big Ten recognition from the league's coaches as a sophomore and as a junior at the University of Michigan, also earning second-team honors from *The Associated Press* in both of those seagons
- » Was part of Michigan defenses that ranked in the top five in the country in total defense in all three of his seasons with the Wolverines (No. 2 in 2018, No. 3 in 2017, No. 1 in 2016).
- » Was named the 2015 All-USA Defensive Player of the Year by USA Today following his senior season at Paramus Catholic (N.J.) High School and was rated as the top prospect in the nation by Rivals.com. Scout.com and ESPN.

2020 SEASON: Has seen action in three games, registering seven tackles (three solo), a four hits (No. 2 on the team), 1.5 sacks (No. 2 on the team) and a tackle for a loss...Missed Week 4 with an ankle injury...At Minnesota (Sept. 13): Posted two tackles (one solo) and two QB hits while playing 32 snaps on defense and one on special teams. Hit QB Kirk Cousins late in the second quarter and with just under 10 minutes to go in the fourth quarter, with both plays resulting in incompletions...Vs. Detroit (Sept. 20): Played 33 snaps on defense and one on special teams, recording four tackles (two solo), a team-high 1.5 sacks, a tackle for a loss and was tied for the team lead with two QB hits. In the third quarter, pressured QB Matt Stafford on a play that resulted in an interception returned 7 yards for a TD. Sacked Stafford in the fourth quarter to force a third-and-30 the Lions did not convert...At New Orleans (Sept. 27): Suffered an ankle injury during the game that limited him to 18 snaps on defense and two on special teams, recording one tackle on defense...Vs. Atlanta (Oct. 5): Inactive (ankle).

RASI	HAN GAF	RY'S NFL RE	GUL	.AR	l SI	EAS	ON I	DEF	ENS	IVE	ST	ATI	STI	cs											
						T/	CKLE	S			IN	TERC	EPT	ION	S	0.	FU	MB			ST			MI	SC
DATE	TEAM	GP (	SS TK	S	Α	TFL	YDS	SK	YDS	QBH	NO	YDS	LG	TD	PD	FF	FR	YDS	TK	S	Α	FF	FR	S	Α
2019	Packers	16	0 30	14	16	3	16	2.0	13.0	7	0	0	0	0	0	0	1	0	0	0	0	0	0	0	0
2020	Packers	3	1 7	3	4	1	10	1.5	12.5	4	0	0	0	0	0	0	0	0	0	0	0	0	0	0	0
NFL T	OTALS	19	1 37	17	20	4	26	3.5	25.5	11	0	0	0	0	0	0	1	0	0	0	0	0	0	0	0

RAS	HAN GAF	RY'S NFL P	os	TS	EΑ	S	ON	DEF	EN:	SIVE	ST	\TI	STIC	s												
							Т	ACKL	ES			IN	ITERC	EPT	ION	S	0.	. FU	MB			ST			MIS	SC
DATE	TEAM	GP	GS	TK	S	Α	TFL	YDS	SK	YDS	QBH	NO	YDS	LG	TD	PD	FF	FR	YDS	TK	S	Α	FF	FR	S	Α
2019	Packers	2	0	2	0	2	0	0	0.0	0.0	0	0	0	0	0	0	0	0	0	0	0	0	0	0	0	0
NFL T	OTALS	2	0	2	0	2	0	0	0.0	0.0	0	0	0	0	0	0	0	0	0	0	0	0	0	0	0	0

#### SINGLE-GAME HIGHS: DEFENSIVE

Total Tackles 6 vs. Denver Broncos, Sep 22, 2019 4 vs. Detroit Lions, Sep 20, 2020

...2 more at 4.

Sacks 1.5 vs. Detroit Lions, Sep 20, 2020 1.0 vs. Chicago Bears, Dec 15, 2019

...1 more at 1.0.

Fumble Recoveries Tackles For Loss 1 vs. Denver Broncos, Sep 22, 2019

1 vs. Detroit Lions, Sep 20, 2020

1 vs. Chicago Bears, Dec 15, 2019

...2 more at 1.

					1	ACK	LES			IN	TERC	EPT	ION	S	0.	FU	MB		S	Ī		MIS	SC		
DATE	OPPONENT	P/S	TK	S A	SK	YDS	TFL	YDS	QBH	NO	YDS	LG	TD F	PD	FF	FR	YDS	TK	S A	FF	FR	S	Α	W/L	SCORE
09/13	at Vikings	Р	2	1 1	0.0	0.0	0	0	2	0	0	0	0	0	0	0	0	0	0 0	0	0	0	0	W	43-34
09/20	Lions	Р	4	2 2	1.5	12.5	1	10	2	0	0	0	0	0	0	0	0	0	0 0	0	0	0	0	W	42-21
09/27	at Saints	S	1	0 1	0.0	0.0	0	0	0	0	0	0	0	0	0	0	0	0	0 0	0	0	0	0	W	37-30
10/05	Falcons								G/	٩ME	INAC	TIV	E/IN	JU	RY									W	30-16
2020 T	OTALS	3-1	7	3 4	1.5	12.5	1	10	4	0	0	0	0	0	0	0	0	0	0 0	0	0	0	0	4-0	

Ht: 5-11 | Wt: 197 | Born: February 2, 1995 | NFL Games Played/Started: 13/1 | Acquired: FA-18

# AT A GLANCE ...

- » Played in two games with one start last season and posted seven tackles (four solo) and a pass defensed before being placed on injured reserve (ankle) on Sept. 16, 2019. Was activated from injured reserve on Jan. 18, 2020, but was inactive for the NFC Championship Game.
- » Played in eight games as a rookle before being placed on injured reserve (ankle) on Dec. 8, 2018. Registered three tackles (two solo), a sack and a pass defensed on defense as well as contributing on special teams with five tackles, a forced fumble and a 26-yard carry on a fake punt.
- » Started 39 of 58 games played in five years for James Madison, amassing 292 tackles (161 solo) and five tackles for a loss. Posted 34 passes defensed as well as 14 interceptions for 258 return yards, both school records.
- » Was a first-team All-Colonial Athletic Association honoree as a fifth-year senior in 2017 after posting 82 tackles (44 solo), five interceptions, 12 passes defensed, a forced fumble and a fumble recovery.
- Attended First Colonial (Virginia Beach, Va.) High School, where he lettered at RB, WR, CB and S for one season. Intercepted five passes on defense and had 900 yards of total offense and five TDs as a WR in his lone varsity season, earning first-leam All-Beach District honors.

2020 SEASON: Has played in three games and has posted 10 tackles (six solo), one sack, one tackle for a loss and one quarterback hit...Also has one tackle on special teams...Was inactive for one contest (quadricep)...Va. Minnesota (Sept. 13): Inactive (quadricep)...Vs. Detroit (Sept. 20): Played on 21 snaps on defense and four snaps on special teams in his season debut, making two tackles (both solo) on defense...At New Orleans (Sept. 27): Saw action on six plays on defense and 12 plays on special teams, making one assisted tackle on defense...Vs. Atlanta (Oct. 5): Played 50 snaps and registered a career-high seven tackles (four solo), a sack, a tackle for a loss and a quarterback hit. Also played 12 snaps on special teams and made a tackle. With 1:55 remaining in the second quarter, ran down QB Matt Ryan for an 11-yard sack.

RAVI	EN GREE	ENE'S NFL	L REC	ЭU	LA	R	SEA	102	N D	EFE	NSIV	E S	TAT	ris'	TIC	s										
							T	ACKLI	ES			IN	TERC	EPT	ION	S	0.	FU	MB			ST			MI	SC
DATE	TEAM	GP	GS	TK	S	Α	TFL	YDS	SK	YDS	QBH	NO	YDS	LG	TD	PD	FF	FR	YDS	TK	S	Α	FF	FR	S	Α
2018	Packers	8	0	3	2	1	1	12	1.0	12.0	1	0	0	0	0	1	0	0	0	2	2	0	1	0	0	0
2019	Packers	2	1	7	4	3	0	0	0.0	0.0	0	0	0	0	0	1	0	0	0	0	0	0	0	0	0	0
2020	Packers	3	0	10	6	4	1	11	1.0	11.0	1	0	0	0	0	0	0	0	0	1	1	0	0	0	0	0
NFL TO	OTALS	13	1	20	12	8	2	23	2.0	23.0	2	0	0	0	0	2	0	0	0	3	3	0	1	0	0	0

#### SINGLE-GAME HIGHS: DEFENSIVE

 Total Tackles
 7 vs. Atlanta Falcons, Oct 05, 2020

 6 at Chicago Bears, Sep 05, 2019

 Sacks
 1.0 vs. Atlanta Falcons, Oct 05, 2020

 1.0 vs. Miami Dolphins, Nov 11, 2018

 Passes Defensed
 1 at Chicago Bears, Sep 05, 2019

1 vs. Miami Dolphins, Nov 11, 2018

...1 more at 1.

Special Teams Forced Fumbles 1 vs. San Francisco 49ers, Oct 15, 2018

												1-				,								
					Ī	TACKI	LES			INT	ERC	PTI	ONS	S	0. F	UMB		S	Г		MIS	C		
DATE	OPPONENT	P/S	TK	S A	SK	YDS	TFL	YDS	QBH	NO	YDS	LG T	TD F	PD	FF F	R YDS	TK	S A	FF	FR	S	Α	W/L	SCORE
09/13	at Vikings								G/	AME	INAC	TIVI	E/IN	JU	RY								W	43-34
09/20	Lions	Р	2	2 (	0.0	0.0	0	0	0	0	0	0	0	0	0	0 0	0	0 0	0	0	0	0	W	42-21
09/27	at Saints	Р	1	0 1	0.0	0.0	0	0	0	0	0	0	0	0	0	0 0	0	0 0	0	0	0	0	W	37-30
10/05	Falcons	Р	7	4 3	1.0	11.0	1	11	1	0	0	0	0	0	0	0 0	1	1 0	0	0	0	0	W	30-16
2020 T	OTALS	3-0	10	6 4	1.0	11.0	- 1	11	1	0	0	0	0	0	0	0 0	1	10	0	0	0	0	4-0	

Ht: 6-0 | Wt: 196 | Born: September 18, 1994 | NFL Games Played/Started: 8/0 | Acquired: D6a-19

#### AT A GLANCE ...

- » Appeared in four games as a rookie in 2019, seeing time on special teams and defense.
- » Played in 42 games with 35 starts at the University of Toledo, totaling 114 tackles (85 solo), two interceptions, 29 passes defensed, a forced fumble and a fumble recovery.
- » As a senior in 2018, started all 13 games and set career highs in tackles (43), solo tackles (33) and passes defensed (13, tied for No. 1 in the Mid-American Conference).
- » Began his collegiate career as a walk-on, earning a scholarship after the 2016 season. Was awarded the team's Binder Memorial Award as the team's top walk-on in 2016, and was UT's 2018 nominee for the Burlsworth Trophy, awarded annually to the best player in the nation who began his career as a walk-on.
- Earned all-county and all-conference honors in his junior and senior seasons at Burlington Township (N.J.) High School.

2020 SEASON: Has played in all four games and has registered one solo tackle and two passes defensed. Has also made one special teams tackle...At Minnesota (Sept. 13): Appeared on 10 plays on special teams, notching the first assisted special teams tackle of his NFL career on kickoff coverage at the end of the third quarter...Vs. Detroit (Sept. 20): Played on five plays on defense and 12 on special teams...At New Orleans (Sept. 27): Saw action on nine snaps on special teams...Vs. Atlanta (Oct. 5): Played 12 snaps on defense, recording his first career tackle and two passes defensed. Late in the fourth quarter, hit WR Olamide Zaccheaus as the pass arrived to force an incompletion and record his first career pass defensed. On the game's final play, punched the ball out of WR Christian Blake's hands to force another incompletion.

KA'D	AR HOL	LMAN'S NF	L R	EG	U	L	AR S	SEAS	108	I DE	FEN	SIV	E ST	ΓΑΊ	IS.	ΓIC	s									
							T	ACKL	ES			IN	TERC	EPT	ION	S	0.	FU	MB			ST			MI	SC
DATE	TEAM	GP	GS	TK	S	Α	TFL	YDS	SK	YDS	QBH	NO	YDS	LG	TD	PD	FF	FR	YDS	TK	S	Α	FF	FR	S	Α
2019	Packers	4	0	0	0	0	0	0	0.0	0.0	0	0	0	0	0	0	0	0	0	0	0	0	0	0	0	0
2020	Packers	4	0	1	1	0	0	0	0.0	0.0	0	0	0	0	0	2	0	0	0	1	0	1	0	0	0	0
NFL TO	OTALS	8	0	1	1	0	0	0	0.0	0.0	0	0	0	0	0	2	0	0	0	1	0	1	0	0	0	0

#### SINGLE-GAME HIGHS: DEFENSIVE

Total Tackles 1 vs. Atlanta Falcons, Oct 05, 2020 Special Teams Tackles 1 at Minnesota Vikings, Sep 13, 2020

Passes Defensed 2 vs. Atlanta Falcons, Oct 05, 2020

					Ţ	ACK	LES			IN.	TERC	EPT	ION	S	0.	FU	MB		S	T		MIS	C		
DATE	OPPONENT	P/S	TK	S A	SK	YDS	TFL	YDS	QBH	NO	YDS	LG	TD	PD	FF	FR	YDS	TK	S A	FF	FR	S	Α	W/L	SCORE
09/13	at Vikings	Р	0	0 0	0.0	0.0	0	0	0	0	0	0	0	0	0	0	0	1	0 1	0	0	0	0	W	43-34
09/20	Lions	Р	0	0 0	0.0	0.0	0	0	0	0	0	0	0	0	0	0	0	0	0 0	0	0	0	0	W	42-21
09/27	at Saints	Р	0	0 0	0.0	0.0	0	0	0	0	0	0	0	0	0	0	0	0	0 0	0	0	0	0	W	37-30
10/05	Falcons	Р	1	1 0	0.0	0.0	0	0	0	0	0	0	0	2	0	0	0	0	0 0	0	0	0	0	W	30-16
2020 T	OTALS	4-0	1	10	0.0	0.0	0	0	0	0	0	0	0	2	0	0	0	1	0 1	0	0	0	0	4-0	

Ht: 6-0 | Wt: 196 | Born: April 3, 1996 | NFL Games Played/Started: 34/10 | Acquired: D2-18

# AT A GLANCE ...

- » Played in 14 regular-season games in 2019, posting four tackles (two solo) on defense and six tackles on special teams while also appearing in the NFC Championship Game and registering a tackle on special teams.
- » Played in all 16 games with 10 starts as a rookie in 2018 and posted 59 tackles (37 solo), a tackle for a loss, a QB pressure and 13 passes defensed (No. 2 on the team). Added three tackles on special teams and a recovery of a blocked punt for a TD.
- » Named a permanent team captain on defense for lowa in 2017 and was a consensus first-team All-American as well as first-team All-Big Ten by the league's coaches and media.
- » Set career highs as a junior in 2017 in games started (13), tackles (48), solo tackles (34), passes defensed (26, No. 1 in the nation), interception return yards (168, No. 2 in the nation) and forced fumbles (one), while his career-best eight interceptions led the nation and tied the single-season school record.
- nation and tied the single-season school record.

  Along with football, lettered four times in basketball and three times in track and field at Lake Dallas High School in Corinth, Texas.

2020 SEASON: Played in all four games, seeing time on defense and special teams...At Minnesota (Sept. 13): Saw action on two plays on defense and 14 plays on special teams, but did not record a statistic...Vs. Detroit (Sept. 20): Played five snaps on defense and 19 on special teams, recording one pass defensed and returning one punt for 6 yards. It was his third career punt return and first since 2018...At New Orleans (Sept. 27): Saw action on 16 snaps on special teams...Vs. Atlanta (Oct. 5): Played in a season high 28 snaps on defense, recording two solo tackles, and saw action on 11 special teams plays.

JOSH	H JACKS	ON'S NFL R	EGl	JLA	RS	SEA	SON	DE	FEN	ISIV	E S	TAT	IST	ΓIC	s										
						TA	CKLE	S			IN	TERC	EPT	ION	S	0.	. FU	MB			ST			MI	SC
DATE	TEAM	GP (	S TI	S	Α	TFL	YDS	SK	YDS	QBH	NO	YDS	LG	TD	PD	FF	FR	YDS	ΤK	S	Α	FF	FR	S	Α
2018	Packers	16	10 5	37	22	1	1	0.0	0.0	0	0	0	0	0	13	0	0	0	4	4	0	0	1	0	0
2019	Packers	14	0 4	1 2	2	0	0	0.0	0.0	0	0	0	0	0	0	0	0	0	5	5	0	0	0	0	0
2020	Packers	4	0 :	2	0	0	0	0.0	0.0	0	0	0	0	0	1	0	0	0	0	0	0	0	0	0	0
NFL TO	OTALS	34	10 6	41	24	- 1	- 1	0.0	0.0	0	0	0	0	0	14	0	0	0	9	9	0	0	1	0	0

Josi	H JACKS	ON'S NFL	PO:	STS	ŝΕ	Α	102	I DE	FEN	ISIV	E ST	ΑT	ISTI	cs												
							Т	ACKL	ES			IN	ITERC	EPT	ION	S	0.	. FU	MB			ST			MI	SC
DATE	TEAM	GP	GS	TK	S	Α	TFL	YDS	SK	YDS	QBH	NO	YDS	LG	TD	PD	FF	FR	YDS	TK	S	Α	FF	FR	S	Α
2019	Packers	1	0	0	0	0	0	0	0.0	0.0	0	0	0	0	0	0	0	0	0	1	1	0	0	0	0	0
NFL T	OTALS	1	0	0	0	0	0	0	0.0	0.0	0	0	0	0	0	0	0	0	0	1	1	0	0	0	0	0

# SINGLE-GAME HIGHS: DEFENSIVE

Total Tackles 9 at Minnesota Vikings, Nov 25, 2018
7 vs. Buffalo Bills, Sep 30, 2018
Passes Defensed 2 vs. Atlanta Falcons. Dec 09, 2018

Passes Defensed 2 vs. Atlanta Falcons, Dec 09, 2018 2 at New England Patriots, Nov 04, 2018

..2 more at 2.

Tackles For Loss 1 vs. Chicago Bears, Sep 09, 2018

Special Teams Tackles

2 at San Francisco 49ers, Nov 24, 2019 1 at Minnesota Vikings, Dec 23, 2019

...6 more at 1.

Special Teams Fumble Recoveries 1 at Chicago Bears, Dec 16, 2018

					T	ACK	LES			IN.	TERC	EPT	ION	S	0.	FU	MB		S	T		MIS	C		
DATE	OPPONENT	P/S	TK S	S A	SK	YDS	TFL	YDS	QBH	NO	YDS	LG	TD	PD	FF	FR	YDS	ΤK	S A	FF	FR	S	Α	W/L	SCORE
09/13	at Vikings	Р	0 (	0 0	0.0	0.0	0	0	0	0	0	0	0	0	0	0	0	0	0 0	0	0	0	0	W	43-34
09/20	Lions	Р	0 (	0 0	0.0	0.0	0	0	0	0	0	0	0	1	0	0	0	0	0 0	0	0	0	0	W	42-21
09/27	at Saints	Р	0 (	0 0	0.0	0.0	0	0	0	0	0	0	0	0	0	0	0	0	0 0	0	0	0	0	W	37-30
10/05	Falcons	Р	2 2	2 0	0.0	0.0	0	0	0	0	0	0	0	0	0	0	0	0	0 0	0	0	0	0	W	30-16
2020 T	OTALS	4-0	2 2	2 0	0.0	0.0	0	0	0	0	0	0	0	1	0	0	0	0	0 0	0	0	0	0	4-0	

Ht: 6-5 | Wt: 311 | Born: December 26, 1995 | NFL Games Played/Started: 20/18 | Acquired: D2-19

# AT A GLANCE ...

- » Played in all 16 games and started the final 14 contests of the season at left guard as a rookie in 2019, taking over for injured G Lane Taylor in Week 3.
- Was named to the PFWA All-Rookie team, only the second Packers guard to be selected since 1974 (Daryn Colledge, 2006)
- Helped clear the way for RB Aaron Jones, who posted a career-high 1,084 rushing yards and a career-best 16 rushing TDs, which was tied for the NFL lead in 2019 and was the second most in team history behind only FB Jim Taylor (19 in 1962).

  Selected by the Packers in the second round (No. 44 overall) of the
- 2019 NFL Draft, becoming just the second Mississippi State offensive lineman since 2000 to be selected in the first two rounds
- of the draft (Packers T Derek Sherrod, first round, 2011) Played in 49 career contests with 34 starts at Mississippi State opening games at four different positions on the offensive line (26 at C, five at LT, two at LG, one at RT).
- Earned first-team All-America honors from The Athletic as a senior and was the recipient of the Kent Hull Trophy, awarded annually to the top offensive lineman in the state of Mississippi

2020 SEASON: Has started all four games, opening three at LG and one at RT...Has helped the Packers rank No. 1 in the NFL in scoring (38.0 ppg), yards per play (6.83 avg.), sacks allowed (three), time of possession (34:20) and giveaways (zero), No. 2 in total offense (445.5 ypg), No. 3 in passing offense (294.8 ypg),

and No. 5 in rushing offense (150.8) and yards per carry (5.07 avg.)...Part of a line that has allowed just three sacks on the season, the fewest allowed by the Packer's in the first four games of the season since 2004 (three)...At Minnesota (Sept. 13): of the Season Since 2004 (Inree)...AI minnesura (Sept. 15). Started at RT for the first time in his career, appearing on the first 32 snaps of the game there before moving back to LG after an injury to Lucas Patrick (shoulder). Played the final 46 snaps of the game at LG, helping the Packers register their first zero-sack game against the Vikings since Oct. 24, 2010, and their first game in franchise history with 40-plus points, 500-plus yards, 30-plus first downs and no turnovers. Blocked for QB Aaron Rodgers as Tirst downs and no turnovers. Blocked for UB Aaron Rodgers as the connected on 32 of 44 passes for 364 yards and four TDs with no INTs for a 127.5 rating...Vs. Detroit (Sept. 20): Started at LG and played all 73 snaps, helping clear holes for RB Aaron Jones career-high 168 rushing yards and two TDs on 18 carries (9.3 avg.) as Jones finished with a career-best 236 yards from scrimmage, the third most in a game in franchise history. Part of an offense that racked up 259 yards rushing on 35 attempts (7.4 avg.), the top yardage total by Green Bay since Dec. 28, 2003, vs. Denver (262 yards on 34 carries). Also was part of a line that allowed just one sack of Rodgers on the afternoon...At New Orleans (Sept. 27): Started at LG and played all 62 snaps as the Uneallowed just one sack on the evening and protected Rodgers as he connected on 21 of 32 passes for 283 yards and three TDs for a 124.9 rating Vs. Atlanta (Oct. 5): Started at LG and played all 63 snaps, helping protect Rodgers as he was sacked just once on the evening and completed 27 of 33 passes for 327 yards and four TDs with no INTs for a 147.5 rating.

ELG1	TON JENI	(INS' NFI	L REG	ULAR SEASON STATISTICS
DATE	TEAM	GP	GS	
2019	Packers	16	14	
2020	Packers	4	4	
NFL TO	DTALS	20	18	

ELG	ON JENK	INS' NFL	L POST	ISEASON STATISTICS
DATE	TEAM	GP	GS	
2019	Packers	2	2	
NFL T	OTALS	2	2	

Ht: 5-9 | Wt: 208 | Born: December 2, 1994 | NFL Games Played/Started: 44/32 | Acquired: D5b-17

#### AT A GLANCE ...

- » Has scored 25 total TDs since 2019, No. 1 in the league.
  » Was tied for the NFL lead in rushing TDs (16) in 2019, the second most in team history behind only FB Jim Taylor (19 in 1962), and was tied for the league lead with 19 total TDs, which tied for the second most in franchise annals behind only RB Ahman Green (20 in 2003).
- » Including playoffs, posted a team-record 23 TDs last season,
- topping Green's single-season franchise high of 22 TDs in 2003.

  Rushed for 28 TDs from 2017-19, the most ever by a Packer in his first three seasons in the NFL.
- » Is one of only five RBs in league history to post 2,000-plus rushing yards and 25-plus rushing TDs with an average of 5-plus yards per carry in their first three seasons (Paul Lowe, Gale Sayers, Jim Brown, Larry Johnson).
- » Is one of only two active NFL running backs (Browns RB Nick Chubb) with 500-plus career rushing attempts and an average of 5plus yards per carry (5.11 average on 515 attempts).
- Ranked No. 1 in the league in yards per carry (5.47) in 2018, the first Packer to lead the league in the category since the NFL went to a 16-came schedule in 1978.
- » His average of 5.47 yards per carry in 2018 was the second-best single-season mark in franchise history among Packers with 100plus carries behind only RB Gerry Ellis (5.49 in 1985).
- Finished his career at Texas-El Paso ranked No. 1 in school history in rushing yards (4,114) and 100-yard rushing games (17), No. 2 in rushing touchdowns (33) and all-purpose yards (4,760), and No. 3 in rushing attempts (688) and points (240).

2020 SEASON: Has started all four games and has posted 374 rushing yards and four TDs on 65 carries (5.8 avg.)...Ranks tied for No. 4 in the league in rushing yards and tied for No. 6 in rushing TDs...Among players with 50-plus rushing attempts, ranks No. 2 in the league in yards per carry...Also has 15 receptions for 135 yards (9.0 avg.) and two TDs, giving him six total TDs on the season (tied for No. 3 in NFL)...Ranks No. 7 in the league in yards from scrimmage with 509...Among RBs with

60-plus touches, ranks No. 2 in the NFL in yards per touch (6.4 avg.)...His 509 yards from scrimmage are the most by a Packer through four games since RB Ahman Green recorded 551 in 2003...At Minnesota (Sept. 13): Posted 66 rushing yards and a TD on 16 carries (4.1 avg.) along with four receptions for 10 yards (2.5 avg.). Scored from 5 yards out with 3:19 remaining in the game, giving him at least one rushing TD in each of his last four games against Minnesota as he matched the longest streak against the Vikings in team history (Paul Hornung, Elijah Pitts, Eddle Lacy)...Vs. Detroit (Sept. 20). Finished with a career-high 168 yards and two TDs on 18 carries (9.3 avg.) and added 68 yards and a TD on four catches (17.0 avg.), giving him a career-high 236 yards from scrimmage, the third most in a game in team instory behind only Billy Howton (257 on Oct. 21, 1956) and Don Hutson (237 on Nov. 21, 1943). Became the first player in franchise history to have two games with 225-plus yards from scrimmage (226 at Kansas City on Oct. 27, 2019). On the opening play from scrimmage in the second half, took it up the middle for a 75-yard TD run that was the longest by a Packer since Green's 90-yard TD run v. Dallas on Oct. 24, 2004. Became the first player in team history to post 150-plus rushing yards, two-plus rushing TDs, 65-plus receiving yards and a receiving TD in a game. Was just the fifth NFL player singe the 1970 AFL-NFL merger to hit those marks in a single game (Delvin Williams, 1976; Franco Harris, 1979; Priest Holmes, 2002; Chris Johnson, 2009). At New Orleans (Sept. 27): Led the team with 69 rushing yards and a TD on 16 carries (4.3 avg.), giving him a rushing TD in each of the first three games, the first Green Bay RB to do since Brent Fullwood in 1989. Added two receptions for 40 yards (8.0 avg.), and a TD. Scored on a 6-yard reception in the first quarter, giving him at least one TD in each of the first four games of the season (Billy Howton, 1952; Donny Anderson, 1971; Bill Schroeder, 2001; Jordy Nelson, 2016

#### **REGULAR SEASON COMPARISON: RUSHING - TAMPA BAY BUCCANEERS**

DATE OPP	W/L GP/GS	CAR	YDS.	AVG.	TD	LG
12/3/17 GB vs. TB	W P	1	20	20.0	1	20t
TOTALS	1/0 1/0	1	20	20.0	1	20T

#### **AARON JONES' NFL REGULAR SEASON RUSHING/RECEIVING STATISTICS** DATE TD NO. YDS AVG LG 448 9 0 2017 12 4 81 46t 4 9 22 24 Packers 5.5 2018 8 8 Packers 12 133 728 5.5 67 206 79 24t 26 1 2019 16 16 236 1,084 4.6 56t 16 49 474 9.7 67t 3 **Packers Packers** 4 4 65 374 5.8 75t 4 15 135 9.0 30 2 NFL TOTALS 44 32 2.634 5.1 32 8.5 67t 6

AAR	ON JONES	' NFL P	OSTSI	EASON	RUSHIN	IG/RECE	IVING	STAT	<b>FISTICS</b>	;			
					RU	SHING				REC	EIVING		
DATE	TEAM	GP	GS	NO.	YDS.	AVG.	LG	TD	NO.	YDS.	AVG.	LG	TD
2019	Packers	2	2	33	118	3.6	23	3	6	31	5.2	9t	1
NFL T	OTALS	2	2	33	118	3.6	23	3	6	31	5.2	9t	1

AAR	ON JONE	S' NFL REC	BULAR SI	EASON F	RETUR	N STA	TISTICS	;				
			KICKOFF	RETURNS					PUNT RETU	JRNS		
DATE	TEAM	RET.	YDS.	AVG.	LG	TD	NO.	FC	YDS.	AVG.	LG	TD
2017	Packers	0	0	0.0	0	0	0	0	0	0.0	0	0
2018	Packers	0	0	0.0	0	0	0	0	0	0.0	0	0
2019	Packers	0	0	0.0	0	0	0	0	0	0.0	0	0
2020	Packers	0	0	0.0	0	0	0	0	0	0.0	0	0
NFI TO	OTALS	0	0	0.0	0	0	0	0	0	0.0	0	0

AAR	ON JONES	' NFL POS	TSEASO	N RETU	RN ST	ATIST	ics					
			KICKOFF	RETURNS					PUNT RETL	JRNS		
DATE	TEAM	RET.	YDS.	AVG.	LG	TD	NO.	FC	YDS.	AVG.	LG	TD
2019	Packers	0	0	0.0	0	0	0	0	0	0.0	0	0
NFL TO	OTALS	0	0	0.0	0	0	0	0	0	0.0	0	0

#### SINGLE-GAME HIGHS: RUSHING/RECEIVING

Rush Attempts	25 at Detroit Lions, Dec 29, 2019 23 at Minnesota Vikings, Dec 23, 2019 1 more at 23.
Rushing Yards	168 vs. Detroit Lions, Sep 20, 2020
	154 at Minnesota Vikings, Dec 23, 2019
Longest Runs	75t vs. Detroit Lions, Sep 20, 2020
	67 vs. Miami Dolphins, Nov 11, 2018
Rushing TDs	4 at Dallas Cowboys, Oct 06, 2019
	3 vs. Carolina Panthers, Nov 10, 2019
Receptions	7 at Kansas City Chiefs, Oct 27, 2019
	7 at Dallas Cowboys, Oct 06, 2019
Receiving Yards	159 at Kansas City Chiefs, Oct 27, 2019
•	75 at Dallas Cowboys, Oct 06, 2019

**Longest Receptions** Receiving TDs

All-purpose yards

Most TDs

67t at Kansas City Chiefs, Oct 27, 2019 50 at Kansas City Chiefs, Oct 27, 2019 2 at Kansas City Chiefs, Oct 27, 2019 1 vs. Atlanta Falcons, Oct 05, 2020 ...3 more at 1. ...3 more at 1. 236 vs. Detroit Lions, Sep 20, 2020 226 at Kansas City Chiefs, Oct 27, 2019 1 at Minnesota Vikings, Dec 23, 2019 4 at Dallas Cowboys, Oct 06, 2019 3 vs. Detroit Lions, Sep 20, 2020 Miscellaneous Tackles

...1 more at 3.

#### 100-YARD RECEIVING GAMES (1): REGULAR SEASON

DATE	TEAM	NO.	YDS.	AVG.	LG	TD
10/27/19	at Chiefs	7	159	22.7	67t	2
100-YAF	RD RUSHING GA	AMES (9): REGUL	AR SEASON			
DATE	TEAM	ATT.	YDS.	AVG.	LG	TD
10/08/17	at Cowboys	19	125	6.6	22	1
10/22/17	SAINTS	17	131	7.7	46t	1
11/11/18	DOLPHINS	15	145	9.7	67	2
09/15/19	VIKINGS	23	116	5.0	15	1
10/06/19	at Cowboys	19	107	5.6	18t	4
12/08/19	WASHINGTON	16	134	8.4	42	1
12/23/19	at Vikings	23	154	6.7	56t	2
12/29/19	at Lions	25	100	4.0	14	0
09/20/20	LIONS	18	168	9.3	75t	2

			RUSHING					RECEIVING						
DATE	OPPONENT	P/S	NO.	YDS.	AVG.	LG	TD	NO.	YDS.	AVG.	LG	TD	W/L	SCORE
09/13	at Vikings	S	16	66	4.1	15	1	4	10	2.5	6	0	W	43-34
09/20	Lions	S	18	168	9.3	75t	2	4	68	17.0	30	1	W	42-21
09/27	at Saints	S	16	69	4.3	19	1	2	17	8.5	12	0	W	37-30
10/05	Falcons	S	15	71	4.7	23	0	5	40	8.0	23	1	W	30-16
2020 TOTALS		4-4	65	374	5.8	75t	4	15	135	9.0	30	2	4-0	

Ht: 6-3 | Wt: 288 | Born: September 26, 1996 | NFL Games Played/Started: 18/3 | Acquired: D5-19

### AT A GLANCE ...

- » Last name is pronounced kee-kee.
- » Played in 14 games as a rookie and posted 11 tackles (seven solo) and a QB pressure. Also saw action in both playoff contests and recorded three tackles (all solo), including a tackle for a loss.
- » Moved into the starting lineup early in his sophomore campaign and went on to start the final 35 games of his career. Did not miss a game at Texas A&M, appearing in all 52 contests from 2015-18.
- » Started all 13 games for the Aggies as a senior in 2018 and led the team with a career-high seven sacks. Ranked No. 2 on the team with a career-best 11 tackles for a loss.
- » Earned all-state honors as a senior at George Ranch High School in Richmond, Texas, after recording 60 tackles, 10 tackles for a loss and five sacks

2020 SEASON: Has played in all four games with three starts, recording seven tackles (all solo), two sacks, one tackle for a

loss, two quarterback hits, one forced fumble and one pass defensed...At Minnesota (Sept. 13): Made his first NFL start, appearing on 29 snaps on defense and three snaps on special teams...Vs. Detroit (Sept. 20): Started and played on 35 defensive snaps and three special teams snaps, making two tackles (both solo). Late in the first quarter, shed T Tyrell Crosby's block to drop RB Adrian Peterson for no gain. Stood up G Oday Aboushi early in the third quarter to again stop Peterson for no gain...At New Orleans (Sept. 27): Played on 28 snaps on defense and seven on special teams, recording two tackles (both solo), one tackle for a loss, one pass defensed, one forced fumble and a team-leading two sacks. Early in the second quarter, raa stunt with LB Rashan Gary to beat G Andrus Peat and strip-sack QB Drew Brees, the first sack and first forced fumble of his NFL career. Late in the second quarter got past Peat for a second time to drop Brees for a 7-yard sack on first down. Four plays later, got a hand up to defletc a pass from Brees over the middle and record the first pass defensed of his career...Vs. Atlanta (Oct. 5): Started and appeared on 35 defensive snaps, making three tackles (all Solo). Also played three snaps on special teams.

KING	SLEY K	EKE'S NFL	. RE	GU	IL/	۱R	SE	ASO	N D	EFE	NSI	/E	STA	TIS	TIC	cs										
							T	ACKLI	ES			IN	TERC	EPT	ION	S	0.	. FU	MB			ST			MI	SC
DATE	TEAM	GP	GS	TK	S	Α	TFL	YDS	SK	YDS	QBH	NO	YDS	LG	TD	PD	FF	FR	YDS	TK	S	Α	FF	FR	S	Α
2019	Packers	14	0	11	7	4	0	0	0.0	0.0	1	0	0	0	0	0	0	0	0	0	0	0	0	0	0	0
2020	Packers	4	3	7	7	0	1	7	2.0	13.0	2	0	0	0	0	1	1	0	0	0	0	0	0	0	0	0
NFL TO	OTALS	18	3	18	14	4	1	7	2.0	13.0	3	0	0	0	0	1	1	0	0	0	0	0	0	0	0	0

KING	SLEY KI	EKE'S NFL F	os	ΓS	E/	ASO	N DE	FE	NSI	/E S	TAT	гіѕт	ıcs	\$											
						T	ACKL	ES			IN	TERC	EPT	ION	S	0.	. FU	MB			ST			MI	SC
DATE	TEAM	GP G	ST	( 5	SA	TFL	YDS	SK	YDS	QBH	NO	YDS	LG	TD	PD	FF	FR	YDS	TK	S	Α	FF	FR	S	Α
2019	Packers	2	0 3	3 3	3 0	1	1	0.0	0.0	0	0	0	0	0	0	0	0	0	0	0	0	0	0	0	0
NFL TO	OTALS	2	0 3	3 3	3 0	1	1	0.0	0.0	0	0	0	0	0	0	0	0	0	0	0	0	0	0	0	0

# SINGLE-GAME HIGHS: DEFENSIVE

Total Tackles 4 at Los Angeles Chargers, Nov 03, 2019 Fr 3 vs. Atlanta Falcons, Oct 05, 2020 Tr

Sacks 2.0 at New Orleans Saints, Sep 27, 2020
Passes Defensed 1 at New Orleans Saints, Sep 27, 2020

Forced Fumbles 1 at New Orleans Saints, Sep 27, 2020 Tackles For Loss 1 at New Orleans Saints, Sep 27, 2020

														_							_				
					1	ACK	LES			IN.	TERC	EPT	ION	S	0.	FUI	MB		S	Ī		MIS	C		
DATE	OPPONENT	P/S	TK	S A	SK	YDS	TFL	YDS	QBH	NO	YDS	LG	TD	PD	FF	FR	YDS	TK	S A	FF	FR	S	Α	W/L	SCORE
09/13	at Vikings	S	0	0 0	0.0	0.0	0	0	0	0	0	0	0	0	0	0	0	0	0 0	0	0	0	0	W	43-34
09/20	Lions	S	2	2 0	0.0	0.0	0	0	0	0	0	0	0	0	0	0	0	0	0 0	0	0	0	0	W	42-21
09/27	at Saints	Р	2	2 0	2.0	13.0	1	7	2	0	0	0	0	1	1	0	0	0	0 0	0	0	0	0	W	37-30
10/05	Falcons	S	3	3 0	0.0	0.0	0	0	0	0	0	0	0	0	0	0	0	0	0 0	0	0	0	0	W	30-16
2020 T	OTALS	4-3	7	7 0	2.0	13.0	- 1	7	2	0	0	0	0	1	1	0	0	0	0 0	0	0	0	0	4-0	

Ht: 6-3 | Wt: 200 | Born: May 5, 1995 | NFL Games Played/Started: 34/29 | Acquired: D2a-17

### AT A GLANCE ...

- » Appeared in 15 games with 14 starts in 2019 and posted career highs across the board with 59 tackles (45 solo), a sack, a teamleading five interceptions (tied for No. 4 in the NFL) and 18 passes defensed (No. 2 on the team).
- » In 2018, started all six games he appeared in during a season shortened by groin and hamstring injuries. Recorded 22 tackles (16 solo), a tackle for a loss, an interception, a fumble recovery and a nass defensed
- » Appeared in nine games with five starts as a rookie in 2017 registering 31 tackles (23 solo), a tackle for a loss and eight passes defensed before being placed on injured reserve (shoulder) on Dec.
- » Played in all 48 games with 35 starts in his four seasons at Washington and registered 165 tackles (107 solo), 81/2 tackles for a loss, six interceptions, 28 passes defensed, two forced fumbles and two fumble recoveries. Earned honorable mention All-Pacific-12 recognition as a junior and senior.
- Started all 14 games at cornerback as a senior in 2016 as he helped the Huskies to their first conference title since 2000 and their first College Football Playoff berth.
- Won the Tyee Sports Council Community Service Award at the team's postseason banquet and was an honorable mention Academic All-Pac-12 selection in 2016.

2020 SEASON: Started all four games and is tied for No. 4 on the team in solo tackles (12)...At Minnesota (Sept. 13): Tied for No. 2 on the team with four solo tackles as part of a five-tackle performance and played in 51 of 52 defensive snaps, the third periorinance and played in 51 of 52 detensive snaps, the fillromost on the defense and a game high for the secondary...Vs. Detroit (Sept. 20): Played 53 snaps and tied for No. 2 on the team with four tackles (three solo)...At New Orleans (Sept. 27): Saw action on all 61 defensive snaps, registering four tackles (three solo)...Vs. Atlanta (Oct. 5): Saw action on 30 plays and registered three tackles (two solo) before a quad injury ended his day after balffine. day after halftime.

KEVI	IN KING'	'S NFL REG	UL	AR	SE	AS	ON	DEF	EN	SIVI	E ST	ΑT	ISTI	cs												
							TA	CKLE	S			IN	TERC	EPT	ION	S	0.	FU	MB			ST			MI	SC
DATE	TEAM	GP	GS	TK	S	Α	TFL	YDS	SK	YDS	QBH	NO	YDS	LG	TD	PD	FF	FR	YDS	TK	S	Α	FF	FR	S	Α
2017	Packers	9	5	31	23	8	1	4	0.0	0.0	0	0	0	0	0	8	0	0	0	1	1	0	0	0	0	0
2018	Packers	6	6	22	16	6	1	2	0.0	0.0	0	1	0	0	0	3	0	1	0	1	1	0	0	0	0	0
2019	Packers	15	14	59	45	14	4	4	1.0	2.0	0	5	54	39	0	17	1	0	0	0	0	0	0	0	0	0
2020	Packers	4	4	16	12	4	0	0	0.0	0.0	0	0	0	0	0	0	0	0	0	0	0	0	0	0	0	0
NFL TO	OTALS	34	29	128	96	32	6	10	1.0	2.0	0	6	54	39	0	28	1	1	0	2	2	0	0	0	0	0

KEVI	IN KING'	S NFL POS	STS	EΑ	sc	N	DE	FEN	SIV	E S	ΓΑΤΙ	STI	ICS													
							T	ACKL	ES			IN	TERC	EPT	ION	S	0.	. FU	MB			ST			MI	SC
DATE	TEAM	GP	GS	TK	S	Α	TFL	YDS	SK	YDS	QBH	NO	YDS	LG	TD	PD	FF	FR	YDS	TK	S	Α	FF	FR	S	Α
2019	Packers	2	2	7	5	2	0	0	0.0	0.0	0	0	0	0	0	3	0	0	0	0	0	0	0	0	0	0
NFL TO	DTALS	2	2	7	5	2	0	0	0.0	0.0	0	0	0	0	0	3	0	0	0	0	0	0	0	0	0	0

# SINGLE-GAME HIGHS: DEFENSIVE

Total Tackles 8 vs. Denver Broncos, Sep 22, 2019 8 at Detroit Lions, Oct 07, 2018 Sacks 1.0 at Chicago Bears, Sep 05, 2019 Passes Defensed 4 vs. Philadelphia Eagles, Sep 26, 2019 3 vs. Carolina Panthers, Nov 10, 2019

Forced Fumbles 1 at Dallas Cowboys, Oct 06, 2019

Fumble Recoveries 1 vs. San Francisco 49ers, Oct 15, 2018

1 at Minnesota Vikings, Dec 23, 2019 Tackles For Loss 1 vs. Carolina Panthers, Nov 10, 2019

..4 more at 1.

1 at Minnesota Vikings, Dec 23, 2019 Interceptions

1 at New York Giants, Dec 01, 2019 .4 more at 1.

Interception Return Yards 39 at Minnesota Vikings, Dec 23, 2019

15 at Dallas Cowboys, Oct 06, 2019 1 vs. San Francisco 49ers, Oct 15, 2018 Special Teams Tackles 1 vs. Chicago Bears, Sep 28, 2017

	OAIII DI	OAIIIE I											٠,٠				-,									
						TA	CKL	E\$			IN	TERC	EPT	ION	IS	0.	FU	MB		S			MIS	C		
DATE	OPPONENT	P/S	TK	S	A 5	SK Y	YDS	TFL	YDS	QBH	NO	YDS	LG	TD	PD	FF	FR	YDS	TK	S A	FF	FR	S	Α	W/L	SCORE
09/13	at Vikings	S	5	4	1 0	.0	0.0	0	0	0	0	0	0	0	0	0	0	0	0	0 0	0	0	0	0	W	43-34
09/20	Lions	S	4	3	1 0	.0	0.0	0	0	0	0	0	0	0	0	0	0	0	0	0 0	0	0	0	0	W	42-21
09/27	at Saints	S	4	3	1 0	.0	0.0	0	0	0	0	0	0	0	0	0	0	0	0	0 0	0	0	0	0	W	37-30
10/05	Falcons	S	3	2	1 0	.0	0.0	0	0	0	0	0	0	0	0	0	0	0	0	0 0	0	0	0	0	W	30-16
2020 T	OTALS	4-4	16	12	4 0	.0	0.0	0	0	0	0	0	0	0	0	0	0	0	0	0 0	0	0	0	0	4-0	

Ht: 6-3 | Wt: 313 | Born: November 4, 1994 | NFL Games Played/Started: 32/18 | Acquired: FA-18

# AT A GLANCE ...

- » Appeared in all 16 games with 10 starts in 2019 and registered 36 tackles (19 solo), 1½ sacks, a forced fumble, a fumble recovery, a QB hit and three QB pressures. Also started both postseason contests and led the defensive line with seven tackles (four solo).
- » Started his rookie season on Green Bay's practice squad before being signed to the active roster on Oct. 6. Played in the final 12 games in 2018 with his five starts coming in the final six weeks of the season, posting 33 tackles (21 solo), a tackle for a loss, four QB pressures and two QB hits.
- Played in 40 games over four seasons at Northwestern, starting the final 39 contests for the Wildcats. Racked up 101 tackles (46 solo), 181/2 tackles for a loss, 31/2 sacks, three passes defensed and two forced fumbles.
- Started all 13 games at DT as a senior, serving as a captain and earning honorable mention All-Big Ten recognition as he helped the Wildcats rank No. 9 in the NCAA in run defense (107.7 ypg).

2020 SEASON: Has played in all four games with three starts, recording six tackles (two solo)...At Minnesota (Sept. 13): Played 23 snaps on defense and 10 snaps on special teams... Vs. Defroit (Sept. 20): Made his first start of the season, seeing action on 33 plays on defense and 11 plays on special teams...At New Orleans (Sept. 27): Started and recorded two tackles (both assisted) while appearing on 29 defensive snaps and 13 snaps on special teams... Vs. Atlanta (Oct. 5): Started and registered four tackles (one solo) while playing 35 defensive snaps. Also played seven snaps on special teams seven snaps on special teams.

### TYLER LANCASTER'S NFL REGULAR SEASON DEFENSIVE STATISTICS **TEAM** SK YDS QBH LG PD FF YDS TK S A FF DATE S YDS TD 2018 Packers 12 5 33 21 12 2 4 0.0 0.0 2 0 0 0 0 0 0 0 0 0 0 0 0 0 0 0 16 36 19 17 4 9 1.5 9.0 0 0 0 0 0 0 ol ol ol 0 0 0 0 2019 Packers 10 1 1 1 2020 Packers 4 3 6 1 5 0 0 0.0 0.0 0 0 ol 0 0 ol 0 0 0 ol ol ol 0 0 0 0 6 3 0 N 0 0 0 0 0 0 NEL TOTALS 32 18 75 41 34 13 1.5 9.0 0 0

TYLI	ER LANC	ASTER'S N	FL P	o	Sī	ГS	EA	SON	DE	FEN	SIVI	E S	TAT	IST	ICS	5										
							T	ACKL	ES			IN	TERC	EPT	ION	8	0.	. FU	МВ			ST			MI	SC
DATE	TEAM	GP	GS T	ĸ	S	Α	TFL	YDS	SK	YDS	QBH	NO	YDS	LG	TD	PD	FF	FR	YDS	TK	S	Α	FF	FR	S	Α
2019	Packers	2	2	7	4	3	0	0	0.0	0.0	0	0	0	0	0	0	0	0	0	0	0	0	0	0	0	0
NFL T	OTALS	2	2	7	4	3	0	0	0.0	0.0	0	0	0	0	0	0	0	0	0	0	0	0	0	0	0	0

# SINGLE-GAME HIGHS: DEFENSIVE

Total Tackles 10 at Chicago Bears, Dec 16, 2018 8 vs. Denver Broncos, Sep 22, 2019 1.0 vs. Carolina Panthers, Nov 10, 2019 Sacks

0.5 at Los Angeles Chargers, Nov 03, 2019 Forced Fumbles 1 at Kansas City Chiefs, Oct 27, 2019

Fumble Recoveries Tackles For Loss

1 at Kansas City Chiefs, Oct 27, 2019

1 vs. Washington, Dec 08, 2019 1 vs. Carolina Panthers, Nov 10, 2019

...4 more at 1.

					Ţ	ACK	LES			IN	TERC	EPT	ION	IS	0.	FU	MB		S	T		MIS	C		
DATE 0	PPONENT	P/S	ΤK	S A	SK	YDS	TFL	YDS	QBH	NO	YDS	LG	TD	PD	FF	FR	YDS	ΤK	S A	FF	FR	S	Α	W/L	SCORE
09/13 a	t Vikings	Р	0	0 0	0.0	0.0	0	0	0	0	0	0	0	0	0	0	0	0	0 0	0	0	0	0	W	43-34
09/20 L	ions	S	0	0 0	0.0	0.0	0	0	0	0	0	0	0	0	0	0	0	0	0 0	0	0	0	0	W	42-21
09/27 a	t Saints	S	2	0 2	0.0	0.0	0	0	0	0	0	0	0	0	0	0	0	0	0 0	0	0	0	0	W	37-30
10/05 F	alcons	S	4	13	0.0	0.0	0	0	0	0	0	0	0	0	0	0	0	0	0 0	0	0	0	0	W	30-16
2020 TO	TALS	4-3	6	1 5	0.0	0.0	0	0	0	0	0	0	0	0	0	0	0	0	0 0	0	0	0	0	4-0	

Ht: 6-6 | Wt: 267 | Born: May 19, 1984 | NFL Games Played/Started: 205/175 | Acquired: FA-18

# AT A GLANCE ...

- » Is one of only nine tight ends in NFL history to play in 200-plus regular-season games and post 350-plus receptions
- Has played in 205 games since entering the NFL in 2006, the second most among tight ends over that span behind only Raiders TE Jason Witten (211)
- Appeared in 170 contests for the Jacksonville Jaguars during his 12 seasons with the team (2006-17), the third most in franchise history. Played in either 15 or 16 regular-season games in nine of his seasons in Jacksonville.
- » Finished his career with the Jaguars ranked No. 3 in team history in receiving yards (4,502) and receptions (375) and No. 2 in receiving TDs (33), tops among tight ends in all three categories
- Was named to the Pro Bowl in 2010, the first tight end in team history to be honored, after posting career highs in receptions (58), receiving yards (700) and receiving TDs (10)
- » Ranked No. 1 among NFL tight ends with an average of 16.2 yards per catch in 2009, the top mark by an NFL tight end (min. 32 rec.) since Jaguars TE Ernest Wilford registered a 16.6-yard average in 2005
- » Helped block for the top four single-season rushing-yardage totals in franchise history (2006-07, 2010, 2017). In 2017, helped the Jaguars lead the league in rushing (141.4 ypg) for the first time in franchise history.
- Won the Mackey Award in 2005, given to the nation's top tight end, after catching 59 passes for 741 yards (12.6 avg.) and 10 TDs as a senior at UCLA. Is the only tight end in school history to be selected in the first round of the NFL Draft.

2020 SEASON: Has started all three games he has appeared in and has two catches for 22 yards (11.0 avg.) and a TD...Has and has two catches for Z2 yards (11.0 avg.) and a 10...nas helped clear holes for a rushing attack that ranks No. 4 in the NFL in yards per game (150.8) and No. 5 in yards per carry (5.07)...At Minnesota (Sept. 13): Started and played 32 snaps, helping clear holes for the Packers to rush for 158 yards on 32 carries (4.9 avg.)...Vs. Detroit (Sept. 20): Started and played 33 snaps, helping the Packers rack up 259 rushing yards on 35 carries (7.4 avg.). The paradactical for Grean Ray singe Dec 28 2003, vs. neiphing the rackers rack up 209 rushing yards on 35 carries (1/4, avg.), the top yardage total for Green Bay since Dec. 28, 2003, vs. Denver (262 yards on 34 carries). Added a 4-yard reception...At New Orleans (Sept. 27): Started and played 20 snaps, hauling in an 18-yard TD pass late in the third quarter, his longest receiving TD since a 30-yarder vs. Baltimore on Sept. 24, 2017, when he was with the Jaguars. Scored on a wheel route, making a leaping grab over S Malcolm Jenkins for the TD... Vs. Atlanta (Oct. 5): Inactive (knee), snapping a streak of 51 consecutive regularseason games played.

### REGULAR SEASON COMPARISON: RECEIVING - TAMPA BAY BUCCANEERS

DATE	OPP	W/L	GP/GS	REC	YDS.	AVG.	TD	LG	TGTS	YAC
12/11/	11 JAX vs. TB	W	S	2	77	38.5	0	62	7	33
10/11/	15 JAX @ TB	L	S	0	0	0	0	0	4	0
TOTAL	.S	1/1	2/2	2	77	38.5	0	62	11	33

MAR	CEDES LE	EWIS' NF	L REC	SULAR	SEASON	RUSHI	NG/RE	CEIVI	NG STA	TISTIC	S		
					RECI	EIVING				RUS	SHING		
DATE	TEAM	GP	GS	NO.	YDS.	AVG.	LG	TD	NO.	YDS.	AVG.	LG	TD
2006	Jaguars	15	3	13	126	9.7	31	1	0	0	0.0	0	0
2007	Jaguars	16	16	37	391	10.6	25	2	0	0	0.0	0	0
2008	Jaguars	16	16	41	489	11.9	30t	2	0	0	0.0	0	0
2009	Jaguars	15	15	32	518	16.2	47	2	0	0	0.0	0	0
2010	Jaguars	16	16	58	700	12.1	42t	10	0	0	0.0	0	0
2011	Jaguars	15	15	39	460	11.8	62	0	0	0	0.0	0	0
2012	Jaguars	16	15	52	540	10.4	26	4	0	0	0.0	0	0
2013	Jaguars	11	11	25	359	14.4	41	4	0	0	0.0	0	0
2014	Jaguars	8	8	18	206	11.4	63t	2	0	0	0.0	0	0
2015	Jaguars	16	16	16	226	14.1	45	0	0	0	0.0	0	0
2016	Jaguars	10	10	20	169	8.5	37	1	0	0	0.0	0	0
2017	Jaguars	16	16	24	318	13.3	37	5	0	0	0.0	0	0
2018	Packers	16	4	3	39	13.0	30	0	0	0	0.0	0	0
2019	Packers	16	11	15	156	10.4	25	1	0	0	0.0	0	0
2020	Packers	3	3	2	22	11.0	18t	1	0	0	0.0	0	0
NFL TO	OTALS	205	175	395	4,719	11.9	63t	35	0	0	0.0	0	0

### MARCEDES LEWIS' NFL POSTSEASON RUSHING/RECEIVING STATISTICS DATE TEAM GP GS NO. YDS AVG LG TD NO YDS AVG. LG 2007 2 2 6 90 15.0 34 0 0 0 0.0 0 0 Jaguars 3 3 21 1 0 0 0.0 0 0 2017 Jaguars 4 5.3 16 2 2 2 7.0 0 0.0 0 0 2019 Packers 14 11 n 0

10.4

34

1

0

0

0.0

0 0

MAR	CEDES L	EWIS' NFL	REGULA	R SEAS	ON RE	TURN	STATIS	TICS				
			KICKOF	F RETURNS	3				PUNT RET	URNS		
DATE	TEAM	RET.	YDS.	AVG.	LG	TD	NO.	FC	YDS.	AVG.	LG	TD
2006	Jaguars	0	0	0.0	0	0	0	0	0	0.0	0	0
2007	Jaguars	0	0	0.0	0	0	0	0	0	0.0	0	0
2008	Jaguars	0	0	0.0	0	0	0	0	0	0.0	0	0
2009	Jaguars	0	0	0.0	0	0	0	0	0	0.0	0	0
2010	Jaguars	0	0	0.0	0	0	0	0	0	0.0	0	0
2011	Jaguars	0	0	0.0	0	0	0	0	0	0.0	0	0
2012	Jaguars	0	0	0.0	0	0	0	0	0	0.0	0	0
2013	Jaguars	0	0	0.0	0	0	0	0	0	0.0	0	0
2014	Jaguars	0	0	0.0	0	0	0	0	0	0.0	0	0
2015	Jaguars	0	0	0.0	0	0	0	0	0	0.0	0	0
2016	Jaguars	0	0	0.0	0	0	0	0	0	0.0	0	0
2017	Jaguars	0	0	0.0	0	0	0	0	0	0.0	0	0
2018	Packers	0	0	0.0	0	0	0	0	0	0.0	0	0
2019	Packers	0	0	0.0	0	0	0	0	0	0.0	0	0
2020	Packers	0	0	0.0	0	0	0	0	0	0.0	0	0
NFL TO	DTALS	0	0	0.0	0	0	0	0	0	0.0	0	0

MAR	CEDES L	EWIS' NFL	POSTSE	ASON R	ETURN	STAT	ristics					
			KICKOFF	RETURNS			PUNT RETU	JRNS				
DATE	TEAM	RET.	YDS.	AVG.	LG	TD	NO.	FC	YDS.	AVG.	LG	TD
2007	Jaguars	0	0	0.0	0	0	0	0	0	0.0	0	0
2017	Jaguars	0	0	0.0	0	0	0	0	0	0.0	0	0
2019	Packers	0	0	0.0	0	0	0	0	0	0.0	0	0
NFL TO	OTALS	0	0	0.0	0	0	0	0	0	0.0	0	0

# SINGLE-GAME HIGHS: RUSHING/RECEIVING

7

12

125

7

NFL TOTALS

Receptions 7 at Tennessee Titans, Dec 30, 2012 7 at Cleveland Browns, Nov 20, 2011 103 at Tennessee Titans, Dec 30, 2012 **Receiving Yards** 77 vs. Tampa Bay Buccaneers, Dec 11, 2011 Longest Receptions 63t at Washington, Sep 14, 2014

62 vs. Tampa Bay Buccaneers, Dec 11, 2011 Receiving TDs 3 vs. Baltimore Ravens, Sep 24, 2017

2 at Houston Texans, Nov 18, 2012

...3 more at 2.

All-purpose yards

77 vs. Tampa Bay Buccaneers, Dec 11, 2011 1 vs. Philadelphia Eagles, Sep 26, 2019 Miscellaneous Tackles

1 vs. Tennessee Titans, Dec 22, 2013 ...10 more at 1. Most TDs

3 vs. Baltimore Ravens, Sep 24, 2017 2 at Houston Texans, Nov 18, 2012

103 at Tennessee Titans, Dec 30, 2012

...3 more at 2.

## 100-YARD RECEIVING GAMES (1): REGULAR SEASON

		` '				
DATE	TEAM	NO.	YDS.	AVG.	LG	TD
12/30/12	at Titans	7	103	14.7	25	0

				REC	EIVING			_	RUS	SHING				
DATE	OPPONENT	P/S	NO.	YDS.	AVG.	LG	TD	NO.	YDS.	AVG.	LG	TD	W/L	SCORE
09/13	at Vikings	S	0	0	0.0	0	0	0	0	0.0	0	0	W	43-34
09/20	Lions	S	1	4	4.0	4	0	0	0	0.0	0	0	W	42-21
09/27	at Saints	S	1	18	18.0	18t	1	0	0	0.0	0	0	W	37-30
10/05	Falcons					GAME I	NACTI	IVE/INJUR	Υ				W	30-16
2020 T	020 TOTALS 3-		2	22	11.0	18t	1	0	0	0.0	0	0	4-0	

Ht: 6-3 | Wt: 301 | Born: July 27, 1991 | NFL Games Played/Started: 90/90 | Acquired: D5a-14

# AT A GLANCE ...

- » Has started at center in all 90 contests he has played in since entering the league in 2014. Currently has a streak of 61 consecutive regular-season games started.
- Has helped the offense average 4.51 yards per carry since entering the NFL in 2014, which ranks No. 5 in the league over that span.
- Was the only player on offense to play every snap for the Packers in 2018, the third time in his career that he played 100 percent of the offensive snaps in a season (2014, 2017)
- » Started all 16 games in 2018 and was named a Pro Bowl alternate for the first time in his career as he helped the Packers rank No. 2 in the NFL in yards per carry (5.01) and giveaways (15) and No. 1 in rushing first-down percentage (29.4).
- Started every game in 2014, becoming the first rookie center to open every game for the Packers since the league went to a 16game schedule in 1978.
- Was named to the PFWA's All-Rookie team in 2014, the first Green Bay center to be honored since its inception in 1974.
- Became the first Green Bay rookie to start at center in the season opener since the 1970 AFL-NFL merger
- Was named first-team All-Big Ten by both the coaches and the media as a senior in 2013, helping Ohio State rank No. 5 in the nation in rushing (308.6 yards per game). Was part of a Buckeyes team that won 24 consecutive games from 2012-13.

2020 SEASON: Has started all four games at C and has helped the Packers rank No. 1 in the NFL in scoring (38.0 ppg), yards per play (6.83 avg.), sacks allowed (three), time of possession

(34:20) and giveaways (zero), No. 2 in total offense (445.5 ypg). No. 3 in passing offense (294.8 ypg), and No. 5 in rushing offense (150.8) and yards per carry (5.07 avg.)...Part of a line that has allowed just three sacks on the season, the fewest that has allowed just three sacks on the season, the fewest allowed by the Packers in the first four games of the season since 2004 (three)... At Minnesota (Sept. 13): Started at C and played all 78 snaps, helping the Packers register their first zero-sack game against the Vikings since Oct. 24, 2010, and their first game in franchise history with 40-plus points, 500-plus yards, 30-plus first downs and no turnovers. Blocked for OB Aaron Rodgers as he connected on 32 of 44 passes for 364 yards and four TDs with no INTs for a 127.5 rating... Vs. Detroit (Sept. 20): Started at C and played 65 of 73 snaps, missing the final eight plays due to injury (hand). Helped clear holes for RB Aaron Jones' career-high RS rushing vards and the TDs on 18 carries (9 3 awn) as Jones (18 proposition of the control of the con 168 rushing yards and two TDs on 18 carries (9.3 avg.) as Jones finished with a career-best 236 yards from scrimmage, the third most in a game in franchise history. Part of an offense that racked up 259 yards rushing on 35 attempts (7.4 avg.), the top yardage total by Green Bay since Dec. 28, 2003, vs. Denver (262 yards on 34 carries). Also was part of a line that allowed just one sack of Sequence of the afternoon...Al New Orleans (Sept. 27): Started at C and played all 62 snaps as the line allowed just one sack on the evening and protected Rodgers as he connected on 21 of 32 passes for 283 yards and three TDs for a 124.9 rating...Vs. Atlanta (Oct. 5): Started at C and played all 63 snaps, helping protect Rodgers as he was sacked just once on the evening and completed 27 of 33 passes for 327 yards and four TDs with no INTs for a 147.5 rating.

COR	EY LINSL	EY'S NFL	REG	ULAR SEASON STATISTICS
DATE	TEAM	GP	GS	
2014	Packers	16	16	
2015	Packers	13	13	
2016	Packers	9	9	
2017	Packers	16	16	
2018	Packers	16	16	
2019	Packers	16	16	
2020	Packers	4	4	
NFL TO	OTALS	90	90	

CORI	EY LINSL	EY'S NFL	POS	TSEASON STATISTICS
DATE	TEAM	GP	GS	
2014	Packers	2	2	
2015	Packers	2	2	
2016	Packers	3	3	
2019	Packers	2	2	
NFL TO	OTALS	9	9	

Ht: 6-4 | Wt: 219 | Born: November 2, 1998 | Acquired: D1-20

# AT A GLANCE ...

- » Finished his career at Utah State ranked No. 2 in school history in passing yards (8,600), completions (689) and attempts (1,125), tied for No. 2 in TD passes (60), and No. 3 in completion percentage (61.2) despite playing just three seasons
- » Set school career records for total offense (9,003 yards), 300-yard passing games (12) and completions of 80-plus yards (four)
- » Earned honorable mention All-Mountain West recognition as a junior in 2019 after setting a single-season school record with 293 completions and posting 3,402 passing yards, the second most in a season in school history.
- As a sophomore in 2018, set Utah State single-season records for TD passes (32), passing yards (3,567) and 300-yard passing
- Became just the fifth Utah State player in school history to be selected in the first round of the NFL draft, joining Bill Munson (L.A. Rams, 1964, No. 7 overall) as the only QBs in school history to be picked in the first round.
- Became the ninth QB in franchise history and the fourth since the 1970 AFL-NFL merger to be selected in the first round by the Packers
- Was named the California Interscholastic Foundation (CIF) Division 1 Valley League Offensive Player of the Year by the Bakersfield Californian and earned all-area co-MVP honors as a senior in 2015 at Liberty High School in Bakersfield, Calif.

### **CAREER HIGHLIGHTS**

- Selected by the Packers in the first round (No. 26 overall) of the 2020 NFL Draft, a pick obtained from the Miami Dolphins in exchange for Green Bay's first-round pick (No. 30 overall) and its fourth-round selection (No. 136). Became just the fifth Utah State player in school history to be selected in the first round of the NFL draft, joining Bill Munson (L.A. Rams, 1964, No. 7 overall) as the only QBs in

- school history to be picked in the first round.

  Became the ninth QB in franchise history and the fourth since the 1970 AFL-NFL merger to be selected in the first round by the Packers.
- round by the rackers. Joined Utah's Alex Smith (No. 1 overall by San Francisco in 2005) and Wyoming's Josh Allen (No. 7 overall by Buffalo in 2018) as the only OBs in Mountain West Conference history to be selected in the first round.
- to be selected in the instroum. Finished his career at Utah State ranked No. 2 in school history in passing yards (8,600), completions (689) and attempts (1,125), tied for No. 2 in TD passes (60) and No. 3 in completion percentage (61.2) despite playing just three seasons.
- Set school career records for total offense (9,003 yards), 300-yard passing games (12) and completions of 80-plus yards (four).
- Earned honorable mention All-Mountain West recognition as Zatheu findhode flention final marwoulliain west recognition as a junior in 2019 after setting a single-season school record with 293 completions and posting 3, 402 passing yards, the second most in a season in school history.
  As a sophomore in 2018, set Utah State single-season records for TD passes (32), passing yards (3,567) and 300-yard assign gampe, (seapp.)
- yard passing games (seven).

  Appeared in 12 games and started the final six contests of the season as a redshirt freshman, setting a single-season school record for passing yards (1,631) by a freshman.

  Was named the California Interscholastic Foundation (CIF)
- Division 1 Valley League Offensive Player of the Year by the Bakersfield Californian and earned all-area co-MVP honors as a senior in 2015 at Liberty High School in Bakersfield,
- As a senior at Liberty High, threw for 2,148 yards and 24 TDs while rushing for 806 yards and eight TDs as he led the Lions to their first-ever Central Section Division I title.
- Earned his degree in human movement science.

2020 SEASON: Has been inactive (third QB) for all four games.

										- (-			,						
							P <i>F</i>	ISSIN	G					F	RUSHI	NG			
DATE	OPPONENT	P/S	ATT	CMP	YDS	PCT	Y/A	Y/C	TD	INT	LG	SK/YD	RATE	ATT	YDS	LG	TD	W/L	SCORE
09/13	at Vikings								IN	ACTI	VE							W	43-34
09/20	Lions								IN	ACTI	VE							W	42-21
09/27	at Saints								IN	ACTI	VE							W	37-30
10/05	Falcons								IN	ACTI	VE							W	30-16
2020 T	OTALS	0-0	0	0	0	0.0	0.0	0.0	0	0	0	0/0	0.0	0	0	0	0	4-0	

Ht: 6-2 | Wt: 234 | Born: April 25, 1996 | NFL Games Played/Started: 4/0 | Acquired: W (KC)-20

# AT A GLANCE ...

NEL TOTALS

- » Was claimed off waivers from the Kansas City Chiefs on Aug. 5,
- Originally signed with the Chiefs as an undrafted free agent in May 2019 and spent his entire rookie season with Kansas City on injured reserve.
- Played quarterback in college, completing 208 of 313 passes (66.5 pct.) for 2,509 yards and 31 touchdowns with just five interceptions. Added 1,589 rushing yards and 42 TDs on 282 attempts (5.6 avg.) and 42 TDs and also recorded 51 receptions for 553 yards (10.8 avg.) and two TDs.
- In 2018, became Princeton's first two-time first-team All-American since Keith Elias (1992-93) after leading the Tigers to their first perfect season since 1964.

2020 SEASON: Has played in all four games, seeing time on offense and special teams. .. Was elevated from the practice squad the day before the Week 1-2 contests and then was signed to the 53-man roster on Sept. 26... At Minnesota (Sept. 13): Made his NFL debut, appearing on one play on offense and 14 on special teams...Vs. Detroit (Sept. 20): Appeared on 11 plays on offense and seven on special teams...4 New Orleans (Sept. 27): Played two snaps on offense and 15 on special teams...Vs. Atlanta (Oct. 5): Played six snaps on offense and 15 on special teams.

### JOHN LOVETT'S NFL REGULAR SEASON RUSHING/RECEIVING STATISTICS DATE TEAM GS NO. YDS AVG NO YDS. AVG LG 2020 Packers 4 0 0 0 0.0 0 0 0 0 0.0 0 0

0.0

0

0

0

0.0

0 0

## 2020 GAME-BY-GAME REGULAR SEASON STATISTICS (PACKERS)

0

0

0

				REC	EIVING				RUS	SHING				
DATE	OPPONENT	P/S	NO.	YDS.	AVG.	LG	TD	NO.	YDS.	AVG.	LG	TD	W/L	SCORE
09/13	at Vikings	Р	0	0	0.0	0	0	0	0	0.0	0	0	W	43-34
09/20	Lions	Р	0	0	0.0	0	0	0	0	0.0	0	0	W	42-21
09/27	at Saints	Р	0	0	0.0	0	0	0	0	0.0	0	0	W	37-30
10/05	Falcons	Р	0	0	0.0	0	0	0	0	0.0	0	0	W	30-16
2020 T	OTALS	4-0	0	0	0.0	0	0	0	0	0.0	0	0	4-0	

Ht: 6-6 | Wt: 296 | Born: June 9, 1994 | NFL Games Played/Started: 67/39 | Acquired: D4b-16

# AT A GLANCE ...

- » Has only missed one game in his first five seasons. Started all 16 games for the first time in his career in 2019 and recorded a career-high 62 tackles (33 solo), his first career interception, and also started both playoff games
- » Saw action in all 16 contests and made eight starts in 2018, setting career highs in solo tackles (39), sacks (three) and passes defensed (four) while also registering the first forced fumble of his
- » Played in all 16 games with 11 starts in 2017 and registered 34 tackles (22 solo), two sacks, seven tackles for a loss, a fumble recovery for a touchdown, two passes defensed, eight quarterback hits and six QB pressures.
- » Saw action in 15 games as a rookie in 2016 and registered 14 tackles (eight solo), two sacks, three tackles for a loss, nine QB pressures and three QB hits. Also appeared in all three postseason contests and recorded two tackles (one solo) and a QB pressure.
- Played in 48 games with 33 starts for Northwestern and registered 134 tackles (83 solo), 31½ tackles for a loss, 12½ sacks, three interceptions (one returned for a TD), 21 passes defensed, three fumble recoveries and three forced fumbles.

2020 SEASON: Started all four contests, recording three tackles (two solo)...At Minnesota (Sept. 13): Saw action on 39 defensive snaps while also appearing on eight plays on special teams... Vs. Detroit (Sept. 20): Played 44 snaps and registered two tackles One solo) while also playing 11 snaps on special teams... At New Orleans (Sept. 27): Saw action on 32 defensive snaps and recorded one solo tackle while also appearing on seven special teams plays... Vs. Atlanta (Oct. 5): Played 43 defensive snaps, leading the defensive line for the fourth straight week, and registered a tackle. Also saw action on five plays on special

### REGULAR SEASON COMPARISON: DEFENSIVE - TAMPA BAY BUCCANEERS

								TAC	KLES		I	/IISC	
DATE OPP	W/L GP/	GS TOT	SOLO	ASST	SACK	YDS.	INT	TFL	PD	QBH	TD	FF	FR
12/3/17 GB vs. TB	W S	6 4	4	0	1.0	14	0	2	0	1	0	0	1
TOTALS	1/0 1/	/1 4	4	0	1.0	14	0	2	0	- 1	0	0	1

DEAL	N LOWRY	'S NFL RE	GU	LAF	R SE	AS	SON	DE	FER	ISIV	E ST	ΑΊ	IST	ICS	5										
							TAC	CKLES	3			IN	TERC	EPT	ION	S	0.	FU	МВ		S	Г		MI	SC
DATE	TEAM	GP	GS	TK	S	Α	TFL	YDS	SK	YDS	QBH	NO	YDS	LG	TD	PD	FF	FR	YDS	TK S	Α	FF	FR	S	Α
2016	Packers	15	0	14	8	6	3	20	2.0	19.0	2	0	0	0	0	1	0	0	0	0 0	0	0	0	0	0
2017	Packers	16	11	34	22	12	5	28	2.0	21.0	5	0	0	0	0	2	0	1	62	0 0	0	0	0	0	0
2018	Packers	16	8	57	39	18	6	27	3.0	23.0	4	0	0	0	0	4	1	1	0	0 0	0	0	0	0	0
2019	Packers	16	16	62	33	29	5	2	0.0	0.0	9	1	7	7	0	2	0	1	0	0 0	0	0	0	0	0
2020	Packers	4	4	3	1	2	0	0	0.0	0.0	0	0	0	0	0	0	0	0	0	0 0	0	0	0	0	0
NFL T	OTALS	67	39	170	103	67	19	77	7.0	63.0	20	1	7	7	0	9	1	3	62	0 0	0	0	0	0	0

DEA	N LOWRY	'S NFL PO	STS	SE.	AS	0	N D	EFE	NSI	VE S	STA	ris'	TICS	;												
								ACKL	ES			IN	TERC	EPT	ION	S	0.	. FU	MB			ST			MI	SC
DATE	TEAM	GP	GS	TK	S	Α	TFL	YDS	SK	YDS	QBH	NO	YDS	LG	TD	PD	FF	FR	YDS	TK	S	Α	FF	FR	S	Α
2016	Packers	3	0	2	1	1	0	0	0.0	0.0	0	0	0	0	0	0	0	0	0	0	0	0	0	0	0	0
2019	Packers	2	2	5	2	3	0	0	0.0	0.0	0	0	0	0	0	0	0	0	0	0	0	0	0	0	0	0
NFL TO	OTALS	5	2	7	3	4	0	0	0.0	0.0	0	0	0	0	0	0	0	0	0	0	0	0	0	0	0	0

# SINGLE-GAME HIGHS: DEFENSIVE

9 vs. Denver Broncos, Sep 22, 2019 Total Tackles 7 at Minnesota Vikings, Dec 23, 2019

1.0 vs. Arizona Cardinals, Dec 02, 2018 1.0 at Minnesota Vikings, Nov 25, 2018 ..4 more at 1.0.

Passes Defensed 2 vs. Detroit Lions, Dec 30, 2018 1 at Minnesota Vikings, Dec 23, 2019

...6 more at 1.

Forced Fumbles 1 at Chicago Bears, Dec 16, 2018 **Fumble Recoveries** 1 vs. Minnesota Vikings, Sep 15, 2019

1 at Chicago Bears, Dec 16, 2018

..1 more at 1.

Tackles For Loss 3 vs. Denver Broncos, Sep 22, 2019 2 at Minnesota Vikings, Nov 25, 2018

...1 more at 2.

1 vs. Chicago Bears, Dec 15, 2019 Interceptions Interception Return Yards 7 vs. Chicago Bears, Dec 15, 2019

Sacks

					T	ACK	LES			IN.	TERC	EPT	ION	S	0.	FU	MB		8	T		MIS	SC		
DATE	OPPONENT	P/S	TK S	S A	SK	YDS	TFL	YDS	QBH	NO	YDS	LG	TD	PD	FF	FR	YDS	TK	SI	\ FI	FR	S	Α	W/L	SCORE
09/13	at Vikings	S	0 (	0 0	0.0	0.0	0	0	0	0	0	0	0	0	0	0	0	0	0 (	) (	0 (	0	0	W	43-34
09/20	Lions	S	2	1 1	0.0	0.0	0	0	0	0	0	0	0	0	0	0	0	0	0 (	) (	0 (	0	0	W	42-21
09/27	at Saints	S	0 (	0 0	0.0	0.0	0	0	0	0	0	0	0	0	0	0	0	0	0 (	) (	0 (	0	0	W	37-30
10/05	Falcons	S	1 (	0 1	0.0	0.0	0	0	0	0	0	0	0	0	0	0	0	0	0 (	) (	0 (	0	0	W	30-16
2020 T	OTALS	4-4	3 .	1 2	0.0	0.0	0	0	0	0	0	0	0	0	0	0	0	0	0 (	) (	0	0	0	4-0	

Ht: 5-10 | Wt: 182 | Born: October 11, 1994 | NFL Games Played/Started: 20/3 | Acquired: FA-20

# AT A GLANCE ...

- » A third-year player out of Tulane University, was originally drafted by the New York Jets in the sixth round (No. 179 overall) of the 2018 NFL Draft.
- » Was traded on Aug. 31, 2019, to the Seattle Seahawks.
- » Spent part of last season on the practice squads of the Seahawks and Jacksonville Jaguars before being promoted to the Jaguars' active roster, where he went on to play in four games with one start
- » As a rookie, played in 16 games with two starts for the Jets, recording 19 tackles (16 solo) and a pass defensed.

2020 SEASON: Signed with Green Bay on Sept. 7 and was inactive for the first four games...At Minnesota (Sept. 13): Inactive (healthy scratch)...Vs. Detroit (Sept. 20): Inactive (healthy scratch)...At New Orleans (Sept. 27): Inactive (healthy scratch)...Vs. Atlanta (Oct. 5): Inactive (healthy scratch)...

PAR	RY NICK	ERSON'S N	FL R	EGI	UL	.AR	SEA	SO	N DE	FEN	ISI	VE S	TA	TIS	TI	cs									
						T	ACKLE	S			IN	TERC	ЕРТ	ION	S	0.	FU	MB			<b>\$</b> 1			MI	SC
DATE	TEAM	GP	GS TK	S	Α	TFL	YDS	SK	YDS	QBH	NO	YDS	LG	TD	PD	FF	FR	YDS	ΤK	S	Α	FF	FR	S	Α
2018	Jets	16	2 19	16	3	1	7	0.0	0.0	0	0	0	0	0	1	0	0	0	2	2	0	0	0	0	0
2019	Jaguars	4	1 3	2	1	0	0	0.0	0.0	0	0	0	0	0	0	0	0	0	3	2	1	0	0	0	0
NFL T	OTALS	20	3 22	18	4	1	7	0.0	0.0	0	0	0	0	0	1	0	0	0	5	4	1	0	0	0	0

## SINGLE-GAME HIGHS: DEFENSIVE

Total Tackles 6 vs. Minnesota Vikings, Oct 21, 2018 6 vs. Denver Broncos, Oct 07, 2018

Passes Defensed 1 vs. Indianapolis Colts, Oct 14, 2018

Tackles For Loss Special Teams Tackles

1 vs. Minnesota Vikings, Oct 21, 2018 2 at Atlanta Falcons, Dec 22, 2019 1 at Oakland Raiders, Dec 15, 2019

...2 more at 1.

				T	ACKL	ES			INT	ERCE	PTIC	ONS	0	. FUI	ИB		S	T		MIS	C		
DATE	OPPONENT	P/S	TK S A	SK	YDS 1	ΓFL	YDS	QBH	NO	YDS I	.G T	D PI	FF	FR '	YDS	TK	S A	FF	FR	S	Α	W/L	SCORE
09/13	at Vikings									INAC	CTIVI	E										W	43-34
09/20	Lions									INAC	CTIVI	E										W	42-21
09/27	at Saints									INAC	CTIVI	E										W	37-30
10/05	Falcons									INAC	CTIVI	E										W	30-16
2020 T	OTALS		000	0.0	0.0	0	0	0	0	0	0	0 (	0 0	0	0	0	0 0	0	0	0	0	4-0	

Ht: 6-7 | Wt: 314 | Born: January 2, 1996 | NFL Games Played/Started: 4/0 | Acquired: FA-19

# AT A GLANCE ...

- » Was inactive for three games for the Packers in 2019 before being placed on injured reserve (elbow) on Dec. 21. Was signed to the active roster from the practice squad on Nov. 26, 2019 after spending the first 11 weeks of the season on the practice squad.
- Signed by Green Bay as an undrafted free agent on May 3, 2019.
   Played in 45 games with 32 starts over four seasons (2015-18) at
- » Played in 45 games with 32 starts over four seasons (2015-18) at Virginia Tech, lining up as a starter at left tackle for two seasons (2016-17) before moving to right tackle for his senior season.

2020 SEASON: Has appeared in all four games, seeing limited action on offense and special teams...At Minnesota (Sept. 13): Made his NFL debut, appearing on seven plays on special teams (field goals and extra points)...Vs. Detroit (Sept. 20): Saw his first NFL action from scrimmage, taking over at LT for David Bakhtiari for the final five plays of the game with the Packers leading, 42-21. Also appeared on six plays on special teams...At New Orleans (Sept. 27): Played seven snaps on special teams...Vs. Atlanta (Oct. 5): Appeared on five plays on special teams...

## YOSH NIJMAN'S NFL REGULAR SEASON STATISTICS

DATE	TEAM	GP	GS
2020	Packers	4	0
NFL TO	OTALS	4	0

Ht: 6-3 | Wt: 313 | Born: July 30, 1993 | NFL Games Played/Started: 44/10 | Acquired: FA-16

# AT A GLANCE ...

- » Matched his career-high with 14 games played last season, seeing significant time at center in relief of an injured Corey Linsley in Week 5 at Dallas (55 snaps) and in Week 17 at Detroit (68 snaps).
- » Made a career-best four starts in 2018, opening two games at left guard and two at right guard.
  » Placed in 12 games with two starts in 2017, opening at LG in Week
- Played in 12 games with two starts in 2017, opening at LG in Week
   4 vs. Chicago and at RG in Week 17 at Detroit.
   Spent the entire 2016 season on Green Bay's practice squad. Was
- Spent the entire 2016 season on Green Bay's practice squad. Was originally signed by the Packers as an undrafted free agent on June 1, 2016, after participating in Green Bay's rookie orientation camp that May on a tryout basis.
- » Appeared in 44 career games with 26 starts at Duke, closing out his career with 21 consecutive starts at LG.
- » Earned honorable mention All-Atlantic Coast Conference recognition from the Atlantic Coast Sports Media Association and the conference's coaches as a senior in 2015 after helping pave the way for an offense that averaged 192.9 rushing yards per game.

**2020 SEASON:** Has started all four games, opening three at RG and one at LG...Has helped the Packers rank No. 1 in the NFL in scoring (38.0 ppg), yards per play (6.83 avg.), sacks allowed (three), time of possession (34.20) and giveaways (zero), No. 2 in total offense (445.5 ypg.), No. 3 in passing offense (294.8 ypg.) and No. 5 in rushing offense (150.8) and yards per carry (5.07

avg.)...Part of a line that has allowed just three sacks on the season, the fewest allowed by the Packers in the first four games of the season since 2004 (three)...At Minnesota (Sept. 13): Started at LG, appearing on the first 32 snaps of the game before departing in the second quarter due to a shoulder injury, and did not return. Helped the offense rack up 271 total yards in the first half...Vs. Detroit (Sept. 20): Started at RG and played all 73 snaps with the first 65 snaps at RG and the final eight at C in place of an injured Corey Linsley (hand). Helped clear holes for RB Aaron Jones' career-high 168 rushing yards and two TDs on 18 carries (9.3 avg.) as Jones finished with a career-best 236 yards from scrimmage, the third most in a game in franchise history. Part of an offense that racked up 259 yards rushing on 35 attempts (7.4 avg.), the top yardage total by Green Bay since Dec. 28, 2003, vs. Denver (262 yards on 34 carries). Also was part of a line that allowed just one sack of Rodgers on the afternoon...At New Orleans (Sept. 27): Started at RG and played all 62 snaps as the line allowed just one sack on the evening as the Packers became the first team in NFL history to score 35-plus points with to turnovers in each of the first three games of the season. Protected Rodgers as he connected on 21 of 32 passes for 283 yards and three TDs for a 124.9 rating... Vs. Atlanta (Oct. 5): Started at RG and played all 63 snaps, helping protect Rodgers as he was sacked just once on the evening and completed 27 of 33 passes for 327 yards and four TDs with no INTs for a 147.5 rating.

LUC	AS PATRI	CK'S NFL	. REG	GULAR SEASON STATISTICS
DATE	TEAM	GP	GS	
2017	Packers	12	2	
2018	Packers	14	4	
2019	Packers	14	0	
2020	Packers	4	4	
NFL TO	OTALS	44	10	

LUC	AS PATRIC	CK'S NFI	L POST	SEASON STATISTICS
DATE	TEAM	GP	GS	
2019	Packers	2	0	
NFL TO	TALS	2	0	

Ht: 6-3 | Wt: 238 | Born: September 7, 1995 | NFL Games Played/Started: 1/0 | Acquired: FA-19

# AT A GLANCE ...

- » Spent the entire 2019 season on the Packers' practice squad after originally signing with Green Bay as an undrafted free agent on May 3, 2010
- » Played in 41 games with 22 starts over four seasons at Arkansas (2014, 2016-18), seeing action at linebacker and at defensive end. Totaled 105 tackles (54 solo), 13½ tackles for a loss, 7½ sacks, 16 QB hurries, four forced fumbles, two fumble recoveries and two passes defensed
- » Attended Dillard High School in Fort Lauderdale, Fla., where he registered 83 tackles, 34 tackles for a loss, 25 sacks and four forced fumbles as a senior in 2013. Saw time at cornerback, safety, LB and DE for the Panthers.
- » His cousin, Darius Butler, played defensive back in the NFL for nine seasons with the New England Patriots (2009-10), Carolina Panthers (2011) and Indianapolis Colts (2012-17).

2020 SEASON: Has played in one game, appearing on defense and special teams...Inactive for Weeks 1-3 (groin)...Vs. Atlanta (Oct. 5): Made his NFL debut, playing eight defensive snaps and seven snaps on special teams.

### RANDY RAMSEY'S NFL REGULAR SEASON DEFENSIVE STATISTICS DATE TEAM GP GS TK S A TFL YDS SK YDS QBH NO YDS LG TD PD FF FR YDS TK S A FF FR S A 2020 Packers 1 0 0 0 0 0 0.0 0.0 NFL TOTALS 1 0 0.0 0.0 0 0 0 0 0 0

	OAIIIE DI	OAIII I				-					٠,٠				σ,								
				T	ACKL	ES			INT	ERCI	PTI	ONS	3	0.	FUMB		S.	Г		MIS	C.		
DATE	OPPONENT	P/S	TK S A	SK	YDS 1	FL	YDS Q	ВН	NO 1	YDS	LG	TD F	םי	FF I	FR YD	S 1	TK S A	FF F	R	S	Α	W/L	SCORE
09/13	at Vikings							G/	AME	INAC	TIV	E/IN	JU	RY							T	W	43-34
09/20	Lions							G/	٩ME	INAC	TIV	E/IN	JU	RY								W	42-21
09/27	at Saints							G/	AME	INAC	TIV	E/IN	JU	RY								W	37-30
10/05	Falcons	Р	000	0.0	0.0	0	0	0	0	0	0	0	0	0	0	0	0 0 0	0	0	0	0	W	30-16
2020 T	OTALS	1-0	000	0.0	0.0	0	0	0	0	0	0	0	0	0	0	0	000	0	0	0	0	4-0	

Ht: 5-11 | Wt: 186 | Born: December 28, 1993 | NFL Games Played/Started: 22/4 | Acquired: FA-18

# AT A GLANCE ...

- » Set career highs in 2019 in games played (13), starts (four), total tackles (30), solo tackles (23) and passes defensed (one). Also tied for the team lead with a career-best nine tackles on special teams.
- After being released by the Kansas City Chiefs following the 2018 training camp, spent Weeks 2-9 on the Packers' practice squad before being elevated to Green Bay's active roster, where he would go on to play in five games before being placed on injured reserve (shoulder) on Dec. 22, 2018.
  Spent his entire rookie season (knee) and the first eight games of
- » Spent his entire rookie season (knee) and the first eight games of his second season (ankle) on injured reserve. After being released by the San Francisco 49ers on Oct. 31, 2017, was signed to the Kansas City Chiefs' practice squad on Nov. 9, 2017, where he would finish the season.
- Was selected by the San Francisco 49ers in the third round of the 2016 NFL Draft with the No. 68 overall pick.
- » Played in 27 games with seven starts in three seasons (2013-15) at Mississippi State, totaling 99 tackles (69 solo), 5½ tackles for a loss, five INTs and 13 passes defensed. Missed the second half of his senior season with a knee injury.

2020 SEASON: Has played in all four games, logging 11 tackles (eight solo), one quarterback hit, one pass defensed and two special teams tackles...At Minnesota (Spt. 13): Appeared on 24 plays on defense and 18 plays on special teams, logging two tackles (both solo) on defense. Also posted one assisted special teams tackle...Vs. Detroit (Sept. 20): Played on 12 snaps on defense and 23 snaps on special teams, finishing with one solo tackle, one quarterback hit and one pass defensed...At New Orleans (Sept. 27): Played on 32 snaps on defense and 24 snaps on special teams, logging three tackles (two solo) and one special teams tackle...Vs. Atlanta (Oct. 5): Appeared on 39 defensive plays, registering five tackles (three solo) before exiting the game in the fourth quarter with an injury. Also appeared on 17 plays on special teams.

WILL	. REDMO	ND'S NFL RE	GU	LA	R S	EAS	SON	DE	FEN	SIV	E S	TAT	IST	TIC:	s										
						TA	CKLE	S			IN	TERC	EPT	ION	S	0.	. FU	MB			ST			MI	SC
DATE	TEAM	GP G	S TK	S	Α	TFL	YDS	SK	YDS	QBH	NO	YDS	LG	TD	PD	FF	FR	YDS	ΤK	S	Α	FF	FR	S	Α
2018	Packers	5	0 0	0	0	0	0	0.0	0.0	0	0	0	0	0	0	0	0	0	1	1	0	0	0	0	0
2019	Packers	13	4 30	23	7	1	2	0.0	0.0	0	0	0	0	0	1	0	0	0	8	6	2	0	0	0	0
2020	Packers	4	0 11	8	3	0	0	0.0	0.0	1	0	0	0	0	1	0	0	0	2	1	1	0	0	0	0
NFL TO	OTALS	22	4 41	31	10	1	2	0.0	0.0	- 1	0	0	0	0	2	0	0	0	11	8	3	0	0	0	0

WILL	. REDMO	ND'S NFL	. POS	STS	SE.	AS	SON	DE	FEN	ISIV	E ST	ΑT	ISTI	cs												
							Т	ACKL	ES			IN	ITERC	EPT	ION	S	0.	. FU	MB			ST			MIS	SC
DATE	TEAM	GP	GS	TK	S	Α	TFL	YDS	SK	YDS	QBH	NO	YDS	LG	TD	PD	FF	FR	YDS	TK	S	Α	FF	FR	S	Α
2019	Packers	2	0	1	1	0	0	0	0.0	0.0	0	0	0	0	0	0	0	0	0	1	1	0	0	0	0	0
NFL TO	OTALS	2	0	1	1	0	0	0	0.0	0.0	0	0	0	0	0	0	0	0	0	1	1	0	0	0	0	0

### SINGLE-GAME HIGHS: DEFENSIVE

Tackles For Loss 1 at Dallas Cowboys, Oct 06, 2019 Special Teams Tackles 3 at Los Angeles Chargers, Nov 03, 2019

3 at Dallas Cowboys, Oct 06, 2019

2020	CAME-DI-	OAINE I	,	_			700	,,,,	,,,			٠,٠		OIL		υ,									
						TACK	LES			IN.	TERC	EPT	ION	S	0.	FU	MB		S	T		MIS	C		
DATE	OPPONENT	P/S	TK	S	A SK	YDS	TFL	YDS	QBH	NO	YDS	LG	TD	PD	FF	FR	YDS	TK	SA	FF	FR	S	Α	W/L	SCORE
09/13	at Vikings	Р	2	2	0.0	0.0	0	0	0	0	0	0	0	0	0	0	0	1	0 1	0	0	0	0	W	43-34
09/20	Lions	Р	1	1	0.0	0.0	0	0	1	0	0	0	0	1	0	0	0	0	0 0	0	0	0	0	W	42-21
09/27	at Saints	Р	3	2	1 0.0	0.0	0	0	0	0	0	0	0	0	0	0	0	1	1 0	0	0	0	0	W	37-30
10/05	Falcons	Р	5	3	2 0.0	0.0	0	0	0	0	0	0	0	0	0	0	0	0	0 0	0	0	0	0	W	30-16
2020 T	OTALS	4-0	11	8	3 0.0	0.0	0	0	- 1	0	0	0	0	1	0	0	0	2	11	0	0	0	0	4-0	

Ht: 6-2 | Wt: 225 | Born: December 2, 1983 | NFL Games Played/Started: 185/178 | Acquired: D1-05

### AT A GLANCE ...

- » Ranks No. 1 in NFL history (min. 1,500 attempts) in career passer rating (103.0), interception percentage (1.35) and TD/INT ratio (4.49, 377/84).
- » Has been selected to the Pro Bowl in eight of the last 11 seasons (2009, 2011-12, 2014-16, 2018-19).
- Set an NTL single-season record in 2018 with his interception percentage of 0.34 (two INTs on 597 attempts), besting the previous mark held by Chiefs QB Damon Huard (0.41 in 2006). Also set a league record in 2018 for consecutive passing attempts without an INT (402).
- » Has posted eight seasons (2009, 2011-12, 2014-16, 2018-19) with 500-plus passing attempts and fewer than 10 INTs, the most in NFL history ahead of Patriots QB Tom Brady (six) and Falcons QB Matt Rvan (three).
- » Has been named the NFL's Most Valuable Player by The Associated Press twice in his career (2011, 2014), one of only eight players in league history to win the award multiple times.
- » Is one of only three QBs in NFL history with 40,000-plus passing yards and 3,000-plus rushing yards (Fran Tarkenton, John Elway).
- In 178 career regular-season starts (since 2008), has posted 62 games with 300-plus passing yards (No. 5 in the NFL over that span), 111 without an interception (No. 1, min. 15 attempts) and 94 with a 100-plus passer rating (No. 2).
- » In the franchise record books, holds seven of the top eight single-season marks for passer rating (2009-14, 2016), four of the top six for passing TDs (2011-12, 2014, 2016) is, so of the top seven for completion percentage (2010-14, 2016) and five of the top seven for passing yards (2009, 2011, 2014, 2016).
- » In 2011, set an NFL single-season record with a 122.5 passer rating and set franchise records for TD passes (45), passing yards (4,643), completion percentage (68.3), yards per attempt (9.25) and 300-yard games (eight, matched in 2014).

2020 SEASON: Has started all four games and has completed 98 of 139 passes (70.5 pct.) for 1,214 yards and 13 TDs with no INTS (128.4 rating)...Ranks tied for No. 2 in the NFL in passing TDs, No. 2 in passer rating, No. 4 in passing yards per game (303.5) and No. 5 in yards per attempt (8.73)... Is the third OB in NFL history (Peyton Manning, 2013; Patrick Mahomes, 2018) to have 1,200-plus passing yards, 13-plus passing TDs and zero INTs in the first four games of the season...Is the only passing qualifier in the league this season to not throw an INT... Has completed five passes of 40-plus yards on the season, tied for

No. 2 in the NFL, and 11 passes of 25-plus yards on the season, tied for No. 7 in the NFL...M Minnesota (Sept. 13): Completed 20 of 44 passes (72.7 pct.) for 364 yards and four TDs with no INTs for a 127.5 rating, just the second time in his career that he posted 30-plus completions, 350-plus passing yards, four-plus TDs and no INTs in a game (vs. Washington; Sept. 15, 2013). Became only the second NFL quarterback to hit those marks in a season opener since the 1970 AFL-NFL merger (Andrew Luck, 2016). Connected on four passes of 35-plus yards (45, 40, 39, 38), matching his single-game career high (vs. San Francisco; Dec. 5, 2010). Completed 20 passes for 337 yards and four TDs to WRs Davante Adams, Allen Lazard and Marquez Valdes-Scantling, just the second time since the NFL merger that the Packers have had a WR corps register 20-plus catches for 300-plus yards and four-plus TDs in a single game (vs. Denver; Oct. 2, 2011). ... Vs. Detroil (Sept. 2D): Connected on 18 of 30 passes (60.0 pct.) for 240 yards and two TDs with no INTs for a 107.6 rating. Posted three completions of 25-plus yards on the afternoon (41-yarder to Valdes-Scantling, 30-yarder to RB Aaron Jones, 25-yarder to Lazard). ... At New Orleans (Sept. 27): Posted a 124-9 passer rating, completing 21 of 32 passes (65.6 pct.) for 280 yards and three TDs with no INTs. Threw a pair of TD passes to tight ends, an 18-yarder to RB acron Jones, 25-yarder to RB and and 19-yarder to Robert Tonyan late in the fourth quarter, his first game with two TD passes to TEs since Nov. 15, 2015, vs. Detroit. Connected with Lazard for a season-long 72-yard completion on the opening drive of the second half down to the New Orleans 3, his league-best 21st completion of 70-plus yards since 2008. Added 12 rushing yards on two carries (6.0 avg.), highlighted by a season-long 13-yard pickup on a third-and-12 late in the first quarter. .vs. Atlanta (0ct. 5): Threw for 327 yards and four TDs with no INTs on 27-of-33 passing (81.8 pct.), just the third game in his career thath po

### **REGULAR SEASON COMPARISON: PASSING - TAMPA BAY BUCCANEERS**

DATE OPP	W/L	GP/GS	C	ATT	YDS.	AVG.	TD	LG	INT	SK	SKYD	RTG
9/28/08 GB @ TB	L	S	14	27	165	6.1	2	48	3	3	18	55.9
11/8/09 GB @ TB	L	S	17	35	266	7.6	2	74	3	6	32	57.6
11/20/11 GB vs. TB	W	S	23	34	299	8.8	3	40	1	2	12	112.3
12/21/14 GB @ TB	W	S	31	40	318	8.0	1	30	0	1	8	108.1
TOTALS	2/2	4/4	85	136	1.048	7.7	8	74	7	12	70	

AARO	ON RODG	ERS' NF	L REG	ULAR	SEASO	N PAS	SING ST	TATIST	rics					
DATE	TEAM	GP	GS	ATT.	CMP.	PCT.	YDS	AVG.	TD	INT.	LG	SK	LST	RATE
2005	Packers	3	0	16	9	56.3	65	4.1	0	1	16	3	28	39.8
2006	Packers	2	0	15	6	40.0	46	3.1	0	0	16	3	18	48.2
2007	Packers	2	0	28	20	71.4	218	7.8	1	0	43	3	24	106.0
2008	Packers	16	16	536	341	63.6	4,038	7.5	28	13	71t	34	231	93.8
2009	Packers	16	16	541	350	64.7	4,434	8.2	30	7	83t	50	306	103.2
2010	Packers	15	15	475	312	65.7	3,922	8.3	28	11	86t	31	193	101.2
2011	Packers	15	15	502	343	68.3	4,643	9.2	45	6	93t	36	219	122.5
2012	Packers	16	16	552	371	67.2	4,295	7.8	39	8	73	51	293	108.0
2013	Packers	9	9	290	193	66.6	2,536	8.7	17	6	83t	21	117	104.9
2014	Packers	16	16	520	341	65.6	4,381	8.4	38	5	80t	28	174	112.2
2015	Packers	16	16	572	347	60.7	3,821	6.7	31	8	65t	46	314	92.7
2016	Packers	16	16	610	401	65.7	4,428	7.3	40	7	66t	35	246	104.2
2017	Packers	7	7	238	154	64.7	1,675	7.0	16	6	72	22	168	97.2
2018	Packers	16	16	597	372	62.3	4,442	7.4	25	2	75t	49	353	97.6
2019	Packers	16	16	569	353	62.0	4,002	7.0	26	4	74t	36	284	95.4
2020	Packers	4	4	139	98	70.5	1,214	8.7	13	0	72	3	35	128.4
TOTAL	S	185	178	6,200	4,011	64.7	48,160	7.8	377	84	93t	451	3,003	103.0

AAR	ON RODG	ERS' NF	L POS	TSEAS	ON PA	SSING	STATIS	STICS						
DATE	TEAM	GP	GS	ATT.	CMP.	PCT.	YDS	AVG.	TD	INT.	LG	SK	LST	RATE
2007	Packers	1	0	0	0	0.0	0	0.0	0	0	0	0	0	0.0
2009	Packers	1	1	42	28	66.7	423	10.1	4	1	44	5	19	121.4
2010	Packers	4	4	132	90	68.2	1,094	8.3	9	2	38	8	53	109.8
2011	Packers	1	1	46	26	56.5	264	5.7	2	1	21	4	23	78.5
2012	Packers	2	2	72	49	68.1	531	7.4	3	1	44	4	33	97.6
2013	Packers	1	1	26	17	65.4	177	6.8	1	0	26	4	20	97.8
2014	Packers	2	2	69	43	62.3	494	7.2	4	2	46t	3	26	91.1
2015	Packers	2	2	80	45	56.3	471	5.9	4	1	60	2	15	84.9
2016	Packers	3	3	128	80	62.5	1,004	7.8	9	2	42t	10	79	103.8
2019	Packers	2	2	66	47	71.2	569	8.6	4	2	65	5	38	104.9
TOTAL	S	19	18	661	425	64.3	5,027	7.6	40	12	65	45	306	100.0

AAR	ON RODG	ERS' NE	FL REG	ULAR SEASON RUSHING STATIS	STICS	
DATE	TEAM	NO.	YDS.	AVG.	LG	TD
2005	Packers	2	7	3.5	8	0
2006	Packers	2	11	5.5	6	0
2007	Packers	7	29	4.1	13	0
2008	Packers	56	207	3.7	21	4
2009	Packers	58	316	5.4	35	5
2010	Packers	64	356	5.6	27	4
2011	Packers	60	257	4.3	25	3
2012	Packers	54	259	4.8	27t	2
2013	Packers	30	120	4.0	18	0
2014	Packers	43	269	6.3	19	2
2015	Packers	58	344	5.9	18	1
2016	Packers	67	369	5.5	23	4
2017	Packers	24	126	5.3	18	0
2018	Packers	43	269	6.3	23	2
2019	Packers	46	183	4.0	17	1
2020	Packers	6	31	5.2	13	0
TOTAL	.S	620	3,153	5.1	35	28

AAR	ON RODG	ERS' NF	L POS	TSEASON RUSHING STATISTICS		
DATE	TEAM	NO.	YDS.	AVG.	LG	TD
2007	Packers	0	0	0.0	0	0
2009	Packers	3	13	4.3	13	1
2010	Packers	14	54	3.9	25	2
2011	Packers	7	66	9.4	16	0
2012	Packers	5	40	8.0	17	0
2013	Packers	2	11	5.5	9	0
2014	Packers	4	8	2.0	12	0
2015	Packers	3	20	6.7	19	0
2016	Packers	8	62	7.8	28	0
2019	Packers	6	14	2.3	14	0
TOTAL	S	52	288	5.5	28	3

# SINGLE-GAME HIGHS: QUARTERBACK

Pass Attempts	61 vs. Detroit Lions, Nov 15, 2015	Passer Rating	158.3 vs. Oakland Raiders, Oct 20, 2019
	56 vs. Chicago Bears, Oct 20, 2016		155.4 at Cleveland Browns, Oct 25, 2009
Pass Completions	39 vs. Chicago Bears, Oct 20, 2016	Rush Attempts	12 at Atlanta Falcons, Nov 28, 2010
	37 at New York Jets, Dec 23, 2018		10 at Detroit Lions, Jan 01, 2017
Yards Passing	480 vs. Washington, Sep 15, 2013	Rushing Yards	60 at Atlanta Falcons, Oct 30, 2016
	442 at New York Jets, Dec 23, 2018	-	57 at Indianapolis Colts, Oct 07, 2012
	1 more at 442.	Longest Runs	35 vs. Minnesota Vikings, Nov 01, 2009
TD Passes	6 vs. Chicago Bears, Nov 09, 2014		27t vs. Detroit Lions, Dec 09, 2012
	6 at Houston Texans, Oct 14, 2012		1 more at 27.
Long Passes	93t vs. St. Louis Rams. Oct 16, 2011	Rushing TDs	2 at New York Jets, Dec 23, 2018
	86t vs. Miami Dolphins, Oct 17, 2010		2 vs. Denver Broncos, Oct 02, 2011
Completion Percentage	86.4 vs. Carolina Panthers, Oct 19, 2014		
completion i orcomage	82.8 at Minnesota Vikings, Oct 27, 2013		
	oz.o at willingsota vikings, out z1, z010		

# SINGLE-GAME HIGHS - POSTSEASON: QUARTERBACK

Pass Attempts	46 vs. New York Giants, Jan 15, 2012 45 at Atlanta Falcons, Jan 22, 2017	Passer Rating	136.8 at Atlanta Falcons, Jan 15, 2011 125.4 vs. Dallas Cowbovs, Jan 11, 2015
Pass Completions	31 at San Francisco 49ers, Jan 19, 2020 31 at Atlanta Falcons, Jan 15, 2011	Rush Attempts	7 vs. New York Giants, Jan 15, 2012 7 at Chicago Bears, Jan 23, 2011
Yards Passing	423 at Arizona Cardinals, Jan 10, 2010 366 at Atlanta Falcons, Jan 15, 2011	Rushing Yards	66 vs. New York Giants, Jan 15, 2012 46 at Atlanta Falcons, Jan 22, 2017
TD Passes	4 vs. New York Giants, Jan 10, 2017 4 at Arizona Cardinals, Jan 10, 2010	Longest Runs	28 at Atlanta Falcons, Jan 22, 2017 25 at Chicago Bears, Jan 23, 2011
Long Passes	65 at San Francisco 49ers, Jan 19, 2010 60 at Arizona Cardinals, Jan 16, 2016	Rushing TDs	1 at Chicago Bears, Jan 23, 2011 1 at Atlanta Falcons, Jan 15, 2011
Completion Percentage	86.1 at Atlanta Falcons, Jan 15, 2011 79.5 at San Francisco 49ers, Jan 19, 2020		1 more at 1.

300-YARD PASSING GAMES (62): REGULAR SEASON

300-YA	RD PASSING GA	AMES (62): REGULA	R SEASON			
DATE	TEAM	NO.	YDS.	AVG.	LG	TD
09/14/08	at Lions	24	328	13.7	62	3
10/05/08	FALCONS	25	313	12.5	44t	3
11/02/08	at Titans	22	314	14.3	52	1
12/28/08	LIONS	21	308	14.7	71t	3
10/05/09	at Vikings	26	384	14.8	62t	2
10/18/09	LIONS	29	358	12.3	47t	2
11/22/09	49ERS	32	344	10.8	64t	2
11/26/09	at Lions	28	348	12.4	68	3
12/20/09	at Steelers	26	383	14.7	83t	3
09/27/10	at Bears	34	316	9.3	28	1
10/17/10	DOLPHINS	18	313	17.4	86t	1
11/21/10	at Vikings	22	301	13.7	47	4
11/28/10	at Falcons	26	344	13.2	35	1
12/26/10	GIANTS	25	404	16.2	80t	4
09/08/11	SAINTS	27	312	11.6	36	3
09/18/11	at Panthers	19	308	16.2	84t	2
10/02/11	BRONCOS	29	408	14.1	61	4
10/09/11	at Falcons	26	396	15.2	70t	2
10/16/11	RAMS	18	316	17.6	93t	3
10/23/11	at Vikings	24	335	14.0	79t	3
11/24/11	at Lions	22	307	14.0	65t	2
12/04/11	at Giants	28	369	13.2	33	4
09/09/12	49ERS	30	303	10.1	49	2
09/30/12	SAINTS	31	319	10.3	20	4
10/14/12	at Texans	24	338	14.1	48t	6
10/21/12	at Rams	30	342	11.4	52	3
12/23/12	TITANS	27	342	12.7	34	3
12/30/12	at Vikings	28	365	13.0	73	4
09/08/13	at 49ers	21	333	15.9	38	3
09/15/13	WASHINGTON	34	480	14.1	57	4
10/13/13	at Ravens	17	315	18.5	64t	1
12/29/13	at Bears	25	318	12.7	48t	2
09/14/14	JETS	25	346	13.8	80t	3
09/28/14	at Bears	22	302	13.7	46	4
10/26/14	at Saints	28	418	14.9	70t	1
11/09/14	BEARS	18	315	17.5	73t	6
11/16/14	EAGLES	22	341	15.5	64	3
11/30/14	PATRIOTS	24	368	15.3	45t	2
12/08/14	FALCONS	24	327	13.6	60t	3
12/21/14	at Buccaneers	31	318	10.3	30	1
09/28/15	CHIEFS	24	333	13.9	52	5
11/08/15	at Panthers	25	369	14.8	53t	4
11/15/15	LIONS	35	333	9.5	32	2
10/20/16	BEARS	39	326	8.4	25	3
11/13/16	at Titans	31	371	12.0	46	2
11/20/16	at Washington	26	351	13.5	47	3
11/28/16	at Eagles	30	313	10.4	50	2
12/24/16	VIKINGS	28	347	12.4	48	4
01/01/17	at Lions	27	300	11.1	39	4
09/10/17	SEAHAWKS	28	311	11.1	39 32t	1
09/17/17	at Falcons	33	343	10.4	32t	2
09/24/17	BENGALS	28	313	11.2	72	3
10/07/18	at Lions	32	442	13.8	72 54	3
10/07/18	49ERS	32 25	425	17.0	60	2
10/13/16	43ENO	20	420	17.0	υυ	2

11/15/18	at Seahawks	21	332	15.8	57	2
12/23/18	at Jets	37	442	11.9	49t	2
09/26/19	EAGLES	34	422	12.4	58	2
10/20/19	RAIDERS	25	429	17.2	74t	5
10/27/19	at Chiefs	23	305	13.3	67t	3
12/29/19	at Lions	27	323	12.0	33	2
09/13/20	at Vikings	32	364	11.4	45t	4
10/05/20	FALCONS	27	327	12.1	29	4
300-YA	RD PASSING GA	MES (7): POSTSEAS	SON			
DATE	TEAM	NO.	YDS.	AVG.	LG	TD
01/10/10	at Cardinals	28	423	15.1	44	4
01/15/11	at Falcons	31	366	11.8	34	3
02/06/11	STEELERS	24	304	12.7	38	3
01/11/15	COWBOYS	24	316	13.2	46t	3
01/08/17	GIANTS	25	362	14.5	42t	4
01/08/17 01/15/17	GIANTS at Cowboys	25 28	362 355	14.5 12.7	42t 35	4

# 2020 GAME-BY-GAME REGULAR SEASON STATISTICS (PACKERS)

31

01/19/20 at 49ers

	OAIIIE DI	OAIII I					•			٠,٠			,						
							PA	SSINC	ì					F	RUSHI	NG			
DATE	OPPONENT	P/S	ATT	CMP	YDS	PCT	Y/A	Y/C	TD	INT	LG	SK/YD	RATE	ATT	YDS	LG	TD	W/L	SCORE
09/13	at Vikings	S	44	32	364	72.7	8.3	11.4	4	0	45t	0/0	127.5	1	2	2	0	W	43-34
09/20	Lions	S	30	18	240	60.0	8.0	13.3	2	0	41	1/11	107.6	2	12	8	0	W	42-21
09/27	at Saints	S	32	21	283	65.6	8.8	13.5	3	0	72	1/12	124.9	2	12	13	0	W	37-30
10/05	Falcons	S	33	27	327	81.8	9.9	12.1	4	0	29	1/12	147.5	- 1	5	5	0	W	30-16
2020 T	OTALS	4-4	139	98	1,214	70.5	8.7	12.4	13	0	72	3/35	128.4	6	31	13	0	4-0	

326

10.5

65

2

Ht: 6-4 | Wt: 307 | Born: August 8, 1997 | NFL Games Played/Started: 4/0 | Acquired: D6a-20

### AT A GLANCE ...

- Earned first-team All-Big Ten honors from the conference's coaches as both a junior and a senior, also taking home first-team recognition from the media as a senior in 2019.
- » Was a two-time recipient (2018-19) of the Hugh R. Radar Award as the University of Michigan's top offensive lineman and was named to the watch list for the Outland Trophy in 2019.
- Appeared in 32 career games with 25 starts for the Wolverines, opening 24 contests at left tackle and one at right tackle.
- Was drafted by the Packers with the first of three choices in the sixth round (No. 192 overall), the first offensive lineman selected by the team out of the University of Michigan since G Joe O'Donnell in 1963 (third round, No. 40 overall).
- » Attended St. Joseph's Preparatory School in Philadelphia, Pa., where he helped the Hawks win two straight PIAA Class AAAA state titles.
- » Father, Jon, was an All-Big Ten selection at Michigan in 1995 and went on to play 14 seasons in the NFL as an offensive tackle with the Houston Oilers/Tennessee Titans (1996-99), Philadelphia Eagles (2000-08) and San Diego Chargers (2009).

### **CAREER HIGHLIGHTS**

- Selected by the Packers with the first of three choices in the sixth round (No. 192 overall), a pick that was acquired from the Las Vegas Raiders in 2019 for WR Trevor Davis.
- Became the first offensive lineman selected by the Packers out of the University of Michigan since G Joe O'Donnell in 1963 (third round, No. 40 overall).
- » Appeared in 32 career gamés with 25 starts for the Wolverines, opening 24 contests at left tackle and one at right tackle.

- Earned first-team All-Big Ten honors from the conference's coaches as both a junior and a senior, also taking home firstteam recognition from the media as a senior in 2019.
- Was a two-time recipient (2018-19) of the Hugh R. Radar Award as the University of Michigan's top offensive lineman and was named to the watch list for the Outland Trophy in 2019.
- Started in a bowl game in each of his final three seasons with the Wolverines.
- » Helped protect QB Shea Patterson in 2019 as he threw for 3,061 yards and 23 TDs on the season, the second-most passing yards in a season in school history.
- » As a junior in 2018, earned second-team All-Big Ten recognition from the media.
- » Appeared in eight games with one start as a sophomore in 2017 after sitting out his redshirt freshman season in 2016 due to injury.
- » Attended St. Joseph's Preparatory School in Philadelphia, Pa., where he helped the Hawks win two straight PIAA Class AAAA state titles.
- Earned his degree in sociology

2020 SEASON: Has played in all four games, seeing time on offense and special teams...At Minnesota (Sept. 13): Made his NFL debut, entering the game at RG early in the fourth quarter in place of an injured Lane Taylor (knee) and appearing on the final 15 snaps of the game. Also played seven snaps on special teams...Vs. Detroit (Sept. 20): Played the final eight snaps of the game at RG with starter Lucas Patrick moving to C in place of an injured Corey Linsley (hand). Also appeared on six plays on special teams...Vs. Atlanta (Oct. 5): Appeared on five plays on special teams...Vs. Atlanta (Oct. 5): Appeared on five plays on special teams...Vs.

# JON RUNYAN'S NFL REGULAR SEASON STATISTICS

DATE	TEAM	GP	GS	
2020	Packers	4	0	
NFL TO	TALS	4	0	

Ht: 5-11 | Wt: 198 | Born: July 30, 1997 | NFL Games Played/Started: 18/18 | Acquired: D1b-19

# AT A GLANCE ...

- » Earned PFWA All-Rookie team honors in 2019 after starting all 14 games he appeared in and recording 61 tackles (41 solo), a tackle for a loss, a team-high two forced fumbles, two interceptions (tied for No. 2 on the team), seven passes defensed, a QB hit and two QB pressures.
- » Was the only NFL rookie to register multiple INTs and multiple forced fumbles in 2019 (according to Sportradar).
- » Became the first rookie safety to start for the Packers in Week 1 since Morgan Burnett in 2010.
- » Earned All-Big Ten honors from media and coaches in each of his final two seasons at Maryland, being named honorable mention in 2017 and second team in 2018.
- » Started all 36 games over his final three seasons with the Terrapins.
- » Became the first defensive player from Maryland to be chosen in the first round since LB Shawne Merriman was picked No. 12 overall by the San Diego Chargers in 2005.

2020 SEASON: Started all four contests and is No. 2 on the team with 15 solo tackles...At Minnesota (Sept. 13): Started the season opener for the second straight year and played in 46 defensive snaps and five on special teams, finishing tied for No. 3 on the team with five tackles (three solo)...Vs. Detroit (Sept. 20): Played in 54 of the 59 defensive snaps, posting four tackles (two solo)...At New Orleans (Sept. 27): Saw action on all 61 snaps and finished with seven tackles, including ranking No. 2 on the team with five solo tackles...Vs. Atlanta (Oct. 5): Finished third on the team with five solo tackles as part of a six-tackle performance, recorded a pass defensed and brought down RB Todd Gurley three yards behind the line of scrimmage in the second quarter for a tackle for a loss.

DARI	NELL SA	VAGE'S NFL	REC	GUI	LAI	R SI	EAS	DN	DEF	ENS	IVE	ST.	ΑT	IST	IC:	5									
						TA	CKLE	S			IN	TERC	EPT	ION	S	0.	FU	MB			ST			MI	SC
DATE	TEAM	GP GS	TK	S	Α	TFL	YDS	SK	YDS	QBH	NO	YDS	LG	TD	PD	FF	FR	YDS	ΤK	S	Α	FF	FR	S	Α
2019	Packers	14 14	61	41	20	1	2	0.0	0.0	1	2	37	28	0	7	2	0	0	0	0	0	0	0	0	0
2020	Packers	4 4	22	15	7	1	3	0.0	0.0	0	0	0	0	0	1	0	0	0	0	0	0	0	0	0	0
NFL TO	OTALS	18 18	83	56	27	2	5	0.0	0.0	- 1	2	37	28	0	8	2	0	0	0	0	0	0	0	0	0

DAR	NELL SA	VAGE'S NF	L PO	SI	гs	EAS	ON I	DEF	ENS	IVE	ST.	ATIS	STI	cs											
	TACKLES INTERCEPTIONS O. FUMB ST MISC																								
DATE	TEAM	GP	GS T	( 8	S A	TFL	YDS	SK	YDS	QBH	NO	YDS	LG	TD	PD	FF	FR	YDS	TK	S	Α	FF	FR	S	Α
2019	Packers	2	2 1	2 9	3	1	4	0.0	0.0	0	0	0	0	0	0	0	0	0	0	0	0	0	0	0	0
NFL T	DATE TEAM GP GS TK S A TFL YDS SK YDS QBH NO YDS LG TD PD FF FR YDS TK S A FF FR S														0										

# SINGLE-GAME HIGHS: DEFENSIVE

Total Tackles 7 at New Orleans Saints, Sep 27, 2020 7 vs. Carolina Panthers, Nov 10, 2019

...2 more at 7.

Passes Defensed 2 to Atlanta Falance Oct 05, 2019

1 vs. Atlanta Falcons, Oct 05, 2020 ...5 more at 1.

Forced Fumbles 1 vs. Washington, Dec 08, 2019

1 vs. Minnesota Vikings, Sep 15, 2019

Interceptions

Tackles For Loss

1 vs. Atlanta Falcons, Oct 05, 2020 1 at Detroit Lions, Dec 29, 2019 1 at New York Giants, Dec 01, 2019

Interception Return Yards

1 at New York Giants, Dec 01, 2019 1 vs. Denver Broncos, Sep 22, 2019 28 at New York Giants, Dec 01, 2019 9 vs. Chicago Bears, Dec 15, 2019

					T.	ACKL	ES.			INT	ERC	EPT	IONS		0. F	UMB		S	ſ		MIS	C		
DATE	OPPONENT	P/S	TK	SI	SK	YDS	TFL	YDS	QBH	NO	YDS	LG	TD P	D	FF F	R YDS	TK	S A	FF I	FR	S	Α	W/L	SCORE
09/13	at Vikings	S	5	3 2	0.0	0.0	0	0	0	0	0	0	0	0	0	0 0	0	0 0	0	0	0	0	W	43-34
09/20	Lions	S	4	2 2	0.0	0.0	0	0	0	0	0	0	0	0	0	0 0	0	0 0	0	0	0	0	W	42-21
09/27	at Saints	S	7	5 2	0.0	0.0	0	0	0	0	0	0	0	0	0	0 0	0	0 0	0	0	0	0	W	37-30
10/05	Falcons	S	6	5 .	0.0	0.0	- 1	3	0	0	0	0	0	1	0	0 0	0	0 0	0	0	0	0	W	30-16
2020 T	OTALS	4-4	22	15	0.0	0.0	1	3	0	0	0	0	0	1	0	0 0	0	0 0	0	0	0	0	4-0	

Ht: 6-6 | Wt: 208 | Born: October 30, 1995 | NFL Games Played/Started: 36/0 | Acquired: D5b-18

### AT A GLANCE ...

- » Was tied for No. 9 in the NFL last season with 29 punts placed inside the 20, the most by a Packer since P Tim Masthay posted 30 in 2012
- » Averaged 44.7 yards per punt as a rookie in 2018, the third-best single-season mark (min. 35 punts) in team history behind only Masthay (45.6 in 2011) and Craig Hentrich (45.0 in 1997).
- » Became the first punter in team history to register a punt of 58-plus yards in each of his first three NFL games and was the first NFL punter to do so since Redskins P Tress Way in 2014.
- » Holds University of Alabama records for career punting yards (11,074), attempts (243) and average yards per punt (45.6).
- » Selected to an All-America team in three of his four seasons at Alabama, earning first-team honors in 2014 and second-team recognition in 2016 and 2017.
- » Ranked No. 3 in the nation and No. 2 in the SEC with an average of 47.2 yards per punt as a junior in 2016.
- » Was one of four punters chosen in the 2018 NFL Draft, marking the most selected in one draft since four were picked in 1999. Became the first punter drafted out of Alabama since the N.Y. Glans selected Bryne Diehl in 1995 in the seventh round (No. 225 overall).

2020 SEASON: Has appeared in all four games and has posted a 41.0-yard gross average and a 36.1-yard net average on seven punts, with four punts inside the 20...At Minnesota (Sept. 13): Punted one time for 40 yards, a third-quarter kick that was downed at the Minnesota 19...Vs. Detroit (Sept. 20): Placed all three of his punts inside the 20 while posting a 42.7-yard gross and net average...At New Orleans (Sept. 27): Recorded one punt late in the second quarter, a kick that traveled 38 yards and was returned 14 yards...Vs. Atlanta (Oct. 5): Posted a 40.5-yard gross average and a 30.5-yard net average on two punts.

JK S	COTT'S I	NFL R	EGULA	R SEAS	ON PUN	TING ST	TATIST	ICS					
DATE	TEAM	GP	NO.	YDS.	AVG.	OPP. RET.	YDS.	NET YDS.	AVG.	ТВ	IN20	LG	BK
2018	Packers	16	71	3,176	44.7	20	206	2,790	38.8	9	19	67	1
2019	Packers	16	77	3,386	44.0	26	233	3,073	39.9	4	29	66	0
2020	Packers	4	7	287	41.0	1	14	253	36.1	1	4	54	0
NFL T	OTALS	36	155	6,849	44.2	47	453	6,116	39.2	14	52	67	1

JK S	COTT'S I	NFL P	OSTSE	SON P	UNTING	STATIS	STICS						
						OPP.		NET					
DATE	TEAM	GP	NO.	YDS.	AVG.	RET.	YDS.	YDS.	AVG.	TB	IN20	LG	BK
2019	Packers	2	8	345	43.1	2	36	309	38.6	0	2	62	0
NFL TO	OTALS	2	8	345	43.1	2	36	309	38.6	0	2	62	0

### SINGLE-GAME HIGHS: PUNTER

Punts 9 at Chicago Bears, Sep 05, 2019 **Longest Punts** 67 at Seattle Seahawks, Nov 15, 2018 8 vs. Minnesota Vikings, Sep 15, 2019 66 vs. Denver Broncos, Sep 22, 2019 **Gross Punting Yards** 428 at Chicago Bears, Sep 05, 2019 Inside the 20 5 at Chicago Bears, Sep 05, 2019 381 vs. Minnesota Vikings, Sep 15, 2019 3 vs. Detroit Lions, Sep 20, 2020 Gross Punting Ava 55.3 vs. Oakland Raiders, Oct 20, 2019 .2 more at 3. 53.0 vs. Denver Broncos, Sep 22, 2019 1 at Washington, Sep 23, 2018 Pass Attempts 1 at New York Jets, Dec 23, 2018 1 at Chicago Bears, Dec 16, 2018 Special Teams Tackles **Net Punting Yards** 392 at Chicago Bears, Sep 05, 2019 336 vs. Minnesota Vikings, Sep 15, 2019 Net Punting Ava 51.7 vs. Detroit Lions, Oct 14, 2019 47.3 vs. Denver Broncos, Sep 22, 2019

						OPP.		NET							
DATE	OPPONENT		NO.	YDS.	AVG.	RET.	YDS.	YDS.	AVG	TB	IN20	LG	BK	W/L	SCORE
09/13	at Vikings	Р	1	40	40.0	0	0	40	40.0	0	1	40	0	W	43-34
09/20	Lions	Р	3	128	42.7	0	0	128	42.7	0	3	54	0	W	42-21
09/27	at Saints	Р	1	38	38.0	1	14	24	24.0	0	0	38	0	W	37-30
10/05	Falcons	Р	2	81	40.5	0	0	61	30.5	1	0	44	0	W	30-16
2020 T	OTALS	4	7	287	41.0	1	14	253	36.1	1	4	54	0	4-0	

Ht: 6-2 | Wt: 202 | Born: September 11, 1997 | NFL Games Played/Started: 6/0 | Acquired: D7a-20

# AT A GLANCE ...

- » Saw action in 46 games with 12 starts in four seasons at TCU and posted 88 tackles (58 solo), two tackles for a loss, a sack, two interceptions, a fumble recovery, two forced fumbles and 12
- » As a senior in 2019, started all 10 games he played in and ranked No. 4 on the team with 44 tackles (29 solo) and No. 3 with eight passes defensed.
- » Registered a 98-yard interception return for a touchdown at Oklahoma in 2019, 1 yard shy of the school record.
- Played in 11 games with two starts as a junior and totaled 38 tackles (25 solo), an INT and four passes defensed as part of a defense that led the Big 12 in total defense (338.2 ypg) for the second consecutive season.
- » Appeared in 25 games as a freshman and sophomore, contributing primarily on special teams.
- Selected by the Packers in the seventh round (No. 236 overall) of the 2020 NFL Draft, marking the 19th player from TCU drafted by Green Bay and the second consecutive year that the Packers drafted a Horned Frogs player in the seventh round (LB Ty Summers, No. 226 overall).

### CAREER HIGHLIGHTS

» Selected by the Packers in the seventh round (No. 236 overall) of the 2020 NFL Draft, marking the 19th player from

- TCU drafted by Green Bay and the second consecutive year that the Packers drafted a player from the school in the seventh round (LB Ty Summers, No. 226 overall). Prior to the last two years, the last time Green Bay drafted a Horned Frog defender was in 1986 (LB Gary Spann, 10th round, No. 263 overall). Saw action in 46 games with 12 starts in four seasons at TCU and posted 88 tackles (58 solo), two tackles for a loss, a sack, two interceptions, a fumble recovery, two forced fumbles and 12 passes defensed fumbles and 12 passes defensed.
- As a senior, started all 10 games he played in and ranked No. 4 on the team with 44 tackles (29 solo) and No. 3 with seven passes defensed.
- Registered a 98-yard interception return for a touchdown at Oklahoma in 2019, 1 yard shy of the school record.
- Played in 11 games with two starts as a junior and totaled 38 tackles (25 solo), an interception and four passes defensed as part of a defense that led the Big 12 in total defense (338.2 ypg) for the second consecutive season.
- Appeared in 25 games as a freshman and sophomore, contributing mostly on special teams.

  Earned first-team all-district honors and all-state honorable
- mention as a junior and as a senior at Summit High School in Arlington, Texas.
- Majored in communications.

2020 SEASON: at Minnesota (Sept. 13): Played in first NFL game, seeing action on defense (three snaps) and special teams

VER	NON SCC	TT'S NFL RE	GU	LA	۱R	SE	ASO	N D	EFE	NSI	/E	STA	TIS	TIC	cs										
						T	ACKL	ES			II	ITERO	EPT	ION	S	0.	. FU	MB			ST			MIS	SC
DATE	TEAM	GP G	TK	S	Α	TFL	YDS	SK	YDS	QBH	NO	YDS	LG	TD	PD	FF	FR	YDS	TK	S	Α	FF	FR	S	Α
2020	Packers	7	) 2	2	0	1	1	1.0	1.0	1	0	0	0	0	0	0	0	0	3	3	0	0	0	0	0
NFL TO	OTALS	7	) 2	2	0	1	1	1.0	1.0	1	0	0	0	0	0	0	0	0	3	3	0	0	0	0	0

### SINGLE-GAME HIGHS: DEFENSIVE

2 vs. Detroit Lions, Sep 20, 2020 Total Tackles Sacks 1.0 vs. Detroit Lions, Sep 20, 2020 Tackles For Loss Special Teams Tackles 1 vs. Detroit Lions, Sep 20, 2020 1 vs. Atlanta Falcons, Oct 05, 2020 1 at New Orleans Saints, Sep 27, 2020

...1 more at 1.

	OAIII DI	OAIIIE I		•		-						٠,٠				٠,									
					Ţ	ACK	LES			IN.	TERC	EPT	ION	S	0.	FU	MB		S	T		MIS	C		
DATE	OPPONENT	P/S	TK	S A	SK	YDS	TFL	YDS	QBH	NO	YDS	LG	TD	PD	FF	FR	YDS	TK	S A	FF	FR	S	Α	W/L	SCORE
09/13	at Vikings	Р	0	0 0	0.0	0.0	0	0	0	0	0	0	0	0	0	0	0	0	0 0	0	0	0	0	W	43-34
09/20	Lions	Р	2	2 0	1.0	1.0	1	1	1	0	0	0	0	0	0	0	0	1	1 0	0	0	0	0	W	42-21
09/27	at Saints	Р	0	0 0	0.0	0.0	0	0	0	0	0	0	0	0	0	0	0	1	1 0	0	0	0	0	W	37-30
10/05	Falcons										DID N	OT	PLA	Υ										W	30-16
2020 T	OTALS	3-0	2	2 0	1.0	1.0	1	- 1	1	0	0	0	0	0	0	0	0	2	2 0	0	0	0	0	4-0	

Ht: 5-11 | Wt: 186 | Born: November 1, 1995 | NFL Games Played/Started: 8/0 | Acquired: FA-19

# AT A GLANCE ...

Saw action in six games as a rookie in 2019, primarily on special teams. Had nine kickoff returns for 147 yards (16.3 avg.). Originally signed by Green Bay as an undrafted free agent in May 2019.

Played in 57 games with 36 starts over four seasons at North Dakota State, helping the Bison compile a 54-4 record (.915) from 2015-18 and capture three NCAD Division I national titles (2015. 2017-18). Finished his career ranked No. 2 in NDSU annals with 188 receptions and 2,841 receiving yards (15.1 avg.) and was No. 6 with 20 receiving Tbs.

2020 SEASON: Has appeared in two games and has two catches for 21 yards (10.5 avg.)...Was signed to the active roster from the practice squad on Sept. 26...At New Orleans (Sept. 27): Made his season debut, appearing on 23 plays on offense...Vs. Atlanta (Oct. 5): Played 36 snaps and posted a career-high 21 yards on two receptions (10.5 avg.), highlighted by a career-long 19-yard catch over the middle down to the Atlanta 6 on a third-and-7 in the first quarter.

### DARRIUS SHEPHERD'S NFL REGULAR SEASON RUSHING/RECEIVING STATISTICS DATE TEAM GP GS NO. YDS LG TD NO. AVG LG AVG YDS 2019 0 0 6 0 1.0 n 0 0.0 0 Packers 1 1 1 0 0 0 0 0 2 2 21 10.5 19 0 0.0 2020 **Packers** NFL TOTALS 8 0 3 22 7.3 19 0 0 0 0.0 0 0

DAR	RIUS SHE	PHERD'S N	IFL REG	ULAR SE	ASON	RETU	RN STA	ГІЅТІС	s			
	JRNS											
DATE	TEAM	RET.	YDS.	AVG.	LG	TD	NO.	FC	YDS.	AVG.	LG	TD
2019	Packers	9	147	16.3	21	0	2	11	-9	-4.5	0	0
2020	Packers	0	0	0.0	0	0	0	0	0	0.0	0	0
NFL TO	OTALS	9	147	16.3	21	0	2	11	-9	-4.5	0	0

# SINGLE-GAME HIGHS: RUSHING/RECEIVING

Receptions	2 vs. Atlanta Falcons, Oct 05, 2020	Kickoff Return Yards	87 vs. Detroit Lions, Oct 14, 2019
	1 vs. Detroit Lions, Oct 14, 2019		60 vs. Oakland Raiders, Oct 20, 2019
Receiving Yards	21 vs. Atlanta Falcons, Oct 05, 2020	Longest Kickoff Return	21 vs. Detroit Lions, Oct 14, 2019
	1 vs. Detroit Lions, Oct 14, 2019		20 vs. Oakland Raiders, Oct 20, 2019
Longest Receptions	19 vs. Atlanta Falcons, Oct 05, 2020		1 more at 20.
	2 vs. Atlanta Falcons, Oct 05, 2020	Fair Catches	3 vs. Philadelphia Eagles, Sep 26, 2019
All-purpose yards	79 vs. Detroit Lions, Oct 14, 2019		2 at Kansas City Chiefs, Oct 27, 2019
	60 vs. Oakland Raiders, Oct 20, 2019		2 more at 2.
Kickoff Returns	5 vs. Detroit Lions, Oct 14, 2019	Punt Returns	1 vs. Detroit Lions, Oct 14, 2019
	4 vs. Oakland Raiders, Oct 20, 2019		1 vs. Philadelphia Eagles, Sep 26, 2019
		Miscellaneous Tackles	1 vs. Philadelphia Eagles, Sep 26, 2019

				REC	EIVING				RUS	HING							
DATE	OPPONENT	P/S	NO.	YDS.	AVG.	LG	TD	NO.	YDS.	AVG.	LG	TD	W/L	SCORE			
09/13	at Vikings			PRACTICE SQUAD PRACTICE SQUAD													
09/20	Lions			PRACTICE SQUAD													
09/27	at Saints	Р	0	0	0.0	0	0	0	0	0.0	0	0	W	37-30			
10/05	Falcons	Р	2	21	10.5	19	0	0	0	0.0	0	0	W	30-16			
2020 T	OTALS	2-0	2	21	10.5	19	0	0	0	0.0	0	0	4-0				

Ht: 6-5 | Wt: 265 | Born: November 17, 1992 | NFL Games Played/Started: 84/70 | Acquired: UFA-19 (WAS)

### AT A GLANCE ...

- » Was named a Pro Bowl alternate in 2019 in his first season with the Packers after ranking No. 8 in the NFL with a career-best 12 sacks and finishing No. 2 on the team with 29 QB hits and 43 QB
- In 2019, he joined LB Za'Darius Smith (131/2) as the only duo in NFL history with 12-plus sacks each in their first season as
- Was the only player in the NFL with 25-plus sacks (36.5), five-plus INTs (five) and five-plus forced fumbles (five) from 2015-19.
   Has never missed a game in his NFL career, appearing in all 81
- regular-season contests since 2015.
- Played in 64 games with 50 starts for the Washington Redskins (2015-18), including starts in all 48 games over his final three seasons with the team
- » Played collegiately at Mississippi State from 2011-14. As a senior, earned first-team All-SEC honors from the league's coaches and became the first player in conference history to be named SEC Defensive Lineman of the Week for three consecutive weeks.

2020 SEASON: Started all four games, recording eight tackles (five solo), a half-sack, and a QB hit...At Minnesota (Sept. 13): Played on 43 defensive snaps but did not record a statistic. Played on 43 defensive snaps but did not record a statistic. Extended streak of never missing an NFL game in his career with his 81 regular-season games played since 2015, tied with Kansas City LB Damien Wilson and New Orleans LB Damario Davis for the most among NFL linebackers. Vs. Detroit (Sept. 20): Played 55 of the possible 59 defensive snaps and recorded three tackles (two solo), a half-sack and a OB hit. With just over three minutes to play in the game, split a sack of OB Matt Stafford with LB Rashan Gary to force a fourth-and-16 the Lions did not convert. At New Orleans (Sept. 27): Saw action on 58 defensive snaps (most for a Green Bay DL or LB) and two special teams plays and tallied three tackles (two solo)...Vs. Atlanta (Oct. 5): Posted two assisted tackles and played in 67 defensive snaps, which tied for the second most on the team.

## REGULAR SEASON COMPARISON: DEFENSIVE - TAMPA BAY BUCCANEERS

									TAC	KLES		N	IISC	
DATE OPP	W/L	GP/GS	TOT	SOLO	ASST	SACK	YDS.	INT	TFL	PD	QBH	TD	FF	FR
10/25/15 WAS vs. TB	W	Р	4	2	2	0.0	0	0	0	0	1	0	0	0
11/11/18 WAS @ TB	W	S	3	2	1	1.0	5	0	0	0	2	0	0	0
TOTALS	2/0	2/1	7	4	3	1.0	5	0	0	0	3	0	0	0

PRES	STON SMIT	H'S NF	L RE	GU	LAF	≀ S	EAS	SON	DEI	ENS	IVE	ST.	ATI	STI	CS	;							ĺ		
							TA	CKL	S			IN	TERC	EPT	101	IS	0.	. FU	MB		S	T		MI	SC
DATE	TEAM	GP	GS	TK	S	Α	TFL	YDS	SK	YDS	QBH	NO	YDS	LG	TD	PD	FF	FR	YDS	TK	SA	FF	FR	S	Α
2015	Washington	16	2	30	20	10	6	39	8.0	77.0	10	0	0	0	0	4	2	1	0	5	4 1	1	0	0	0
2016	Washington	16	16	38	22	16	8	37	4.5	31.5	12	1	22	22	0	3	0	0	0	0	0 0	0	0	0	0
2017	Washington	16	16	42	31	11	10	48	8.0	40.5	21	2	26	18	0	3	1	1	12	0	0 0	0	0	0	0
2018	Washington	16	16	53	30	23	5	26	4.0	32.5	16	1	3	3	0	3	0	1	1	0	0 0	0	0	0	0
2019	Packers	16	16	75	42	33	11	69	12.0	88.0	29	1	5	5	0	3	1	0	0	0	0 0	0	0	0	0
2020	Packers	4	4	8	5	3	0	0	0.5	2.5	1	0	0	0	0	0	0	0	0	0	0 0	0	0	0	0
NFL TO	OTALS	84	70	246	150	96	40	219	37.0	272.0	89	5	56	22	0	16	4	3	13	5	4 1	1	0	0	0

PRES	STON SMIT	H'S NFI	L PO	ST	SI	E <i>F</i>	SO	N DI	EFE	NSI\	/E S	TAT	гіѕт	ICS	•											
							T	ACKL	ES			IN	TERC	EPT	ION	S	0.	. FU	MB			ST			MI	SC
DATE	TEAM	GP	GS	TK	S	Α	TFL	YDS	SK	YDS	QBH	NO	YDS	LG	TD	PD	FF	FR	YDS	TK	S	Α	FF	FR	S	Α
2015	Washington	1	0	3	2	1	1	5	1.0	5.0	1	0	0	0	0	0	0	0	0	0	0	0	0	0	0	0
2019	Packers	2	2	7	4	3	1	6	2.0	6.0	3	0	0	0	0	0	0	0	0	0	0	0	0	0	0	0
NFL T	OTALS	3	2	10	6	4	2	11	3.0	11.0	4	0	0	0	0	0	0	0	0	0	0	0	0	0	0	0

SINGLE-GAM	E HIGHS: DEFENSIVE		
Total Tackles	9 vs. Carolina Panthers, Nov 10, 2019	Tackles For Loss	2 vs. Carolina Panthers, Nov 10, 2019
	9 at Los Angeles Chargers, Nov 03, 2019		2 vs. Detroit Lions, Oct 14, 2019
Sacks	3.0 vs. Denver Broncos, Sep 22, 2019		7 more at 2.
	3.0 at Philadelphia Eagles, Dec 26, 2015	Interceptions	1 vs. Minnesota Vikings, Sep 15, 2019
Passes Defensed	1 at Detroit Lions, Dec 29, 2019		1 vs. Houston Texans, Nov 18, 2018
	1 vs. Minnesota Vikings, Sep 15, 2019		3 more at 1.
	14 more at 1.	Interception Return Yards	22 vs. Minnesota Vikings, Nov 13, 2016
Forced Fumbles	1 vs. Denver Broncos, Sep 22, 2019		18 vs. Arizona Cardinals, Dec 17, 2017
	1 vs. Denver Broncos, Dec 24, 2017	Special Teams Tackles	1 at Dallas Cowboys, Jan 03, 2016
	2 more at 1.		1 vs. New York Giants, Nov 29, 2015
Fumble Recoveries	1 vs. Dallas Cowboys, Oct 21, 2018		3 more at 1.
	1 vs. Arizona Cardinals, Dec 17, 2017	Special Teams Forced Fumbles	1 vs. Miami Dolphins, Sep 13, 2015

т

...1 more at 1.

	O GAINE BY GAINE REGGEAR GEAGGING											٠,٠				σ,									
					Ţ	ACK	LES			IN.	TERC	EPT	ION	S	0.	FU	MB		S	T		MIS	SC		
DATE	OPPONENT	P/S	TK	S A	SK	YDS	TFL	YDS	QBH	NO	YDS	LG	TD	PD	FF	FR	YDS	TK	S A	FF	FR	S	Α	W/L	SCORE
09/13	at Vikings	S	0	0 0	0.0	0.0	0	0	0	0	0	0	0	0	0	0	0	0	0 0	0	0	0	0	W	43-34
09/20	Lions	S	3	2 1	0.5	2.5	0	0	1	0	0	0	0	0	0	0	0	0	0 0	0	0	0	0	W	42-21
09/27	at Saints	S	3	1 2	0.0	0.0	0	0	0	0	0	0	0	0	0	0	0	0	0 0	0	0	0	0	W	37-30
10/05	Falcons	S	2	2 (	0.0	0.0	0	0	0	0	0	0	0	0	0	0	0	0	0 0	0	0	0	0	W	30-16
2020 T	OTALS	4-4	8	5 3	0.5	2.5	0	0	1	0	0	0	0	0	0	0	0	0	0 0	0	0	0	0	4-0	

Ht: 6-4 | Wt: 272 | Born: September 8, 1992 | NFL Games Played/Started: 78/36 | Acquired: UFA-19 (BAL)

# AT A GLANCE ...

- » First name is pronounced zuh-DAIR-ee-us.
- His 18.5 sacks since the start of the 2019 season rank No. 5 in the
- » He became the first Packer to have five sacks in the first four games of the season since Clay Matthews (seven in 2012)
- Named NFC Defensive Player of the Week for the second time in his career (2018) after the Week 4 win over Atlanta where he registered three sacks. He is the only player in the league to have a three-sack game in each of the last three seasons.
- Registered a sack in each of the first two games of the 2020 season for the first time in his career
- Made his first career Pro Bowl in his first season with the Packers, an injury replacement for Chicago Bears LB Khalil Mack
- » Posted the most sacks in franchise history by a player in his first season with the Packers, with his 131/2 sacks ranking No. 6 in the
- NFL in 2019 and tying for No. 5 for a single season in team history. Spent the first four seasons of his career in Baltimore, (2015-18), helping the Rayens rank in the top five in the league in overall defense (No. 3, 319.4 ypg), run defense (No. 2, 96.8 ypg) and scoring defense (No. 5, 20.5 ppg) over that span.
- Of his 18½ sacks during his time in Baltimore, 12½ of them came on third down, the most on the Ravens from 2015-18
- Appeared in all 16 games with eight starts in 2018 and posted 45 tackles (26 solo) and a team-leading 81/2 sacks for a Baltimore
- defense that finished No. 1 in the NFL in overall defense (292.9 ypg) and No. 2 in scoring defense (17.9 ppg). According to Sportradar, ranked No. 3 among NFL linebackers with 25 QB hits and was tied for No. 6 in total pressures (sacks/hurries/knockdowns) with 35 in 2018
- Started all 24 games in his two seasons at Kentucky, recording 120 tackles (50 solo), 14 tackles for a loss, 10½ sacks, three passes defensed and two fumble recoveries.

2020 SEASON: Started all four contests and is tied for No. 3 in the NFL with five sacks...Leads the team with eight QB hits and six tackles for a loss...For the first time in his career, he registered a sack in each of the first two games of the season...At Minnesota (Sept. 13): Started and saw action on 43 snaps on defense, recording two tackles (both solo), a sack, a tackle for a loss and a QB hit. It marked the fourth year in a row he recorded a sack in the season opener. Is one of three players (CHI DT Akiem Hicks and ARI LB Chandler Jones) to register a sack in Week 1 in each of the last four seasons (2017-20). Midway through the first quarter, sacked QB Kirk Cousins on third-and-eight for a loss of 7 yards, forcing a punt. The Packers ensuing drive started on the GB 40-yard line and resulted in a TD to take an eight-point lead...Vs. Detroit (Sept. 20): Played the second-most snaps (56) on the defense, posting four tackles (three solo), a sack, a tackle for a loss and two QB hits. Took down QB Matt Stafford on second-and-six in the second quarter to force a third-and-16 from the Detroit 1-yard line, and then on third down, tackled RB Adrian Peterson after a 4-yard gain to force a punt. The Packers' ensuing drive resulted in a TD and put Green Bay up, 17-14...At New Orleans (Sept. 27): Played on 56 defensive snaps and seven on special teams, recording two tackles (one solo) and forcing and recovering a fumble of QB Taysom Hill at the GB 43-yard line recovering a lumine of up 14950m fm at the up 4-5-yau lime early in the fourth quarter. The ensuing drive finished off with a field goal to give the Packers a 30-27 lead with just under nine minutes to play...Vs. Atlanta (Oct. 5): Named NFC Defensive Player of the Week for the second time in his career (2018) after leading the team with eight tackles (six solo), three sacks, four tackles for a loss and five QB hits. It was the third three-plus sack game of his career (3.5 at MIN in 2019 and 3.0 at TEN in 2018).

### **REGULAR SEASON COMPARISON: DEFENSIVE - TAMPA BAY BUCCANEERS**

									TAC	KLES		N	/IISC	
DATE OPP	W/L	GP/GS	TOT	SOLO	ASST	SACK	YDS.	INT	TFL	PD	QBH	TD	FF	FR
12/16/18 BLT vs. TB	W	Р	1	0	1	0.0	0	0	0	0	1	0	0	0
TOTALS	1/0	1/0	1	0	1	0.0	0	0	0	0	1	0	0	0

ZA'D	ARIUS S	MITH'S NFL	. RI	EGI	ULA	\R	SE/	ASO	N DI	EFEN	SIVI	E S	TAT	IS'	ΓIC	s										
							TA	CKLE	S			IN	TERC	EPT	ION	S	0.	. FU	MB		5	ST.			MI	SC
DATE	TEAM	GP (	GS	TK	S	Α	TFL	YDS	SK	YDS	QBH	NO	YDS	LG	TD	PD	FF	FR	YDS	ΤK	S	A F	FF	R	S	Α
2015	Ravens	15	0	30	20	10	7	28	5.5	24.5	7	0	0	0	0	1	0	0	0	0	0	0	0	0	0	0
2016	Ravens	13	4	20	10	10	4	16	1.0	9.0	4	0	0	0	0	1	1	0	0	0	0	0	0	0	0	0
2017	Ravens	14	4	24	15	9	3	16	3.5	22.0	16	0	0	0	0	1	1	0	0	0	0	0	0	0	0	0
2018	Ravens	16	8	45	26	19	10	56	8.5	61.0	25	0	0	0	0	2	1	0	0	0	0	0	0	0	0	0
2019	Packers	16	16	78	44	34	19	126	13.5	112.5	51	0	0	0	0	0	1	0	0	0	0	0	0	0	0	0
2020	Packers	4	4	16	12	4	6	44	5.0	42.0	8	0	0	0	0	0	1	1	0	0	0	0	0	0	0	0
NFL T	OTALS	78	36 2	213	127	86	49	286	37.0	271.0	111	0	0	0	0	5	5	1	0	0	0 (	0	0	0	0	0

ZA'D	ARIUS S	MITH'S NFL	POS	\$T	SI	EAS	ON E	DEF	ENS	IVE	ST	ATIS	TIC	cs											
	TACKLES INTERCEPTIONS O. FUMB ST MISC DATE TEAM GP GS TK S A TFL YDS SK YDS QBH NO YDS LG TD PD FF FR YDS TK S A FF FR S A															SC									
DATE	TEAM	GP G	S TK	S	Α	TFL	YDS	SK	YDS	QBH	NO	YDS	LG	TD	PD	FF	FR	YDS	TK	S	Α	FF	FR	S	Α
2018	Ravens	1	1 1	1	0	0	0	0.0	0.0	0	0	0	0	0	0	0	0	0	0	0	0	0	0	0	0
2019	Packers	2	2 9	5	4	1	4	2.0	4.0	3	0	0	0	0	0	0	0	0	0	0	0	0	0	0	0
NFL T	OTALS	3	3 10	6	4	1	4	2.0	4.0	3	0	0	0	0	0	0	0	0	0	0	0	0	0	0	0

## SINGLE-GAME HIGHS: DEFENSIVE

Total Tackles 10 at Los Angeles Chargers, Nov 03, 2019

8 vs. Atlanta Falcons, Oct 05, 2020 ...1 more at 8.

Sacks

3.5 at Minnesota Vikings, Dec 23, 2019 3.0 vs. Atlanta Falcons, Oct 05, 2020

...1 more at 3.0.

Passes Defensed 1 vs. Cincinnati Bengals, Nov 18, 2018

1 vs. Pittsburgh Steelers, Nov 04, 2018

...3 more at 1.

Forced Fumbles 1 at New Orleans Saints, Sep 27, 2020

1 vs. Washington, Dec 08, 2019

1 vs. Washington, Dec 08, 2019 ...3 more at 1. 1 at New Orleans Saints, Sep 27, 2020 5 at Minnesota Vikings, Dec 23, 2019 4 vs. Atlanta Falcons, Oct 05, 2020 Fumble Recoveries Tackles For Loss

					1	ACKL	.ES			IN.	TERC	EPT	ION	S	0.	FU	MB		S	Г		MIS	SC		
DATE	OPPONENT	P/S	TK	SI	SK	YDS	TFL	YDS	QBH	NO	YDS	LG	TD F	D	FF	FR	YDS	ΤK	S A	FF	FR	S	Α	W/L	SCORE
09/13	at Vikings	S	2	2 (	1.0	7.0	1	7	1	0	0	0	0	0	0	0	0	0	0 0	0	0	0	0	W	43-34
09/20	Lions	S	4	3 .	1.0	10.0	1	10	2	0	0	0	0	0	0	0	0	0	0 0	0	0	0	0	W	42-21
09/27	at Saints	S	2	1 :	0.0	0.0	0	0	0	0	0	0	0	0	1	1	0	0	0 0	0	0	0	0	W	37-30
10/05	Falcons	S	8	6 2	3.0	25.0	4	27	5	0	0	0	0	0	0	0	0	0	0 0	0	0	0	0	W	30-16
2020 T	OTALS	4-4	16	12 4	1 5.0	42.0	6	44	8	0	0	0	0	0	1	1	0	0	0 0	0	0	0	0	4-0	

Ht: 6-4 | Wt: 251 | Born: June 26, 1996 | NFL Games Played/Started: 10/1 | Acquired: D3-19

# AT A GLANCE ...

- » Appeared in six games with one start during the regular season in 2019 after spending the first eight games of the season on injured
- Played in both playoff contests with one start and caught a 9-yard TD pass in the NFC Championship Game at San Francisco becoming just the second rookie tight end in team history (Richard Rodgers) to catch a TD pass in the postseason.
- » Selected by the Packers in the third round (No. 75 overall) of the 2019 NFL Draft, becoming the highest-drafted tight end by Green Bay since Bubba Franks in 2000 (No. 14 overall).
- Earned first-team All-America honors from The Associated Press in 2018 after setting Texas A&M records for a tight end with 10 receiving TDs and 832 receiving yards.
- » Finished No. 1 in the country among tight ends in receiving TDs and ranked No. 2 in receiving yards (832) and yards per catch (17.3 avg.) in 2018.

2020 SEASON: Has played in all four games, seeing action on 2020 SEASON: Has played in all four games, seeing action on offense and special teams, and has three receptions for 36 yards (12.0 avg.)...At Minnesota (Sept. 13): Appeared on 12 snaps on offense and 13 on special teams...Vs. Detroit (Sept. 20): Played 16 snaps on offense and 16 on special teams...At New Orleans (Sept. 27): Played 20 snaps and posted the first catches of his career in the regular season, hauling in three passes for 36 yards (12.0 avg.). His first grab came early in the fourth quarter as he made a catch in the flat and took it took the sideline for a 12-yard pickup. Later in the aurter made a back-shoulder catch for a pickup. Later in the aurter made a back-shoulder catch for a later of the season of the same and the same area. pickup. Later in the quarter, made a back-shoulder catch for a career-long 23-yard gain to the New Orleans 31 on a scoring drive that would put Green Bay ahead, 37-27...**Vs. Atlanta (Oct.** 5): Played 14 snaps on offense and four on special teams.

## JACE STERNBERGER'S NFL REGULAR SEASON RUSHING/RECEIVING STATISTICS

					REC	EIVING				RU	SHING		
DATE	TEAM	GP	GS	NO.	YDS.	AVG.	LG	TD	NO.	YDS.	AVG.	LG	TD
2019	Packers	6	1	0	0	0.0	0	0	0	0	0.0	0	0
2020	Packers	4	0	3	36	12.0	23	0	0	0	0.0	0	0
NFL T	OTALS	10	1	3	36	12.0	23	0	0	0	0.0	0	0

## JACE STERNBERGER'S NFL POSTSEASON RUSHING/RECEIVING STATISTICS

					REC	EIVING				RU	SHING		
DATE	TEAM	GP	GS	NO.	YDS.	AVG.	LG	TD	NO.	YDS.	AVG.	LG	TD
2019	Packers	2	1	3	15	5.0	8t	1	0	0	0.0	0	0
NFL TO	OTALS	2	1	3	15	5.0	8t	1	0	0	0.0	0	0

### SINGLE-GAME HIGHS: RUSHING/RECEIVING

Receptions 3 at New Orleans Saints, Sep 27, 2020 Receiving Yards 36 at New Orleans Saints, Sep 27, 2020 23 at New Orleans Saints, Sep 27, 2020 Longest Receptions 12 at New Orleans Saints, Sep 27, 2020 All-purpose yards 36 at New Orleans Saints, Sep 27, 2020 Special Teams Tackles

1 vs. Carolina Panthers, Nov 10, 2019

	OAINE DI	OA						(						
				REC	EIVING				RUS	HING				
DATE	OPPONENT	P/S	NO.	YDS.	AVG.	LG	TD	NO.	YDS.	AVG.	LG	TD	W/L	SCORE
09/13	at Vikings	Р	0	0	0.0	0	0	0	0	0.0	0	0	W	43-34
09/20	Lions	Р	0	0	0.0	0	0	0	0	0.0	0	0	W	42-21
09/27	at Saints	Р	3	36	12.0	23	0	0	0	0.0	0	0	W	37-30
10/05	Falcons	Р	0	0	0.0	0	0	0	0	0.0	0	0	W	30-16
2020 T	OTALS	4-0	3	36	12.0	23	0	0	0	0.0	0	0	4-0	

Ht: 5-11 | Wt: 189 | Born: August 7, 1996 | NFL Games Played/Started: 25/2 | Acquired: FA-19

# AT A GLANCE ...

- » Played in all 16 regular-season games for the Packers in 2019, seeing time on defense and special teams, and started one of two playoff games he appeared in.
- In his first season with Green Bay, posted 26 tackles (17 solo), an interception, a forced fumble, a QB hit and eight passes defensed on defense while returning three kickoffs for 48 yards (16.0 avg.) and adding two tackles on special teams
- » Originally entered the NFL as an undrafted free agent with Philadelphia in 2018 and spent the first seven weeks of the 2018 season on the Eagles' practice squad before being promoted to the active roster on Oct. 26, where he would appear in five games with one start
- Played in every game for Georgia State from 2014-17, a schoolrecord 49 games, with 44 starts, and earned All-Sun Belt recognition in each of his last three seasons.

2020 SEASON: Has appeared in all four games with one start and has recorded six tackles (four solo), two passes defensed and one interception, which he returned 7 yards for a score...At Minnesota (Sept. 13): Played 36 snaps on defense and 11 snaps on special teams... Posted three tackles (two solo) on defense... Vs. Detroit (Sept. 20): Made the second start of his career and first in a Packer uniform, appearing on 43 defensive snaps and 13 snaps on special teams. Registered one solo tackle, two passes defensed and returned an interception for his first career touchdown, intercepting QB Matthew Stafford's pass intended for WR Danny Amendola at the Detroit 7 and returning it for the score. Became the first Packer with a pick-six since CB Bashaud Breeland vs. Atlanta on Dec. 9, 2018... At New Orleans (Sept. 27): Recorded two tackles (both solo) while playing on 44 snaps on defense and 12 snaps on special teams. On a thirdand-4 play midway through the fourth quarter, sniffed out a screen pass to drop RB Alvin Kamara for no gain and force a punt... Vs. Atlanta (Oct. 5): Played three defensive snaps, registering one assisted tackle before exiting the game with a concussion. Also played two snaps on special teams.

### **CHANDON SULLIVAN'S NFL REGULAR SEASON DEFENSIVE STATISTICS** DATE TFΔM S A TFL YDS SK YDS QBH NO YDS LG TD PD FF FR YDS TK S A FF TK 5 7 4 0 0.0 0 0 0 0 0 0 0 0 0 0 2018 Eagles 1 11 0.0 n n 1 n n n 0 ol 0.0 0.0 7 7 n 0 0 2 1 1 0 nl 0 n 2019 Packers 16 0 26 17 9 1 1 8 1 4 1 6 4 2 0 0 0.0 0.0 0 1 7 7t 1 2 0 0 0 ol ol ol 0 0 0 0 2020 Packers 2 1 1 0 0.0 0 0 0 NFL TOTALS 25 2 43 28 15 0.0 2 14 7t 1 0 0

СНА	NDON S	ULLIVAN	'S NF	LF	90	S1	ΓSE	ASO	N C	EFE	NSI	VΕ	STA	TIS	TI	cs										
							T	ACKL	ES			II	ITERO	EPT	ION	8	0.	. FU	МВ			ST			MI	SC
DATE	TEAM	GP	GS	TK	S	Α	TFL	YDS	SK	YDS	QBH	NO	YDS	LG	TD	PD	FF	FR	YDS	TK	S	Α	FF	FR	S	Α
2019	Packers	2	1	1	1	0	0	0	0.0	0.0	0	0	0	0	0	0	0	0	0	0	0	0	0	0	0	0
NFL T	OTALS	2	1	1	1	0	0	0	0.0	0.0	0	0	0	0	0	0	0	0	0	0	0	0	0	0	0	0

### SINGLE-GAME HIGHS: DEFENSIVE

Total Tackles 6 at New Orleans Saints, Nov 18, 2018

4 at San Francisco 49ers, Nov 24, 2019 .2 more at 4.

Passes Defensed 2 vs. Detroit Lions, Sep 20, 2020

2 at Detroit Lions, Dec 29, 2019

Forced Fumbles 1 vs. Chicago Bears, Dec 15, 2019 Interceptions

1 vs. Detroit Lions, Sep 20, 2020

1 at Dallas Cowboys, Oct 06, 2019 Interception Return Yards 7 vs. Detroit Lions, Sep 20, 2020

7 at Dallas Cowboys, Oct 06, 2019

1 at New York Giants, Dec 01, 2019

Special Teams Tackles 1 vs. Carolina Panthers, Nov 10, 2019

				_								- 1-				-,									
					1	ACK	LES			IN.	TERC	EPT	ION	S	0.	FU	MB		S	T		MIS	C		
DATE	OPPONENT	P/S	ΤK	SI	SK	YDS	TFL	YDS	QBH	NO	YDS	LG	TD	PD	FF	FR	YDS	ΤK	S A	FF	FR	S	Α	W/L	SCORE
09/13	at Vikings	Р	2	1 1	0.0	0.0	0	0	0	0	0	0	0	0	0	0	0	0	0 0	0	0	0	0	W	43-34
09/20	Lions	S	1	1 (	0.0	0.0	0	0	0	1	7	7	1	2	0	0	0	0	0 0	0	0	0	0	W	42-21
09/27	at Saints	Р	2	2 (	0.0	0.0	0	0	0	0	0	0	0	0	0	0	0	0	0 0	0	0	0	0	W	37-30
10/05	Falcons	Р	1	0 1	0.0	0.0	0	0	0	0	0	0	0	0	0	0	0	0	0 0	0	0	0	0	W	30-16
2020 T	OTALS	4-1	6	4 2	2 0.0	0.0	0	0	0	1	7	7t	1	2	0	0	0	0	0 0	0	0	0	0	4-0	

Ht: 6-1 | Wt: 241 | Born: December 31, 1995 | NFL Games Played/Started: 20/1 | Acquired: D7-19

### AT A GLANCE ...

- » Played in all 16 regular-season games on special teams as a rookie and registered seven tackles (tied for No. 3 on the team). Also appeared in both playoff contests on special teams and posted two
- » Joined LB Rashan Gary and G Elgton Jenkins as the only Green Bay
- rookies to play all 16 games and both postseason contests in 2019.

  Played in 51 games with 32 starts for TCU (2014-18) and recorded 319 tackles (168 solo), the second most by a Horned Frog in the
- first 18 seasons of the tenure of head coach Gary Patterson.

  Tallied 14 games with 10-plus tackles from 2015-18, ranking No. 3 in the Big 12 over that time span (Kansas LB Joe Dineen, 22 and TCU LB Travin Howard, 17), according to sports-reference.com
- Was a dual-threat quarterback and a safety at Reagan High School in San Antonio, Texas, earning unanimous All-District 26-5A honors as a senior

2020 SEASON: Has played in all four games with one start, recording 16 tackles (12 solo)...At Minnesota (Sept. 13): Appeared on a team-high 19 snaps on special teams...Vs. Detroit Appeared on a team-high 19 snaps on special teams...Vs. Detroit (Sept. 20): Appeared on 23 snaps on special teams...At New Orleans (Sept. 27): Stepped in for injured LB Christian Kirksey to record a team-leading nine tackles (six solo) while playing 44 defensive snaps, the first defensive action of his career. With 6:30 remaining in the second quarter, combined with LB Krys Barnes to bring down RB Latavius Murray, the first tackle of his NFL career. Midway through the fourth quarter, made a shoestring tackle of WR Deonte Harris on a crossing route to negate a big gain. Also played 19 snaps on special teams... Vs. Atlanta (Oct. 5): Made his first career start, registering seven tackles (six solo) on 52 defensive snaps. Also played 18 snaps on special teams.

TY S	UMMER	S' NFL REG	UL	AR	SI	EΑ	SOI	N DE	FE	NSI	/E S	TAT	ΓIST	ICS	5											
							T/	ACKLE	S			IN	TERC	EPT	ION	S	0.	. FU	MB			ST			MI	SC
DATE	TEAM	GP	GS	TK	S	Α	TFL	YDS	SK	YDS	QBH	NO	YDS	LG	TD	PD	FF	FR	YDS	TK	S	Α	FF	FR	S	Α
2019	Packers	16	0	0	0	0	0	0	0.0	0.0	0	0	0	0	0	0	0	0	0	4	2	2	0	0	0	0
2020	Packers	4	1	16	12	4	0	0	0.0	0.0	0	0	0	0	0	0	0	0	0	0	0	0	0	0	0	0
NEL T	OTALS	20	1	16	12	4	Ω	Ω	0.0	0.0	n	n	n	Ω	U	Ω	n	n	Ω	4	2	2	Ω	n	n	Π

TY S	UMMER	S' NFL PO	STS	EΑ	sc	N	I DE	FEN	ISIV	E S	ΓΑΤΙ	ST	ICS													
							T	ACKL	.ES			IN	TERC	EPT	ION	S	0.	. FU	MB			ST			MI	SC
DATE	TEAM	GP	GS	TK	S	Α	TFL	YDS	SK	YDS	QBH	NO	YDS	LG	TD	PD	FF	FR	YDS	TK	S	Α	FF	FR	S	Α
2019	Packers	2	0	0	0	0	0	0	0.0	0.0	0	0	0	0	0	0	0	0	0	2	0	2	0	0	0	0
NFL T	OTALS	2	0	0	0	0	0	0	0.0	0.0	0	0	0	0	0	0	0	0	0	2	0	2	0	0	0	0

### SINGLE-GAME HIGHS: DEFENSIVE

Total Tackles 9 at New Orleans Saints, Sep 27, 2020

7 vs. Atlanta Falcons, Oct 05, 2020

Special Teams Tackles

1 vs. Chicago Bears, Dec 15, 2019

1 vs. Denver Broncos, Sep 22, 2019

												•											_		
					T	ACKL	.ES			IN	ΓERC	EPT	ION	S	0.	FUI	ИB		S	T		MIS	C		
DATE	OPPONENT	P/S	TK	S	A SK	YDS	TFL	YDS	QBH	NO	YDS	LG	TD F	PD	FF	FR '	YDS	TK	S A	FF	FR	S	Α	W/L	SCORE
09/13	at Vikings	Р	0	0	0.0	0.0	0	0	0	0	0	0	0	0	0	0	0	0	0 0	0	0	0	0	W	43-34
09/20	Lions	Р	0	0	0.0	0.0	0	0	0	0	0	0	0	0	0	0	0	0	0 0	0	0	0	0	W	42-21
09/27	at Saints	Р	9	6	3 0.0	0.0	0	0	0	0	0	0	0	0	0	0	0	0	0 0	0	0	0	0	W	37-30
10/05	Falcons	S	7	6	1 0.0	0.0	0	0	0	0	0	0	0	0	0	0	0	0	0 0	0	0	0	0	W	30-16
2020 T	OTALS	4-1	16	12	4 0.0	0.0	0	0	0	0	0	0	0	0	0	0	0	0	0 0	0	0	0	0	4-0	

Ht: 6-1 | Wt: 220 | Born: December 21, 1995 | NFL Games Played/Started: 4/1 | Acquired: FA-19

### AT A GLANCE ...

- » Spent the entire 2019 season on the Packers' practice squad. Originally signed by Green Bay on July 7, 2019. Entered the NFL as an undrafted free agent with the Tampa Bay
- Buccaneers on May 10, 2019.
- Played in 45 games with 30 starts at Ferris State (2015-18) and posted 121 receptions for 2,091 yards (17.3 avg.) and 12 TDs, finishing his career ranked No. 7 in school history in receiving

2020 SEASON: Has appeared in all four games with one start, 2020 SEASON: Has appeared in all four games with one start, seeing time on offense and special teams, and has a 20-yard reception... At Minnesota (Sept. 13): Made his NFL debut, appearing on one play on offense and 14 on special teams... Vs. Detroit (Sept. 20): Appeared on 15 plays on offense and 15 on special teams... At New Orleans (Sept. 27): Played four snaps on offense and 15 on special teams... Vs. Atlanta (Oct. 5): With injuries to WRs Davante Adams and Allen Lazard, made his first career start, appearing on 45 snsps on offense. Posted his first career reception with just under a minute remaining in the first leaft having in a short reservoir. half, hauling in a short pass from QB Aaron Rodgers on fourth-and-2 and then taking it down the left sideline for a 20-yard gain to the Atlanta 8, setting up a TE Robert Tonyan TD catch on the next play to give Green Bay a 20-3 lead at the half.

### MALIK TAYLOR'S NFL REGULAR SEASON RUSHING/RECEIVING STATISTICS TEAM GS NO. YDS AVG I G TD NΩ AVG LG 2020 Packers 4 1 1 20 20.0 20 0 0 0 0.0 0 0 NFL TOTALS 20 0 n 0 0.0 0 0 Λ 20.0 20

### SINGLE-GAME HIGHS: RUSHING/RECEIVING

1 vs. Atlanta Falcons, Oct 05, 2020 20 vs. Atlanta Falcons, Oct 05, 2020 Receptions Longest Receptions 20 vs. Atlanta Falcons, Oct 05, 2020 Receiving Yards 20 vs. Atlanta Falcons, Oct 05, 2020 All-nurnose vards

# 2020 GAME-BY-GAME REGULAR SEASON STATISTICS (PACKERS)

							(		-,					
				REC	EIVING				RUS	SHING				
DATE	OPPONENT	P/S	NO.	YDS.	AVG.	LG	TD	NO.	YDS.	AVG.	LG	TD	W/L	SCORE
09/13	at Vikings	Р	0	0	0.0	0	0	0	0	0.0	0	0	W	43-34
09/20	Lions	Р	0	0	0.0	0	0	0	0	0.0	0	0	W	42-21
09/27	at Saints	Р	0	0	0.0	0	0	0	0	0.0	0	0	W	37-30
10/05	Falcons	S	1	20	20.0	20	0	0	0	0.0	0	0	W	30-16
2020 T	OTALS	4-1	1	20	20.0	20	0	0	0	0.0	0	0	4-0	

### 2020 GAME-RY-GAME REGIII AR SEASON STATISTICS (DACKERS)

	OAIIIE DI	OAIII II					0	· ( · · · ·		,					
			I	KICKOFF	RETUR	NS			P	UNT RET	URNS				
DATE	OPPONENT	P/S	RET	YDS	AVG	LG	TD	NO	FC	YDS	AVG	LG	TD	W/L	SCORE
09/13	at Vikings	Р	0	0	0.0	0	0	0	0	0	0.0	0	0	W	43-34
09/20	Lions	Р	0	0	0.0	0	0	0	0	0	0.0	0	0	W	42-21
09/27	at Saints	Р	0	0	0.0	0	0	0	0	0	0.0	0	0	W	37-30
10/05	Falcons	S	0	0	0.0	0	0	0	0	0	0.0	0	0	W	30-16
2020 T	OTALS	4-1	0	0	0.0	0	0	0	0	0	0.0	0	0	4-0	

Ht: 6-5 | Wt: 237 | Born: April 30, 1994 | NFL Games Played/Started: 31/5 | Acquired: FA-17

# AT A GLANCE ...

- » Appeared in 11 games with one start in 2019 and posted 10 receptions for 100 yards (10.0 avg.) and a TD.
- Caught a 54-yard TD pass from QB Aaron Rodgers at Seattle in 2018, becoming the first Packer to post a TD catch of 50-plus yards on his first career reception since WR Jessie Clark (75-yard TD catch) vs. Tampa Bay on Oct. 2, 1983.
- » Joined the Packers in December 2017 and spent the final four weeks that season on Green Bay's practice squad. Originally entered the NFL with the Detroit Lions in May 2017 as an undrafted free agent
- Played WR for his final three seasons at Indiana State, where he finished as the school's leader in career TD receptions (20), singleseason TD receptions (10, 2016) and most consecutive games with a reception (21, 2015-16)
- » Earned second-team All-Missouri Valley Football Conference honors as a senior in 2016 after leading the team in receptions (56), receiving yards (699) and receiving TDs (10).

2020 SEASON: Has played in all four games with three starts and has posted 13 receptions for 173 yards (13.3 avg.) and a teamhigh five TDs...Is tied for No. 3 in the league and tied for No. 1 among tight ends (Ravens TE Mark Andrews) in TD catches...Is the first Green Bay TE in the Super Bowl era (since 1966) to have five receiving TDs in the first four games of the season...At

Minnesota (Sept. 13): Played 48 snaps on offense and 10 on special teams, helping clear holes for the Packers to rush for 158 yards on 32 carries (4.9 avg.)... Vs. Detroit (Sept. 20): Started and played 44 snaps, posting two receptions for 25 yards (12.5 and played 41 singles, posting two reception with 14 seconds remaining in the first half. Also helped the Packers rack up 259 rushing yards on 35 carries (7.4 avg.), the top yardage total for Green Bay since Dec. 28, 2003, vs. Denver (262 yards on 34 carries)...At New Orleans (Sept. 27): Started and played 39 snaps, posting a career-high five receptions for 50 yards (10.0 avg.) and a TD, his second straight game with a TD catch. His TD catch came with just over two minutes remaining in the game, a 1-yard grab in the flat that put Green Bay up, 37-27. Registered a career-best four receiving first downs, including catches of 10, 14 and 16 yards... Vs. Atlanta (Oct. 5): Led the team with a careerhigh 98 receiving yards on six catches (16.3 avg.) as he became just the third TE in franchise history to post three receiving TDs in a game (Keith Jackson in 1996, Jermichael Finley in 2011). Registered TD catches of 19, 8 and 21 yards, giving him a TD catch in three straight games as he became the first Green Bay TE to do so since Finley in 2011-12. Became the first undrafted player to have three receiving TDs in a game for the Packers since E Bob Mann on Oct. 14, 1951. Posted three receptions of 20-plus yards (27, 21, 20), the most by a Green Bay TE since Richard Rodgers had three at Detroit on Dec. 3, 2015.

### ROBERT TONYAN'S NFL REGULAR SEASON RUSHING/RECEIVING STATISTICS

	RECEIVING									RUSHING					
DATE	TEAM	GP	GS	NO.	YDS.	AVG.	LG	TD	NO.	YDS.	AVG.	LG	TD		
2018	Packers	16	1	4	77	19.3	54t	1	0	0	0.0	0	0		
2019	Packers	11	1	10	100	10.0	28	1	0	0	0.0	0	0		
2020	Packers	kers 4 3 13 173 13.3 27 5								0	0.0	0	0		
NFL TOTALS 31 5 27 350 13.0 54t						7	0	0	0.0	0	0				

### **ROBERT TONYAN'S NFL POSTSEASON RUSHING/RECEIVING STATISTICS**

	RECEIVING									RU	SHING		
DATE	TEAM	GP	GS	NO. YDS. AVG. LG TD					NO.	YDS.	AVG.	LG	TD
2019	Packers	2	0	0	0	0.0	0	0	0	0.0	0	0	
NFL T	IFL TOTALS 2 0 0 0 0.0 0							0	0	0	0.0	0	0

### SINGLE-GAME HIGHS: RUSHING/RECEIVING

Recentions 6 vs. Atlanta Falcons, Oct 05, 2020 5 at New Orleans Saints, Sep 27, 2020

98 vs. Atlanta Falcons. Oct 05, 2020 Receiving Yards 54 at Seattle Seahawks, Nov 15, 2018

**Longest Receptions** 54t at Seattle Seahawks, Nov 15, 2018 28 at Chicago Bears, Sep 05, 2019 Receiving TDs 3 vs. Atlanta Falcons, Oct 05, 2020

1 at New Orleans Saints, Sep 27, 2020

...3 more at 1.

All-purpose yards

Special Teams Tackles Most TDs

98 vs. Atlanta Falcons, Oct 05, 2020 54 at Seattle Seahawks, Nov 15, 2018 1 at Chicago Bears, Dec 16, 2018 3 vs. Atlanta Falcons, Oct 05, 2020 1 at New Orleans Saints, Sep 27, 2020

				RECEIVING					RUSHING					
DATE	OPPONENT	P/S	NO.	YDS.	AVG.	LG	TD	NO.	YDS.	AVG.	LG	TD	W/L	SCORE
09/13	at Vikings	Р	0	0	0.0	0	0	0	0	0.0	0	0	W	43-34
09/20	Lions	S	2	25	12.5	14	1	0	0	0.0	0	0	W	42-21
09/27	at Saints	S	5	50	10.0	16	1	0	0	0.0	0	0	W	37-30
10/05	Falcons	S	6	98	16.3	27	3	0	0	0.0	0	0	W	30-16
2020 T	OTALS	4-3	13	173	13.3	27	5	0	0	0.0	0	0	4-0	

Ht: 6-5 | Wt: 310 | Born: October 17, 1991 | NFL Games Played/Started: 58/43 | Acquired: UFA-19 (DEN)

### AT A GLANCE ...

- » Has played in 56 games with 41 starts during his career and has started games at four different positions (28 at right guard, eight at left guard, four at right tackle, one at left tackle).
- » Started a career-high 16 games for Green Bay last season, opening every game at RG in his first season with the Packers. Appeared on 99.8 percent of the offensive snaps, the highest percentage on the team in 2019.
- when the state of in 2002, 5.49 in 2003).
- Played in 20 games with 14 starts for the Miami Dolphins from 2014-16, including a 2015 campaign that saw him start 12 games
- Was selected by the Dolphins in the third round (No. 67 overall) of the 2014 NFL Draft, the highest-drafted offensive lineman out of North Dakota State.

2020 SEASON: Has started two games at RT, dressed but did not play in one game and was inactive for another...At Minnesota (Sept. 13): Inactive (knee), snapping a streak of 32 consecutive games played...Vs. Detroit (Sept. 20): Was active, but did not see any action (knee)...At New Orleans (Sept. 27): Made his season debut, opening at RT and playing all 62 snaps. Was part of a line that allowed just one sack on the evening as the Packers became the first team in NFL history to score 35-plus points with no turnovers in each of the first three games of the season. Protected QB Aaron Rodgers as he connected on 21 of 32 passes for 283 yards and three TDs for a 124 9 rating...Vs. Atlanta (Oct. 5): Started at RT and played all 63 snaps, helping protect Rodgers as he was sacked just once on the evening and completed 27 of 33 passes for 327 yards and four TDs with no INTs for a 147.5 rating. 2020 SEASON: Has started two games at RT, dressed but did not

BILL	Y TURNEI	R'S NFL I	REGU
DATE	TEAM	GP	GS
2014	Dolphins	2	0
2015	Dolphins	13	12
2016	Dolphins	5	2
2016	Broncos	3	0
2016	TOTAL	8	2
2017	Broncos	1	0
2018	Broncos	16	11
2019	Packers	16	16
2020	Packers	2	2
NFI T	NTALS	58	43

BILL	Y TURNEI	R'S NFL I	POSTS	SEASON STATISTICS
DATE	TEAM	GP	GS	
2019	Packers	2	2	
NFL TO	TALS	2	2	

Ht: 6-4 | Wt: 206 | Born: October 10, 1994 | NFL Games Played/Started: 36/22 | Acquired: D5c-18

# AT A GLANCE ...

- » First name is pronounced mar-KWEZ.
- Has averaged 16.4 yards per catch since entering the league in 2018, No. 6 in the NFL over that span among players with 75-plus

Has 11 receptions of 40-plus yards since 2018, which ranks tied for No. 4 in the NFL over that span.

- » Is one of only four players in franchise history (WRs Billy Howton, Boyd Dowler and James Lofton) to register 25-plus receptions and an average of 15-plus yards per catch in both of his first two NFL seasons
- » Caught 26 passes for 452 yards and two TDs last season, an average of 17.4 yards per catch that ranked No. 8 in the NFL (min. 25 rec.
- » Posted 38 catches for 581 yards and two TDs in 2018, an average of 15.3 yards per catch that was the top mark posted by a Green Bay rookie (min. 25 rec.) since Lofton (17.8 in 1978)
- Registered two 100-yard receiving games in 2018, tied for No. 2 in
- franchise history among rookies behind only Howton (six in 1952). Posted an average of 17.3 yards per catch on his 75 career receptions at South Florida, the top mark in school history (min. 70 receptions).

2020 SEASON: Has played in all four games with two starts and ranks No. 2 on the team with 210 receiving yards and a TD on 12 catches (17.5 avg.)...Among players with 12-plus receptions, ranks No. 6 in the NFL in yards per catch...Has three receptions of 35-plus yards on the season, tied for No. 3 in the league...Ranks No. 13 in the NFL in third-down receiving yards with 117 yards on five catches (23.4 avg.)...At Minnesota (Sept. 13): Played 42 snaps and hauled in four passes for 96 yards (24.0 avg.) and a TD, his fourth career game with 95-plus yards receiving on four or fewer catches, the most in the NFL since 2018. Scored on a 45-yard TD catch with 14 seconds remaining in the first half heating CR Comprend Dantzler down the right in the first half, beating CB Cameron Dantzler down the right sideline before hauling in the pass inside the 5 and taking it in for the score. On a third-and-5 late in the third quarter, got behind CB the score. On a third-and-5 late in the third quarter, got behind CB Mike Hughes to make a 39-yard grab to the Minnesota 2...Vs. Detroit (Sept. 20): Appeared on 46 plays and caught three passes for 64 yards (21.3 avg.), highlighted by a 41-yard grab down the right sideline early in the fourth quarter with CB Jeff Okudah in coverage...At New Orleans (Sept. 27): Started and played 57 snaps, posting a 5-yard reception...Vs. Atlanta (Oct. 5): Started and played 61 of 63 snaps, hauling in four passes for 45 yards (11.3 avg.) with all four of the repentions picking un first downs. (11.3 avg.) with all four of the receptions picking up first downs.

# MARQUEZ VALDES-SCANTLING'S NFL REGULAR SEASON RUSHING/RECEIVING STATISTICS

					REC	RUSHING							
DATE	TEAM	GP	GS	NO.	YDS.	AVG.	LG	TD	NO.	YDS.	AVG.	LG	TD
2018	Packers	16	10	38	581	15.3	60	2	2	29	14.5	21	0
2019	Packers	16	10	26	452	17.4	74t	2	2	9	4.5	9	0
2020	Packers	4	2	12	210	17.5	45t	1	0	0	0.0	0	0
NFL TO	OTALS	36	22	76	1,243	16.4	74t	5	4	38	9.5	21	0

### MARQUEZ VALDES-SCANTLING'S NFL POSTSEASON RUSHING/RECEIVING STATISTICS

	RECEIVING									RUS	SHING		
DATE	TEAM	GP	GS	NO.	YDS.	AVG.	LG	TD	NO.	YDS.	AVG.	LG	TD
2019	2019 Packers 2 0 1 8 8.0 8 0							0	0	0.0	0	0	
NEL T	OTALS.	2	1	8	8.0	8	Ω	Π	Π	0.0	Π	0	

## SINGLE-GAME HIGHS: RUSHING/RECEIVING

Rush Attempts 2 vs. Arizona Cardinals, Dec 02, 2018

1 vs. Detroit Lions, Oct 14, 2019

.1 more at 1.

Rushing Yards 29 vs. Arizona Cardinals, Dec 02, 2018 9 vs. Detroit Lions, Oct 14, 2019

Longest Runs 21 vs. Arizona Cardinals, Dec 02, 2018 9 vs. Detroit Lions, Oct 14, 2019

Receptions 7 at Detroit Lions, Oct 07, 2018

6 vs. Denver Broncos, Sep 22, 2019

1 more at 6

133 vs. Oakland Raiders, Oct 20, 2019 Receiving Yards 103 vs. San Francisco 49ers. Oct 15, 2018.

Longest Receptions 74t vs. Oakland Raiders, Oct 20, 2019 60 vs. San Francisco 49ers, Oct 15, 2018 Receiving TDs

1 at Minnesota Vikings, Sep 13, 2020 1 vs. Oakland Raiders, Oct 20, 2019

...3 more at 1.

All-purpose yards

Kickoff Returns Kickoff Return Yards Longest Kickoff Return Special Teams Tackles

Miscellaneous Tackles Most TDs

133 vs. Oakland Raiders, Oct 20, 2019 103 vs. San Francisco 49ers, Oct 15, 2018 1 vs. Chicago Bears, Sep 09, 2018 21 vs. Chicago Bears, Sep 09, 2018 21 vs. Chicago Bears, Sep 09, 2018 2 at Washington, Sep 23, 2018 1 vs. Detroit Lions, Oct 14, 2019 1 at Minnesota Vikings, Sep 13, 2020

1 vs. Oakland Raiders, Oct 20, 2019 3 more at 1

## 100-YARD RECEIVING GAMES (3): REGULAR SEASON

DATE	TEAM	NO.	YDS.	AVG.	LG	TD
10/15/18	49ERS	3	103	34.3	60	0
11/04/18	at Patriots	3	101	33.7	51	0
10/20/19	RAIDERS	2	133	66.5	74t	1

# 2020 GAME-BY-GAME REGULAR SEASON STATISTICS (PACKERS)

				RECEIVING					RUSHING					
DATE	OPPONENT	P/S	NO.	YDS.	AVG.	LG	TD	NO.	YDS.	AVG.	LG	TD	W/L	SCORE
09/13	at Vikings	Р	4	96	24.0	45t	1	0	0	0.0	0	0	W	43-34
09/20	Lions	Р	3	64	21.3	41	0	0	0	0.0	0	0	W	42-21
09/27	at Saints	S	1	5	5.0	5	0	0	0	0.0	0	0	W	37-30
10/05	Falcons	S	4	45	11.3	17	0	0	0	0.0	0	0	W	30-16
2020 1	OTALS	4-2	12	210	17.5	45t	1	0	0	0.0	0	0	4-0	

			KICKOFF RETURNS				PUNT RETURNS							
DATE OPPONE	NT P/S	RET	YDS	AVG	LG	TD	NO	FC	YDS	AVG	LG	TD	W/L	SCORE
09/13 at Viking	s P	0	0	0.0	0	0	0	0	0	0.0	0	0	W	43-34
09/20 Lions	Р	0	0	0.0	0	0	0	0	0	0.0	0	0	W	42-21
09/27 at Saints	S	0	0	0.0	0	0	0	0	0	0.0	0	0	W	37-30
10/05 Falcons	S	0	0	0.0	0	0	0	0	0	0.0	0	0	W	30-16
2020 TOTALS	4-2	0	0	0.0	0	0	0	0	0	0.0	0	0	4-0	

Ht: 6-6 | Wt: 315 | Born: October 21, 1989 | NFL Games Played/Started: 106/88 | Acquired: FA-20

### AT A GLANCE ...

- » Was signed by the Green Bay Packers as a free agent on March 17,
- Appeared in 102 games with 87 starts during his first seven years in the NFL, playing for the Baltimore Ravens for four seasons (2013-16) and the Detroit Lions for three seasons (2017-19).
- Started all 40 games he appeared in at right tackle for the Lions over the last three seasons
- During his three seasons (2014-16) as a starter with the Ravens, helped Baltimore rank No. 3 in the league over that span in sacks allowed (76)
- Entered the league as a fifth-round pick (No. 168 overall) with the Ravens in 2013
- A native of West Allis, Wis., he appeared in 51 games with 37 starts at the University of Wisconsin, where he earned first-team All-Big Ten recognition and second-team All-America honors as a senior in 2012
- In his three seasons as a starter for the Badgers (2010-12), was a part of offenses that ranked in the top 15 in the nation in rushing all three years and in the top 10 in scoring in two of three seasons (2010-11).

2020 SEASON: Has appeared in all four games with one start at RT...At Minnesota (Sept. 13): Played the final 46 snaps of the RT...At Minnesota (Sept. 13): Played the final 46 snaps of the game at RT, taking over for Elgton Jenkins in the second quarter after Jenkins moved back to LG in place of an injured Lucas Patrick (shoulder). Helped the Packers register their first zero-sack game against the Vikings since Oct. 24, 2010, and their first game in franchise history with 40-plus points, 500-plus yards, 30-plus first downs and no turnovers. Blocked for DB Aaron Rodgers as he connected on 32 of 44 passes for 364 yards and four TDs with no INTs for a 127.5 rating...Vs. Detroit (Sept. 20): Made his first start in a Green Bay uniform, opening at RT and appearing on all 73 snaps. Helped clear holes for RB Aaron Jones' career-high 168 rushing vards and two TDs on 18 carries (9.3 career-high 168 rushing vards and two TDs on 18 carries (9.3 career-high 168 rushing yards and two TDs on 18 carries (9.3 avg.) as Jones finished with a career-best 236 yards from scrimmage, the third most in a game in franchise history. Part of an offense that racked up 259 yards rushing on 35 attempts (7.4 avg.), the top yardage total by Green Bay since Dec. 28, 2003, vs. Denver (262 yards on 34 carries). Also was part of a line that allowed just one sack of Rodgers on the afternoon...At New Orleans (Sept. 27): Appeared on seven plays on special teams...Vs. Atlanta (Oct. 5): Played seven snaps on offense as an extra lineman and appeared on five plays on special teams.

RICK	WAGNE	R'S NFL	REGUI
DATE	TEAM	GP	GS
2013	Ravens	16	2
2014	Ravens	15	15
2015	Ravens	16	16
2016	Ravens	15	14
2017	Lions	13	13
2018	Lions	15	15
2019	Lions	12	12
2020	Packers	4	1
NFL TO	OTALS	106	88

Ht: 6-0 | Wt: 213 | Born: April 3, 1995 | NFL Games Played/Started: 50/18 | Acquired: D4b-17

# AT A GLANCE ...

- » Is the only player in team history to register 400-plus rushing yards and 200-plus receiving yards in each of his first three seasons in the NFL (2017-19).
- » Was tied for No. 2 in the NFL among running backs with five receiving TDs last season, tied for the second most in team history in a season among RBs behind only Johnny (Blood) McNally (10 in
- » Posted a TD reception in four consecutive games in 2019 (Weeks 6-9), tying Ahman Green for the longest single-season streak by a Green Bay RB in team history.
- Rushed for a team-high 556 yards in 2017, the fourth most by a Green Bay rookie in team history, and four TDs on 153 carries (3.6 avg.)
- » After moving into the starting lineup in Week 11 as a rookie, posted 672 yards from scrimmage over that span (No. 11 in the NFL) and 455 rushing yards (No. 10). Registered 100-plus yards from scrimmage in four of the final six games.
- » Finished his career at Brigham Young as the school's all-time leader in rushing yards (3,901), rushing attempts (726) and 100yard rushing games (16).

2020 SEASON: Has played in all four games with one start and 2020 SEASON: Has played in all four games with one start and nas rushed for 108 yards on 29 carries (3.7 avg.) with 13 receptions for 119 yards (9.2 avg.)...At Minnesota (Sept. 13): Rushed for 21 yards on seven carries (3.0 avg.) and added four receptions for 21 yards (5.3 avg.). Caught a swing pass from 0B Aaron Rodgers early in the first quarter, making LB Eric Wilson miss in the flat before taking it for a 15-yard gain...Vs. Detroit (Sept. 20): Posted 63 rushing yards on just eight carries (7.9 avg.), the most rushing yards by a Green Bay RB on eight or fewer carries since DeShawn Wynn (7-106, vs. Detroit in 2008). Had a season-long 18-yard run early in the third quarter...At New Orleans (Sept. 27): Rushed for 14 yards on six carries (2.3 avg.) and had a 3-vard recention. Vs. Atlanta (Oct. 5): Started as the and had a 3-yard reception... Vs. Atlanta (Oct. 5): Started as the Packers opened up with two RBs and led the team with a careerhigh eight receptions for a career-best 95 yards (11.9 avg.). Registered 77 receiving yards in the first half alone, the most in a half by a Green Bay RB since Eddie Lacy posted 85 yards at New Orleans on Oct. 26, 2014. Became the first Packers RB to post eight-plus catches and 95-plus receiving yards in a game since Dorsey Levens (10-99) vs. Detroit on Nov. 21, 1999. Had a season-long 29-yard grab down the right sideline midway through the first quarter.

### REGULAR SEASON COMPARISON: RECEIVING - TAMPA BAY BUCCANEERS

DATE OPP	W/L GP/GS	REC	YDS.	AVG.	TD	LG	TGTS	YAC
12/3/17 GB vs. TB	W S	2	10	5.0	0	12	3	13
TOTALS	1/0 1/1	2	10	5.0	0	12	3	13

JAM	JAMAAL WILLIAMS' NFL REGULAR SEASON RUSHING/RECEIVING STATISTICS													
			RUSHING RECEIVING											
DATE	TEAM	GP	GS	NO.	YDS.	AVG.	LG	TD	NO.	YDS.	AVG.	LG	TD	
2017	Packers	16	7	153	556	3.6	25	4	25	262	10.5	54t	2	
2018	Packers	16	8	121	464	3.8	20	3	27	210	7.8	26	0	
2019	Packers	14	2	107	460	4.3	45	1	39	253	6.5	17	5	
2020	Packers	4	1	29	108	3.7	18	0	13	119	9.2	29	0	
NFL TO	NFL TOTALS 50 18			410	1,588	3.9	45	8	104	844	8.1	54t	7	

### JAMAAL WILLIAMS' NFL POSTSEASON RUSHING/RECEIVING STATISTICS DATE TEAM GP GS NO YDS I G NΩ YDS AVG LG TD AVG 0 0 0 2 9 2.3 3.3 9 2019 **Packers** 4 4 3 10 0 0 0 NEL TOTALS 2 4 9 2.3 3 10 3.3 9

### SINGLE-GAME HIGHS: RUSHING/RECEIVING

22 at Detroit Lions Dec 31 2017 **Rush Attempts** 

21 vs. Tampa Bay Buccaneers, Dec 03, 2017 ..1 more at 21.

113 vs. Tampa Bay Buccaneers. Dec 03, 2017

Rushing Yards 104 vs. Detroit Lions. Oct 14, 2019

Longest Runs 45 vs. Detroit Lions, Oct 14, 2019 25 vs. Tampa Bay Buccaneers, Dec 03, 2017 Rushing TDs 1 at Kansas City Chiefs, Oct 27, 2019

1 at New York Jets, Dec 23, 2018 ..6 more at 1.

8 vs. Atlanta Falcons, Oct 05, 2020 Receptions

7 at San Francisco 49ers, Nov 24, 2019 ...1 more at 7.

95 vs. Atlanta Falcons. Oct 05, 2020 Receiving Yards 69 at Cleveland Browns, Dec 10, 2017

.1 more at 69.

Longest Receptions 54t at Pittsburgh Steelers, Nov 26, 2017 30t at Cleveland Browns, Dec 10, 2017

Receiving TDs 1 at Los Angeles Chargers, Nov 03, 2019 1 at Kansas City Chiefs, Oct 27, 2019

...5 more at 1.

All-purpose yards

156 at New York Jets, Dec 23, 2018 145 vs. Detroit Lions, Oct 14, 2019 3 vs. Arizona Cardinals, Dec 02, 2018 Kickoff Returns 1 vs. Detroit Lions, Oct 14, 2019

...1 more at 1.

Kickoff Return Yards 72 vs. Arizona Cardinals, Dec 02, 2018

23 at Minnesota Vikings, Nov 25, 2018 Longest Kickoff Return 30 vs. Arizona Cardinals, Dec 02, 2018 23 at Minnesota Vikings, Nov 25, 2018 1 vs. Chicago Bears, Dec 15, 2019 1 at New York Giants, Dec 01, 2019 Special Teams Tackles

5 more at 1

1 at Carolina Panthers, Dec 17, 2017 2 at Kansas City Chiefs, Oct 27, 2019 2 at Cleveland Browns, Dec 10, 2017 Miscellaneous Tackles Most TDs

...1 more at 2.

## 100-YARD RUSHING GAMES (2): REGULAR SEASON

DATE	TEAM	ATT.	YDS.	AVG.	LG	TD
12/03/17	BUCCANEERS	21	113	5.4	25	1
10/14/19	LIONS	14	104	7.4	45	0

### 2020 GAME-BY-GAME REGULAR SEASON STATISTICS (PACKERS)

				RUS	SHING	RECEIVING								
DATE	OPPONENT	P/S	NO.	YDS.	AVG.	LG	TD	NO.	YDS.	AVG.	LG	TD	W/L	SCORE
09/13	at Vikings	Р	7	21	3.0	5	0	4	21	5.3	15	0	W	43-34
09/20	Lions	Р	8	63	7.9	18	0	0	0	0.0	0	0	W	42-21
09/27	at Saints	Р	6	14	2.3	6	0	1	3	3.0	3	0	W	37-30
10/05	Falcons	S	8	10	1.3	5	0	8	95	11.9	29	0	W	30-16
2020 TOTALS 4-1		4-1	29	108	3.7	18	0	13	119	9.2	29	0	4-0	

			KICKOFF RETURNS					PUNT RETURNS							
DATE	OPPONENT	P/S	RET	YDS	AVG	LG	TD	NO	FC	YDS	AVG	LG	TD	W/L	SCORE
09/13	at Vikings	Р	0	0	0.0	0	0	0	0	0	0.0	0	0	W	43-34
09/20	Lions	Р	0	0	0.0	0	0	0	0	0	0.0	0	0	W	42-21
09/27	at Saints	Р	0	0	0.0	0	0	0	0	0	0.0	0	0	W	37-30
10/05	Falcons	S	0	0	0.0	0	0	0	0	0	0.0	0	0	W	30-16
2020 TOTALS 4-1		0	0	0.0	0	0	0	0	0	0.0	0	0	4-0		