

WEEKLY MEDIA INFORMATION PACKET

GREEN BAY PACKERS VS. MINNESOTA VIKINGS
12 PM CT | SUNDAY, NOVEMBER 1, 2020 | LAMBEAU FIELD



Packers Communications • Lambeau Field Atrium • 1265 Lombardi Avenue • Green Bay, WI 54304 920/569-7500 • 920/569-7201 fax

Jason Wahlers, Sarah Quick, Tom Fanning, Nathan LoCascio

VOL. XXII; NO. 10



GREEN BAY (5-1) VS. MINNESOTA (1-5) Sunday, Nov. 1, 12 p.m. CST Lambeau Field



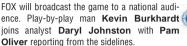
PACKERS RETURN HOME TO FACE VIKINGS

The Green Bay Packers will play their first game at Lambeau Field since Oct. 5 when they take on the Minnesota Vikings this Sunday.

- Including playoffs, Green Bay has an 8-3-2 mark (.692) against the Vikings at Lambeau Field since 2008.
- ► The Packers have scored 23-plus points in 11 of the last 14 home games vs. Minnesota.
- ► This marks the first time since 2009 that the Vikings and Packers will square off twice by Week 8.
- ▶ Of the past 36 regular-season meetings between the teams, 23 of those games have been decided by seven points or less.
- ► Through 120 meetings, which includes two postseason contests (1-1), the Packers hold a 63-54-3 edge over the Vikings in the all-time series.
- ► The Packers look to sweep the regular-season series against the Vikings for the second consecutive year and the seventh time since 2002 (2019, 2011, 2010, 2007, 2006, 2004).
- ► Green Bay (six) and Minnesota (four) have won 10 of the last 12 NFC North titles (2008-19).
- ▶ This will be the fourth time this season Green Bay will play a game that kicks off at 12 p.m. CT. The Packers won each of the previous three games that kicked off at 12 p.m. CT, scoring 43 points at Minnesota, 42 points versus Detroit and 35 points at Houston.
- ► This is the third straight year that the game between Green Bay and Minnesota at Lambeau Field is played at noon.
- ► The Packers have started 5-1 for the second consecutive season. It is the first time since 1965-66 that Green Bay has won at least five of its first six games in back-to-back seasons.
- ▶ Green Bay joins the Seattle Seahawks (5-1 in 2019 and 2020) as the only teams in the NFL to win at least five of its first six games in each of the last two seasons (Stathead.com).
- ► The Packers have won 10 of their last 11 regular-season games, including seven straight at home.
- Green Bay is the first team in NFL history with 180-plus points and two or fewer giveaways in the first six games of a season.
- ▶ Green Bay has scored 30-plus points in five games this season, marking the third time since 1951 that the Packers have posted 30-plus points in at least five of the first six games (1963, 1996).

REGULAR-SEASON WEEK 8

WITH THE CALL





- Milwaukee's WTMJ (620 AM), airing Green Bay games since November 1929, heads up the Packers Radio Network that is made up of 50 stations in four states. Wayne Larrivee (play-by-play), two-time Packers Pro Bowler Larry McCarren (analyst) and three-time Packers Pro Bowler and two-time All-Pro John Kuhn (sideline) will call the action. McCarren first joined the team's broadcasts in 1995 and enters his 25th season calling Packers games. After originally being paired together in 1999, McCarren and Larrivee enter their 22nd season of broadcasts together. They surpassed Jim Irwin and Max McGee for the most regular-season and postseason games broadcast for the Packers with 313 at the 2018 season opener against Chicago.
- ► The broadcast is also available on Sirius Satellite Radio (WTMJ feed), WTMJ.com via desktop computer and on numerous devices through NFL Game Pass.
- ► DIRECTV subscribers can watch the game on Channel 711.

| REGULAR SEASON | | | |
|--|-------------------------|------------|---------|
| Date | Opponent | Time (CT) | TV/Att. |
| Sun., Sept. 13 | at Minnesota Vikings | W, 43-34 | 0 |
| Sun., Sept. 20 | DETROIT LIONS | W, 42-21 | 0 |
| Sun., Sept. 27 | at New Orleans Saints | W, 37-30 | 748 |
| Mon., Oct. 5 | ATLANTA FALCONS | W, 30-16 | 0 |
| Sun., Oct. 11 | BYE | | |
| Sun., Oct. 18 | at Tampa Bay Buccaneers | L, 10-38 | 15,540 |
| Sun., Oct. 25 | at Houston Texans | W, 35-20 | 12,618 |
| Sun., Nov. 1 | MINNESOTA VIKINGS | 12 p.m. | FOX |
| Thu., Nov. 5 | at San Francisco 49ers | 7:20 p.m. | FOXNFLN |
| Sun., Nov. 15 | JACKSONVILLE JAGUARS | *12 p.m. | FOX |
| Sun., Nov. 22 | at Indianapolis Colts | *12 p.m. | FOX |
| Sun., Nov. 29 | CHICAGO BEARS | *7:20 p.m. | NBC |
| Sun., Dec. 6 | PHILADELPHIA EAGLES | *3:25 p.m. | CBS |
| Sun., Dec. 13 | at Detroit Lions | *12 p.m. | FOX |
| Dec. 19/Dec. 20 | CAROLINA PANTHERS | TBD | TBD |
| Sun., Dec. 27 | TENNESSEE TITANS | *7:15 p.m. | NBC |
| Sun., Jan. 3 | at Chicago Bears | *12 p.m. | FOX |
| * Continue and based and many abits due to NEI flexible askeduling | | | |

Start time and broadcast may shift due to NFL flexible scheduling

NFL POSTSEASON DATES

Jan. 9-10 AFC and NFC Wild Card Playoffs
Jan. 16-17 AFC and NFC Divisional Playoffs
Jan. 24 AFC and NFC Championship Games
Feb. 7 Super Bowl LV, Raymond James Stadium, Tampa Bay



THE DOPE SHEET

HEAD COACH MATT LAFLEUR

LAFLEUR LEADS THE PACK

Green Bay Packers Head Coach **Matt LaFleur** (la-flew-er) enters his second season looking to build off the success he quided the team to in Year 1.

▶ Dating back to 2019, LaFleur has led the Packers to the second-best regular-season record in the NFL:

| Team | Regular-Season Record (Since 2019) |
|------------------|---------------------------------------|
| 1. Baltimore | 19-3 (.864) |
| | |
| 2. Green Bay | 18-4 (.818) |
| 3. Kansas City | 18-5 (.783) |
| 4. New Orleans | 17-5 (.773) |
| 5. San Francisco | 17-6 (.739) |
| | |

► LaFleur led Green Bay to a 17-3 record in his first 20 regular-season games, which **tied for No. 2 in NFL history** for the most wins by a head coach in his first 20 regular-season games:

| | Wins in First 20 | |
|-----------------------------|------------------|--|
| Head Coach Regula | r-Season Games | |
| 1. George Seifert, 1989-90 | 18 | |
| 2t. Matt LaFleur, 2019-20 | 17 | |
| 2t. Paul Brown, 1946-47 | 17 | |
| 2t. Guy Chamberlin, 1922-23 | 17 | |
| 2t. Dick Rauch, 1925-26 | 17 | |

- ► LaFleur became the first Packer head coach to start both of his first two seasons 3-0.
- ► LaFleur joined Phil Bengston (1968-69) as the only head coaches in franchise history to win the season opener in their first two seasons.
- ► LaFleur led the biggest one-year win improvement in franchise history last season:

| <u>Seasons</u> | Win Improvement |
|---------------------------|-----------------|
| 1. 2018 (6) to 2019 (13 |) +7 |
| 2t. 1928 (6) to 1929 (12) | +6 |
| 2t. 1958 (1) to 1959 (7) | +6 |
| 2t. 1971 (4) to 1972 (10) | +6 |
| 2t. 1988 (4) to 1989 (10) | +6 |

► LaFleur (13-3) finished with the most NFL wins by a Packer head coach in their first season:

| | Regular-Season |
|-------------------------|----------------|
| Head Coach, 1st Season | Record |
| 1. Matt LaFleur, 2019 | 13-3 |
| 2t. Mike Holmgren, 1992 | 9-7 |
| 2t. Mike Sherman, 2000 | 9-7 |
| 4t. Forrest Gregg, 1984 | 8-8 |
| 4t. Mike McCarthy, 2006 | 8-8 |
| 4t. Ray Rhodes, 1999 | 8-8 |
| 7. Vince Lombardi, 1959 | 7-5 |

- ► LaFleur joined Jim Caldwell and Steve Mariucci as the only head coaches with 13-plus wins to go undefeated in their division in their first season.
- ► LaFleur **tied for the third-most wins** by an NFL head coach in their first season:

| Head Coach, First Season | Home Record |
|--------------------------|-------------|
| 1. Matt LaFleur, 2019 | 7-1 |
| 2t. Mike Holmgren, 1992 | 6-2 |
| 2t. Mike Sherman, 2000 | 6-2 |
| 4t. Forrest Gregg, 1984 | 5-3 |
| 4t. Ray Rhodes, 1999 | 5-3 |

► LaFleur led Green Bay to seven home wins, the most by a Packers head coach in his first season:

| oy a r aokoro noaa ooaon iir iilo iirot ooaoon | | |
|--|--------|--|
| Regular-Seasor | | |
| Head Coach, First Season | Record | |
| 1t. Jim Caldwell, IND, 2009 | 14-2 | |
| 1t. George Seifert, SF, 1989 | 14-2 | |
| 3t. Matt LaFleur, GB, 2019 | 13-3 | |
| 3t. Jim Harbaugh, SF, 2011 | 13-3 | |
| 3t. Steve Mariucci, SF, 1997 | 13-3 | |

- ► LaFleur became the first coach in franchise history to lead his team to a division title in his first season.
- ► LaFleur guided Green Bay to a 6-0 record in the NFC North. Dating back to 1967, it was just the second time (6-0 in 2011) that Green Bay had gone undefeated in division games.
- ▶ Dating back to 2002 when the NFC North was formed, the Packers are the only team to go undefeated in the division in a single regular season (2019, 2011).
- ▶ While LaFleur was the first Packer head coach to lead his team to the postseason in his first year, he was the fourth consecutive head coach to win his first postseason game. The other three head coaches to win their first playoff game led Green Bay to the postseason in their second seasons (Mike McCarthy, Mike Sherman and Mike Holmgren).
- Dating back to 1970, LaFleur joined McCarthy as the only head coaches in franchise history to lead their teams to the NFC Championship Game in their first appearance in the postseason.
- ▶ LaFleur became the first head coach to reach a conference championship in his first season since Jim Harbaugh led San Francisco to the NFC Championship Game in 2011.
- ► LaFleur is the **first head coach in franchise history** to win seven of his first eight NFL games and the **first** to win his first three road NFL contests.
- ► LaFleur is the 19th NFL head coach and the first since Jim Harbaugh in 2011 to win at least seven of his first eight games (Elias Sports Bureau).
- ▶ He joined Vince Lombardi (3-0) as the only head coaches in franchise history to win their first three NFL games.
- ▶ It was the first time since 2015 and just the third time (2011) in the last 12 seasons that Green Bay has started 3-0
- According to the Elias Sports Bureau, LaFleur joined John Harbaugh (2008) and Don Coryell (1973) as the only head coaches since the merger (1970) to win each of their first two games, both against divisional opponents.
- With a win at Chicago in Week 1 of 2019, LaFleur became the sixth head coach in franchise history to win his first game, joining Curly Lambeau, Vince Lombardi, Phil Bengston, Forrest Gregg and Ray Rhodes. He joins Lombardi as the only Packers head coaches to beat the Bears in their first game.
- LaFleur became only the second coach to make his head-coaching debut in the NFL's primetime kickoff game (since 2002), joining Jim Zorn, who made his debut with Washington in a losing effort against the New York Giants (16-7) in 2008.



Two years after he co-founded the Packers with Curly Lambeau, George Calhoun began writing a piece called The Dope Sheet, which served as the official press release from 1921-24.

THE DOPE SHEET (1949)

HOME SWEET HOME

Green Bay has a long tradition of playing well at Lambeau Field, and it has continued this season, as it is one of seven teams to be undefeated at home in 2020.

- Green Bay has won eight straight home openers (2013-20), further extending the longest streak in team history. Since 2007, the Packers are 13-1 in their first game of the season at Lambeau Field.
- Green Bay has 235 victories at Lambeau Field, the most home wins by any franchise at one stadium in NFL history.
- ▶ Dating back to 2019, the Packers are 9-1 at home during the regular season, a .900 winning percentage that is No. 1 in the NFL over that span. Green Bay's one loss is the fewest at home in the NFL since 2019.

| Team Record | At Home (Since 2019) | Pct. |
|-----------------|----------------------|------|
| 1. Green Bay | 9-1 | .900 |
| 2. Baltimore | 9-2 | .818 |
| 3t. New Orleans | 9-3 | .750 |
| 3t. Pittsburgh | 9-3 | .750 |

Green Bay leads the NFL in points per game and point differential at home this season:

| | Points Per Game |
|-----------------------------|-----------------|
| <u>Team</u> | At Home (2020) |
| 1. Green Bay | 36.0 |
| 2. Tampa Bay | 35.7 |
| Tennessee | 35.3 |
| 4. Cleveland | 33.7 |
| Seattle | 33.3 |

| <u>Team</u> 1. Green Bay 2. Indianapolis 3. Tampa Bay | Point Differential/Game At Home (2020) 17.5 16.7 16.3 |
|---|---|
| 4. Baltimore | 14.0 |
| 5. Pittsburgh | 13.0 |

- ► Green Bay ranks **No. 5 in the NFL** this season in points allowed per game at home (18.5).
- ► The Packers' 7-1 record at home in 2019 was their best since finishing 8-0 in 2014.
- ► The victory over Oakland in Week 7 (2019) was the 15th in the last 18 games the Packers had played against an AFC team at Lambeau Field.
- ► Green Bay has finished with a record of .500 or better at home in each season from 2007-19:

| Season | Home Record |
|--------|-------------|
| 2020 | 2-0 |
| 2019 | 7-1 |
| 2018 | 5-2-1 |
| 2017 | 4-4 |
| 2016 | 6-2 |
| 2015 | 5-3 |
| 2014 | 8-0 |
| 2013 | 4-3-1 |
| 2012 | 7-1 |
| 2011 | 8-0 |
| 2010 | 7-1 |
| 2009 | 6-2 |
| 2008 | 4-4 |
| 2007 | 7-1 |

- ► Green Bay has given up two sacks at home this season, the second fewest in the NFL (Tampa Bay, 0). The Packers' average of one sack allowed per home game is tied for No. 2 in the league. Green Bay tied for No. 5 in the NFL in sacks allowed at home (12) last
- ► Since 2007, Green Bay ranks No. 2 in the NFL at home during the regular season:

| | Record At | |
|---------------------------|-------------------|------|
| <u>Team</u> | Home (Since 2007) | Pct. |
| 1. New England | 92-16 | .852 |
| 2. Green Bay | 80-24-2 | .764 |
| 3. Pittsburgh | 79-29 | .731 |
| 4. Baltimore | 78-29 | .729 |
| Seattle | 73-34 | .682 |
| 6. New Orleans | 73-35 | .676 |
| 7. Indianapolis | 71-36 | .664 |
| 8. Minnesota | 70-37 | .654 |

▶ QB Aaron Rodgers leads the NFL in passer rating at home this season (min. 50 pass att.):

| Player 1. Aaron Rodgers, GB 2. Ryan Tannehill, TEN 3. Russell Wilson, SEA 4. Derek Carr, LV | Passer Rating At Home (2020) 130.9 127.4 124.2 108.7 |
|---|---|
|---|---|

- ▶ Rodgers has started 88 home games during the regular season for Green Bay, with the Packers holding a 70-17-1 record in those contests. He has completed 1,968 of 2,980 passes (66.0 pct.) for 23,880 yards (271.4 per game), 201 touchdowns, 35 interceptions and a passer rating of 108.1.
- ➤ Rodgers ranks No. 1 in the NFL since 1950 in passer rating at home as a starter (min. 500 pass att.), according to Sportradar:

| Player A | Passer Rating At Home (Since 1950) |
|--------------------------------------|---------------------------------------|
| 1. Aaron Rodgers, G | |
| | |
| Deshaun Watson, HC |)U 106.9 |
| 3. Russell Wilson, SEA | 104.4 |
| 4. Patrick Mahomes, KO | 104.3 |
| 5. Drew Brees, SD/NO | 104.0 |

- ▶ Rodgers has led Green Bay to a 19-3-1 record in his last 23 starts at home, recording a passer rating of 100-plus in 12 of those games, including the first perfect passer rating (158.3) of his career in a Week 7 win over Oakland last season.
- ▶ RB Aaron Jones is tied for No. 4 in the NFL in total touchdowns at home this season (two rushing and two receiving). Jones ranked No. 1 in the NFL in rushing TDs (10) at home last season and tied for No. 1 in the league in total TDs (11) at home in 2019.
- Jones has played in 21 home games in his career and has scored 23 touchdowns (20 rushing and three receiving).
- Jones ranks No. 3 in the NFL in rushing TDs at home since 2017:

| | Rushing TDs |
|------------------------|----------------------|
| <u>Player</u> | At Home (Since 2017) |
| 1t. Todd Gurley, LAR/ | |
| 1t. Derrick Henry, TEN | l 23 |
| 3. Aaron Jones, GE | 3 20 |
| 4. Christian McCaffrey | , CAR 17 |

THE DOPE SHEET

DIVISION DOMINANCE

- ► Green Bay started off the 2020 season with continued success in the NFC North, defeating the Minnesota Vikings in Week 1 and the Detroit Lions in Week 2.
- Green Bay's eight-game divisional winning streak is tied for the second longest for the franchise since the league went to a divisional format in 1967:

| <u>Seasons</u> 1, 2010-12 | Divisional <u>Winning Streak</u> 12 |
|-----------------------------------|---|
| 2t. 2019-20 2t. 1996-97 | 8 |
| 2t. 2001-02 5. 1997-98 | 8 7 |

- In 2019, the Packers clinched their 24th division title and first since 2016.
- Matt LaFleur was the first head coach in team history to lead the Packers to a division title in his first season.
- It was the sixth division title Green Bay has won with Aaron Rodgers as the starting quarterback.
- ► LaFleur is one of four head coaches to debut in the Super Bowl era to win his first eight divisional games with a team. All coaches listed below were in their first career head-coaching positions (via the Elias Sports Bureau):

| | | sional V Now To | |
|------------------------|-------------|--------------------|--------|
| Head Coach | Head Co | aching | Career |
| 1. Steve Mariucci, SF | , 1997-98 | 12 | |
| 2. Chan Gailey, DAL, | 1998-99 | 10 | |
| 3. Raymond Berry, N | IE, 1984-85 | 9 | |
| 4. Matt LaFleur, C | B, 2019-2 | 8 0 | |
| 5t. Jim Haslett, NO, 2 | 2000 | 7 | |
| 5t. Barry Switzer, DA | L, 1994 | 7 | |

▶Dating back to 1995, the Packers have the secondmost division titles in the NFL:

| <u>Team</u> | Division Titles (Since 1995) |
|------------------------------|------------------------------|
| 1. New England | 19* |
| 2. Green Bay | 13* |
| Pittsburgh | 12 |
| 4. Indianapolis | 10 |
| 5t. Philadelphia | 9* |
| 5t. Seattle | 9 |
| 7t. Dallas | 8 |
| 7t. Denver | 8 |
| 7t. Kansas City | 8* |
| *2019 Division (| Champion |

- ► The Packers finished with a 6-0 division record in 2019 for just the second time (2011) since 1967.
- Green Bay joined Kansas City (6-0) as the only teams to be undefeated in division games during the 2019 regular season
- ► From 2011-19, the Packers were one of four NFL teams (Denver, Indianapolis, Kansas City) to go undefeated in division games in two seasons.
- ► Green Bay allowed the **third-fewest points** in division games in the NFL in 2019 (84). Dating back to 2002 when the NFC North was formed, 2019 marked the **third time** that the Packers gave up less than 100 points to division opponents in a single season (83 in 2010 and 90 in 2006):

| | Points Allowed In |
|---------------|--------------------------|
| <u>Season</u> | Division Games (2002-19) |
| 1. 2010 | 83 |
| 2. 2019 | 84 |
| 3. 2006 | 90 |

► The Packers scored 43 points at Minnesota in Week 1 and 42 points versus Detroit in Week 2 this season. It was only the third time Green Bay has scored 40-plus points in back-to-back divisional games (1984, 2014). Dating back to 2002, it was the sixth-most points and tied for the seventh-most points Green Bay has scored in a division game:

| Point Scored In A | |
|---------------------|--|
| h Game (Since 2002) | |
| 55 | |
| 48 | |
| 45 | |
| 45 | |
| 44 | |
| 43 | |
| 42 | |
| 42 | |
| 40 | |
| | |

- ▶ QB Aaron Rodgers ranks **No. 4 in the NFL** (min. 25 pass att.) with a passer rating of 119.4 in division games this season (Sportradar).
- ▶ RB Aaron Jones registered five rushing TDs against division opponents last year, the most by a Packer since Ahman Green in 2003 (six) and tied for No. 4 in the NFL in 2019. Jones has three rushing TDs in two NFC North games this season (No. 1 in the NFL) and his eight since the start of last season rank No. 2 in the NFL:

| | Ishing TDs Against |
|------------------------|----------------------|
| | ision Opp. (2019-20) |
| 1. Derrick Henry, TEN | 10 |
| 2. Aaron Jones, GB | 8 |
| 3t. Dalvin Cook, MIN | 7 |
| 3t. Todd Gurley, LAR/A | TL 7 |
| 3t. Sony Michel, NE | 7 |

► LB Za'Darius Smith recorded a sack in each of the two division games this season and has 5.5 sacks in his last three NFC North games. Smith is tied for No. 1 in sacks against division opponents since 2019:

| Diever | Sacks Against | |
|----------------------------|--------------------------------------|--|
| Player 1t. Za'Darius Sr | Division Opp. (2019-20) nith. GB 7.5 | |
| 1t. Bud Dupree, Pl | | |
| 1t. Chandler Jones | | |
| 1t. Cameron Jorda | | |
| 5. Shaquil Barrett, | TB 7.0 | |

- ▶ Dating back to 2019, the Packers have 24 sacks against NFC North teams, seven more than any other team against the division over that time span.
- ► In 2019, Green Bay swept the regular-season series with Minnesota for the the seventh time in the last 18 years (since 2002). With a win this season in Week 1, the Packers have beaten the Vikings three straight times for the first time since 2014-15.
- ► The Packers swept the 2019 regular-season series with the Bears for the 15th time in the last 26 years (since 1994) and the seventh time in the last 11 seasons.
- ▶ Green Bay gave up a total of 16 points in two games to the Bears in 2019. Dating back to 1940, that was the seventh-fewest points the Packers allowed to Chicago in a single regular season and the fewest since giving up nine in two games in 1994 (according to pro-footballreference.com).

THE DOPE SHEET

THE DOPE ON THIS WEEK'S OPPONENT:

Packers vs. Vikings:

Regular season, all-time: 62-53-3

All-time, Postseason: 1-1

All-time, at home: 32-24-3 (20-16-3 at Lambeau Field)

Streaks: Green Bay has won three consecutive regular-season games against Minnesota entering Sunday's contest.

Last meeting, regular season:

Sept. 13, 2020, U.S. Bank Stadium, Packers won, 43-34

COACHES CAPSULES

Matt LaFleur: 18-4-0, .818; (1-1 postseason); 2nd NFL season Mike Zimmer: 58-43-1, .574 (2-3 postseason); 7th NFL season Head to Head: 3-0

vs. Opponent: LaFleur 3-0 vs. Vikings; Zimmer 5-7-1 vs. Packers

MATT LaFLEUR...In his second season as the Packers' 15th head coach.

- ► In his 12th season in the NFL, having previously served as an offensive coordinator for two seasons (Los Angeles Rams, 2017; Tennessee Titans, 2018), a quarterbacks coach for six seasons (Washington Redskins, 2010-13; Atlanta Falcons, 2015-16), and an offensive assistant for two seasons (Houston Texans, 2008-09).
- ► In his first season leading the Packers in 2019, because the first coach in club history to lead the team to the playoffs in his debut season. Also led the largest one-year win improvement in team history (plus-seven wins).
- Became only the fifth coach in NFL history to win 13-plus regularseason games in his first season as a head coach (Jim Caldwell, George Seifert, Jim Harbaugh, Steve Mariucci).
- Guided the Titans' offense in 2018 to a No. 7 league ranking in rushing (126.4 ypg) as Tennessee registered 11 games with 100plus rushing yards, tied for No. 2 in the NFL.
- Helped the Rams lead the league in scoring with an average of 29.9 points per game in 2017, more than doubling their average from 2016 (14.0 ppg).
- Tutored QB Matt Ryan, who led the league in passer rating (117.1) in 2016 on his way to being named NFL Most Valuable Player by The Associated Press, and QB Robert Griffin III, who became the first QB in Washington franchise history to win AP Offensive Rookie of the Year in 2012.

MIKE ZIMMER...In his seventh year as the Vikings' ninth head coach.

▶ Since he took over head-coaching duties prior to the 2014 season,

- Since he took over head-coaching duties prior to the 2014 season, Minnesota has compiled 58 regular-season victories, tied for eighth most in the NFL during that span.
- Guided the Vikings to a 10-6 regular season mark, a playoff berth and a Wild Card win at New Orleans during the 2019 season. Minnesota has advanced to the postseason in three of his six seasons at the helm, including two NFC North titles (2015 and 2017).
- Led Minnesota to a record-setting 2017 campaign that saw the Vikings go 13-3, win the NFC North title and advance to the NFC Championship Game. After inheriting the No. 31 defense in the league in 2014, guided the Minnesota defense to the top ranking in both yards allowed and points allowed in 2017.
- A longtime defensive coordinator prior to taking the Minnesota job, coached four top-10 defensive units in Cincinnati (2009, 2011-13), three in Dallas (2001, 2003, 2005) and three as head coach of the Vikings (2016-18).

THE PACKERS-VIKINGS SERIES

- ► The Packers began the series with six straight wins before Minnesota rattled off 22 victories in 32 contests from 1964-79.
- Green Bay started a run of its own in 1979 that generated 16 wins over 21 games and lasted until 1990.
- Since 2000, the Packers are 25-14-2 (.634) in regular-season contests versus the Vikings.

NOTABLE CONNECTIONS

Packers G/T Billy Turner is from Shoreview. Minn. and attended Mounds View High School outside of Minneapolis... Turner's father, Maurice, was a 12th-round draft choice by the Vikings in 1983... Vikings coaches Gary Kubiak, Rick Dennison, Klint Kubiak and Brian Pariani were all on the Denver coaching staff in 2016 while Turner played for the Broncos...Turner and Vikings LB Todd Davis played together for the Broncos from 2016-18...Packers LB Kamal Martin is from Burnsville, Minn., attending Burnsville High School outside of Minneapolis and playing collegiately at the University of Minnesota... Vikings LB Ryan Connelly played collegiately at the University of Wisconsin...Packers head coach Matt LaFleur was Vikings QB Kirk Cousins' position coach in Washington for two seasons (2012-13)... Vikings QB Sean Mannion was on the Los Angeles Rams' roster when LaFleur served as offensive coordinator in 2017...LaFleur coached on Kubiak's staff in Houston in 2008-09...LaFleur also coached Vikings WR Tajae Sharpe while serving as offensive coordinator for the Tennessee Titans in 2018...Packers defensive backs coach Jerry Gray held the same position for the Vikings from 2014-19... Packers executive vice president/ director of football operations Russ Ball served as the senior football administrator for the Vikings from 1999-2000...Vikings senior defensive assistant Dom Capers served as the Packers' defensive coordinator from 2009-17...Packers general manager Brian Gutekunst's father, John, served as the head coach of the University of Minnesota from 1985-91. The younger Gutekunst attended high school at Robbinsdale Armstrong in Bloomington, Minn. and Totino-Grace in Fridley, Minn... Packers outside linebackers coach Kirk Olivadotti's father, Tom, coached for the Minnesota Vikings from 1996-99...Packers senior analyst Butch Barry coached at Southwest Minnesota State in Marshall, Minn., from 2004-05...Vikings defensive backs coach Daronte Jones held the same position at the University of Wisconsin in 2015...Cousins and Packers DL Preston Smith played together for Washington over the course of three seasons (2015-17)... Packers CB Kevin King and Vikings LB Hardy Nickerson Jr. played together at Bishop O'Dowd High School in Oakland, Calif. ... Packers RB Aaron Jones was coached by Vikings offensive quality control coach AC Patterson during his freshman season at Texas-El Paso...Vikings offensive quality control coach Christian Jones played with Packers DL Tyler Lancaster and DL Dean Lowry at Northwestern and was coached by Packers tight ends coach Justin Outten at Westfield HS in Houston, Texas...Minnesota running backs coach Kennedy Polamalu coached in Jacksonville for four years (2006-09) during Green Bay TE Marcedes Lewis' time with the Jaguars...Lewis and Vikings T Rashod Hill played together for Jacksonville in 2016, when Packers offensive coordinator Nathaniel Hackett held the same position for the Jaguars...Lewis spent two seasons (2004-05) with Vikings assistant special teams coach Ryan Ficken at UCLA...Polamalu coached at UCLA while Green Bay DL Kenny Clark played for the Bruins (2014-15)...Vikings special teams coordinator Marwan Maalouf and Pettine were on the Baltimore Ravens' coaching staff together in 2008...Packers T Rick Wagner, TE Robert Tonyan and Vikings RB Ameer Abdullah spent time together on the Lions roster for parts of two seasons (2017-18)...Packers special teams coordinator Shawn Mennenga coached Vikings P Britton Colquitt while serving as a special teams assistant for the Browns from 2016-17...Vikings WR Chad Beebe's father, Don, played for the Packers from 1996-97 and was a member of the Super Bowl XXXI champion team...Former college teammates include: Packers P JK Scott and Vikings TE Irv Smith Jr. (Alabama); Packers LB Randy Ramsey and Vikings DT Armon Watts (Arkansas); Packers CB Josh Jackson and Vikings DT Jaleel Johnson (Iowa); Packers S Jonathan Garvin and Vikings WR K.J. Osborn (Miami); Packers LB Rashan Gary, G Jon Runyan and Vikings S Josh Metellus (Michigan); LS Hunter Bradley, G Elgton Jenkins and Vikings CB Cameron Dantzler (Mississippi State); Packers WR Marquez Valdes-Scantling and Vikings C Garrett Bradbury (North Carolina State); Packers S Vernon Scott, LB Ty Summers and Vikings CB Jeff Gladney (TCU); Packers DL Kenny Clark and Vikings LB Eric Kendricks (UCLA).

LAST MEETING, REGULAR SEASON

Sept. 13, 2020, U.S. Bank Stadium, Packers won, 43-34

- QB Aaron Rodgers began his 13th season as Green Bay's starting quarterback by throwing for 364 yards and four touchdowns with no interceptions. WR Davante Adams recorded a franchise-recordtying 14 receptions for 156 yards and two touchdowns.
- CB Jaire Alexander notched both a safety and an interception in the second quarter, becoming just the second Packer since 1948 to record both in a single contest.

THE DOPE SHEET (1979)

OFFENSE AMONG THE BEST

The Packers rank near the top of the league in numerous offensive categories:

▶ Green Bay ranks in the **top 10 in the NFL** in total yards per game (393.7, No. 8), yards per play (6.17, No. 4), rushing yards per game (132.2, No. 10), rushing yards per play (4.75, No. 9), passing yards per play (7.54, No. 10) and first downs per game (23.0, t-No. 10).

| Points Per Game |
|-----------------|
| 33.8 |
| 32.8 |
| 31.7 |
| 31.3 |
| 31.1 |
| |

| <u>Team</u> | 40-Point Games |
|-----------------|----------------|
| 1t. Green Bay | 2 |
| 1t. Tennessee | 2 |
| 3t. Seven teams | 1 |

Dating back to 1940, Green Bay is tied for the sixth-most 40-plus point games it has recorded in a single season. In 2011, the Packers registered the most with six (profootball-reference.com).

| Team 1t. Green Bay | 30-Point Games 5 |
|-----------------------|---------------------|
| 1t. Cleveland | 5 |
| 1t. Seattle | 5 |
| 4t. Seven teams | 4 |

| Team | Avg. Time of Possession |
|------------------|-------------------------|
| 1. Pittsburgh | 33:55 |
| 2. Green Bay | 32:59 |
| 3. San Francisco | 32:55 |
| 4. Cincinnati | 32:14 |
| 5. Las Vegas | 31:49 |

| <u>Team</u> | 3rd-Down Pct. |
|---------------------------|---------------|
| 1. New Orleans | 55.0% |
| Buffalo | 52.4% |
| 3. Pittsburgh | 51.1% |
| 4t. Green Bay | 50.0% |
| 4t. Las Vegas | 50.0% |

- ► The Packers have given up eight sacks this season, tied for the third fewest in the NFL. Green Bay is also in the top 10 in sacks/pass attempt at 3.85 percent, ranking No. 7 in the league.
- ► The Packers are tied for No. 9 in the NFL in offensive points scored on drives started in the final two minutes of the half and game (28), and tied for No. 1 in the league with four passing TDs, according to Sportradar.
- ▶ Green Bay has scored 18 touchdowns on 25 red-zone drives, tied for the sixth-most TDs on red-zone drives in the NFL, and its red-zone drive-TD percentage of 72.0 ranks No. 7 in the league this season.
- ► The Packers' average field position after kickoffs is 27.9 this season, ranking No. 4 in the NFL.
- ► Green Bay has scored 197 points this season, the third most by the Packers through the first six games of a season since they entered the NFL in 1921 (1942: 211 / 1996: 204 / 2020, 2011, 1945: 197).

- ► The Packers have scored points on their first drive in all six games this season (four field goals, two TDs). Green Bay joins the 2018 Kansas City Chiefs, 2007 New England Patriots and 2006 Minnesota Vikings as the only teams since 2000 to score on the opening drive in each of the first six games of the season.
- ► The Packers rank No. 4 in the NFL this season with 26 points scored on opening drives.
- Scoring on the opening drive in six straight games is the longest single-season stretch by Green Bay since 2016 and is tied for the longest single-season streak by the Packers (2016) since Sportradar started tracking in 2000.

HISTORIC FIRST FOUR GAMES

The Packers set some all-time marks with their offensive performance in the first four games of this season.

- Green Bay was the first team in NFL history to score 150plus points with no turnovers in the first four games of a season.
- ► The Packers scored 152 points in the first four contests, the most in team history through four games since Green Bay joined the NFL in 1921 (previous high was 148 in 2011).
- ▶ Green Bay posted four consecutive games with 30-plus points and no turnovers for just the second time in franchise history (Weeks 14-17 in 2016). According to the Elias Sports Bureau, it tied for the second-longest streak in the NFL since turnovers were first tracked in 1933 (2010 New England Patriots did it in seven straight games).
- This season marked just the second time in franchise history that the Packers opened the season scoring 30-plus points in each of the first four games. The only other time it happened was in 1919 when Green Bay started the 11-game season scoring 30-plus points in nine straight games (53, 61, 54, 87, 76, 33, 85, 53, 46).
- ► Green Bay joined the 1991 Buffalo Bills (87 points, 1,119 yards) as the **only teams in NFL history** to register 85-plus points and 1,000-plus total yards in the first two games of the season (per the Elias Sports Bureau).
- ▶ It was the first time since 1919 that the Packers scored 40-plus points in both of their first two games.
- ► The Packers did not turn the ball over in the first four games this season. According to the Elias Sports Bureau, it ties (2014, 2016, 2019) for the most consecutive games without a turnover by the Packers since 1933, the first year turnovers were tracked.
- ▶ Green Bay was just the fourth team since the merger to not have a turnover in the first four games of a season (1995 Rams / 2013 Titans / 2017 Saints).
- ➤ This season was the **first time in team history** (since 1940) that the Packers rushed for 400-plus yards (417) and averaged 6-plus yards per carry (6.22) in the first two games of the season. The last NFL team to do it was the 2008 Atlanta Falcons (423 yards, 6.04 avg.).
- ► The Packers rushed for 259 yards and two TDs on 35 carries (7.4 avg.) in the Week 2 win over Detroit, the most rushing yards by Green Bay in a game since Dec. 28, 2003, vs. Denver (262 yards on 34 carries).
- ► Week 2 marked Green Bay's first game with 250-plus rushing yards and 40-plus points since Dec. 11, 1994, vs. Chicago (257 yards rushing and 40 points).

THE DOPE SHEET

ON THE ROAD

Green Bay has performed well on the road over the years and this season has been no different.

- ▶ The Packers opened with two road wins and had a regular-season road winning streak of five, the team's longest since 2011 and tied for the third-longest since the NFL/AFL merger. It ended in Week 6 as Green Bay suffered its first loss of the season. The Packers responded with a road win over the Houston Texans in Week 7.
- ► Green Bay has a 3-1 (.750) record on the road this season. Its three road wins are **tied for the second most in the league** (Kansas City, four).
- ► The Packers rank **No. 7** in the **NFL** in points per game on the road in 2020 (31.3).
- ► Green Bay is tied for the league lead in away games with 30-plus points this season:

| | Road Games With |
|-------------------|-----------------|
| _ | |
| <u>Team</u> | 30-Plus Points |
| 1t. Green Bay | 3 |
| 1t. Baltimore | 3 |
| 1t. L.A. Rams | 3 |
| 1t. San Francisco | 3 |
| 1t. Seattle | 3 |

- ► The Packers rank No. 9 in the NFL with a touchdowndrive efficiency of 34.1% (percentage of drives that result in a TD) on the road in 2020 (Sportradar).
- ► Dating back to 2019, the Packers are **tied for No. 6 in the NFL** in road winning percentage:

| <u>Team</u> | Road W-L Record | Pct. |
|------------------|-----------------|------|
| 1t. Baltimore | 10-1 | .909 |
| 1t. Kansas City | 10-1 | .909 |
| 3t. San Francisc | 0 9-1 | .900 |
| 3t. Seattle | 9-1 | .900 |
| 5. New Orleans | 8-2 | .800 |
| 6t. Green Bay | / 8-3 | .727 |
| 6t. Buffalo | 8-3 | .727 |
| 8. Tennessee | 7-3 | .700 |

- ▶ Green Bay was 6-2 (.750) on the road during the 2019 regular season, marking just the fourth time since 1978 (7-1 in 2011 / 6-2 in 2007 and 2004), when the NFL went to a 16-game schedule, that Green Bay won six-plus road games in the regular season (pro-football-reference.com).
- Since 2000, Green Bay is one of only six NFL teams to have a regular-season road record above .500:

| Team | W-L Record | Pct. |
|---------------------------------|------------|------|
| New England | 107-55-0 | .660 |
| 2. Pittsburgh | 94-67-1 | .583 |
| Philadelphia | 94-68-1 | .580 |
| 4. New Orleans | 91-71-0 | .562 |
| Indianapolis | 89-74-0 | .546 |
| 6. Green Bay | 86-78-0 | .524 |
| 7. Denver | 79-84-0 | .485 |
| 8. Dallas | 77-86-0 | .472 |
| 9. N.Y. Giants | 77-87-0 | .470 |
| 10. Seattle | 76-86-1 | .469 |

TAKING CARE OF THE BALL

■ Green Bay was No. 2 in the NFL in 2019 in giveaways with a franchise-record-tying 13. So far this season, the Packers lead the NFL with two giveaways:

| <u>Team</u> | <u>Giveaways</u> |
|-----------------|------------------|
| 1. Green Bay | 2 |
| 2. Tennessee | 3 |
| 3. Detroit | 4 |
| 4t. Kansas City | 5 |
| 4t. Baltimore | 5 |
| 4t. New Orleans | 5 |
| 7. Atlanta | 6 |

- The Packers two giveaways through six games are the fewest in team history through the first six games of a season.
- Green Bay finished 2019 tied for No. 3 in the NFL in turnover differential (+12) and are tied for No. 9 in the league this season (+2).
- ► The Packers have won the TO margin in four games this season, all victories. The Packers won the turnover margin in nine games during the 2019 regular season (9-0 record), the most in a season for Green Bay since 2015 (10 games) and the first time the Packers have posted a perfect record when winning the TO margin since 2012 (8-0 record).
- ► The Packers have a league-best five zero-turnover games in 2020. Dating back to 2019, Green Bay is No. 1 in the NFL in zero-turnover games with 14 (four teams are tied for No. 2 with nine).
- ► Green Bay set the franchise record for the most zero-turnover games in a season last year (according to the Elias Sports Bureau):

| | Games with | |
|----------------------|----------------|--|
| <u>Season</u> | Zero Turnovers | |
| 1. 2019 | 9 | |
| 2t. 2016, 2015, 2009 | 8 | |

► The Packers' interception rate is the third lowest in the NFL this season:

| 111 2 11110 00000111 | |
|----------------------|-------------------|
| <u>Team</u> | Interception Rate |
| Kansas City | 0.41% |
| 2. Las Vegas | 0.95% |
| 3. Green Bay | 0.96% |
| 4. Tennessee | 0.98% |
| 5. Atlanta | 1.05% |

- In 2019, QB Aaron Rodgers did not throw an interception in eight straight games (Games 7-14) and 277 attempts, the second-longest streak of his career (402 in 2018).
- ► Rodgers' eight straight games without an INT was the second-longest streak in team history behind his nine-game streak in 2018 and was the longest streak in the NFL last season (min. 15 pass att.); pro-football-reference.com.
- Since 1932, Rodgers ranks No. 1 in the NFL in touch-down/interception ratio, according to Sportradar (min. 1.500 att.):

| Quarterback TD/IN | NT Ratio (Since 1932) |
|---------------------------------------|-----------------------|
| 1. Aaron Rodgers, GE | 3 4.47 (380/85) |
| Russell Wilson, SEA | 3.36 (249/74) |
| 3. Tom Brady, NE | 3.05 (559/183) |

THE DOPE SHEET (194

2020 SCHEDULE NOTES

| NF | L Regular- Offense | Season Rank <u>Defense</u> |
|------------------------------|-----------------------|-------------------------------|
| at Minnesota Vikings (1-5) | 14 | 28 |
| Detroit Lions (3-3) | 23 | 22 |
| at New Orleans Saints (4-2) | 11 | 7 |
| Atlanta Falcons (1-6) | 6 | 31 |
| at Tampa Bay Buccaneers (5-2 |) 15 | 3 |
| at Houston Texans (1-6) | 17 | 29 |
| at San Francisco 49ers (4-3) | 12 | 5 |
| Jacksonville Jaguars (1-6) | 26 | 30 |
| at Indianapolis Colts (4-2) | 19 | 2 |
| Chicago Bears (5-2) | 29 | 10 |
| Philadelphia Eagles (2-4-1) | 25 | 12 |
| Carolina Panthers (3-4) | 16 | 13 |
| Tennessee Titans (5-1) | 5 | 25 |

A LOOK AT THE SCHEDULE

The Green Bay Packers' 2020 NFL regular-season schedule is highlighted by five prime-time contests (subject to flexible scheduling) on the original schedule for the seventh straight year (2014-20).

- ► The Packers opened the season at the Minnesota Vikings for the first time in team history, marking the third straight year that Green Bay faced a divisional foe in Week 1, which last happened in 1996-98 when the Packers were in the NFC Central. The previous time the two teams met in Week 1 was in 2008 on Monday Night Football at Lambeau Field.
- ► For the third consecutive year, Green Bay opened the season with two NFC North games as they hosted the Detroit Lions in Week 2. It was the earliest the Lions had visited Green Bay since 2003 (Week 2).
- ▶ In Week 3, Green Bay traveled to New Orleans to face the Saints in a Sunday night contest, marking the third straight prime-time meeting at the Saints (2008 on MNF, 2014 on SNF). The winning team had scored 34-plus points in seven of the previous nine matchups and that continued this season as Green Bay won, 37-30.
- ➤ The Packers had another night game in Week 4, this time against the Atlanta Falcons, marking the second time in three years (2018) that Green Bay had a MNF contest going into its bye.
- ► After the third Week 5 bye (1995, 2009) for the Packers, they will play their only set of back-to-back road games, the fewest in a season for Green Bay since 2013 (zero).
- ► The Packers made their first trip to Tampa since a 20-3 win in 2014 to take on the Buccaneers in Week 6 and then headed to Houston to face the Texans in Week 7. It

- was the fifth matchup between the Packers and Texans, with Green Bay improving to 4-1 in the series, including a 3-0 mark in Houston
- Green Bay returns home and to an NFC North opponent in Week 8 when it hosts the Vikings, marking the first time since 2009 that Minnesota and Green Bay will square off twice by Week 8.
- ► The Packers then face a long trip on a short turnaround, traveling west to take on the San Francisco 49ers on a Thursday night in Week 9. It is the first-ever Thursday meeting between the teams.
- ► The Packers next take on two AFC South teams, hosting the Jacksonville Jaguars in Week 10 and visiting the Indianapolis Colts in Week 11. The Packers are 4-2 all-time against the Jaguars, including wins in both of the last two matchups (2012 in Green Bay and 2016 in Jacksonville), while Green Bay is looking for its first regular-season win in Indinapolis, having lost the previous four names at the Colts.
- Green Bay will then return to Lambeau Field, finishing the regular season with four of its last six games at home for the first time since 1977.
- ► The matchup against Chicago in Week 12 on a Sunday night at Lambeau Field marks the 15th consecutive regular season that the Packers and Bears have squared off in primetime. It also will be the third and final home game in November, the most for Green Bay in the month of November since 2014.
- ► The Packers stay at home to face the Philadelphia Eagles in Week 13. It is the Eagles' first visit to Lambeau Field in the month of December. In the last six meetings in Green Bay, four have been decided by seven points or less.
- ► In Week 14, Green Bay goes to Detroit to face the Lions. The Packers swept the season series last season for the ninth time in the last 16 years.
- ▶ Week 15 brings a game against the Carolina Panthers that will take place on either Saturday or Sunday. The date and time will be determined at least four weeks in advance of the game. Five of the last six matchups between the teams have been decided by eight points or less, including a 24-16 victory by Green Bay last season at Lambeau Field. The Packers have a 5-2 mark at home vs. Carolina, scoring 30-plus points in five of those games.
- ▶ Green Bay's last regular-season home game is slated for a Sunday night versus the Tennessee Titans in Week 16, the second-ever prime-time game against the Titans (MNF in 2004). It is one of two prime-time contests in 2020 for Green Bay against teams that played in the conference championship games last season (San Francisco).
- ► For the fourth time in the last five years, Green Bay will end the regular season on the road, traveling to Chicago to take on the Bears. It is the first time since 2013 that the Packers will close out the regular season at Chicago and marks only the second regular-season meeting between the teams at Soldier Field in the month of January (2004 season).

CONSECUTIVE-SELLOUT STREAK ON PAUSE

Due to health-and-safety concerns, the Packers made the decision to not have fans at the first three home games of the 2020 season and did not sell tickets, which puts a pause to the franchise's sellout streak at 350 regular-season games (not including replacement games).

- ▶ The league's longest-tenured stadium, Lambeau Field is hosting its 64th season of football in 2020. For the victory over Seattle in the Divisional round of the 2019 playoffs, 78,998 Packers fans filled Lambeau Field for the second-highest paid attendance in stadium history (79,704 in the Divisional round of the 2014 playoffs versus Dallas).
- ► Across American professional sports, only Boston's Fenway Park (1912) and Chicago's Wrigley Field (1914) have longer tenures.

BREAKING DOWN THE ROSTER

The Packers enter Week 8 of the 2020 season with a 53-man roster that is composed of 24 offensive players, 26 defensive players and three specialists.

- Of the 53 players on Green Bay's roster, 31 of them (58.5 percent) were draft picks of the Packers. Green Bay has seven players that were drafted in the first round, including six that were selected by the Packers.
- Green Bay has 12 players on the roster that began their careers as undrafted free agents.
- Over 40 percent of the players (22 of 53, 41.5 percent) on Green Bay's roster entered the league as a sixthround or seventh-round pick or as an undrafted player.
- Of the 53 players on the roster, 45 of them (84.9 percent) are 28 years old or younger (as of November 1, 2020) and 21 players (39.6 percent) are 24 years old or younger.
- ▶ Of the 53 players on the roster, 17 of them (32.1 percent) played collegiately outside of the "Power Five" conferences (ACC, Big 10, Big 12, Pac-12 and SEC).

GREEN BAY'S ROSTER ...

| BY AGE (as of November 1, 2020) | | |
|---------------------------------|------------|--|
| 21-24 | 21 players | |
| 25-28 | 24 players | |
| 29-32 | 5 players | |
| 33-nlus | 3 players | |

BY EXPERIENCE

| DI EXILITIESE | |
|---------------|------------|
| R-1 | 10 players |
| 2-3 | 21 players |
| 4-5 | 10 players |
| 6-9 | 9 players |
| 10-plus | 3 players |

BY DRAFT ROUND

| 1st | 7 players |
|-----------|------------|
| 2nd/3rd | 11 players |
| 4th/5th | 13 players |
| 6th/7th | 9 players |
| Undrafted | 13 players |

BY COLLEGIATE CONFERENCE

| DI COLLEGIATE CON | <u> </u> |
|---------------------|------------|
| SEC | 11 players |
| Big 10 | 10 players |
| Pac-12 | 7 players |
| ACC | 6 players |
| NCAA Division I FCS | 6 players |
| Mountain West | 4 players |
| Big 12 | 2 players |
| FBS Independents | 2 player |
| American | 1 players |
| Conference USA | 1 player |
| MAC | 1 player |
| NCAA Division II | 1 player |
| Sun Belt | 1 player |

PRONUNCIATION GUIDE

| PLAYERS | |
|-----------------------|---------------------------|
| Montravius Adams | mon-TRAY-vee-us |
| Jaire Alexander | ji-air |
| Adrian Amos | AY-miss |
| David Bakhtiari | bock-tee-R-ee |
| Reggie Begelton | BEG-ul-tin |
| Damarea Crockett | duh-mar-ee-ay |
| | duh-gwa-rah |
| | kay-be-on N-toe |
| | FUN-chess |
| | tee-puh nah-lee-eye |
| | kuh-DARR HOLE-man |
| | EL-ton |
| | KEE-KEE |
| | luh-ZARD |
| | love-it |
| | kuh-MALL |
| | (rhymes with Josh) NY-man |
| | PREV-ih-lahn |
| | zuh-DARE-ee-us |
| Equanimeous St. Brown | eck-wah-nihm-ee-ous |
| | step-uh-nack |
| | JAYCE |
| | CHAN-din |
| | TUN-yin |
| | mar-KWEZ |

COACHES

| Wendel Davis | WEN-del |
|-----------------|-------------------|
| Ryan Downard | DOWN-erd |
| Kevin Koger | |
| Matt LaFleur | la-flew-er |
| Mark Lovat | luh-VOTT |
| Ruvell Martin | ROO-vell |
| Shawn Mennenga | MEN-in-guh |
| Kirk Olivadotti | ah-luh-vuh-DOT-ee |
| Justin Outten | OW-ten |
| Mike Pettine | PETT-in |
| Adam Stenavich | STEN-uh-vitch |
| Rayna Stewart | ruh-NAY |
| | |

ROSTER/ALPHABETICAL

| NO. | | | | | | | COLLEGE | HOMETOWN | HOW ACQ |
|----------------|---------------------------------------|----------|------------|------------|----------|--------|-------------------------------|---|--------------------|
| 17 | Adams, Davante | WR | 6-1 | | 27 | 7 | Fresno State | Palo Alto, Calif. | D2-1 |
| 90 23 | Adams, Montravius Alexander, Jaire | DL CB | 6-4 | 304 196 | 25 23 | 4 | Auburn Louisville | Vienna, Ga. Charlotte, N.C. | D3-1 D1-1 |
| 23 31 | Amos, Adrian | S | | 214 | 27 | 6 | Penn State | Baltimore, Md. | UFA-19 (CH |
| 69 | Bakhtiari, David | Ť | 6-4 | | 29 | 8 | Colorado | San Mateo, Calif. | D4a-1 |
| 51 | Barnes, Krys | LB | 6-2 | | 22 | R | UCLA | Bakersfield, Calif. | FA-2 |
| В | Boyle, Tim | QB | 6-4 | | 26 | 3 | Eastern Kentucky | Middletown, Conn. | FA-1 |
| 43 | Bradley, Hunter | LS | 6-3 | | 26 | 3 | Mississippi State | Collierville, Tenn. | D7b-1 |
| 57 42 | Burgess, James | LB LB | | 236 233 | 26 25 | 4 | Louisville Vanderbilt | Homestead, Fla. Lorton, Va. | FA-2 D3-1 |
| 97 | Burks, Oren Clark, Kenny | DL | | 314 | 25 | 5 | UCLA | Rialto, Calif. | D1-1 |
| 2 | Crosby, Mason | K | 6-1 | | 36 | 14 | Colorado | Georgetown, Texas | D6c-0 |
| 28 | Dillon, AJ | RB | 6-0 | 247 | 22 | R | Boston College | Groton, Mass. | D2-2 |
| 32 | Ervin, Tyler | RB | | 192 | 27 | 5 | San Jose State | Colton, Calif. | W (JAX)-1 |
| 53 | Garvin, Jonathan | LB | | 257 | 21 | R | Miami | Lake Worth, Fla. | D7b-2 |
| 52 24 | Gary, Rashan | LB | | 277 197 | 22 25 | 2 | Michigan | Paramus, N.J. | D1a-1 FA-1 |
| 24 29 | Greene, Raven Hollman, Ka'dar | S CB | | 196 | 25 26 | 3 | James Madison Toledo | Virginia Beach, Va. Burlington, N.J. | D6a-1 |
| 37 | Jackson, Josh | CB | 6-0 | | 24 | 3 | lowa | Corinth, Texas | D0a-1 |
| 74 | Jenkins, Elgton | G | 6-5 | 311 | 24 | 2 | Mississippi State | Clarksdale, Miss. | D2-1 |
| 33 | Jones, Aaron | RB | 5-9 | 208 | 25 | 4 | Texas-El Paso | El Paso, Texas | D5b-1 |
| 96 | Keke, Kingsley | DL | 6-3 | 288 | 24 | 2 | Texas A&M | Richmond, Texas | D5-1 |
| 20 | King, Kevin | CB | 6-3 | 200 | 25 | 4 | Washington | Oakland, Calif. | D2a-1 |
| 95 | Lancaster, Tyler | DL | 6-3 | 313 | 25 | 3 | Northwestern | Plainfield, III. | FA-1 |
| 89 | Lewis, Marcedes | TE | 6-6 | 267 | 36 | 15 | UCLA | Long Beach, Calif. | FA-1 |
| 33 10 | Linsley, Corey | C QB | 6-3 6-4 | 301 219 | 29 21 | 7 R | Ohio State | Boardman, Ohio | D5a-1 D1-2 |
| 45 | Love, Jordan Lovett, John | TE | 6-2 | | 24 | 2 | Utah State Princeton | Bakersfield, Calif. Hyattsville, Md. | W (KC)-2 |
| 45 94 | Lovett, John Lowry, Dean | DL | 6-6 | 296 | 26 | 5 | Northwestern | Rockford, III. | VV (NG)-2 D4b-1 |
| 54 54 | Martin, Kamal | LB | 6-3 | | 22 | R | Minnesota | Burnsville, Minn. | D5-2 |
| 73 | Nijman, Yosh | T | 6-7 | | 24 | ï | Virginia Tech | Maplewood, N.J. | FA-1 |
| 62 | Patrick, Lucas | G | 6-3 | 313 | 27 | 4 | Duke | Brentwood, Tenn. | FA-1 |
| 56 | Ramsey, Randy | LB | | 238 | 25 | 1 | Arkansas | Fort Lauderdale, Fla. | FA-1 |
| 25 | Redmond, Will | S | | 186 | 26 | 5 | Mississippi State | Memphis, Tenn. | FA-1 |
| 12 | Rodgers, Aaron | QB | 6-2 | | 36 | 16 | California | Chico, Calif. | D1-0 |
| 76 | Runyan, Jon | G | 6-4 | | 23 | R | Michigan | Philadelphia, Pa. | D6a-2 |
| 26 6 | Savage, Darnell Scott, JK | S P | | 198 208 | 23 24 | 2 | Maryland Alabama | Bear, Del. Denver, Colo. | D1b-1 D5b-1 |
| 36 | Scott, Vernon | S | | 202 | 23 | R | TCIJ | Arlington, Texas | D7a-2 |
| 82 | Shepherd, Darrius | WR | 5-11 | | 24 | 2 | North Dakota State | Blue Springs, Mo. | FA-1 |
| 91 | Smith. Preston | LB | | 265 | 27 | 6 | Mississippi State | Stone Mountain, Ga. | UFA-19 (WAS |
| 55 | Smith, Za'Darius | LB | 6-4 | | 28 | 6 | Kentucky | Greenville, Ala. | UFA-19 (BAL |
| 19 | St. Brown, Equanimeous | WR | | 214 | 24 | 3 | Notre Dame | Anaheim, Calif. | D6-1 |
| 87 | Sternberger, Jace | TE | | 251 | 24 | 2 | Texas A&M | Kingfisher, Okla. | D3-1 |
| 39 | Sullivan, Chandon | CB | | 189 | 24 | 3 | Georgia State | Winder, Ga. | FA-1 |
| 44 | Summers, Ty | LB | 6-1 6-1 | | 24 24 | 2 | TCU | San Antonio, Texas | D7-1 |
| 86 85 | Taylor, Malik Tonyan, Robert | WR TE | 6-5 | | 26 | 1 | Ferris State Indiana State | Montrose, Mich. McHenry, III. | FA-1 FA-1 |
| 77 | Turner, Billy | G/T | 6-5 | 310 | 29 | 7 | North Dakota State | Arden Hills, Minn. | UFA-19 (DEN |
| 83 | Valdes-Scantling, Marquez | | 6-4 | 206 | 26 | 3 | South Florida | St. Petersburg, Fla. | D5c-1 |
| 71 | Wagner, Rick | T | 6-6 | 315 | 31 | 8 | Wisconsin | West Allis, Wis. | FA-2 |
| 30 | Williams, Jamaal | RB | 6-0 | 213 | 25 | 4 | Brigham Young | Fontana, Calif. | D4b-1 |
| 93 | Winn, Billy | DL | 6-4 | 305 | 31 | 8 | Boise State | Las Vegas, Nev. | FA-2 |
| Practice 84 | e Squad (13) Begelton, Reggie | WR | 6-0 | 200 | 27 | 1 | Lamar | Beaumont, Texas | FA-2 |
| 41 | Black, Henry | S | 6-0 | | 23 | R | Baylor | Shreveport, La. | FA-2 |
| 49 | Dafney, Dominique | TE | 6-2 | | 23 | R | Indiana State | West Des Moines, Iowa | FA-2 |
| 50 | Galeai, Tipa | LB | 6-5 | | 23 | R | Utah State | Euless, Texas | FA-2 |
| 30 | Griffin-Stewart, Nakia | TE | 6-5 | 252 | 23 | R | Pittsburgh | Tenafly, N.J. | FA-2 |
| 59 | Harris, De'Jon | LB | 6-0 | 231 | 22 | R | Arkansas | Marrero, La. | FA-2 |
| 88 | Johnson, Zack | G | 6-6 | | 23 | R | North Dakota State | Spring Lake Park, Minn. | FA-2 |
| 78 | Pope, Ryan | T | 6-7 | | 24 | 1 | San Diego State | Lakewood, Calif. | FA-2 |
| 99 46 | Previlon, Willington | DL CB | | 287 187 | 23 21 | R R | Rutgers | Orange, N.J. | FA-2 FA-2 |
| 98 | Samuels, Stanford Scott, Delontae | DL | | 246 | 23 | R | Florida State SMU | Pembroke Pines, Fla. Irving, Texas | FA-2 |
| 22 | Williams, Dexter | RB | | 212 | 23 | 2 | Notre Dame | Winter Garden, Fla. | D6b-1 |
| 88 | Winfree, Juwann | | 6-1 | | 24 | 2 | Colorado | Englewood, N.J. | FA-2 |
| | e/NFIN (2) | | ٠. | 0.11 | | _ | 1 | | |
| 72 | Stepaniak, Simon | G | | 316 | 23 | R | Indiana | Hamilton, Ohio | D6c-2 |
| 27 | Taylor, Patrick | RB | 6-2 | 217 | 22 | R | Memphis | Humble, Texas | FA-2 |
| | Reserve (6) | | | | | | | | |
| 81 | Deguara, Josiah | TE | 6-2 | 238 | 23 | R | Cincinnati | Folsom, Calif. | D3-2 |
| 48 | Ento, Kabion | CB | 6-1 | 187 | 24 | 1 | Colorado | Pine Bluff, Ark. | FA-1 |
| 58 | Kirksey, Christian | LB | 6-2 | 235 | 28 | 7 | lowa Iowa Stata | St. Louis, Mo. | FA-2 |
| 13 35 | Lazard, Allen Nickerson, Parry | WR | 6-5 | 227 182 | 24 26 | 2 | Iowa State Tulane | Urbandale, Iowa | FA-18 (PS-Jax |
| 35 35 | Taylor, Lane | CB G | | 324 | 30 | 8 | Oklahoma State | Harvey, La. Arlington, Texas | FA-2 FA-1 |
| | | | | | | | | | |
| | e/Opt-Out (1) | | | | | | | | |
| Reserve | e/Opt-Out (1) Funchess, Devin | WR | 6-4 | 225 | 26 | 6 | Michigan | Farmington Hills, Mich. | UFA-20 (INI |

ROSTER/NUMERICAL

| NO. | | | | | | | COLLEGE | HOMETOWN | HOW ACQ. |
|----------------|--|----------|--------------|------------|----------|---------|----------------------------------|--|-----------------------|
| 2 | Mason Crosby | K P | 6-1 | 207 208 | 36 | 14 3 | Colorado | Georgetown, Texas | D6c-07 |
| 6 8 | JK Scott Tim Boyle | QB | | 208 | 24 26 | 3 | Alabama Eastern Kentucky | Denver, Colo. Middletown, Conn. | D5b-18 FA-18 |
| 10 | Jordan Love | QB | | 219 | 21 | R | Utah State | Bakersfield, Calif. | D1-20 |
| 12 | Aaron Rodgers | QB | | 225 | 36 | 16 | California | Chico, Calif. | D1-05 |
| 17 | Davante Adams | WR | 6-1 | | 27 | 7 | Fresno State | Palo Alto, Calif. | D2-14 |
| 19 | Equanimeous St. Brown | WR | | 214 | 24 | 3 | Notre Dame | Anaheim, Calif. | D6-18 |
| 20 | Kevin King | CB | 6-3 | | 25 | 4 | Washington | Oakland, Calif. | D2a-17 |
| 23 24 | Jaire Alexander Raven Greene | CB S | 5-10 5-11 | | 23 25 | 3 | Louisville James Madison | Charlotte, N.C. Virginia Beach, Va. | D1-18 FA-18 |
| 25 | Will Redmond | S | 5-11 | | 26 | 5 | Mississippi State | Memphis, Tenn. | FA-10 FA-18 |
| 26 | Darnell Savage | S | 5-11 | | 23 | 2 | Maryland | Bear, Del. | D1b-19 |
| 28 | AJ Dillon | RB | 6-0 | | 22 | R | Boston College | Groton, Mass. | D2-20 |
| 29 | Ka'dar Hollman | CB | 6-0 | 196 | 26 | 2 | Toledo | Burlington, N.J. | D6a-19 |
| 30 | Jamaal Williams | RB | | 213 | 25 | 4 | Brigham Young | Fontana, Calif. | D4b-17 |
| 31 | Adrian Amos | S | | 214 | 27 | 6 | Penn State | Baltimore, Md. | UFA-19 (CHI) |
| 32 | Tyler Ervin | RB | 5-10 | | 27 | 5 | San Jose State | Colton, Calif. | W (JAX)-19 |
| 33 36 | Aaron Jones Vernon Scott | RB S | | 208 202 | 25 23 | 4 R | Texas-El Paso TCU | El Paso, Texas Arlington, Texas | D5b-17 D7a-20 |
| 37 | Josh Jackson | CB | | 196 | 24 | 3 | lowa | Corinth, Texas | D2-18 |
| 39 | Chandon Sullivan | CB | 5-11 | | 24 | 3 | Georgia State | Winder, Ga. | FA-19 |
| 42 | Oren Burks | LB | | 233 | 25 | 3 | Vanderbilt | Lorton, Va. | D3-18 |
| 43 | Hunter Bradley | LS | 6-3 | 241 | 26 | 3 | Mississippi State | Collierville, Tenn. | D7b-18 |
| 44 | Ty Summers | LB | 6-1 | | 24 | 2 | TCU | San Antonio, Texas | D7-19 |
| 45 | John Lovett | TE | 6-2 | | 24 | 2 | Princeton | Hyattsville, Md. | W (KC)-20 |
| 51 | Krys Barnes | LB | 6-2 | 229 | 22 | R | UCLA | Bakersfield, Calif. | FA-20 |
| 52 53 | Rashan Gary | LB | 6-5 | 277 | 22 | 2 | Michigan | Paramus, N.J. | D1a-19 |
| 53 54 | Jonathan Garvin Kamal Martin | LB LB | 6-4 6-3 | 257 240 | 21 22 | R R | Miami Minnesota | Lake Worth, Fla. Burnsville, Minn. | D7b-20 D5-20 |
| 55 55 | Za'Darius Smith | LB | 6-4 | | 28 | 6 | Kentucky | Greenville, Ala. | UFA-19 (BAL) |
| 56 | Randy Ramsey | LB | 6-3 | | 25 | 1 | Arkansas | Fort Lauderdale, Fla. | FA-19 |
| 57 | James Burgess | LB | | 236 | 26 | 4 | Louisville | Homestead, Fla. | FA-20 |
| 62 | Lucas Patrick | G | 6-3 | 313 | 27 | 4 | Duke | Brentwood, Tenn. | FA-16 |
| 63 | Corey Linsley | С | 6-3 | 301 | 29 | 7 | Ohio State | Boardman, Ohio | D5a-14 |
| 69 | David Bakhtiari | T | 6-4 | | 29 | 8 | Colorado | San Mateo, Calif. | D4a-13 |
| 71 | Rick Wagner | Ţ | | 315 | 31 | 8 | Wisconsin | West Allis, Wis. | FA-20 |
| 73 | Yosh Nijman | T | 6-7 6-5 | | 24 24 | 1 | Virginia Tech | Maplewood, N.J. | FA-19 |
| 74 76 | Elgton Jenkins | G | 6-4 | | 23 | 2 | Mississippi State | Clarksdale, Miss. Philadelphia, Pa. | D2-19 D6a-20 |
| 77 | Jon Runyan Billy Turner | G G/T | 6-5 | | 29 | R 7 | Michigan North Dakota State | Arden Hills, Minn. | UFA-19 (DEN) |
| 82 | Darrius Shepherd | WR | 5-11 | | 24 | 2 | North Dakota State | Blue Springs, Mo. | FA-19 |
| 83 | Marquez Valdes-Scantling | WR | 6-4 | | 26 | 3 | South Florida | St. Petersburg, Fla. | D5c-18 |
| 85 | Robert Tonyan | TE | 6-5 | 237 | 26 | 3 | Indiana State | McHenry, III. | FA-17 |
| 86 | Malik Taylor | WR | 6-1 | 220 | 24 | 1 | Ferris State | Montrose, Mich. | FA-19 |
| 87 | Jace Sternberger | TE | 6-4 | 251 | 24 | 2 | Texas A&M | Kingfisher, Okla. | D3-19 |
| 89 | Marcedes Lewis | TE | | 267 | 36 | 15 | UCLA | Long Beach, Calif. | FA-18 |
| 90 01 | Montravius Adams | DL | 6-4 6-5 | 304 | 25 | 4 6 | Auburn Mississippi State | Vienna, Ga. | D3-17 |
| 91 93 | Preston Smith Billy Winn | LB DL | 6-4 | 265 305 | 27 31 | 8 | Mississippi State Boise State | Stone Mountain, Ga. Las Vegas, Nev. | UFA-19 (WAS) FA-20 |
| 93 94 | Dean Lowry | DL | | 296 | 26 | 5 | Northwestern | Rockford, III. | D4b-16 |
| 95 | Tyler Lancaster | DL | 6-3 | | 25 | 3 | Northwestern | Plainfield, III. | FA-18 |
| 96 | Kingsley Keke | DL | 6-3 | 288 | 24 | 2 | Texas A&M | Richmond, Texas | D5-19 |
| 97 | Kenny Člark | DL | 6-3 | 314 | 25 | 5 | UCLA | Rialto, Calif. | D1-16 |
| Practico 22 | e Squad (13) Dexter Williams | RB | 5-11 | 212 | 23 | 2 | Notre Dame | Winter Garden, Fla. | D6b-19 |
| 41 | Henry Black | S | | 204 | 23 | R | Baylor | Shreveport, La. | FA-20 |
| 16 | Stanford Samuels | CB | | 187 | 21 | R | Florida State | Pembroke Pines, Fla. | FA-20 |
| 19 | Dominique Dafney | TE | 6-2 | 243 | 23 | R | Indiana State | West Des Moines, Iowa | FA-20 |
| 50 | Tipa Galeai | LB | | 229 | 23 | R | Utah State | Euless, Texas | FA-20 |
| 59 | De'Jon Harris | LB | | 231 | 22 | R | Arkansas | Marrero, La. | FA-20 |
| 88 | Zack Johnson | G | 6-6 | | 23 | R | North Dakota State | Spring Lake Park, Minn. | FA-20 |
| 78 | Ryan Pope | T | 6-7 | | 24 | 1 | San Diego State | Lakewood, Calif. | FA-20 |
| 30 34 | Nakia Griffin-Stewart | TE WR | 6-5 6-0 | | 23 27 | R 1 | Pittsburgh | Tenafly, N.J. Beaumont, Texas | FA-20 |
| 34 38 | Reggie Begelton Juwann Winfree | WR | 6-0 6-1 | 210 | 24 | 2 | Lamar Colorado | Englewood, N.J. | FA-20 FA-20 |
| 98 | Delontae Scott | DL | 6-5 | 246 | 23 | R | SMU | Irving, Texas | FA-20 FA-20 |
| 99 | Willington Previlon | DL | | 287 | 23 | R | Rutgers | Orange, N.J. | FA-20 |
| | e/NFIN (2) | | | | | _ | | | |
| 27 72 | Patrick Taylor Simon Stepaniak | RB G | 6-2 6-4 | 217 316 | 22 23 | R R | Memphis Indiana | Humble, Texas Hamilton, Ohio | FA-20 D6c-20 |
| niured | Reserve (6) | | | | | | | | |
| 13 | Allen Lazard | WR | 6-5 | 227 | 24 | 2 | Iowa State | Urbandale, Iowa | FA-18 (PS-Jax.) |
| 35 | Parry Nickerson | CB | 5-10 | | 26 | 3 | Tulane | Harvey, La. | FA-20 |
| 48 | Kabion Ento | CB | 6-1 | 187 | 24 | 1 | Colorado | Pine Bluff, Ark. | FA-19 |
| 58 | Christian Kirksey | LB | 6-2 | 235 | 28 | 7 | Iowa | St. Louis, Mo. | FA-20 |
| 65 81 | Lane Taylor Josiah Deguara | G TE | 6-3 6-2 | 324 238 | 30 23 | 8 R | Oklahoma State Cincinnati | Arlington, Texas Folsom, Calif. | FA-13 D3-20 |
| | e/Opt-Out (1) | _ | | | _ | | | , | |
| neservi 11 | Devin Funchess | WR | 6-4 | 225 | 26 | 6 | Michigan | Farmington Hills, Mich. | UFA-20 (IND) |
| Practice 67 | e Squad/Injured Reserve (1) Jake Hanson | C | 6-4 | 296 | 23 | R | Oregon | Eureka, Calif. | D6b-20 |
| J1 | σαπο παπουπ | U | U-4 | 230 | د2 | n | Orogon | Luiona, Vaiii. | D00-20 |

ROSTER/POSITIONAL

| | ACT A DESCRIPTION OF THE PARTY |
|---|---|
| QUARTERBACKS (3) | |
| 8 Boyle, Tim QB | 10 Love, JordanQB |
| 12 Rodgers, Aaron QB | TO LOVE, COTOMIT |
| 12 110 dg 010, 7 tal 011 | |
| RUNNING BACKS (4) | |
| 28 Dillon, AJ RB | 30 Williams, Jamaal RB |
| 32 Ervin, Tyler RB | 33 Jones, Aaron |
| OZ ETVIII, TYIOITID | 00 00103,741011 |
| WIDE RECEIVERS (5) | |
| 17 Adams, Davante WR | 19 St. Brown, Equanimeous WR |
| 82 Shepherd, Darrius WR | 83 Valdes-Scantling, Marguez WR |
| 86 Taylor, Malik WR | 05 values scanding, marquez wit |
| oo rayior, maint | |
| TIGHT ENDS (4) | |
| 45 Lovett, John TE | 85 Tonyan, RobertTE |
| 87 Sternberger, Jace TE | 89 Lewis, Marcedes TE |
| 3. , | , |
| OFFENSIVE LINE (8) | |
| 62 Patrick, Lucas G | 63 Linsley, Corey C |
| 69 Bakhtiari. David T | 71 Wagner, Rick T |
| 73 Nijman, Yosh T | 74 Jenkins, Elgton G |
| 76 Runyan, Jon G | 77 Turner, Billy G/T |
| | |
| LINEBACKERS (10) | |
| 42 Burks, OrenLB | 44 Summers, TyLB |
| 51 Barnes, Krys LB | 52 Gary, Rashan LB |
| 53 Garvin, Jonathan LB | 54 Martin, KamalLB |
| 55 Smith, Za'Darius LB | 56 Ramsey, RandyLB |
| 57 Burgess, James LB | 91 Smith, Preston LB |
| DEFENOISE DAOVO (40) | |
| DEFENSIVE BACKS (10) | |
| 20 King, Kevin CB | 23 Alexander, Jaire CB |
| 24 Greene, Raven S | 25 Redmond, Will |
| 26 Savage, Darnell S 31 Amos, Adrian S | 29 Hollman, Ka'dar CB |
| 37 Jackson, Josh CB | 36 Scott, Vernon |
| 37 Jackson, Josh | 39 Sullivali, Gilaliuoli GB |
| DEFENSIVE LINE (6) | |
| 90 Adams, Montravius | 93 Winn, Billy DL |
| 94 Lowry, Dean | 95 Lancaster, Tyler |
| 96 Keke, Kingsley DL | 97 Clark, Kenny DL |
| ,go.o, | ,y |
| SPECIALISTS (3) | |
| 2 Crosby, Mason K | 6 Scott. JK P |
| 43 Bradley, Hunter LS | , |
| | |

ROSTER/HOW BUILT

| | | | | - | |
|------|---|--|---|-------------------------|--------------------|
| YEAR | DRAFTEES (31) | FREE AGENTS (12) | COLLEGE FREE AGENTS (8) | TRADES/WAIVERS (2) | PRACTICE SQUAD (0) |
| 2005 | QB A. Rodgers (1) | | | | |
| 2007 | K M. Crosby (6c) | | | | |
| 2013 | T D. Bakhtiari (4a) | | | | |
| 2014 | WR D. Adams (2) C C. Linsley (5a) | | | | |
| 2016 | DL K. Clark (1) DL D. Lowry (4b) | | G L. Patrick (FA-16) | | |
| 2017 | CB K. King (2a) DL M. Adams (3) RB J. Williams (4b) RB A. Jones (5b) | TE R. Tonyan (FA-17) | | | |
| 2018 | CB J. Alexander (1) CB J. Jackson (2) LB O. Burks (3) P J. Scott (5b) WR M. Valdes-Scantling (5c) WR E. St. Brown (6) LS H. Bradley (7b) | TE M. Lewis (FA-18) S W. Redmond (FA-18) | QB T. Boyle (FA-18) S R. Greene (FA-18) DL T. Lancaster (FA-18) | | |
| 2019 | LB R. Gary (1a) S D. Savage (1b) G E. Jenkins (2) TE J. Sternberger (3) DL K. Keke (5) CB K. Hollman (6a) LB T. Summers (7) | S A. Amos (UFA-19 CHI) LB P. Smith (UFA-19 WAS) LB Z. Smith (UFA-19 BAL) CB C. Sullivan (FA-19) WR M. Taylor (FA-19) G/T B. Turner (UFA-19 DEN) | T Y. Nijman (FA-19) LB R. Ramsey (FA-19) WR D. Shepherd (FA-19) | RB T. Ervin (W JAX -19) | |
| 2020 | QB J. Love (1) RB A. Dillon (2) LB K. Martin (5) G J. Runyan (6a) S V. Scott (7a) LB J. Garvin (7b) | LB J. Burgess (FA-20) T R. Wagner (FA-20) DL B. Winn (FA-20) | LB K. Barnes (FA-20) | TE J. Lovett (W KC -20) | |

16

DEPTH CHART

Unofficial, Oct. 27, 2020

| 0 | FF | EN | SE |
|---|----|----|----|
|---|----|----|----|

| WR: | 17 | Davante Adams | 86 | Malik Taylor | 19 | Equanimeous St. Brown | | | | |
|-----|---------|--------------------------|-----------|------------------|-----------|-----------------------|--|--|--|--|
| LT: | 69 | David Bakhtiari | 73 | Yosh Nijman | | | | | | |
| LG: | 74 | Elgton Jenkins | <u>76</u> | Jon Runyan | | | | | | |
| C: | 63 | Corey Linsley | 62 | Lucas Patrick | | | | | | |
| RG: | 62 | Lucas Patrick | <u>76</u> | Jon Runyan | | | | | | |
| RT: | 77 | Billy Turner | 71 | Rick Wagner | | | | | | |
| TE: | 89 | Marcedes Lewis | 87 | Jace Sternberger | | | | | | |
| TE: | 85 | Robert Tonyan | 45 | John Lovett | | | | | | |
| WR: | 83 | Marquez Valdes-Scantling | 82 | Darrius Shepherd | | | | | | |
| QB: | 12 | Aaron Rodgers | 8 | Tim Boyle | <u>10</u> | <u>Jordan Love</u> | | | | |
| RB: | 33 | Aaron Jones | 30 | Jamaal Williams | 32 | Tyler Ervin | | | | |
| | | | | | <u>28</u> | AJ Dillon | | | | |
| | DEFENSE | | | | | | | | | |
| DF: | 94 | Dean Lowry | 90 | Montravius Adams | | | | | | |

| DE: | 94 | Dean Lowry | 90 | Montravius Adams | | |
|------|-----------|-----------------|----|------------------|-----------|-----------------|
| NT: | 97 | Kenny Clark | 93 | Billy Winn | | |
| DE: | 96 | Kingsley Keke | 95 | Tyler Lancaster | | |
| OLB: | 91 | Preston Smith | 56 | Randy Ramsey | <u>53</u> | Jonathan Garvin |
| ILB: | <u>51</u> | Krys Barnes | 44 | Ty Summers | 57 | James Burgess |
| ILB: | <u>54</u> | Kamal Martin | 42 | Oren Burks | | |
| OLB: | 55 | Za'Darius Smith | 52 | Rashan Gary | | |
| CB: | 23 | Jaire Alexander | 39 | Chandon Sullivan | 29 | Ka'dar Hollman |
| CB: | 20 | Kevin King | 37 | Josh Jackson | | |
| S: | 31 | Adrian Amos | 25 | Will Redmond | <u>36</u> | Vernon Scott |
| S: | 26 | Darnell Savage | 24 | Raven Greene | | |

SPECIAL TEAMS

| K: | 2 | Mason Crosby | | | | |
|-----|----|--------------|----|------------------|----|------------------|
| P: | 6 | JK Scott | | | | |
| H: | 6 | JK Scott | | | | |
| PR: | 32 | Tyler Ervin | 82 | Darrius Shepherd | 37 | Josh Jackson |
| KR: | 32 | Tyler Ervin | 82 | Darrius Shepherd | 39 | Chandon Sullivan |

COACH LOCATIONS AT LAMBEAU FIELD

- ▶ Coaches' Box: Butch Barry (senior analyst), Luke Butkus (assistant offensive line), Wendel Davis (defensive quality control), Ryan Downard (assistant defensive backs), Nathaniel Hackett (offensive coordinator), Kevin Koger (offensive quality control), Connor Lewis (offensive quality control), Christian Parker (defensive quality control) and Rayna Stewart (special teams quality control).
- ► Sideline: Maurice Drayton (assistant special teams), Luke Getsy (quarterbacks/passing game coordinator), Jerry Gray (defensive backs), Ruvell Martin (coaching assistant - minority fellowship), Shawn Mennenga (special teams coordinator), Jerry Montgomery (defensive line), Kirk Olivadotti (inside linebackers), Justin Outten (tight ends), Mike Pettine (defensive coordinator), Ben Sirmans (running backs), Mike Smith (outside linebackers), Adam Stenavich (offensive line) and Jason Vrable (wide receivers).

*Locations may vary in away stadiums

43 Hunter Bradley ## Rookies are underlined ##

LS:

GAME-BY-GAME STARTERS

| _ | | | | | | | | | | | | | |
|-------|------------------|---------------------|----------|--------------|------------|-------------|------------|------------|------------|---------------------|------------|-------------|-------------|
| | | | | | 21 | 020 REGULAR | | | | | | | |
| | | | | | | OFFENS | E | | | | | | |
| DATE | OPPONENT | WR | TE | LT | LG | C | RG | RT | TE | WR | QB | RB | RB |
| 9/13 | at Minnesota | D. Adams | M. Lewis | D. Bakhtiari | L. Patrick | C. Linsley | L. Taylor | E. Jenkins | J. Deguara | A. Lazard | A. Rodgers | A. Jones | |
| 9/20 | Detroit | D. Adams | M. Lewis | D. Bakhtiari | E. Jenkins | C. Linsley | L. Patrick | R. Wagner | R. Tonyan | A. Lazard | A. Rodgers | A. Jones | |
| 9/27 | at New Orleans | M. Valdes-Scantling | M. Lewis | D. Bakhtiari | E. Jenkins | C. Linsley | L. Patrick | B. Turner | R. Tonyan | A. Lazard | A. Rodgers | A. Jones | |
| 10/5 | Atlanta | M. Taylor | | D. Bakhtiari | E. Jenkins | C. Linsley | L. Patrick | B. Turner | R. Tonyan | M. Valdes-Scantling | A. Rodgers | A. Jones | J. Williams |
| 10/18 | at Tampa Bay | D. Adams | M. Lewis | D. Bakhtiari | E. Jenkins | C. Linsley | L. Patrick | B. Turner | R. Tonyan | M. Valdes-Scantling | A. Rodgers | A. Jones | |
| 10/25 | at Houston | D. Adams | M. Lewis | B. Turner | E. Jenkins | C. Linsley | L. Patrick | R. Wagner | R. Tonyan | M. Valdes-Scantling | A. Rodgers | J. Williams | |
| 11/1 | Minnesota | | | | | | | | | | | | |
| 11/5 | at San Francisco | | | | | | | | | | | | |
| 11/15 | Jacksonville | | | | | | | | | | | | |
| 11/22 | at Indianapolis | | | | | | | | | | | | |
| 11/29 | Chicago | | | | | | | | | | | | |
| 12/6 | Philadelphia | | | | | | | | | | | | |
| 12/13 | at Detroit | | | | | | | | | | | | |
| 12/20 | Carolina | | | | | | | | | | | | |
| 12/27 | Tennessee | | | | | | | | | | | | |
| 1/3 | at Chicago | | | | | | | | | | | | |

| | | | | | | | ULAR SEASO FENSE | N | | | | | | |
|-------|------------------|----------|--------------|---------|---------|----------|---------------------|------------|----------|--------------|------------|-------------|---------|------------|
| DATE | OPPONENT | DE | NT | DE | OLB | OLB | ILB | ILB | OLB | CB | CB | CB | S | S |
| 9/13 | at Minnesota | D. Lowry | K. Clark | K. Keke | | P. Smith | C. Kirksey | K. Barnes | Z. Smith | J. Alexander | K. King | | A. Amos | D. Savage |
| 9/20 | Detroit | D. Lowry | T. Lancaster | K. Keke | | P. Smith | C. Kirksey | | Z. Smith | J. Alexander | K. King | C. Sullivan | A. Amos | D. Savage |
| 9/27 | at New Orleans | D. Lowry | T. Lancaster | | R. Gary | P. Smith | C. Kirksey | K. Barnes | Z. Smith | J. Alexander | K. King | | A. Amos | D. Savage |
| 10/5 | Atlanta | D. Lowry | T. Lancaster | K. Keke | | P. Smith | K. Barnes | T. Summers | Z. Smith | J. Alexander | K. King | | A. Amos | D. Savage |
| 10/18 | at Tampa Bay | D. Lowry | K. Clark | K. Keke | | P. Smith | K. Barnes | | Z. Smith | J. Alexander | J. Jackson | C. Sullivan | A. Amos | D. Savage |
| 10/25 | at Houston | D. Lowry | K. Clark | | | P. Smith | K. Barnes | K. Martin | Z. Smith | J. Alexander | J. Jackson | C. Sullivan | A. Amos | W. Redmond |
| 11/1 | Minnesota | | | | | | | | | | | | | |
| 11/5 | at San Francisco | | - | | | | - | | | | | | | |
| 11/15 | Jacksonville | | | | | | | | | | | | | |
| 11/22 | at Indianapolis | | | | | | | | | | | | | |
| 11/29 | Chicago | | | | | | | | | | | | | |
| 12/6 | Philadelphia | | | | | | | | | | | | | |
| 12/13 | at Detroit | | | | | | | | | | | | | |
| 12/20 | Carolina | | | | | | | | | | | | | |
| 12/27 | Tennessee | | | | | | | | | | | | | |
| 1/3 | at Chicago | | | | | | | | | | | | | |

Rookies underlined.

PLAYER PARTICIPATION

| | | | | | | Mark Vis | • | | | | | | 20 | | | | | | | |
|--------------------------------------|---------------|---------------|------------------|-----------|------------------|-------------|--------|--------|----------------|-----------------|---------|---------------|-------|-------|-------|-------|----|----|-----|----|
| | @ MIN | DET | @ NO | ATL 2 | 020 REGU @ TB | LAR SEAS | ON GRE | EN BAY | PACKERS JAX | PLAYER @ IND | PARTICI | PATION PHI | @ DET | CAR | TEN | @ CHI | | | | |
| PLAYERS | 9/13 | 9/20 | 9/27 | 10/5 | 10/18 | 10/25 | 11/1 | 11/5 | 11/15 | 11/22 | 11/29 | 12/6 | 12/13 | 12/20 | 12/27 | 1/3 | GP | GS | DNP | IN |
| Adams, Davante | WR | WR | GXGI | GXGI | WR | WR | - | - | - | - | - | - | - | - | - | - | 4 | 4 | 0 | 2 |
| Adams, Montravius | GXGI | Р | Р | Р | Р | P | - | - | - | - | - | - | - | - | - | - | 5 | 0 | 0 | 1 |
| Alexander, Jaire | CB | CB | CB | CB | CB | CB | - | - | - | - | - | - | - | - | - | - | 6 | 6 | 0 | 0 |
| Amos, Adrian | S | 8 | 8 | S | S | S | - | - | - | - | - | - | - | - | - | - | 6 | 6 | 0 | 0 |
| Bakhtiari, David | LT ILB | LT P | LT ILB | LT ILB | LT ILB | GXGI ILB | - | - | - | - | - | - | - | - | - | - | 5 | 5 | 0 | 0 |
| Barnes, Krys | PS | PS | PS | P | PS | PS | - | - | - | - | - | - | - | - | - | - | 6 | 0 | 0 | 0 |
| Begelton, Reggie Black, Henry | PS | PS | PS | PS | PS | P | - | - | - | - | - | - | - | - | - | - | 1 | 0 | 0 | 0 |
| Boyle, Tim | P | P | X | P | P | P | - | - | - | - | - | - | | - | - | - | 5 | 0 | 1 | 0 |
| Braden, Ben | ۸ | ۸ | ۸ | ٨ | ^ | X | - | - | - | - | - | - | - | - | - | - | 0 | 0 | 1 | 0 |
| Bradley, Hunter | P | P | P | Р | P | P | - | - | - | - | - | - | | - | - | - | 6 | 0 | 0 | 0 |
| Burks, Oren | P | P | P | P | P | P | - | - | - | - | - | - | - | - | - | - | 6 | 0 | 0 | 0 |
| Clark, Kenny | NT | GXGI | GXGI | GXGI | NT | NT | - | - | - | - | - | - | - | - | - | - | 3 | 3 | 0 | 3 |
| Crosby, Mason | P | P | P | P | P | P | - | - | - | - | - | - | - | - | - | - | 6 | 0 | 0 | 0 |
| Dafney, Dominique | ^ | ۸ ۸ | ۸ ۸ | ^ | PS | PS | - | - | - | - | - | - | - | - | - | - | 0 | 0 | 0 | 0 |
| Deguara, Josiah | TE P | <i>GXGI</i> P | <i>GXGI</i> P | P P | IR P | IR P | - | - | - | - | - | - | - | - | - | - | 6 | 0 | 0 | 0 |
| Dillon, AJ Ento, Kabion | IR | IR | IR | IR | IR | IR | - | - | - | - | - | - | - | - | - | - | 0 | 0 | 0 | 0 |
| Ervin, Tyler | P | P | P | P | GXGI | GXGI | - | - | - | - | - | - | | - | - | - | 4 | 0 | 0 | 2 |
| Galeai, Tipa | P | PS | PS | PS | PS | PS | - | - | - | - | - | - | - | - | - | - | 1 | 0 | 0 | 0 |
| Garvin, Jonathan | P | P | P | Р | P | P | - | - | - | - | - | - | - | - | - | - | 6 | 0 | 0 | 0 |
| Gary, Rashan | Р | P | OLB | GXGI | P | Р | - | - | - | - | - | - | - | - | - | - | 5 | 1 | 0 | 1 |
| Greene, Raven | GXGI | P | P | P | P | P | - | - | - | - | - | - | - | - | - | - | 5 | 0 | 0 | 1 |
| Griffin-Stewart, N. | ۸ | ۸ | PS | PS | PS | PS | - | - | - | - | - | - | - | - | - | - | 0 | 0 | 0 | 0 |
| Hanson, Jake | PS | PS | PS | PS | PSIR | PSIR | - | - | - | - | - | - | - | - | - | - | 0 | 0 | 0 | 0 |
| Harris, De'Jon | PS | PS | PS | P | PS | PS | - | - | - | - | - | - | • | - | - | - | 1 | 0 | 0 | 0 |
| Hollman, Ka'dar | P P | P P | P P | P P | P CB | P CB | - | - | - | - | - | - | - | - | - | - | 6 | 0 | 0 | 0 |
| Jackson, Josh Jenkins, Elgton | RT | LG | LG | LG | LG | LG | - | - | - | - | - | - | - | - | - | - | 6 | 6 | 0 | 0 |
| Johnson, Zack | PS | PS | PS | PS | PS | PS | - | - | - | - | - | - | - | - | - | - | 0 | 0 | 0 | 0 |
| Jones, Aaron | RB | RB | RB | RB | RB | GXGI | - | - | - | - | - | - | | - | - | - | 5 | 5 | 0 | 1 |
| Keke, Kingsley | DE | DE | P | DE | DE | Р | - | - | - | - | - | - | - | - | - | - | 6 | 4 | 0 | 0 |
| King, Kevin | CB | CB | CB | CB | GXGI | GXGI | - | - | - | - | - | - | | - | - | - | 4 | 4 | 0 | 2 |
| Kirksey, Christian | ILB | ILB | ILB | IR | IR | IR | - | - | - | - | - | - | - | - | - | - | 3 | 3 | 0 | 0 |
| Lancaster, Tyler | P | NT | NT | NT | P | GXGI | - | - | - | - | - | - | - | - | - | - | 5 | 3 | 0 | 1 |
| Lazard, Allen | WR | WR | WR | IR | IR | IR | - | - | - | - | - | - | - | - | - | - | 3 | 3 | 0 | 0 |
| Lewis, Marcedes | TE | TE | TE | GXGI | TE | TE | - | - | - | - | - | - | - | - | - | - | 5 | 5 | 0 | 1 |
| Linsley, Corey | C | C N | C N | C | C N | C | - | - | - | - | - | - | - | - | - | - | 6 | 6 | 0 | 6 |
| Love, Jordan Lovett, John | P | P | P | P | P | P | - | - | - | - | - | - | - | - | - | - | 6 | 0 | 0 | 0 |
| Lowry, Dean | DE | DE | DE | DE | DE | DE | - | - | - | - | - | - | | - | - | - | 6 | 6 | 0 | 0 |
| Martin, Kamal | IR | IR | IR | IR | IR | ILB | - | - | - | - | - | - | - | - | - | - | 1 | 1 | 0 | 0 |
| Nickerson, Parry | N | N | N | N | Р | IR | - | - | - | - | - | - | | - | - | - | 1 | 0 | 0 | 4 |
| Nijman, Yosh | P | Р | Р | Р | Р | P | - | - | - | - | - | - | - | - | - | - | 6 | 0 | 0 | 0 |
| Patrick, Lucas | LG | RG | RG | RG | RG | RG | - | - | - | - | - | - | | - | - | - | 6 | 6 | 0 | 0 |
| Pope, Ryan | ^ | PS | PS | PS | PS | PS | - | - | - | - | - | - | - | - | - | - | 0 | 0 | 0 | 0 |
| Previlon, Willington | PS | X | PS | PS P | PS P | PS P | - | - | - | - | - | - | - | - | - | - | 0 | 0 | 1 | 0 |
| Ramsey, Randy | <i>GXGI</i> P | <i>GXGI</i> P | <i>GXGI</i> | P | P | S | - | - | - | - | - | - | | - | - | - | 6 | 1 | 0 | 0 |
| Redmond, Will Rodgers, Aaron | QB | QB | QB | QB | QB | QB | - | - | - | - | - | - | - | - | - | - | 6 | 6 | 0 | 0 |
| Runyan, Jon | P | P | P | P | P | P | - | - | - | - | - | - | - | - | - | - | 6 | 0 | 0 | 0 |
| Samuels, Stanford | PS | PS | PS | PS | PS | PS | - | - | - | - | - | - | - | - | - | - | 0 | 0 | 0 | 0 |
| Savage, Darnell | S | S | S | S | S | GXGI | - | - | - | - | - | - | - | - | - | - | 5 | 5 | 0 | 1 |
| Scott, Delontae | PS | PS | PS | PS | PS | PS | - | - | - | - | - | - | - | - | - | - | 0 | 0 | 0 | 0 |
| Scott, JK | Р | Р | Р | Р | Р | P | - | - | - | - | - | - | - | - | - | - | 6 | 0 | 0 | 0 |
| Scott, Vernon | Р | P | Р | Active | Active | Active | - | - | - | - | - | - | - | - | - | - | 9 | 0 | 0 | 0 |
| Shepherd, Darrius | PS | PS | P | P | P | P | - | - | - | - | - | - | - | - | - | - | 4 | 0 | 0 | 0 |
| Smith, Preston | OLB | OLB | OLB | OLB | OLB | OLB | - | - | - | - | - | - | | - | - | - | 6 | 6 | 0 | 0 |
| Smith, Za'Darius St. Brown, E. | OLB GXGI | OLB IR | OLB IR | OLB IR | OLB P | OLB P | - | - | - | - | - | - | - | - | - | - | 6 | 6 | 0 | 0 |
| St. Brown, E. Stepaniak, Simon | R/NFIN | R/NFIN | R/NFIN | R/NFIN | R/NFIN | R/NFIN | | | | | | | | | | | 0 | 0 | 0 | 0 |
| Sternberger, Jace | P | P | P | P | P | P | - | - | - | - | - | - | - | - | - | - | 6 | 0 | 0 | 0 |
| Sullivan, Chandon | P | CB | P | P | СВ | СВ | - | - | - | - | - | - | - | - | - | - | 6 | 3 | 0 | 0 |
| Summers, Ty | Р | Р | Р | ILB | Р | Р | - | - | - | - | - | - | - | - | - | - | 6 | 1 | 0 | 0 |
| Taylor, Lane | RG | GXGI | IR | IR | IR | IR | - | - | - | - | - | - | - | - | - | - | 1 | 1 | 0 | 1 |
| Taylor, Malik | Р | Р | Р | WR | Р | P | - | - | - | - | - | - | - | - | - | - | 6 | 1 | 0 | 0 |
| Taylor, Patrick | R/NFIN | R/NFIN | R/NFIN | R/NFIN | R/NFIN | R/NFIN | - | - | - | - | - | - | - | - | - | - | 0 | 0 | 0 | 0 |
| Tonyan, Robert | P | TE | TE | TE | TE | TE | - | - | - | - | - | - | - | - | - | - | 6 | 5 | 0 | 0 |
| Turner, Billy | <i>GXGI</i> | X P | RT WR | RT WR | RT WR | LT WR | - | - | - | - | - | - | - | - | - | - | 4 | 4 | 0 | 0 |
| Valdes-Scantling, M. Wagner, Rick | P | RT | P | P | P | RT | - | - | - | - | - | - | - | | - | - | 6 | 2 | 0 | 0 |
| Williams, Dexter | PS | PS | PS | PS | PS | P | - | - | - | - | - | - | - | - | - | - | 1 | 0 | 0 | 0 |
| Williams, Jamaal | P | P | P | RB | P | RB | - | - | - | - | - | - | - | - | - | - | 6 | 2 | 0 | 0 |
| Winfree, Juwann | ۸ | ٨ | ۸ | ٨ | PS | PS | - | - | - | - | - | - | - | - | - | - | 0 | 0 | 0 | 0 |
| | Α | PS | Р | Р | PS | Р | - | - | - | - | - | - | - | - | - | - | 3 | 0 | 0 | 0 |
| Winn, Billy | | | | | | | | | | | | | | | | | | | | |

CAPS=Starter, GXGI=Game Inactive/Injury, P=Player was a substitution, N=On Inactive List, X=Did Not Play (Non-injury), IR=Injured Reserve, NOT=Not on Roster, PS=Practice Squad, R/NFIN=Reserve/NFIN, PSIR=Practice Squad/Injured Reserve, ^=With Other Team

WEEKLY INACTIVES

| 9/13 | at | Minnesota: | M. Adams, R. Greene, J. Love, P. Nickerson, R. Ramsey, E. St. Brown, B. Turner |
|----------------|-------|-------------------|--|
| 9/20 | | Detroit: | K. Clark, J. Deguara, J. Love, P. Nickerson, R. Ramsey, L. Taylor |
| 9/27 | at | New Orleans: | D. Adams, K. Clark, J. Deguara, J. Love, P. Nickerson, R. Ramsey |
| 10/5 | | Atlanta: | D. Adams, K. Clark, R. Gary, J. Love, M. Lewis, P. Nickerson |
| 10/18 | at | Tampa Bay: | T. Ervin, K. King, J. Love |
| 10/25 | at | Houston: | D. Bakhtiari, T. Ervin, A. Jones, K. King, T. Lancaster, J. Love, D. Savage |
| 11/1 | | Minnesota: | |
| 11/5 | at | San Francisco: | |
| 11/15 | | Jacksonville: | |
| 11/22 | at | Indianapolis: | |
| 11/29 | | Chicago: | |
| 12/6 | | Philadelphia: | |
| 12/13 | at | Detroit: | |
| 12/19 or 12/20 | | Carolina: | |
| 12/27 | | Tennessee: | |
| 1/3/21 | at | Chicago: | |
| SEASON TO | TALS: | D. Adams. (2). M. | Adams (1), D. Bakhtiari (1), K. Clark (3), J. Deguara (2), T. Frvin (2), B. C |

SEASON TOTALS: D. Adams, (2), M. Adams (1), D. Bakhtiari (1), K. Clark (3), J. Deguara (2), T. Ervin (2), R. Gary (1), R. Greene (1), A. Jones (1), K. King (2), T. Lancaster (1), M. Lewis (1), J. Love (6), P. Nickerson (4), R. Ramsey (3), D. Savage (1), E. St. Brown (1), L. Taylor (1), B. Turner (1)

20



Supplemental Stats



TEAM STATS

GREEN BAY PACKERS / REGULAR SEASON WEEK 7 / THROUGH SUNDAY, OCTOBER 25, 2020

| WONE LOCK | | | | | | BESTT. | AEL ELLE | 100 | ABSEC) | RUSH | NG | | NO. | W | DS | AVG | | LONG | | TD |
|-------------------------------|----------|----------|-------------|-------|---------|--------|----------|------|--------|----------|----------|---------|-----------|-------------|----------|---------|---------|----------|------|-----|
| WON 5, LOST 1 | | | | | | MATTL | AFLEUR | (b G | AWIES) | A. Jon | | | NO. 75 | 3 | | 5.2 | | 75t | | 5 |
| 09/13 W 43-34 | | Minnes | ota | | | | | | | J. Will | | | 52 | | 19 | 4.2 | | 25 | | 1 |
| 09/20 W 42-2 | | troit | | | | | | | | A. Dille | | | 18 | 7 | | 4.2 | | 20 | | 0 |
| 09/27 W 37-30 |) at | New O | rleans | | | | | | | | | | 8 | | 5 | 5.6 | | | | |
| 10/05 W 30-16 | Atl | anta | | | | | | | | A. Roo | | | 4 | | 3 | 10.8 | | 13 21 | | 0 |
| 10/18 L 10-38 | at | Tampa | Bay | | 15,540 | | | | | T. Ervi | | | | | | | | | | 0 |
| 10/25 W 35-20 | | Housto | | | 12,618 | | | | | A. Laz | | | 2 | | 7 | 8.5 | | 19 | | 0 |
| | | | | | TIOTIOO | | | | | | des-Scai | itling | 1 | | 9 | 9.0 | | 9 | | 0 |
| | | 202 | U IEA | WISTA | TISTICS | | | | | T. Boy | le | | 7 | | 5 | -0.7 | | 0 | | 0 |
| | | | | | | | GB | (| IPP. | TEAM | | | 167 | | 93 | 4.7 | | 75t | | 6 |
| FIRST DOWNS | | | | | | | 138 | | 130 | OPP0 | NENTS | | 145 | 6 | 60 | 4.6 | | 49 | | 7 |
| Rush | | | | | | | 39 | | 44 | RECEI | VING | | TAR | NO. | YD | 9 | AVG | LONG | | TD |
| Passi | ng | | | | | | 85 | | 75 | D. Ada | | | 46 | 36 | 44 | | 12.5 | 45t | 1 | 4 |
| Pena | ty | | | | | | 14 | | 11 | A. Jon | | | 28 | 18 | 16 | | 8.9 | 30 | | 2 |
| | Down- | | | | | | 37/74 | | 8/67 | R. Ton | | | 20 | 18 | 23 | | 12.8 | 31 | | 5 |
| Third | Down | Efficier | ıcy | | | | 50.0% | 41 | .8% | | | | 19 | 17 | 15 | | 9.2 | 29 | | |
| Fourt | h Dowr | n-Made | /Att | | | | 4/7 | | 3/8 | J. Will | | | | | | | | | | 0 |
| Fourt | h Dowr | Efficie | ency | | | | 57.1% | 37 | .5% | | des-Scai | itiing | 34 | 15 | 24 | | 16.1 | 45t | | 1 |
| TOTAL NET YARDS | | | | | | | 2,362 | 2 | 102 | A. Laz | | | 17 | 13 | 25 | | 19.5 | 72 | | 2 |
| Avg. | Per Gar | ne | | | | | 393.7 | 3 | 50.3 | T. Ervi | | | 6 | 5 | 26 | | 5.2 | 8 | | 0 |
| Total | | | | | | | 383 | | 360 | | nberger | | 6 | 4 | 39 | | 9.8 | 23 | | 1 |
| | Per Pla | v | | | | | 6.2 | | 5.8 | M. Lev | | | 8 | 3 | 31 | | 10.3 | 18t | | 1 |
| NET YARDS RUSHII | | , | | | | | 793 | | 660 | D. She | pherd | | 6 | 3 | 37 | | 12.3 | 19 | | 0 |
| | Per Gai | me | | | | | 132.2 | | 10.0 | M. Tay | | | 4 | 3 | 26 | | 8.7 | 20 | | 1 |
| | Rushe | | | | | | 167 | | 145 | J. Deg | uara | | 2 | 1 | 12 | 2 | 12.0 | 12 | | 0 |
| | | | | | | | | | | A. Roc | | | 1 | 1 | -6 | 6 | -6.0 | -6 | | 0 |
| | Per Ru: | SIÍ | | | | | 4.7 | _ | 4.6 | E. St. I | | | 2 | 0 | 0 | | 0.0 | 0 | | 0 |
| NET YARDS PASSIN | | | | | | | 1,569 | | 442 | TEAM | | | 199 | 137 | 1,6 | 57 | 12.1 | 72 | | 17 |
| | Per Gai | | | | | | 261.5 | | 40.3 | OPPO | IENTS | | 194 | 142 | 1,5 | | 10.9 | 52t | | 11 |
| | d/Yard | | | | | | 8/88 | | 109 | | | | | | .,0 | ٠. | | 021 | | |
| | Yards | | | | | | 1,657 | | 551 | INTER | CEPTION | S | NO. | YI | DS | AVG | | LONG | | TD |
| | pts/Co | | ons | | | 2 | 08/137 | | 142 | C. Sull | ivan | | 1 | | 7 | 7.0 | | 7t | | - 1 |
| | f Com | | | | | | 65.9% | 71 | .0% | J. Alex | ander | | 1 | - | 4 | -4.0 | | -4 | | 0 |
| | ntercep | ted | | | | | 2 | | 2 | TEAM | | | 2 | | 3 | 1.5 | | 7t | | - 1 |
| PUNTS/AVERAGE | | | | | | | 18/45.5 | | 14.8 | OPPOI | VENTS | | 2 | 6 | 9 | 34.5 | | 37 | | - 1 |
| | unting | Averag | e | | | | 38.7 | | 42.8 | | | | | | | | | | | |
| PUNT RETURN/AVG | | | | | | | 5/4.6 | 7 | /9.0 | FUMB | | | FUM | | LST | FF | | REC | | TD |
| KICKOFF RETURN/A | VG. | | | | | | 9/19.1 | 9/ | 25.3 | T. Boy | le | | 1 | | 0 | 0 | | 1 | | 0 |
| INTERCEPTION RET | URN/A | VG. | | | | | 2/1.5 | 2/ | 34.5 | A. Jon | es | | 1 | | 0 | 0 | | 0 | | 0 |
| PENALTIES/YARDS | | | | | | | 30/279 | 29 | 251 | TEAM | | | 2 | | 0 | 0 | | 1 | | 0 |
| FUMBLES/BALL LOS | T. | | | | | | 2/0 | | 5/2 | OPPOI | NENTS | | 6 | | 2 | 0 | | 1 | | 0 |
| TOUCHDOWNS | | | | | | | 24 | | 19 | | | | | | | | | | | |
| Rush | ina | | | | | | 6 | | 7 | PUNTI | | | NO. | YDS | AVG | NET | TB | IN | LG | В |
| Passi | | | | | | | 17 | | 11 | J. Sco | t | | 18 | 819 | 45.5 | 38.7 | 1 | 7 | 62 | 1 |
| Retu | | | | | | | 1 | | 1 | TEAM | | | 18 | 819 | 45.5 | 38.7 | 1 | 7 | 62 | 1 |
| EXTRA POINTS/ATT | | | | | | | 22/23 | | 5/16 | OPPO | NENTS | | 22 | 985 | 44.8 | 42.8 | - 1 | 6 | 67 | 0 |
| TWO POINT CONVE | | | | | | | | - 1 | | DUNT | DETUDA | 0 | DET | | VD | • | **** | | | TD |
| | | AII. | | | | | 1/1 | | 3/3 | | RETURN | 8 | RET | FC 7 | YD | | AVG | LONG | i | TD |
| FIELD GOALS/ATTE | | | | | | | 9/9 | | B/10 | T. Ervi | | | 3 | | 11 | | 3.7 | 11 | | 0 |
| AVG. TIME OF POSS | F22IO | N | | | | | 32:59 | 2 | 7:01 | D. She | | | 1 | 4 | 6 | | 6.0 | 6 | | 0 |
| SCORE BY PERIODS | | Q1 | | Q2 | Q3 | Q4 | | TC | PTS | J. Jack | son | | 1 | 0 | 6 | | 6.0 | 6 | | 0 |
| TEAM | | 33 | | 70 | 52 | 42 | | 0 | 197 | TEAM | | | 5 | 11 | 23 | | 4.6 | 11 | | 0 |
| OPPONENTS | | 28 | | 44 | 33 | 54 | | 0 | 159 | OPPO | NENTS | | 7 | 2 | 63 | | 9.0 | 14 | | 0 |
| | | | | | | | | | | KICKO | FF RETU | RNS | NO. | 371 | DS | AVG | | LONG | | TD |
| SCORING | TD | RU | PA | RT | K-PAT | FG | 2PT | S | PTS | T. Ervi | | 11140 | NU. 7 | | 36 | 19.4 | | 34 | | 0 |
| M. Crosby | 0 | 0 | 0 | 0 | 22/23 | 9/9 | 0 | 0 | 49 | | | | 2 | 3 | | 18.0 | | 19 | | 0 |
| A. Jones | 7 | 5 | 2 | 0 | 0/0 | 0/0 | 0 | 0 | 42 | D. She | pnera | | | | | | | | | |
| R. Tonyan | 5 | 0 | 5 | 0 | 0/0 | 0/0 | 0 | 0 | 30 | TEAM | | | 9 | 1 | | 19.1 | | 34 | | 0 |
| D. Adams | 4 | 0 | 4 | 0 | 0/0 | 0/0 | 0 | 0 | 24 | OPP0 | NENTS | | 9 | 2 | 28 | 25.3 | | 38 | | 0 |
| A. Lazard | 2 | 0 | 2 | 0 | 0/0 | 0/0 | 0 | 0 | 12 | FIELD. | GOALS | | 1-19 | 20 | -29 | 30-3 | 0 | 40-49 | | 50+ |
| J. Williams | 1 | 1 | 0 | ō | 0/0 | 0/0 | 1 | ō | 8 | M. Cro | | | 0/0 | | /0 | 4/4 | J | 4/4 | | 1/1 |
| M. Lewis | 1 | 0 | 1 | 0 | 0/0 | 0/0 | ò | ō | 6 | | SUY | | 0/0 | | /0 | 4/4 | | 4/4 | | |
| J. Sternberger | 1 | 0 | 1 | ō | 0/0 | 0/0 | 0 | Ö | 6 | TEAM | IFNES | | | | | | | | | 1/1 |
| C. Sullivan | 1 | 0 | ò | 1 | 0/0 | 0/0 | 0 | 0 | 6 | OPPO | NENTS | | 0/0 | 2 | /2 | 4/4 | | 1/2 | | 1/2 |
| | 1 | 0 | 1 | 0 | 0/0 | 0/0 | 0 | 0 | 6 | M. Cro | shv: (31 | G. 43G) | (43G, 35 | G) (52G, | 33G. 49 | 9G) (48 | G) (39 | G) (-) | | |
| M. Taylor | 1 | 0 | 1 | 0 | | | 0 | 0 | | OPP: (| 35G) (57 | WR) (45 | G, 35G. | 34G) (23 | 3G) (500 | G) (41V | /L, 380 | i, 29G) | | |
| M. Valdes-Scantling | | | | | 0/0 | 0/0 | | | 6 | | ., ,- | , , | , , | -, (- | , , | , , | , | , | | |
| J. Alexander | 0 | 0 | 0 | 0 | 0/0 | 0/0 | 0 | 1 | 2 | | | | | | | | | | | |
| TEAM | 24 | | 17 | 1 | 22/23 | 9/9 | 1 | 1 | 197 | | | | | | | | | | | |
| OPPONENTS | 19 | | 11 000 2 | 1 | 15/16 | 8/10 | 3 | 0 | 159 | | | | | | | | | | | |
| 2-Pt Conv: J. Willian PASSING | iə I, II | n 1-1, | UFF 3 | -ن | ATT | CMP | YDS | | CMP% | YDS/ATT | TD | TD% | INT | INT% | LON | ig s | ACK/ | LOST | RAT | ING |
| A. Rodgers | | | | | 208 | 137 | 1,65 | | 65.9 | 8.0 | 17 | 8.2 | 2 | 1.0 | 72 | | 7/ | 77 | 113 | |
| T. Boyle | | | | | 0 | 0 | 0,00 | | | | 0 | | 0 | | | | 1/ | 11 | - 11 | |
| TEAM | | | | | 208 | 137 | 1,65 | 7 | 65.9 | 8.0 | 17 | 8.2 | 2 | 1.0 | 72 | | 8/ | 88 | 113 | 3 4 |
| | | | | | | | | | | | | | | | | | | | | |
| OPPONENTS | | | | | 200 | 142 | 1,55 | | 71.0 | 7.8 | 11 | 5.5 | 2 | 1.0 | 52 | | 15/ | 109 | 107 | |

DEFENSIVE STATS

| | 2020 R | EGULAR | | | AY PACKERS DEFENSIV WEEK 7) | VE STATS | | | | |
|--------------|--------|--------|-------|-----|--------------------------------|----------|----|----|-----------|----|
| PLAYER | SOLO | ASST. | TOTAL | TFL | SACKS/YDS. | QBH | FR | FF | INT./YDS. | PD |
| K. Barnes | 23 | 18 | 41 | 3 | 1.0/5.0 | 1 | 0 | 0 | 0/0 | 0 |
| C. Kirksey | 19 | 8 | 27 | 0 | 0.0/0.0 | 0 | 0 | 0 | 0/0 | 0 |
| D. Savage | 18 | 9 | 27 | 1 | 0.0/0.0 | 0 | 0 | 0 | 0/0 | 1 |
| A. Amos | 16 | 7 | 23 | 1 | 1.0/12.0 | 2 | 1 | 0 | 0/0 | 1 |
| T. Summers | 16 | 6 | 22 | 0 | 0.0/0.0 | 0 | 0 | 0 | 0/0 | 0 |
| J. Alexander | 16 | 4 | 20 | 2 | 1.0/4.0 | 1 | 0 | 0 | 1/-4 | 3 |
| Z. Smith | 14 | 6 | 20 | 7 | 6.0/48.0 | 11 | 1 | 1 | 0/0 | 0 |
| R. Greene | 13 | 6 | 19 | 1 | 1.0/11.0 | 1 | 0 | 0 | 0/0 | 2 |
| W. Redmond | 11 | 6 | 17 | 0 | 0.0/0.0 | 2 | 0 | 0 | 0/0 | 1 |
| K. King | 12 | 4 | 16 | 0 | 0.0/0.0 | 0 | 0 | 0 | 0/0 | 0 |
| K. Keke | 7 | 7 | 14 | 1 | 2.0/13.0 | 2 | 0 | 1 | 0/0 | 1 |
| J. Jackson | 11 | 1 | 12 | 1 | 0.0/0.0 | 0 | 0 | 0 | 0/0 | 1 |
| P. Smith | 8 | 4 | 12 | 1 | 0.5/2.5 | 2 | 0 | 0 | 0/0 | 0 |
| C. Sullivan | 8 | 4 | 12 | 0 | 0.0/0.0 | 0 | 0 | 0 | 1/7 | 3 |
| D. Lowry | 2 | 8 | 10 | 0 | 0.0/0.0 | 0 | 0 | 0 | 0/0 | 0 |
| R. Gary | 4 | 5 | 9 | 1 | 1.5/12.5 | 5 | 0 | 0 | 0/0 | 0 |
| M. Adams | 3 | 5 | 8 | 1 | 0.0/0.0 | 0 | 0 | 0 | 0/0 | 0 |
| K. Clark | 4 | 3 | 7 | 0 | 0.0/0.0 | 0 | 0 | 0 | 0/0 | 0 |
| K. Martin | 6 | 0 | 6 | 1 | 0.0/0.0 | 0 | 0 | 0 | 0/0 | 0 |
| T. Lancaster | 1 | 5 | 6 | 0 | 0.0/0.0 | 0 | 0 | 0 | 0/0 | 0 |
| O. Burks | 4 | 1 | 5 | 0 | 0.0/0.0 | 0 | 0 | 1 | 0/0 | 0 |
| J. Garvin | 2 | 2 | 4 | 0 | 0.0/0.0 | 0 | 0 | 0 | 0/0 | 0 |
| V. Scott | 3 | 0 | 3 | 2 | 1.0/1.0 | 1 | 0 | 0 | 0/0 | 0 |
| B. Winn | 1 | 2 | 3 | 0 | 0.0/0.0 | 0 | 0 | 0 | 0/0 | 1 |
| H. Black | 2 | 0 | 2 | 0 | 0.0/0.0 | 0 | 0 | 1 | 0/0 | 0 |
| K. Hollman | 2 | 0 | 2 | 0 | 0.0/0.0 | 0 | 0 | 0 | 0/0 | 2 |
| TOTALS | 226 | 121 | 347 | 23 | 15.0/109.0 | 28 | 2 | 4 | 2/3 | 16 |

DEFENSIVE SCORES

INT (1) (8:37) M.Stafford pass short left intended for D.Amendola INTERCEPTED by C.Sullivan at DET 7. C.Sullivan for 7 yards. vs. DET (09/20/20)

FR (0)

Safety (1) (11:43) K.Cousins sacked in End Zone for -4 yards, SAFETY (J.Alexander). @ MIN (09/13/20)

SPECIAL TEAMS BIG PLAYS

FR (0)

Regular Season defensive and special teams statistics are based on press box statistics.

SPECIAL TEAMS STATS

| | 2020 | REGUI | AR SEASO | N SPECIAL TEA | VIS STATS | | | |
|-----------------|---------|-------|----------|---------------|-------------------|---------|----------|-----------|
| PLAYER | TACKLES | SOLO | ASSISTS | FOR FUMBLES | FUMBLE REC | BLKD FG | BLKD PAT | BLKD PUNT |
| Oren Burks | 3 | 3 | 0 | 1 | 0 | 0 | 0 | 0 |
| Vernon Scott | 3 | 3 | 0 | 0 | 0 | 0 | 0 | 0 |
| Krys Barnes | 2 | 2 | 0 | 0 | 0 | 0 | 0 | 0 |
| Raven Greene | 2 | 1 | 1 | 0 | 0 | 0 | 0 | 0 |
| John Lovett | 2 | 1 | 1 | 0 | 0 | 0 | 0 | 0 |
| Will Redmond | 2 | 1 | 1 | 0 | 0 | 0 | 0 | 0 |
| Ty Summers | 2 | 1 | 1 | 0 | 0 | 0 | 0 | 0 |
| Jamaal Williams | 2 | 2 | 0 | 0 | 0 | 0 | 0 | 0 |
| Hunter Bradley | 1 | 0 | 1 | 0 | 0 | 0 | 0 | 0 |
| Ka'dar Hollman | 1 | 0 | 1 | 0 | 0 | 0 | 0 | 0 |
| Dexter Williams | 1 | 1 | 0 | 0 | 0 | 0 | 0 | 0 |
| 2020 TOTALS | 21 | 15 | 6 | 1 | 0 | 0 | 0 | 0 |
| OPPONENTS | 18 | 10 | 8 | 0 | 1 | 0 | 0 | 1 |

| MINNESOTA 1 | VIKING | S/RI | EGULAI | R SEAS | SON WEE | K 6 / THI | ROUGH | SUN | DAY, OC | TOBER 18, 2020 | | | | | | | |
|------------------|-----------------------|--------|----------|--------|------------|-----------|------------------|-------|-------------|------------------------|-----------|----------|------------|-------------|---------------------|---------|-----|
| WON 1, LOST | 5 | | | | | | | | | RUSHING | NO. | YE | | VG | LONG | | TD |
| 09/13 | L 3 | 4-43 | | Green | n Bay | | | | | D. Cook | 92 | 48 | 39 : | 5.3 | 39t | | 7 |
| 09/20 | L 1 | | | | lianapolis | | | | 2.500 | A. Mattison | 54 | 24 | | 4.5 | 25 | | 1 |
| 09/27 | | 0-31 | | Tenn | | | | | 2,000 | K. Cousins | 11 | 5 | | 5.0 | 16 | | 0 |
| 10/04 | | 1-23 | | at Ho | | | | 11 | 2,102 | M. Boone | 3 | 1 | | 6.0 | 12 | | 0 |
| 10/11 | | 6-27 | | at Se | | | | | _, | A. Thielen | 3 | 1 | | 5.0 | 8 | | 0 |
| 10/18 | L 2 | | | Atlan | | | | | | A. Abdullah | 2 | 7 | | 3.5 | 4 | | 0 |
| | | | 0000 7 | | | • | | | | C. Ham | 2 | 6 | | 3.0 | 4 | | 0 |
| | | | 2020 1 | EAM S | TATISTICS | 8 | | | 100 | TEAM | 167 | 83 | | 5.0 | 39t | | 8 |
| FIRST DOWNS | | | | | | | MIN 133 | |)PP. 140 | OPPONENTS | 186 | 76 | 52 | 1.1 | 29t | | 5 |
| | Rushing | | | | | | 52 | | 48 | RECEIVING | TAR | NO. | YDS | AVG | | G | TD |
| | Passing | | | | | | 69 | | 81 | J. Jefferson | 36 | 28 | 537 | 19.2 | | | 3 |
| | Penalty | | | | | | 12 | | 11 | A. Thielen | 49 | 32 | 415 | 13.0 | | | 7 |
| | Third Do | wn-N | lade/Att | | | | 23/61 | 2 | 4/71 | I. Smith Jr. | 16 | 10 | 133 | 13.3 | | | 0 |
| | Third Do | | | | | | 37.7% | | .8% | K. Rudolph | 14 | 10 | 123 | 12.3 | | | 1 |
| | Fourth D | | | t | | | 4/8 | | 9/11 | B. Johnson | 9 | 5 | 93 | 18.6 | | | 0 |
| | Fourth D | | | | | | 50.0% | | .8% | D. Cook | 16 | 12 | 64 | 5.3 | 15 | | 0 |
| TOTAL NET YA | RDS | | | | | | 2,245 | 2 | ,482 | A. Mattison | 11 | 9 | 61 | 6.8 | 14 | | 0 |
| | Avg. Per | Gam | е | | | | 374.2 | 4 | 13.7 | C. Beebe | 8 | 4 | 31 | 7.8 | 11 | | 0 |
| | Total Pla | ays | | | | | 356 | | 409 | C. Ham | 4 | 1 | 11 6 | 11.0 6.0 |) 11 6 | | 0 |
| | Avg. Per | Play | | | | | 6.3 | | 6.1 | M. Boone | 2 | 1 | 1 | 1.0 | 1 | | |
| NET YARDS RU | | | | | | | 835 | | 762 | A. Abdullah | 1 | 0 | 0 | 0.0 | 0 | | 0 |
| | Avg. Per | | е | | | | 139.2 | | 27.0 | T. Sharpe | 167 | 113 | 1,475 | 13.1 | | | 11 |
| | Total Ru | | | | | | 167 | | 185 | TEAM OPPONENTS | 197 | 144 | 1,787 | 12.4 | | | 14 |
| | Avg. Per | Rush | 1 | | | | 5.0 | | 4.1 | UFFUNENTS | 151 | 144 | 1,707 | 12.4 | . 01 | | 14 |
| NET YARDS PA | | | | | | | 1,410 | | ,720 | INTERCEPTIONS | NO. | YD | OS A | VG | LONG | | TD |
| | Avg. Per | | | | | | 235.0 | | 86.7 | E. Wilson | 2 | 7 | | 3.5 | 7 | | 0 |
| | Sacked/ | | Lost | | | | 14/65 | | 3/67 | H. Smith | 1 | 10 | | 6.0 | 16 | | 0 |
| | Gross Y | | | | | | 1,475 | | ,787 | TEAM | 3 | 2 | | 7.7 | 16 | | 0 |
| | Attempt: | | | • | | | 175/113 64.6% | 211 | 1.2% | OPPONENTS | 10 | 10 | 11 1 | 0.1 | 43 | | 0 |
| | Pct. of C Had Inte | | | | | | 10 | 50 | 3 | FUMBLES | FUM | | LST | FF | REC | | TD |
| PUNTS/AVERA | | псери | eu | | | | 19/44.2 | 17/ | ە 45.0 | K. Cousins | 3 | | 1 | 0 | 0 | | 0 |
| | Net Puni | tina A | verane | | | | 38.4 | | 41.9 | D. Cook | 1 | | 1 | 0 | 0 | | 0 |
| PUNT RETURN | | uiig A | voiago | | | | 4/3.3 | | /8.5 | C. Beebe | 1 | | 0 | 0 | 0 | | ō |
| KICKOFF RETU | | | | | | | 15/22.5 | | 21.6 | K. Rudolph | 0 | | 0 | 0 | 1 | | 0 |
| INTERCEPTION | | | G | | | | 3/7.7 | 10/ | | G. Bradbury | 0 | | 0 | 0 | 1 | | 0 |
| PENALTIES/YA | | , | | | | | 27/206 | | /266 | TEAM | 5 | | 2 | 0 | 2 | | 0 |
| FUMBLES/BAL | L LOST | | | | | | 5/2 | | 9/2 | OPPONENTS | 9 | | 2 | 0 | 2 | | 0 |
| TOUCHDOWNS | 3 | | | | | | 19 | | 19 | PUNTING | NO. | YDS | AVG N | IET T | B IN | LG | В |
| | Rushing | | | | | | 8 | | 5 | B. Colquitt | 19 | 840 | | | 0 4 | 57 | 0 |
| | Passing | | | | | | 11 | | 14 | TEAM | 19 | 840 | | | 0 4 | 57 | 0 |
| | Returns | | | | | | 0 | | 0 | OPPONENTS | 17 | 765 | | | 2 8 | 60 | 0 |
| EXTRA POINTS | | | | | | | 11/11 | 1 | 7/17 | | | | | | | | |
| TWO POINT CO | | | TT. | | | | 6/8 | | 0/2 | PUNT RETURNS | RET | FC | YDS | AVG | LON | 3 | TD |
| FIELD GOALS/ | | | | | | | 6/8 | | 9/19 | C. Beebe | 3 | 3 | 7 | 2.3 | 7 | | 0 |
| AVG. TIME OF | PUSSES | SIUN | | | | | 27:27 | 3 | 2:33 | K. Osborn | 1 | 2 | 6 | 6.0 | 6 | | 0 |
| SCORE BY PER | RIODS | | Q1 | Q2 | Q3 | Q4 | | TC | PTS | TEAM | 4 | 5 4 | 13 110 | 3.3 8.5 | 7 24 | | 0 |
| TEAM | | | 31 | 29 | 27 | 68 | 1 | 0 | 155 | OPPONENTS | 13 | 4 | 110 | 8.5 | 24 | | 0 |
| OPPONENTS | | | 19 | 53 | 67 | 53 | | 0 | 192 | KICKOFF RETURNS | NO. | YD | S A | VG | LONG | | TD |
| SCORING | TD | RU | PA | RT | K-PAT | FG | 2PT | S | PTS | K. Osborn | 7 | 17 | 70 2 | 4.3 | 38 | | 0 |
| D. Cook | 7 | 7 | 0 | 0 | 0/0 | 0/0 | 3 | 0 | 48 | A. Abdullah | 7 | 15 | 7 2 | 2.4 | 29 | | 0 |
| A. Thielen | 7 | Ó | 7 | 0 | 0/0 | 0/0 | 1 | 0 | 44 | C. Ham | 1 | 11 | | 1.0 | 11 | | 0 |
| D. Bailev | ó | ō | ó | 0 | 11/11 | 6/8 | Ö | 0 | 29 | TEAM | 15 | 33 | | 2.5 | 38 | | 0 |
| J. Jefferson | 3 | 0 | 3 | ō | 0/0 | 0/0 | 1 | ō | 20 | OPPONENTS | 8 | 17 | 3 2 | 1.6 | 30 | | 0 |
| A. Mattison | 1 | 1 | Ö | 0 | 0/0 | 0/0 | 0 | 0 | 6 | FIELD GOALS | 1-19 | 20- | .20 2 | 0-39 | 40-49 | | 50+ |
| K. Rudolph | 1 | Ó | 1 | ō | 0/0 | 0/0 | Ō | 0 | 6 | D. Bailey | 0/0 | 1/ | | 2/2 | 2/3 | | 1/2 |
| I. Smith Jr. | 0 | 0 | 0 | 0 | 0/0 | 0/0 | 1 | 0 | 2 | TEAM | 0/0 | 1/ | | 2/2 | 2/3 | | 1/2 |
| TEAM | 19 | 8 | 11 | 0 | 11/11 | 6/8 | 6 | 0 | 155 | OPPONENTS | 0/0 | 4/ | | 6/6 | 4/4 | | 5/5 |
| OPPONENTS | 19 | 5 | 14 | 0 | 17/17 | 19/19 | 0 | 2 | 192 | | | | | | | | 0,0 |
| 2-Pt Conv l . le | offorcon | 1 1 5 | Smith Ir | 1 Δ 7 | hielen 1 | D Cook 2 | K Cour | ine A | TM | D. Bailey: (35G) (21G) | (41G, 49) | WR) (316 | i, 55WR) (| 52G, 46G | i) (-) 5 54G 551 | 2) (500 | 28G |

2-Pt Conv: J. Jefferson 1, I. Smith Jr. 1, A. Thielen 1, D. Cook 3, K. Cousins 0, TM 6-8, OPP 0-2

D. Bailey: (356) (216) (416, 49WH) (316, 55WH) (326, 466) (1) **OPP**: (316, 436) (286, 386, 386, 446) (396, 316, 306, 516, 546, 556) (506, 286, 256) (506, 216, 476, 436)

| PASSING | ATT | CMP | YDS | CMP% | YDS/ATT | TD | TD% | INT | INT% | LONG | SACK/ | LOST | RATING |
|------------|-----|-----|-------|------|---------|----|-----|-----|------|------|-------|------|--------|
| K. Cousins | 175 | 113 | 1,475 | 64.6 | 8.4 | 11 | 6.3 | 10 | 5.7 | 71t | 14/ | 65 | 88.2 |
| TEAM | 175 | 113 | 1,475 | 64.6 | 8.4 | 11 | 6.3 | 10 | 5.7 | 71t | 14/ | 65 | 88.2 |
| OPPONENTS | 211 | 144 | 1,787 | 68.2 | 8.5 | 14 | 6.6 | 3 | 1.4 | 61 | 13/ | 67 | 110.4 |

OFFENSE - TEAM STATS - GAME-BY-GAME

| | | | | วกวก | DECIII AE | SEASON | DACKE | os cami | -BV-CAI | ME OEEI | EMGE | | | | | | |
|----------------------------|----------|----------|------------|----------|-----------|----------|-------|---------|---------|---------|-------|-------|-------|-------|-------|-------|--------------|
| | 09/13 | 09/20 | 09/27 | 10/05 | 10/18 | 10/25 | 11/01 | 11/05 | 11/15 | 11/22 | 11/29 | 12/06 | 12/13 | 12/20 | 12/27 | 01/03 | |
| | @ | | @ | | @ | @ | , | @ | | @ | | ,00 | @ | | | @ | |
| | MIN | DET | NO | ATL | TB | HOU | MIN | SF | JAX | IND | CHI | PHI | DET | CAR | TEN | CHI | Totals |
| FIRST DOWNS | | | | | | | | | | | | | | | | | |
| Total | 31 | 26 | 24 | 22 | 13 | 22 | | | | | | | | | | | 138 |
| Rushing | 11 | 9 | 6 | 4 | 4 | 5 | | | | | | | | | | | 39 |
| Passing | 17 | 13 | 14 | 17 | 9 | 15 | | | | | | | | | | | 85 |
| Penalty | 3 | 4 | 4 | 1 | 0 | 2 | | | | | | | | | | | 14 |
| THIRD DOWNS | | 40 | | | 4- | 40 | | | | | | | | | | | |
| Attempts | 11 6 | 12 6 | 11 5 | 11 6 | 17 7 | 12 7 | | | | | | | | | | | 74 37 |
| Converted Percentage | 54.5% | 50.0% | 5 45.5% | 54.5% | 41.2% | 58.3% | | | | | | | | | | | 50.0% |
| | J4.J /0 | 30.076 | 43.376 | 34.376 | 41.2/0 | 30.376 | | | | | | | | | | | 30.076 |
| Attempts | 2 | 1 | 2 | 2 | 0 | 0 | | | | | | | | | | | 7 |
| Converted | 1 | i | 1 | 1 | 0 | 0 | | | | | | | | | | | 4 |
| Percentage | 50.0% | 100.0% | 50.0% | 50.0% | 0 | 0 | | | | | | | | | | | 57.1% |
| TOT. OFFENSE | | | | | | | | | | | | | | | | | |
| Net Yards | 522 | 488 | 369 | 403 | 201 | 379 | | | | | | | | | | | 2,362 |
| Plays | 76 | 66 | 59 | 60 | 61 | 61 | | | | | | | | | | | 383 |
| Avg./Play | 6.9 | 7.4 | 6.3 | 6.7 | 3.3 | 6.2 | | | | | | | | | | | 6.2 |
| RUSHING | | | | | | | | | | | | | | | | | |
| Net Yards | 158 | 259 | 98 | 88 | 94 | 96 | | | | | | | | | | | 793 |
| Rush. Att. | 32 | 35 | 26 | 26 | 21 | 27 | | | | | | | | | | | 167 |
| Avg./Att. | 4.9 | 7.4 | 3.8 | 3.4 | 4.5 | 3.6 | | | | | | | | | | | 4.7 |
| PASSING | | | | | | | | | | | | | | | | | |
| Net Yards | 364 | 229 | 271 | 315 | 107 | 283 | | | | | | | | | | | 1,569 |
| Attempts | 44 | 30 | 32 | 33 | 35 | 34 | | | | | | | | | | | 208 |
| Completions | 32 | 18 | 21 | 27 | 16 | 23 | | | | | | | | | | | 137 |
| Intercepted | 0 364 | 0 240 | 0 283 | 0 327 | 2 160 | 0 283 | | | | | | | | | | | 2 |
| Gross Yards Sacked | 0.0 | 1.0 | 1.0 | 1.0 | 5.0 | 0.0 | | | | | | | | | | | 1,657 8.0 |
| Yards Lost | 0.0 | 11 | 12 | 12 | 53 | 0.0 | | | | | | | | | | | 88 |
| ADVANCES | - 0 | | 12 | 12 | - 55 | | | | | | | | | | | | |
| Rushes | 32 | 35 | 26 | 26 | 21 | 27 | | | | | | | | | | | 167 |
| Completions | 32 | 18 | 21 | 27 | 16 | 23 | | | | | | | | | | | 137 |
| Totals | 64 | 53 | 47 | 53 | 37 | 50 | | | | | | | | | | | 304 |
| Total Drives | 10 | 10 | 11 | 9 | 12 | 11 | | | | | | | | | | | 63 |
| PENALTIES | | | | | | | | | | | | | | | | | |
| Number | 6 | 8 | 2 | 3 | 6 | 5 | | | | | | | | | | | 30 |
| Yards | 63 | 60 | 10 | 30 | 76 | 40 | | | | | | | | | | | 279 |
| FUMBLES | | | | | | | | | | | | | | | | | |
| Number | 1 | 0 | 0 | 0 | 1 | 0 | | | | | | | | | | | 2 |
| Lost | 0 | 0 | 0 | 0 | 0 | 0 | | | | | | | | | | | 0 |
| PUNTING | | | | | | | | | | | | | | | | | |
| Net Yards | 40 | 128 | 38 | 81 | 325 | 207 | | | | | | | | | | | 819 |
| Punts | 1 | 3 | 1 | 2 | 7 | 5 | | | | | | | | | | | 19 |
| Net Avg. | 40.0 | 42.7 | 24.0 | 30.5 | 42.1 | 31.3 | | | | | | | | | | | 38.8 |
| Gross Avg. | 40.0 | 42.7 | 38.0 | 40.5 | 46.4 | 41.4 | | | | | | | | | | | 43.1 |
| SCORING | ,, | ,, | 07 | 00 | 40 | 05 | | | | | | | | | | | 467 |
| Points | 43 | 42 | 37 | 30 | 10 | 35 | | | | | | | | | | | 197 |
| Q1 Q2 | 3 19 | 3 14 | 3 10 | 7 13 | 10 0 | 7 14 | | | | | | | | | | | 33 70 |
| 03 | 7 | 17 | 14 | 7 | 0 | 7 | | | | | | | | | | | 70 52 |
| 04 | 14 | 8 | 10 | 3 | 0 | 7 | | | | | | | | | | | 42 |
| OT | 0 | 0 | 0 | 0 | 0 | 0 | | | | | | | | | | | 0 |
| TD Rushing | 1 | 2 | 1 | 0 | 1 | 1 | | | | | | | | | | | 6 |
| TD Passing | 4 | 2 | 3 | 4 | 0 | 4 | | | | | | | | | | | 17 |
| TD KO Returns | 0 | 0 | 0 | 0 | 0 | 0 | | | | | | | | | | | 0 |
| TD Punt Returns | 0 | 0 | 0 | 0 | 0 | 0 | | | | | | | | | | | 0 |
| TD Sp. Teams | 0 | 0 | 0 | 0 | 0 | 0 | | | | | | | | | | | 0 |
| TD Def. Returns | 0 | 1 | 0 | 0 | 0 | 0 | | | | | | | | | | | 1 |
| FG Attempts | 2 | 2 | 3 | 1 | 1 | 0 | | | | | | | | | | | 9 |
| FG Made | 2 | 2 | 3 | 1 | 1 | 0 | | | | | | | | | | | 9 |
| Safety 2-Pt Attempts | 0 | 0 | 0 | 0 | 0 | 0 | | | | | | | | | | | 1 |
| 2-Pt Attempts 2-Pt Made | 0 | 1 | 0 | 0 | 0 | 0 | | | | | | | | | | | 1 |
| TOP | 41:16 | 34:46 | 31:40 | 29:38 | 31:37 | 28:54 | | | | | | | | | | | 32:58.50 |
| 101 | 10 | 5 1.40 | 01.70 | 20.00 | 01.01 | 20.04 | | _ | | | | | | _ | | | JE.00.00 |

DEFENSE - TEAM STATS - GAME-BY-GAME

| | | | | 2020 | REGULAR | SEASON | PACKER | RS GAME | -BY-GA | ME DEF | ENSE | | | | | | |
|----------------------------------|---------|----------|----------|-----------|-----------|----------|--------|---------|--------|--------|-------|-------|-------|-------|-------|-------|--------------|
| | 09/13 | 09/20 | 09/27 | 10/05 | 10/18 | 10/25 | 11/01 | 11/05 | 11/15 | 11/22 | 11/29 | 12/06 | 12/13 | 12/20 | 12/27 | 01/03 | |
| | @ | | @ | | @ | @ | | @ | | @ | | | @ | | | @ | |
| | MIN | DET | NO | ATL | TB | HOU | MIN | SF | JAX | IND | CHI | PHI | DET | CAR | TEN | CHI | Totals |
| FIRST DOWNS Total | 25 | 19 | 21 | 24 | 21 | 20 | | | | | | | | | | | 130 |
| rotai Rushing | 10 | 8 | 5 | 8 | 9 | 4 | | | | | | | | | | | 44 |
| Passing | 12 | 10 | 14 | 15 | 9 | 15 | | | | | | | | | | | 75 |
| Penalty | 3 | 1 | 2 | 1 | 3 | 1 | | | | | | | | | | | 11 |
| THIRD DOWNS | | <u> </u> | | <u> </u> | - 0 | <u> </u> | | | | | | | | | | | |
| Attempts | 6 | 12 | 11 | 12 | 12 | 14 | | | | | | | | | | | 67 |
| Converted | 3 | 6 | 5 | 3 | 5 | 6 | | | | | | | | | | | 28 |
| Percentage | 50.0% | 50.0% | 45.5% | 25.0% | 41.7% | 42.9% | | | | | | | | | | | 41.8% |
| FOURTH DOWNS | 00.070 | 00.070 | 10.070 | 20.070 | 11.170 | 12.070 | | | | | | | | | | | ***** |
| Attempts | 1 | 1 | 1 | 4 | 0 | 1 | | | | | | | | | | | 8 |
| Converted | 0 | 0 | 1 | 2 | 0 | 0 | | | | | | | | | | | 3 |
| Percentage | 0.0% | 0.0% | 100.0% | 50.0% | 0 | 0.0% | | | | | | | | | | | 37.5% |
| | 0.070 | 0.070 | 100.070 | 00.070 | - | 0.070 | | | | | | | | | | | 01.07 |
| TOT. OFFENSE Net Yards | 382 | 307 | 397 | 327 | 324 | 365 | | | | | | | | | | | 2,102 |
| net rarus Plays | 49 | 58 | 58 | 68 | 63 | 64 | | | | | | | | | | | 360 |
| Piays Avg./Play | 7.8 | 5.3 | 6.8 | 4.8 | 5.1 | 5.7 | | | | | | | | | | | 5.8 |
| | 7.0 | 0.0 | 0.0 | 7.0 | 0.1 | 0.1 | | | | | | | | | | | 3.0 |
| RUSHING Net Yards | 134 | 89 | 122 | 78 | 158 | 79 | | | | | | | | | | | 660 |
| Net Yarus Rush. Att. | 22 | 21 | 20 | 25 | 35 | 22 | | | | | | | | | | | 145 |
| Avg./Att. | 6.1 | 4.2 | 6.1 | 3.1 | 4.5 | 3.6 | | | | | | | | | | | 4.6 |
| | 0.1 | 7.2 | 0.1 | 0.1 | 7.0 | 0.0 | | | | | | | | | | | 7.0 |
| PASSING Not Yordo | 248 | 218 | 275 | 240 | 166 | 286 | | | | | | | | | | | 1 442 |
| Net Yards Attempts | 248 | 33 | 36 | 249 39 | 166 28 | 39 | | | | | | | | | | | 1,442 200 |
| Accemples Completions | 19 | 20 | 29 | 28 | 17 | 29 | | | | | | | | | | | 142 |
| Intercepted | 1 | 1 | 0 | 0 | 0 | 0 | | | | | | | | | | | 2 |
| Gross Yards | 259 | 244 | 288 | 285 | 166 | 309 | | | | | | | | | | | 1.551 |
| Sacked | 2.0 | 4.0 | 2.0 | 4.0 | 0.0 | 3.0 | | | | | | | | | | | 15.0 |
| Yards Lost | 11 | 26 | 13 | 36 | 0.0 | 23 | | | | | | | | | | | 109 |
| ADVANCES | | 20 | 10 | - 00 | - 0 | 20 | | | | | | | | | | | 103 |
| Rushes | 22 | 21 | 20 | 25 | 35 | 22 | | | | | | | | | | | 145 |
| Completions | 19 | 20 | 29 | 28 | 17 | 29 | | | | | | | | | | | 142 |
| Totals | 41 | 41 | 49 | 53 | 52 | 51 | | | | | | | | | | | 287 |
| Total Drives | 10 | 11 | 11 | 9 | 11 | 12 | | | | | | | | | | | 64 |
| PENALTIES | | | | - | | | | | | | | | | | | | |
| Number | 5 | 7 | 8 | 3 | 0 | 6 | | | | | | | | | | | 29 |
| Yards | 20 | 70 | 83 | 23 | 0 | 55 | | | | | | | | | | | 251 |
| | 20 | 70 | 00 | 20 | - 0 | 00 | | | | | | | | | | | 201 |
| <u>FUMBLES</u> | 0 | 0 | 3 | 0 | 0 | 2 | | | | | | | | | | | 5 |
| Number Lost | 0 | 0 | 1 | 0 | 0 | 1 | | | | | | | | | | | 2 |
| | U | 0 | | 0 | U | ' | | | | | | | | | | | |
| PUNTING | 80 | 271 | 115 | 122 | 192 | 205 | | | | | | | | | | | 985 |
| Net Yards | 80 2 | 2/1 5 | 115 3 | 122 | 192 5 | 205 4 | | | | | | | | | | | 985 22 |
| Punts | 40.0 | 53.0 | 38.3 | 37.0 | 38.4 | 44.8 | | | | | | | | | | | 41.0 |
| Net Avg. | | | | | | | | | | | | | | | | | |
| Gross Avg. | 40.0 | 54.2 | 38.3 | 40.7 | 38.4 | 51.3 | | | | | | | | | | | 44.8 |
| SCORING | 24 | 04 | 20 | 10 | 20 | 00 | | | | | | | | | | | 450 |
| Points | 34 | 21 | 30 | 16 0 | 38 0 | 20 0 | | | | | | | | | | | 159 |
| Q1 | 7 | 14 0 | 7 10 | 3 | 28 | 0 | | | | | | | | | | | 28 44 |
| Q2 Q3 | 0 | 0 | 10 | 6 | 10 | 7 | | | | | | | | | | | 44 33 |
| Q4 | 24 | 7 | 10 3 | 7 | 0 | | | | | | | | | | | | |
| U4 OT | 0 | 0 | 0 | 0 | 0 | 13 0 | | | | | | | | | | | 54 0 |
| UT TD Rushing | 2 | 1 | 0 | 2 | 2 | 0 | | | | | | | | | | | 7 |
| - | 2 | 2 | 3 | 0 | 2 | 2 | | | | | | | | | | | 11 |
| FD Passing | 0 | 0 | 0 | 0 | 0 | 0 | | | | | | | | | | | 0 |
| TD KO Returns TD Punt Returns | 0 | 0 | 0 | 0 | 0 | 0 | | | | | | | | | | | 0 |
| TD Punt Returns TD Sp. Teams | 0 | 0 | 0 | 0 | 0 | 0 | | | | | | | | | | | 0 |
| TD Sp. reams TD Def. Returns | 0 | 0 | 0 | 0 | 1 | 0 | | | | | | | | | | | 1 |
| ID Det. Returns FG Attempts | 1 | 1 | 3 | 1 | 1 | 3 | | | | | | | | | | | 10 |
| | 1 | 0 | 3 | 1 | 1 | 2 | | | | | | | | | | | 1U 8 |
| FG Made | 0 | 0 | 0 | 0 | 0 | 0 | | | | | | | | | | | 8 |
| Safety | | | 0 | | | | | | | | | | | | | | _ |
| 2-Pt Attempts 2-Pt Made | 3 | 0 | 0 | 0 | 0 | 0 | | | | | | | | | | | 3 |
| 2-Pt Made TOP | 18:44 | 25:14 | 28:20 | 30:22 | 28:23 | 31:06 | | | | | | | | | | | 27:01.5 |
| IUP | 10:44 | 20:14 | 20:20 | JU:22 | 20:23 | 31:00 | | | | | | | | | | | 21.01. |

SACKS / QB HITS / PASSES DEFENSED

| | 2020 REGULAR SEASON | | | | | | | | | | | |
|-------|---------------------|-------|-------|---|--|--|--|--|--|--|--|--|
| | | | | QUARTERBACK SACKS | | | | | | | | |
| DATE | OPPONENT | SACKS | YARDS | PLAYERS | | | | | | | | |
| 09/13 | at Minnesota | 2.0 | 11 | Jaire Alexander 1.0-4.0, Za'Darius Smith 1.0-7.0 | | | | | | | | |
| 09/20 | Detroit | 4.0 | 26 | Rashan Gary 1.5-12.5, Vernon Scott 1.0-1.0, Za'Darius Smith 1.0-10.0, Preston Smith 0.5-2.5 | | | | | | | | |
| 09/27 | at New Orleans | 2.0 | 13 | Kingsley Keke 2.0-13.0 | | | | | | | | |
| 10/05 | Atlanta | 4.0 | 36 | Za'Darius Smith 3.0-25.0, Raven Greene 1.0-11.0 | | | | | | | | |
| 10/18 | at Tampa Bay | 0.0 | 0 | ** | | | | | | | | |
| 10/25 | at Houston | 3.0 | 23 | Adrian Amos 1.0-12.0, Krys Barnes 1.0-5.0, Za'Darius Smith 1.0-6.0 | | | | | | | | |
| 11/01 | Minnesota | | | | | | | | | | | |
| 11/05 | at San Francisco | | | *** | | | | | | | | |
| 11/15 | Jacksonville | | | | | | | | | | | |
| 11/22 | at Indianapolis | | | | | | | | | | | |
| 11/29 | Chicago | | | | | | | | | | | |
| 12/06 | Philadelphia | | | | | | | | | | | |
| 12/13 | at Detroit | | | | | | | | | | | |
| 12/20 | Carolina | | | | | | | | | | | |
| 12/27 | Tennessee | | | •• | | | | | | | | |
| 01/03 | at Chicago | | | - | | | | | | | | |
| TOTAL | S | 15.0 | 109 | ZA'DARIUS SMITH 6.0-48.0, KINGSLEY KEKE 2.0-13.0, RASHAN GARY 1.5-12.5, VERNON SCOTT 1.0-1.0, JAIRE ALEXANDER 1.0-4.0, KRYS BARNES 1.0-5.0, RAVEN GREENE 1.0-11.0, ADRIAN AMDS 1.0.12 O PRESTON SMITH 0.5-2.5 | | | | | | | | |

| | QUARTERBACK HITS | | | | | | | | | | |
|-------|------------------|-----|--|--|--|--|--|--|--|--|--|
| DATE | OPPONENT | QBH | PLAYERS | | | | | | | | |
| 09/13 | at Minnesota | 4 | Rashan Gary 2, Jaire Alexander 1, Za'Darius Smith 1 | | | | | | | | |
| 09/20 | Detroit | 7 | Rashan Gary 2, Za'Darius Smith 2, Will Redmond 1, Vernon Scott 1, Preston Smith 1 | | | | | | | | |
| 09/27 | at New Orleans | 2 | Kingsley Keke 2 | | | | | | | | |
| 10/05 | Atlanta | 7 | Za'Darius Smith 5, Adrian Amos 1, Raven Greene 1 | | | | | | | | |
| 10/18 | at Tampa Bay | 4 | Rashan Gary 1, Will Redmond 1, Preston Smith 1, Za'Darius Smith 1 | | | | | | | | |
| 10/25 | at Houston | 4 | Za'Darius Smith 2, Adrian Amos 1, Krys Barnes 1 | | | | | | | | |
| 11/01 | Minnesota | | | | | | | | | | |
| 11/05 | at San Francisco | | | | | | | | | | |
| 11/15 | Jacksonville | | •• | | | | | | | | |
| 11/22 | at Indianapolis | | | | | | | | | | |
| 11/29 | Chicago | | | | | | | | | | |
| 12/06 | Philadelphia | | •• | | | | | | | | |
| 12/13 | at Detroit | | | | | | | | | | |
| 12/20 | Carolina | | | | | | | | | | |
| 12/27 | Tennessee | | •• | | | | | | | | |
| 01/03 | at Chicago | | | | | | | | | | |
| TOTAL | S | 28 | ZA'DARIUS SMITH 11, RASHAN GARY 5, WILL REDMOND 2, ADRIAN AMOS 2, PRESTON SMITH 2, KINGSLEY KEKE 2, RAVEN GREENE 1, JAIRE ALEXANDER 1, KRYS BARNES 1, VERNON SCOTT 1 | | | | | | | | |

| | PASSES DEFENSED | | | | | | | | | | |
|-------|------------------|----|---|--|--|--|--|--|--|--|--|
| DATE | OPPONENT | PD | PLAYERS | | | | | | | | |
| 09/13 | at Minnesota | 1 | Jaire Alexander 1 | | | | | | | | |
| 09/20 | Detroit | 4 | Chandon Sullivan 2, Josh Jackson 1, Will Redmond 1 | | | | | | | | |
| 09/27 | at New Orleans | 3 | Jaire Alexander 1, Kingsley Keke 1, Billy Winn 1 | | | | | | | | |
| 10/05 | Atlanta | 4 | Ka'dar Hollman 2, Adrian Amos 1, Darnell Savage 1 | | | | | | | | |
| 10/18 | at Tampa Bay | 0 | | | | | | | | | |
| 10/25 | at Houston | 4 | Raven Greene 2, Jaire Alexander 1, Chandon Sullivan 1 | | | | | | | | |
| 11/01 | Minnesota | | | | | | | | | | |
| 11/05 | at San Francisco | | | | | | | | | | |
| 11/15 | Jacksonville | | | | | | | | | | |
| 11/22 | at Indianapolis | | | | | | | | | | |
| 11/29 | Chicago | | | | | | | | | | |
| 12/06 | Philadelphia | | | | | | | | | | |
| 12/13 | at Detroit | | | | | | | | | | |
| 12/20 | Carolina | | | | | | | | | | |
| 12/27 | Tennessee | | | | | | | | | | |
| 01/03 | at Chicago | | | | | | | | | | |
| TOTAL | S | 16 | JAIRE ALEXANDER 3, CHANDON SULLIVAN 3, RAVEN GREENE 2, KA'DAR HOLLMAN 2, JOSH JACKSON 1, WILL REDMOND 1, ADRIAN AMOS 1, KINGSLEY KEKE 1, DARNELL SAVAGE 1, BILLY WINN 1 | | | | | | | | |

INTERCEPTIONS

| INTERCEPTIONS | | (AS OF OCT 27, 2020, 3:14 AM CDT) | 2020 : REGULAR SEASON |
|-----------------------|-------|-----------------------------------|-----------------------|
| PACKERS INTERCEPTIONS | | | |
| PLAYERS | TIMES | WHERE/WHEN | |
| Jaire Alexander | 1 | 1 at Minnesota - (9/13) | |
| Chandon Sullivan | 1 | 1 Detroit - (9/20) | |
| 2020 TOTALS | 2 | | |

FUMBLES

| (AS OF OCT 27, 2020, 3:14 AM CDT) 2020 : REGULA | | | | | | | | | | | | | |
|---|---------|------|---------------|---------------|---------------------------|--|--|--|--|--|--|--|--|
| PLAYER | FUMBLES | LOST | OWN RECOVERED | OWN REC YARDS | FUMBLED GAMES | | | | | | | | |
| Aaron Jones | 1 | 0 | 0 | 0 | 0 - at Minnesota (9/13); | | | | | | | | |
| Tim Boyle | 1 | 0 | 1 | 0 | 0 - at Tampa Bay (10/18); | | | | | | | | |
| 2020 TOTALS | 2 | 0 | 1 | 0 | | | | | | | | | |

INDIVIDUAL GXG STATS: PUNTING

| | | | 2020 REGUL | AR SEASON IND | IVIDUAL GAME | BY-GAME STATS | | | |
|-------|------------------|-----|------------|---------------|--------------|---------------|----|------|-----|
| PUNTI | NG: | | | | JK S | COTT | | | |
| DATE | OPP. | NO. | YDS | AVG | ТВ | IN 20 | LG | NET | BLK |
| 09/13 | at Minnesota | 1 | 40 | 40.0 | 0 | 1 | 40 | 40.0 | 0 |
| 09/20 | Detroit | 3 | 128 | 42.7 | 0 | 3 | 54 | 42.7 | 0 |
| 09/27 | at New Orleans | 1 | 38 | 38.0 | 0 | 0 | 38 | 24.0 | 0 |
| 10/05 | Atlanta | 2 | 81 | 40.5 | 1 | 0 | 44 | 30.5 | 0 |
| 10/18 | at Tampa Bay | 7 | 325 | 46.4 | 0 | 2 | 55 | 42.1 | 0 |
| 10/25 | at Houston | 4 | 207 | 51.8 | 0 | 1 | 62 | 37.6 | 1 |
| 11/01 | Minnesota | | | | | | | | |
| 11/05 | at San Francisco | | | | | | | | |
| 11/15 | Jacksonville | | | | | | | | |
| 11/22 | at Indianapolis | | | | | | | | |
| 11/29 | Chicago | | | | | | | | |
| 12/06 | Philadelphia | | | | | | | | |
| 12/13 | at Detroit | | | | | | | | |
| 12/20 | Carolina | | | | | | | | |
| 12/27 | Tennessee | | | | | | | | |
| 01/03 | at Chicago | | | | | | | | |
| TOTAL | S | 18 | 819 | 45.5 | 1 | 7 | 62 | 38.7 | 1 |

INDIVIDUAL GXG STATS: FIELD GOALS

| | 2020 REGULAR SEASON INDIVIDUAL GAME-BY-GAME STATS | | | | | | | | | | | | |
|-------|---|------|-------|-------|-------|-------|--------|-----|-----|--------|----|--|--|
| FIELD | GOALS: | | | | | MASON | CROSBY | | | | | | |
| DATE | OPP. | 0-19 | 20-29 | 30-39 | 40-49 | 50+ | TOTAL | FGM | FGA | PCT | LG | | |
| 09/13 | at Minnesota | 0/0 | 0/0 | 1/1 | 1/1 | 0/0 | 2/2 | 2 | 2 | 100.0% | 43 | | |
| 09/20 | Detroit | 0/0 | 0/0 | 1/1 | 1/1 | 0/0 | 2/2 | 2 | 2 | 100.0% | 43 | | |
| 09/27 | at New Orleans | 0/0 | 0/0 | 1/1 | 1/1 | 1/1 | 3/3 | 3 | 3 | 100.0% | 52 | | |
| 10/05 | Atlanta | 0/0 | 0/0 | 0/0 | 1/1 | 0/0 | 1/1 | 1 | 1 | 100.0% | 48 | | |
| 10/18 | at Tampa Bay | 0/0 | 0/0 | 1/1 | 0/0 | 0/0 | 1/1 | 1 | 1 | 100.0% | 39 | | |
| 10/25 | at Houston | 0/0 | 0/0 | 0/0 | 0/0 | 0/0 | 0/0 | 0 | 0 | 0.0% | 0 | | |
| 11/01 | Minnesota | | | | | | | | | | | | |
| 11/05 | at San Francisco | | | | | | | | | | | | |
| 11/15 | Jacksonville | | | | | | | | | | | | |
| 11/22 | at Indianapolis | | | | | | | | | | | | |
| 11/29 | Chicago | | | | | | | | | | | | |
| 12/06 | Philadelphia | | | | | | | | | | | | |
| 12/13 | at Detroit | | | | | | | | | | | | |
| 12/20 | Carolina | | | | | | | | | | | | |
| 12/27 | Tennessee | | | | | | | | | | | | |
| 01/03 | at Chicago | | | | | | | | | | | | |
| TOTAL | S | 0/0 | 0/0 | 4/4 | 4/4 | 1/1 | 9/9 | 9 | 9 | 100.0% | 52 | | |

INDIVIDUAL GXG STATS: KICKOFF RETURNS

| | 2020 REGULAR SEASON INDIVIDUAL GAME-BY-GAME STATS | | | | | | | | | | | | | | |
|--------------------------|---|-----|-----|------------|-------------|----|----|----------------|------------------|------|----|----|----|--|--|
| KICKO | FF RETURNS: | | | TYLER | ERVIN | | | | DARRIUS SHEPHERD | | | | | | |
| DATE | OPP. | NO. | YDS | AVG | LG | FC | TD | NO. | YDS | AVG | LG | FC | TD | | |
| 09/13 | at Minnesota | 1 | 18 | 18.0 | 18 | 0 | 0 | PRACTICE SQUAD | | | | | | | |
| 09/20 | Detroit | 2 | 34 | 17.0 | 19 | 0 | 0 | PRACTICE SQUAD | | | | | | | |
| 09/27 | at New Orleans | 2 | 30 | 15.0 | 17 | 0 | 0 | 0 | 0 | 0.0 | | 0 | 0 | | |
| 10/05 | Atlanta | 2 | 54 | 27.0 | 34 | 0 | 0 | 0 | 0 | 0.0 | | 0 | 0 | | |
| 10/18 | at Tampa Bay | | | GAME INACT | TIVE/INJURY | | | 0 | 0 | 0.0 | | 0 | 0 | | |
| 10/25 | at Houston | | | GAME INACT | TIVE/INJURY | | | 2 | 36 | 18.0 | 19 | 0 | 0 | | |
| 11/01 | Minnesota | | | | | | | | | | | | | | |
| 11/05 | at San Francisco | | | | | | | | | | | | | | |
| 11/15 | Jacksonville | | | | | | | | | | | | | | |
| 11/22 | at Indianapolis | | | | | | | | | | | | | | |
| 11/29 | Chicago | | | | | | | | | | | | | | |
| 12/06 | Philadelphia | | | | | | | | | | | | | | |
| 12/13 | at Detroit | | | | | | | | | | | | | | |
| 12/20 | Carolina | | | | | | | | | | | | | | |
| 12/27 | Tennessee | | | | | | | | | | | | | | |
| 01/03 | at Chicago | | | | | | | | | | | | | | |
| TOTALS 7 136 19.4 34 0 0 | | | | | | | | 2 | 36 | 18.0 | 19 | 0 | 0 | | |

INDIVIDUAL GXG STATS: PUNT RETURNS

| | 2020 REGULAR SEASON INDIVIDUAL GAME-BY-GAME STATS | | | | | | | | | | | | | | | | | | |
|-------|---|-----|-----|---------|-----------|-----|----|-----|-----|---------|-------|----|----|-----|-----|---------|---------|----|----|
| PUNT | RETURNS: | | | TYLER | ERVIN | | | | , | IOSH JA | CKSON | l | | | DA | RRIUS S | HEPHE | RD | |
| DATE | OPP. | NO. | YDS | AVG | LG | FC | TD | NO. | YDS | AVG | LG | FC | TD | NO. | YDS | AVG | LG | FC | TD |
| 09/13 | at Minnesota | 1 | 0 | 0.0 | | 1 | 0 | 0 | 0 | 0.0 | | 0 | 0 | | | PRACTIC | E SQUAD | | |
| 09/20 | Detroit | 1 | 0 | 0.0 | | 2 | 0 | 1 | 6 | 6.0 | 6 | 0 | 0 | | | PRACTIC | E SQUAD | | |
| 09/27 | at New Orleans | 0 | 0 | 0.0 | | 3 | 0 | 0 | 0 | 0.0 | | 0 | 0 | 0 | 0 | 0.0 | | 0 | 0 |
| 10/05 | Atlanta | 1 | 11 | 11.0 | 11 | 1 | 0 | 0 | 0 | 0.0 | | 0 | 0 | 0 | 0 | 0.0 | | 0 | 0 |
| 10/18 | at Tampa Bay | | GA | ME INAC | TIVE/INJU | IRY | | 0 | 0 | 0.0 | | 0 | 0 | 0 | 0 | 0.0 | | 2 | 0 |
| 10/25 | at Houston | | GA | ME INAC | TIVE/INJU | IRY | | 0 | 0 | 0.0 | | 0 | 0 | 1 | 6 | 6.0 | 6 | 2 | 0 |
| 11/01 | Minnesota | | | | | | | | | | | | | | | | | | |
| 11/05 | at San Francisco | | | | | | | | | | | | | | | | | | |
| 11/15 | Jacksonville | | | | | | | | | | | | | | | | | | |
| 11/22 | at Indianapolis | | | | | | | | | | | | | | | | | | |
| 11/29 | Chicago | | | | | | | | | | | | | | | | | | |
| 12/06 | Philadelphia | | | | | | | | | | | | | | | | | | |
| 12/13 | at Detroit | | | | | | | | | | | | | | | | | | |
| 12/20 | Carolina | | | | | | | | | | | | | | | | | | |
| 12/27 | Tennessee | | | | | | | | | | | | | | | | | | |
| 01/03 | at Chicago | | | | | | | | | | | | | | | | | | |
| TOTAL | S | 3 | 11 | 3.7 | 11 | 7 | 0 | 1 | 6 | 6.0 | 6 | 0 | 0 | 1 | 6 | 6.0 | 6 | 4 | 0 |

SCORING DRIVES

| | | PACK | ERS 20 2 | 20 RI | EGUL | LAR S | EASO | N SCORING DRIVES | |
|-------|------------------|-----------------|-----------------------|---------|----------|--------------------|-------------|---|----------------|
| | | | DRIVE | | | | FIRST | | |
| DATE | OPPONENT | ACQUIRED | START | PLAYS | YARDS | S Q TIME | DOWNS | SCORING PLAY | GB OPF |
| 09/13 | at Minnesota | Kickoff | GB 25 | 13 | 63 | Q1 7:33 | 5 | M. Crosby: 31-yard FG | 3 0 |
| | | Kickoff | GB 44 | 8 | 31 | Q2 3:31 | 3 | M. Crosby: 43-yard FG | 8 7 |
| | | Punt | GB 40 | 11 | 60 | Q2 5:25 | 4 | D. Adams: 24-yard pass from A. Rodgers | 15 7 |
| | | Interception | | 2 | 45 | Q2 0:11 | 1 | M. Valdes-Scantling: 45-yard pass from A. Rodgers | |
| | | Downs | GB 39 | 8 | 61 | Q3 4:11 | 3 | D. Adams: 1-yard pass from A. Rodgers | 29 10 |
| | | Kickoff | GB 25 | 7 | 75 | Q4 3:51 | 3 5 | A. Lazard: 4-yard pass from A. Rodgers | 36 18 43 26 |
| | | Kickoff | GB 25 | 8 | 75 | Q4 4:36 | | A. Jones: 5-yard run | |
| 09/20 | Detroit | Kickoff | GB 25 | 12 | 50 | Q1 4:51 | 3 | M. Crosby: 43-yard FG | 3 7 |
| | | Kickoff | GB 25 | 9 | 75 | Q1 4:55 | 5 | Q2: A. Jones: 7-yard pass from A. Rodgers | 10 14 |
| | | Punt | GB 38 | 4 | 62 | Q2 0:46 | 4 | R. Tonyan: 11-yard pass from A. Rodgers | 17 14 24 14 |
| | | Kickoff | GB 25 GB 14 | 1 12 | 75 69 | Q3 0:12 | 1 4 | A. Jones: 75-yard run | 34 14 |
| | | Punt Kickoff | GB 14 GB 26 | 7 | 74 | Q3 6:01 | 3 | M. Crosby: 35-yard FG | 42 21 |
| 00/07 | -1 N O-1 | | | | | Q4 5:01 | 3 | A. Jones: 14-yard run | 3 0 |
| 09/27 | at New Orleans | Punt | GB 31 GB 25 | 10 | 35 | Q1 5:38 | 4 | M. Crosby: 52-yard FG | 6 7 |
| | | Kickoff Punt | | 12 3 | 60 50 | Q1 5:55 | 2 | Q2: M. Crosby: 33-yard FG | 13 7 |
| | | Kickoff | 50 yard line GB 25 | 7 | 75 | Q2 1:27 Q3 2:02 | 2 | A. Lazard: 5-yard pass from A. Rodgers A. Jones: 1-yard run | 20 17 |
| | | Kickoff | GB 25 | 6 | 75 75 | Q3 3:38 | 4 | M. Lewis: 18-yard pass from A. Rodgers | 27 20 |
| | | Fumble | GB 43 | 7 | 26 | Q4 3:32 | 2 | M. Crosby: 49-yard FG | 30 27 |
| | | Punt | GB 36 | 7 | 64 | Q4 4:36 | 5 | R. Tonyan: 1-yard pass from A. Rodgers | 37 27 |
| 10/05 | Atlanta | Punt | GB 27 | 7 | 73 | Q1 3:32 | 4 | A. Jones: 6-yard pass from A. Rodgers | 7 0 |
| 10/03 | Allania | Kickoff | GB 25 | 11 | 75 75 | Q2I5:10 | 5 | R. Tonyan: 19-yard pass from A. Rodgers | 13 3 |
| | | Punt | 50 yard line | | 50 | Q2 0:51 | 3 | R. Tonyan: 8-yard pass from A. Rodgers | 20 3 |
| | | Kickoff | GB 49 | 4 | 51 | Q3 2:02 | 2 | R. Tonyan: 21-yard pass from A. Rodgers | 27 9 |
| | | Kickoff | GB 25 | 10 | 45 | Q4 6:57 | 4 | M. Crosby: 48-yard FG | 30 16 |
| 10/18 | at Tampa Bay | Kickoff | GB 25 | 10 | 54 | Q1 4:33 | 3 | M. Crosby: 39-yard FG | 3 0 |
| 10,10 | at rampa bay | Punt | GB 20 | 11 | 80 | Q1 7:32 | 6 | A. Jones: 1-yard run | 10 0 |
| 10/25 | at Houston | Kickoff | GB 25 | 10 | 75 | Q1 5:39 | 5 | D. Adams: 3-yard pass from A. Rodgers | 7 0 |
| 10,20 | at riouston | Punt | GB 12 | 9 | 88 | Q1 4:37 | 4 | Q2: J. Sternberger: 3-yard pass from A. Rodgers | 14 0 |
| | | Missed FG | GB 31 | 9 | 69 | Q2 2:24 | 5 | M. Taylor: 1-vard pass from A. Rodgers | 21 0 |
| | | Kickoff | GB 25 | 8 | 75 | Q3 4:11 | 3 | D. Adams: 45-yard pass from A. Rodgers | 28 7 |
| | | Downs | HOU 46 | 7 | 46 | Q4 3:18 | 4 | J. Williams: 1-yard run | 35 13 |
| 11/01 | Minnesota | | | | | | | | |
| 11/05 | at San Francisco | | | | | | | | |
| _ | Jacksonville | | | | | | | | |
| 11/22 | at Indianapolis | | | | | | | | |
| _ | Chicago | | | | | | | | |
| _ | Philadelphia | | | | | | | | |
| | at Detroit | | | | | | | | |
| | Carolina | | | | | | | | |
| | Tennessee | | | | | | | | |
| | at Chicago | | | | | | | | |
| | AVG | | | 8.0 | 61.9 | 4:01.19 | 3.6 | | |
| | TOTALS | | | 257 | | 128:38 | 114 | | |
| | TOTALO | | | LU1 | 1,301 | 120.00 | | | |

DRIVE CHARTS - OPENING DRIVES

| | | | | | ON | | | | | | | | | | | | |
|-------|------------------|-------|------|--------|--------|-------|------|--------|--------|----------|------|--------|--------|-------|-------|--------|--------|
| | | | P | ACKEF | RS | | | | | OPPONENT | | | | | | | |
| | | | FIRS | T HALF | | | SECO | ND HAL | .F | | FIRS | T HALF | | | SECOI | ND HAL | F |
| DATE | OPPONENT | PLAYS | YDS | TIME | RESULT | PLAYS | YDS | TIME | RESULT | PLAYS | YDS | TIME | RESULT | PLAYS | YDS | TIME | RESULT |
| 09/13 | at Minnesota | 13 | 63 | 7:33 | FG | 7 | 32 | 4:32 | Punt | 8 | 75 | 4:03 | TD | 6 | 26 | 3:03 | Punt |
| 09/20 | Detroit | 12 | 50 | 4:51 | FG | 1 | 75 | 0:12 | TD | 8 | 75 | 4:27 | TD | 3 | 4 | 1:39 | Punt |
| 09/27 | at New Orleans | 10 | 35 | 5:38 | FG | 7 | 75 | 2:02 | TD | 3 | 9 | 1:52 | Punt | 12 | 58 | 7:03 | FG |
| 10/05 | Atlanta | 7 | 73 | 3:32 | TD | 6 | 9 | 3:18 | Punt | 3 | 4 | 1:27 | Punt | 8 | 67 | 4:22 | TD |
| 10/18 | at Tampa Bay | FG | 3 | 5 | 1:37 | Punt | 3 | 9 | 2:07 | Punt | 6 | 43 | 2:46 | FG | | | |
| 10/25 | at Houston | 10 | 75 | 5:39 | TD | 8 | 75 | 4:11 | TD | 3 | 8 | 2:06 | Punt | 11 | 75 | 6:05 | TD |
| 11/01 | Minnesota | | | | | | | | | | | | | | | | |
| 11/05 | at San Francisco | | | | | | | | | | | | | | | | |
| 11/15 | Jacksonville | | | | | | | | | | | | | | | | |
| 11/22 | at Indianapolis | | | | | | | | | | | | | | | | |
| 11/29 | Chicago | | | | | | | | | | | | | | | | |
| 12/06 | Philadelphia | | | | | | | | | | | | | | | | |
| 12/13 | at Detroit | | | | | | | | | | | | | | | | |
| 12/20 | Carolina | | | | | | | | | | | | | | | | |
| 12/27 | Tennessee | | | | | | | | | | | | | | | | |
| 01/03 | at Chicago | | | | | | | | | | | | | | | | |

DRIVE EFFICIENCY - GAME-BY-GAME

| | | | 2020 | REGULA | R SEASON | GREEN B (THROUG | | | S ENDED | ВҮ | | | | |
|--------|------------------|--------|-------|--------|----------|--------------------|-----|-----|---------|-----|-----|--------|---------|-------|
| DATE | TEAMS | DRIVES | 3/0UT | TD | FGA | FGM | PNT | DWN | TRN | SAF | CLK | POINTS | PTS/DRV | EFF |
| 9/13 | Green Bay | 10 | - 1 | 5 | 2 | 2 | 1 | 1 | 0 | 1 | 1 | 41 | 4.10 | 0.700 |
| | at Minnesota | 10 | 2 | 4 | 1 | 1 | 2 | 1 | 1 | 0 | 0 | 34 | 3.40 | 0.600 |
| 9/20 | Green Bay | 10 | 1 | 4 | 2 | 2 | 3 | 0 | 0 | 0 | 1 | 35 | 3.50 | 0.600 |
| | Detroit | 11 | 5 | 3 | 1 | 0 | 5 | 1 | 1 | 0 | 0 | 21 | 1.91 | 0.273 |
| 9/27 | Green Bay | 11 | 1 | 4 | 3 | 3 | 1 | 1 | 0 | 0 | 1 | 37 | 3.36 | 0.636 |
| | at New Orleans | 11 | 4 | 3 | 3 | 3 | 3 | 0 | 1 | 0 | 0 | 30 | 2.73 | 0.545 |
| 10/5 | Green Bay | 9 | 1 | 4 | 1 | 1 | 2 | 1 | 0 | 0 | 1 | 30 | 3.33 | 0.556 |
| | Atlanta | 9 | 3 | 2 | 1 | 1 | 3 | 2 | 0 | 0 | 1 | 16 | 1.78 | 0.333 |
| 10/18 | Green Bay | 12 | 7 | 1 | 1 | 1 | 7 | 0 | 2 | 0 | 1 | 10 | 0.83 | 0.167 |
| | at Tampa Bay | 11 | 3 | 4 | 1 | 1 | 5 | 0 | 0 | 0 | 1 | 31 | 2.82 | 0.455 |
| 10/25 | Green Bay | 11 | 5 | 5 | 0 | 0 | 5 | 0 | 0 | 0 | 1 | 35 | 3.18 | 0.455 |
| | at Houston | 12 | 5 | 2 | 3 | 2 | 4 | 1 | 1 | 0 | 1 | 20 | 1.67 | 0.333 |
| 11/1 | Green Bay | | | | | | | | | | | | | |
| | Minnesota | | | | | | | | | | | | | |
| 11/5 | Green Bay | | | | | | | | | | | | | |
| | at San Francisco | | | | | | | | | | | | | |
| 11/15 | Green Bay | | | | | | | | | | | | | |
| | Jacksonville | | | | | | | | | | | | | |
| 11/22 | Green Bay | | | | | | | | | | | | | |
| | at Indianapolis | | | | | | | | | | | | | |
| 11/29 | Green Bay | | | | | | | | | | | | | |
| | Chicago | | | | | | | | | | | | | |
| 12/6 | Green Bay | | | | | | | | | | | | | |
| | Philadelphia | | | | | | | | | | | | | |
| 12/13 | Green Bay | | | | | | | | | | | | | |
| | at Detroit | | | | | | | | | | | | | |
| 12/20 | Green Bay | | | | | | | | | | | | | |
| | Carolina | | | | | | | | | | | | | |
| 12/27 | Green Bay | | | | | | | | | | | | | |
| | Tennessee | | | | | | | | | | | | | |
| 1/3 | Green Bay | | | | | | | | | | | | | |
| | at Chicago | | | | | | | | | | | | | |
| TOTALS | PACKERS | 63 | 16 | 23 | 9 | 9 | 19 | 3 | 2 | 1 | 6 | 188 | 2.98 | 0.508 |
| | OPPONENTS | 64 | 22 | 18 | 10 | 8 | 22 | 5 | 4 | 0 | 3 | 152 | 2.38 | 0.422 |

YARDS GAINED BY DOWN

| PACKERS 2020 REGULAR SEASON YARDS GAINED BY DOWN | | | | | | | | | | | | | | | y DOW | N | | | | | | | | | | |
|--|------------------|-----|----------|-----|-----|----------|-----|-----|----------|------|-----|----------|------|----------|----------|------|-----|----------|-----|-----|----------|-----|-----|----------|------|--|
| PACKERS | | | | | | | | | | | | | | OPPONENT | | | | | | | | | | | | |
| | | | 1ST DOWN | | | 2ND DOWN | | | 3RD DOWN | | | 4TH DOWN | | | 1ST DOWN | | | 2ND DOWN | | | 3RD DOWN | | | 4TH DOWN | | |
| Date | Opponent | Att | Yds | Avg | Att | Yds | Avg | Att | Yds | Avg | Att | Yds | Avg | Att | Yds | Avg | Att | Yds | Avg | Att | Yds | Avg | Att | Yds | Avg | |
| 09/13 | at Minnesota | 35 | 215 | 6.1 | 28 | 189 | 6.8 | 11 | 116 | 10.5 | 2 | 2 | 1.0 | 28 | 314 | 11.2 | 14 | 44 | 3.1 | 6 | 24 | 4.0 | 1 | 0 | 0.0 | |
| 09/20 | Detroit | 31 | 235 | 7.6 | 22 | 151 | 6.9 | 12 | 92 | 7.7 | 1 | 10 | 10.0 | 26 | 158 | 6.1 | 19 | 105 | 5.5 | 12 | 44 | 3.7 | 1 | 0 | 0.0 | |
| 09/27 | at New Orleans | 29 | 211 | 7.3 | 17 | 31 | 1.8 | 11 | 126 | 11.5 | 2 | 1 | 0.5 | 26 | 211 | 8.1 | 20 | 101 | 5.1 | 11 | 66 | 6.0 | 1 | 19 | 19.0 | |
| 10/05 | Atlanta | 27 | 145 | 5.4 | 20 | 109 | 5.5 | 11 | 129 | 11.7 | 2 | 20 | 10.0 | 31 | 189 | 6.1 | 21 | 74 | 3.5 | 12 | 39 | 3.3 | 4 | 25 | 6.3 | |
| 10/18 | at Tampa Bay | 24 | 84 | 3.5 | 20 | 58 | 2.9 | 17 | 59 | 3.5 | 0 | 0 | 0.0 | 27 | 104 | 3.9 | 24 | 161 | 6.7 | 12 | 59 | 4.9 | 0 | 0 | 0.0 | |
| 10/25 | at Houston | 27 | 138 | 5.1 | 22 | 119 | 5.4 | 12 | 122 | 10.2 | 0 | 0 | 0.0 | 29 | 187 | 6.4 | 20 | 113 | 5.7 | 14 | 66 | 4.7 | 1 | -1 | -1.0 | |
| 11/01 | Minnesota | | | | | | | | | | | | | | | | | | | | | | | | | |
| 11/05 | at San Francisco | | | | | | | | | | | | | | | | | | | | | | | | | |
| 11/15 | Jacksonville | | | | | | | | | | | | | | | | | | | | | | | | | |
| 11/22 | at Indianapolis | | | | | | | | | | | | | | | | | | | | | | | | | |
| 11/29 | Chicago | | | | | | | | | | | | | | | | | | | | | | | | | |
| 12/06 | Philadelphia | | | | | | | | | | | | | | | | | | | | | | - | | | |
| 12/13 | at Detroit | | | | | | | | | | | | | | | | | | | | | | | | | |
| 12/20 | Carolina | | | | | | | | | | | | | | | | | | | | | | | | | |
| 12/27 | Tennessee | | | | | | | | | | | | | | | | | | | | | | | | | |
| 01/03 | at Chicago | | | | | | | | | | | | | | | | | | | | | | | | | |
| TOTALS | | 173 | 1,028 | 5.9 | 129 | 657 | 5.1 | 74 | 644 | 8.7 | 7 | 33 | 4.7 | 167 | 1,163 | 7.0 | 118 | 598 | 5.1 | 67 | 298 | 4.4 | 8 | 43 | 5.4 | |

THIRD-DOWN EFFICIENCY

| | | | PACKE | RS 2020 R | FGIII AR SE | ASON THIR | D DOWN FE | FICIENCY | | | | |
|-------|------------------|---------|-------------|-----------|--|---------------|-----------|----------|--------------|------------|-----------|---------|
| | | | 1 Aut | 2020 11 | 0/1 2/2 1/2 2/2 0/0 0/0 0/0 0/2 6/11 1/2 0/0 1/2 0/1 1/1 0/0 1/3 6/12 0/0 0/2 0/0 0/1 0/1 0/1 0/0 2/3 5/11 0/0 0/0 0/2 1/1 0/1 0/1 0/1 2/5 6/11 1/1 0/1 0/2 1/1 0/2 0/0 2/5 7/17 1/1 0/1 0/2 1/1 0/2 0/0 2/5 7/17 1/1 1/1 0/1 0/2 1/1 0/2 0/0 1/1 1/4 7/12 | | | | | | | |
| Date | Opponent | 3rd & 1 | 3rd & 2 | 3rd & 3 | 3rd & 4 | 3rd & 5 | 3rd & 6 | 3rd & 7 | 3rd & 8 | 3rd & 9 | 3rd & 10+ | Total |
| 09/13 | at Minnesota | 1/2 | 0/0 | 0/0 | 0/1 | 2/2 | 1/2 | 2/2 | 0/0 | 0/0 | 0/2 | 6/11 |
| 09/20 | Detroit | 0/0 | 1/1 | 1/2 | 1/2 | 0/0 | 1/2 | 0/1 | 1/1 | 0/0 | 1/3 | 6 / 12 |
| 09/27 | at New Orleans | 1/2 | 2/2 | 0/0 | 0/0 | 0/2 | 0/0 | 0/1 | 0/1 | 0/0 | 2/3 | 5/11 |
| 10/05 | Atlanta | 1/1 | 0/0 | 1/2 | | | | | | | | 6/11 |
| 10/18 | at Tampa Bay | 2/2 | 0/0 | 1/3 | 1/1 | 0/1 | 0/2 | 1/1 | 0/2 | 0/0 | 2/5 | 7 / 17 |
| 10/25 | at Houston | 1/2 | 0/1 | 1/1 | 1/1 | 1/1 | 0/0 | 1/1 | 0/0 | 1/1 | 1/4 | 7 / 12 |
| 12/31 | Minnesota | | | | | | | | | | | |
| 12/31 | at San Francisco | | | | | | | | | | | |
| 12/31 | Jacksonville | | | | | | | | | | | |
| 12/31 | at Indianapolis | | | | | | | | | | | |
| 12/31 | Chicago | | | | | | | | | | | |
| 12/31 | Philadelphia | | | | | | | | | | | |
| 12/31 | at Detroit | | | | | | | | | | | |
| 12/31 | Carolina | | | | | | | | | | | |
| 12/31 | Tennessee | | | | | | | | | | | |
| 12/31 | at Chicago | | | | | | | | | | | |
| | TOTALS | 6/9 | 3 / 4 | 4/8 | 3/5 | 3/6 | 3 / 7 | 5/7 | 1/4 | 1/2 | 8 / 22 | 37 / 74 |
| | | 66.7% | 75.0% | 50.0% | | | | | | | | 50.0% |
| | | 3RD & 1 | -3: 13 / 21 | = 61.9% | 3RD & | 4-6: 9 / 18 = | : 50.0% | 3RI | 0 & 7-10+: ° | 15/35 = 42 | 2.9% | |

| | | | OPPON | ENT 2020 F | EGULAR SI | ASON THIE | RD DOWN E | FFICIENCY | | | | |
|--|------------------|---------|-------------|------------|-----------|-------------|-----------|-----------|---------|---------|-----------|---------|
| 19913 at Minnesota 2 / 2 0 / 0 | | | | | | | | | | | | |
| Date | Opponent | 3rd & 1 | 3rd & 2 | 3rd & 3 | 3rd & 4 | 3rd & 5 | 3rd & 6 | 3rd & 7 | 3rd & 8 | 3rd & 9 | 3rd & 10+ | Total |
| 09/13 | at Minnesota | | | | | | | | | | | 3/6 |
| 09/20 | Detroit | 3/4 | 1/1 | 0/0 | 1/1 | 0/0 | 0/1 | 0/0 | 0/0 | 0/0 | 1/5 | 6 / 12 |
| 09/27 | at New Orleans | 1/1 | 1/1 | 0/1 | 0/1 | 1/2 | 1/1 | 0/0 | 0/0 | 0/1 | 1/3 | 5 / 11 |
| 10/05 | Atlanta | 0/0 | 0/0 | 0/0 | 0/2 | 3/4 | 0/3 | 0/0 | 0/0 | 0/0 | 0/3 | 3 / 12 |
| 10/18 | at Tampa Bay | 0/0 | 1/3 | 0/1 | 0/0 | 0/1 | 2/2 | 2/3 | 0/1 | 0/0 | 0/1 | 5 / 12 |
| 10/25 | at Houston | 1/2 | 1/1 | 1/2 | 0/1 | 1/1 | 2/2 | 0/1 | 0/1 | 0/0 | 0/3 | 6 / 14 |
| 12/31 | Minnesota | | | | | | | | | | | |
| 12/31 | at San Francisco | | | | | | | | | | | |
| 12/31 | Jacksonville | | | | | | | | | | | |
| 12/31 | at Indianapolis | | | | | | | | | | | |
| 12/31 | Chicago | | | | | | | | | | | |
| 12/31 | Philadelphia | | | | | | | | | | | |
| 12/31 | at Detroit | | | | | | | | | | | |
| 12/31 | Carolina | | | | | | | | | | | |
| 12/31 | Tennessee | | | | | | | | | | | |
| 12/31 | at Chicago | | | | | | | | | | | |
| | TOTALS | 7/9 | 4/6 | 1/4 | 1/5 | 5/8 | 5/9 | 2/4 | 1/5 | 0/1 | 2/16 | 28 / 67 |
| | | 77.8% | 66.7% | 25.0% | 20.0% | 62.5% | 55.6% | 50.0% | 20.0% | 0.0% | 12.5% | 41.8% |
| | | 3RD & 1 | -3: 12 / 19 | = 63.2% | 3RD & 4 | -6: 11 / 22 | = 50.0% | 3R | | | | |

FOURTH-DOWN EFFICIENCY

| | 2020 REGULAR SEASON FOURTH DOWN EFFICIENCY | | | | | | | | | | | | |
|-------|--|---------|---------|---------|---------|------------|-----------|------------|---------|---------|---------|----------|-------|
| | | | | PACI | | HOUN I UUI | IIII DOWN | LITIGILING | , 1 | OPPO | NENT | | |
| Date | Opponent | 4th & 1 | 4th & 2 | 4th & 3 | 4th & 4 | 4th & 5+ | Total | 4th & 1 | 4th & 2 | 4th & 3 | 4th & 4 | 4th & 5+ | Total |
| 09/13 | at Minnesota | 1/2 | 0/0 | 0/0 | 0/0 | 0/0 | 1/2 | 0/0 | 0/0 | 0/1 | 0/0 | 0/0 | 0/1 |
| 09/20 | Detroit | 0/0 | 0/0 | 0/0 | 0/0 | 1/1 | 1/1 | 0/0 | 0/0 | 0/0 | 0/0 | 0/1 | 0/1 |
| 09/27 | at New Orleans | 1/2 | 0/0 | 0/0 | 0/0 | 0/0 | 1/2 | 1/1 | 0/0 | 0/0 | 0/0 | 0/0 | 1/1 |
| 10/05 | Atlanta | 0/1 | 1/1 | 0/0 | 0/0 | 0/0 | 1/2 | 0/0 | 1/1 | 1/1 | 0/0 | 0/2 | 2/4 |
| 10/18 | at Tampa Bay | 0/0 | 0/0 | 0/0 | 0/0 | 0/0 | 0/0 | 0/0 | 0/0 | 0/0 | 0/0 | 0/0 | 0/0 |
| 10/25 | at Houston | 0/0 | 0/0 | 0/0 | 0/0 | 0/0 | 0/0 | 0/1 | 0/0 | 0/0 | 0/0 | 0/0 | 0/1 |
| 11/01 | Minnesota | | | | | | | | | | | | |
| 11/05 | at San Francisco | | | | | | | | | | | | |
| 11/15 | Jacksonville | | | | | | | | | | | | |
| 11/22 | at Indianapolis | | | | | | | | | | | | |
| 11/29 | Chicago | | | | | | | | | | | | |
| 12/06 | Philadelphia | | | | | | | | | | | | |
| 12/13 | at Detroit | | | | | | | | | | | | |
| 12/20 | Carolina | | | | | | | | | | | | |
| 12/27 | Tennessee | | | | | | | | | | | | |
| 01/03 | at Chicago | | | | | | | | | | | | |
| | TOTALS | 2/5 | 1/1 | 0/0 | 0/0 | 1/1 | 4/7 | 1/2 | 1/1 | 1/2 | 0/0 | 0/3 | 3/8 |
| | | 40.0% | 100.0% | 0.0% | 0.0% | 100.0% | 57.1% | 50.0% | 100.0% | 50.0% | 0.0% | 0.0% | 37.5% |

INSIDE THE 20

| DATE | OPPONENT | OFFENSE | DEFENSE |
|-------|------------------|------------------------|-----------------------|
| 09/13 | at Minnesota | FG - 31 yards | TD - Run |
| | | Downs | FG - 35 yards |
| | | FG - 43 yards | TD - Run |
| | | TD - Pass | TD - Pass |
| | | TD - Pass | |
| 00.00 | D | TD - Run | 70.0 |
| 09/20 | Detroit | TD - Pass TD - Pass | TD - Run TD - Pass |
| | | Punt | TD - Pass |
| | | FG - 35 yards | |
| | | TD - Run | |
| 09/27 | at New Orleans | FG - 33 yards | TD - Pass |
| | | TD - Pass | TD - Pass |
| | | TD - Run | FG - 35 yards |
| | | TD - Pass | FG - 34 yards |
| | | TD - Pass | |
| 10/05 | Atlanta | TD - Pass | FG - 23 yards |
| | | Downs | TD - Run |
| | | TD - Pass TD - Pass | TD - Run |
| 10/18 | at Tanana Dana | TD - Pass | TD - Run |
| 10/18 | at Tampa Bay | ID - Kun | TD - Pass |
| | | | TD - Pass |
| | | | TD - Run |
| 10/25 | at Houston | TD - Pass | TD - Pass |
| , | | TD - Pass | FG - 38 yards |
| | | TD - Pass | FG - 29 yards |
| | | TD - Run | TD - Pass |
| 11/01 | Minnesota | | |
| 11/05 | at San Francisco | | |
| 11/15 | Jacksonville | | - |
| 11/22 | at Indianapolis | | |
| 11/29 | Chicago | | |
| 12/06 | Philadelphia | | |
| 12/13 | at Detroit | | |
| 12/20 | Carolina | | |
| 12/27 | Tennessee | | |
| 01/03 | at Chicago | | |

| | OFFENSE | DEFENSE |
|---------------------|---------|---------|
| Inside the 20 | 25 | 21 |
| Scores | 22 | 21 |
| Touchdowns | 18 | 15 |
| Field Goals | 4 | 6 |
| Total Points in 20 | 138 | 124 |
| Fumbles | 0 | 0 |
| Interceptions | 0 | 0 |
| Missed Field Goals | 0 | 0 |
| Lost on Downs | 2 | 0 |
| End of Half/Game | 0 | 0 |
| TDs Outside | 5 | 3 |
| Red Zone Percentage | 100 | 50 |

GOAL-TO-GO SITUATIONS

| DATE | OPPONENT | OFFENSE | DEFENSE |
|-------|------------------|-----------------------|-----------------------|
| 09/13 | at Minnesota | Field Goal - 31 yards | TD - Run |
| | | Lost on Downs | TD - Run |
| | | TD - Pass | |
| | | TD - Pass | |
| | | TD - Run | |
| 09/20 | Detroit | NONE | TD - Run |
| | | | TD - Pass |
| 09/27 | at New Orleans | TD - Pass | NONE |
| | | TD - Run | |
| | | TD - Pass | |
| 10/05 | Atlanta | TD - Pass | Field Goal - 23 yards |
| | | Lost on Downs | TD - Run |
| | | TD - Pass | TD - Run |
| 10/18 | at Tampa Bay | TD - Run | TD - Run |
| | | | TD - Pass |
| | | | TD - Run |
| 10/25 | at Houston | TD - Pass | TD - Pass |
| | | TD - Pass | Field Goal - 29 yards |
| | | TD - Pass | TD - Pass |
| | | TD - Run | |
| 11/01 | Minnesota | | |
| 11/05 | at San Francisco | | |
| 11/15 | Jacksonville | | |
| 11/22 | at Indianapolis | | |
| 11/29 | Chicago | | |
| 12/06 | Philadelphia | | |
| 12/13 | at Detroit | | |
| 12/20 | Carolina | | |
| 12/27 | Tennessee | | |
| 01/03 | at Chicago | | |

| | OFFENSE | DEFENSE |
|-----------------------|---------|----------------|
| Goal-To-Go Situations | 16 | 13 |
| Scores | 14 | 13 |
| Touchdowns | 13 | 11 |
| Field Goals | 1 | 2 |
| Total Points | 94 | 83 |
| Fumbles | 0 | 0 |
| Interceptions | 0 | 0 |
| Missed Field Goals | 0 | 0 |
| Lost on Downs | 2 | 0 |
| End of Half/Game | 0 | 0 |
| Goal to Go Percentage | 100 | 66.66666666667 |

BIG PLAYS OF 20+ YARDS

| 2020 REG | ULAR SEASON - | BIG P | LAYS OF 20+ YARDS | | | | | | | | | | |
|----------|-----------------|-------|---|-----|------|-------------|--------|-----|------------------------------------|-----|------|-------------|---------|
| DATE | OPPONENT | QTR | PACKERS PLAYER | RUN | PASS | DOWN | RESULT | QTR | OPP. PLAYER | RUN | PASS | DOWN | RESULT |
| 09/13 | at Minnesota | 2 | Aaron Rodgers -> Davante Adams | | 24T | 2-9-MIN 24 | TD | 1 | Kirk Cousins -> Adam Thielen | | 25 | 2-3-MIN 32 | TD |
| | | 2 | Aaron Rodgers -> Marquez Valdes-Scantling | | 45T | 2-10-MIN 45 | TD | 2 | Alexander Mattison run | 21 | | 1-10-MIN 25 | FG |
| | | 3 | Aaron Rodgers -> Marquez Valdes-Scantling | | 39 | 3-5-MIN 41 | TD | 2 | Kirk Cousins -> Kyle Rudolph | | 22 | 1-10-MIN 46 | FG |
| | | 4 | Tyler Ervin run | 21 | | 2-2-GB 33 | TD | 3 | Kirk Cousins -> Bisi Johnson | | 29 | 1-10-MIN 23 | TD |
| | | 4 | Aaron Rodgers -> Allen Lazard | | 38 | 3-7-MIN 43 | TD | 4 | Kirk Cousins -> Adam Thielen | | 37T | 1-10-GB 37 | TD |
| | | 4 | Aaron Rodgers -> Davante Adams | | 40 | 1-20-GB 37 | TD | 4 | Kirk Cousins -> Bisi Johnson | | 22 | 1-10-GB 25 | TD |
| 09/20 | Detroit | 2 | Aaron Rodgers -> Aaron Jones | | 22 | 2-5-GB 39 | TD | 1 | Matthew Stafford -> T.J. Hockenson | | 29 | 2-5-DET 30 | TD |
| | | 3 | Aaron Jones run | 75T | | 1-10-GB 25 | TD | 1 | Adrian Peterson run | 25 | | 2-9-GB 34 | TD |
| | | 3 | Aaron Rodgers -> Aaron Jones | | 30 | 2-15-GB 34 | Punt | 4 | Matthew Stafford -> Marvin Hall | | 24T | 1-10-GB 24 | TD |
| | | 3 | Aaron Rodgers -> Allen Lazard | | 25 | 3-2-GB 33 | FG | 4 | Matthew Stafford -> Quintez Cephus | | 36 | 1-10-DET 10 | Downs |
| | | 4 | Aaron Rodgers -> Marquez Valdes-Scantling | | 41 | 3-4-GB 32 | TD | | | | | | |
| 09/27 | at New Orleans | 2 | Aaron Rodgers -> Allen Lazard | | 48 | 1-10-50 | TD | 1 | Alvin Kamara run | 49 | | 1-10-NO 33 | TD |
| | | 3 | Aaron Rodgers -> Allen Lazard | | 72 | 3-10-GB 25 | TD | 2 | Drew Brees -> Alvin Kamara | | 21 | 3-15-NO 20 | FG |
| | | 4 | Aaron Rodgers -> Jace Sternberger | | 23 | 1-10-GB 36 | TD | 3 | Drew Brees -> Alvin Kamara | | 52T | 1-10-NO 48 | TD |
| 10/05 | Atlanta | 1 | Aaron Rodgers -> Robert Tonyan | | 27 | 2-10-GB 27 | TD | 4 | Matt Ryan -> Christian Blake | | 21 | 1-10-ATL 34 | Downs |
| | | 1 | Aaron Jones run | 23 | | 1-10-ATL 29 | TD | | | | | | |
| | | 1 | Aaron Rodgers -> Jamaal Williams | | 29 | 2-1-GB 43 | Downs | | | | | | |
| | | 2 | Aaron Rodgers -> Malik Taylor | | 20 | 4-2-ATL 28 | TD | | | | | | |
| | | 3 | Aaron Rodgers -> Aaron Jones | | 23 | 1-10-GB 49 | TD | | | | | | |
| | | 3 | Aaron Rodgers -> Robert Tonyan | | 21T | 3-3-ATL 21 | TD | | | | | | |
| | | 4 | Aaron Rodgers -> Robert Tonyan | | 20 | 3-1-GB 35 | Punt | | | | | | |
| 10/18 | at Tampa Bay | 1 | Aaron Rodgers -> Aaron Jones | | 20 | 3-10-GB 25 | FG | 2 | Tom Brady -> Chris Godwin | | 25 | 2-8-GB 41 | TD |
| | | 1 | Jamaal Williams run | 25 | | 1-10-GB 34 | TD | 3 | Tom Brady -> Rob Gronkowski | | 31 | 2-6-TB 29 | FG |
| | | 4 | AJ Dillon run | 20 | | 3-1-GB 21 | Punt | 3 | Ronald Jones II run | 25 | | 1-10-TB 35 | TD |
| 10/25 | at Houston | 1 | Aaron Rodgers -> Davante Adams | | 28 | 3-9-GB 23 | TD | 2 | Deshaun Watson -> Will Fuller V | | 24 | 2-2-HOU 22 | Miss FG |
| | | 2 | Aaron Rodgers -> Davante Adams | | 36 | 2-2-HOU 41 | TD | 2 | Deshaun Watson -> Randall Cobb | | 28 | 1-5-GB 49 | Miss FG |
| | | 2 | Aaron Rodgers -> Robert Tonyan | | 31 | 1-10-GB 17 | Punt | 3 | Deshaun Watson -> Duke Johnson | | 30 | 2-1-GB 45 | FG |
| | | 3 | Aaron Rodgers -> Davante Adams | | 45T | 3-4-HOU 45 | TD | | | | | | |
| 11/01 | Minnesota | | ** | | | - | | | ** | | | | |
| 11/05 | at San | | | | | - | | | | | | - | |
| | Francisco | | | | | | | | | | | | |
| 11/15 | Jacksonville | | - | | | | | | - | | | | |
| 11/22 | at Indianapolis | | | | | - | | | | | | | |
| 11/29 | Chicago | | - | | | - | | | - | | | | |
| 12/06 | Philadelphia | | - | | | - | | | - | | | - | |
| 12/13 | at Detroit | | | | | - | | | | | | | |
| 12/20 | Carolina | | | | | - | | | - | - | | | |
| 12/27 | Tennessee | | | | | | | | | | | | |
| 01/03 | at Chicago | | | | | - | | | - | - | | - | |

TOTALS 28 - 911 (32.5), 5 TDS (5 RUNS, 1 TD, 23 PASSES, 4 TDS) 20 - 576 (28.8), 3 TDS (4 RUNS, 0 TDS, 16 PASSES, 3 TDS)

BIG PLAYS: RUSH 10+, RECEPTIONS 20+, RETURNS 30+

| | | | RUSHES | | | | RECEPTIONS | | | | RETURNS | | |
|-------|------------------|------|-----------------|-----|--------|------|--------------------------|-----|--------|------|------------------|-----|--------|
| DATE | OPPONENT | GAIN | PLAYER | QTR | RESULT | GAIN | PLAYER | QTR | RESULT | GAIN | PLAYER | QTR | RESULT |
| 09/13 | at Minnesota | 19 | Allen Lazard | 1 | Downs | 24t | Davante Adams | 2 | TD | | | | |
| | | 15 | Aaron Jones | 3 | Punt | 45t | Marquez Valdes-Scantling | 2 | TD | | | | |
| | | 21 | Tyler Ervin | 4 | TD | 39 | Marquez Valdes-Scantling | 3 | TD | | | | |
| | | 12 | Tyler Ervin | 4 | TD | 38 | Allen Lazard | 4 | TD | | | | |
| | | | | | | 40 | Davante Adams | 4 | TD | | | | |
| 09/20 | Detroit | 12 | Aaron Jones | 1 | FG | 22 | Aaron Jones | 2 | TD | | | | |
| | | 11 | Jamaal Williams | 2 | Punt | 30 | Aaron Jones | 3 | Punt | | | | |
| | | 13 | Jamaal Williams | 2 | TD | 25 | Allen Lazard | 3 | FG | | | | |
| | | 75t | Aaron Jones | 3 | TD | 41 | Marquez Valdes-Scantling | 4 | TD | | | | |
| | | 18 | Jamaal Williams | 3 | Punt | | | | | | | | |
| | | 11 | Aaron Jones | 3 | FG | | | | | | | | |
| | | 14t | Aaron Jones | 4 | TD | | | | | | | | |
| | | 12 | AJ Dillon | 4 | Game | | | | | | | | |
| 09/27 | at New Orleans | 13 | Aaron Rodgers | 1 | FG | 48 | Allen Lazard | 2 | TD | | | | |
| | | 13 | Aaron Jones | 2 | Punt | 72 | Allen Lazard | 3 | TD | | | | |
| | | 19 | Aaron Jones | 4 | TD | 23 | Jace Sternberger | 4 | TD | | | | |
| 10/05 | Atlanta | 23 | Aaron Jones | 1 | TD | 27 | Robert Tonyan | 1 | TD | 34 | Tyler Ervin (KR) | 3 | TD |
| | | 11 | Aaron Jones | 4' | FG | 29 | Jamaal Williams | 1 | Downs | | | | |
| | | 12 | Aaron Jones | 4 | FG | 20 | Malik Taylor | 2 | TD | | | | |
| | | | | | | 23 | Aaron Jones | 3' | TD | | | | |
| | | | | | | 21t | Robert Tonyan | 3' | TD | | | | |
| | | | | | | 20 | Robert Tonyan | 4 | Punt | | | | |
| 10/18 | at Tampa Bay | 25 | Jamaal Williams | 1 | TD | 20 | Aaron Jones | 1 | FG | | | | |
| | | 20 | AJ Dillon | 4 | Punt | | | | | | | | |
| 10/25 | at Houston | 13 | Jamaal Williams | 4 | TD | 28 | Davante Adams | 1' | TD | | | | |
| | | | | | | 36 | Davante Adams | 2' | TD | | | | |
| | | | | | | 31 | Robert Tonyan | 2 | Punt | | | | |
| | | | | | | 45t | Davante Adams | 3 | TD | | | | |
| 11/01 | Minnesota | | | | | | | | | | | | |
| 11/05 | at San Francisco | | | | | | | | | | | | |
| 11/15 | Jacksonville | | | | | | | | | | | | |
| 11/22 | at Indianapolis | | | | | | | | | | | | |
| 11/29 | Chicago | | | | | | | | | | | | |
| 12/06 | Philadelphia | | | | | | | | | | - | | |
| 12/13 | at Detroit | | | | | | | | | | | | |
| 12/20 | Carolina | | | | | | | | | | | | |
| 12/27 | Tennessee | | | | | | | | | | | | |
| 01/03 | at Chicago | | | | | | | | | | | | |

^{01/03} at Chicago

- result within the same drive

BIG-YARDAGE GAMES

| | | 2020 REGULAR SEASON BIG YARD 100-YARD PASS RECEIVE | | | | | |
|-------|----------------|---|------|------|-------|-----|----|
| DATE | OPPONENT | PLAYER | REC. | YDS. | AVG. | LG | TD |
| 9/13 | at Minnesota | Davante Adams | 14 | 156 | 11.1 | 40 | 2 |
| 9/27 | at New Orleans | Allen Lazard | 6 | 146 | 24.3 | 72 | 1 |
| 10/25 | at Houston | Davante Adams | 13 | 196 | 15.1 | 45T | 2 |
| | | 100-YARD RUSHERS | | | | | |
| DATE | OPPONENT | PLAYER | ATT. | YDS. | AVG. | LG | TD |
| 9/20 | vs. Detroit | Aaron Jones | 18 | 168 | 9.3 | 75T | 2 |
| | | 300-YARD PASSERS | | | | | |
| DATE | OPPONENT | PLAYER | ATT. | YDS. | COMP. | LG | TD |
| 9/13 | at Minnesota | Aaron Rodgers | 44 | 364 | 32 | 45T | 4 |
| 10/5 | vs. Atlanta | Aaron Rodgers | 33 | 327 | 27 | 29 | 4 |
| | | | | | | | |
| | | 2020 OPPONENTS BIG YARDAG | | | | | |
| DATE | OPPONENT | 100-YARD PASS RECEIVE Player | REC. | YDS. | AVG. | LG | TD |
| 9/13 | at Minnesota | Adam Thielen | 6 | 110 | 18.3 | 37T | 2 |
| 9/27 | at New Orleans | Alvin Kamara | 13 | 139 | 10.7 | 52T | 2 |
| JILI | at New Orloans | Awii Rana'a | | | | | |
| | | 100-YARD RUSHERS | | | | | |
| DATE | OPPONENT | PLAYER | ATT. | YDS. | AVG. | LG | TD |
| 10/18 | at Tampa Bay | Ronald Jones II | 23 | 113 | 4.9 | 25 | 2 |
| | | 300-YARD PASSERS | | | | | |
| DATE | OPPONENT | PLAYER | ATT. | YDS. | COMP. | LG | TD |
| 10/25 | at Houston | Deshaun Watson | 39 | 309 | 29 | 30 | 2 |

COMPLETIONS BY DISTANCE

| | 2020 REGULAR SEASON | | | | | | | | | | | | | |
|-------|---------------------|-------------|------|---------|--------|--------|-------|-------|-----|--|--|--|--|--|
| Date | Opponent | Quarterback | Loss | 0-9 | 10-19 | 20-29 | 30-39 | 40-49 | 50+ | | | | | |
| 09/13 | at Minnesota | Rodgers | 2 | 18 (2) | 7 | 1 (1) | 2 | 2 (1) | | | | | | |
| 09/20 | Detroit | Rodgers | 1 | 5 (1) | 7 (1) | 3 | 1 | 1 | | | | | | |
| 09/27 | at New Orleans | Rodgers | | 12 (2) | 6 (1) | 1 | | 1 | 1 | | | | | |
| 10/05 | Atlanta | Rodgers | 1 | 13 (2) | 7 (1) | 6 (1) | | | | | | | | |
| 10/18 | at Tampa Bay | Rodgers | 1 | 7 | 7 | 1 | | | | | | | | |
| 10/25 | at Houston | Rodgers | 1 | 13 (3) | 4 | 1 | 3 | 1 (1) | | | | | | |
| 11/01 | Minnesota | | | | | | | | | | | | | |
| 11/05 | at San Francisco | | | | | | | | | | | | | |
| 11/15 | Jacksonville | | | | | | | | | | | | | |
| 11/22 | at Indianapolis | | | | | | | | | | | | | |
| 11/29 | Chicago | | | | | | | | | | | | | |
| 12/06 | Philadelphia | | | | | | | | | | | | | |
| 12/13 | at Detroit | | | | | | | | | | | | | |
| 12/20 | Carolina | | | | | | | | | | | | | |
| 12/27 | Tennessee | | | | | | | | | | | | | |
| 01/03 | at Chicago | | | | | | | | | | | | | |
| | PLAYER TOTALS | Rodgers | 6 | 68 (10) | 38 (3) | 13 (2) | 6 | 5 (2) | 1 | | | | | |
| | | TEAM TOTALS | 6 | 68 (10) | 38 (3) | 13 (2) | 6 | 5 (2) | 1 | | | | | |

WEEKLY INDIVIDUAL STATISTICAL LEADERS

| | | | | 2020 REG | ULAR | SEASON GI | REE | BAY PACK | ERS 1 | WEEK-BY-W | /EEK | LEADERS (THROUGH WEE | K 7) | | |
|-------|------------------|----------------------|-----|------------|------|-------------|-----|-------------|-------|-------------|------|----------------------|---------------------------|----------------------------|--------------------------------------|
| | | | | | | | | RUSHIN | G | | | | | | |
| | | SCORIN | G | PASSING YA | RDS | CARRIE | S | YARDS | | RECEPTION | ONS | RECEIVING YARDS | TACKLES | SOLO TACKLES | SACKS |
| DATE | OPPONENT | PLAYER | NO. | PLAYER | NO. | PLAYER | NO. | PLAYER | NO. | PLAYER | NO. | PLAYER NO. | PLAYER NO. | PLAYER NO. | PLAYER NO. |
| 09/13 | at Minnesota | D. Adams | 12 | A. Rodgers | 364 | A. Jones | 16 | A. Jones | 66 | D. Adams | 14 | D. Adams 156 | C. Kirksey 12 | | J. Alexander 1.0 Z. Smith |
| 09/20 | Detroit | A. Jones | 18 | A. Rodgers | 240 | A. Jones | 18 | A. Jones | 168 | A. Jones | 4 | A. Jones 68 | C. Kirksey 12 | C. Kirksey 10 | R. Gary 1.5 |
| 09/27 | at New Orleans | M. Crosby | 13 | A. Rodgers | 283 | A. Jones | 16 | A. Jones | 69 | A. Lazard | 6 | A. Lazard 146 | T. Summers 9 | T. Summers 6 | K. Keke 2.0 |
| 10/05 | Atlanta | R. Tonyan | 18 | A. Rodgers | 327 | A. Jones | 15 | A. Jones | 71 | J. Williams | 8 | R. Tonyan 98 | Z. Smith 8 | Z. Smith 6 T. Summers | Z. Smith 3.0 |
| 10/18 | at Tampa Bay | A. Jones | 6 | A. Rodgers | 160 | A. Jones | 10 | J. Williams | 34 | D. Adams | 6 | D. Adams 61 | K. Barnes 10 | K. Barnes 7 | |
| 10/25 | at Houston | D. Adams | 12 | A. Rodgers | 283 | J. Williams | 19 | J. Williams | 77 | D. Adams | 13 | D. Adams 196 | K. Barnes 8 | K. Martin 6 | K. Barnes 1.0 A. Amos Z. Smith |
| 11/01 | Minnesota | - | | | | | | | | - | | - | - | | |
| 11/05 | at San Francisco | - | | | | - | | | | - | | - | - | | |
| 11/15 | Jacksonville | - | | | | | | | | - | | - | | | |
| 11/22 | at Indianapolis | | | | | | | | | - | | - | | | |
| 11/29 | Chicago | | | | | | | | | - | | - | | | |
| 12/06 | Philadelphia | | | | | | | | | - | | | | | |
| 12/13 | at Detroit | - | | | | | | | | - | | | | | |
| 12/20 | Carolina | - | | | | - | | | | - | | | | | |
| 12/27 | Tennessee | - | | | | - | | | | - | | | | | |
| 01/03 | at Chicago | - | | | | - | | | | - | | - | - | - | |
| | | D. ADAMS A. JONES | 2 | A. RODGERS | 6 | A. JONES | 5 | A. JONES | 4 | D. ADAMS | 3 | | C. KIRKSEY 2 K. BARNES | C. KIRKSEY 2 T. SUMMERS | Z. SMITH 3 |

| | | | | | | | | OP. | PON | ENTS | | | | | | | | | |
|-------|------------------|--|-----|-----------------|-----|--------------|-----|------------------------|-----|----------------------------|-----|---------------|-----|------------------------|-----|--------------------------|-----|----------------------------|-----|
| | | SCORING | | PASSIN YARDS | | CARRIE | | RUSHIN | | RECEPTION | _ | RECEIVING YA | _ | - | | SOLO TACKI | - | SACKS | |
| DATE | OPPONENT | PLAYER | NO. | PLAYER | NO. | PLAYER | NO. | PLAYER | | | NO. | PLAYER | NO. | PLAYER | NO. | PLAYER | NO. | PLAYER | NO. |
| 09/13 | at Minnesota | D. Cook | 16 | K. Cousins | 259 | D. Cook | | D. Cook A. Mattison | 50 | A. Thielen | 6 | A. Thielen | 110 | E. Kendricks | | E. Kendricks H. Hill | 7 | | |
| 09/20 | Detroit | K. Johnson M. Jones Jr. M. Hall | 6 | M. Stafford | 244 | K. Johnson | 8 | A. Peterson | 41 | D. Swift | 5 | T. Hockenson | 62 | J. Okudah | 7 | J. Okudah | 7 | J. Collins Sr. | 1.0 |
| 09/27 | at New Orleans | A. Kamara W. Lutz | 12 | D. Brees | 288 | L. Murray | | L. Murray A. Kamara | 58 | A. Kamara | 13 | A. Kamara | 139 | M. Jenkins | 9 | M. Jenkins | 7 | D. Davis | 1.0 |
| 10/05 | Atlanta | T. Gurley II | 12 | M. Ryan | 285 | T. Gurley II | 16 | T. Gurley II | 57 | O. Zaccheaus | 8 | O. Zaccheaus | 86 | D. Jones F. Oluokun | | D. Jones K. Sheffield | 6 | C. Harris | 1.0 |
| 10/18 | at Tampa Bay | R. Jones II | 12 | T. Brady | 166 | R. Jones II | 23 | R. Jones II | | C. Godwin R. Gronkowski | 5 | R. Gronkowski | 78 | D. White | 10 | D. White | 9 | L. David J. Pierre-Paul | 1.5 |
| 10/25 | at Houston | K. Fairbairn | 8 | D. Watson | 309 | D. Johnson | 14 | D. Johnson | 42 | R. Cobb | 8 | R. Cobb | 95 | Z. Cunningham | 11 | T. Adams | 5 | | |
| 11/01 | Minnesota | - | | - | | | | | | - | | - | | - | | - | | | |
| 11/05 | at San Francisco | - | | - | | | | | | - | | - | | - | | - | | | |
| 11/15 | Jacksonville | | | - | | | | | | - | | - | | - | | - | | | |
| 11/22 | at Indianapolis | | | - | | | | | | - | | - | | - | | | | | |
| 11/29 | Chicago | | | | | | | | | - | | - | | - | | - | | | |
| 12/06 | Philadelphia | - | | - | | | | | | - | | - | | - | | - | | | |
| 12/13 | at Detroit | - | | - | | | | | | - | | - | | - | | - | | - | |
| 12/20 | Carolina | - | | - | | | | | | - | | - | | - | | - | | | |
| 12/27 | Tennessee | - | | - | | | | | | - | | - | | - | | - | | | |
| 01/03 | at Chicago | - | | - | | | | | | - | | - | | - | | - | | - | |

TURNOVER CHART

| | | 2020 REGULAR SEASON - DEFENSIVE TAKEAWAYS | | | | |
|-------|------------------|---|------|-------|---------|--------|
| DATE | OPPONENT | TAKEAWAY | QTR. | SCORE | YD-LINE | RESULT |
| 09/13 | at Minnesota | J. Alexander INT (K. Cousins) | 2 | 15-7 | MIN-41 | TD |
| 09/20 | Detroit | C. Sullivan INT (M. Stafford) | 3 | 42-21 | DET-7 | TD |
| 09/27 | at New Orleans | Z. Smith FR (Z. Smith FF) | 4 | 27-27 | GB-43 | FG |
| 10/05 | Atlanta | None | | | | |
| 10/18 | at Tampa Bay | None | | | | |
| 10/25 | at Houston | A. Amos FR (H. Black FF) | 4 | 35-20 | GB-32 | EOG |
| 11/01 | Minnesota | | | | | |
| 11/05 | at San Francisco | | | | | |
| 11/15 | Jacksonville | | | | | |
| 11/22 | at Indianapolis | | | | | |
| 11/29 | Chicago | | | | | |
| 12/06 | Philadelphia | | | | | |
| 12/13 | at Detroit | | | | | |
| 12/20 | Carolina | | | | | |
| 12/27 | Tennessee | | | | | |
| 01/03 | at Chicago | | | | | |

| | | 2020 REGULAR SEASON - OFFENSIVE GIVEAWAYS | | | | |
|-------|------------------|---|------|-------|---------|--------|
| DATE | OPPONENT | GIVEAWAY | QTR. | SCORE | YD-LINE | RESULT |
| 9/13 | at Minnesota | None | | | | |
| 9/20 | Detroit | None | | | | |
| 9/27 | at New Orleans | None | | | | |
| 10/5 | Atlanta | None | | | | |
| 10/18 | at Tampa Bay | A. Rodgers INT (J. Dean) | 2 | 10-7 | GB-32 | TD |
| | | A. Rodgers INT (M. Edwards) | 2 | | GB-39 | TD |
| 10/25 | at Houston | None | | | | |
| 11/01 | Minnesota | •• | | | | |
| 11/05 | at San Francisco | | | | | |
| 11/15 | Jacksonville | ** | | | | |
| 11/22 | at Indianapolis | ** | | | | |
| 11/29 | Chicago | ** | | | | |
| 12/06 | Philadelphia | ** | | | | |
| 12/13 | at Detroit | ** | | | | |
| 12/20 | Carolina | ** | | | | |
| 12/27 | Tennessee | ** | | | | |
| 01/03 | at Chicago | | | | | |

| 2020 REGULAR SEASON - TURNOVERS | | | | | | | |
|---------------------------------|--|--|--|--|--|--|--|
| Offense: | 2 Giveaways 14 Points (2 TD, 0 FG) | Ratio | | | | | |
| Defense: | 4 Takeaways 17 Points (2 TD, 1 FG) | +2 (4 takes, 2 gives) | | | | | |
| Special Teams: | 0 Giveaways 0 Points (0 TD, 0 FG) 0 Takeaways 0 Points (0 TD, 0 FG) | Points Off Turnovers Ratio +3 (17 scored, 14 allowed) | | | | | |

TAKEAWAY/GIVEAWAY CHART

| | | GB +/- | GB | POINTS OFF | GB | POINTS OFF | POINTS OFF |
|-------|------------------|--------|------------------|------------|------------------|------------|------------|
| DATE | OPPONENT | RATIO | TAKES | TAKES | GIVES | GIVES | TO RATIO |
| 09/13 | at Minnesota | +1 | 1 (0 FUM, 1 INT) | 7 | 0 (0 FUM, 0 INT) | 0 | +7 |
| 09/20 | Detroit | +1 | 1 (0 FUM, 1 INT) | 7 | 0 (0 FUM, 0 INT) | 0 | +7 |
| 09/27 | at New Orleans | +1 | 1 (1 FUM, 0 INT) | 3 | 0 (0 FUM, 0 INT) | 0 | +3 |
| 10/05 | Atlanta | 0 | 0 (0 FUM, 0 INT) | 0 | 0 (0 FUM, 0 INT) | 0 | 0 |
| 10/18 | at Tampa Bay | -2 | 0 (0 FUM, 0 INT) | 0 | 2 (0 FUM, 2 INT) | 14 | -14 |
| 10/25 | at Houston | +1 | 1 (1 FUM, 0 INT) | 0 | 0 (0 FUM, 0 INT) | 0 | 0 |
| 11/01 | Minnesota | | | | | | |
| 11/05 | at San Francisco | | | | | | |
| 11/15 | Jacksonville | | | | | | |
| 11/22 | at Indianapolis | | | | | | |
| 11/29 | Chicago | | | | | | |
| 12/06 | Philadelphia | | | | | | |
| 12/13 | at Detroit | | | | | | |
| 12/20 | Carolina | | | | | | |
| 12/27 | Tennessee | | | | | | |
| 01/03 | at Chicago | | | | | | |
| | TOTALS | +2 | 4 (2 FUM, 2 INT) | 17 | 2 (0 FUM, 2 INT) | 14 | +3 |

TEAM HIGHS AND LOWS

| A | | | 2020 RI | EGULAR SEASON GREEN BAY PACKERS OFFENSIVE HIGHS AN | ID LOWS | | |
|--|---------|--------|-----------------|--|----------------|---------|--------|
| 10 | шен | L DATE | | (THROUGH WEEK 7) | | L DATE | Low |
| 19 9/13 at Minnesota Points in a Buarter at Tumps Boy 10/18 0 0 0 0 0 0 0 0 0 | 43 | 9/13 | at Minnesota | Points | at Tampa Bay | 10/18 | 10 |
| Section | 19 | 9/13 | at Minnesota | Points in a Quarter | at Tampa Bay | 10/18 | 0 |
| 1973 31 | 25 | 9/20 | vs. Detroit | | at Tampa Bay | 10/18 | |
| 11 913 alt Minnesota Florar Het Yards | 76 | 9/13 | at Minnesota | Total Plays | at New Orleans | 9/27 | |
| 11 9/13 at Momesota First Downs Rushing w. Aluntary 105 4 4 5 5 5 5 5 5 5 | 522 | 9/13 | at Minnesota | Total Net Yards | at Tampa Bay | 10/18 | 201 |
| 1972 1973 1974 1975 | 31 | 9/13 | | Total First Downs | at Tampa Bay | 10/18 | 13 |
| 17 9/13 14 Memesche First Downs Passing 11 16 18 18 17 17 18 18 18 18 | | 3/13 | at willingsota | i not bowns mushing | | | , , |
| 1.00 | | 9/13 | at Minnesota | First Downs Passing | at Tampa Bay | 10/18 | 9 |
| 1.00 | | 9/20 | vs. Detroit | First Down Penalties Third Down Efficiency | at Tampa Bay | | /11 2% |
| Section Section Parameter Parameter Section Parameter Section Parameter Section Sectio | 7.4 | 1 9/20 | | Average Yards Per Play | at Tampa Bay | 10/18 | 3.3 |
| Section Section Parameter Parameter Section Parameter Section Parameter Section Sectio | 259 | 9/20 | vs. Detroit | Total Net Yards Rushing | vs. Atlanta | 10/5 | 88 |
| 10 10 10 10 10 10 10 10 | 35 | 9/20 | vs. Detroit | | at Tampa Bay | 10/18 | 21 |
| 10 10 10 10 10 10 10 10 | 7.4 | 9/20 | vs. Detroit | Rushing Average Tarus | vs. Atlanta | 10/5 | 0.4 |
| 10 10 10 10 10 10 10 10 | 364 | 9/13 | at Minnesota | Total Net Yards Passing | at Tampa Bay | 10/18 | 107 |
| 1016 2 1017 2 1018 2 1018 2 2 2 2 2 2 2 2 2 | 44 | 9/13 | at Minnesota | Passing Attempts | vs. Detroit | 9/20 | 30 |
| 1016 2 1017 2 1018 2 1018 2 2 2 2 2 2 2 2 2 | | 9/13 | | Passing Completions Passing Touchdowns | at Tampa Bay | | 16 |
| 2 | 9.3 | 10/5 | | Passing Yards Average | at Tampa Bay | 10/18 | 2.7 |
| A New Orleans | 2 | 10/18 | at Tampa Bay | Passes Thrown for Interception | at Minnesota | 9/13 | 0 |
| 10/18 at Tampa Bay Times Sacked at Houston 10/25 0 0 1 10/25 | | | | | vs. Detroit | 9/20 | |
| 10 10 10 10 10 10 10 10 | | | | | at New Orleans | 10/5 | |
| S | | | | | at Houston | | |
| Sade Yards Lost | 5 | 10/18 | at Tampa Bay | Times Sacked | at Minnesota | 9/13 | 0 |
| 10.18 at Tampa Bay DB Sacks at Houston 10.25 | E0. | 10/10 | at Tamas Day | Cook Youde Loot | | | |
| Total Punts | 33 | 10/18 | ат таптра вау | SAUK TAFOS LOST | at Houston | 10/25 | 0 |
| Total Punts | 5 | 10/18 | at Tampa Bay | QB Sacks | at Minnesota | 9/13 | 0 |
| Total Punt Yards | _ | | | T-1-1-7 | at Houston | 10/25 | |
| 46.1 1018 at Tampa Bay Pent Bross Average Yards at New Orleans 927 38 | 7 | 10/18 | at Tampa Bay | Total Punts | at Minnesota | 9/13 | 1 |
| 42.1 10.18 at Tampa Bay Punt Gross Average Yards at New Orleans 9.27 38 | 325 | 10/18 | at Tampa Bav | Total Punt Yards | at New Orleans | 9/27 | 38 |
| 2 9/20 vs. Detroit | 46.4 | 10/18 | at Tampa Bay | Punt Gross Average Yards | at New Orleans | 9/27 | 38 |
| 11 | 42.7 | 9/20 | vs. Detroit | | at New Orleans | 9/27 | 24 |
| 11 | 2 | 9/20 | vs. Detroit | Pull neturiis | at New Orleans | 10/18 | 0 |
| 11.0 | 11 | 10/5 | vs. Atlanta | Punt Return Yards | at Minnesota | 9/13 | 0 |
| 10.0 10.5 vs. Atlanta Punt Return Yards Average at New Orleans 9/13 1 10.0 2 2 9/20 vs. Detroit Kickoff Returns at Tampa Bay 10/18 3 4 1 10/18 4 1 1 10/18 4 1 1 1 1 1 1 1 1 1 | | | | | at New Orleans | 9/27 | |
| 1018 | 11.0 | 10/5 | vo Atlanta | Dunt Daturn Varda Avaraga | at Tampa Bay | 10/18 | 0.0 |
| 1018 | 11.0 | 10/3 | VS. Atlanta | Full netulii Talus Avelage | at New Orleans | 9/27 | 0.0 |
| Second Page Page | | | | | l at Tampa Bay | I 10/18 | |
| Second Page Page | | 9/20 | | | at Tampa Bay | 10/18 | |
| Total Fumbles | 54 8 | 9/20 | vs. Atlanta | KICKOTI METURN YAROS Total Penalties | at New Orleans | 9/27 | 2 |
| 1 9/13 at Minnesota Total Fumbles 9/20 at New Orleans vs. Attanta at Houston at New Orleans vs. Attanta at Houston at New Orleans vs. Attanta at Tampa Bay at Total Tampa Bay at Houston at | | 10/18 | | | at New Orleans | 9/27 | 10 |
| V. Atlanta at Houston 10/25 10/2 | | | | Total Fumbles | vs. Detroit | 9/20 | |
| 10 9/13 at Minnesota Fumbles Lost at Minnesota y13 0 y13 0 x ws. Detroit y10 y20 x x ws. Detroit y10 y20 x x x x x x x x x | | | | | at New Orleans | 9/2/ | |
| Publish | | | | | | | |
| Alt:16 | 0 | 9/13 | at Minnesota | Fumbles Lost | at Minnesota | 9/13 | 0 |
| Alt:16 | | | | | vs. Detroit | 9/20 | |
| At At At At At At At At | | | | | vs Atlanta | 10/5 | |
| Attrice | | | | | at Tampa Bay | 10/18 | |
| 2 | 44.40 | 0/40 | -1.10 | Time of December | at Houston | 10/25 | 00.54 |
| | | | | | at Minnecota | 0/13 | 28:54 |
| | - | 10,10 | at rampa bay | 1411104013 | | 9/20 | " |
| Commonstration | | | | | at New Orleans | 9/27 | |
| No. Company Company | | | | | | | |
| HIGH DATE OPPONENT CATEGORY OPPONENT DATE LOW | | | | | at Houston | 10/20 | |
| HIGH DATE OPPONENT CATEGORY OPPONENT DATE LOW | | | 2020 RI | FGIII AR SEASON GREEN RAY PACKERS DEFENSIVE HIGHS AN | IN I NWS | | |
| HIGH DATE OPPONENT AT EATEGORY OPPONENT AT EATEMPS AT EATEMPS Points AT EATEMPS AT EATEMPS POINTS AT EATEMPS POINTS AT EATEMPS AT EATEMPS AT EATEMPS POINTS AT EATEMPS AT EATEMPS AT EATEMPS AT EATEMPS POINTS AT EATEMPS | | | 2020111 | (THROUGH WEEK 7) | 10 10110 | | |
| 28 | | DATE | OPPONENT | CATEGORY | OPPONENT | DATE | |
| Second Color | 38 | | | | | | |
| 28 | 20 | 10/10 | ат таптра вау | I Units in a Quarter | vs. Detroit | 9/20 | " |
| 28 | | | | | vs. Atlanta | 10/5 | |
| 28 | | | | | at Tampa Bay | 10/18 | |
| Total Touchdowns | 28 | 10/18 | at Tamna Bav | Points in a Half | at Houston | 10/25 | 0 |
| Total Plays | | | | | vs. Atlanta | 10/5 | |
| 397 9/27 at New Orleans Total Net Yards vs. Detroit 9/20 307 | | | | | at Houston | 10/25 | |
| 25 9/13 at Minnesota Total First Downs Rushing vs. Detroit 9/20 19 115 10/5 vs. Atlanta First Downs Rushing at Houston 10/25 4 10/5 10/5 vs. Atlanta First Downs Penalties vs. Detroit 9/20 1 10/5 | | | | Total Net Yards | | | |
| 10 | 25 | 9/13 | at Minnesota | Total First Downs | vs. Detroit | 9/20 | 19 |
| 3 9/13 at Minnesota First Down Penalties vs. Detroit 9/20 1 vs. Atlanta 10/5 vs. Atlanta 10/ | 10 | 9/13 | | First Downs Rushing | at Houston | 10/25 | 4 |
| Second S | | 10/5 | vs. Atlanta | First Down Passing | | | 9 |
| 10.0% 9/13 at Minnesota Third Down Efficiency vs. Atlanta 10/5 25.0% | 3 | 3/13 | at wiiiillesota | I II ST DOWN FEIIGILIES | | 10/5 | , i |
| 50.0% 9/13 at Minnesota Third Down Efficiency vs. Atlanta 10/5 25.0% | | | | | at Houston | 10/25 | |
| 10/18 at Tampa Bay at Memoreota at New Orleans 27 20 at New Orleans 27 at New Orleans 27 at New Orleans 28 at Tampa Bay 10/18 166 at Tampa Bay 10/18 167 at Tampa Bay 10/18 17 at New Orleans 25 at Tampa Bay 10/18 17 at New Orleans 25 at Tampa Bay 10/18 17 at New Orleans 27 at New Orleans 28 at New Orleans 28 at New Orleans 27 at | 50.0% | 9/13 | at Minnesota | Third Down Efficiency | vs. Atlanta | 10/5 | 25.0% |
| 35 10/18 at Tampa Bay Rushing Attempts at New Orleans 9/27 20 | 158 | 10/18 | | Total Net Yards Rushing | vs. Atlanta | 10/5 | |
| 6.1 9/13 at Minnesota At Mew Orleans At Minnesota At Mew Orleans At Minnesota At Minneso | 35 | 10/18 | at Tampa Bay | Rushing Attempts | at New Orleans | 9/27 | 20 |
| 286 10/25 at Houston Total Net Yards Passing at Houston Total Net Yards Passing at Tampa Bay 10/18 166 at Tampa Bay 10/18 166 at Tampa Bay 10/18 166 at Tampa Bay 10/18 176 at Tampa Bay 10/18 10/1 | 6.1 | 9/13 | at Minnesota | Rushing Average Yards | vs. Atlanta | 10/5 | 3.1 |
| 286 10/25 at Houston Total Net Yards Passing at Tampa Bay 10/18 166 39 | 2 | 9/13 | at Minnesota | Hushing Touchdowns | | 10/25 | 0 |
| 29 9/27 at New Orleans Passing Completions at lampa Bay 10/18 17 3 9/27 at New Orleans Passing Touchdowns vs. Atlanta 10/5 0 0 0 0 0 0 0 0 0 | 286 | 10/25 | at Houston | Total Net Yards Passing | at Tampa Bay | 10/18 | 166 |
| 29 9/27 at New Orleans Passing Completions at lampa Bay 10/18 17 3 9/27 at New Orleans Passing Touchdowns vs. Atlanta 10/5 0 0 0 0 0 0 0 0 0 | 39 | 10/5 | vs. Atlanta | Passing Attempts | at Minnesota | 9/13 | 25 |
| 1 9/15 at winnesota Fasses infown for interception at vew Orleans 9/27 0 vs. Atlanta 10/5 at Tampa Bay 10/18 at Houston 10/25 at Houston 10/25 at Houston 10/25 at Houston 10/25 at Tampa Bay 10/18 0 at Tampa Bay 10/18 | 29 | 9/27 | at New Orleans | Passing Completions | at Tampa Bay | 10/18 | 17 |
| 1 9/15 at winnesota Fasses infown for interception at vew Orleans 9/27 0 vs. Atlanta 10/5 at Tampa Bay 10/18 at Houston 10/25 at Houston 10/25 at Houston 10/25 at Houston 10/25 at Tampa Bay 10/18 0 at Tampa Bay 10/18 | 9.2 | 9/13 | | Passing Yards Average | vs. Atlanta | | |
| vs. Atlanta 10/5 at Tampa Bay 10/18 at Tampa Bay 10/18 at Houston 10/25 at Houston 10/25 at Houston 10/25 at Houston 10/18 0 36 10/5 vs. Atlanta Sack Yards Lost at Tampa Bay 10/18 0 | 1 | 9/13 | | Passes Thrown for Interception | at New Orleans | 9/27 | 0 |
| 4 9/20 vs. Detroit Times Sacked at Tampa Bay 10/18 0 36 10/5 vs. Atlanta Sack Yards Lost at Tampa Bay 10/18 0 | | | | | vs. Atlanta | 10/5 | |
| 4 9/20 vs. Detroit Times Sacked at Tampa Bay 10/18 0 36 10/5 vs. Atlanta Sack Yards Lost at Tampa Bay 10/18 0 | | | | | at Houston | | |
| 36 10/5 vs. Atlanta | | 9/20 | | Times Sacked | at Tampa Bay | 10/18 | 0 |
| 4 9/20 VS. DETFORT UB SACKS AT LAMPA BAY 10/18 0 | | | | | at Tampa Bay | | |
| | 4 | 1 9/20 | vs. Detroit | I UD SACKS | г астапра вау | IU/I8 | 1 0 |

TEAM HIGHS AND LOWS

| 5 | 9/20 | vs. Detroit | Total Punts | at Minnesota | 9/13 | 2 |
|-------|-------|----------------|---------------------------|--|-------------------------------|-------|
| 271 | 9/20 | vs. Detroit | Total Punt Yards | at Minnesota | 9/13 | 80 |
| 54.2 | 9/20 | vs. Detroit | Punt Gross Average Yards | at New Orleans | 9/27 | 38.3 |
| 53 | 9/20 | vs. Detroit | Punt Net Average Yards | vs. Atlanta | 10/5 | 37 |
| 4 | 10/18 | at Tampa Bay | Punt Returns | at Minnesota vs. Detroit vs. Atlanta | 9/13 9/20 10/5 | 0 |
| 30 | 10/18 | at Tampa Bay | Punt Return Yards | at Minnesota vs. Detroit vs. Atlanta | 9/13 9/20 10/5 | 0 |
| 14.0 | 9/27 | at New Orleans | Punt Return Yards Average | at Minnesota vs. Detroit vs. Atlanta | 9/13 9/20 10/5 | 0.0 |
| 3 | 9/27 | at New Orleans | Kickoff Returns | at Houston | 10/25 | 0 |
| 78 | 9/27 | at New Orleans | Kickoff Return Yards | at Houston | 10/25 | 0 |
| 8 | 9/27 | at New Orleans | Total Penalties | at Tampa Bay | 10/18 | 0 |
| 83 | 9/27 | at New Orleans | Penalty Yards | at Tampa Bay | 10/18 | 0 |
| 3 | 9/27 | at New Orleans | Total Fumbles | at Minnesotá vs. Detroit vs. Atlanta at Tampa Bay | 9/13 9/20 10/5 10/18 | 0 |
| 1 | 9/27 | at New Orleans | Fumbles Lost | at Minnesotá vs. Detroit vs. Atlanta at Tampa Bay | 9/13 9/20 10/5 10/18 | 0 |
| 31:06 | 10/25 | at Houston | Time of Possession | at Minnesota | 9/13 | 18:44 |
| 1 | 9/13 | at Minnesota | Turnovers | vs. Atlanta | 10/5 | 0 |

INDIVIDUAL SINGLE-GAME HIGHS

| Touchdowns | 3 | S INDIVIDUAL SINGLE-GAME Robert Tonyan | vs. Falcons | 10/05 | 2 | Ronald Jones II | at Buccaneers | 10/1 |
|--|----------|---|--------------------------|----------------|------|------------------------------|----------------------------|--------------|
| | | Aaron Jones | vs. Lions | 09/20 | | Todd Gurley II | vs. Falcons | 10/0 |
| | | | | | | Alvin Kamara | at Saints | 09/2 |
| | | | | | | Dalvin Cook | at Vikings | 09/1 |
| | | | | 00/40 | 00 | Adam Thielen | at Vikings | 09/1 |
| Passes Attempted | 44 | Aaron Rodgers | at Vikings | 09/13 | 39 | Deshaun Watson | at Texans vs. Falcons | 10/2 |
| Passes Completed | 32 | Aaron Rodgers | at Vikings | 09/13 | 29 | Matt Ryan Deshaun Watson | at Texans | 10/0 |
| asses completed | 32 | Maioli nougeis | at vikiliys | 09/13 | 23 | Drew Brees | at Saints | 09/2 |
| Completion Percentage | 81.8 | Aaron Rodgers | vs. Falcons | 10/05 | 80.5 | Drew Brees | at Saints | 09/2 |
| Passing Yards | 364 | Aaron Rodgers | at Vikings | 09/13 | 309 | Deshaun Watson | at Texans | 10/2 |
| Yards Per Attempt | 9.9 | Aaron Rodgers | vs. Falcons | 10/05 | 10.4 | Kirk Cousins | at Vikings | 09/1 |
| Touchdown Passes | 4 | Aaron Rodgers | at Texans | 10/25 | 3 | Drew Brees | at Saints | 09/2 |
| | | Aaron Rodgers | vs. Falcons | 10/05 | | | | |
| Pass Receptions | 14 | Aaron Rodgers | at Vikings | 09/13 | 13 | Alvin Kamara | at Saints | 09/2 |
| Receiving Yards | 196 | Davante Adams Davante Adams | at Vikings at Texans | 09/13 10/25 | 139 | Alvin Kamara | at Saints | 09/2 |
| Touchdown Receptions | 3 | Robert Tonyan | vs. Falcons | 10/25 | 2 | Alvin Kamara | at Saints | 09/2 |
| Touchiuown ricocpiions | - | Hobort Follyan | V3. 1 0100113 | 10/00 | - | Adam Thielen | at Vikings | 09/1 |
| Rushing Yards | 168 | Aaron Jones | vs. Lions | 09/20 | 113 | Ronald Jones II | at Buccaneers | 10/1 |
| Rushing Attempts | 19 | Jamaal Williams | at Texans | 10/25 | 23 | Ronald Jones II | at Buccaneers | 10/1 |
| Rushing Average | 9.3 | Aaron Jones | vs. Lions | 09/20 | 5.9 | Adrian Peterson | vs. Lions | 09/2 |
| Rushing Touchdowns | 2 | Aaron Jones | vs. Lions | 09/20 | 2 | Ronald Jones II | at Buccaneers | 10/1 |
| | | | | | | Todd Gurley II | vs. Falcons | 10/0 |
| | | | | 00/00 | 407 | Dalvin Cook | at Vikings | 09/1 |
| Yards From Scrimmage | 236 | Aaron Jones | vs. Lions | 09/20 | 197 | Alvin Kamara | at Saints | 09/2 |
| Combined Net Yards Interceptions Made | 236 1 | Aaron Jones Chandon Sullivan | vs. Lions vs. Lions | 09/20 09/20 | 197 | Alvin Kamara Jamel Dean | at Saints at Buccaneers | 09/2 10/1 |
| iliterceptions made | ' | Jaire Alexander | at Vikings | 09/13 | ' | Mike Edwards | at Buccaneers | 10/1 |
| Interceptions Thrown | 2 | Aaron Rodgers | at Buccaneers | 10/18 | 1 | Matthew Stafford | vs. Lions | 09/2 |
| пистоорионо титоми | _ | 7 tar on 11 dagoro | at Daddandord | 10/10 | | Kirk Cousins | at Vikings | 09/1 |
| INT Return Yards | 7 | Chandon Sullivan | vs. Lions | 09/20 | 37 | Mike Edwards | at Buccaneers | 10/1 |
| Tackles | 12 | Christian Kirksey | vs. Lions | 09/20 | 11 | Zach Cunningham | at Texans | 10/2 |
| | | Christian Kirksey | at Vikings | 09/13 | | Eric Kendricks | at Vikings | 09/1 |
| Sacks | 3.0 | Za'Darius Smith | vs. Falcons | 10/05 | 1.5 | Lavonte David | at Buccaneers | 10/1 |
| | | | | | _ | Jason Pierre-Paul | at Buccaneers | 10/1 |
| Punts | 7 | JK Scott | at Buccaneers | 10/18 | 5 | Bradley Pinion | at Buccaneers | 10/1 |
| Punts Inside the 20 | 3 | JK Scott | vs. Lions | 09/20 | 2 | Jack Fox | vs. Lions | 09/2 10/2 |
| Pullis Ilisiue tile 20 | 3 | JK SCOLL | VS. LIUIIS | 09/20 | 2 | Bryan Anger Jack Fox | at Texans vs. Lions | 09/2 |
| Punting Average | 51.8 | JK Scott | at Texans | 10/25 | 54.2 | Jack Fox | vs. Lions | 09/2 |
| Punt Returns | 1 | Darrius Shepherd | at Texans | 10/25 | 4 | Jaydon Mickens | at Buccaneers | 10/1 |
| | | Tyler Ervin | vs. Falcons | 10/05 | | | | |
| | | Tyler Ervin | vs. Lions | 09/20 | | | | |
| | | Josh Jackson | vs. Lions | 09/20 | | | | |
| | | Tyler Ervin | at Vikings | 09/13 | | | | |
| Punt Return Yards | 11 | Tyler Ervin | vs. Falcons | 10/05 | 30 | Jaydon Mickens | at Buccaneers | 10/1 |
| Kickoff Returns | 2 | Darrius Shepherd | at Texans | 10/25 | 3 | Deonte Harris | at Saints | 09/2 |
| | | Tyler Ervin Tyler Ervin | vs. Falcons at Saints | 10/05 09/27 | | | | |
| | | Tyler Ervin | vs. Lions | 09/20 | | | | |
| Kickoff Return Yards | 54 | Tyler Ervin | vs. Falcons | 10/05 | 78 | Deonte Harris | at Saints | 09/2 |
| Field Goals Attempted | 3 | Mason Crosby | at Saints | 09/27 | 3 | Ka'imi Fairbairn | at Texans | 10/2 |
| | | | | | | Wil Lutz | at Saints | 09/2 |
| Field Goals Made | 3 | Mason Crosby | at Saints | 09/27 | 3 | Wil Lutz | at Saints | 09/2 |
| | | | _ | | | | | |
| | | BAY PACKERS LONGEST PLAY | | 00.00 | 40 | Ab da Kana | 40 | 00.17 |
| Run From Scrimmage | 75 | Aaron Jones | vs. Lions | 09/20 | 49 | Alvin Kamara | at Saints | 09/2 |
| Touchdown Run | 75 72 | Aaron Jones Aaron Rodgers | vs. Lions at Saints | 09/20 | 5 | Todd Gurley II Drew Brees | vs. Falcons at Saints | 10/0 |
| Passing Long Touchdown Pass Long | 45 | Aaron Rodgers Aaron Rodgers | at Saints at Texans | 10/25 | 52 | Drew Brees Drew Brees | at Saints at Saints | 09/2 |
| roudiluuwii r'ass Luify | 40 | Aaron Rodgers | at Vikings | 09/13 | UL | PIGM DIGGS | at Odlillo | 00/2 |
| Pass Reception | 72 | Allen Lazard | at Saints | 09/27 | 52 | Alvin Kamara | at Saints | 09/2 |
| Touchdown Reception | 45 | Davante Adams | at Texans | 10/25 | 52 | Alvin Kamara | at Saints | 09/2 |
| | | Marquez Valdes-Scantling | at Vikings | 09/13 | | | | |
| Interception Return | 7 | Chandon Sullivan | vs. Lions | 09/20 | 37 | Mike Edwards | at Buccaneers | 10/1 |
| Longest INT Return for T | | Chandon Sullivan | vs. Lions | 09/20 | 32 | Jamel Dean | at Buccaneers | 10/1 |
| Punt Return | 11 | Tyler Ervin | vs. Falcons | 10/05 | 14 | DeAndre Carter | at Texans | 10/2 |
| | | | | 10/05 | | Deonte Harris | at Saints | 09/2 |
| Kickoff Return | 34 | Tyler Ervin | vs. Falcons | 10/05 | 38 | K.J. Osborn | at Vikings | 09/1 |
| Punt | 62 | JK Scott | at Texans | 10/25 | 67 | Bryan Anger | at Texans | 10/2 |
| | 52 | Mason Crosby | at Saints | 09/27 | 50 | Jack Fox Ryan Succop | vs. Lions at Buccaneers | 09/2 10/1 |
| Field Goal | | | | | | | | |

TEAM RECORD WHEN...

| PACKERS REGULAR SEASON RECORD WHEN | | | | | | | | | |
|------------------------------------|--------|-----------|------------------------------------|--------|-----------|--|--|--|--|
| | 2020 | | | 2020 | | | | | |
| 0.7700DV | SEASON | FROM 1992 | 04750000 | SEASON | FROM 1992 | | | | |
| CATEGORY | W-L-T | W-L-T | CATEGORY | W-L-T | W-L-T | | | | |
| PACKERS AT LAMBEAU FIELD | 2-0 | 170-54-2 | ON SUNDAY NIGHT | 1-0 | 28-15 | | | | |
| PACKERS ON THE ROAD | 3-1 | 115-113 | ON THURSDAY NIGHT | 0-0 | 12-10 | | | | |
| PACKERS ON GRASS | 2-1 | 232-100-2 | ON MONDAY NIGHT | 1-0 | 28-22 | | | | |
| PACKERS ON ARTIFICIAL TURF | 3-0 | 53-67 | ON SATURDAY | 0-0 | 4-1 | | | | |
| PACKERS IN DOMES | 0-0 | 40-42 | | | | | | | |
| PACKERS OUTDOORS | 0-0 | 240-124-2 | KICKOFF AT 12:00 CDT | 3-0 | 155-83-2 | | | | |
| | | | KICKOFF AT 3:00/3:05/3:15/3:35 CDT | 0-1 | 57-36 | | | | |
| PACKERS SCORE FIRST | 4-1 | 189-63-2 | | | | | | | |
| OPPONENT SCORES FIRST | 1-0 | 94-104 | VS. NFC | 4-1 | 217-122-2 | | | | |
| | | | VS. NFC NORTH OVERALL | 2-0 | 126-62-2 | | | | |
| PACKERS LEAD AFTER 1ST QUARTER | 2-1 | 162-44-1 | VS. NFC NORTH AT HOME | 1-0 | 73-20-2 | | | | |
| PACKERS TRAIL AFTER 1ST QUARTER | 3-0 | 54-80 | VS. NFC NORTH ON THE ROAD | 1-0 | 53-42 | | | | |
| PACKERS LEAD AT HALFTIME | 4-0 | 219-41-2 | VS. AFC | 1-0 | 68-45 | | | | |
| PACKERS TRAIL AT HALFTIME | 1-1 | 53-108-1 | | | | | | | |
| SCORE TIED AT HALFTIME | 0-0 | 13-17 | OPPONENTS HAVE 100-YARD RUSHER | 0-1 | 50-55-1 | | | | |
| PACKERS LEAD AFTER 3RD QUARTER | 4-0 | 239-28-2 | WITH A 300-YARD PASSER | 2-0 | 80-39 | | | | |
| PACKERS TRAIL AFTER 3RD QUARTER | 0-1 | 31-131-1 | VERSUS A 100-YARD RECEIVER | 2-0 | 89-64-2 | | | | |
| GAME GOES TO OVERTIME | 0-0 | 10-8-2 | VERSUS A 300-YARD PASSER | 1-0 | 47-32-2 | | | | |
| | | | WITH A 100-YARD RECEIVER | 3-0 | 51-39 | | | | |
| PACKERS HAVE 100-YARD RUSHER | 1-0 | 79-20-1 | OPPONENTS HAVE 1 100-YARD RECEIVER | 2-0 | 34-45 | | | | |
| PACKERS HAVE 300 NET PASSING YARDS | 2-0 | 80-39 | | | | | | | |
| PACKERS HAVE 1 100-YARD RECEIVER | 3-0 | 133-57 | | | | | | | |

THE LAST TIME

| | THE LAST TIME | |
|--|--------------------------------------|--|
| BY PACKERS | | BY OPPONENT |
| | RUSHING | |
| * Never Has Happened * | 300 YARDS RUSHING | * Never Has Happened * |
| 218 yards, Ahman Green vs. Denver, 12/28/03 | 200 YARDS RUSHING | 210 yards, Adrian Peterson vs. Minnesota, 12/02/12 |
| 168 yards, Aaron Jones vs. Detroit, 09/20/20 | 100 YARDS RUSHING | 113 yards, Ronald Jones II @ Tampa Bay, 10/18/20 |
| 106 yards/106 yards, DeShawn Wynn/Ryan Grant vs. Detroit, 12/28/08 | TWO 100-YARD RUSHERS | * Never Has Happened * |
| * Never Has Happened * | FIVE TOUCHDOWNS RUSHING | * Never Has Happened * |
| 4 tds, Aaron Jones: (3, 5, 1, 18) @ Dallas, 10/06/19 | FOUR TOUCHDOWNS RUSHING | 4 tds, DeAngelo Williams: (1, 1, 1, 1) vs. Carolina, 11/30/08 |
| 3 tds, Aaron Jones: (5, 1, 13) vs. Carolina, 11/10/19 | THREE TOUCHDOWNS RUSHING | 3 tds, Rob Kelley: (10, 1, 4) @ Washington, 11/20/16 |
| 2 tds, Aaron Jones: (75, 14) vs. Detroit, 09/20/20 | TWO TOUCHDOWNS RUSHING | 2 tds, Ronald Jones II: (2, 1) @ Tampa Bay, 10/18/20 |
| Brandon Jackson: (6, 4)/Ryan Grant: (3, 56) vs. Seattle, 12/27/09 | TWO PLAYERS WITH TWO TD RUSHING | * Never Has Happened * |
| * Never Has Happened * | THREE PLAYERS WITH ONE TO RUSHING | * Never Has Happened * |
| 71 yards, Aaron Jones vs. Atlanta, 10/05/20 | 50-74 YARD RUSHING | 57 yards, Todd Gurley II vs. Atlanta, 10/05/20 |
| 77 yards, Jamaal Williams @ Houston, 10/25/20 | 75+ YARD RUSHING | 113 yards, Ronald Jones II @ Tampa Bay, 10/18/20 |
| 259 yards, Green Bay 42, Detroit 21 vs. Detroit, 09/20/20 | 200-299 YARDS RUSHING (TEAM) | 235 yards, Green Bay 38, Chicago 17 @ Chicago, 09/28/14 |
| 259 yards, Green Bay 42, Detroit 21 vs. Detroit, 09/20/20 | 200+ YARDS RUSHING (TEAM) | 235 yards, Green Bay 38, Chicago 17 @ Chicago, 09/28/14 |
| * Never Has Happened * | 300+ YARDS RUSHING (TEAM) RECEIVING | * Never Has Happened * |
| 132 yards/104/103 yards, Davante Adams/Jimmy Graham/Marquez Valdes-Scantling vs. San Francisco, 10/15/18 | TWO 100-YARD RECEIVERS | 125 yards/118 yards, Allen Robinson II/Anthony Miller vs. Chicago, 12/15/19 |
| 209 yards, Jordy Nelson vs. N.Y. Jets, 09/14/14 | 200 YARDS RECEIVING | 226 yards, Amari Cooper @ Dallas, 10/06/19 |
| 196 yards, Davante Adams @ Houston, 10/25/20 | 100 YARDS RECEIVING | 139 yards, Alvin Kamara @ New Orleans, 09/27/20 |
| * Never Has Happened * | FIVE TOUCHDOWN RECEPTIONS | * Never Has Happened * |
| * Never Has Happened * | FOUR TOUCHDOWN RECEPTIONS | * Never Has Happened * |
| 3 tds, Robert Tonyan: (19, 8, 21) vs. Atlanta, 10/05/20 | THREE TOUCHDOWN RECEPTIONS | 3 tds, Vincent Jackson: (23, 5, 29) @ San Diego, 11/06/11 |
| 2 tds, Davante Adams: (3, 45) @ Houston, 10/25/20 | TWO TOUCHDOWN RECEPTIONS | 2 tds, Alvin Kamara: (11, 52) @ New Orleans, 09/27/20 |
| Randall Cobb: (22, 3)/Jordy Nelson: (3, 11) @ Chicago, 09/28/14 | TWO PLAYERS WITH TWO TD RECEPTIONS | * Never Has Happened * |
| | PASSING | |
| * Never Has Happened * | 500 YARDS PASSING | 503 yards, Philip Rivers vs. San Diego, 10/18/15 |
| 44 att., Aaron Rodgers @ Minnesota, 09/13/20 | 40+ PASS ATTEMPTS | 53 att., Mitchell Trubisky vs. Chicago, 12/15/19 |
| 55 att., Aaron Rodgers @ Detroit, 12/29/19 | 50+ PASS ATTEMPTS | 53 att., Mitchell Trubisky vs. Chicago, 12/15/19 |
| 429 yards, Aaron Rodgers vs. Oakland, 10/20/19 | 400 YARDS PASSING | 463 yards, Dak Prescott @ Dallas, 10/06/19 |
| 327 yards, Aaron Rodgers vs. Atlanta, 10/05/20 | 300 YARDS PASSING | 309 yards, Deshaun Watson @ Houston, 10/25/20 |
| * Never Has Happened * | SEVEN TOUCHDOWN PASSES | * Never Has Happened * |
| 6 tds, Aaron Rodgers: (1, 4, 73, 40, 56, 18) vs. Chicago, 11/09/14 | SIX TOUCHDOWN PASSES | * Never Has Happened * |
| 5 tds, Aaron Rodgers: (21, 2, 37, 3, 74) vs. Oakland, 10/20/19 | FIVE TOUCHDOWN PASSES | 5 tds, Matthew Stafford: (8, 13, 2, 5, 12) vs. Detroit, 01/01/12 |
| 4 tds, Aaron Rodgers: (3, 3, 1, 45) @ Houston, 10/25/20 | FOUR TOUCHDOWN PASSES | 4 tds, Kirk Cousins: (14, 3, 75, 22) vs. Minnesota, 09/16/18 |
| * Never Has Happened * | FOUR OR MORE INTERCEPTION GAME | * Never Has Happened * |
| 3 tds, Aaron Rodgers: (5, 18, 1) @ New Orleans, 09/27/20 | THREE TOUCHDOWN PASSES | 3 tds, Drew Brees: (11, 10, 52) @ New Orleans, 09/27/20 |
| * Never Has Happened * | THREE INTERCEPTION GAME | * Never Has Happened * |
| 2 int, Ha Ha Clinton-Dix @ Chicago, 12/18/16 | TWO INTERCEPTION GAME | 2 int, Harrison Smith vs. Minnesota, 12/23/17 |
| 4 ints, Brett Favre vs. Chicago, 12/25/05 | FOUR INTERCEPTIONS THROWN | 4 ints, Nick Foles vs. St. Louis, 10/11/15 |
| 3 ints, Aaron Rodgers @ Carolina, 12/17/17 | THREE INTERCEPTIONS THROWN | 3 ints, Daniel Jones @ N.Y. Giants, 12/01/19 |
| 2 ints, Aaron Rodgers @ Tampa Bay, 10/18/20 | TWO INTERCEPTIONS THROWN | 2 ints, Mitchell Trubisky vs. Chicago, 12/15/19 |
| | COMBINED YARDS | |

THE LAST TIME

| 100 yards/323 yards, Aaron Jones/Aaron Rodgers @ Detroit, 12/29/19 | 100-YARD RUSHER AND 300-YARD PASSER | 108 yards/307 yards, Christian McCaffrey/Kyle Allen vs. Carolina, 11/10/19 |
|--|--|--|
| 156 yards/364 yards, Davante Adams/Aaron Rodgers @ Minnesota, 09/13/20 | 100-YARD RECEIVER AND 300-YARD PASSER | 125/118 yards/334 yards, Allen Robinson II/Anthony Miller/Mitchell Trubisky vs. Chicago, 12/15/19 |
| 154 yards/116 yards, Aaron Jones/Davante Adams @ Minnesota, 12/23/19 | 100-YARD RUSHER AND 100-YARD RECEIVER | 108 yards/120 yards, Christian McCaffrey/DJ Moore vs. Carolina, 11/10/19 |
| 120 yards/315 yards/113 yards, Eddie Lacy/Aaron . Rodgers Jordy Nelson @ Baltimore, 10/13/13 | 100-YARD RUSHER, 300-YARD PASSER, 100-YARD RECEIVER | 108 yards/307 yards/120 yards, Christian McCaffrey/Kyle Aller DJ Moore vs. Carolina, 11/10/19 |
| outy Notion & Baltimore, 10/10/10 | DEFENSE | 50 W0010 V3. Outolina, 11710/13 |
| 7 yards, Chandon Sullivan: (8:37) 9-M.Stafford pass short left intended for 80-D.Amendola INTERCEPTED by 39-C.Sullivan at DET.7. 39-C.Sullivan for 7 yards, TOUCHDOWN. Vs. Detroit, 09/20/20 | INTERCEPTED PASS RETURNED FOR A Touchdown | 32 yards, Jamel Dean: (12:50) (Shotgun) 12-A.Rodgers pass short left intended for 17-D.Adams INTERCEPTED by 35-J.Dean at GB 32: 35-J.Dean for 32 yards, TOUCHDOWN. @ Tampa Bay, 10/18/20 |
| 62 yards, Dean Lowry: (4.31) 66-L Wester reported in as eligible. 3-J.Winston sacked at 68 38 for -8 yards (97-K.Clark), LYMIMELE. (97-K.Clark) (97-K.Clark), RECOVERED by 68-94- D.Lowry at 68 38. 94-D.Lowry for 62 yards, TOUCHDOWN. Vs. Tampa Bay, 12/03/17 | FUMBLE RETURNED FOR A TOUCHDOWN | 15 yards, Desmond Trufant: (14:17) (Shotgun) 12- A.Rodgers sacked at 68 21 for -9 yards (44+ VBeasley), FUMBLES- (44+ VBeasley), FUMBLES-12-D Trufant of 15 yards, TOUCHDOWN. The Replay at 68 15.21-D.Trufant for 15 yards, TOUCHDOWN. The Replay Official reviewed the backward pass ruling, and the play was Upheld. The ruling on the field stands. @ Atlanta, 09/17/17 |
| Jaire Alexander: (11:43) 8-K.Cousins sacked in End Zone for -4 yards, SAFETY (23-J.Alexander). @ Minnesota, 09/13/20 | SAFETY SCORED | Mark Barron: (2:54) 33-A.Jones up the middle tackled in End Zone for -1 yards, SAFETY (26-M.Barron). @ L.A. Rams, 10/28/18 |
| Green Bay 22, Buffalo 0 vs. Buffalo, 09/30/18 | SHUTOUT | Detroit 31, Green Bay 0 vs. Detroit, 12/30/18 |
| 4.0 sk, Kabeer Gbaja-Biamila @ Chicago, 01/02/05 | FOUR SACK GAME | 4.0 sk, Chris Clemons @ Seattle, 09/24/12 |
| 3.0 sk, Za'Darius Smith vs. Atlanta, 10/05/20 | THREE SACK GAME | 3.0 sk, Ezekiel Ansah @ Detroit, 12/31/17 |
| 2.0 sk, Kingsley Keke @ New Orleans, 09/27/20 | TWO SACK GAME | 2.0 sk, Arik Armstead @ San Francisco, 11/24/19 |
| 96 yards, Green Bay 35, Houston 20 @ Houston, 10/25/20 | LESS THAN 100 RUSHING YARDS | 79 yards, Green Bay 35, Houston 20 @ Houston, 10/25/20 |
| 134 yards, Green Bay 23, Detroit 20 @ Detroit, 12/29/19 | LESS THAN 150 NET PASSING YARDS | 107 yards, Tampa Bay 38, Green Bay 10 @ Tampa Bay, 10/18/20 |
| 139 yards, Green Bay 23, Minnesota 10 @ Minnesota, 12/23/19 | LESS THAN 200 YARDS NET OFFENSE | 198 yards, San Francisco 37, Green Bay 8 @ San Francisco, 11/24/19 |
| 139 yards, Green Bay 23, Minnesota 10 @ Minnesota, 12/23/19 | LESS THAN 300 YARDS NET OFFENSE | 201 yards, Tampa Bay 38, Green Bay 10 @ Tampa Bay, 10/18/20 |
| 2 to, Tampa Bay 38, Green Bay 10 @ Tampa Bay, 10/18/20 | AT LEAST ONE TURNOVER | 1 to, Green Bay 35, Houston 20 @ Houston, 10/25/20 |
| 3 to, Green Bay 21, Chicago 13 vs. Chicago, 12/15/19 | FORCED THREE+ TURNOVERS | 3 to, Green Bay 23, Minnesota 10 @ Minnesota, 12/23/19 |
| | SPECIAL TEAMS | |
| 108 yards, Randall Cobb: 6-T.Morstead kicks 73 yards from NO 35 to GB -8. 18-R.Cobb for 108 yards, TOUCHDOWN. VS. New Orleans, 09/08/11 | KICKOFF RETURNED FOR A TOUCHDOWN | 99 yards, Andre Roberts: 2-M.Crosby kicks 64 yards from GB 35 to NYJ 1. 19-A.Roberts for 99 yards, TOUCHDOWN. @ N.Y. Jets, 12/23/18 |
| 55 yards, Micah Hyde: (5:04) 6-8.Martin punts 45 yards to GB 45, Center-48-D.Muhlbach. 33-M.Hyde for 55 yards, TOUCHDOWN. vs. Detroit, 12/28/14 | PUNT RETURNED FOR A TOUCHDOWN | 75 yards, Marcus Thigpen: (2:27) 8-T.Masthay punts 31 yards to BUF 25, Center-61-B.Goode. 11-M.Thigpen for 75 yards, TOUCHDOWN. @ Buffalo, 12/14/14 |
| * Never Has Happened * | BLOCKED FIELD GOAL RETURNED FOR A Touchdown | Lamar King: (8:10) 8-R.Longwell 50 yard field goal is BLOCKED (82-L King), Center-60-R.Davis, Holder-11-M.Hasselbeck, RECOVERED by SEA-24-S.Springs at 54 39.2 4-S.Springs for 61 yards, TOUCHDOWN, PENALTY on GB-11-M.Hasselbeck, Unsportsmanlike Conduct, 15 yards, enforced between downs. vs. Seattle, 11/01/99 |
| Geronimo Allison: (7:33) 6-M.Wile punt is BLOCKED by 81- G.Allison, Center-47-K.McDermott, RECOVERED by GB-37- J.Jackson at MIN -1. TOUCHDOWN. vs. Minnesota, 09/16/18 | BLOCKED PUNT RETURNED FOR A TOUCHDOWN | Bryan Braman: (5:35) 8-T.Masthay punt is BLOCKED by 50- B.Braman, Center-61-B.Goode, RECOVERED by HST-11-D Posey at GB 0. TOUCHDOWN. @ Houston, 10/14/12 |
| 52 yards, Mason Crosby: (7:36) 2-M.Crosby 52 yard field goal is GOOD, Center-43-H.Bradley, Holder-6-J.Scott. @ New Orleans, 09/27/20 | MADE FIELD GOAL OF 50 YARDS OR LONGER | 50 yards, Ryan Succop: (12:19) 3-R.Succop 50 yard field goal is GOOD, Center-97-Z.Triner, Holder-8-B.Pinion. @ Tampa Bay, 10/18/20 |
| 38 yards, Mason Crosby: (6:50) 2-M.Crosby 38 yard field goal is BLOCKED (91-A.Robinson), Center-54-D.Hart, Holder-8- J.Vogel. Vs. Detroit, 11/06/17 | BLOCKED FIELD GOAL | 50 yards, Greg Zuerlein: (4:19) 4-G.Zuerlein 50 yard field goal is BLOCKED (95-D.Jones), Center-44-J.McQuaide, Holder-6- J.Hekker. VS. St. Louis, 10/11/15 |
| JK Scott: (12:17) 6-J. Scott punt is BLOCKED by 38-B. Howell, Center-43-H. Bradley, RECOVERED by HST-51-D. Cole at GB 32. 51-Debe to GB 32 for no gain (22-D. Williams). PENALTY on GB-29-K. Hollman, Illegal Use of Hands, 10 yards, enforced at GB 32. @ Houston, 10/25/20 | BLOCKED PUNT | Matt Wile: (7:33) 6-M.Wile punt is BLOCKED by 81-6 Allison Center-47-K.McDermott, RECOVERED by GB-37-J.Jackson at MINI -1. TOUCHDOWN. vs. Minnesota, 09/16/18 |
| Mason Crosby: 2-M.Crosby extra point is No Good, Wide Left, Center-43-H.Bradley, Holder-6-J.Scott. vs. Atlanta, 10/05/20 | MISSED POINT AFTER TOUCHDOWN ATTEMPT | Elliott Fry: 1-E.Fry extra point is No Good, Wide Right Center-47-J.Harris, Holder-4-S.Hofrichter. vs. Atlanta, 10/05/20 |
| Dan Bailey: 5-D.Bailey extra point is Blocked (28-T.Brown), Center-58-A.Cutting, Holder-2-B.Colquitt. vs. Minnesota, 09/15/19 | POINT AFTER TOUCHDOWN ATTEMPT BLOCKED | Mason Crosby: 2-M.Crosby extra point is Blocked (77- R.Hageman), Center-61-B.Goode, Holder-8-T.Masthay, VS. Atlanta, 12/08/14 |

THE LAST TIME

| | THE EAST THE | |
|---|---|---|
| Jermaine Whitehead: 2-M.Crosby kicks onside 14 yards from GB 35 to GB 49. RECOVERED by GB-35-J.Whitehead. @ Detroit, 12/31/17 | SUCCESSFUL ONSIDE KICK | Michael Thomas: 7-K.Fairbairn kicks onside 18 yards from HST 35 to GB 47. RECOVERED by HST-28-M.Thomas. @ Houston, 10/25/20 |
| 5 fg, Mason Crosby: (37, 40, 31, 48, 36) vs. Minnesota, 09/16/18 | FIVE FIELD GOALS | 5 fg, Matt Prater: (26, 22, 41, 51, 54) vs. Detroit, 10/14/19 |
| 4 fg, Mason Crosby: (29, 39, 51, 27) vs. San Francisco, 10/15/18 | FOUR FIELD GOALS | 4 fg, Michael Badgley: (29, 40, 34, 43) @ L.A. Chargers, 11/03/19 |
| 3 fg, Mason Crosby: (52, 33, 49) @ New Orleans, 09/27/20 | THREE FIELD GOALS | 3 fg, Wil Lutz: (45, 35, 34) @ New Orleans, 09/27/20 |
| | TEAM/MISCELLANEOUS | |
| 522 yards, Green Bay 522, Minnesota 382 @ Minnesota, 09/13/20 | 500 TOTAL YARDS OF OFFENSE | 563 yards, Dallas 563, Green Bay 335 @ Dallas, 10/06/19 |
| 403 yards, Green Bay 403, Atlanta 327 vs. Atlanta, 10/05/20 | 400 TOTAL YARDS OF OFFENSE | 415 yards, Chicago 415, Green Bay 292 vs. Chicago, 12/15/19 |
| ST: (3:38) (Shotgum) A Rodgers pass short right to D. Adams for 6 yards, TDUCHDOWN.ST: (10:45) (No Huddle, Shotgum) A Rodgers pass deep right b. J. Meson for 27 yards, TDUCHDOWN.ST: (20-4) L. Taylor and J. Tretter reported in as eligible. E.Lazy right tackle for 1 yard, TDUCHDOWN.ST: (14:52) (Shotgum) A Rodgers pass short left to E.Lazy for 32 yards, UDUCHDOWN.DF: (6:07) (No Huddle, Shotgum) M. Sanchez pass short deep for 80 yards, TDUCHDOWN.DF: (80 yards, TDUCHDOWN.DF: 07) (PH) M. Sanchez pass short right intended for 8. Celek INTERCEPTED by J. Peppers at 68 4. J. Peppers for 32 yards, Sentored between downs.DFF: (10:49) (No Huddle, Shotgum) M. Sanchez puss short right intended for 8. Celek INTERCEPTED by J. Peppers at 68 4. J. Peppers for 32 yards, Sentored between downs.DFF: (10:49) (No Huddle, Shotgum) M. Sanchez PußNES (Aborted) at 68 39. RECOVERED by GB-C. Hayward at PHI 49. C. Hayward for 49 yards, TDUCHDOWN.DFF: (2:18) Jones pussts 50 yards to 68 25. Center-J. Dorenbos. M. Hydie for 75 yards, TDUCHDOWN. PEPNLATY on GB. Unsportsmanific Conduct., 15 yards, enforced between downs. Vs. Philadelphia, 11/16/14 | TOUCHDOWN ON OFFENSE, DEFENSE AND SPECIAL TEAMS | ST: (4:20) (Shotgun) J.Freeman pass short right to S.Stroughter for 7 yards, TOULOHOWIN ST: (8:52) (Shotgun) J.Freeman pass short right to D.Ward for 6 yards, TOULOHOWIN ST: (11:44) (Shotgun) J.Freeman pass short left to K.Winslow for 7 yards, TOULOHOWIN DEF: (52) (Shotgun) A Bodgers pass deep left intended for D.Driver INTERCEPTED by T.Jackson at 68 35. T.Jackson for 58 yards, TOUCHOWIN OFF. (12:09) (Punt formation) J.Kapinos punt is BLOCKED by G. Hayes, Center-B.Goode, RECOVERED by TB-Barber at 68 31. Raber for 63 yards, TOUCHOWIN. @ Tampa Bay, 11/08/09 |
| Jamaal Williams: TWO-POINT CONVERSION ATTEMPT. 30- J.Williams rushes up the middle. ATTEMPT SUCCEEDS. VS. Detroit, 09/20/20 | MADE TWO-POINT CONVERSION | Dalvin Cook/Dalvin Cook/Kirk Cousins: TWO-POINT CONVERSION ATTEMPT: 33-0-Cook rushes up the mick CANVERSION ATTEMPT 33-0-Cook rushes up the middle ATTEMPT SUCCEEDS (Pass formation) TWO-POINT CONVERSION ATTEMPT: 33-0-Cook rushes up the middle ATTEMPT SUCCEEDS TWO-POINT CONVERSION ATTEMPT: 8-K Cousins pass to 19-A Thielen is complete. ATTEMPT SUCCEEDS PENALTY on 68-20-K King, Detensive Holding; 5 yards, enforced between downs. MinimeStal, 09/13/20 |
| Aaron Rodgers: TWO-POINT CONVERSION ATTEMPT. 12- A.Rodgers pass to 83-M.Valdes-Scantling is incomplete. ATTEMPT FAILS. @ Detroit, 10/07/18 | FAILED TWO-POINT CONVERSION | Dwayne Haskins Jr.: TWO-POINT CONVERSION ATTEMPT. 7-D.Haskins rushes left tackle. ATTEMPT FAILS. VS. Washington, 12/08/19 |
| Green Bay 53, Philadelphia 20 vs. Philadelphia, 11/16/14 | 50 POINTS | New Orleans 51, Green Bay 29 @ New Orleans, 11/24/08 |
| Green Bay 42, Detroit 21 vs. Detroit, 09/20/20 | 40 POINTS | Washington 42, Green Bay 24 @ Washington, 11/20/16 |
| Green Bay 44, N.Y. Jets 38 @ N.Y. Jets, 12/23/18 | OVERTIME WIN | Miami 23, Green Bay 20 vs. Miami, 10/17/10 |
| Miami 23, Green Bay 20 vs. Miami, 10/17/10 | OVERTIME LOSS | Green Bay 44, N.Y. Jets 38 @ N.Y. Jets, 12/23/18 |
| Minnesota 26, Green Bay 26 vs. Minnesota, 11/24/13 | OVERTIME TIE | Minnesota 26, Green Bay 26 vs. Minnesota, 11/24/13 |
| 0 to, Green Bay 35, Houston 20 @ Houston, 10/25/20 | NO TURNOVERS | 0 to, Tampa Bay 38, Green Bay 10 @ Tampa Bay, 10/18/20 |

| DATE | POS | . PLAYER | TRANSACTION | 9/5 | LB | Delontae Scott | Released |
|--------------|----------|-------------------------------------|--|--------------|----------|-----------------------|--|
| 1/6 | WR | Reggie Begelton | Signed to a reserve/future contract | 9/5 | WR | | Released |
| 1/6 | FB | Elijah Wellman | Signed to a reserve/future contract | 9/5 | G | Simon Stepaniak | Placed on reserve/non-football injury |
| 1/15 | CB | DaShaun Amos | Signed to a reserve/future contract | 9/5 | CB | Will Sunderland | Waived/injured |
| 1/18 | S | Raven Greene | Activated from injured reserve; designated for return | 9/5 | RB | | Placed on reserve/non-football injury |
| 1/21 | TE | Evan Baylis | Signed | 9/5 9/5 | WR RB | | Released Released |
| 1/21 | T | Cody Conway | Signed | 9/5 | LB | | Released |
| 1/21 | RB | Damarea Crockett | Signed | 9/6 | DL | | Reverted to injured reserve |
| 1/21 | CB | Kabion Ento | Signed | 9/6 | CB | Will Sunderland | Reverted to injured reserve |
| 1/21 | TE | James Looney | Signed | 9/6 | LB | | Signed to practice squad |
| 1/21 | LB WR | Randy Ramsey Darrius Shepherd | Signed Signed | 9/6 | WR | | Signed to practice squad |
| 1/21 | WR | Malik Taylor | Signed | 9/6 | S RB | | Signed to practice squad Signed to practice squad |
| 1/21 | QB | Manny Wilkins | Signed | 9/6 | LB | | Signed to practice squad |
| 1/21 | LB | Tim Williams | Signed | 9/6 | C | | Signed to practice squad |
| 2/24 | K | Mason Crosby | Signed contract extension | 9/6 | G | | Signed to practice squad |
| 3/12 | TE | Jimmy Graham | Released | 9/6 | T/G | | Signed to practice squad |
| 3/17 | LB T | Christian Kirksey Rick Wagner | Signed Signed | 9/6 | TE | | Signed to practice squad |
| 3/27 | S | Will Redmond | Signed | 9/6 | DL LB | | Signed to practice squad Signed to practice squad |
| 3/30 | RB | Tyler Ervin | Re-signed | 9/6 | CB | | Signed to practice squad |
| 4/2 | WR | Devin Funchess | Signed | 9/6 | DL | | Signed to practice squad |
| 4/21 | LB | Jamal Davis | Claimed off waivers from MIA | 9/6 | WR | | Signed to practice squad |
| 4/21 | DL | Gerald Willis | Claimed off waivers from MIA | 9/7 | CB | Kabion Ento | Placed on injured reserve |
| 4/27 | QB | Manny Wilkins | Released | 9/7 | LB | | Placed on injured reserve |
| 4/29 | LB S | Krys Barnes Henry Black | Signed Signed | 9/7 | CB | | Signed to practice agued |
| 4/29 | T | Travis Bruffy | Signed | 9/9 | WR LB | | Signed to practice squad |
| 4/29 | СВ | Marc-Antoine Dequoy | Signed | 9/9 | CB | | Signed to practice squad Released from injured reserve; injury |
| 4/29 | LB | Tipa Galeai | Signed | | | | settlement |
| 4/29 | S | Frankie Griffin | Signed | 9/10 | DL | Treyvon Hester | Released from injured reserve; injury |
| 4/29 | FB | Jordan Jones | Signed | 9/10 | RB | | Settlement Released from practice squad |
| 4/29 4/29 | QB DL | Jalen Morton Willington Previlon | Signed | 9/10 | T/G | Alex Light | Released from practice squad Released from practice squad |
| 4/29 | CB | Stanford Samuels | Signed Signed | 9/10 | DL | | Signed to practice squad |
| 4/29 | LB | Delontae Scott | Signed | 9/10 | RB | | Signed to practice squad |
| 4/29 | СВ | Will Sunderland | Signed | 9/12 | LB | | Signed to active roster |
| 4/29 | RB | Patrick Taylor | Agreed to terms | 9/12 | LB | Tipa Galeai | Elevated from practice squad to active |
| 5/1 | G | Zack Johnson | Signed | 9/12 | TF | John Lovett | roster for gameday Elevated from practice squad to active |
| 5/1 | WR | Darrell Stewart | Signed | 3/12 | 1. | OOM LOVER | roster for gameday |
| 5/1 5/26 | DL LB | Treyvon Hester Jonathan Garvin | Signed Signed | 9/14 | LB | Tipa Galeai | Reverted to practice squad |
| 6/1 | G | Simon Stepaniak | Signed | 9/14 | TE | | Reverted to practice squad |
| 6/1 | S | Vernon Scott | Signed | 9/16 | DL T | Daylon Mack | Released from practice squad |
| 6/5 | G | Jon Runyan | Signed | 9/16 | DL | | Signed to practice squad Signed to practice squad |
| 7/1 | QB | Jordan Love | Signed | 9/19 | TE | | Elevated from practice squad to active |
| 7/1 | RB | AJ Dillon | Signed | | | | roster for gameday |
| 7/9 7/10 | LB C | Kamal Martin | Signed | 9/19 | DL | Willington Previlon | Elevated from practice squad to active |
| 7/24 | TE | Jake Hanson Josiah Deguara | Signed Signed | 9/19 | WR | Equanimenus St. Brown | roster for gameday Placed on injured reserve |
| 7/27 | DL | Gerald Willis | Released | 9/21 | TE | John Lovett | Reverted to practice squad |
| 7/28 | WR | Devin Funchess | Reserve/Opt-Out | 9/21 | DL | | Reverted to practice squad |
| 7/31 | FB | Jordan Jones | Released | 9/22 | LB | Greg Roberts | Released from practice squad |
| 7/31 | G | Cole Madison | Released | 9/22 | G | Lane Taylor | Placed on injured reserve |
| 8/3 | QB | Jalen Morton | Released | 9/23 | TE | | Signed to practice squad |
| 8/3 | FB FB | Elijah Wellman John Lovett | Released Claimed off waivers from KC | 9/26 9/26 | TE WR | | Signed to active roster |
| 8/10 | LB | Jamal Davis | Released | 9/26 | DL | | Signed to active roster Elevated from practice squad to active |
| 8/12 | S | Frankie Griffin | Released | 3/20 | DL | | roster for gameday |
| 8/12 | WR | Malik Turner | Signed | 9/28 | DL | Billy Winn | Reverted to practice squad |
| 8/15 | WR | Travis Fulgham | Claimed off waivers from DET | 9/30 | WR | | Signed to practice squad |
| 8/15 | DL | Kenny Clark | Signed contract extension | 10/1 | WR LB | | Signed to practice squad Placed on injured reserve |
| 8/15 8/15 | CB | Marc-Antoine Dequoy | Released | 10/3 | WR | | Placed on injured reserve |
| 8/15 | TE WR | James Looney Darrell Stewart | Released Released | 10/5 | WR | | Signed to active roster |
| 8/19 | T | Travis Bruffy | Released | 10/5 | LB | | Elevated from practice squad to active |
| 8/19 | WR | Travis Fulgham | Released | | | | roster for gameday |
| 9/5 | CB | DaShaun Amos | Released | 10/5 | DL | | Elevated from practice squad to active roster for gameday |
| 9/5 | LB | Krys Barnes | Released | 10/6 | LB | De'Jon Harris | Reverted to practice squad |
| 9/5 | TE | Evan Baylis | Released | 10/6 | DL | | Reverted to practice squad |
| 9/5 9/5 | WR S | Reggie Begelton Henry Black | Released Released | 10/6 | WR | Reggie Begelton | Released |
| 9/5 | LB | Curtis Bolton | Placed on reserve/physically unable to | 10/6 | LB | Curtis Bolton | Released from reserve/physically unable |
| | | | perform | 10/6 | WR | Caleb Scott | to perform Released from practice squad |
| 9/5 | T | Cody Conway | Released | 10/8 | WR | | Signed to practice squad |
| 9/5 | RB | Damarea Crockett | Released | 10/12 | | | Signed to practice squad |
| 9/5 | LB | Tipa Galeai | Released | 10/13 | TE | Josiah Deguara | Placed on injured reserve |
| 9/5 9/5 | DL | Jake Hanson Treyvon Hester | Released Waived/injured | 10/13 | С | | Placed on injured reserve - practice |
| 9/5 | G | Zack Johnson | Released | 10/13 | WD | Kalija Lipscomb | squad Signed to practice squad |
| 9/5 | WR | Jake Kumerow | Released | 10/13 | | | Activated from reserve/injured; |
| 9/5 | T | John Leglue | Released | | | <u>'</u> | designated for return |
| | T/G | Alex Light | Released | 10/20 | | | Released from practice squad |
| 9/5 | | John Lovett | Released | 10/20 | CB | Parry Nickerson | Placed on injured reserve |
| 9/5 | FB | | | | | | |
| | DL LB | Willington Previlon Grea Roberts | Released Released | 10/21 | | | Signed to practice squad Elevated from practice squad to active |

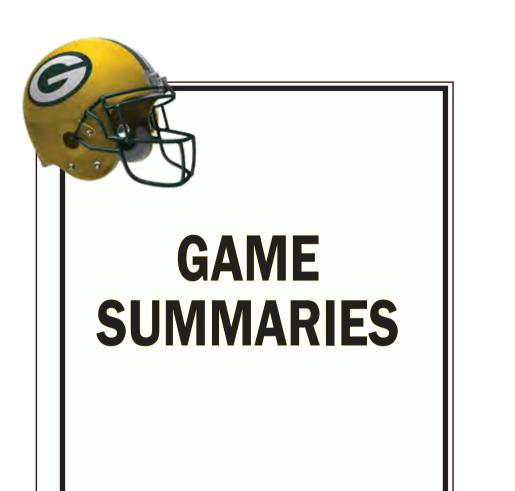
TRANSACTIONS BY DATE

| 10/24 G | Ben Braden | Signed to active roster | 10/24 DL | Billy |
|----------|-----------------|--|-----------|-------|
| 10/24 LB | James Burgess | Signed to active roster; placed on | 10/26 S | Henr |
| | | exempt/commissioner permission list | 10/26 RB | Dexte |
| 10/24 LB | Kamal Martin | Activated from reserve/injured; | 10/26 G | Ben I |
| | | designated for return | 10/26 I B | Jame |
| 10/24 RB | Dexter Williams | Elevated from practice squad to active | | |
| | | roster for gameday | | |

| 10/24 | DL | Billy Winn | Signed to active roster |
|-------|----|-----------------|--|
| 10/26 | S | Henry Black | Reverted to practice squad |
| 10/26 | RB | Dexter Williams | Reverted to practice squad |
| 10/26 | G | Ben Braden | Released |
| 10/26 | LB | | Moved to active roster from exempt/commissioner permission list |

TRANSACTIONS BY PLAYER

| IIIAI | ISACTIONS BITE | ATEN |
|--|---|--|
| Amos, DaShaun - CB | Graham, Jimmy - TE | Redmond, Will - S |
| 1/15/20 Signed to reserve/future contract | 3/12/20 Released Greene. Raven - S | 3/27/20 Signed |
| 9/5/20 Released | 1/18/20 Activated from injured | Roberts, Greg - LB 9/5/20 Released |
| Barnes, Krys - LB | reserve; designated for return | 9/6/20 Signed to practice squad |
| 4/29/20 Signed 9/5/20 Released | Griffin, Frankie - S 4/29/20 Signed | 9/22/20 Released from practice squad Runyan, Jon - G |
| 9/6/20 Signed to practice squad | 8/12/20 Released | 6/5/20 Signed |
| 9/12/20 Signed to active roster Baylis, Evan - TE | Griffin-Stewart, Nakia - TE 9/23/20 Signed to practice squad | Samuels, Stanford - CB 4/29/20 Signed |
| 1/21/20 Signed | Hanson, Jake - C | 9/5/20 Released |
| 9/5/20 Released Begelton, Reggie - WR | 7/10/20 Signed 9/5/20 Released | 9/6/20 Signed to practice squad Scott, Caleb - WR |
| 1/6/20 Signed to reserve/future | 9/6/20 Signed to practice squad | 9/30/20 Signed to practice squad |
| contract 9/5/20 Released | 10/13/20 Placed on injured reserve - practice squad | 10/6/20 Released from practice squad Scott, Delontae - DL |
| 9/5/20 Released 9/6/20 Signed to practice squad | Harris, De'Jon - LB | 4/29/20 Signed |
| 10/5/20 Signed to active roster | 9/9/20 Signed to practice squad | 9/5/20 Released |
| 10/6/20 Released 10/8/20 Signed to practice squad | 10/5/20 Elevated from practice squad to active roster for gameday | 9/6/20 Signed to practice squad Scott, Vernon - S |
| Black, Henry - S | 10/6/20 Reverted to practice squad | 6/1/20 Signed |
| 4/29/20 Signed 9/5/20 Released | Hester, Treyvon - DL 5/1/20 Signed | Shepherd, Darrius - WR 1/21/20 Signed |
| 9/6/20 Signed to practice squad | 9/5/20 Waived/injured | 9/5/20 Released |
| 10/24/20 Elevated from practice squad to active roster for gameday | 9/6/20 Reverted to injured reserve 9/10/20 Released from injured | 9/6/20 Signed to practice squad 9/26/20 Signed to active roster |
| 10/26/20 Reverted to practice squad | reserve; injury settlement | St. Brown, Equanimeous - WR |
| Bolton, Curtis - LB | Johnson, Zack - G | 9/19/20 Placed on injured reserve |
| 9/5/20 Placed on reserve/physically unable to perform | 5/1/20 Signed 9/5/20 Released | 10/17/20 Activated from reserve/ injured; designated for return |
| 10/6/20 Released from reserve/ | 9/6/20 Signed to practice squad | Stepaniak, Simon - G |
| physically unable to perform Braden, Ben - G | Jones, Jordan - FB 4/29/20 Signed | 6/1/20 Signed 9/5/20 Placed on reserve/non- |
| 10/21/20 Signed to practice squad | 7/31/20 Released | football injury |
| 10/24/20 Signed to active roster 10/26/20 Released | Kirksey, Christian - LB 3/17/20 Signed | Stewart, Darrell - WR 5/1/20 Signed |
| Bruffy, Travis - T | 10/3/20 Placed on injured reserve | 8/15/20 Released |
| 4/29/20 Signed 8/19/20 Released | Kumerow, Jake - WR 9/5/20 Released | Sunderland, Will - CB 4/29/20 Signed |
| Burgess, James - LB | Lazard, Allen - WR | 9/5/20 Waived/injured |
| 10/24/20 Signed to active roster; placed on exempt/ | 10/3/20 Placed on injured reserve | 9/6/20 Reverted to injured reserve 9/9/20 Released from injured |
| commissioner permission list | Leglue, John - T 9/5/20 Released | reserve; injury settlement |
| 10/26/20 Moved to active roster | Light, Alex - T/G | Taylor, Lane - G |
| from exempt/commissioner permission list | 9/5/20 Released 9/6/20 Signed to practice squad | 9/22/20 Placed on injured reserve Taylor, Malik - WR |
| Clark, Kenny - DL | 9/10/20 Released from practice squad | 1/21/20 Signed |
| 8/15/20 Signed contract extension Conway, Cody - T | Lipscomb, Kalija - WR 10/13/20 Signed to practice squad | Taylor, Patrick - RB 4/29/20 Agreed to terms |
| 1/21/20 Signed | 10/20/20 Released from practice squad | 9/5/20 Placed on reserve/non- |
| 9/5/20 Released Crockett, Damarea - RB | Looney, James - TE 1/21/20 Signed | football injury Turner, Malik - WR |
| 1/21/20 Signed | 8/15/20 Released | 8/12/20 Signed |
| 9/5/20 Released 9/6/20 Signed to practice squad | Love, Jordan - QB 7/1/20 Signed | 9/5/20 Released Wagner, Rick - T |
| 9/10/20 Released from practice squad | Lovett, John - TE | 3/17/20 Signed |
| Crosby, Mason - K 2/24/20 Signed contract extension | 8/5/20 Claimed off waivers from KC 9/5/20 Released | Wellman, Elijah - FB 1/6/20 Signed to reserve/future |
| Dafney, Dominique - TE | 9/6/20 Signed to practice squad | contract |
| 10/12/20 Signed to practice squad | 9/12/20 Elevated from practice squad | 8/3/2020 Released |
| Davis II, Jamal - LB 4/21/20 Claimed off waivers from MIA | to active roster for gameday 9/14/20 Reverted to practice squad | Wilkins, Manny - QB 1/21/20 Signed |
| 8/10/20 Released | 9/19/20 Elevated from practice squad | 4/27/20 Released |
| Deguara, Josiah - TE 7/21/20 Signed | to active roster for gameday 9/21/20 Reverted to practice squad | Williams, Dexter - RB 9/5/20 Released |
| 10/13/20 Placed on injured reserve | 9/26/20 Signed to active roster | 9/10/20 Signed to practice squad |
| Dequoy, Marc-Antoine - CB 4/29/20 Signed | Mack, Daylon - DL 9/10/20 Signed to practice squad | 10/24/20 Elevated from practice squad to active roster for gameday |
| 8/15/20 Released | 9/16/20 Released from practice squad | 10/26/20 Reverted to practice squad |
| Dillon, AJ - RB 7/1/20 Signed | Madison, Cole - G 7/31/20 Released | Williams, Tim - LB 1/21/20 Signed |
| Ento. Kabion - CB | Martin, Kamal - LB | 9/5/20 Released |
| 1/21/20 Signed 9/7/20 Placed on injured reserve | 7/9/20 Signed 9/7/20 Placed on injured reserve | Willis, Gerald - DL 4/21/20 Claimed off waivers from MIA |
| Ervin, Tyler - RB | 10/24/20 Activated from reserve/ | 7/27/20 Released |
| 3/30/20 Re-signed | injured; designated for return | Winn, Billy - DL |
| Foster, Robert - WR 9/9/20 Signed to practice squad | Morton, Jalen - QB 4/29/20 Signed | 9/16/20 Signed to practice squad 9/26/20 Elevated from practice squad |
| Fulgham, Travis - WR | 8/3/20 Released | to active roster for gameday |
| 8/15/20 Claimed off waivers from DET 8/19/20 Released | Nickerson, Parry - CB 9/7/20 Signed | 9/28/20 Reverted to practice squad 10/5/20 Elevated from practice squad |
| Funchess, Devin - WR | 10/20/20 Placed on injured reserve | to active roster for gameday |
| 4/2/20 Signed 7/28/20 Placed on reserve/opt-out | Pope, Ryan - T 9/16/20 Signed to practice squad | 10/6/20 Reverted to practice squad 10/24/20 Signed to active roster |
| Galeai, Tipa - LB | Previlon, Willington - DL | 10/27/20 Orginal to active tostel |
| 4/29/20 Signed 9/5/20 Released | 4/29/20 Signed 9/5/20 Released | |
| 9/5/20 Released 9/6/20 Signed to practice squad | 9/5/20 Released 9/6/20 Signed to practice squad | |
| 9/12/20 Elevated from practice squad | 9/19/20 Elevated from practice squad | |
| to active roster for gameday 9/14/20 Reverted to practice squad | to active roster for gameday 9/21/20 Reverted to practice squad | |
| Garvin, Jonathan - LB | Ramsey, Randy - LB | |
| 5/26/20 Signed | 1/21/20 Signed | |
| | | |







WEEK 1

Green Bay Packers 43, Minnesota Vikings 34 0 👄 U.S. Bank Stadium 👄 Sep 13, 2020



43 34 Green Bay Packers 14 Minnesota Vikings 24

| IVI | Inne | esota vikii | ngs ətal | rtei | 'S | Ć. |
|-------|------|-------------|----------|------|--------------|-----|
| OFFEN | ISE | | DEFENSE | | | OFI |
| WR | 81 | B. Johnson | LE | 95 | I. Odenigbo | WF |
| LT | 71 | R. Reiff | NT | 93 | S. Stephen | TE |
| LG | 78 | D. Dozier | DT | 94 | J. Johnson | LT |
| C | 56 | G. Bradbury | DE | 90 | J. Holmes | LG |
| RG | 65 | P. Elflein | SLB | 55 | A. Barr | C |
| RT | 75 | B. O'Neill | MLB | 54 | E. Kendricks | RG |
| TE | 82 | K. Rudolph | WLB | 50 | E. Wilson | RT |
| WR | 19 | A. Thielen | CB | 27 | C. Dantzler | TE |
| QB | 8 | K. Cousins | CB | 21 | M. Hughes | WF |
| RB | 33 | D. Cook | S | 22 | H. Smith | QB |
| FB | 30 | C. Ham | FS | 41 | A. Harris | RB |

| Gr | een | Bay Pac | kers Sta | ırte | rs | |
|-------|-----|--------------|----------|------|--------------|--|
| OFFEN | SE | | DEFENS | E | | |
| WR | 17 | D. Adams | DE | 94 | D. Lowry | |
| TE | 89 | M. Lewis | NT | 97 | K. Clark | |
| LT | 69 | D. Bakhtiari | DE | 96 | K. Keke | |
| LG | 62 | L. Patrick | OLB | 91 | P. Smith | |
| C | 63 | C. Linsley | ILB | 58 | C. Kirksey | |
| RG | 65 | L. Taylor | ILB | 51 | K. Barnes | |
| RT | 74 | E. Jenkins | OLB | 55 | Z. Smith | |
| TE | 81 | J. Deguara | CB | 23 | J. Alexander | |
| WR | 13 | A. Lazard | CB | 20 | K. King | |
| QB | 12 | A. Rodgers | S | 31 | A. Amos | |
| DD | 22 | A Janes | | 20 | D. Courses | |

ch (52), Umpire: Tony Michalek (115), Down Judge: Mike Carr (63), Line Judge: Jeff Seeman (45), Field Judge: David Meslow (118), Side Judge: Don Willard (58), Back Judge: Perry

Scoring Drives

| 00011 | | 1463 | | | |
|---------|-----|-------|--|----|-----|
| TEAM | QTR | TIME | SCORING PLAY | GB | MIN |
| Packers | 1 | 07:27 | M.Crosby 31 yd. Field Goal (13-63, 7:33) | 3 | 0 |
| Vikings | 1 | 03:24 | D.Cook 1 yd. run (D.Bailey kick) (8-75, 4:03) | 3 | 7 |
| Packers | 2 | 11:39 | K.Cousins sacked in end zone by J.Alexander for a Safety | 5 | 7 |
| Packers | 2 | 08:08 | M.Crosby 43 yd. Field Goal (8-31, 3:31) | 8 | 7 |
| Packers | 2 | 00:39 | D.Adams 24 yd. pass from A.Rodgers (M.Crosby kick) (11-60, 5:25) | 15 | 7 |
| Packers | 2 | 00:14 | M.Valdes-Scantling 45 yd. pass from A.Rodgers (M.Crosby kick) (2-45, 0:11) | 22 | 7 |
| Vikings | 2 | 00:00 | D.Bailey 35 yd. Field Goal (3-58, 0:14) | 22 | 10 |
| Packers | 3 | 00:09 | D.Adams 1 yd. pass from A.Rodgers (M.Crosby kick) (8-61, 4:11) | 29 | 10 |
| Vikings | 4 | 13:53 | A.Thielen 37 yd. pass from K.Cousins (D.Cook run) (4-77, 1:16) | 29 | 18 |
| Packers | 4 | 10:02 | A.Lazard 4 yd. pass from A.Rodgers (M.Crosby kick) (7-75, 3:51) | 36 | 18 |
| Vikings | 4 | 07:55 | D.Cook 3 yd. run (D.Cook run) (7-65, 2:07) | 36 | 26 |
| Packers | 4 | 03:19 | A.Jones 5 yd. run (M.Crosby kick) (8-75, 4:36) | 43 | 26 |
| Vikings | 4 | 01:21 | A.Thielen 19 yd. pass from K.Cousins (K.Cousins-A.Thielen pass) (9-75, 1:58) | 43 | 34 |

TOTAL

0 0 4

Green Bay Packers ATT CP YDS SK/YD TD LG INT RTG

| Aaron Rodgers | 44 | 32 | 364 | 0/0 4 | 45 | 0 | 127.5 |
|--------------------------|----|----|-----|-------|----|-----|-------|
| TOTAL | 44 | 32 | 364 | 0/0 | 45 | 0 | 127.5 |
| | | | | | | | |
| RUSHING | A | TT | YDS | AV | G | LG | TD |
| Aaron Jones | | 16 | 66 | 4. | 1 | 15 | - 1 |
| Tyler Ervin | | 3 | 38 | 12. | 7 | 21 | 0 |
| Jamaal Williams | | 7 | 21 | 3. | 0 | 5 | 0 |
| Allen Lazard | | 1 | 19 | 19. | 0 | 19 | 0 |
| AJ Dillon | | 2 | 14 | 7. | 0 | 8 | 0 |
| Aaron Rodgers | | 1 | 2 | 2. | 0 | 2 | 0 |
| Tim Boyle | | 2 | -2 | -1. | 0 | -1 | 0 |
| TOTAL | | 32 | 158 | 4. | 9 | 21 | 1 |
| | | | | | | | |
| RECEIVING | N | 10 | YDS | AVG | i | LG | TD |
| Davante Adams | 1 | 14 | 156 | 11.1 | | 40 | 2 |
| Marquez Valdes-Scantling | | 4 | 96 | 24.0 | 1 | 45t | 1 |
| Allen Lazard | | 4 | 63 | 15.8 | | 38 | - 1 |
| Jamaal Williams | | 4 | 21 | 5.3 | | 15 | 0 |
| Aaron Jones | | 4 | 10 | 2.5 | | c | 0 |

| Minnesota | Vikings | | | | | | |
|-----------|---------|----|-----|-------|----|----|-----|
| PASSING | ATT | CP | YDS | SK/YD | TD | LG | INT |

| NIIK GUUSIIIS | 20 19 | 209 2 | /// 2 | 3 <i>1</i> I | 110.0 |
|--------------------|-------|-------|--------|--------------|-------|
| TOTAL | 25 19 | 259 2 | 2/11 2 | 37 1 | 118.6 |
| | | | | | |
| RUSHING | ATT | YDS | AVG | LG | TE |
| Dalvin Cook | 12 | 50 | 4.2 | 12 | 2 |
| Alexander Mattison | 6 | 50 | 8.3 | 21 | (|
| | | | | | |

134 6.1 21

| RECEIVING | NO | YDS | AVG | LG | 1 |
|--------------------------|----|-----|------|-----|---|
| Davante Adams | 14 | 156 | 11.1 | 40 | |
| Marquez Valdes-Scantling | 4 | 96 | 24.0 | 45t | |
| Allen Lazard | 4 | 63 | 15.8 | 38 | |
| Jamaal Williams | 4 | 21 | 5.3 | 15 | |
| Aaron Jones | 4 | 10 | 2.5 | 6 | |
| Josiah Deguara | 1 | 12 | 12.0 | 12 | |
| Tyler Ervin | 1 | 6 | 6.0 | 6 | |
| TOTAL | 32 | 364 | 11.4 | 45T | |
| | | | | | |

| RECEIVING | NU | YDS | AVG | LG | Iυ |
|--------------------|----|-----|------|-----|----|
| Adam Thielen | 6 | 110 | 18.3 | 37t | 2 |
| Alexander Mattison | 4 | 30 | 7.5 | 9 | 0 |
| Bisi Johnson | 3 | 56 | 18.7 | 29 | 0 |
| Kyle Rudolph | 2 | 28 | 14.0 | 22 | 0 |
| Justin Jefferson | 2 | 26 | 13.0 | 17 | 0 |
| Irv Smith Jr. | 1 | 11 | 11.0 | 11 | 0 |
| Dalvin Cook | 1 | -2 | -2.0 | -2 | 0 |
| TOTAL | 19 | 259 | 13.6 | 37T | 2 |

| TOP DEFENSE | TOT | SOLO | AST | SCK | YDS | INT |
|-------------------|-----|------|-----|-----|-----|-----|
| Christian Kirksey | 12 | 6 | 6 | 0.0 | 0.0 | 0 |
| Krys Barnes | 6 | 4 | 2 | 0.0 | 0.0 | 0 |
| Darnell Savage | 5 | 3 | 2 | 0.0 | 0.0 | 0 |
| | | | | | | |

| TOP DEFENSE | TOT | SOLO | AST | SCK | YDS | INT |
|----------------|-----|------|-----|-----|-----|-----|
| Fric Kendricks | 11 | 7 | 4 | 0.0 | 0.0 | 0 |
| Anthony Harris | 8 | 5 | 3 | 0.0 | 0.0 | 0 |
| Holton Hill | 7 | 7 | 0 | 0.0 | 0.0 | 0 |

| FIELD GOALS | FGA/FGM | PERCENT | RESULTS |
|--------------|---------|---------|----------|
| Mason Crosby | 2-2 | 100.0 | (31, 43) |
| TOTAL | 2-2 | 100 0 | |

| FIELD GOALS | FGA/FGM | PERCENT | RESULTS |
|-------------|---------|---------|---------|
| Dan Bailey | 1-1 | 100.0 | (35) |
| TOTAL | 1-1 | 100.0 | |

MINNEAPOLIS (AP) — Aaron Rodgers took full advantage of the young cornerbacks and the empty building in Minnesota, passing for 364 yards and four touchdowns to lead the Packers past the Vikings, 43-34. Davante Adams thrived all over the field with a franchise-record-tying 14 catches for 156 yards and two touchdowns. Marquez Valdes-Scantling and Allen Lazard each reached the end zone, too, as Green Bay had its way with a new-look Minnesota defense. Aaron Jones rushed for 66 yards and a touchdown for the Packers, who posted their highest score against the Vikings since a 44-31 victory at the Metrodome on Oct. 27, 2013. This was the most points Minnesota has allowed since coach Mike Zimmer was hired in 2014. Dalvin Cook rushed 12 times for 50 yards, two touchdowns and two two-point conversions. Adam Thielen caught six passes for 110 yards, two scores and another two-pointer, but Cousins underthrew him in the final minute of the first half, when Jaire Alexander, who also recorded a safety on an untouched cornerback blitz in the second quarter, made a bobbling interception.

| Team Statistics | Packers 4 6 1 | Vikings |
|------------------------------|---------------|---------|
| First Downs | 31 | 25 |
| 3rd Down Eff. (Made/Att/Pct) | 6/11/55% | 3/6/50% |
| 4th Down Eff. (Made/Att/Pct) | 1/2/50% | 0/1/0% |
| Total Net Yards | 522 | 382 |
| Total Plays | 76 | 49 |
| /ards Per Play | 6.9 | 7.8 |
| Rushes/Net Yards | 32/158 | 22/134 |
| let Passing | 364 | 248 |
| Pass Attempts/Completions | 44/32 | 25/19 |
| Had Intercepted | 0 | 1 |
| Sacked/Yards Lost | 0/0 | 2/11 |
| Punts/Average | 1/40.0 | 2/40.0 |
| Penalties/Yards | 6/63 | 5/20 |
| Fumbles/Lost | 1/0 | 0/0 |
| Possession Time | 41:16 | 18:44 |
| | | |



WEEK 2 Detroit Lions 21, Green Bay Packers 42 0 🕞 Lambeau Field 🕞 Sep 20, 2020



21 42

Detroit Lions Green Bay Packers

Detroit Lions Starters

| OFFEN | ISE | | DEFEN | SE | | |
|-------|-----|--------------|-------|----|----------------|--|
| WR | 11 | M. Jones Jr. | DE | 90 | T. Flowers | |
| WR | 17 | M. Hall | DT | 71 | D. Shelton | |
| LT | 68 | T. Decker | DT | 93 | D. Hand | |
| LG | 76 | O. Aboushi | LB | 58 | J. Collins Sr. | |
| C | 77 | F. Ragnow | LB | 40 | J. Davis | |
| RG | 73 | J. Jackson | LB | 52 | C. Jones | |
| RT | 65 | T. Crosby | LB | 51 | J. Tavai | |
| TE | 88 | T. Hockenson | CB | 24 | A. Oruwariye | |
| TE | 83 | J. James | CB | 30 | J. Okudah | |
| QB | 9 | M. Stafford | S | 26 | D. Harmon | |
| RB | 33 | K. Johnson | S | 25 | W. Harris | |

| Gre | en | Day Packers | ətar | ter | 5 |
|---------|----|--------------|---------|-----|--------------|
| OFFENSE | | | DEFENSE | | |
| WR | 17 | D. Adams | DE | 94 | D. Lowry |
| TE | 89 | M. Lewis | NT | 95 | T. Lancaster |
| LT | 69 | D. Bakhtiari | DE | 96 | K. Keke |
| LG | 74 | E. Jenkins | OLB | 91 | P. Smith |
| C | 63 | C. Linsley | ILB | 58 | C. Kirksey |
| RG | 62 | L. Patrick | OLB | 55 | Z. Smith |
| RT | 71 | R. Wagner | CB | 23 | J. Alexander |
| TE | 85 | R. Tonyan | CB | 20 | K. King |
| WR | 13 | A. Lazard | CB | 39 | C. Sullivan |
| QB | 12 | A. Rodgers | S | 31 | A. Amos |
| RB | 33 | A. Jones | S | 26 | D. Savage |

re: Fred Bryan (11), Down Judge: Mark Hittner (28), Line Judge: Tom Stephan (68), Field Judge: Joe Blubaugh (57), Side Judge: Michael Banks (72), Back Judge: Scott

Scoring Drives

| TEAM | QTR | TIME | SCORING PLAY | DET | GB |
|---------|-----|-------|--|-----|----|
| Lions | 1 | 10:33 | K.Johnson 1 yd. run (M.Prater kick) (8-75, 4:27) | 7 | 0 |
| Packers | 1 | 05:42 | M.Crosby 43 yd. Field Goal (12-50, 4:51) | 7 | 3 |
| Lions | 1 | 00:04 | M.Jones 4 yd. pass from M.Stafford (M.Prater kick) (13-75, 5:38) | 14 | 3 |
| Packers | 2 | 10:09 | A.Jones 7 yd. pass from A.Rodgers (M.Crosby kick) (9-75, 4:55) | 14 | 10 |
| Packers | 2 | 00:14 | R.Tonyan 11 yd. pass from A.Rodgers (M.Crosby kick) (4-62, 0:46) | 14 | 17 |
| Packers | 3 | 14:48 | A.Jones 75 yd. run (M.Crosby kick) (1-75, 0:12) | 14 | 24 |
| Packers | 3 | 08:32 | C.Sullivan 7 yd. interception return (M.Crosby kick) | 14 | 31 |
| Packers | 3 | 01:32 | M.Crosby 35 yd. Field Goal (12-69, 6:01) | 14 | 34 |
| Lions | 4 | 13:00 | M.Hall 24 yd. pass from M.Stafford (M.Prater kick) (8-75, 3:32) | 21 | 34 |
| Packers | 4 | 07:59 | A.Jones 14 yd. run (J.Williams run) (7-74, 5:01) | 21 | 42 |

Detroit Lions

TOP DEFENSE

| Matthew Stafford | 33 | 20 | 244 | 4/26 | 2 | 36 | 1 | 91.0 |
|------------------|----|----|-----|------|-----|-----|---|------|
| TOTAL | 33 | 20 | 244 | 4/26 | 2 | 36 | 1 | 91.0 |
| | | | | | | | | |
| RUSHING | A | TT | YDS | Α | VG | L | G | TD |
| Adrian Peterson | | 7 | 41 | | 5.9 | 2 | 5 | 0 |
| Kerryon Johnson | | 8 | 32 | | 4.0 | | 8 | - 1 |
| D'Andre Swift | | 5 | 12 | | 2.4 | | 5 | 0 |
| Matthew Stafford | | 1 | 4 | | 4.0 | | 4 | 0 |
| TOTAL | | 21 | 89 | | 4.2 | 2 | 5 | - 1 |
| | | | | | | | | |
| | | | | | | | | |
| RECEIVING | N | 0 | YDS | A | VG | L | G | TD |
| D'Andre Swift | | 5 | 60 | 12 | 2.0 | - 1 | 7 | 0 |
| T.J. Hockenson | | 4 | 62 | 15 | 5.5 | 2 | 9 | 0 |
| Marvin Jones Jr. | | 4 | 23 | | 5.8 | | 8 | - 1 |
| Quintez Cephus | | 3 | 54 | 18 | 3.0 | 3 | 6 | 0 |
| Danny Amendola | | 2 | 21 | 10 | 0.5 | 13 | 3 | 0 |
| Marvin Hall | | 1 | 24 | 24 | 4.0 | 24 | t | - 1 |
| Jamal Agnew | | 1 | 0 | - (| 0.0 | | 0 | 0 |
| TOTAL | 2 | 20 | 244 | 12 | 2.2 | 3 | 6 | 2 |
| | | | | | | | | |
| | | | | | | | | |

ATT CP YDS SK/YD TD LG INT RTG

TOT SOLO AST SCK YDS

INT

| Jeff Okudah | 7 | 7 | 0 | 0.0 | 0.0 | 0 |
|---------------|-------|-----|------|-----|------|-----|
| Jahlani Tavai | 6 | 3 | 3 | 0.0 | 0.0 | 0 |
| Danny Shelton | 5 | 2 | 3 | 0.0 | 0.0 | 0 |
| | | | | | | |
| FIELD GOALS | FGA/F | GM | PERC | ENT | RESU | LTS |
| Matt Prater | | 1-0 | | 0.0 | 57 | WR |
| TOTAL | | 1-0 | | 0.0 | | |
| | | | | | | |

GREEN BAY, Wis. (AP) -- Aaron Jones rushed for a career-high 168 yards and scored three touchdowns, including a 75-yard breakaway, as the Green Bay Packers rallied from an early 11-point deficit to beat the Detroit Lions, Bay Packers rallied from an early 11-point deficit to beat the Detroit Lions, 42-21, on Sunday, Jones also had a team-high 68 yards receiving on four catches as the Packers (2-0) won their home opener for an eighth consecutive year and improved to 8-0 against NFC north foes during coach Matt LaFleur's tenure. Jones had a 14-yard touchdown run to go along with his 75-yarder. Rodgers was 18 of 30 for 240 yards with touchdown passes to large and Packer Tenure. After winging 4.2 44. Milliograph lart work of the packer tenure. to Jones and Robert Tonyan. After winning, 43-34, at Minnesota last week, the Packers are the eighth team in the Super Bowl era to score at least 40 points in each of their first two games. The last two teams to accomplish that feat -- New Orleans in 2009 and Denver on 2013 -- went on to reach the Super Bowl. Green Bay took the lead for good, 17-14, on Rodgers' 11-yard pass to Tonyan with 14 seconds left in the second quarter. Jones then raced through a hole on the right side and scored on the Packers' first play from scrimmage in the second half. Jones' 75-yard burst was the longest touchdown run by a Packer since Ahman Green had a 90-yarder against Dallas in 2004. The Packers extended the lead to 31-14 later in the third quarter when Rashan Gary pressured Matthew Stafford into throwing an interception that Chandon Sullivan returned for a 7-yard touchdown. **Green Bay Packers**

| Olecii Day Faci | (613 | | | | | | | |
|--------------------------|------|------|------|-------|------|----|-----|---------|
| PASSING | ATT | CP | YDS | SK/YD | TD | LG | INT | RTG |
| Aaron Rodgers | 30 | 18 | 240 | 1/11 | 2 | 41 | 0 | 107.6 |
| TOTAL | 30 | 18 | 240 | 1/11 | 2 | 41 | 0 | 107.6 |
| | | | | | | | | |
| RUSHING | - 1 | TTA | YE | OS . | AVG | | LG | TD |
| Aaron Jones | | 18 | 10 | 68 | 9.3 | | 75t | 2 |
| Jamaal Williams | | 8 | (| 63 | 7.9 | | 18 | 0 |
| AJ Dillon | | 5 | | 17 | 3.4 | | 12 | 0 |
| Aaron Rodgers | | 2 | | 12 | 6.0 | | 8 | 0 |
| Tim Boyle | | 2 | | -1 | -0.5 | | 0 | 0 |
| TOTAL | | 35 | 2 | 59 | 7.4 | | 75T | 2 |
| | | | | | | | | |
| RECEIVING | 1 | NO | YD | S | AVG | | LG | TD |
| Aaron Jones | | 4 | 6 | 88 | 17.0 | | 30 | - 1 |
| Marquez Valdes-Scantling | | 3 | 6 | 64 | 21.3 | | 41 | 0 |
| Allen Lazard | | 3 | 4 | 15 | 15.0 | | 25 | 0 |
| Davante Adams | | 3 | 3 | 36 | 12.0 | | 17 | 0 |
| Robert Tonyan | | 2 | 2 | 25 | 12.5 | | 14 | 1 |
| Marcedes Lewis | | 1 | | 4 | 4.0 | | 4 | 0 |
| Tyler Ervin | | 1 | | 4 | 4.0 | | 4 | 0 |
| Aaron Rodgers | | 1 | | -6 | -6.0 | | -6 | 0 |
| TOTAL | | 18 | 24 | 10 | 13.3 | | 41 | 2 |
| | | | | | | | | |
| TOP DEFENSE | T0 | • | SOLO | AST | SI | | YDS | |
| Christian Kirksey | 1 | | 10 | 2 | | .0 | 0.0 | |
| Darnell Savage | | 4 | 2 | 2 | | .0 | 0.0 | - |
| Jaire Alexander | | 4 | 3 | 1 | (| .0 | 0.0 | 0 |
| FIELD GOALS | | FGA/ | FGM | PEF | RCEN | Т | RE | SULTS |
| Mason Crosby | | | 2-2 | | 100. | 0 | (| 43, 35) |
| TOTAL | | | 2-2 | | 100. | 0 | | |
| | | | | | | | | |

| Team Statistics | Lions | Packers |
|------------------------------|----------|----------------|
| First Downs | 19 | 26 |
| 3rd Down Eff. (Made/Att/Pct) | 6/12/50% | 6/12/50% |
| 4th Down Eff. (Made/Att/Pct) | 0/1/0% | 1/1/100% |
| Total Net Yards | 307 | 488 |
| Total Plays | 58 | 66 |
| Yards Per Play | 5.3 | 7.4 |
| Rushes/Net Yards | 21/89 | 35/259 |
| Net Passing | 218 | 229 |
| Pass Attempts/Completions | 33/20 | 30/18 |
| Had Intercepted | 1 | 0 |
| Sacked/Yards Lost | 4/26 | 1/11 |
| Punts/Average | 5/54.2 | 3/42.7 |
| Penalties/Yards | 7/70 | 8/60 |
| Fumbles/Lost | 0/0 | 0/0 |
| Possession Time | 25:14 | 34:46 |



WEEK 3

Green Bay Packers 37, New Orleans Saints 30 0 Mercedes-Benz Superdome Sep 27, 2020



37 30

Green Bay Packers . New Orleans Saints 14 10

| | Orloana | Calmán | Ctautaua |
|------|---------|--------|----------|
| vew. | Urieans | Saints | Starters |

| OFFER | NSE | | DEFEN | SE | | |
|-------|-----|-------------|-------|----|----------------|--|
| WR | 10 | T. Smith | DE | 91 | T. Hendrickson | |
| G | 75 | A. Peat | DE | 94 | C. Jordan | |
| C | 62 | N. Easton | DT | 90 | M. Brown | |
| C | 78 | E. McCoy | DT | 98 | S. Rankins | |
| TE | 89 | J. Hill | LB | 47 | A. Anzalone | |
| T | 71 | R. Ramczyk | LB | 56 | D. Davis | |
| T | 72 | T. Armstead | CB | 20 | J. Jenkins | |
| QB | 7 | T. Hill | CB | 23 | M. Lattimore | |
| QB | 9 | D. Brees | S | 27 | M. Jenkins | |
| | | | | | | |

Green Bay Packers Starters

| OFFEN | ISE | | DEFENS | E | | |
|-------|-----|---------------------|--------|----|--------------|--|
| WR | 83 | M. Valdes-Scantling | DE | 94 | D. Lowry | |
| TE | 89 | M. Lewis | NT | 95 | T. Lancaster | |
| LT | 69 | D. Bakhtiari | OLB | 52 | R. Gary | |
| LG | 74 | E. Jenkins | OLB | 91 | P. Smith | |
| C | 63 | C. Linsley | ILB | 58 | C. Kirksey | |
| RG | 62 | L. Patrick | ILB | 51 | K. Barnes | |
| RT | 77 | B. Turner | OLB | 55 | Z. Smith | |
| TE | 85 | R. Tonyan | CB | 23 | J. Alexander | |
| WR | 13 | A. Lazard | CB | 20 | K. King | |
| QB | 12 | A. Rodgers | S | 31 | A. Amos | |
| DD | 22 | A James | | 00 | D 0 | |

Scoring Drives

| 000111 | ng Dir | 163 | | | |
|---------|--------|-------|---|----|----|
| TEAM | QTR | TIME | SCORING PLAY | GB | NO |
| Packers | 1 | 07:30 | M.Crosby 52 yd. Field Goal (10-35, 5:38) | 3 | 0 |
| Saints | 1 | 05:07 | A.Kamara 11 yd. pass from D.Brees (W.Lutz kick) (4-77, 2:23) | 3 | 7 |
| Packers | 2 | 14:12 | M.Crosby 33 yd. Field Goal (12-60, 5:55) | 6 | 7 |
| Packers | 2 | 10:32 | A.Lazard 5 yd. pass from A.Rodgers (M.Crosby kick) (3-50, 1:27) | 13 | 7 |
| Saints | 2 | 04:28 | W.Lutz 45 yd. Field Goal (11-49, 6:04) | 13 | 10 |
| Saints | 2 | 00:06 | E.Sanders 10 yd. pass from D.Brees (W.Lutz kick) (11-61, 2:34) | 13 | 17 |
| Packers | 3 | 12:58 | A.Jones 1 yd. run (M.Crosby kick) (7-75, 2:02) | 20 | 17 |
| Saints | 3 | 05:55 | W.Lutz 35 yd. Field Goal (12-58, 7:03) | 20 | 20 |
| Packers | 3 | 02:17 | M.Lewis 18 yd. pass from A.Rodgers (M.Crosby kick) (6-75, 3:38) | 27 | 20 |
| Saints | 3 | 00:33 | A.Kamara 52 yd. pass from D.Brees (W.Lutz kick) (3-75, 1:44) | 27 | 27 |
| Packers | 4 | 08:47 | M.Crosby 49 yd. Field Goal (7-26, 3:32) | 30 | 27 |
| Packers | 4 | 02:00 | R.Tonyan 1 yd. pass from A.Rodgers (M.Crosby kick) (7-64, 4:36) | 37 | 27 |
| Saints | 4 | 00:32 | W.Lutz 34 yd. Field Goal (9-59, 1:28) | 37 | 30 |
| | | | | | |

Green Bay Packers

| Oleen Day | rackers | | | | | | | |
|------------------------|---------|----|-----|-------|------|----|-----|-------|
| PASSING | ATT | CP | YDS | SK/YD | TD | LG | INT | RTG |
| Aaron Rodgers | 32 | 21 | 283 | 1/12 | 3 | 72 | 0 | 124.9 |
| TOTAL | 32 | 21 | 283 | 1/12 | 3 | 72 | 0 | 124.9 |
| RUSHING | ı | TT | YI | S | AVG | | LG | TD |
| Aaron Jones | | 16 | | 59 | 4.3 | | 19 | - 1 |
| Jamaal Williams | | 6 | | 14 | 2.3 | | 6 | 0 |
| Aaron Rodgers | | 2 | | 12 | 6.0 | | 13 | 0 |
| Tyler Ervin | | 1 | | 5 | 5.0 | | 5 | 0 |
| Allen Lazard | | 1 | | -2 | -2.0 | | -2 | 0 |
| TOTAL | | 26 | ! | 98 | 3.8 | | 19 | 1 |
| RECEIVING | 1 | 10 | YD | S | AVG | | LG | TD |
| Allen Lazard | | 6 | 14 | 6 | 24.3 | | 72 | - 1 |
| Robert Tonyan | | 5 | 5 | 0 | 10.0 | | 16 | 1 |
| Jace Sternberger | | 3 | 3 | 6 | 12.0 | | 23 | 0 |
| Aaron Jones | | 2 | 1 | 7 | 8.5 | | 12 | 0 |
| Tyler Ervin | | 2 | | 8 | 4.0 | | 5 | 0 |
| Marcedes Lewis | | 1 | 1 | 8 | 18.0 | | 18t | - 1 |
| Marquez Valdes-Scantli | ng | 1 | | 5 | 5.0 | | 5 | 0 |
| Jamaal Williams | | 1 | | 3 | 3.0 | | 3 | 0 |
| | | | | | | | | |

| TOT DETENSE | 101 | JULU | AOI | JUK | 100 | 1141 |
|----------------|-----|------|-------|-----|---------|--------|
| Ty Summers | 9 | 6 | 3 | 0.0 | 0.0 | 0 |
| Krys Barnes | 8 | 3 | 5 | 0.0 | 0.0 | 0 |
| Darnell Savage | 7 | 5 | 2 | 0.0 | 0.0 | 0 |
| | | | | | | |
| FIELD GOALS | FGA | /FGM | PERCI | ENT | RES | ULTS |
| Mason Crosby | | 3-3 | 10 | 0.0 | (52, 33 | 3, 49) |
| TOTAL | | 3-3 | 10 | 0.0 | | |
| | | | | | | |

13.5

YDS INT

TOT SOLO AST SCK

New Orleans Saints ATT CP YDS SK/YD TD LG INT RTG

| Drew Brees | 36 | 29 | 288 | 2/13 | 3 | 52 | 0 | 127.8 |
|-----------------|-----|----|-----|------|-----|----|----|-------|
| TOTAL | 36 | 29 | 288 | 2/13 | 3 | 52 | 0 | 127.8 |
| | | | | | | | | |
| RUSHING | A7 | TT | YDS | 3 | AVG | | LG | TD |
| Latavius Murray | | 12 | 58 | 3 | 4.8 | | 10 | 0 |
| Alvin Kamara | | 6 | 58 | 3 | 9.7 | | 49 | 0 |
| Taysom Hill | | 2 | - (| 6 | 3.0 | | 8 | 0 |
| TOTAL | - 2 | 20 | 122 | 2 | 6.1 | | 49 | 0 |

| RECEIVING | NO | YDS | AVG | LG | TD |
|------------------|----|-----|------|-----|----|
| Alvin Kamara | 13 | 139 | 10.7 | 52t | 2 |
| Emmanuel Sanders | 4 | 56 | 14.0 | 18 | 1 |
| Tre'Quan Smith | 4 | 42 | 10.5 | 19 | 0 |
| Jared Cook | 2 | 21 | 10.5 | 13 | 0 |
| Adam Trautman | 2 | 17 | 8.5 | 10 | 0 |
| Deonte Harris | 2 | 5 | 2.5 | 3 | 0 |
| Latavius Murray | 1 | 7 | 7.0 | 7 | 0 |
| Taysom Hill | 1 | 1 | 1.0 | 1 | 0 |
| TOTAL | 29 | 288 | 9.9 | 52T | 3 |

| TOP DEFENSE | TOT | SOLO | AST | SCK | YDS | IN |
|----------------------|-----|------|-----|-----|------|-----|
| Malcolm Jenkins | 9 | 7 | 2 | 0.0 | 0.0 | (|
| C.J. Gardner-Johnson | 7 | 6 | 1 | 0.0 | 0.0 | (|
| Demario Davis | 7 | 6 | - 1 | 1.0 | 12 0 | - (|

| FIELD GOALS | FGA/FGM | PERCENT | RESULTS |
|-------------|---------|---------|--------------|
| Wil Lutz | 3-3 | 100.0 | (45, 35, 34) |
| TOTAL | 3-3 | 100 0 | |

| Team Statistics | Packers | Saints |
|------------------------------|----------------|----------|
| First Downs | 24 | 21 |
| 3rd Down Eff. (Made/Att/Pct) | 5/11/45% | 5/11/45% |
| 4th Down Eff. (Made/Att/Pct) | 1/2/50% | 1/1/100% |
| Total Net Yards | 369 | 397 |
| Total Plays | 59 | 58 |
| Yards Per Play | 6.3 | 6.8 |
| Rushes/Net Yards | 26/98 | 20/122 |
| Net Passing | 271 | 275 |
| Pass Attempts/Completions | 32/21 | 36/29 |
| Had Intercepted | 0 | 0 |
| Sacked/Yards Lost | 1/12 | 2/13 |
| Punts/Average | 1/38.0 | 3/38.3 |
| Penalties/Yards | 2/10 | 8/83 |
| Fumbles/Lost | 0/0 | 3/1 |
| Possession Time | 31:40 | 28:20 |

TOTAL

TOP DEFENSE



WEEK 4

Atlanta Falcons 16, Green Bay Packers 30 0 🕞 Lambeau Field 🕞 Oct 5, 2020



16

Atlanta Falcons Green Bay Packers

Atlanta Falcons Starters

| OFFEN | ISE | | DEFENS | SE. | | |
|-------|-----|--------------|--------|-----|---------------|--|
| WR | 11 | J. Jones | DE | 56 | D. Fowler Jr. | |
| WR | 18 | C. Ridley | DE | 55 | S. Means | |
| G | 77 | J. Carpenter | DT | 96 | T. Davison | |
| G | 63 | C. Lindstrom | DT | 97 | G. Jarrett | |
| C | 51 | A. Mack | LB | 54 | F. Oluokun | |
| TE | 88 | L. Stocker | LB | 45 | D. Jones | |
| T | 70 | J. Matthews | LB | 43 | M. Walker | |
| T | 76 | K. McGary | CB | 26 | I. Oliver | |
| QB | 2 | M. Ryan | CB | 20 | K. Sheffield | |
| RB | 21 | T. Gurley II | S | 32 | J. Hawkins | |
| FB | 40 | K. Smith | S | 27 | D. Kazee | |

Green Bay Packers Starters

| | | | | •.• | |
|---------|----|---------------------|---------|-----|--------------|
| OFFENSE | | | DEFENSI | | |
| WR | 86 | M. Taylor | DE | 94 | D. Lowry |
| LT | 69 | D. Bakhtiari | NT | 95 | T. Lancaster |
| LG | 74 | E. Jenkins | DE | 96 | K. Keke |
| C | 63 | C. Linsley | OLB | 91 | P. Smith |
| RG | 62 | L. Patrick | ILB | 51 | K. Barnes |
| RT | 77 | B. Turner | ILB | 44 | T. Summers |
| TE | 85 | R. Tonyan | OLB | 55 | Z. Smith |
| WR | 83 | M. Valdes-Scantling | CB | 23 | J. Alexander |
| QB | 12 | A. Rodgers | CB | 20 | K. King |
| RB | 33 | A. Jones | S | 31 | A. Amos |
| RB | 30 | J. Williams | S | 26 | D. Savage |

Scoring Drives

| TEAM | QTR | TIME | SCORING PLAY | ATL | GB |
|---------|-----|-------|---|-----|----|
| Packers | 1 | 10:01 | A.Jones 6 yd. pass from A.Rodgers (M.Crosby kick) (7-73, 3:32) | 0 | 7 |
| Falcons | 2 | 07:38 | E.Fry 23 yd. Field Goal (20-94,10:36) | 3 | 7 |
| Packers | 2 | 02:28 | R.Tonyan 19 yd. pass from A.Rodgers (kick failed, wl) (11-75, 5:10) | 3 | 13 |
| Packers | 2 | 00:46 | R.Tonyan 8 yd. pass from A.Rodgers (M.Crosby kick) (7-50, 0:51) | 3 | 20 |
| Falcons | 3 | 07:20 | T.Gurley 5 yd. run (kick failed, wr) (8-67, 4:22) | 9 | 20 |
| Packers | 3 | 05:18 | R.Tonyan 21 yd. pass from A.Rodgers (M.Crosby kick) (4-51, 2:02) | 9 | 27 |
| Falcons | 4 | 12:52 | T.Gurley 3 yd. run (E.Fry kick) (13-75, 7:26) | 16 | 27 |
| Packers | 4 | 05:55 | M.Crosby 48 yd. Field Goal (10-45, 6:57) | 16 | 30 |
| | | | | | |

INT

0 0

Atlanta Falcons

| PASSING | ATT | CP | YDS | SK/YD | TD | LG | INT | RTG |
|-------------------|-----|----|-----|-------|------|----|-----|------|
| Matt Ryan | 39 | 28 | 285 | 4/36 | 0 | 21 | 0 | 92.4 |
| TOTAL | 39 | 28 | 285 | 4/36 | 0 | 21 | 0 | 92.4 |
| | | | | | | | | |
| RUSHING | A | TT | YD | IS I | AVG | | LG | TD |
| Todd Gurley II | | 16 | 5 | 57 | 3.6 | | 13 | 2 |
| Brian Hill | | 4 | - 1 | 0 | 2.5 | | 6 | 0 |
| Matt Ryan | | 2 | 1 | 0 | 5.0 | | 6 | 0 |
| Ito Smith | | 2 | | 3 | 1.5 | | 3 | 0 |
| Russell Gage | | 1 | | -2 | -2.0 | | -2 | 0 |
| TOTAL | | 25 | 7 | 78 | 3.1 | | 13 | 2 |
| | | | | | | | | |
| RECEIVING | N | 0 | YD | S I | AVG | | LG | TD |
| Olamide Zaccheaus | | 8 | 8 | 6 1 | 8.01 | | 16 | 0 |
| Hayden Hurst | | 4 | 5 | 1 1 | 12.8 | | 18 | 0 |
| Julio Jones | | 4 | 3 | 2 | 8.0 | | 19 | 0 |
| Christian Blake | | 3 | 4 | 7 1 | 15.7 | | 21 | 0 |
| Ito Smith | | 3 | 2 | 4 | 8.0 | | 11 | 0 |
| Russell Gage | | 2 | 2 | 2 1 | 1.0 | | 13 | 0 |
| Brian Hill | | 2 | 1 | 3 | 6.5 | | 9 | 0 |
| Todd Gurley II | | 1 | | 6 | 6.0 | | 6 | 0 |
| Keith Smith | | 1 | | 4 | 4.0 | | 4 | 0 |
| TOTAL | | 28 | 28 | 5 1 | 0.2 | | 21 | 0 |
| | | | | | | | | |

| Green | Ray | Pac | kors |
|-------|-----|-----|------|
| Green | Dav | Pac | ner: |

| PASSING | ATT | CP | YDS | SK/YD | TD | LG | INT | RTG |
|--------------------------|-----|-----|-----|-------|------|----|-----|-------|
| Aaron Rodgers | 33 | 27 | 327 | 1/12 | 4 | 29 | 0 | 147.5 |
| TOTAL | 33 | 27 | 327 | 1/12 | 4 | 29 | 0 | 147.5 |
| | | | | | | | | |
| RUSHING | - 1 | TTA | Υ | DS | AVG | | LG | TD |
| Aaron Jones | | 15 | | 71 | 4.7 | | 23 | 0 |
| Jamaal Williams | | 8 | | 10 | 1.3 | | 5 | 0 |
| Aaron Rodgers | | 1 | | 5 | 5.0 | | 5 | 0 |
| AJ Dillon | | 1 | | 3 | 3.0 | | 3 | 0 |
| Tim Boyle | | 1 | | -1 | -1.0 | | -1 | 0 |
| TOTAL | | 26 | | 88 | 3.4 | | 23 | 0 |
| | | | | | | | | |
| RECEIVING | - 1 | NO. | YE | S | AVG | | LG | TD |
| Jamaal Williams | | 8 | | 95 | 11.9 | | 29 | 0 |
| Robert Tonyan | | 6 | | 98 | 16.3 | | 27 | 3 |
| Aaron Jones | | 5 | 4 | 40 | 8.0 | | 23 | 1 |
| Marquez Valdes-Scantling | | 4 | 4 | 45 | 11.3 | | 17 | 0 |
| Darrius Shepherd | | 2 | - : | 21 | 10.5 | | 19 | 0 |
| Malik Taylor | | 1 | - : | 20 | 20.0 | | 20 | 0 |
| Tyler Ervin | | 1 | | 8 | 8.0 | | 8 | 0 |
| TOTAL | | 27 | 33 | 27 | 12.1 | | 29 | 4 |

| TOP DEFENSE | TOT | SOLO | AST | SCK | YDS |
|-------------------|-----|------|-----|-----|-----|
| Deion Jones | 8 | 6 | 2 | 0.0 | 0.0 |
| Foyesade Oluokun | 8 | 5 | 3 | 0.0 | 0.0 |
| Kendall Sheffield | 6 | 6 | Ω | 0.0 | 0.0 |

| FIELD GOALS | FGA/FGM | PERCENT | RESULTS |
|-------------|---------|---------|---------|
| Elliott Fry | 1-1 | 100.0 | (23) |
| TOTAL | 1.1 | 100.0 | |

| TOP DEFENSE | TOT | SOLO | AST | SCK | YDS | INT |
|-----------------|-----|------|-----|-----|------|-----|
| Za'Darius Smith | 8 | 6 | 2 | 3.0 | 25.0 | 0 |
| Raven Greene | 7 | 4 | 3 | 1.0 | 11.0 | 0 |
| Ty Summers | 7 | 6 | 1 | 0.0 | 0.0 | 0 |

| FIELD GOALS | FGA/FGM | PERCENT | RESULTS |
|--------------|---------|---------|---------|
| Mason Crosby | 1-1 | 100.0 | (48) |
| TOTAL | 1-1 | 100.0 | |

GREEN BAY, Wis. (AP) — Tight End Robert Tonyan caught three of Aaron Rodgers' four touchdown passes, Za'Darius Smith recorded three sacks and the Packers remained unbeaten with a 30-16 victory over the winless Atlanta Falcons on Monday night. The Packers (4-0) have opened a season by scoring at least 30 points in four straight games for the first time in franchise history. Star receiver Davante Adams sat out a second straight game with a hamstring injury, receiver Allen Lazard is on injured reserve with a core problem, and a knee injury sidelined veteran tight end Marcedes Lewis. Yet that didn't slow down Rodgers, who capitalized on Atlanta's depleted secondary to finish 27 of 33 for 327 yards and four touchdowns. Tonyan had touchdown receptions of 19 and 8 yards to cap the Packers' final two first-half possessions before adding a 21-yard touchdown reception midway through the third quarter. Todd Gurley's two touchdown runs couldn't stop the Falcons from their first 0-4 start since 1999. Atlanta already was playing without safeties Ricardo Allen (elbow) and Keanu Neal (hamstring) as well as cornerback A.J. Terrell (COVID-19 reserve). That beleaguered secondary took more hits when Damontae Kazee got carted off the field and Jaylinn Hawkins left with a concussion in the second quarter. Green Bay capitalized by scoring touchdowns on three of its four first-half possessions to build a 20-3 halftime lead. The Packers' other first-half series ended less than a yard away from the end zone when Deion Jones stuffed Jamaal Williams on fourth-and-goal.

| Team Statistics | Falcons | Packers |
|------------------------------|----------------|----------------|
| First Downs | 24 | 22 |
| 3rd Down Eff. (Made/Att/Pct) | 3/12/25% | 6/11/55% |
| 4th Down Eff. (Made/Att/Pct) | 2/4/50% | 1/2/50% |
| Total Net Yards | 327 | 403 |
| Total Plays | 68 | 60 |
| Yards Per Play | 4.8 | 6.7 |
| Rushes/Net Yards | 25/78 | 26/88 |
| Net Passing | 249 | 315 |
| Pass Attempts/Completions | 39/28 | 33/27 |
| Had Intercepted | 0 | 0 |
| Sacked/Yards Lost | 4/36 | 1/12 |
| Punts/Average | 3/40.7 | 2/40.5 |
| Penalties/Yards | 3/23 | 3/30 |
| Fumbles/Lost | 0/0 | 0/0 |

Possession Time

29:38

30:22



WEEK 6

Green Bay Packers 10, Tampa Bay Buccaneers 38 15,540 Raymond James Stadium Cot 18, 2020



10 38

Green Bay Packers Tampa Bay Buccaneers

Tampa Bay Buccaneers Starters

| OFFENSE | | | DEFEN | DEFENSE | | | | |
|---------|----|---------------|-------|---------|-------------------|--|--|--|
| WR | 13 | M. Evans | DL | 92 | W. Gholston | | | |
| WR | 14 | C. Godwin | DL | 56 | R. Nuñez-Roches | | | |
| WR | 18 | T. Johnson | DL | 93 | N. Suh | | | |
| G | 65 | A. Cappa | CB | 24 | C. Davis III | | | |
| G | 74 | A. Marpet | CB | 23 | S. Murphy-Bunting | | | |
| C | 66 | R. Jensen | S | 31 | A. Winfield Jr. | | | |
| TE | 87 | R. Gronkowski | S | 33 | J. Whitehead | | | |
| T | 76 | D. Smith | | | - | | | |
| T | 78 | T. Wirfs | | | - | | | |
| QB | 12 | T. Brady | | | | | | |
| RB | 27 | R. Jones II | | | - | | | |

Green Bay Packers Starters

10

28

| OFFEN | SE | | DEFENSE | | | |
|-------|----|---------------------|---------|----|--------------|--|
| WR | 17 | D. Adams | DE | 94 | D. Lowry | |
| TE | 89 | M. Lewis | NT | 97 | K. Clark | |
| LT | 69 | D. Bakhtiari | DE | 96 | K. Keke | |
| LG | 74 | E. Jenkins | OLB | 91 | P. Smith | |
| C | 63 | C. Linsley | ILB | 51 | K. Barnes | |
| RG | 62 | L. Patrick | OLB | 55 | Z. Smith | |
| RT | 77 | B. Turner | CB | 23 | J. Alexander | |
| TE | 85 | R. Tonyan | CB | 37 | J. Jackson | |
| WR | 83 | M. Valdes-Scantling | CB | 39 | C. Sullivan | |
| QB | 12 | A. Rodgers | S | 31 | A. Amos | |
| RB | 33 | A. Jones | S | 26 | D. Savage | |

Scoring Drives

| TEAM | QTR | TIME | SCORING PLAY | GB | TB |
|------------|-----|-------|--|----|----|
| Packers | 1 | 10:27 | M.Crosby 39 yd. Field Goal (10-54, 4:33) | 3 | 0 |
| Packers | 1 | 00:48 | A.Jones 1 yd. run (M.Crosby kick) (11-80, 7:32) | 10 | 0 |
| Buccaneers | 2 | 12:42 | J.Dean 32 yd. interception return (R.Succop kick) | 10 | 7 |
| Buccaneers | 2 | 11:02 | R.Jones 2 yd. run (R.Succop kick) (1-2, 0:03) | 10 | 14 |
| Buccaneers | 2 | 04:35 | T.Johnson 7 yd. pass from T.Brady (R.Succop kick) (11-65, 6:05) | 10 | 21 |
| Buccaneers | 2 | 01:02 | R.Gronkowski 12 yd. pass from T.Brady (R.Succop kick) (7-62, 1:40) | 10 | 28 |
| Buccaneers | 3 | 12:14 | R.Succop 50 yd. Field Goal (6-43, 2:46) | 10 | 31 |
| Buccaneers | 3 | 02:40 | R.Jones 1 yd. run (R.Succop kick) (7-85, 2:47) | 10 | 38 |
| | | | | | |

Tom Brady

Devin White

Lavonte David

Carlton Davis III

FIELD GOALS

Ryan Succop TOTAL

Green Bay Packers PASSING AT ATT CP YDS SK/YD TD LG INT RTG

Aaron Rodgers

| 0 | 0 | 0 | 1/11 | 0 | 0 | 0 | 0.0 |
|----|------|------------------------------------|--|----------------------|---|----|------|
| 35 | 16 | 160 | 5/53 | 0 | 20 | 2 | 35.4 |
| Α | TT | YDS | AV | G | LG | ì | TD |
| | 4 | 34 | 8 | 5 | 25 | 5 | 0 |
| | 5 | 31 | 6 | 2 | 20 |) | 0 |
| | 10 | 15 | 1. | 5 | 7 | 7 | 1 |
| | 2 | 14 | 7. | 0 | 8 | 3 | 0 |
| | 21 | 94 | 4. | 5 | 25 | 5 | 1 |
| N | 10 | YDS | AV | G | LG | ì | TD |
| | 6 | 61 | 10. | 2 | 18 | 3 | 0 |
| | 3 | 32 | 10. | 7 | 15 | 5 | 0 |
| | 3 | 26 | 8. | 7 | 20 |) | 0 |
| | 3 | 25 | 8. | 3 | - 11 | | 0 |
| | 1 | 16 | 16. | 0 | 16 | ò | 0 |
| | 16 | 160 | 10. | 0 | 20 |) | 0 |
| | 35 A | 35 16 ATT 4 5 10 2 21 NO 6 3 3 3 | 35 16 160 ATT YDS 4 34 5 31 10 15 2 14 21 94 NO YDS 6 61 3 32 3 26 3 25 1 16 | 35 16 160 5/53 | ATT YDS AVG 4 34 8.5 5 31 6.2 2 10 15 1.5 2 11 7.0 21 94 4.5 NO YDS AVG 6 6 61 10.2 3 32 10.7 3 25 8.3 1 16 16.0 10 | No | No |

35 16 160 4/42 0 20 2 35.4

Tampa Bay Buccaneers PASSING ATT CP YDS SK/YD TD LG INT RTG 27 17 166 0/0 2 31 0 104.9

| TUIII DIAUY | 21 | 17 | 100 | U/U | ~ | 31 | U | 104.9 |
|-----------------|-----|----|------|-----|------|----|-----|-------|
| Blaine Gabbert | - 1 | 0 | 0 | 0/0 | 0 | 0 | 0 | 39.6 |
| TOTAL | 28 | 17 | 166 | 0/0 | 2 | 31 | 0 | 101.2 |
| RUSHING | Α | TT | YDS | | AVG | | LG | TD |
| Ronald Jones II | | 23 | 113 | | 4.9 | | 25 | 2 |
| Ke'Shawn Vaughn | | 5 | 42 | | 8.4 | | 19 | 0 |
| Blaine Gabbert | | 3 | 2 | | 0.7 | | 2 | 0 |
| LeSean McCoy | | 4 | - 1 | | 0.3 | | 2 | 0 |
| TOTAL | | 35 | 158 | | 4.5 | | 25 | 2 |
| RECEIVING | N | 10 | YDS | | AVG | | LG | TD |
| Rob Gronkowski | | 5 | 78 | | 15.6 | | 31 | - 1 |
| Chris Godwin | | 5 | 48 | | 9.6 | | 25 | 0 |
| Ronald Jones II | | 2 | 8 | | 4.0 | | 6 | 0 |
| Mike Evans | | 1 | 10 | | 10.0 | | 10 | 0 |
| Tyler Johnson | | 1 | 7 | | 7.0 | | 7t | - 1 |
| LeSean McCoy | | 1 | 6 | | 6.0 | | 6 | 0 |
| Scotty Miller | | 1 | 6 | | 6.0 | | 6 | 0 |
| Cameron Brate | | 1 | 3 | | 3.0 | | 3 | 0 |
| TOTAL | 1 | 17 | 166 | | 9.8 | | 31 | 2 |
| TOP DEFENSE | T01 | Г | SOLO | AST | SC | K | YDS | INT |

| TOP DEFENSE | TOT | SOLO | AST | SCK | YDS | INT |
|---------------|-----|--------|-----|------|-----|--------|
| Krys Barnes | 10 | 7 | 3 | 0.0 | 0.0 | 0 |
| Josh Jackson | 6 | 5 | - 1 | 0.0 | 0.0 | 0 |
| Kingsley Keke | 6 | 0 | 6 | 0.0 | 0.0 | 0 |
| FIELD COALC | F0. | 1/5084 | DED | OFNE | DEC | 111 TO |

| Killysiey Keke | 0 | 0 0 0.0 | 0.0 0 |
|----------------|---------|---------|---------|
| FIELD GOALS | FGA/FGM | PERCENT | RESULTS |
| Mason Crosby | 1-1 | 100.0 | (39) |
| TOTAL | 1-1 | 100.0 | |
| | | | |

Team Statistics Packers Buccaneers

8 6

5

FGA/FGM

1.1

| i caiii otatistics | rackers bu | ccancers |
|------------------------------|------------|----------|
| First Downs | 13 | 21 |
| 3rd Down Eff. (Made/Att/Pct) | 7/17/41% | 5/12/42% |
| 4th Down Eff. (Made/Att/Pct) | 0/0/0% | 0/0/0% |
| Total Net Yards | 201 | 324 |
| Total Plays | 61 | 63 |
| Yards Per Play | 3.3 | 5.1 |
| Rushes/Net Yards | 21/94 | 35/158 |
| Net Passing | 107 | 166 |
| Pass Attempts/Completions | 35/16 | 28/17 |
| Had Intercepted | 2 | 0 |
| Sacked/Yards Lost | 5/53 | 0/0 |
| Punts/Average | 7/46.4 | 5/38.4 |
| Penalties/Yards | 6/76 | 0/0 |
| Fumbles/Lost | 1/0 | 0/0 |
| Possession Time | 31:37 | 28:23 |
| | | |

1.0 11.0 0

1.5 15.0 0

0.0 0.0 0

RESULTS

PERCENT

100.0

100.0



Green Bay Packers

WEEK 7

Green Bay Packers 35, Houston Texans 20



35 20

12,618 RG Stadium Houston, Texas Oct 25, 2020

Houston Texans Houston Texans Starters

| OFFEN | SE | | DEFEN | ISE | |
|-------|----|-------------|-------|-----|-------------------|
| C | 73 | Z. Fulton | DT | 96 | P. Hall |
| C | 66 | N. Martin | DT | 92 | B. Dunn |
| TE | 87 | D. Fells | DE | 91 | C. Watkins |
| TE | 85 | P. Brown | DE | 99 | J. Watt |
| QB | 4 | D. Watson | CB | 26 | V. Hargreaves III |
| RB | 31 | D. Johnson | CB | 21 | B. Roby |
| WR | 13 | B. Cooks | S | 23 | E. Murray |
| WR | 15 | W. Fuller V | S | 20 | J. Reid |

Green Ray Packers Starte

| _ | | ~ . ~ ~ ~ ~ ~ | | | _ | |
|-------|-----|---------------------|--------|----|--------------|--|
| OFFEN | ISE | | DEFENS | Ε | | |
| WR | 17 | D. Adams | DE | 94 | D. Lowry | |
| TE | 89 | M. Lewis | NT | 97 | K. Clark | |
| LT | 77 | B. Turner | OLB | 91 | P. Smith | |
| LG | 74 | E. Jenkins | ILB | 51 | K. Barnes | |
| C | 63 | C. Linsley | ILB | 54 | K. Martin | |
| RG | 62 | L. Patrick | OLB | 55 | Z. Smith | |
| RT | 71 | R. Wagner | CB | 23 | J. Alexander | |
| TE | 85 | R. Tonyan | CB | 37 | J. Jackson | |
| WR | 83 | M. Valdes-Scantling | CB | 39 | C. Sullivan | |
| QB | 12 | A. Rodgers | S | 31 | A. Amos | |
| RB | 30 | J. Williams | S | 25 | W. Redmond | |

OFFICIALS: Reteroe: Clay Martin (19), Umpire: Tony Michalek (115), Down Judge: Derick Bowers (74), Field Judge: Mike Weatherford (116), Side Judge: Eugene Hall (103), Back Judge: Steve Patrick (17), Replay Assistant: Kevin Stine, Replay Assistant: Yound Levis

Scoring Drives

| 00011 | | 1463 | | | |
|---------|-----|-------|---|----|-----|
| TEAM | QTR | TIME | SCORING PLAY | GB | HOU |
| Packers | 1 | 09:21 | D.Adams 3 yd. pass from A.Rodgers (M.Crosby kick) (10-75, 5:39) | 7 | 0 |
| Packers | 2 | 13:33 | J.Sternberger 3 yd. pass from A.Rodgers (M.Crosby kick) (9-88, 4:37) | 14 | 0 |
| Packers | 2 | 00:14 | M.Taylor 1 yd. pass from A.Rodgers (M.Crosby kick) (9-69, 2:24) | 21 | 0 |
| Texans | 3 | 08:55 | Da. Johnson 3 yd. pass from D. Watson (K. Fairbairn kick) (11-75, 6:05) | 21 | 7 |
| Packers | 3 | 04:44 | D.Adams 45 yd. pass from A.Rodgers (M.Crosby kick) (8-75, 4:11) | 28 | 7 |
| Texans | 4 | 14:12 | K.Fairbairn 38 yd. Field Goal (7-47, 3:36) | 28 | 10 |
| Texans | 4 | 09:56 | K.Fairbairn 29 yd. Field Goal (7-11, 2:12) | 28 | 13 |
| Packers | 4 | 03:40 | J.Williams 1 yd. run (M.Crosby kick) (7-46, 3:18) | 35 | 13 |
| Texans | 4 | 01:33 | W.Fuller 6 vd. pass from D.Watson (K.Fairbairn kick) (9-75, 2:07) | 35 | 20 |

Green Poy Bookers

| Green Bay Pac | kers | | | | | | | |
|--------------------------|------|-----|------|-------|------|-----|------|-------|
| PASSING | ATT | CP | YDS | SK/YD | TD | LG | INT | RTG |
| Aaron Rodgers | 34 | 23 | 283 | 0/0 | 4 | 45 | 0 | 132.4 |
| TOTAL | 34 | 23 | 283 | 0/0 | 4 | 45 | 0 | 132.4 |
| RUSHING | ı | ATT | YI | | AVG | | LG | TD |
| Jamaal Williams | | 19 | | 77 | 4.1 | | 13 | 1 |
| AJ Dillon | | 5 | | 11 | 2.2 | | 5 | 0 |
| Marquez Valdes-Scantling | | 1 | | 9 | 9.0 | | 9 | 0 |
| Tim Boyle | | 2 | | -1 | -0.5 | | 0 | 0 |
| TOTAL | | 27 | | 96 | 3.6 | | 13 | 1 |
| RECEIVING | | 10 | YD | - | AVG | | LG | TD |
| Davante Adams | | 13 | 19 | - | 15.1 | | 45t | 2 |
| Jamaal Williams | | 4 | 3 | | 9.3 | | 17 | 0 |
| Robert Tonyan | | 2 | 3 | 2 | 16.0 | | 31 | 0 |
| Malik Taylor | | 2 | | 6 | 3.0 | | 5 | 1 |
| Marcedes Lewis | | 1 | | 9 | 9.0 | | 9 | 0 |
| Jace Sternberger | | 1 | | 3 | 3.0 | | 3t | 1 |
| TOTAL | | 23 | 28 | 3 | 12.3 | | 45T | 4 |
| TOP DEFENSE | T0 | T | SOLO | AST | S | CK | YDS | INT |
| Krys Barnes | | 8 | 4 | 4 | 1 | .0 | 5.0 | 0 |
| Raven Greene | | 7 | 5 | 2 | 0 | 0.0 | 0.0 | 0 |
| Adrian Amos | | 6 | 5 | 1 | 1 | .0 | 12.0 | 0 |
| FIELD GOALS | - | GA/ | FGM | PE | RCEN | T | RE | SULTS |
| | | | | | | | | |

| Houston | Texans | | | | | | | | |
|-----------------|--------|-----|------|------|-------|------|-----|-----|---------|
| PASSING | | ATT | CP | YDS | SK/YD | TD | LG | INT | RTG |
| Deshaun Watson | | 39 | 29 | 309 | 3/23 | 2 | 30 | 0 | 114.2 |
| TOTAL | | 39 | 29 | 309 | 3/23 | 2 | 30 | 0 | 114.2 |
| RUSHING | | | ATT | Υ | DS | AVG | | LG | TD |
| David Johnson | | | 14 | | 42 | 3.0 | | 13 | 0 |
| Deshaun Watson | | | 7 | | 38 | 5.4 | | 14 | 0 |
| Duke Johnson | | | -1 | | -1 | -1.0 | | -1 | 0 |
| TOTAL | | | 22 | | 79 | 3.6 | | 14 | 0 |
| | | | | | | | | | |
| RECEIVING | | - 1 | NO | YI | S | AVG | | LG | TD |
| Randall Cobb | | | 8 | | 95 | 11.9 | | 28 | 0 |
| Brandin Cooks | | | 7 | | 60 | 8.6 | | 12 | 0 |
| Duke Johnson | | | 5 | | 43 | 8.6 | | 30 | 0 |
| David Johnson | | | 4 | | 42 | 10.5 | | 16 | 1 |
| Will Fuller V | | | 3 | | 35 | 11.7 | | 24 | 1 |
| Kenny Stills | | | 2 | | 34 | 17.0 | | 18 | 0 |
| TOTAL | | | 29 | 3 | 09 | 10.7 | | 30 | 2 |
| TOP DEFENSE | | T0 | Т | SOLO | AST | SI | CK | YDS | INT |
| Zach Cunningham | | - 1 | 1 | 4 | 7 | 0 | 0.0 | 0.0 | 0 |
| Tyrell Adams | | - 1 | 0 | 5 | 5 | 0 | 0.0 | 0.0 | 0 |
| Eric Murray | | | 6 | 4 | 2 | C | 0.0 | 0.0 | 0 |
| FIFI D GOALS | | Fſ | SA/F | GM | PERCI | NT | | RF | SIII TS |

HOUSTON (AP) - Aaron Rodgers threw for 283 yards and four touchdowns to lead the Packers to a 35-20 victory over the Texans. Rodgers played a near-flawless game and tied his season high for TD passes, despite being without leading rusher Aaron Jones and left tackle David Bakhtiari. Green Bay's strong day on offense was aided by a career-high 196 yards receiving by Davante Adams, who had touchdown receptions of 3 and 45 yards. The Packers took an early lead when Adams grabbed a 3-yard touchdown reception on the first possession. They made it 14-0 when Jace Sternberger caught a 3-yard TD pass early in the second quarter, a play that was set up by a 36-yard reception by Adams two plays earlier. Malik Taylor scored his

No Field Goals

first career touchdown on a 1-yard reception late in the second quarter that put the Packers up 21-0 at halftime. The Texans finally got on the board when Watson threw a 3-yard pass to Johnson to cut the lead to 21-7 early in when wason may a Syaru be the third quarter, but Green Bay pushed its advantage to 21 again later in the third when Adams got in front of the defense to grab a 45-yard reception. It marked the second game for Adams this season with at least 150 yards receiving and two touchdowns, making him just the third player in franchise history to have two such games in one year and the first since Antonio Freeman in 1998. The Texans added a field goal early in the fourth quarter and got another one following a blocked punt that got them within 28-13 with about 10 minutes left, before Green Bay made it 35-13 when Jamaal Williams scored on a 1-yard run with about four minutes to go. Deshaun Watson threw a 6-yard touchdown pass to Will Fuller with about 90 seconds left before the Texans recovered an onside kick. But David Johnson fumbled after a reception on the next play and the Packers ran out the clock.

| Team Statistics | Packers | Texans |
|------------------------------|----------|----------|
| First Downs | 22 | 20 |
| 3rd Down Eff. (Made/Att/Pct) | 7/12/58% | 6/14/43% |
| 4th Down Eff. (Made/Att/Pct) | 0/0/0% | 0/1/0% |
| Total Net Yards | 379 | 365 |
| Total Plays | 61 | 64 |
| Yards Per Play | 6.2 | 5.7 |
| Rushes/Net Yards | 27/96 | 22/79 |
| Net Passing | 283 | 286 |
| Pass Attempts/Completions | 34/23 | 39/29 |
| Had Intercepted | 0 | 0 |
| Sacked/Yards Lost | 0/0 | 3/23 |
| Punts/Average | 5/41.4 | 4/51.3 |
| Penalties/Yards | 5/40 | 6/55 |
| Fumbles/Lost | 0/0 | 2/1 |
| Possession Time | 28:54 | 31:06 |

3-2

3-2

66.7

66 7

41WL (38, 29)

Ka'imi Fairhairn

TOTAL

TEXANS VS PACKERS

National Football League Game Summary

NFL Copyright © 2020 by The National Football League. All rights reserved. This summary and play-by-play is for the express purpose of assisting media in their coverage of the game; any other use of this material is prohibited without the written permission of the National Football League.

Date: Sunday, 10/25/2020 Start Time: 12:02 PM CST **Green Bay Packers at Houston Texans** at NRG Stadium, Houston, TX

Game Day Weather

Game Weather: Cloudy Temp: 70° F (21.1° C) Humidity: 91%, Wind: East 3mph mph Played Retractable Roof - Closed on Turf: Artifici Outdoor Weather: Cloudy, Wind Chill: 63

Officials -

Referee: Martin, Clay (19) Umpire: Michalek, Tony (115) Down Judge: Bowers, Derick (74) Line Judge: LeBlanc, Frank (44) Field Judge: Weatherford, Mike (116) Side Judge: Hall, Eugene (103)

Back Judge: Patrick, Steve (17) Replay Official: Stine, Kevin (0)

Lineups

| | | (| Green Bay Packers | | | | | Houston | Texans | | |
|----|----|---------------|-------------------|----|-------------|----|----|------------|--------|----|--------------|
| | | Offense | | | Defense | | | Offense | | | Defense |
| WR | 17 | D.Adams | DE | 94 | D.Lowry | QB | 4 | D.Watson | DE | 99 | J.Watt |
| LT | 77 | B.Turner | NT | 97 | K.Clark | RB | 31 | Da.Johnson | DT | 92 | B.Dunn |
| LG | 74 | E.Jenkins | OLB | 91 | P.Smith | TE | 85 | P.Brown | DT | 96 | P.Hall |
| С | 63 | C.Linsley | ILB | 51 | K.Barnes | WR | 15 | W.Fuller | LB | 59 | W.Mercilus |
| RG | 62 | L.Patrick | ILB | 54 | K.Martin | WR | 13 | B.Cooks | LB | 41 | Z.Cunningham |
| RT | 71 | R.Wagner | OLB | 55 | Z.Smith | TE | 87 | D.Fells | LB | 50 | T.Adams |
| TE | 89 | M.Lewis | CB | 23 | J.Alexander | LT | 78 | L.Tunsil | DE | 91 | C.Watkins |
| TE | 85 | R.Tonyan | CB | 37 | J.Jackson | LG | 64 | S.Kelemete | CB | 21 | B.Roby |
| WR | 83 | M.Valdes-Scan | tling CB | 39 | C.Sullivan | С | 66 | N.Martin | CB | 26 | V.Hargreaves |
| QB | 12 | A.Rodgers | S | 31 | A.Amos | RG | 73 | Z.Fulton | S | 20 | Ju.Reid |
| RB | 30 | J.Williams | S | 25 | W.Redmond | RT | 71 | T.Howard | S | 23 | E.Murray |

Substitutions

Substitutions

K 2 M.Crosby, P 6 J.Scott, QB 8 T.Boyle, WR 19 E.St. Brown, RB 22 D.Williams, S 24 R.Greene, RB 28 A.Dillon, CB 29 K.Hollman, S 36 V.Scott, S 41 H.Black, LB 42 O.Burks, LS 43 H.Bradley, LB 44 T.Summers, TE 45 J.Lovett, LB 52 R.Gary, LB 53 J.Garvin, LB 56 R.Ramsey, T 73 Y.Nijman, G 76 J.Runyan, WR 82 D.Shepherd, WR 86 M.Taylor, TE 87 J.Sternberger, DL 90 M.Adams, DT 93 B.Winn, DL 96 K.Keke

K 7 K.Fairbairn, P 9 B.Anger, WR 12 K.Stills, WR 14 D.Carter, WR 18 R.Cobb, RB 24 C.Prosise, RB 25 D.Johnson, S 28 M.Thomas, CB 29 P.Gaines, CB 30 C.Armstrong, CB 32 L.Johnson, CB 35 K.Crossen, RB 38 B.Howell, FB 44 C.Gillaspia, LS 46 J.Weeks, ILB 51 D.Cole, OLB 52 J.Greenard, OLB 54 J.Martin, ILB 56 K.Emanuel, OLB 57 B.Scarlett, T 63 R.Johnson, G/T 74 M.Scharping, G/T 76 B.Qvale, DT 90 R.Blacklock, DE 94 C.Omenihu

Did Not Play -**Did Not Play** G 64 B.Braden

OB 2 A McCarron

Not Active Not Active QB 10 J.Love, CB 20 K.King, S 26 D.Savage, RB 32 T.Ervin, RB 33 A.Jones, T WR 16 K.Coutee, CB 34 J.Reid, ILB 58 P.Kalambavi, T 67 C.Heck, TE 88 J.Akins

Field Goals (made () & missed)

| | | K.Fairbairn | | | 41WL (38) (29 | 9) | |
|----------|-------------------|-------------|----|---|---------------|----|-------|
| | | 1 | 2 | 3 | 4 | ОТ | Total |
| VISITOR: | Green Bay Packers | 7 | 14 | 7 | 7 | 0 | 35 |
| HOME: | Houston Texans | 0 | 0 | 7 | 13 | 0 | 20 |

Scoring Plays

| Team | Qtr | Time | Play Description (Extra Point) (Drive Info) | Visitor | Home | |
|---------|-----|-------|--|---------|------|--|
| Packers | 1 | 9:21 | D.Adams 3 yd. pass from A.Rodgers (M.Crosby kick) (10-75, 5:39) | 7 | 0 | |
| Packers | 2 | 13:33 | J.Sternberger 3 yd. pass from A.Rodgers (M.Crosby kick) (9-88, 4:37) | 14 | 0 | |
| Packers | 2 | 0:14 | M.Taylor 1 yd. pass from A.Rodgers (M.Crosby kick) (9-69, 2:24) | 21 | 0 | |
| Texans | 3 | 8:55 | Da.Johnson 3 yd. pass from D.Watson (K.Fairbairn kick) (11-75, 6:05) | 21 | 7 | |
| Packers | 3 | 4:44 | D.Adams 45 yd. pass from A.Rodgers (M.Crosby kick) (8-75, 4:11) | 28 | 7 | |
| Texans | 4 | 14:12 | K.Fairbairn 38 yd. Field Goal (7-47, 3:36) | 28 | 10 | |
| Texans | 4 | 9:56 | K.Fairbairn 29 yd. Field Goal (7-11, 2:12) | 28 | 13 | |
| Packers | 4 | 3:40 | J.Williams 1 yd. run (M.Crosby kick) (7-46, 3:18) | 35 | 13 | |
| Texans | 4 | 1:33 | W.Fuller 6 yd. pass from D.Watson (K.Fairbairn kick) (9-75, 2:07) | 35 | 20 | |
| | | | | | | |

69 D.Bakhtiari, DL 95 T.Lancaster

TEXANS vs PACKERS

National Football League Game Summary

NFL Copyright © 2020 by The National Football League. All rights reserved. This summary and play-by-play is for the express purpose of assisting media in their coverage of the game; any other use of this material is prohibited without the written permission of the National Football League.

Paid Attendance: 12,618 Time: 3:03

Final Individual Statistics

| | | | | Г | Па | ΗТ | nu | IIVIG | uai | 3 6 | ausu | CS | | | | | | | |
|--------------------|--------|-------|-------|-------|-----|-----|-----|--------|----------|------------|--------|-----|-------|-------|-------|------|-------|----|-------|
| | Gree | en Ba | y Pac | kers | | | | | | | | Н | ousto | 1 Tex | ans | | | | |
| RUSHING | | | ATT | YDS | ΑV | G | LG | TD | RUSH | ING | | | | ATT | YDS | AVC | 3 | LG | TD |
| J.Williams | | | 19 | 77 | 4. | .1 | 13 | 1 | Da.Joh | nson | | | | 14 | 42 | 3.0 |) | 13 | 0 |
| A.Dillon | | | 5 | 11 | 2. | 2 | 5 | 0 | D.Wat | son | | | | 7 | 38 | 5.4 | 4 | 14 | 0 |
| M.Valdes-Scantling | | | 1 | 9 | 9. | .0 | 9 | 0 | D.Johr | ison | | | | 1 | -1 | -1.0 | 0 | -1 | 0 |
| T.Boyle | | | 2 | -1 | -0. | .5 | 0 | 0 | | | | | | | | | | | |
| Total | | | 27 | 96 | 3. | 6 | 13 | 1 | Total | | | | | 22 | 79 | 3. | 6 | 14 | 0 |
| PASSING | ATT | СМР | YDS | SK/YD | TD | LG | IN | RT | PASS | ING | | ATT | СМР | YDS | SK/YD | TD | LG 1 | IN | RT |
| A.Rodgers | 34 | 23 | 283 | 0/0 | 4 | 45 | 0 | 132.4 | D.Wat | son | | 39 | 29 | 309 | 3/23 | 2 | 30 | 0 | 114.2 |
| Total | 34 | 23 | 283 | 0/0 | 4 | 45 | 0 | 132.4 | Total | | | 39 | 29 | 309 | 3/23 | 2 | 30 | 0 | 114.2 |
| PASS RECEIVING | | TAR | REC | YDS | ΑV | G | LG | TD | PASS | RECE | IVING | | TAR | REC | YDS | AVO | 3 | LG | TD |
| D.Adams | | 16 | 13 | 196 | 15. | 1 | 45 | 2 | R.Cobl |) | | | 10 | 8 | 95 | 11.9 | 9 | 28 | 0 |
| J.Williams | | 5 | 4 | 37 | 9. | 3 | 17 | 0 | B.Cool | (S | | | 9 | 7 | 60 | 8.6 | 6 | 12 | 0 |
| R.Tonyan | | 2 | 2 | 32 | 16. | .0 | 31 | 0 | D.Johr | ison | | | 5 | 5 | 43 | 8. | 6 | 30 | 0 |
| M.Taylor | | 2 | 2 | 6 | 3. | .0 | 5 | 1 | Da.Joh | nson | | | 4 | 4 | 42 | 10. | 5 | 16 | 1 |
| M.Lewis | | 3 | 1 | 9 | 9. | .0 | 9 | 0 | W.Full | er | | | 6 | 3 | 35 | 11. | 7 | 24 | 1 |
| J.Sternberger | | 1 | 1 | 3 | 3. | .0 | 3 | 1 | K.Stills | | | | 4 | 2 | 34 | 17.0 | 0 | 18 | 0 |
| M.Valdes-Scantling | | 4 | 0 | 0 | 0. | .0 | 0 | 0 | | | | | | | | | | | |
| D.Shepherd | | 1 | 0 | 0 | 0. | .0 | 0 | 0 | | | | | | | | | | | |
| Total | | 34 | 23 | 283 | 12. | 3 | 45 | 4 | Total | | | | 38 | 29 | 309 | 10. | 7 | 30 | 2 |
| INTERCEPTIONS | | | NO | YDS | ΑV | G | LG | TD | INTE | RCEPT | TIONS | | | NO | YDS | AVC | 3 | LG | TD |
| Total | | | 0 | 0 | | 0 | 0 | 0 | Total | | | | | 0 | 0 | (|) | 0 | 0 |
| PUNTING | NO | YDS | AVG | NET | т | в і | N20 | LG | PUNT | ING | | NO | YDS | AVG | NET | TE | 3 IN | 20 | LG |
| J.Scott | 4 | 207 | 51.8 | 37.6 | | 0 | 1 | 62 | B.Ang | er | | 4 | 205 | 51.3 | 44.8 | | 1 | 2 | 67 |
| [BLOCKED] | 1 | 0 | | 0.0 | | 0 | 0 | 0 | | | | | | | | | | | |
| Total | 5 | 207 | 41.4 | 37.6 | | 0 | 1 | 62 | Total | | | 4 | 205 | 51.3 | 44.8 | | 1 | 2 | 67 |
| PUNT RETURNS | | NO | YDS | AVG | F | С | LG | TD | PUNT | RETU | JRNS | | NO | YDS | AVG | F | 2 | LG | TD |
| D.Shepherd | | 1 | 6 | 6.0 | | 2 | 6 | 0 | D.Cart | er | | | 2 | 19 | 9.5 | | 1 | 14 | 0 |
| [TOUCHBACK] | | 1 | 0 | 0.0 | | 0 | 0 | 0 | [DOW | NED] | | | 1 | 0 | 0.0 | (| 0 | 0 | 0 |
| Total | | 1 | 6 | 6.0 | | 2 | 6 | 0 | Total | | | | 2 | 19 | 9.5 | | 1 | 14 | 0 |
| KICKOFF RETURNS | | NO | YDS | AVG | F | С | LG | TD | KICK | OFF R | ETURNS | | NO | YDS | AVG | F | 2 | LG | TD |
| D.Shepherd | | 2 | 36 | 18.0 | | 0 | 19 | 0 | [TOUC | HBAC | K] | | 6 | 0 | 0.0 | - | 0 | 0 | 0 |
| [TOUCHBACK] | | 2 | 0 | 0.0 | | 0 | 0 | 0 | | | | | | | | | | | |
| Total | | 2 | 36 | 18.0 | | 0 | 19 | 0 | Total | | | | 0 | 0 | 0.0 | (| 0 | 0 | 0 |
| Green Bay P | ackers | | | | | | | | | | | | | | | | | | |
| FUMBLES | | | | FUM | | OST | 01 | WN-REC | | TD | FORCED | | P-REC | YDS | TD | 00 | T-BDS | _ | |
| LI Black | | | | - (| 1 | 0 | | | | 0 | - | | 0 | 0 | Λ. | | | | |

| Green Bay Packers | | | | | | | | | | |
|-------------------|-----|------|---------|-----|----|--------|---------|-----|----|---------|
| FUMBLES | FUM | LOST | OWN-REC | YDS | TD | FORCED | OPP-REC | YDS | TD | OUT-BDS |
| H.Black | 0 | 0 | 0 | 0 | 0 | 1 | 0 | 0 | 0 | 0 |
| O.Burks | 0 | 0 | 0 | 0 | 0 | 1 | 0 | 0 | 0 | 0 |
| A.Amos | 0 | 0 | 0 | 0 | 0 | 0 | 1 | 0 | 0 | 0 |
| Total | 0 | 0 | 0 | 0 | 0 | 2 | 1 | 0 | 0 | 0 |
| Houston Texans | | | | | | | | | | |
| FUMBLES | FUM | LOST | OWN-REC | YDS | TD | FORCED | OPP-REC | YDS | TD | OUT-BDS |
| D.Johnson | 1 | 0 | 1 | 0 | 0 | 0 | 0 | 0 | 0 | 0 |
| Da.Johnson | 1 | 1 | 0 | 0 | 0 | 0 | 0 | 0 | 0 | 0 |
| Total | 2 | 1 | 1 | 0 | 0 | 0 | 0 | 0 | 0 | 0 |
| | | | | | | | | | | |

Final Team Statistics

| | Visitor Packers | Home Texans |
|---|--------------------|----------------|
| TOTAL FIRST DOWNS | 22 | 20 |
| By Rushing | 5 | 4 |
| By Passing | 15 | 15 |
| By Penalty | 2 | 1 |
| THIRD DOWN EFFICIENCY | 7-12-58% | 6-14-43% |
| FOURTH DOWN EFFICIENCY | 0-0-0% | 0-1-0% |
| TOTAL NET YARDS | 379 | 365 |
| Total Offensive Plays (inc. times thrown passing) | 61 | 64 |
| Average gain per offensive play | 6.2 | 5.7 |
| NET YARDS RUSHING | 96 | 79 |
| Total Rushing Plays | 27 | 22 |
| Average gain per rushing play | 3.6 | 3.6 |
| Tackles for a loss-number and yards | 2-5 | 3-3 |
| NET YARDS PASSING | 283 | 286 |
| Times thrown - yards lost attempting to pass | 0-0 | 3-23 |
| Gross yards passing | 283 | 309 |
| PASS ATTEMPTS-COMPLETIONS-HAD INTERCEPTED | 34-23-0 | 39-29-0 |
| Avg gain per pass play (inc.# thrown passing) | 8.3 | 6.8 |
| KICKOFFS Number-In End Zone-Touchbacks | 6-6-6 | 5-2-2 |
| PUNTS Number and Average | 5-41.4 | 4-51.3 |
| Had Blocked | 1 | 0 |
| FGs - PATs Had Blocked | 0-0 | 0-0 |
| Net Punting Average | 37.6 | 44.8 |
| TOTAL RETURN YARDAGE (Not Including Kickoffs) | 6 | 19 |
| No. and Yards Punt Returns | 1-6 | 2-19 |
| No. and Yards Kickoff Returns | 2-36 | 0-0 |
| No. and Yards Interception Returns | 0-0 | 0-0 |
| PENALTIES Number and Yards | 5-40 | 6-55 |
| FUMBLES Number and Lost | 0-0 | 2-1 |
| TOUCHDOWNS | 5 | 2 |
| Rushing | 1 | 0 |
| Passing | 4 | 2 |
| EXTRA POINTS Made-Attempts | 5-5 | 2-2 |
| Kicking Made-Attempts | 5-5 | 2-2 |
| FIELD GOALS Made-Attempts | 0-0 | 2-3 |
| RED ZONE EFFICIENCY | 4-4-100% | 2-4-50% |
| GOAL TO GO EFFICIENCY | 4-4-100% | 2-3-67% |
| SAFETIES | 0 | 0 |
| FINAL SCORE | 35 | 20 |
| TIME OF POSSESSION | 28:54 | 31:06 |

Ball Possession And Drive Chart

Green Bay Packers

| # | Time Recd | Time Lost | | How Ball Obtained | Drive Began | # Play | Yds Gain | Yds Pen | Net Yds | 1st Down | Last Scrm | How Given Up |
|----|--------------|--------------|------|----------------------|----------------|-----------|-------------|------------|------------|-------------|--------------|-----------------|
| 1 | 15:00 | 9:21 | 5:39 | Kickoff | GB 25 | 10 | 55 | 20 | 75 | 5 | * HST 3 | Touchdown |
| 2 | 7:15 | 5:48 | 1:27 | Punt | GB 20 | 3 | 2 | -5 | -3 | 0 | GB 17 | Punt |
| 3 | 3:10 | 13:33 | 4:37 | Punt | GB 12 | 9 | 88 | 0 | 88 | 4 | * HST 3 | Touchdown |
| 4 | 9:36 | 7:12 | 2:24 | Punt | GB 17 | 4 | 39 | -5 | 34 | 1 | HST 49 | Punt |
| 5 | 2:38 | 0:14 | 2:24 | Missed FG | GB 31 | 9 | 69 | 0 | 69 | 5 | * HST 1 | Touchdown |
| 6 | 8:55 | 4:44 | 4:11 | Kickoff | GB 25 | 8 | 75 | 0 | 75 | 3 | HST 45 | Touchdown |
| 7 | 3:52 | 2:48 | 1:04 | Punt | GB 24 | 3 | 0 | 0 | 0 | 0 | GB 24 | Punt |
| 8 | 14:12 | 12:08 | 2:04 | Kickoff | GB 26 | 3 | 6 | 0 | 6 | 0 | GB 32 | Blocked Punt |
| 9 | 9:56 | 9:32 | 0:24 | Kickoff | GB 21 | 3 | 0 | 0 | 0 | 0 | GB 21 | Punt |
| 10 | 6:58 | 3:40 | 3:18 | Downs | HST 46 | 7 | 46 | 0 | 46 | 4 | * HST 1 | Touchdown |
| 11 | 1:22 | 0:00 | 1:22 | Fumble | GB 32 | 2 | -1 | 0 | -1 | 0 | GB 31 | End of Game |

(287) Average GB 26

| # | Time Recd | Time Lost | | How Ball Obtained | Drive Began | # Play | Yds Gain | Yds Pen | Net Yds | 1st Down | Last Scrm | How Given Up |
|----|--------------|--------------|------|----------------------|----------------|-----------|-------------|------------|------------|-------------|--------------|-----------------|
| 1 | 9:21 | 7:15 | 2:06 | Kickoff | HST 25 | 3 | 8 | 0 | 8 | 0 | HST 33 | Punt |
| 2 | 5:48 | 3:10 | 2:38 | Punt | HST 16 | 6 | 28 | 0 | 28 | 1 | HST 44 | Punt |
| 3 | 13:33 | 9:36 | 3:57 | Kickoff | HST 25 | 6 | 15 | 0 | 15 | 1 | HST 40 | Punt |
| 4 | 7:12 | 2:38 | 4:34 | Punt | HST 2 | 9 | 81 | -5 | 76 | 3 | GB 22 | Missed FG |
| 5 | 0:14 | 0:00 | 0:14 | Kickoff | HST 25 | 1 | 3 | 0 | 3 | 0 | HST 25 | End of Half |
| 6 | 15:00 | 8:55 | 6:05 | Kickoff | HST 25 | 11 | 65 | 10 | 75 | 6 | * GB 3 | Touchdown |
| 7 | 4:44 | 3:52 | 0:52 | Kickoff | HST 25 | 3 | 6 | 0 | 6 | 0 | HST 31 | Punt |
| 8 | 2:48 | 14:12 | 3:36 | Punt | HST 33 | 7 | 47 | 0 | 47 | 2 | * GB 20 | Field Goal |
| 9 | 12:08 | 9:56 | 2:12 | Blocked Punt | GB 22 | 7 | 11 | 0 | 11 | 1 | * GB 11 | Field Goal |
| 10 | 9:32 | 6:58 | 2:34 | Punt | HST 38 | 4 | 18 | -10 | 8 | 0 | HST 47 | Downs |
| 11 | 3:40 | 1:33 | 2:07 | Kickoff | HST 25 | 9 | 75 | 0 | 75 | 6 | * GB 6 | Touchdown |
| 12 | 1:33 | 1:22 | 0:11 | Onside Kick | GB 47 | 1 | 8 | 0 | 8 | 0 | GB 47 | Fumble |

(370) Average HST 31

^{*} inside opponent's 20

| Time of | Possession by Quarter | 1st | 2nd | 3rd | 4th | ОТ | Total |
|---------|-----------------------|-------|------|------|------|----|-------|
| Visitor | Green Bay Packers | 10:16 | 6:15 | 5:15 | 7:08 | | 28:54 |
| Home | Houston Texans | 4:44 | 8:45 | 9:45 | 7:52 | | 31:06 |

Kickoff Drive No.-Start Average Packers: 4 - GB 24 Texans: 6 - HST 25

Final Defensive Statistics

| Green Bay Packers | | | Re | egular | Defens | ive P | lays | | | | | 9 | pecial ' | Team | ıs | | | Misc | | |
|--------------------------|-----|-----|------|--------|--------|-------|------|----|----|----|----|-----|----------|------|----|----|-----|------|----|----|
| | TKL | AST | сомв | SK | / YDS | TFL | Q | IN | PD | FF | FR | TKL | AST | FF | FR | BL | TKL | AST | FF | FR |
| K.Barnes | 4 | 4 | 8 | 1 | 5 | 1 | 1 | 0 | 0 | 0 | 0 | 0 | 0 | 0 | 0 | 0 | 0 | 0 | 0 | 0 |
| R.Greene | 5 | 2 | 7 | 0 | 0 | 0 | 0 | 0 | 2 | 0 | 0 | 0 | 1 | 0 | 0 | 0 | 0 | 0 | 0 | 0 |
| K.Martin | 6 | 0 | 6 | 0 | 0 | 1 | 0 | 0 | 0 | 0 | 0 | 0 | 0 | 0 | 0 | 0 | 0 | 0 | 0 | 0 |
| A.Amos | 5 | 1 | 6 | 1 | 12 | 1 | 1 | 0 | 0 | 0 | 1 | 0 | 0 | 0 | 0 | 0 | 0 | 0 | 0 | 0 |
| W.Redmond | 3 | 3 | 6 | 0 | 0 | 0 | 0 | 0 | 0 | 0 | 0 | 0 | 0 | 0 | 0 | 0 | 0 | 0 | 0 | 0 |
| J.Jackson | 4 | 0 | 4 | 0 | 0 | 1 | 0 | 0 | 0 | 0 | 0 | 0 | 0 | 0 | 0 | 0 | 0 | 0 | 0 | 0 |
| C.Sullivan | 3 | 0 | 3 | 0 | 0 | 0 | 0 | 0 | 1 | 0 | 0 | 0 | 0 | 0 | 0 | 0 | 0 | 0 | 0 | 0 |
| Z.Smith | 2 | 1 | 3 | 1 | 6 | 1 | 2 | 0 | 0 | 0 | 0 | 0 | 0 | 0 | 0 | 0 | 0 | 0 | 0 | 0 |
| P.Smith | 2 | 1 | 3 | 0 | 0 | 1 | C | 0 | 0 | 0 | 0 | 0 | 0 | 0 | 0 | 0 | 0 | 0 | 0 | 0 |
| H.Black | 2 | 0 | 2 | 0 | 0 | 0 | 0 | 0 | 0 | 1 | 0 | 0 | 0 | 0 | 0 | 0 | 0 | 0 | 0 | 0 |
| T.Summers | 2 | 0 | 2 | 0 | 0 | 0 | 0 | 0 | 0 | 0 | 0 | 0 | 1 | 0 | 0 | 0 | 0 | 0 | 0 | 0 |
| O.Burks | 1 | 1 | 2 | 0 | 0 | 0 | 0 | 0 | 0 | 1 | 0 | 0 | 0 | 0 | 0 | 0 | 0 | 0 | 0 | 0 |
| D.Lowry | 1 | 1 | 2 | 0 | 0 | 0 | 0 | 0 | 0 | 0 | 0 | 0 | 0 | 0 | 0 | 0 | 0 | 0 | 0 | 0 |
| B.Winn | 1 | 1 | 2 | 0 | 0 | 0 | 0 | 0 | 0 | 0 | 0 | 0 | 0 | 0 | 0 | 0 | 0 | 0 | 0 | 0 |
| K.Clark | 1 | 0 | 1 | 0 | 0 | 0 | 0 | 0 | 0 | 0 | 0 | 0 | 0 | 0 | 0 | 0 | 0 | 0 | 0 | 0 |
| V.Scott | 1 | 0 | 1 | 0 | 0 | 1 | C | 0 | 0 | 0 | 0 | 0 | 0 | 0 | 0 | 0 | 0 | 0 | 0 | 0 |
| M.Adams | 0 | 1 | 1 | 0 | 0 | 0 | 0 | 0 | 0 | 0 | 0 | 0 | 0 | 0 | 0 | 0 | 0 | 0 | 0 | 0 |
| K.Keke | 0 | 1 | 1 | 0 | 0 | 0 | 0 | 0 | 0 | 0 | 0 | 0 | 0 | 0 | 0 | 0 | 0 | 0 | 0 | 0 |
| J.Alexander | 0 | 0 | 0 | 0 | 0 | 0 | 0 | 0 | 1 | 0 | 0 | 0 | 0 | 0 | 0 | 0 | 0 | 0 | 0 | 0 |
| D.Williams | 0 | 0 | 0 | 0 | 0 | 0 | 0 | 0 | 0 | 0 | 0 | 1 | 0 | 0 | 0 | 0 | 0 | 0 | 0 | 0 |
| J.Lovett | 0 | 0 | 0 | 0 | 0 | 0 | 0 | 0 | 0 | 0 | 0 | 0 | 1 | 0 | 0 | 0 | 0 | 0 | 0 | 0 |
| H.Bradley | 0 | 0 | 0 | 0 | 0 | 0 | 0 | 0 | 0 | 0 | 0 | 0 | 1 | 0 | 0 | 0 | 0 | 0 | 0 | 0 |
| Total | 43 | 17 | 60 | 3 | 23 | 7 | 4 | 0 | 4 | 2 | 1 | 1 | 4 | 0 | 0 | 0 | 0 | 0 | 0 | 0 |

TKL = Tackle AST = Assist COMB = Combined QH=QB Hit IN = Interception PD = Pass Defense FF = Forced Fumble FR = Fumble Recovery

| Houston Texans | | | Re | egular | Defens | ive Pla | ys | | | | | S | pecial | Гeam | ıs | | Misc | | | | |
|----------------|-----|-----|------|--------|--------|---------|----|----|----|----|----|-----|--------|------|----|----|------|-----|----|----|--|
| | TKL | AST | сомв | SK | / YDS | TFL Q |)H | IN | PD | FF | FR | TKL | AST | FF | FR | BL | TKL | AST | FF | FR | |
| Z.Cunningham | 4 | 7 | 11 | 0 | 0 | 0 | 0 | 0 | 0 | 0 | 0 | 0 | 0 | 0 | 0 | 0 | 0 | 0 | 0 | C | |
| T.Adams | 5 | 5 | 10 | 0 | 0 | 1 | 0 | 0 | 0 | 0 | 0 | 0 | 1 | 0 | 0 | 0 | 0 | 0 | 0 | C | |
| E.Murray | 4 | 2 | 6 | 0 | 0 | 0 | 0 | 0 | 0 | 0 | 0 | 0 | 0 | 0 | 0 | 0 | 0 | 0 | 0 | C | |
| J.Watt | 4 | 1 | 5 | 0 | 0 | 2 | 0 | 0 | 0 | 0 | 0 | 0 | 0 | 0 | 0 | 0 | 0 | 0 | 0 | C | |
| P.Gaines | 4 | 1 | 5 | 0 | 0 | 0 | 0 | 0 | 0 | 0 | 0 | 0 | 0 | 0 | 0 | 0 | 0 | 0 | 0 | C | |
| Ju.Reid | 2 | 2 | 4 | 0 | 0 | 0 | 0 | 0 | 0 | 0 | 0 | 0 | 0 | 0 | 0 | 0 | 0 | 0 | 0 | C | |
| V.Hargreaves | 3 | 0 | 3 | 0 | 0 | 0 | 0 | 0 | 0 | 0 | 0 | 0 | 0 | 0 | 0 | 0 | 0 | 0 | 0 | C | |
| L.Johnson | 2 | 1 | 3 | 0 | 0 | 0 | 0 | 0 | 0 | 0 | 0 | 0 | 0 | 0 | 0 | 0 | 0 | 0 | 0 | C | |
| C.Watkins | 2 | 0 | 2 | 0 | 0 | 0 | 0 | 0 | 0 | 0 | 0 | 0 | 0 | 0 | 0 | 0 | 0 | 0 | 0 | C | |
| B.Dunn | 1 | 1 | 2 | 0 | 0 | 0 | 0 | 0 | 0 | 0 | 0 | 0 | 0 | 0 | 0 | 0 | 0 | 0 | 0 | C | |
| M.Thomas | 1 | 1 | 2 | 0 | 0 | 0 | 0 | 0 | 0 | 0 | 0 | 0 | 0 | 0 | 0 | 0 | 0 | 0 | 0 | C | |
| P.Hall | 0 | 2 | 2 | 0 | 0 | 0 | 0 | 0 | 0 | 0 | 0 | 0 | 0 | 0 | 0 | 0 | 0 | 0 | 0 | C | |
| C.Omenihu | 1 | 0 | 1 | 0 | 0 | 0 | 1 | 0 | 0 | 0 | 0 | 0 | 0 | 0 | 0 | 0 | 0 | 0 | 0 | C | |
| W.Mercilus | 0 | 1 | 1 | 0 | 0 | 0 | 0 | 0 | 0 | 0 | 0 | 0 | 0 | 0 | 0 | 0 | 0 | 0 | 0 | C | |
| D.Cole | 0 | 0 | 0 | 0 | 0 | 0 | 0 | 0 | 0 | 0 | 0 | 1 | 0 | 0 | 0 | 0 | 0 | 0 | 0 | C | |
| K.Emanuel | 0 | 0 | 0 | 0 | 0 | 0 | 0 | 0 | 0 | 0 | 0 | 0 | 2 | 0 | 0 | 0 | 0 | 0 | 0 | C | |
| C.Gillaspia | 0 | 0 | 0 | 0 | 0 | 0 | 0 | 0 | 0 | 0 | 0 | 0 | 1 | 0 | 0 | 0 | 0 | 0 | 0 | C | |
| B.Howell | 0 | 0 | 0 | 0 | 0 | 0 | 0 | 0 | 0 | 0 | 0 | 0 | 0 | 0 | 0 | 1 | 0 | 0 | 0 | C | |
| B.Cooks | 0 | 0 | 0 | 0 | 0 | 0 | 0 | 0 | 0 | 0 | 0 | 0 | 0 | 0 | 0 | 0 | 1 | 0 | 0 | C | |
| D.Johnson | 0 | 0 | 0 | 0 | 0 | 0 | 0 | 0 | 0 | 0 | 0 | 0 | 0 | 0 | 0 | 0 | 0 | 0 | 0 | 1 | |
| Total | 33 | 24 | 57 | 0 | 0 | 3 | 1 | 0 | 0 | 0 | 0 | 1 | 4 | 0 | 0 | 1 | 1 | 0 | 0 | 1 | |

First Half Summary

| | PERIOD SCORES |
|---------|---------------|
| Packers | 7 14 = 21 |
| Toyons | 0.0-0 |

TIME OF POSSESSION

| ackers | 7 14 = 21 | Packers | 16:31 |
|--------|-----------|---------|-------|
| exans | 0 0 = 0 | Texans | 13:29 |
| | | | |

| Team | Qtr | Time | Play Description (Extra Point) (Drive Info) | Visitor | Home |
|---------|-----|-------|--|---------|------|
| Packers | 1 | 9:21 | D.Adams 3 yd. pass from A.Rodgers (M.Crosby kick) (10-75, 5:39) | 7 | 0 |
| Packers | 2 | 13:33 | J.Sternberger 3 yd. pass from A.Rodgers (M.Crosby kick) (9-88, 4:37) | 14 | 0 |
| Packers | 2 | 0:14 | M.Taylor 1 yd. pass from A.Rodgers (M.Crosby kick) (9-69, 2:24) | 21 | 0 |
| - | | | | | |

| | Green Bay Packers | Houston Texans |
|--|-------------------|----------------|
| TOTAL FIRST DOWNS | 15 | 5 |
| First Downs Rushing-Passing-by Penalty | 1 - 12 - 2 | 1 - 4 - 0 |
| THIRD DOWN EFFICIENCY | 4-6-67% | 2-6-33% |
| TOTAL NET YARDS | 253 | 135 |
| Total Offensive Plays | 35 | 24 |
| NET YARDS RUSHING | 56 | 20 |
| NET YARDS PASSING | 197 | 115 |
| Gross Yards Passing | 197 | 126 |
| Times thrown-yards lost attempting to pass | 0-0 | 2-11 |
| Pass Attempts-Completions-Had Intercepted | 21 - 16 - 0 | 13 - 10 - 0 |
| Punts-Number and Average | 2 - 54.5 | 3 - 53.3 |
| Penalties-Number and Yards | 3 - 15 | 4 - 40 |
| Fumbles-Number and Lost | 0 - 0 | 0 - 0 |
| Red Zone Efficiency | 3-3-100% | 0-0-0% |
| Average Drive Start | GB 21 | HST 19 |
| | | |

| Green Bay Packers | | | | | | | | | Houston Texans | | | | | | | | | | | | | |
|--------------------|-----|-----|-----|-------|------|----|----|-------|----------------|-----|-----|-----|-------|------|----------|----|-------|--|--|--|--|--|
| RUSHING | | | ATT | YDS | AVG | i | LG | TD | RUSHING | | | ATT | YDS | AVC | 3 | LG | TD | | | | | |
| J.Williams | | | 10 | 45 | 4.5 | | 9 | 0 | Da.Johnson | | | 7 | 17 | 2 | 4 | 4 | C | | | | | |
| A.Dillon | | | 4 | 11 | 2.8 | | 5 | 0 | D.Watson | | | 1 | 4 | 4. | 0 | 4 | C | | | | | |
| | | | | | | | | | D.Johnson | | | 1 | -1 | -1.0 | 0 | -1 | C | | | | | |
| Total | | | 14 | 56 | 4.0 | | 9 | 0 | Total | | | 9 | 20 | 2 | 2 | 4 | C | | | | | |
| PASSING | ATT | СМР | YDS | SK/YD | TD | LG | IN | RT | PASSING | ATT | СМР | YDS | SK/YD | TD | LG | IN | RT | | | | | |
| A.Rodgers | 21 | 16 | 197 | 0/0 | 3 | 36 | 0 | 144.2 | D.Watson | 13 | 10 | 126 | 2/11 | 0 | 28 | 0 | 106.6 | | | | | |
| Total | 21 | 16 | 197 | 0/0 | 3 | 36 | 0 | 144.2 | Total | 13 | 10 | 126 | 2/11 | 0 | 28 | 0 | 106.6 | | | | | |
| PASS RECEIVING | | TAR | REC | YDS | AVG | | LG | TD | PASS RECEIVING | | TAR | REC | YDS | AVO | 3 | LG | TD | | | | | |
| D.Adams | | 9 | 8 | 114 | 14.3 | | 36 | 1 | R.Cobb | | 5 | 5 | 68 | 13. | 6 | 28 | C | | | | | |
| J.Williams | | 3 | 3 | 38 | 12.7 | | 17 | 0 | W.Fuller | | 4 | 2 | 29 | 14. | 5 | 24 | C | | | | | |
| R.Tonyan | | 2 | 2 | 32 | 16.0 | | 31 | 0 | B.Cooks | | 2 | 2 | 13 | 6. | 5 | 8 | C | | | | | |
| M.Lewis | | 2 | 1 | 9 | 9.0 | | 9 | 0 | K.Stills | | 2 | 1 | 16 | 16. | 0 | 16 | C | | | | | |
| J.Sternberger | | 1 | 1 | 3 | 3.0 | | 3 | 1 | | | | | | | | | | | | | | |
| M.Taylor | | 1 | 1 | 1 | 1.0 | | 1 | 1 | | | | | | | | | | | | | | |
| M.Valdes-Scantling | | 2 | 0 | 0 | 0.0 | | 0 | 0 | | | | | | | | | | | | | | |
| D.Shepherd | | 1 | 0 | 0 | 0.0 | | 0 | 0 | | | | | | | | | | | | | | |
| Total | | 21 | 16 | 197 | 12.3 | | 36 | 3 | Total | | 13 | 10 | 126 | 12. | 6 | 28 | C | | | | | |

| Green Bay Packers | | Regular Defensive Plays | | | | | | | | | | Spe | ecial Te | Misc | | | | | | |
|-------------------|-----|-------------------------|------|----|-------|-----|---|----|----|----|----|-----|----------|------|----|----|-----|-----|----|----|
| | TKL | AST | СОМВ | SK | / YDS | TFL | Q | IN | PD | FF | FR | TKL | AST | FF | FR | BL | TKL | AST | FF | FR |
| K.Barnes | 3 | 4 | 7 | 1 | 5 | 1 | 1 | 0 | 0 | 0 | 0 | 0 | 0 | 0 | 0 | 0 | 0 | 0 | 0 | 0 |
| R.Greene | 3 | 2 | 5 | 0 | 0 | 0 | 0 | 0 | 2 | 0 | 0 | 0 | 1 | 0 | 0 | 0 | 0 | 0 | 0 | 0 |
| A.Amos | 2 | 1 | 3 | 0 | 0 | 0 | 0 | 0 | 0 | 0 | 0 | 0 | 0 | 0 | 0 | 0 | 0 | 0 | 0 | 0 |
| D.Lowry | 1 | 1 | 2 | 0 | 0 | 0 | 0 | 0 | 0 | 0 | 0 | 0 | 0 | 0 | 0 | 0 | 0 | 0 | 0 | 0 |
| Total | 9 | 8 | 17 | 1 | 5 | 1 | 1 | 0 | 2 | 0 | 0 | 0 | 1 | 0 | 0 | 0 | 0 | 0 | 0 | 0 |
| | | | | | | | | | | | | | | | | | | | | |

First Half Summary

| Houston Texans | | Regular Defensive Plays | | | | | | | | | | | pecial | Misc | | | | | | |
|-----------------------|------|-------------------------|-------|-------|----|----|----|----|----|-----|-----|----|--------|------|-----|-----|----|----|---|---|
| | СОМВ | SK | / YDS | TFL (| QН | IN | PD | FF | FR | TKL | AST | FF | FR | BL | TKL | AST | FF | FR | | |
| T.Adams | 3 | 5 | 8 | 0 | 0 | 0 | 0 | 0 | 0 | 0 | 0 | 0 | 1 | 0 | 0 | 0 | 0 | 0 | 0 | 0 |
| Z.Cunningham | 3 | 4 | 7 | 0 | 0 | 0 | 0 | 0 | 0 | 0 | 0 | 0 | 0 | 0 | 0 | 0 | 0 | 0 | 0 | 0 |
| V.Hargreaves | 3 | 0 | 3 | 0 | 0 | 0 | 0 | 0 | 0 | 0 | 0 | 0 | 0 | 0 | 0 | 0 | 0 | 0 | 0 | 0 |
| Ju.Reid | 1 | 2 | 3 | 0 | 0 | 0 | 0 | 0 | 0 | 0 | 0 | 0 | 0 | 0 | 0 | 0 | 0 | 0 | 0 | 0 |
| Total | 10 | 11 | 21 | 0 | 0 | 0 | 0 | 0 | 0 | 0 | 0 | 0 | 1 | 0 | 0 | 0 | 0 | 0 | 0 | 0 |

| | Green Bay I deceis vs Houston Featins at AKG Statutum | |
|------------------------|--|------------|
| Play By Play | First Quarter | 10/25/2020 |
| HST wins the coin tos | ss and elects to defer. GB elects to Receive, and HST elects to defend the north goal. | |
| K.Fairbairn kicks 65 y | yards from HST 35 to end zone, Touchback. | |
| Green Bay Packers a | at 15:00 | |
| 1-10-GB 25 | (15:00) J.Williams left guard to GB 28 for 3 yards (P.Hall; W.Mercilus). | |
| 2-7-GB 28 | (14:22) (Shotgun) J.Williams left guard to GB 33 for 5 yards (J.Watt). | |
| 3-2-GB 33 | (13:39) (Shotgun) A.Rodgers sacked at GB 25 for -8 yards (W.Mercilus). | |
| | PENALTY on HST-E.Murray, Illegal Use of Hands, 5 yards, enforced at GB 33 - No Play. | X1 |
| 1-10-GB 38 | (13:18) (Shotgun) A.Dillon up the middle to GB 43 for 5 yards (Z.Cunningham; T.Adams). | |
| 2-5-GB 43 | (12:34) (Shotgun) A.Rodgers pass short middle to J.Williams to HST 40 for 17 yards (Z.Cunningham). | P2 |
| | PENALTY on HST-Ju.Reid, Lowering the Head to Initiate Contact, 15 yards, enforced at HST 40. | X3 |
| 1-10-HST 25 | (12:07) (Shotgun) A.Rodgers pass incomplete short left to M.Valdes-Scantling. | |
| 2-10-HST 25 | (12:04) (Shotgun) A.Rodgers pass short left to M.Lewis pushed ob at HST 16 for 9 yards (T.Adams). | |
| 3-1-HST 16 | (11:31) (Shotgun) A.Rodgers pass short right to D.Adams to HST 8 for 8 yards (V.Hargreaves). | P4 |
| 1-8-HST 8 | (10:50) (Shotgun) J.Williams up the middle to HST 3 for 5 yards (Z.Cunningham). | |
| 2-3-HST 3 | (10:11) (Shotgun) A.Rodgers pass short middle to D.Adams to HST 3 for no gain (Z.Cunningham). | |
| 3-3-HST 3 | (9:26) (Shotgun) A.Rodgers pass short right to D.Adams for 3 yards, TOUCHDOWN. | P5 |
| | M.Crosby extra point is GOOD, Center-H.Bradley, Holder-J.Scott. | |
| | GB 7 HST 0, 10 plays, 75 yards, 2 penalties, 5:39 drive, 5:39 elapsed | |
| M.Crosby kicks 65 ya | ards from GB 35 to end zone, Touchback. | |
| Houston Texans at 9 | 9:21 | |
| 1-10-HST 25 | (9:21) (Shotgun) D.Watson pass short left to W.Fuller to HST 30 for 5 yards (A.Amos). | |
| 2-5-HST 30 | (8:53) (Shotgun) Da.Johnson right guard to HST 34 for 4 yards (W.Redmond; K.Barnes). | |
| 3-1-HST 34 | (8:10) (Shotgun) D.Johnson left end to HST 33 for -1 yards (J.Jackson). | |
| 4-2-HST 33 | (7:24) B.Anger punts 67 yards to end zone, Center-J.Weeks, Touchback. Punt Hangtime: 4.87s | |
| Green Bay Packers a | at 7:15 | |
| 1-10-GB 20 | (7:15) A.Rodgers pass incomplete deep left to M.Lewis. | |
| 2-10-GB 20 | (7:10) A.Dillon right guard to GB 22 for 2 yards (C.Watkins, Z.Cunningham). | |
| 3-8-GB 22 | (6:30) (Shotgun) PENALTY on GB-R.Tonyan, False Start, 5 yards, enforced at GB 22 - No Play. | |
| 3-13-GB 17 | (6:05) (Shotgun) A.Rodgers pass incomplete short right to D.Shepherd. | |
| 4-13-GB 17 | (6:00) J.Scott punts 62 yards to HST 21, Center-H.Bradley. D.Carter to HST 40 for 19 yards (J.Lovett; R.Greene). | |
| | PENALTY on HST-K.Crossen, Offensive Holding, 10 yards, enforced at HST 26. | |
| Houston Texans at 5 | 5:48 | |
| 1-10-HST 16 | (5:48) (Shotgun) Da.Johnson left guard to HST 19 for 3 yards (D.Lowry; Z.Smith). | |
| 2-7-HST 19 | (5:15) (Shotgun) D.Watson pass short left to R.Cobb to HST 25 for 6 yards (R.Greene; K.Barnes). | |
| 3-1-HST 25 | (4:34) (Shotgun) D.Watson pass short middle to K.Stills to HST 41 for 16 yards (A.Amos; K.Barnes). | P1 |
| 1-10-HST 41 | (4:05) (No Huddle, Shotgun) D.Watson pass incomplete short middle to W.Fuller. | |
| 2-10-HST 41 | (4:01) Da.Johnson left tackle to HST 44 for 3 yards (R.Greene). | |
| 3-7-HST 44 | (3:24) (Shotgun) D.Watson pass incomplete short left to K.Stills (R.Greene) [Z.Smith]. | |
| 4-7-HST 44 | (3:18) B.Anger punts 44 yards to GB 12, Center-J.Weeks, fair catch by D.Shepherd. Punt Hangtime: 4.50s | |
| Green Bay Packers a | at 3:10 | |
| 1-10-GB 12 | (3:10) J.Williams right guard to GB 14 for 2 yards (P.Hall; Z.Cunningham). | |
| 2-8-GB 14 | (2:32) A.Rodgers pass short middle to D.Adams pushed ob at GB 22 for 8 yards (E.Murray). | P6 |
| 1-10-GB 22 | (2:01) A.Dillon left guard to GB 22 for no gain (T.Adams). | |
| 2-10-GB 22 | (1:19) (Shotgun) A.Rodgers pass short right to R.Tonyan to GB 23 for 1 yard (E.Murray). | |
| | Penalty on GB-D.Adams, Illegal Shift, declined. | |
| 3-9-GB 23 | (:50) (Shotgun) A.Rodgers pass deep left to D.Adams to HST 49 for 28 yards (V.Hargreaves). | P7 |
| 1-10-HST 49 | (:07) J.Williams right tackle to HST 41 for 8 yards (L.Johnson, T.Adams). | |
| END OF QUARTER | | |
| Green Bay Packers | Score Poss R P X T 3 Down 4 Down 7 10:16 0 5 2 7 3/4 0/0 | |
| Houston Texans | 0 4:44 0 1 0 1 1/3 0/0 | |
| a Canno | | |

| | Green Bay I ackers vs Houston Texans at PKG Stanton | |
|-----------------------------------|--|------------|
| Play By Play Green Bay Packers | | 10/25/2020 |
| 2-2-HST 41 | (15:00) A.Rodgers pass deep left to D.Adams pushed ob at HST 5 for 36 yards (P.Gaines). | P8 |
| 1-5-HST 5 | (14:23) (Shotgun) J.Williams up the middle to HST 3 for 2 yards (J.Watt; T.Adams). | |
| 2-3-HST 3 | (13:38) (Shotgun) A.Rodgers pass short right to J.Sternberger for 3 yards, TOUCHDOWN. | P9 |
| | M.Crosby extra point is GOOD, Center-H.Bradley, Holder-J.Scott. | |
| | GB 14 HST 0, 9 plays, 88 yards, 4:37 drive, 1:27 elapsed | \neg |
| M.Crosby kicks 65 | yards from GB 35 to end zone, Touchback. | |
| Houston Texans at | 13:33 | |
| 1-10-HST 25 | (13:33) Da.Johnson left guard to HST 28 for 3 yards (K.Barnes). | |
| 2-7-HST 28 | (13:03) (Shotgun) D.Watson pass short middle to B.Cooks to HST 33 for 5 yards (R.Greene). | |
| 3-2-HST 33 | (12:24) (Shotgun) D.Watson scrambles up the middle to HST 37 for 4 yards (K.Barnes). | R2 |
| 1-10-HST 37 | (11:51) (Shotgun) Da.Johnson right guard to HST 38 for 1 yard (M.Adams; P.Smith). | |
| 2-9-HST 38 | (11:19) D.Watson sacked at HST 32 for -6 yards (Z.Smith). | |
| 3-15-HST 32 | (10:33) (Shotgun) D.Watson pass short middle to B.Cooks to HST 40 for 8 yards (R.Greene; K.Barnes). | |
| 4-7-HST 40 | (9:50) B.Anger punts 49 yards to GB 11, Center-J.Weeks. D.Shepherd to GB 17 for 6 yards (T.Adams; K.Emanuel). Punt Hangtime: 4.81s | |
| Green Bay Packer | s at 9:36 | |
| 1-10-GB 17 | (9:36) (Shotgun) A.Rodgers pass deep left to R.Tonyan to GB 48 for 31 yards (V.Hargreaves). | P10 |
| 1-10-GB 48 | (8:52) J.Williams up the middle to HST 48 for 4 yards (B.Dunn; T.Adams). | |
| 2-6-HST 48 | (8:11) (Shotgun) A.Dillon right guard to HST 44 for 4 yards (C.Watkins, Z.Cunningham). | |
| 3-2-HST 44 | (7:29) (Shotgun) A.Rodgers pass incomplete short left to M.Valdes-Scantling. | |
| 4-2-HST 44 | (7:22) (Shotgun) PENALTY on GB, Delay of Game, 5 yards, enforced at HST 44 - No Play. | |
| 4-7-HST 49 | (7:22) J.Scott punts 47 yards to HST 2, Center-H.Bradley, downed by GB-E.St. Brown. | |
| Houston Texans at | 7:12 | |
| 1-10-HST 2 | (7:12) R.Johnson reported in as eligible. Da.Johnson left guard to HST 2 for no gain (D.Lowry). | |
| 2-10-HST 2 | (6:36) (No Huddle, Shotgun) D.Watson pass short middle to R.Cobb to HST 14 for 12 yards (W.Redmond). GB-Z.Smith was injured during the play. | ie P3 |
| 1-10-HST 14 | (5:55) (Shotgun) D.Watson pass short middle to R.Cobb to HST 22 for 8 yards (R.Greene). | |
| 2-2-HST 22 | (5:30) (Shotgun) D.Watson pass deep left to W.Fuller to HST 46 for 24 yards (A.Amos). | P4 |
| 1-10-HST 46 | (5:04) (No Huddle, Shotgun) D.Watson sacked at HST 39 for -7 yards (R.Gary). | |
| | PENALTY on GB-K.Clark, Defensive Offside, 5 yards, enforced at HST 46 - No Play. | |
| 1-5-GB 49 | (4:46) D.Watson pass deep left to R.Cobb ran ob at GB 21 for 28 yards. | P5 |
| 1-10-GB 21 | (4:27) D.Watson pass short left to B.Cooks pushed ob at GB 5 for 16 yards (A.Amos). | |
| | PENALTY on HST-N.Martin, Offensive Holding, 10 yards, enforced at GB 21 - No Play. | |
| 1-20-GB 31 | (3:58) (Shotgun) D.Watson pass incomplete short middle to W.Fuller (R.Greene). | |
| 2-20-GB 31 | (3:55) D.Watson sacked at GB 36 for -5 yards (K.Barnes). | |
| 3-25-GB 36 | (3:16) (Shotgun) D.Watson pass short right to R.Cobb ran ob at GB 22 for 14 yards. | |
| 4-11-GB 22 | (2:41) K.Fairbairn 41 yard field goal is No Good, Wide Left, Center-J.Weeks, Holder-B.Anger. | |
| Green Bay Packer | | |
| 1-10-GB 31 | (2:38) A.Rodgers pass short left to D.Adams to GB 46 for 15 yards (T.Adams). | P11 |
| 1-10-GB 46 | (2:06) (Shotgun) A.Rodgers pass incomplete short left to D.Adams. | |
| 2-10-GB 46 | (2:03) (Shotgun) J.Williams right guard to GB 46 for no gain (C.Omenihu). | |
| Two-Minute Warni | | |
| 3-10-GB 46 | (1:58) (Shotgun) A.Rodgers pass short left to D.Adams pushed ob at HST 38 for 16 yards (P.Gaines). | P12 |
| 1-10-HST 38 | (1:51) (Shotgun) A.Rodgers pass short left to J.Williams to HST 32 for 6 yards (Ju.Reid; T.Adams). | |
| 2-4-HST 32 | (1:28) (Shotgun) J.Williams left guard to HST 23 for 9 yards (M.Thomas; Ju.Reid). | R13 |
| 1-10-HST 23 | (:49) (Shotgun) A.Rodgers pass short left to J.Williams to HST 8 for 15 yards (Ju.Reid). | P14 |
| 1.0.44070.0 | Timeout #1 by GB at 00:30. | |
| 1-8-HST 8 | (:30) (Shotgun) J.Williams up the middle to HST 1 for 7 yards (M.Thomas, L.Johnson). | |
| 2.1.11077.1 | Timeout #2 by GB at 00:18. | D1 - |
| 2-1-HST 1 | (:18) A.Rodgers pass short left to M.Taylor for 1 yard, TOUCHDOWN. M.Crosby extra point is GOOD, Center-H.Bradley, Holder-J.Scott. | P15 |
| | | |

GB 21 HST 0, 9 plays, 69 yards, 2:24 drive, 14:46 elapsed

M.Crosby kicks 65 yards from GB 35 to end zone, Touchback.

Houston Texans at 0:14

1-10-HST 25 (:14) (Shotgun) Da.Johnson left guard to HST 28 for 3 yards (C.Sullivan).

| END OF QUARTER | | Time | | First Downs | | | Efficiencies | | |
|-------------------|-------|------|---|-------------|---|---|--------------|--------|--|
| | Score | Poss | R | P | X | T | 3 Down | 4 Down | |
| Green Bay Packers | 21 | 6:15 | 1 | 7 | 0 | 8 | 1/2 | 0/0 | |
| Houston Texans | 0 | 8:45 | 1 | 3 | 0 | 4 | 1/3 | 0/0 | |

Third Quarter Play By Play 10/25/2020

HST elects to Receive, and GB elects to defend the South goal.

M.Crosby kicks 65 yards from GB 35 to end zone, Touchback.

Houston Texans at 15:00

| ouston reading at 1 | | |
|-------------------------|---|-----|
| 1-10-HST 25 | (15:00) (Shotgun) Da.Johnson right tackle to HST 28 for 3 yards (K.Barnes, W.Redmond). GB-K.Barnes was injured during the play. His return is Questionable. | |
| 2-7-HST 28 | (14:33) (Shotgun) Da.Johnson up the middle to HST 32 for 4 yards (T.Summers). | |
| 3-3-HST 32 | (13:51) (Shotgun) D.Watson scrambles left end pushed ob at HST 35 for 3 yards (P.Smith). | R6 |
| 1-10-HST 35 | (13:20) (Shotgun) D.Watson pass short left to R.Cobb to HST 44 for 9 yards (T.Summers). | |
| 2-1-HST 44 | (12:46) (Shotgun) D.Watson pass short right to B.Cooks to GB 45 for 11 yards (J.Jackson). | P7 |
| 1-10-GB 45 | (12:15) (Shotgun) D.Watson pass short left to K.Stills to GB 38 for 7 yards (W.Redmond). | |
| | PENALTY on GB-W.Redmond, Unnecessary Roughness, 15 yards, enforced at GB 38. | X8 |
| | Green Bay challenged the pass completion ruling, and the play was REVERSED. (Shotgun) D.Watson pass incomplete short left to K.Stills (W.Redmond). PENALTY on GB-W.Redmond, Unnecessary Roughness, 15 yards, enforced at GB 45 - No Play. | |
| 1-10-GB 30 | (12:12) (Shotgun) PENALTY on HST-S.Kelemete, False Start, 5 yards, enforced at GB 30 - No Play. | |
| 1-15-GB 35 | (12:12) (Shotgun) D.Watson pass short left to B.Cooks to GB 27 for 8 yards (W.Redmond). | |
| 2-7-GB 27 | (11:46) (No Huddle, Shotgun) Da.Johnson right guard to GB 26 for 1 yard (K.Clark, W.Redmond). | |
| 3-6-GB 26 | (11:06) (Shotgun) D.Watson pass short middle to B.Cooks to GB 18 for 8 yards (R.Greene). | P9 |
| 1-10-GB 18 | (10:28) (Shotgun) D.Watson pass short left to Da.Johnson to GB 2 for 16 yards (W.Redmond). | P10 |
| <u>1-2-GB 2</u> | (9:44) Da.Johnson up the middle to GB 3 for -1 yards (K.Martin, K.Keke). | |
| 2-3-GB 3 | (9:02) (Shotgun) D.Watson pass short left to Da.Johnson for 3 yards, TOUCHDOWN. | P11 |
| | | |

| | K.Fairbairn extra point is GOOD, Center-J.Weeks, Holder-B.Anger. | |
|----------------------|--|----|
| | GB 21 HST 7, 11 plays, 75 yards, 1 penalty, 6:05 drive, 6:05 elapsed | |
| K.Fairbairn kicks 65 | yards from HST 35 to end zone, Touchback. | • |
| Green Bay Packers | at 8:55 | |
| 1-10-GB 25 | (8:55) (Shotgun) A.Rodgers pass short right to D.Adams to GB 31 for 6 yards (P.Gaines). | |
| 2-4-GB 31 | (8:15) (Shotgun) A.Rodgers pass short middle to J.Williams to GB 30 for -1 yards (T.Adams). | |
| 3-5-GB 30 | (7:29) (Shotgun) A.Rodgers pass short right to D.Adams ran ob at GB 39 for 9 yards (E.Murray). | Pl |
| 1-10-GB 39 | (6:55) A.Rodgers pass short left to M.Taylor pushed ob at GB 44 for 5 yards (E.Murray). | |
| 2-5-GB 44 | (6:18) J.Williams right tackle to GB 49 for 5 yards (P.Gaines; Z.Cunningham). | R1 |
| 1-10-GB 49 | (5:36) J.Williams left guard to HST 45 for 6 yards (J.Watt). | |
| 2-4-HST 45 | (4:55) (Shotgun) A.Rodgers pass incomplete short left to D.Adams. | |
| 3-4-HST 45 | (4:51) (Shotgun) A.Rodgers pass deep right to D.Adams for 45 yards, TOUCHDOWN. | Pl |
| | M.Crosby extra point is GOOD, Center-H.Bradley, Holder-J.Scott. | |

GB 28 HST 7, 8 plays, 75 yards, 4:11 drive, 10:16 elapsed

M.Crosby kicks 65 yards from GB 35 to end zone, Touchback.

(4:44) (Shotgun) D.Watson pass incomplete short right to B.Cooks.

(4:03) (Shotgun) D.Watson pass incomplete short left to R.Cobb (C.Sullivan).

(:27) (Shotgun) D.Watson scrambles left end ran ob at GB 8 for 6 yards (O.Burks).

(4:40) (Shotgun) D.Watson pass short right to D.Johnson to HST 31 for 6 yards (R.Greene).

Houston Texans at 4:44 1-10-HST 25

2-10-HST 25 3-4-HST 31

2-9-GB 14

| 4-4-HST 31 | (3:59) B.Anger punts 45 yards to GB 24, Center-J.Weeks, fair catch by D.Shepherd. Punt Hangtime: 4.10s | |
|---------------------|---|-----|
| Green Bay Packers | at 3:52 | |
| 1-10-GB 24 | (3:52) A.Dillon left guard to GB 24 for no gain (T.Adams). | |
| 2-10-GB 24 | (3:10) (Shotgun) A.Rodgers pass incomplete short right to M.Lewis [C.Omenihu]. | |
| 3-10-GB 24 | (3:04) (Shotgun) A.Rodgers pass incomplete deep left to D.Adams. | |
| 4-10-GB 24 | (3:00) J.Scott punts 57 yards to HST 19, Center-H.Bradley. D.Carter to HST 33 for 14 yards (H.Bradley; T.Summers). Punt Hangtime: 4.84s | |
| Houston Texans at 2 | 2:48 | |
| 1-10-HST 33 | (2:48) (Shotgun) Da.Johnson right guard to HST 46 for 13 yards (A.Amos). GB-R.Greene was injured during the play. | R12 |
| 1-10-HST 46 | (2:14) (Shotgun) D.Watson pass short right to D.Johnson to GB 45 for 9 yards (O.Burks; B.Winn). FUMBLES (O.Burks), and recovers at GB 45. | |
| 2-1-GB 45 | (1:43) (No Huddle, Shotgun) D.Watson pass short right to D.Johnson to GB 15 for 30 yards (J.Jackson). | P13 |
| 1-10-GB 15 | (1:11) (Shotgun) D.Watson pass short left to D.Johnson to GB 14 for 1 yard (K.Martin). | |

| END OF QUARTER | | Time | First Downs | | | | Efficiencies | |
|-------------------|-------|------|-------------|---|---|---|--------------|--------|
| | Score | Poss | R | P | X | T | 3 Down | 4 Down |
| Green Bay Packers | 28 | 5:15 | 1 | 2 | 0 | 3 | 2/3 | 0/0 |
| Houston Texans | 7 | 9:45 | 2 | 5 | 1 | 8 | 2/3 | 0/0 |

Fourth Ouarter Play By Play 10/25/2020

Houston Texans continued.

3-3-GB 8 (15:00) (Shotgun) D.Watson sacked at GB 20 for -12 yards (A.Amos).

4-15-GB 20 (14:16) K.Fairbairn 38 vard field goal is GOOD, Center-J.Weeks, Holder-B.Anger,

GB 28 HST 10, 7 plays, 47 yards, 3:36 drive, 0:48 elapsed

K.Fairbairn kicks 56 yards from HST 35 to GB 9. D.Shepherd to GB 26 for 17 yards (D.Cole).

Green Bay Packers at 14:12, (1st play from scrimmage 14:07)

| 1-10-GB 26 | (14:07) J.Williams right guard to GB 29 for 3 yards (Z.Cunningham; E.Murray). |
|------------|---|
| 2-7-GB 29 | (13:27) (Shotgun) A.Rodgers pass short left to D.Adams ran ob at GB 35 for 6 yards (Ju.Reid). |

3-1-GB 35 (12:53) J.Williams up the middle to GB 32 for -3 yards (J.Watt).

4-4-GB 32 (12:17) J.Scott punt is BLOCKED by B.Howell, Center-H.Bradley, RECOVERED by HST-D.Cole at GB 32, D.Cole to GB 32 for no gain

(D Williams)

PENALTY on GR-K Hollman Illegal Use of Hands 10 yards enforced at GR 32

Houston Texans at 12:08

2-8-GB 8

| 1-10-GB 22 | (12:08) (Shotgun) D.Wa | atson pass short right to R.C | obb to GB 17 for 5 | yards (C.Sullivan). |
|------------|------------------------|-------------------------------|--------------------|---------------------|
|------------|------------------------|-------------------------------|--------------------|---------------------|

(11:38) (Shotgun) D.Watson pass incomplete short right. 2-5-GB 17

3-5-GB 17 (11:31) (Shotoun) D Watson scrambles left end ran ob at GB 8 for 9 yards (K Martin)

(10:51) (Shotgun) D.Watson pass incomplete short middle to R.Cobb. 1-8-GB 8

(10:47) (Shotgun) D.Watson pass incomplete short right to K.Stills. (10:44) (Shotgun) D.Watson pass short left to D.Johnson to GB 11 for -3 yards (V.Scott). 3-8-GB 8

4-11-GB 11 (9:58) K.Fairbairn 29 vard field goal is GOOD, Center-J.Weeks, Holder-B.Anger.

GB 28 HST 13, 7 plays, 11 yards, 2:12 drive, 5:04 elapsed

R14

R19

P20

K.Fairbairn kicks 63 yards from HST 35 to GB 2. D.Shepherd to GB 21 for 19 yards (K.Emanuel; C.Gillaspia).

Green Bay Packers at 9:56, (1st play from scrimmage 9:52)

| 1-10-GB 21 | (9:52) A.Rodgers pass incomplete deep right to M.Valdes-Scantling. HST-V.Hargreaves was injured during the play. |
|------------|--|
| | |

2-10-GB 21 (9:46) (Shotgun) A.Rodgers pass incomplete short left to J.Williams.

3-10-GB 21 (9:44) (Shotgun) A.Rodgers pass incomplete short left to M.Valdes-Scantling.

4-10-GB 21 (9:39) J.Scott punts 41 yards to HST 38, Center-H.Bradley, fair catch by D.Carter. Punt Hangtime: 5.19s

Houston Texans at 9:32

3-5-HST 43

3-15-HST 33

2-12-HST 35

1-10-HST 38 (9:32) (Shotgun) Da Johnson up the middle to HST 42 for 4 yards (B. Winn).

2-6-HST 42 (9:05) (Shotgun) Da.Johnson right tackle to HST 43 for 1 yard (K.Martin).

(8:26) (Shotgun) D. Watson pass deep left to B.Cooks to GB 41 for 16 yards (J.Alexander).

PENALTY on HST-L.Tunsil, Offensive Holding, 10 yards, enforced at HST 43 - No Play. (7:53) (Shotgun) D. Watson scrambles up the middle to HST 47 for 14 yards (Z.Smith).

Timeout #1 by HST at 07:04.

4-1-HST 47 (7:04) D.Watson left tackle to HST 46 for -1 vards (P.Smith).

Green Bay Packers at 6:58

1-10-HST 46 (6:58) J.Williams up the middle to HST 42 for 4 yards (B.Dunn).

2-6-HST 42 (6:22) M.Valdes-Scantling left end to HST 33 for 9 yards (L.Johnson).

(5:33) J.Williams up the middle to HST 35 for -2 yards (J.Watt). 1-10-HST 33

(4:48) J.Williams left end to HST 30 for 5 yards (Z.Cunningham).

Timeout #2 by HST at 04:41. Timeout #3 by HST at 04:30.

3-7-HST 30 (4:41) (Shotgun) A.Rodgers pass short right to D.Adams to HST 14 for 16 yards (P.Gaines).

> (4:30) J.Williams left end to HST 1 for 13 yards (E.Murray; Z.Cunningham). R21

1-10-HST 14

1-1-HST 1 (3:43) (Shotgun) J.Williams right guard for 1 yard, TOUCHDOWN. R22

M.Crosby extra point is GOOD, Center-H.Bradley, Holder-J.Scott.

GB 35 HST 13, 7 plays, 46 yards, 3:18 drive, 11:20 elapsed

M.Crosby kicks 65 yards from GB 35 to end zone, Touchback.

Houston Texans at 3:40

| 1-10-HST 25 | (3:40) (Shotgun) D.Watson pass short middle to Da.Johnson to HST 40 for 15 yards (K.Martin). | P15 |
|-------------|--|-----|
| 1-10-HST 40 | (3:16) (Shotgun) D.Watson pass short right to R.Cobb to GB 47 for 13 yards (K.Martin). | P16 |

| 1-10-GB 47 | (2:49) (No Huddle, Shotgun) D.Watson pass deep middle to K.Stills to GB 29 for 18 yards (A.Amos). | P17 |
|--------------------|---|-----|
| 1-10-GB 29 | (2:25) (No Huddle, Shotgun) D.Watson scrambles left end to GB 26 for 3 yards (C.Sullivan). | |
| 2-7-GB 26 | (2:01) (No Huddle, Shotgun) D.Watson pass short middle to B.Cooks to GB 18 for 8 yards (H.Black). | P18 |
| Two-Minute Warning | 3 | |
| 1-10-GB 18 | (1:55) (Shotgun) D.Watson pass short left to B.Cooks pushed ob at GB 6 for 12 yards (J.Jackson). | P19 |
| 1-6-GB 6 | (1:49) (Shotgun) D.Watson pass incomplete short right to B.Cooks. | |
| 2-6-GB 6 | (1:43) (Shotgun) D.Watson pass incomplete short middle to W.Fuller (J.Alexander). | |
| 3-6-GB 6 | (1:37) (Shotgun) D.Watson pass short left to W.Fuller for 6 yards, TOUCHDOWN. | P20 |
| | K.Fairbairn extra point is GOOD, Center-J.Weeks, Holder-B.Anger. | |

GB 35 HST 20, 9 plays, 75 yards, 2:07 drive, 13:27 elapsed

K.Fairbairn kicks onside 18 yards from HST 35 to GB 47. RECOVERED by HST-M.Thomas.

Houston Texans at 1:33, (1st play from scrimmage 1:30)

(1.30) (Shotgun) D.Watson pass short middle to Da.Johnson A.Amos at GB 32. A.Amos to GB 32 for no gain (B.Cooks).

Green Bay Packers at 1:22 (1:30) (Shotgun) D.Watson pass short middle to Da.Johnson to GB 39 for 8 yards (H.Black), FUMBLES (H.Black), RECOVERED by GB-

1-10-GB 32 (1:22) T.Boyle kneels to GB 31 for -1 yards.

2-11-GB 31 (:40) T.Boyle kneels to GB 31 for no gain.

| END OF QUARTER | | Time | F | irst D | owns | | Efficiencies | | |
|-------------------|-------|------|---|--------|------|---|--------------|--------|--|
| | Score | Poss | R | P | X | T | 3 Down | 4 Down | |
| Green Bay Packers | 35 | 7:08 | 3 | 1 | 0 | 4 | 1/3 | 0/0 | |
| Houston Texans | 20 | 7:52 | 1 | 6 | 0 | 7 | 2/5 | 0/1 | |

81

Miscellaneous Statistics Report

Green Bay Packers vs Houston Texans 10/25/2020 at NRG Stadium

Ten Longest Plays for Green Bay Packers

| Yards | Qtr | Play Start | Play Description |
|-------|-----|-------------|---|
| 45 | 3 | 3-4-HST 45 | (4:51) (Shotgun) A.Rodgers pass deep right to D.Adams for 45 yards, TOUCHDOWN. |
| 36 | 2 | 2-2-HST 41 | (15:00) A.Rodgers pass deep left to D.Adams pushed ob at HST 5 for 36 yards (P.Gaines). |
| 32 | 1 | 2-5-GB 43 | (12:34) (Shotgun) A.Rodgers pass short middle to J.Williams to HST 40 for 17 yards (Z.Cunningham). PENALTY on HST-Ju.Reid, Lowering the Head to Initiate Contact, 15 yards, enforced at HST 40. |
| 31 | 2 | 1-10-GB 17 | (9:36) (Shotgun) A.Rodgers pass deep left to R.Tonyan to GB 48 for 31 yards (V.Hargreaves). |
| 28 | 1 | 3-9-GB 23 | (:50) (Shotgun) A.Rodgers pass deep left to D.Adams to HST 49 for 28 yards (V.Hargreaves). |
| 16 | 2 | 3-10-GB 46 | (1:58) (Shotgun) A.Rodgers pass short left to D.Adams pushed ob at HST 38 for 16 yards (P.Gaines). |
| 16 | 4 | 3-7-HST 30 | (4:41) (Shotgun) A.Rodgers pass short right to D.Adams to HST 14 for 16 yards (P.Gaines). |
| 15 | 2 | 1-10-GB 31 | (2:38) A.Rodgers pass short left to D.Adams to GB 46 for 15 yards (T.Adams). |
| 15 | 2 | 1-10-HST 23 | (:49) (Shotgun) A.Rodgers pass short left to J.Williams to HST 8 for 15 yards (Ju.Reid). |
| 13 | 4 | 1-10-HST 14 | (4:30) J.Williams left end to HST 1 for 13 yards (E.Murray; Z.Cunningham). |

Ten Longest Plays for Houston Texans

| Yards | Qtr | Play Start | Play Description |
|-------|-----|------------|------------------|
| | | | |

| 30 | 3 | 2-1-GB 45 | (1:43) (No Huddle, Shotgun) D. watson pass short right to D.Johnson to GB 15 for 30 yards (J.Jackson). |
|----|---|-------------|--|
| 28 | 2 | 1-5-GB 49 | (4:46) D.Watson pass deep left to R.Cobb ran ob at GB 21 for 28 yards. |
| 24 | 2 | 2-2-HST 22 | (5:30) (Shotgun) D.Watson pass deep left to W.Fuller to HST 46 for 24 yards (A.Amos). |
| 18 | 4 | 1-10-GB 47 | (2:49) (No Huddle, Shotgun) D.Watson pass deep middle to K.Stills to GB 29 for 18 yards (A.Amos). |
| 16 | 1 | 3-1-HST 25 | (4:34) (Shotgun) D.Watson pass short middle to K.Stills to HST 41 for 16 yards (A.Amos; K.Barnes). |
| 16 | 3 | 1-10-GB 18 | (10:28) (Shotgun) D.Watson pass short left to Da.Johnson to GB 2 for 16 yards (W.Redmond). |
| 15 | 4 | 1-10-HST 25 | (3:40) (Shotgun) D.Watson pass short middle to Da.Johnson to HST 40 for 15 yards (K.Martin). |
| 14 | 2 | 3-25-GB 36 | (3:16) (Shotgun) D.Watson pass short right to R.Cobb ran ob at GB 22 for 14 yards. |
| 14 | 4 | 3-15-HST 33 | (7:53) (Shotgun) D.Watson scrambles up the middle to HST 47 for 14 yards (Z.Smith). |
| 13 | 3 | 1-10-HST 33 | (2:48) (Shotgun) Da Johnson right guard to HST 46 for 13 yards (A Amos), GR-R Greene was injured during the play |

| Touchdown Sc | oring Information | Offense | Defense | Special Teams |
|--------------|-------------------|---------|---------|----------------------|
| VISITOR | Green Bay Packers | 5 | 0 | 0 |
| HOME | Houston Texans | 2 | 0 | 0 |

Player Scoring Information

| Playe | r Scoring Information | | | | | | | | | | | | | | | |
|-------|-----------------------|----|------------|-------------|------|---------------|------|-----------|------------|----|----|-------------|------------|------|--------|--|
| Club | Player | TD | Rush TD | Rec K TD | O TD | Punt In TD | t TD | Fum TD | Misc TD | FG | ХP | 2Pt Rush | 2Pt Rec | Sfty | Points | |
| GB | D.Adams | 0 | 0 | 2 | 0 | 0 | 0 | 0 | 0 | 0 | 0 | 0 | 0 | 0 | 12 | |
| GB | J.Williams | 0 | 1 | 0 | 0 | 0 | 0 | 0 | 0 | 0 | 0 | 0 | 0 | 0 | 6 | |
| GB | M.Taylor | 0 | 0 | 1 | 0 | 0 | 0 | 0 | 0 | 0 | 0 | 0 | 0 | 0 | 6 | |
| GB | J.Sternberger | 0 | 0 | 1 | 0 | 0 | 0 | 0 | 0 | 0 | 0 | 0 | 0 | 0 | 6 | |
| GB | M.Crosby | 0 | 0 | 0 | 0 | 0 | 0 | 0 | 0 | 0 | 5 | 0 | 0 | 0 | 5 | |
| HST | K.Fairbairn | 0 | 0 | 0 | 0 | 0 | 0 | 0 | 0 | 2 | 2 | 0 | 0 | 0 | 8 | |
| HST | Da.Johnson | 0 | 0 | 1 | 0 | 0 | 0 | 0 | 0 | 0 | 0 | 0 | 0 | 0 | 6 | |
| HST | W.Fuller | 0 | 0 | 1 | 0 | 0 | 0 | 0 | 0 | 0 | 0 | 0 | 0 | 0 | 6 | |


| Possession Detail | First H | alf | Second | Half | Game | | |
|-----------------------------|---------|-------|---------|-------|---------|-------|--|
| | Visitor | Home | Visitor | Home | Visitor | Home | |
| Largest Lead | 21 | 0 | 22 | 0 | 22 | 0 | |
| Drives Leading | 4 | 0 | 6 | 0 | 10 | 0 | |
| Time of Possession Leading | 10:52 | 0:00 | 12:23 | 0:00 | 23:15 | 0:00 | |
| Largest Deficit | 0 | -21 | 0 | -22 | 0 | -22 | |
| Drives Trailing | 0 | 5 | 0 | 7 | 0 | 12 | |
| Time of Possession Trailing | 0:00 | 13:29 | 0:00 | 17:37 | 0:00 | 31:06 | |
| Times Score Tied Up | | 0 | | 0 | | 0 | |
| Lead Changes | | 1 | | 0 | | 1 | |

Playtime Percentage

Percent of playtime per player on offense, defense and special teams

| Green Bay Packers | | | | Houston Texans | | | | | | | |
|--------------------|----------|---------|------------------|----------------|------|--------------|----|---------|---------|---------|-------|
| | | Offense | Defense | Special T | eams | | | Offense | Defense | Special | Teams |
| R Wagner | G | 62 100% | | 5 | 17% | S Kelemete | G | 68 100% | | 5 | 17% |
| L Patrick | G | 62 100% | | 5 | 17% | Z Fulton | G | 68 100% | | 5 | 17% |
| B Turner | T | 62 100% | | | | L Tunsil | T | 68 100% | | 5 | 17% |
| C Linsley | С | 62 100% | | | | T Howard | T | 68 100% | | 5 | 17% |
| E Jenkins | G | 60 97% | | 5 | 17% | N Martin | С | 68 100% | | | |
| A Rodgers | QB | 60 97% | | | | D Watson | QB | 68 100% | | | |
| D Adams | WR | 57 92% | | 1 | 3% | W Fuller | WR | 67 99% | | | |
| J Williams | RB | 55 89% | | 2 | 7% | B Cooks | WR | 55 81% | | | |
| M Valdes-Scantling | WR | 51 82% | | | | D Johnson | RB | 54 79% | | | |
| R Tonyan | TE | 31 50% | | 1 | 3% | D Fells | TE | 53 78% | | 5 | 17% |
| M Lewis | TE | 31 50% | | | | R Cobb | WR | 49 72% | | | |
| D Shepherd | WR | 29 47% | | 9 | 30% | K Stills | WR | 22 32% | | | |
| J Sternberger | TE | 20 32% | | 11 | 37% | D Johnson | RB | 20 29% | | | |
| A Dillon | RB | 14 23% | | 9 | 30% | P Brown | TE | 19 28% | | 11 | 37% |
| M Taylor | WR | 10 16% | | 12 | 40% | R Johnson | T | 1 1% | | | |
| J Lovett | QB | 9 15% | | 16 | 53% | T Adams | LB | | 62 100% | 7 | 23% |
| E St. Brown | WR | 3 5% | | 9 | 30% | J Reid | SS | | 62 100% | 5 | 17% |
| J Runyan | G | 2 3% | | 5 | 17% | E Murray | FS | | 62 100% | | |
| T Boyle | QB | 2 3% | | | | V Hargreaves | CB | | 61 98% | | |
| J Jackson | CB | | 68 100% | | 30% | P Gaines | СВ | | 59 95% | 7 | 23% |
| W Redmond | SS | | 68 100% | | 30% | J Watt | DE | | 56 90% | | |
| A Amos | FS | | 68 100% | | 10% | Z Cunningham | LB | | 49 79% | 4 | 13% |
| J Alexander | СВ | | 68 100% | | | W Mercilus | LB | | 39 63% | | |
| C Sullivan | CB | | 63 93% | | 3% | L Johnson | CB | | 37 60% | 15 | 50% |
| Z Smith | LB | | 50 74% | | | P Hall | DT | | 32 52% | 5 | 17% |
| P Smith | LB LB | | 49 72% | | 10% | C Watkins | DE | | 31 50% | 5 | 17% |
| R Gary K Clark | NT | | 44 65% 43 63% | | 17% | B Dunn | NT | | 28 45% | 5 | 17% |
| R Greene | FS | | 34 50% | | 23% | C Omenihu | DE | | 22 35% | 5 | 17% |
| K Keke | DE | | 30 44% | | 27% | J Martin | DE | | 21 34% | | |
| D Lowry | DE | | 29 43% | | 33% | B Scarlett | LB | | 19 31% | 16 | 53% |
| K Martin | LB | | 29 43% | | 30% | R Blacklock | DT | | 19 31% | 5 | 17% |
| K Barnes | LB | | 27 40% | | 3% | M Thomas | SS | | 15 24% | 20 | 67% |
| M Adams | DE | | 23 34% | | 33% | J Greenard | LB | | 4 6% | 16 | 53% |
| T Summers | LB | | 18 26% | | 80% | B Roby | CB | | 3 5% | | |
| V Scott | FS | | 13 19% | | 47% | K Crossen | CB | | 1 2% | 25 | 83% |
| J Garvin | LB | | 7 10% | | 27% | B Howell | RB | | | 20 | 67% |
| H Black | DB | | 6 9% | | 30% | C Gillaspia | RB | | | 20 | 67% |
| B Winn | DE | | 6 9% | . 8 | 27% | D Cole | LB | | | 20 | 67% |
| O Burks | LB | | 5 7% | | | C Armstrong | CB | | | 18 | 60% |
| K Hollman | СВ | | | 18 | | K Emanuel | LB | | | 17 | 57% |
| D Williams | RB | | | 15 | 50% | D Carter | WR | | | 11 | 37% |
| M Crosby | K | | | 11 | 37% | K Fairbairn | K | | | 10 | 33% |
| J Scott | Р | | | 10 | 33% | C Prosise | RB | | | 10 | 33% |
| H Bradley | LS | | | 10 | | B Anger | Р | | | 9 | 30% |
| | | | | | | | | | | | |

R Ramsey LB 7 23% J Weeks LS 9 30% Y Nijman T 5 17% B Ovale T 5 17% 5 17% M Scharping T 5 17% 5 17%



UPDATED BIOGRAPHIES



Ht: 6-1 | Wt: 215 | Born: December 24, 1992 | NFL Games Played/Started: 90/83 | Acquired: D2-14

AT A GLANCE ...

- » Leads the NFL in receiving TDs (44) and games with at least one TD catch (34) since 2016.
- » Was named to his third consecutive Pro Bowl last season, becoming the first Green Bay WR to be honored for three straight years since Sterling Sharpe (1992-94).
- Panked No. 5 in the NFL in receiving yards per game (83.1) in '19, joining Falcons WR Julio Jones and Buccaneers WR Mike Evans as the only players in the league to finish in the top five in the category in both 2018 and 2019.
- » Led the team with a career-high 111 receptions in 2018, the second most in team history behind only Sharpe's 112 in 1993, for a career-high 13 RB wards (12.5 avg.) and a career-high 13 TDs
- career-best 1,386 yards (12.5 avg.) and a career-high 13 TDs.

 Was the only player in the NFL with 70-plus receptions and 10-plus
 TD catches each season from 2016-18. Joined Sharpe (1992-94)
 as the only players in team history to accomplish the feat in three
 straight seasons.
- » Is one of only three players in team history (WR Don Hutson, 1941-43; Sharpe, 1992-94) to register 10-plus TD catches in three straight seasons (2016-18).
- » Has posted 11 games in his career with 10-plus catches, the most in franchise history (Sharpe and WR Donald Driver, seven each).
- Registered 431 receptions from 2014-19, the second most in franchise history by a player in his first six NFL seasons behind only Sharpe (501).

2020 SEASON: Has started all four games he has played in and has posted a team-high 36 receptions for 449 yards (12.5 avg.) and four TDs...Ranks No. 1 in the league in receiving yards per game (112.3) and receptions per game (9.0)...Has posted two games on the season with 13-plus catches, 150-plus receiving yards and two-plus receiving TDs (Weeks 1 and 7), tied for the most in NFL history (Anquan Boldin, 2007; Dwayne Bowe, 2010)...Ranks No. 8 in the NFL in third-down receiving yards with 170 yards on 12 catches (14.2 avg.) with two TDs...Posted 17 catches in Weeks 1-2, tied for the second most through two

games in franchise history (Jordy Nelson, 18 in 2014)...At Minnesota (Sept. 13): Started and played 70 of 78 snaps, matching Don Hutson's single-game franchise record (Nov. 22, 1942) for receptions with 14 catches for 156 yards (11.1 avg.) and two TDs. Became just the fourth NFL player in the last 10 seasons (Will Fuller, Antonio Brown, Wes Welker) to post 14-plus receptions for 150-plus yards and two-plus TDs in a game. Had nine catches for 103 yards (11.4 avg.) and a TD in the first half alone, matching his career high for receptions in a half (nine in the first half at Minnesota in 2019). Further extended his franchise record with his 10th game of 10-plus catches and became the first player in team history to register three games with 13-plus catches (Hutson, two). Became the first player in franchise annals to record three consecutive 100-yard games against Minnesota. His first TD came on a 24-yard grab late in the first half, tapping his feet in bounds on the sideline in front of S Anthony Harris...Vs. Detroit (Sept. 20): Started, but was limited to just 38 snaps after departing the game in the third quarter due to a hamstring injury. Posted three receptions for 36 yards (12.0 avg.)... At New Orleans (Sept. 27): Inactive (hamstring)...At Tampa Bay (Oct. 18): Started and played 52 of 63 snaps, pacing the team with six receptions for 61 yards (10.2 avg.)...At Houston (Oct. 18): Started and played 57 of 62 snaps, finishing with a career-high 196 receiving yards and two-plus receiving yards and two-plus receiving TDs in a game. Accounted for all of Green Bay's third-down conversions, posting seven receptions for 125 yards (17.9 avg.) and two TDs on third down, the most receiving yards and a 28-yarder and a 28-yarder. Finished the day with a career-high 102 yards (17.9 avg.) and two TDs on third down catches at Chicago on 59-t. 11, 1995. Matched his career high with three receptions of 25-plus yards (at Tennessee in 2016), posting a 45-yard TD catch, a 36-yarder and a 28-yarder. Finished the day with a career-h

REGULAR SEASON COMPARISON: RECEIVING - MINNESOTA VIKINGS

| DATE OPP | W/L/TGP/GS | REC | YDS. | AVG. | TD | LG | TGTS | YAC |
|---------------------|-------------|-----|------|------|----|-----|------|-----|
| 10/2/14 GB vs. MIN | W S | 1 | 11 | 11.0 | 1 | 11t | 4 | 3 |
| 11/23/14 GB @ MIN | W S | 1 | 10 | 10.0 | 0 | 10 | 4 | 2 |
| 11/22/15 GB @ MIN | W S | 3 | 36 | 12.0 | 0 | 16 | 4 | 14 |
| 1/3/16 GB vs. MIN | L P | 4 | 54 | 13.5 | 0 | 24 | 6 | 29 |
| 9/18/16 GB @ MIN | L S | 3 | 26 | 8.7 | 0 | 13 | 7 | 6 |
| 12/24/16 GB vs. MIN | W S | 4 | 44 | 11.0 | 1 | 20t | 7 | 15 |
| 10/15/17 GB @ MIN | L S | 5 | 54 | 10.8 | 1 | 19 | 10 | 7 |
| 9/16/18 GB vs. MIN | T S | 8 | 64 | 8.0 | 1 | 16 | 12 | 9 |
| 11/25/18 GB @ MIN | L S | 5 | 69 | 13.8 | 1 | 36 | 8 | 20 |
| 9/15/19 GB vs. MIN | W S | 7 | 106 | 15.1 | 0 | 39 | 9 | 22 |
| 12/23/19 GB @ MIN | W S | 13 | 116 | 8.9 | 0 | 18 | 16 | 66 |
| 9/13/20 GB @ MIN | W S | 14 | 156 | 11.1 | 2 | 40 | 17 | 43 |
| TOTALS | 7/4/1 12/11 | 68 | 746 | 11.0 | 7 | 40 | 104 | 236 |

| DAV | DAVANTE ADAMS' NFL REGULAR SEASON RECEIVING STATISTICS | | | | | | | | | | | |
|-------|--|----|----|-----|-------|--------|-----|----|--|--|--|--|
| | | | | | REC | EIVING | | | | | | |
| DATE | TEAM | GP | GS | NO. | YDS. | AVG. | LG | TD | | | | |
| 2014 | Packers | 16 | 11 | 38 | 446 | 11.7 | 45 | 3 | | | | |
| 2015 | Packers | 13 | 12 | 50 | 483 | 9.7 | 40 | 1 | | | | |
| 2016 | Packers | 16 | 15 | 75 | 997 | 13.3 | 66t | 12 | | | | |
| 2017 | Packers | 14 | 14 | 74 | 885 | 12.0 | 55t | 10 | | | | |
| 2018 | Packers | 15 | 15 | 111 | 1,386 | 12.5 | 57 | 13 | | | | |
| 2019 | Packers | 12 | 12 | 83 | 997 | 12.0 | 58 | 5 | | | | |
| 2020 | Packers | 4 | 4 | 36 | 449 | 12.5 | 45t | 4 | | | | |
| NFL T | DTALS | 90 | 83 | 467 | 5,643 | 12.1 | 66t | 48 | | | | |

| DAV | DAVANTE ADAMS' NFL POSTSEASON RECEIVING STATISTICS | | | | | | | | | | | | |
|--------|--|----|----|-----|------|--------|-----|----|--|--|--|--|--|
| | | | | | REC | EIVING | | | | | | | |
| DATE | TEAM | GP | GS | NO. | YDS. | AVG. | LG | TD | | | | | |
| 2014 | Packers | 2 | 2 | 8 | 124 | 15.5 | 46t | 1 | | | | | |
| 2015 | Packers | 1 | 0 | 4 | 48 | 12.0 | 20 | 1 | | | | | |
| 2016 | Packers | 3 | 3 | 16 | 217 | 13.6 | 32 | 2 | | | | | |
| 2019 | Packers | 2 | 2 | 17 | 298 | 17.5 | 65 | 2 | | | | | |
| NFL TO | DTALS | 8 | 7 | 45 | 687 | 15.3 | 65 | 6 | | | | | |

SINGLE-GAME HIGHS: RUSHING/RECEIVING

Receptions 14 at Minnesota Vikings, Sep 13, 2020 13 at Houston Texans, Oct 25, 2020

...2 more at 13. **Receiving Yards**

196 at Houston Texans, Oct 25, 2020 180 vs. Philadelphia Eagles, Sep 26, 2019

 Longest Receptions
 66t vs. Seattle Seahawks, Dec 11, 2016

 58 vs. Philadelphia Eagles, Sep 26, 2019

 Receiving TDs
 2 at Houston Texans, Oct 25, 2020

2 at Minnesota Vikings, Sep 13, 2020 ...8 more at 2.

All-purpose yards

Miscellaneous Tackles

Most TDs

196 at Houston Texans, Oct 25, 2020 180 vs. Philadelphia Eagles, Sep 26, 2019 1 vs. Minnesota Vikings, Sep 15, 2019 1 vs. Buffalo Bills, Sep 30, 2018 ...4 more at 1.

2 at Houston Texans, Oct 25, 2020 2 at Minnesota Vikings, Sep 13, 2020 ...8 more at 2.

100-YARD RECEIVING GAMES (18): REGULAR SEASON

| DATE | TEAM | NO. | YDS. | AVG. | LG | TD |
|----------|-------------|-----|------|------|-----|----|
| 11/30/14 | PATRIOTS | 6 | 121 | 20.2 | 45 | 0 |
| 10/20/16 | BEARS | 13 | 132 | 10.2 | 24 | 2 |
| 11/13/16 | at Titans | 6 | 156 | 26.0 | 46 | 0 |
| 11/28/16 | at Eagles | 5 | 113 | 22.6 | 50 | 2 |
| 12/11/16 | SEAHAWKS | 4 | 104 | 26.0 | 66t | 1 |
| 11/19/17 | RAVENS | 8 | 126 | 15.8 | 33 | 0 |
| 10/07/18 | at Lions | 9 | 140 | 15.6 | 30 | 1 |
| 10/15/18 | 49ERS | 10 | 132 | 13.2 | 38 | 2 |
| 10/28/18 | at Rams | 5 | 133 | 26.6 | 48 | 0 |
| 11/15/18 | at Seahawks | 10 | 166 | 16.6 | 57 | 0 |
| 12/16/18 | at Bears | 8 | 119 | 14.9 | 28 | 0 |
| 09/15/19 | VIKINGS | 7 | 106 | 15.1 | 39 | 0 |
| 09/26/19 | EAGLES | 10 | 180 | 18.0 | 58 | 0 |
| 11/10/19 | PANTHERS | 7 | 118 | 16.9 | 38 | 0 |
| 12/15/19 | BEARS | 7 | 103 | 14.7 | 34 | 1 |
| 12/23/19 | at Vikings | 13 | 116 | 8.9 | 18 | 0 |
| 09/13/20 | at Vikings | 14 | 156 | 11.1 | 40 | 2 |
| 10/25/20 | at Texans | 13 | 196 | 15.1 | 45t | 2 |
| 400 3/4 | | | | | | |

100-YARD RECEIVING GAMES (4): POSTSEASON

| DATE | TEAM | NO. | YDS. | AVG. | LG | TD |
|----------|----------|-----|------|------|-----|----|
| 01/11/15 | COWBOYS | 7 | 117 | 16.7 | 46t | 1 |
| 01/08/17 | GIANTS | 8 | 125 | 15.6 | 31 | 1 |
| 01/12/20 | SEAHAWKS | 8 | 160 | 20.0 | 40t | 2 |
| 01/19/20 | at 49ers | 9 | 138 | 15.3 | 65 | 0 |

2020 GAME-BY-GAME REGULAR SEASON STATISTICS (PACKERS)

| | | | | REC | EIVING | | | | RUS | HING | | | | |
|--------|---------------|-----|-----|------|--------|------|--------|----------|------|------|----|----|-----|-------|
| DATE | OPPONENT | P/S | NO. | YDS. | AVG. | LG | TD | NO. | YDS. | AVG. | LG | TD | W/L | SCORE |
| 09/13 | at Vikings | S | 14 | 156 | 11.1 | 40 | 2 | 0 | 0 | 0.0 | 0 | 0 | W | 43-34 |
| 09/20 | Lions | S | 3 | 36 | 12.0 | 17 | 0 | 0 | 0 | 0.0 | 0 | 0 | W | 42-21 |
| 09/27 | at Saints | | | | | GAME | INACTI | VE/INJUR | Υ | | | | W | 37-30 |
| 10/05 | Falcons | | | | | GAME | INACTI | VE/INJUR | Υ | | | | W | 30-16 |
| 10/18 | at Buccaneers | S | 6 | 61 | 10.2 | 18 | 0 | 0 | 0 | 0.0 | 0 | 0 | L | 10-38 |
| 10/25 | at Texans | S | 13 | 196 | 15.1 | 45t | 2 | 0 | 0 | 0.0 | 0 | 0 | W | 35-20 |
| 2020 T | OTALS | 4-4 | 36 | 449 | 12.5 | 45t | 4 | 0 | 0 | 0.0 | 0 | 0 | 5-1 | |

2019 GAME-BY-GAME POSTSEASON STATISTICS (PACKERS)

| | | | | R | ECEIVING | | | | |
|--------|----------|-----|-----|------|----------|-----|----|-----|-------|
| DATE | OPPONENT | P/S | NO. | YDS. | AVG. | LG | TD | W/L | SCORE |
| 01/12 | Seahawks | S | 8 | 160 | 20.0 | 40t | 2 | W | 28-23 |
| 01/19 | at 49ers | S | 9 | 138 | 15.3 | 65 | 0 | L | 20-37 |
| 2019 T | OTALS | 2-2 | 17 | 298 | 17.5 | 65 | 2 | 1-1 | |

| | | | | KICKOFF | RETURI | VS | | | P | UNT RET | URNS | | | | |
|--------|---------------|-----|-----|---------|--------|-----|---------|----------|-------|---------|------|----|----|-----|-------|
| DATE | OPPONENT | P/S | RET | YDS | AVG | LG | TD | NO | FC | YDS | AVG | LG | TD | W/L | SCORE |
| 09/13 | at Vikings | S | 0 | 0 | 0.0 | 0 | 0 | 0 | 0 | 0 | 0.0 | 0 | 0 | W | 43-34 |
| 09/20 | Lions | S | 0 | 0 | 0.0 | 0 | 0 | 0 | 0 | 0 | 0.0 | 0 | 0 | W | 42-21 |
| 09/27 | at Saints | | | | | GAN | ME INAC | CTIVE/II | NJURY | | | | | W | 37-30 |
| 10/05 | Falcons | | | | | GAN | ME INAC | TIVE/II | NJURY | | | | | W | 30-16 |
| 10/18 | at Buccaneers | S | 0 | 0 | 0.0 | 0 | 0 | 0 | 0 | 0 | 0.0 | 0 | 0 | L | 10-38 |
| 10/25 | at Texans | S | 0 | 0 | 0.0 | 0 | 0 | 0 | 0 | 0 | 0.0 | 0 | 0 | W | 35-20 |
| 2020 T | OTALS | 4-4 | 0 | 0 | 0.0 | 0 | 0 | 0 | 0 | 0 | 0.0 | 0 | 0 | 5-1 | |

Ht: 6-4 | Wt: 304 | Born: July 24, 1995 | NFL Games Played/Started: 42/3 | Acquired: D3-17

AT A GLANCE ...

- » Has played in 35 regular-season games with three starts over the past three seasons (2018-20) while appearing in both 2019 postseason contests
- Played in all 16 games with one start in 2018, posting 26 tackles (17 solo), 11/2 sacks, six tackles for a loss, a forced fumble and three quarterback pressures.
- » Earned first-team All-Southeastern Conference honors from The Associated Press as a senior in 2016 after recording 44 tackles (26 solo), 8½ tackles for a loss, 4½ sacks, a forced fumble, two fumble recoveries (one for a TD) and an interception.
- Was named second-team All-America by AP, the American Football Coaches Association and CBS Sports in 2016. Also was a semifinalist for the Rotary Lombardi Award.
- » Earned third-team All-SEC honors from AP as a junior in 2015 after posting 44 tackles (16 solo), three tackles for a loss, two sacks and two forced fumbles.
- As a senior at Dooly County High (Vienna, Ga.), registered 127 tackles, 34 tackles for a loss and seven sacks as he helped lead his team to the Class A state title game.

2020 SEASON: Has played in five games, recording eight tackles (three solo) and one tackle for a loss...Was inactive (toe) for one contest...At Minnesota (Sept. 13): Inactive (toe)...Vs. Detroit contest...At Minnesota (Sept. 13): Inactive (toe)...Vs. Detroit (Sept. 20): Made his first game appearance of the season, recording one assisted tackle while playing 12 snaps on defense and eight snaps on special teams...At New Orleans (Sept. 27): Appeared on 11 defensive snaps and 13 special teams snaps, recording one assisted tackle on defense...Vs. Atlanta (Oct. 5): Played on 10 defensive snaps and eight special teams snaps, making one assisted tackle on defense...At Tampa Bay (Oct. 18): Placed the season. Like for tarkles (three solo) and a tackle for Recorded a season-high four tackles (three solo) and a tackle for a loss on 28 defensive snaps. Also played eight snaps on special teams. Late in the third quarter, blew past G Alex Cappa to meet RB LeSean McCoy in the backfield for a 3-yard loss...At Houston (Oct. 25): Appeared on 23 defensive plays, making one assisted tackle. Also appeared on 10 plays on special teams.

REGULAR SEASON COMPARISON: DEFENSIVE - MINNESOTA VIKINGS

| | | | | | | | | | TAC | KLES | | N | /IISC | |
|--------------------|-----|-------|-----|------|------|------|------|-----|-----|------|-----|----|-------|----|
| DATE OPP | W/L | GP/GS | TOT | SOLO | ASST | SACK | YDS. | INT | TFL | PD | QBH | TD | FF | FR |
| 11/25/18 GB @ MIN | L | Р | 3 | 3 | 0 | 0.0 | 0 | 0 | 1 | 0 | 0 | 0 | 0 | 0 |
| 9/15/19 GB vs. MIN | W | S | 1 | 1 | 0 | 0.0 | 0 | 0 | 0 | 0 | 0 | 0 | 0 | 0 |
| TOTALS | 1/1 | 2/1 | 4 | 4 | 0 | 0.0 | 0 | 0 | 1 | 0 | 0 | 0 | 0 | 0 |

| MON | TRAVIUS | S ADAMS' | NFL | RI | EG | UL | AR | SEA | so | N DI | EFEN | 1SI | VE S | TA | TIS | STI | cs | i | | | | | | | | |
|--------|---------|----------|-----|----|----|----|-----|------|-----|------|------|-----|------|-----|-----|-----|----|------|-----|----|---|----|----|----|----|----|
| | | | | | | | TA | CKLE | S | | | IN | TERC | ЕРТ | ION | S | 0. | . FU | МВ | | | ST | | | MI | SC |
| DATE | TEAM | GP | GS | TK | S | Α | TFL | YDS | SK | YDS | QBH | NO | YDS | LG | TD | PD | FF | FR | YDS | ΤK | S | Α | FF | FR | S | Α |
| 2017 | Packers | 7 | 0 | 5 | 1 | 4 | 0 | 0 | 0.0 | 0.0 | 1 | 0 | 0 | 0 | 0 | 0 | 0 | 0 | 0 | 0 | 0 | 0 | 0 | 0 | 0 | 0 |
| 2018 | Packers | 16 | 1 | 26 | 17 | 9 | 6 | 3 | 1.5 | 3.5 | 0 | 0 | 0 | 0 | 0 | 0 | 1 | 0 | 0 | 0 | 0 | 0 | 0 | 0 | 0 | 0 |
| 2019 | Packers | 14 | 2 | 19 | 14 | 5 | 0 | 0 | 0.0 | 0.0 | 2 | 0 | 0 | 0 | 0 | 3 | 0 | 1 | 0 | 0 | 0 | 0 | 0 | 0 | 0 | 0 |
| 2020 | Packers | 5 | 0 | 8 | 3 | 5 | 1 | 0 | 0.0 | 0.0 | 0 | 0 | 0 | 0 | 0 | 0 | 0 | 0 | 0 | 0 | 0 | 0 | 0 | 0 | 0 | 0 |
| NFL TO | OTALS | 42 | 3 | 58 | 35 | 23 | 7 | 3 | 1.5 | 3.5 | 3 | 0 | 0 | 0 | 0 | 3 | 1 | 1 | 0 | 0 | 0 | 0 | 0 | 0 | 0 | 0 |

| MON | TRAVIU | S ADAMS' I | NFL | . P | 05 | ŝТ | SEA | 102 | N DI | EFEI | VISIV | E S | TAT | rist | ГІС | S | | | | | | | | | | |
|--------|---------|------------|-----|-----|----|----|-----|------|------|------|-------|-----|------|------|-----|----|----|------|-----|----|---|----|----|----|----|----|
| | | | | | | | Т | ACKL | ES | | | IN | TERC | EPT | ION | S | 0. | . FU | MB | | | ST | | | MI | SC |
| DATE | TEAM | GP | GS | TK | S | Α | TFL | YDS | SK | YDS | QBH | NO | YDS | LG | TD | PD | FF | FR | YDS | TK | S | Α | FF | FR | S | Α |
| 2019 | Packers | 2 | 0 | 0 | 0 | 0 | 0 | 0 | 0.0 | 0.0 | 1 | 0 | 0 | 0 | 0 | 0 | 0 | 0 | 0 | 0 | 0 | 0 | 0 | 0 | 0 | 0 |
| NFL TO | DTALS | 2 | 0 | 0 | 0 | 0 | 0 | 0 | 0.0 | 0.0 | 1 | 0 | 0 | 0 | 0 | 0 | 0 | 0 | 0 | 0 | 0 | 0 | 0 | 0 | 0 | 0 |

SINGLE-GAME HIGHS: DEFENSIVE

Total Tackles 7 vs. Detroit Lions, Dec 30, 2018 5 at Los Angeles Chargers, Nov 03, 2019 Sacks 1.0 vs. Miami Dolphins, Nov 11, 2018 0.5 at Chicago Bears, Dec 16, 2018 Passes Defensed 1 vs. Carolina Panthers, Nov 10, 2019

1 at Kansas City Chiefs, Oct 27, 2019

...1 more at 1.

Forced Fumbles 1 at Chicago Bears, Dec 16, 2018 **Fumble Recoveries** 1 vs. Carolina Panthers, Nov 10, 2019 Tackles For Loss 2 at New York Jets, Dec 23, 2018

2 at Chicago Bears, Dec 16, 2018

2020 GREEN BAY PACKERS

| | | | | | T | ACKI | .ES | | | IN. | TERCI | PT | ION | S | 0. | FUI | ИΒ | | S 1 | | | MIS | C | | |
|--------|---------------|-----|------|-----|-----|------|-----|-----|-----|-----|-------|-----|------|-----|----|------|-----|----|------------|------|---|-----|---|-----|-------|
| DATE | OPPONENT | P/S | TK : | S A | SK | YDS | TFL | YDS | QBH | NO | YDS | LG | TD | PD | FF | FR \ | YDS | TK | S A | FF F | R | S | Α | W/L | SCORE |
| 09/13 | at Vikings | | | | | | | | G, | ٩ME | INAC | TIV | E/IN | IJŪ | RY | | | | | | | | | W | 43-34 |
| 09/20 | Lions | Р | 1 (| 0 1 | 0.0 | 0.0 | 0 | 0 | 0 | 0 | 0 | 0 | 0 | 0 | 0 | 0 | 0 | 0 | 0 0 | 0 | 0 | 0 | 0 | W | 42-21 |
| 09/27 | at Saints | Р | 1 (| 0 1 | 0.0 | 0.0 | 0 | 0 | 0 | 0 | 0 | 0 | 0 | 0 | 0 | 0 | 0 | 0 | 0 0 | 0 | 0 | 0 | 0 | W | 37-30 |
| 10/05 | Falcons | Р | 1 (| 0 1 | 0.0 | 0.0 | 0 | 0 | 0 | 0 | 0 | 0 | 0 | 0 | 0 | 0 | 0 | 0 | 0 0 | 0 | 0 | 0 | 0 | W | 30-16 |
| 10/18 | at Buccaneers | Р | 4 : | 3 1 | 0.0 | 0.0 | 1 | 0 | 0 | 0 | 0 | 0 | 0 | 0 | 0 | 0 | 0 | 0 | 0 0 | 0 | 0 | 0 | 0 | L | 10-38 |
| 10/25 | at Texans | Р | 1 (| 0 1 | 0.0 | 0.0 | 0 | 0 | 0 | 0 | 0 | 0 | 0 | 0 | 0 | 0 | 0 | 0 | 0 0 | 0 | 0 | 0 | 0 | W | 35-20 |
| 2020 T | OTALS | 5-0 | 8 | 3 5 | 0.0 | 0.0 | 1 | 0 | 0 | 0 | 0 | 0 | 0 | 0 | 0 | 0 | 0 | 0 | 0 0 | 0 | 0 | 0 | 0 | 5-1 | |

Ht: 5-10 | Wt: 196 | Born: February 9, 1997 | NFL Games Played/Started: 35/33 | Acquired: D1-18

AT A GLANCE ...

- » One of nine cornerbacks in the NFL with a sack and an interception so far in the 2020 season (stathead.com).
- » Registered a safety at Minnesota in Week 1 this season, becoming the first Packers DB with a safety since Doug Hart in the 1971 season opener at the New York Giants.
- » Named a Pro Bowl alternate after starting all 16 games and leading the team with a career-high 23 passes defensed in 2019. Also started both postseason contests and ranked No. 2 on the team with 13 tackles (10 solo).
- Was named to the PFWA's All-Rookie team after leading Green Bay with 15 passes defensed in 2018. Became just the second Packers CB to be honored since 1974 (CB Casey Hayward, 2012).
 Appeared in 13 games with 11 starts as a rookie and ranked No. 2
- » Appeared in 13 games with 11 starts as a rookie and ranked No. 3 on the team with 76 tackles (61 solo) while adding a half-sack, three tackles for a loss, an interception and a QB pressure.
- » In Week 8 at the Los Angeles Rams, finished with five passes defensed, the most by a Green Bay defender during the 2018 season.
- » Earned second-team All-Atlantic Coast Conference recognition as a sophomore in 2016 after posting a team-high five interceptions (tied for No. 11 in the country) along with a career-best 39 tackles (31 solo) and 14 passes defensed.
- » Posted a 9.9-yard average on 44 punt returns during his collegiate career, highlighted by a 10.5-yard average on 20 returns as a sophomore in 2016 that included a 69-yard touchdown return vs. Florida State (Sept. 17).

2020 SEASON: Started all six games and is tied for the team lead in interceptions (one) and passes defensed (three), and is tied for No. 3 on the team in tackles for a loss (two). At Minnesota (Sept. 13): Posted five tackles (four solo, tied for No. 2 on the

team), a tackle for a loss, a QB hit, a pass defensed, an interception and a sack for a safety. With Minnesota on their own 4-yard line early in the second quarter, bilized off the left side and went untouched to sack QB Kirk Cousins for a safety. Became the first Packers DB with a safety since Doug Hart in the 1971 season opener at the New York Giants. According to Sportradar, Alexander and Hart (1971) are the only Packers to register an interception and safety in the same game, dating back to 1948. With :34 seconds left in the first half, picked off Cousins on a deep pass down the right side intended for WR Adam Thielen, giving GB the ball at the MIN 41-yard line. Two plays later, the Packers scored on a 45-yard pass from QB Aaron Rodgers to WR Marquez Valdes-Scantling to take a 22-7 lead. Became the fifth NFL player to record a sack, interception and a safety in a single game since 2000, joining Rocky Boiman (Week 4, 2003), Calais Campbell (Week 5, 2016), James Harrison (Week 11, 2008) and Adalius Thomas (Week 2, 2006)...Vs. Detroit (Sept. 20): Finished tied for No. 2 on the team with four tackles (three solo)...At New Orleans (Sept. 27): Played all 61 defensive snaps, recording three solo tackles, a tackle for a loss and a pass defensed. Early in the second quarter, tackled RB Alvin Kamara for a loss of 2 yards to force a third-and-10 the Saints didn't convert, forcing a punt. According to NFL Next Gen Stats, he played 38 coverage snaps and allowed just one reception on two targets as the nearest defender...Vs. Atlanta (Oct. 5): Tiel for No. 4 on the team with season high six tackles (four solo). Shadowed WR Calvin Ridley on 23 of his 27 routes and did not allow a catch (NFL Next Gen Stats)... At Tampa Bay (Oct. 18): Played in 60 of the possible 65 defensive snaps and recorded two solo tackles. According to NFL Next Gen Stats, he shadowed WR Mike Evans on 19 of his 24 routes (79%) and was only targeted once (0 receptions). Stopped RB Ronald Jones in the flat for a 2-yard reception to force a third-and-six i

REGULAR SEASON COMPARISON: DEFENSIVE - MINNESOTA VIKINGS

| | | | | | | | | | TACI | KLES | | N | /IISC | |
|--------------------|-------|-------|-----|------|------|------|------|-----|------|------|-----|----|-------|----|
| DATE OPP | W/L/T | GP/GS | TOT | SOLO | ASST | SACK | YDS. | INT | TFL | PD | QBH | TD | FF | FR |
| 9/16/18 GB vs. MIN | T | Р | 10 | 7 | 3 | 0.5 | 3 | 0 | 1 | 0 | 1 | 0 | 0 | 0 |
| 11/25/18 GB @ MIN | L | S | 8 | 6 | 2 | 0.0 | 0 | 0 | 1 | 1 | 0 | 0 | 0 | 0 |
| 9/15/19 GB vs. MIN | W | S | 5 | 3 | 2 | 0.0 | 0 | 0 | 0 | 4 | 0 | 0 | 0 | 0 |
| 12/23/19 GB @ MIN | W | S | 2 | 2 | 0 | 0.0 | 0 | 0 | 0 | 1 | 0 | 0 | 0 | 0 |
| 9/13/20 GB @ MIN | W | S | 5 | 4 | 1 | 1.0 | 4 | 1 | 1 | 1 | 1 | 0 | 0 | 0 |
| TOTALS | 3/1/1 | 5/4 | 30 | 22 | 8 | 1.5 | 7 | 1 | 3 | 7 | 2 | 0 | 0 | 0 |

| JAIR | E ALEXA | ANDER'S NF | L R | REG | UL | AR | SE | ASO | N I | DEFI | ENS | VE | ST | ATI | ST | ICS | 5 | | | | | | | | | |
|--------|---------|------------|------|-----|-----|----|-----|------|-----|------|-----|----|------|-----|-----|-----|----|----|-----|----|---|----|----|----|----|----|
| | | | | | | | TAC | KLES | | | | IN | TERC | EPT | ION | S | 0. | FU | MB | | | ST | | | MI | SC |
| DATE | TEAM | GP | GS | TK | S | Α | TFL | YDS | SK | YDS | QBH | NO | YDS | LG | TD | PD | FF | FR | YDS | ΤK | S | Α | FF | FR | S | Α |
| 2018 | Packers | 13 | 11 | 76 | 61 | 15 | 3 | 27 | 0.5 | 3.0 | 1 | 1 | 27 | 27 | 0 | 15 | 0 | 0 | 0 | 2 | 2 | 0 | 0 | 2 | 0 | 0 |
| 2019 | Packers | 16 | 16 | 63 | 41 | 22 | 2 | 4 | 0.0 | 0.0 | 0 | 2 | 37 | 37 | 0 | 23 | 1 | 1 | 0 | 0 | 0 | 0 | 0 | 0 | 0 | 0 |
| 2020 | Packers | 6 | 6 | 20 | 16 | 4 | 2 | 6 | 1.0 | 4.0 | 1 | 1 | -4 | 0 | 0 | 3 | 0 | 0 | 0 | 0 | 0 | 0 | 0 | 0 | 0 | 0 |
| NFL TO | OTALS | 35 | 33 1 | 159 | 118 | 41 | 7 | 37 | 1.5 | 7.0 | 2 | 4 | 60 | 37 | 0 | 41 | 1 | 1 | 0 | 2 | 2 | 0 | 0 | 2 | 0 | 0 |

| JAIR | E ALEX | ANDER'S N | FL P | os [.] | TS | EAS | ON I | DEF | ENS | IVE | ST | ATIS | TI | cs | | | | | | | | | | | |
|-------|---------|-----------|------|-----------------|-----|-----|-------|-----|-----|-----|----|------|-----|-----|----|----|----|-----|----|---|----|----|----|----|----|
| | | | | | | T | ACKLE | ES | | | IN | TERC | EPT | ION | S | 0. | FU | MB | | | ST | | | MI | SC |
| DATE | TEAM | GP | GS 1 | K | s A | TFL | YDS | SK | YDS | QBH | NO | YDS | LG | TD | PD | FF | FR | YDS | TK | S | Α | FF | FR | S | Α |
| 2019 | Packers | 2 | 2 1 | 3 1 | 0 3 | 0 | 0 | 0.0 | 0.0 | 0 | 0 | 0 | 0 | 0 | 1 | 0 | 0 | 0 | 0 | 0 | 0 | 0 | 0 | 0 | 0 |
| NFL T | OTALS | 2 | 2 1 | 3 1 | 0 3 | 0 | 0 | 0.0 | 0.0 | 0 | 0 | 0 | 0 | 0 | 1 | 0 | 0 | 0 | 0 | 0 | 0 | 0 | 0 | 0 | 0 |

SINGLE-GAME HIGHS: DEFENSIVE

Total Tackles 12 vs. Atlanta Falcons, Dec 09, 2018

10 vs. Minnesota Vikings, Sep 16, 2018 1.0 at Minnesota Vikings, Sep 13, 2020

Sacks 0.5 vs. Minnesota Vikings, Sep 16, 2018 5 at Los Angeles Rams, Oct 28, 2018 Passes Defensed

4 vs. Minnesota Vikings, Sep 15, 2019 1 vs. Denver Broncos, Sep 22, 2019 Forced Fumbles 1 vs. Denver Broncos, Sep 22, 2019 **Fumble Recoveries** Tackles For Loss 1 at New Orleans Saints, Sep 27, 2020

1 at Minnesota Vikings, Sep 13, 2020

...5 more at 1.

Interceptions 1 at Minnesota Vikings, Sep 13, 2020 1 vs. Chicago Bears, Dec 15, 2019

...2 more at 1.

37 at Dallas Cowboys, Oct 06, 2019 27 vs. Buffalo Bills, Sep 30, 2018 Interception Return Yards

1 at Minnesota Vikings, Sep 13, 2020 Special Teams Tackles 1 at Washington, Sep 23, 2018

1 vs. Minnesota Vikings, Sep 16, 2018 Special Teams Fumble Recoveries 2 vs. Atlanta Falcons, Dec 09, 2018

| | | | | | T/ | ACKL | ES | | | INT | ERC | EPT | ION | S | 0. | FUMB | | | S | Г | | MIS | C | | |
|--------|---------------|-----|----|------|-----|------|-----|-----|-----|-----|-----|-----|------|----|----|-------|---|----|-----|------|---|-----|---|-----|-------|
| DATE | OPPONENT | P/S | TK | S A | SK | YDS | TFL | YDS | QBH | NO | YDS | LG | TD I | PD | FF | FR YD | S | TK | S A | FF F | R | S | Α | W/L | SCORE |
| 09/13 | at Vikings | S | 5 | 4 1 | 1.0 | 4.0 | 1 | 4 | 1 | 1 | -4 | -4 | 0 | 1 | 0 | 0 | 0 | 0 | 0 0 | 0 | 0 | 0 | 0 | W | 43-34 |
| 09/20 | Lions | S | 4 | 3 1 | 0.0 | 0.0 | 0 | 0 | 0 | 0 | 0 | 0 | 0 | 0 | 0 | 0 | 0 | 0 | 0 0 | 0 | 0 | 0 | 0 | W | 42-21 |
| 09/27 | at Saints | S | 3 | 3 0 | 0.0 | 0.0 | 1 | 2 | 0 | 0 | 0 | 0 | 0 | 1 | 0 | 0 | 0 | 0 | 0 0 | 0 | 0 | 0 | 0 | W | 37-30 |
| 10/05 | Falcons | S | 6 | 4 2 | 0.0 | 0.0 | 0 | 0 | 0 | 0 | 0 | 0 | 0 | 0 | 0 | 0 | 0 | 0 | 0 0 | 0 | 0 | 0 | 0 | W | 30-16 |
| 10/18 | at Buccaneers | S | 2 | 2 0 | 0.0 | 0.0 | 0 | 0 | 0 | 0 | 0 | 0 | 0 | 0 | 0 | 0 | 0 | 0 | 0 0 | 0 | 0 | 0 | 0 | L | 10-38 |
| 10/25 | at Texans | S | 0 | 0 0 | 0.0 | 0.0 | 0 | 0 | 0 | 0 | 0 | 0 | 0 | 1 | 0 | 0 | 0 | 0 | 0 0 | 0 | 0 | 0 | 0 | W | 35-20 |
| 2020 T | OTALS | 6-6 | 20 | 16 4 | 1.0 | 4.0 | 2 | 6 | 1 | 1 | -4 | -4 | 0 | 3 | 0 | 0 | 0 | 0 | 0 0 | 0 | 0 | 0 | 0 | 5-1 | |

Ht: 6-0 | Wt: 214 | Born: April 29, 1993 | NFL Games Played/Started: 82/78 | Acquired: UFA-19 [CHI]

AT A GLANCE ...

- » Named an alternate for the Pro Bowl after starting all 16 games and finishing No. 3 on the team with 87 tackles (64 solo) in his first season with the Packers. Also started both postseason contests.
- » Played in 60 games with 56 starts for the Chicago Bears over four seasons (2015-18), recording 305 tackles (244 solo), 17 passes defensed, three interceptions, three forced fumbles, three fumble recoveries, 13 tackles for a loss, two sacks and seven tackles on special trans.
- » Started all 16 games for a Chicago defense that finished No. 1 in the NFL in 2018 in points allowed per game (17.7), yards per play (4.78), takeaways (36) and interceptions (27). Set career highs in passes defensed (eight) and interceptions (two).
- » Appeared in one postseason contest for the Bears, recording six
- tackles (five solo), two passes defensed and an interception.

 Named to PPWA's All-Rookie team in 2015 after he became the first
 Bears rookie to lead the team in tackles (based on coaches' review)
 since LB Brian Urlacher in 2000.
- » In 49 career games (38 starts) at Penn State, the three-time All-Big Ten honorable mention safety notched 149 tackles, seven interceptions, 19 pass breakups, three sacks and nine tackles for a loss.

2020 SEASON: Started all six games and is No. 4 on the team with 23 tackles (16 solo), a sack, two QB hits and a pass defensed...At Minnesota (Sept. 13): Posted two tackles (one solo) and joined LB Christian Kirksey as the only Packers to play all 52 defensive snaps...Vs. Detroit (Sept. 20): Saw action on 54 of a possible 59 defensive snaps and recorded two tackles (one solo)...At New Orleans (Sept. 27): Played all 61 snaps and finished No. 4 on the team with five tackles (four solo)...Vs. Atlanta (Oct. 5): Registered four tackles (all solo), a OB hit and a pass defensed while playing all 70 defensive snaps. With GB up 14 points with under four minutes to play in the game, broke up a pass in the end zone to WR Calvin Ridley on fourth and 10... At Tampa Bay (Oct. 18): Played every defensive snap (65), recording three tackles (all assisted)...At Houston (Oct. 25): Saw action on every defensive snap (66) for the fifth time this season and tied for the team lead with five solo tackles as part of a six-ackle day while also recording a sack, a tackle for a loss, a OB hit and a fumble recovery. On the first play of the fourth quarter, sacked QB Deshaun Watson for a loss of 12 yards on third-and-three to force a field goal. With under two minutes to play, recovered a fumble at the GB 32-yard line that was forced by S Henry Black. Was the first Packers DB with a sack and a fumble recovery in a game since S Ha Ha Clinton-Dix at Seattle in Week 1 of the 2014 season.

REGULAR SEASON COMPARISON: DEFENSIVE - MINNESOTA VIKINGS

| | | | | | | | | | TAC | KLES | | ľ | MISC | |
|--------------------|-----|-------|-----|------|------|------|------|-----|-----|------|-----|----|------|----|
| DATE OPP | W/L | GP/GS | TOT | SOLO | ASST | SACK | YDS. | INT | TFL | PD | QBH | TD | FF | FR |
| 9/15/19 GB vs. MIN | W | S | 4 | 4 | 0 | 0.0 | 0 | 0 | 2 | 0 | 0 | 0 | 0 | 0 |
| 12/23/19 GB @ MIN | W | S | 1 | 1 | 0 | 0.0 | 0 | 0 | 0 | 0 | 0 | 0 | 0 | 0 |
| 9/13/20 GB @ MIN | W | S | 3 | 2 | 1 | 0.0 | 0 | 0 | 0 | 0 | 0 | 0 | 0 | 0 |
| TOTALS | 3/0 | 3/3 | 8 | 7 | 1 | 0.0 | 0 | 0 | 2 | 0 | 0 | 0 | 0 | 0 |

| ADR | IAN AMO | OS' NFL REG | UL | .AR | SE | AS | ON | DEF | EN | ISIVI | E ST | ΑT | IST | ıcs | | | | | | | | | | | |
|-------|---------|-------------|----|-----|-----|----|-----|-------|-----|-------|------|----|------|-----|-----|----|----|----|-----|------|-----|----|----|----|----|
| | | | | | | | TAC | CKLES | 3 | | | IN | TERC | EPT | ION | S | 0. | FU | MB | | S | | | MI | SC |
| DATE | TEAM | GP | GS | TK | S | Α | TFL | YDS | SK | YDS | QBH | NO | YDS | LG | TD | PD | FF | FR | YDS | TK S | A | FF | FR | S | Α |
| 2015 | Bears | 16 | 16 | 108 | 78 | 30 | 2 | 8 | 1.0 | 7.0 | 1 | 0 | 0 | 0 | 0 | 2 | 0 | 0 | 0 | 0 (| 0 | 0 | 0 | 0 | 0 |
| 2016 | Bears | 15 | 14 | 60 | 50 | 10 | 3 | 8 | 0.0 | 0.0 | 0 | 0 | 0 | 0 | 0 | 5 | 1 | 1 | 21 | 3 3 | 0 | 0 | 0 | 0 | 0 |
| 2017 | Bears | 13 | 10 | 66 | 59 | 7 | 6 | 11 | 0.0 | 0.0 | 0 | 1 | 90 | 90t | 1 | 3 | 2 | 1 | 4 | 2 2 | 0 | 0 | 0 | 0 | 0 |
| 2018 | Bears | 16 | 16 | 71 | 57 | 14 | 2 | 4 | 1.0 | 2.0 | 1 | 2 | 27 | 26 | 0 | 9 | 0 | 1 | 15 | 1 | 0 | 0 | 0 | 0 | 0 |
| 2019 | Packers | 16 | 16 | 87 | 64 | 23 | 6 | 8 | 1.0 | 4.0 | 1 | 2 | 12 | 9 | 0 | 8 | 0 | 0 | 0 | 3 3 | 0 | 0 | 0 | 0 | 0 |
| 2020 | Packers | 6 | 6 | 23 | 16 | 7 | 1 | 12 | 1.0 | 12.0 | 2 | 0 | 0 | 0 | 0 | 1 | 0 | 1 | 0 | 0 (| 0 0 | 0 | 0 | 0 | 0 |
| NFL T | OTALS | 82 | 78 | 415 | 324 | 91 | 20 | 51 | 4.0 | 25.0 | 5 | 5 | 129 | 90t | 1 | 28 | 3 | 4 | 40 | 9 9 | 0 | 0 | 0 | 0 | 0 |

ADRIAN AMOS' NFL POSTSEASON DEFENSIVE STATISTICS YDS TK S A FF DATE **TEAM** TK S A TFL YDS SK YDS QBH NO YDS LG TD PD FF FR 2018 1 1 6 5 1 0 0.0 0.0 0 0 0 0 2 0 0 0 0 0 0 0 0 0 0 Bears 2 6 3 3 0 0.0 0 0 0 0 0 0 0 0 0 0 0 0 0 0 2019 Packers 2 0.0 0 1 3 3 12 8 4 0 0.0 0.0 0 0 0 0 3 0 0 0 0 0 0 0 0 NEL TOTALS

SINGLE-GAME HIGHS: DEFENSIVE

Total Tackles 11 at Minnesota Vikings, Dec 31, 2017 11 vs. Detroit Lions, Oct 02, 2016

...1 more at 11. 1.0 at Houston Texans. Oct 25, 2020 Sacks

1.0 vs. Washington, Dec 08, 2019 ...2 more at 1.0.

Passes Defensed 3 at Buffalo Bills, Nov 04, 2018 2 vs. Washington, Dec 08, 2019

...2 more at 2. Forced Fumbles

1 at Philadelphia Eagles, Nov 26, 2017 1 at New Orleans Saints, Oct 29, 2017

...1 more at 1.

1 at Houston Texans, Oct 25, 2020 Fumble Recoveries

1 vs. Detroit Lions, Nov 11, 2018

...2 more at 1.

2 vs. Minnesota Vikings, Sep 15, 2019 Tackles For Loss

2 at Minnesota Vikings, Dec 31, 2017

...1 more at 2. 1 vs. Washington, Dec 08, 2019 Interceptions

1 at Chicago Bears, Sep 05, 2019 ...3 more at 1.

Interception Return Yards 90 at Baltimore Ravens, Oct 15, 2017 26 vs. Minnesota Vikings, Nov 18, 2018 Special Teams Tackles

2 at Chicago Bears, Sep 05, 2019 1 vs. Minnesota Vikings, Sep 15, 2019

...6 more at 1.

| | | | | | 1 | ACKL | ES | | | IN | TERC | EPT | IONS | S | 0. | FUMB | | 5 | T | | M | SC | | |
|--------|---------------|-----|----|------|-----|------|-----|-----|-----|----|------|-----|------|---|----|-------------|---|-------|------|------|---|----|-----|-------|
| DATE | OPPONENT | P/S | TK | S A | SK | YDS | TFL | YDS | QBH | NO | YDS | LG | TD P | ď | FF | FR YDS | Т | K S A | A FI | F FR | S | Α | W/L | SCORE |
| 09/13 | at Vikings | S | 3 | 2 1 | 0.0 | 0.0 | 0 | 0 | 0 | 0 | 0 | 0 | 0 | 0 | 0 | 0 (|) | 000 |) (| 0 0 | (| 0 | W | 43-34 |
| 09/20 | Lions | S | 2 | 1 1 | 0.0 | 0.0 | 0 | 0 | 0 | 0 | 0 | 0 | 0 | 0 | 0 | 0 (|) | 0 0 0 |) (| 0 0 | (| 0 | W | 42-21 |
| 09/27 | at Saints | S | 5 | 4 1 | 0.0 | 0.0 | 0 | 0 | 0 | 0 | 0 | 0 | 0 | 0 | 0 | 0 (|) | 000 |) (| 0 0 | (| 0 | W | 37-30 |
| 10/05 | Falcons | S | 4 | 4 (| 0.0 | 0.0 | 0 | 0 | 1 | 0 | 0 | 0 | 0 | 1 | 0 | 0 (|) | 0 0 0 |) (| 0 0 | (| 0 | W | 30-16 |
| 10/18 | at Buccaneers | S | 3 | 0 3 | 0.0 | 0.0 | 0 | 0 | 0 | 0 | 0 | 0 | 0 | 0 | 0 | 0 (|) | 0 0 0 |) (| 0 0 | (| 0 | L | 10-38 |
| 10/25 | at Texans | S | 6 | 5 1 | 1.0 | 12.0 | 1 | 12 | 1 | 0 | 0 | 0 | 0 | 0 | 0 | 1 (|) | 000 |) (| 0 0 | (| 0 | W | 35-20 |
| 2020 T | OTALS | 6-6 | 23 | 16 7 | 1.0 | 12.0 | 1 | 12 | 2 | 0 | 0 | 0 | 0 | 1 | 0 | 1 (|) | 000 |) (| 0 0 | 0 | 0 | 5-1 | |

Ht; 6-4 | Wt; 310 | Born; September 30, 1991 | NFL Games Played/Started; 111/111 | Acquired; D4a-13

AT A GLANCE ...

- » Last name is pronounced bock-tee-R-ee.
- Earned second-team All-Pro honors from The Associated Press in 2019, joining Chiefs T Mitchell Schwartz as the only tackles in the league to earn AP All-Pro honors each of the last four seasons
- Became just the second Green Bay tackle in team history (Forrest Gregg, 1962-67) to earn AP All-Pro recognition in four-plus consecutive seasons.
- Was selected to his second career Pro Bowl last season (also
- 2016), his first as an original selection. Earned first-team AP All-Pro honors in 2018, the first Packers offensive tackle to earn first-team recognition since Gregg in 1967.
- » Has started all 112 regular-season games he has appeared in at LT since entering the league in 2013. Opened all 16 regular-season games in five of his first seven seasons in the NFL
- In 2013, became the first rookie to start every game at LT for Green Bay since the league went to a 16-game schedule in 1978
- Earned second-team All-Pacific-12 honors from the conference's coaches each of his last two seasons (sophomore and junior) at Colorado

2020 SEASON: Has started all five games he has played in at LT and has helped the Packers rank No. 1 in the NFL in giveaways (two), No. 2 in scoring (32.8 ppg) and time of possession (WO), No. 2 in Scotning (32-6 phg) and thile of possession (32-58), ited for No. 2 in sacks allowed (eight), No. 4 in yards per play (6.17), No. 8 in total offense (393.7 ypg), No. 10 in rushing offense (132.2 ypg) and No. 9 in yards per carry (4.75)...At Minnesota (Sept. 13): Started at LT and played all 78 snaps,

helping the Packers register their first zero-sack game against the Vikings since Oct. 24, 2010, and their first game in franchise VIKINGS SINCE UCT. 24, 2010, and their first game in franchise history with 40-plus points, 500-plus yards, 30-plus first downs and no turnovers. Blocked for QB Aaron Rodgers as he connected on 32 of 44 passes for 364 yards and four TDs with no INTs for a 127.5 rating... Vs. Detroit (Sept. 20): Started at LT and played 68 of 73 snaps, resting the final series with the Packers leading, 42-21. Helped clear holes for RB Aaron Jones' career-high 188 rushing yards and two TDs on 18 carries (9.3 avg.) as Jones finished with a career-best 236 yards from scrimmage, the third minster with a career-best 250 yards from scriminage, the timo most in a game in franchise history. Part of an offense that racked up 259 yards rushing on 35 attempts (7.4 avg.), the top yardage total by Green Bay since Dec. 28, 2003, vs. Denver (262 yards on 34 carries). Also was part of a line that allowed just one sack of Rodgers on the afternoon...At New Orleans (Sept. 27): Started at LT and played all 62 snaps as the line allowed just one sack on the evening and protected Rodgers as he connected on 21 of 32 passes for 283 yards and three TDs for a 124.9 rating...**Vs. Atlanta (Oct. 5):** Started at LT and played all 63 snaps, helping Arrania (Uct. 9). Statiety at L. and played an ob-Snaps, neiphing protect Rodgers as he was sacked just once on the evening and completed 27 of 33 passes for 327 yards and four TDs with no INTs for a 147.5 rating...At Tampa Bay (Oct. 18): Started at LT and played the first 40 offensive snaps before departing the game due to a chest injury he sustained on Green Bay's opening offensive play from scrimmage in the third quarter...At Houston (Det. 25): Was inactive due to a cheet injury. (Oct. 25): Was inactive due to a chest injury, snapping a streak of 48 consecutive regular-season games played dating back to 2017.

| DAVI | D BAKH | TIARI'S N | IFL RI | EGULAR SEASON STATISTICS |
|--------|---------|-----------|--------|--------------------------|
| DATE | TEAM | GP | GS | |
| 2013 | Packers | 16 | 16 | |
| 2014 | Packers | 16 | 16 | |
| 2015 | Packers | 14 | 14 | |
| 2016 | Packers | 16 | 16 | |
| 2017 | Packers | 12 | 12 | |
| 2018 | Packers | 16 | 16 | |
| 2019 | Packers | 16 | 16 | |
| 2020 | Packers | 5 | 5 | |
| NFL TO | OTALS | 111 | 111 | |

| DAVI | D BAKHTI | ARI'S N | FL POS | STSEASON STATISTICS |
|--------|----------|---------|--------|---------------------|
| DATE | TEAM | GP | GS | |
| 2013 | Packers | 1 | 1 | |
| 2014 | Packers | 2 | 2 | |
| 2015 | Packers | 1 | 1 | |
| 2016 | Packers | 3 | 3 | |
| 2019 | Packers | 2 | 2 | |
| NFL TO | OTALS | 9 | 9 | |

Ht: 6-2 | Wt: 229 | Born: April 2, 1998 | NFL Games Played/Started: 6/5 | Acquired: FA-20

AT A GLANCE ...

- » Through Week 7, ranks No. 1 among NFL undrafted rookies with a team-high 41 total tackles (22 solo) and is tied for No. 1 with three tackles for a loss
- Became the first undrafted rookie LB to start a Week 1 contest for the Packers since the 1970 NFL/AFL merger, doing so at Minnesota (Sept. 13, 2020).
- » Played in 43 games with 31 starts in his four seasons at UCLA, recording 212 tackles (139 solo), 21 tackles for a loss, five sacks, a forced fumble, two interceptions and 15 passes defensed.
- Started all 11 games he played in as a senior in 2019 and recorded 74 tackles (49 solo), 10 tackles for a loss (matched his career high), a career-best four sacks, a forced fumble, an INT and a career-high eight passes defensed.
- Was presented the Kenneth S. Washington Most Outstanding Senior Award at UCLA's team banquet following the 2019 season. » Attended Liberty High School in Bakersfield, Calif., where he was a

teammate of Packers QB Jordan Love. Was named to the PrepStar Dream Team and was selected to the Tacoma News-Tribune's Western 100 as a senior.

tackles (22 solo) and is tied for No. 1 with three tackles for a loss (league stats)... Also ranks No. 1 on the team in total tackles and No. 2 in tackles for a loss... At Minnesota (Sept. 13): Started and appeared on 15 snaps on defense and eight snaps on special teams, becoming the first undrafted rookie LB to start a Week 1 contest for the Packers since the 1970 NFL/AFL merger. Finished contest for the Packers since the 1970 NFLAFL merger. Finished the game with six tackles (four solo) and two tackles for a loss while also notching one special teams tackle. Midway through the third quarter, corralled RB Dalvin Cook for a 2-yard loss on a screen pass. ... Vs. Detroit (Sept. 20): Played on 15 snaps on defense, finishing with three tackles (one solo). Also played 11 snaps on special teams. ... At New Orleans (Sept. 27): Started and inished with eight tackles (three solo) on 17 defensive snaps and one special teams tackle on 16 special teams snaps... Vs. Atlanta (Det. 5): Started and appeared on 38 defensive scaps making six Oct. 5): Started and appeared on 38 defensive snaps, making six tackles (four solo). Also appeared on four snaps on special teams... At Tampa Bay (Oct. 18): Started and led the team with a career-high 10 tackles (seven solo) on 57 defensive snaps while also playing 14 snaps on special teams...At Houston (Oct. 25): Started and made a team-leading eight tackles (four solo), a sack, a tackle for a loss and a quarterback hit before exiting the game with a shoulder injury sustained on the first play of the second half. Late in the second quarter, tracked down a scrambling QB Deshaun Watson for a 5-yard sack, the first of his NFL career, to 2020 SEASON: Has appeared in all six games with five starts and force a third-and-long.

currently ranks No. 1 among NFL undrafted rookies with 41 total

REGULAR SEASON COMPARISON: DEFENSIVE - MINNESOTA VIKINGS

| | | | | | | | | | TAC | KLES | | I | MISC | |
|------------------|-----|-------|-----|------|------|------|------|-----|-----|------|-----|----|------|----|
| DATE OPP | W/L | GP/GS | TOT | SOLO | ASST | SACK | YDS. | INT | TFL | PD | QBH | TD | FF | FR |
| 9/13/20 GB @ MIN | W | S | 6 | 4 | 2 | 0.0 | 0 | 0 | 2 | 0 | 0 | 0 | 0 | 0 |
| TOTALS | 1/0 | 1/1 | 6 | 4 | 2 | 0.0 | 0 | 0 | 2 | 0 | 0 | 0 | 0 | 0 |

| KRY | BARNE | S' NFL RE | GUL | AR : | SEA | ASO | N DI | EFE | NSI | VE S | TA | TIST | ГІС | s | | | | | | | | | | | |
|--------|---------|-----------|------|------|-----|-----|------|-----|-----|------|----|------|-----|-----|----|----|----|-----|----|---|----|----|----|-----|----|
| | | | | | | TA | CKLE | S | | | IN | TERC | EPT | ION | S | 0. | FU | MB | | | ST | | | MIS | SC |
| DATE | TEAM | GP | GS T | KS | Α | TFL | YDS | SK | YDS | QBH | NO | YDS | LG | TD | PD | FF | FR | YDS | ΤK | S | Α | FF | FR | S | Α |
| 2020 | Packers | 6 | 5 4 | 1 23 | 18 | 3 | 8 | 1.0 | 5.0 | 1 | 0 | 0 | 0 | 0 | 0 | 0 | 0 | 0 | 2 | 2 | 0 | 0 | 0 | 0 | 0 |
| NFL TO | OTALS | 6 | 5 4 | 1 23 | 18 | 3 | 8 | 1.0 | 5.0 | 1 | 0 | 0 | 0 | 0 | 0 | 0 | 0 | 0 | 2 | 2 | 0 | 0 | 0 | 0 | 0 |

SINGLE-GAME HIGHS: DEFENSIVE

Total Tackles 10 at Tampa Bay Buccaneers, Oct 18, 2020 8 at Houston Texans, Oct 25, 2020

.1 more at 8.

Sacke 1.0 at Houston Texans, Oct 25, 2020 **Tackles For Loss** 2 at Minnesota Vikings, Sep 13, 2020

1 at Houston Texans, Oct 25, 2020 **Special Teams Tackles** 1 at New Orleans Saints, Sep 27, 2020

1 at Minnesota Vikings, Sep 13, 2020

| | | | | | | ACK | LES | | | IN | TERC | EPT | ION | S | 0. | FUMB | | 8 | T | | MIS | C | | |
|--------|---------------|-----|----|----|-------|------|-----|-----|-----|----|------|-----|------|---|------|--------|----|-----|------|----|-----|---|-----|-------|
| DATE | OPPONENT | P/S | TK | S | A S | (YD | TFL | YDS | QBH | NO | YDS | LG | TD F | D | FF I | FR YDS | TK | SA | FF I | FR | S | Α | W/L | SCORE |
| 09/13 | at Vikings | S | 6 | 4 | 2 0. | 0.0 |) 2 | 3 | 0 | 0 | 0 | 0 | 0 | 0 | 0 | 0 0 | 1 | 10 | 0 | 0 | 0 | 0 | W | 43-34 |
| 09/20 | Lions | Р | 3 | 1 | 2 0. | 0.0 | 0 (| 0 | 0 | 0 | 0 | 0 | 0 | 0 | 0 | 0 0 | C | 0 0 | 0 | 0 | 0 | 0 | W | 42-21 |
| 09/27 | at Saints | S | 8 | 3 | 5 0. | 0.0 | 0 0 | 0 | 0 | 0 | 0 | 0 | 0 | 0 | 0 | 0 0 | 1 | 10 | 0 | 0 | 0 | 0 | W | 37-30 |
| 10/05 | Falcons | S | 6 | 4 | 2 0. | 0.0 | 0 0 | 0 | 0 | 0 | 0 | 0 | 0 | 0 | 0 | 0 0 | C | 0 0 | 0 | 0 | 0 | 0 | W | 30-16 |
| 10/18 | at Buccaneers | S | 10 | 7 | 3 0. | 0.0 | 0 (| 0 | 0 | 0 | 0 | 0 | 0 | 0 | 0 | 0 0 | 0 | 0 0 | 0 | 0 | 0 | 0 | L | 10-38 |
| 10/25 | at Texans | S | 8 | 4 | 4 1. | 5.0 |) 1 | 5 | 1 | 0 | 0 | 0 | 0 | 0 | 0 | 0 0 | C | 0 0 | 0 | 0 | 0 | 0 | W | 35-20 |
| 2020 T | OTALS | 6-5 | 41 | 23 | 18 1. | 5.0 | 3 | 8 | 1 | 0 | 0 | 0 | 0 | 0 | 0 | 0 0 | 2 | 2 0 | 0 | 0 | 0 | 0 | 5-1 | |

Ht: 6-4 | Wt: 232 | Born: October 3, 1994 | NFL Games Played/Started: 8/0 | Acquired: FA-18

AT A GLANCE ...

- » Saw action in three games in 2019, completing 3 of 4 passing attempts (75.0 pct.) for 15 yards and an 80.2 passer rating. Was active but did not play in the other 13 contests.
- Spent his rookie season in 2018 on the Packers' active roster. Was listed as a gameday inactive for every game with the exception of Week 2 vs. Minnesota (Sept. 16) when he was active but did not
- Signed by Green Bay as an undrafted free agent on May 4, 2018. Started 19 of 36 games played over four seasons at Eastern Kentucky (2017) and Connecticut (2013-15), finishing his career with 3,371 yards and 12 TDs on 334-of-602 passing (55.4 pct.) with 26 interceptions.

2020 SEASON: Has played in five games, taking over at OB for the final series in Weeks 1, 2, 4, 6 and 7, but has not had any passing attempts...Al Minnesota (Sept. 13): Took over at OB for the final two snaps of the game (kneel-downs) as the Packers ran out the clock...Vs. Detroit (Sept. 20): Came in at OB for the final series with the Packers leading, 42-21. Handed the ball off to RB AJ Dillon three times and then had two kneel-downs to run out the clock...Al New Orleans (Sept. 27): Served as the No. 2 OB, but did not see any action...Vs. Atlanta (Oct. 5): Came in for a kneel-down on the final snap of the game...Alt Tampa Bay (Oct. 18): Took over for Green Bay's final series with the Packers 18): Took over for Green Bay's final series with the Packers trailing, 38-10, and handed the ball off twice...At Houston (Oct. 25): Came in for kneel-downs on the final two snaps of the game.

| TIM | BOYLE'S | NFL REG | ULAF | R SEAS | ON PAS | SING | STATIS | STICS | | | | | | |
|-------|---------|---------|------|--------|--------|------|--------|-------|----|------|----|----|-----|------|
| DATE | TEAM | GP | GS | ATT. | CMP. | PCT. | YDS | AVG. | TD | INT. | LG | SK | LST | RATE |
| 2019 | Packers | 3 | 0 | 4 | 3 | 75.0 | 15 | 3.8 | 0 | 0 | 7 | 0 | 0 | 80.2 |
| 2020 | Packers | 5 | 0 | 0 | 0 | 0.0 | 0 | 0.0 | 0 | 0 | 0 | 1 | 11 | 0.0 |
| TOTAL | .S | 8 | 0 | 4 | 3 | 75.0 | 15 | 3.8 | 0 | 0 | 7 | 1 | 11 | 80.2 |

| TIM | BOYLE'S I | NFL RE | GULAR | SEASON RUSHING STATISTIC | s | |
|-------|-----------|--------|-------|--------------------------|----|----|
| DATE | TEAM | NO. | YDS. | AVG. | LG | TD |
| 2019 | Packers | 5 | -7 | -1.4 | 0 | 0 |
| 2020 | Packers | 7 | -5 | -0.7 | 0 | 0 |
| TOTAL | .S | 12 | -12 | -1.0 | 0 | 0 |

| TIM | BOYLE'S | NFL REGU | LAF | R SE | ASON | I PAS | SIN | G/RU | SHI | NG S | TA | TIS | TICS | 5 | | | | | |
|-------|---------|----------|-----|------|------|-------|-----|------|-----|------|----|-----|------|------|-----|------|-------|----|----|
| | | | | | | | | PASS | ING | | | | | | | RUS | SHING | | |
| DATE | TEAM | GP | GS | ATT. | CMP. | PCT. | YDS | AVG. | TD | INT. | LG | SK | LST | RATE | NO. | YDS. | AVG. | LG | TD |
| 2019 | Packers | 3 | 0 | 4 | 3 | 75.0 | 15 | 3.8 | 0 | 0 | 7 | 0 | 0 | 80.2 | 5 | -7 | -1.4 | 0 | 0 |
| 2020 | Packers | 5 | 0 | 0 | 0 | 0.0 | 0 | 0.0 | 0 | 0 | 0 | 1 | 11 | 0.0 | 7 | -5 | -0.7 | 0 | 0 |
| TOTAL | .S | 8 | 0 | 4 | 3 | 75.0 | 15 | 3.8 | 0 | 0 | 7 | 1 | 11 | 80.2 | 12 | -12 | -1.0 | 0 | 0 |

SINGLE-GAME HIGHS: QUARTERBACK

Pass Attempts 4 at San Francisco 49ers, Nov 24, 2019 Pass Completions 3 at San Francisco 49ers, Nov 24, 2019 Yards Passing 15 at San Francisco 49ers, Nov 24, 2019

Long Passes

Rush Attempts

7 at San Francisco 49ers, Nov 24, 2019 5 at San Francisco 49ers, Nov 24, 2019 3 vs. Oakland Raiders, Oct 20, 2019

2 at Houston Texans, Oct 25, 2020 ...3 more at 2.

| | 0 | | | | | | | | | ٠, ٠ | | | , | | | | | | |
|--------|---------------|-----|-----|-----|-----|-----|-----|------|------|-------|------|---------|------|-----|-------|----|----|-----|-------|
| | | | | | | | PA | SSIN | G | | | | | F | RUSHI | NG | | | |
| DATE | OPPONENT | P/S | ATT | CMP | YDS | PCT | Y/A | Y/C | TD | INT | LG | SK/YD | RATE | ATT | YDS | LG | TD | W/L | SCORE |
| 09/13 | at Vikings | Р | 0 | 0 | 0 | 0.0 | 0.0 | 0.0 | 0 | 0 | 0 | 0/0 | 0.0 | 2 | -2 | -1 | 0 | W | 43-34 |
| 09/20 | Lions | Р | 0 | 0 | 0 | 0.0 | 0.0 | 0.0 | 0 | 0 | 0 | 0/0 | 0.0 | 2 | -1 | 0 | 0 | W | 42-21 |
| 09/27 | at Saints | | | | | | DI | D NO | T PL | AY (N | ION- | INJURY) | | | | | | W | 37-30 |
| 10/05 | Falcons | Р | 0 | 0 | 0 | 0.0 | 0.0 | 0.0 | 0 | 0 | 0 | 0/0 | 0.0 | 1 | -1 | -1 | 0 | W | 30-16 |
| 10/18 | at Buccaneers | Р | 0 | 0 | 0 | 0.0 | 0.0 | 0.0 | 0 | 0 | 0 | 1/11 | 0.0 | 0 | 0 | 0 | 0 | L | 10-38 |
| 10/25 | at Texans | Р | 0 | 0 | 0 | 0.0 | 0.0 | 0.0 | 0 | 0 | 0 | 0/0 | 0.0 | 2 | -1 | 0 | 0 | W | 35-20 |
| 2020 T | OTALS | 5-0 | 0 | 0 | 0 | 0.0 | 0.0 | 0.0 | 0 | 0 | 0 | 1/11 | 0.0 | 7 | -5 | 0 | 0 | 5-1 | |



Ht: 6-3 | Wt: 241 | Born: May 21, 1994 | NFL Games Played/Started: 38/0 | Acquired: D7b-18

AT A GLANCE ...

- » Has handled snapping duties in all 38 regular-season games in his first three seasons (2018-20) while also appearing in two 2019
- » Snapped for K Mason Crosby as he tied the single-season franchise
- record in 2019 for field-goal percentage (22 of 24, 91.67). » As a rookie in 2018, handled snapping duties in all 16 games and had one tackle on special teams.
- » Played in 41 career games for Mississippi State, serving as the primary long snapper since Week 2 of the 2015 season. The Bulldogs went to a bowl game all six seasons he was at MSU.
- » Participated in the 2018 East-West Shrine Game
- Entered college as a tight end, but suffered two knee injuries in his first two years and moved to long snapper.

2020 SEASON: Has handled snapping duties in all six games...At Minnesota (Sept. 13): Handled snapping duties for K Mason Crosby's two field goals (31, 43) and five extra points along with P JK Scott's lone punt (40 yards, gross and net)...Vs. Detroit (Sept. 20): Snapped for Scott as he placed all three of his punts inside the 20 (42.7-yard gross and net average). Also snapped for Crosby's two field goals/four extra points...At New Orleans (Sept. 27): Snapped as Crosby kicked three field goals and four extra points and Scott punted once...Vs. Atlanta (Oct. 5): Snapped for Crosby's 48-yard field goal and three extra points and for Scott's two punts (40.5-yard gross average, 30.5-yard net average)...At Tampa Bay (Oct. 18): Handled all snapping duties as Crosby kicked a 39-yard field goal and an extra point and Scott punted seven times (46.4-yard gross average, 42.1-yard net average) with two punts inside the 20...At Houston (Oct. 25): Snapped for Crosby's five extra points and Scott's five punts 2020 SEASON: Has handled snapping duties in all six games...At Snapped for Crosby's five extra points and Scott's five punts attempts (41.4-yard gross average, 37.6-yard net average), including a season-long punt of 62 yards.

HUNTER BRADLEY'S NFL REGULAR SEASON STATISTICS

| | , | |
|--------|---------|----|
| DATE | TEAM | GP |
| 2018 | Packers | 16 |
| 2019 | Packers | 16 |
| 2020 | Packers | 6 |
| NFL TO | OTALS | 38 |

HUNTER BRADLEY'S NFL POSTSEASON STATISTICS

| DATE | TEAM | GP |
|--------|---------|----|
| 2019 | Packers | 2 |
| NFL TO | OTALS | 2 |

Ht: 6-3 | Wt: 233 | Born: March 21, 1995 | NFL Games Played/Started: 32/4 | Acquired: D3-18

AT A GLANCE ...

- » Has played in 32 games with four stats in his first three seasons (2018-20) while also appearing in two 2019 playoff games. Has posted 15 tackles on special teams since entering the league, the nost on the Packers over that span
- Was tied for the team lead for special teams tackles in both the 2019 regular season (nine) and postseason (three) and ranked No.
- 2 on the team with 10 tackles on special teams as a rocklic in 2018. Played in 45 games with 40 starts in four seasons with the commodores and registered 237 tackles (136 solo), 15½ tackles for a loss, 4½ sacks, five interceptions, 27 passes defensed, two forced fumbles and three fumble recoveries. Played various positions throughout his collegiate career: inside linebacker in 2017, linebacker/safety hybrid in 2016, free safety in 2015 and safety in 2014.
- » Was named to the Butkus Award watch list in 2017 and went on to post career highs in tackles (82), solo tackles (45) and tackles for a loss (seven) in his first season at inside linebacker.
- Was a candidate for the Senior CLASS Award in 2017, a finalist for the Wooden Citizenship Cup in 2017 and a member of the Allstate-AFCA Good Works Team in 2016, which honored 12 Division I-A football players from across the country for their commitment to community service. Also served as president of the Vanderbilt Student-Athlete Advisory Committee in 2016-17
- Attended South County High School (Lorton, Va.), where he earned first-team all-state honors and was named the district Defensive Player of the Year as a senior after posting 123 tackles, 17 tackles for a loss, 31/2 sacks, six forced fumbles and three interceptions.

2020 SEASON: Has appeared in all six games, totaling five tackles (four solo), a forced fumble, three special teams tackles and a forced fumble on special teams...Is tied for No. 1 on the team in special teams tackles...**At Minnesota (Sept. 13):** Appeared on special teams tackes...At minimesual capit. 13). Appeared on three defensive snaps and 18 plays on special teams...Vs. Detroit (Sept. 20): Appeared on 23 plays on special teams...At New Orleans (Sept. 27): Played 13 snaps on defense and 24 snaps on special teams, recording two solo tackles, two special teams, recording two solo tackles, two special teams tackles and the first forced fumble of his career. On a teams tackles and the first quarter, punched the ball out kickoff midway through the first quarter, punched the ball out from Saints KR Deonte Harris at the NO 23. a fumble that was recovered by New Orleans...Vs. Atlanta (Oct. 5): Played two snaps on defense and 18 snaps on special teams...At Tampa Bay (Oct. 18): Recorded one solo tackle on 14 defensive snaps and one special teams tackle on 25 special teams snaps...At Houston (Oct. 25): Made two tackles (one solo) and forced a fumble while playing five defensive snaps. Also played 25 snaps on special teams. Late in the third quarter, jarred the ball loose while bringing down RB Duke Johnson, a fumble that Houston recovered.

| OREN BURKS' NFL REGUL | AR SEASON DEFENSIVE S | TATISTICS |
|-----------------------|-----------------------|-----------|
| | 1 | |

| | | | | | | T/ | ACKLI | S | | | IN | TERC | EPT | ION | S | 0. | . FU | MB | | | ST | | | MI | SC |
|-------|---------|-------|-----|----|---|-----|-------|-----|-----|-----|----|------|-----|-----|----|----|------|-----|----|----|----|----|----|----|----|
| DATE | TEAM | GP GS | TK | S | Α | TFL | YDS | SK | YDS | QBH | NO | YDS | LG | TD | PD | FF | FR | YDS | TK | S | Α | FF | FR | S | Α |
| 2018 | Packers | 14 4 | 16 | 13 | 3 | 0 | 0 | 0.0 | 0.0 | 0 | 0 | 0 | 0 | 0 | 0 | 0 | 0 | 0 | 8 | 6 | 2 | 0 | 0 | 0 | 0 |
| 2019 | Packers | 12 (| 8 (| 4 | 4 | 0 | 0 | 0.0 | 0.0 | 0 | 0 | 0 | 0 | 0 | 0 | 0 | 0 | 0 | 5 | 4 | 1 | 0 | 0 | 0 | 0 |
| 2020 | Packers | 6 (| 5 | 4 | 1 | 0 | 0 | 0.0 | 0.0 | 0 | 0 | 0 | 0 | 0 | 0 | 1 | 0 | 0 | 3 | 3 | 0 | 1 | 0 | 0 | 0 |
| NFL T | OTALS | 32 | 29 | 21 | 8 | 0 | 0 | 0.0 | 0.0 | 0 | 0 | 0 | 0 | 0 | 0 | 1 | 0 | 0 | 16 | 13 | 3 | 1 | 0 | 0 | 0 |

OREN BURKS' NFL POSTSEASON DEFENSIVE STATISTICS

| _ | | | | | | | | | | | | | | | | | | | | | | | | | | |
|-------|---------|----|----|----|---|---|-----|------|-----|-----|-----|----|------|-----|-----|----|----|------|-----|----|---|----|----|----|----|----|
| | | | | | | | Т | ACKL | ES | | | IN | TERC | EPT | ION | 8 | 0. | . FU | MB | | | ST | | | MI | SC |
| DATE | TEAM | GP | GS | TK | S | Α | TFL | YDS | SK | YDS | QBH | NO | YDS | LG | TD | PD | FF | FR | YDS | TK | S | Α | FF | FR | S | Α |
| 2019 | Packers | 2 | 0 | 3 | 0 | 3 | 0 | 0 | 0.0 | 0.0 | 0 | 0 | 0 | 0 | 0 | 0 | 0 | 0 | 0 | 3 | 2 | 1 | 0 | 0 | 0 | 0 |
| NFL T | OTALS | 2 | 0 | 3 | 0 | 3 | 0 | 0 | 0.0 | 0.0 | 0 | 0 | 0 | 0 | 0 | 0 | 0 | 0 | 0 | 3 | 2 | 1 | 0 | 0 | 0 | 0 |

SINGLE-GAME HIGHS: DEFENSIVE

Total Tackles 4 at Detroit Lions, Oct 07, 2018

3 vs. Oakland Raiders, Oct 20, 2019

2 more at 3

1 at Houston Texans, Oct 25, 2020 Forced Fumbles

Special Teams Tackles 2 at New Orleans Saints, Sep 27, 2020 2 at New York Giants, Dec 01, 2019

2 more at 2

Special Teams Forced Fumbles 1 at New Orleans Saints, Sep 27, 2020

| | | | | | TACKI | EC | | | TMI | ERCE | - | ION | e · | 0 | FUI | MD | | S | | | MIS | 0 | | |
|--------|---------------|-----|------|-------|-------|-----|-----|-----|-----|------|-----|-----|-----|----|------|-----|----|-----|------|----|-------|---|-----|-------|
| | | | | | IAUNI | LEO | | | IN | ENU | :FI | IUN | ٥ | υ. | FUI | VID | | ಿ | | | IVIIE | ı | | |
| DATE | OPPONENT | P/S | TK S | A SK | YDS | TFL | YDS | QBH | NO | YDS | LG | TD | PD | FF | FR ' | YDS | TK | S A | FF I | FR | S | Α | W/L | SCORE |
| 09/13 | at Vikings | Р | 0 0 | 0.0 | 0.0 | 0 | 0 | 0 | 0 | 0 | 0 | 0 | 0 | 0 | 0 | 0 | 0 | 0 0 | 0 | 0 | 0 | 0 | W | 43-34 |
| 09/20 | Lions | Р | 0 0 | 0.0 | 0.0 | 0 | 0 | 0 | 0 | 0 | 0 | 0 | 0 | 0 | 0 | 0 | 0 | 0 0 | 0 | 0 | 0 | 0 | W | 42-21 |
| 09/27 | at Saints | Р | 2 2 | 0.0 | 0.0 | 0 | 0 | 0 | 0 | 0 | 0 | 0 | 0 | 0 | 0 | 0 | 2 | 2 0 | 1 | 0 | 0 | 0 | W | 37-30 |
| 10/05 | Falcons | Р | 0 0 | 0.0 | 0.0 | 0 | 0 | 0 | 0 | 0 | 0 | 0 | 0 | 0 | 0 | 0 | 0 | 0 0 | 0 | 0 | 0 | 0 | W | 30-16 |
| 10/18 | at Buccaneers | Р | 1 1 | 0.0 | 0.0 | 0 | 0 | 0 | 0 | 0 | 0 | 0 | 0 | 0 | 0 | 0 | 1 | 1 0 | 0 | 0 | 0 | 0 | L | 10-38 |
| 10/25 | at Texans | Р | 2 1 | 1 0.0 | 0.0 | 0 | 0 | 0 | 0 | 0 | 0 | 0 | 0 | 1 | 0 | 0 | 0 | 0 0 | 0 | 0 | 0 | 0 | W | 35-20 |
| 2020 T | OTALS | 6-0 | 5 4 | 1 0.0 | 0.0 | 0 | 0 | 0 | 0 | 0 | 0 | 0 | 0 | 1 | 0 | 0 | 3 | 3 0 | 1 | 0 | 0 | 0 | 5-1 | |

Ht: 6-3 | Wt: 314 | Born: October 4, 1995 | NFL Games Played/Started: 63/49 | Acquired: D1-16

AT A GLANCE ...

- » Earned his first trip to the Pro Bowl (injury replacement for Rams DT Aaron Donald) after a 2019 season where he started all 16 games, ranked No. 2 on the team with a career-high 89 tackles (52 solo) and tied his career high with six sacks.
- » Named a Pro Bowl alternate in 2018 after recording a career-high six sacks (No. 2 on the team) and finishing No. 3 on the team with 73 tackles (36 solo) despite mission three names
- 73 tackles (36 solo) despite missing three games.

 In 2017, started all 15 games he appeared in, leading the Green Bay defensive line in tackles (78) and ranking No. 2 in both sacks (4½) and solo tackles (39).
- » Played in all 16 games with two starts as a rookie (2016) and became the youngest player to appear in a season opener for the Packers since Arnie Herber (20 years old) in 1930.
- » Played in all 39 games in his three seasons at UCLA with 29 starts, opening the final 29 games of his career for the Bruins. Finished with 164 tackles (96 solo), seven sacks and 20½ tackles for a loss.
 » Earned third-team All-America honors from *The Associated Press*
- Searned third-team All-America honors from The Associated Press and first-team All-Pacific-12 recognition from the coaches and media as a junior in 2015.
- » Was named the CIF Eastern Division Defensive Player of the Year as a senior in 2012 at Wilmer Amina Carter High School in Rialto, Calif., where he posted 71 tackles, 11 sacks, five forced fumbles and a fumble recovery.

2020 SEASON: Has started all three games he has played in. Suffered a groin injury in the season opener and missed Weeks -4...At Minnesota (Sept. 13): Recorded two tackles (one solo) in 15 defensive snaps before suffering a groin injury that ended his day late in the second quarter...Vs. Detroit (Sept. 20): Inactive (groin)...At New Orleans (Sept. 27): Inactive (groin)...Vs. Atlanta (Oct. 5): Inactive (groin)...At Tampa Bay (Oct. 18): Returned from injury to start, and registered four tackles (two solo) while playing 41 defensive snaps and three plays on special teams...At Houston (Oct. 25): Led the defensive line with 43 defensive snaps, recording one solo tackle.

REGULAR SEASON COMPARISON: DEFENSIVE - MINNESOTA VIKINGS

| | | | | | | | | | TACI | KLES | | N | /ISC | |
|---------------------|-------|-------|-----|------|------|------|------|-----|------|------|-----|----|------|----|
| DATE OPP | W/L/T | GP/GS | TOT | SOLO | ASST | SACK | YDS. | INT | TFL | PD | QBH | TD | FF | FR |
| 9/18/16 GB @ MIN | L | Р | 3 | 0 | 3 | 0.0 | 0 | 0 | 0 | 1 | 0 | 0 | 0 | 0 |
| 12/24/16 GB vs. MIN | W | Р | 0 | 0 | 0 | 0.0 | 0 | 0 | 0 | 0 | 2 | 0 | 0 | 1 |
| 10/15/17 GB @ MIN | L | S | 10 | 5 | 5 | 0.0 | 0 | 0 | 1 | 0 | 0 | 0 | 1 | 0 |
| 12/23/17 GB vs. MIN | L | S | 6 | 3 | 3 | 2.0 | 11 | 0 | 2 | 0 | 2 | 0 | 0 | 0 |
| 9/16/18 GB vs. MIN | T | S | 6 | 4 | 2 | 1.0 | 7 | 0 | 1 | 1 | 1 | 0 | 0 | 0 |
| 11/25/18 GB @ MIN | L | S | 6 | 3 | 3 | 1.0 | 9 | 0 | 1 | 0 | 1 | 0 | 0 | 0 |
| 9/15/19 GB vs. MIN | W | S | 7 | 4 | 3 | 1.0 | 7 | 0 | 1 | 0 | 5 | 0 | 1 | 0 |
| 12/23/19 GB @ MIN | W | S | 7 | 3 | 4 | 1.0 | 6 | 0 | 1 | 0 | 4 | 0 | 0 | 0 |
| 9/13/20 GB @ MIN | W | S | 2 | 1 | 1 | 0.0 | 0 | 0 | 0 | 0 | 0 | 0 | 0 | 0 |
| TOTALS | 4/4/1 | 9/7 | 47 | 23 | 24 | 6.0 | 40 | 0 | 7 | 2 | 15 | 0 | 2 | 1 |

| KENI | NY CLAR | K'S NFL RI | EGL | JLA | R S | SEA | soı | N DE | EFEI | NSIVI | E ST | ΑT | IST | ICS | , | | | | | | ļ | ļ | | ĺ | ĺ | |
|--------|---------|------------|------|-----|-----|-----|-----|------|------|-------|------|----|------|-----|-----|----|----|----|-----|----|---|----|----|----|----|----|
| | | | | | | | TA | CKLE | \$ | | | IN | TERC | EPT | 101 | IS | 0. | FU | MB | | | ST | | | MI | SC |
| DATE | TEAM | GP | GS | TK | S | Α | TFL | YDS | SK | YDS | QBH | NO | YDS | LG | TD | PD | FF | FR | YDS | TK | S | Α | FF | FR | S | Α |
| 2016 | Packers | 16 | 2 | 33 | 14 | 19 | 1 | 1 | 0.0 | 0.0 | 2 | 0 | 0 | 0 | 0 | 2 | 0 | 2 | 2 | 0 | 0 | 0 | 0 | 0 | 0 | 0 |
| 2017 | Packers | 15 | 15 | 78 | 39 | 39 | 6 | 24 | 4.5 | 26.5 | 6 | 0 | 0 | 0 | 0 | 1 | 2 | 0 | 0 | 0 | 0 | 0 | 0 | 0 | 0 | 0 |
| 2018 | Packers | 13 | 13 | 73 | 46 | 27 | 11 | 48 | 6.0 | 43.0 | 9 | 0 | 0 | 0 | 0 | 3 | 1 | 2 | 0 | 0 | 0 | 0 | 0 | 0 | 0 | 0 |
| 2019 | Packers | 16 | 16 | 89 | 52 | 37 | 11 | 34 | 6.0 | 36.5 | 28 | 0 | 0 | 0 | 0 | 0 | 1 | 0 | 0 | 0 | 0 | 0 | 0 | 0 | 0 | 0 |
| 2020 | Packers | 3 | 3 | 7 | 4 | 3 | 0 | 0 | 0.0 | 0.0 | 0 | 0 | 0 | 0 | 0 | 0 | 0 | 0 | 0 | 0 | 0 | 0 | 0 | 0 | 0 | 0 |
| NFL TO | OTALS | 63 | 49 2 | 280 | 155 | 125 | 29 | 107 | 16.5 | 106.0 | 45 | 0 | 0 | 0 | 0 | 6 | 4 | 4 | 2 | 0 | 0 | 0 | 0 | 0 | 0 | 0 |

| KEN | NY CLAR | K'S NFL PO | STS | EΑ | sc |) NC | EFE | NS | IVE | STA | TIS | TIC | s | | | | | | | | | | | | |
|-------|---------|------------|-------|----|----|------|-------|-----|-----|-----|-----|------|-----|-----|----|----|------|-----|----|---|----|----|----|----|----|
| | | | | | | T/ | ACKLE | S | | | IN | TERC | EPT | ION | S | 0. | . FU | MB | | | ST | | | MI | SC |
| DATE | TEAM | GP | GS TH | S | Α | TFL | YDS | SK | YDS | QBH | NO | YDS | LG | TD | PD | FF | FR | YDS | TK | S | Α | FF | FR | S | Α |
| 2016 | Packers | 3 | 0 9 | 5 | 4 | 1 | 2 | 0.0 | 0.0 | 0 | 0 | 0 | 0 | 0 | 0 | 0 | 0 | 0 | 0 | 0 | 0 | 0 | 0 | 0 | 0 |
| 2019 | Packers | 2 | 2 7 | 5 | 2 | 1 | 2 | 1.0 | 2.0 | 3 | 0 | 0 | 0 | 0 | 0 | 0 | 0 | 0 | 0 | 0 | 0 | 0 | 0 | 0 | 0 |
| NFL T | OTALS | 5 | 2 16 | 10 | 6 | 2 | 4 | 1.0 | 2.0 | 3 | 0 | 0 | 0 | 0 | 0 | 0 | 0 | 0 | 0 | 0 | 0 | 0 | 0 | 0 | 0 |

SINGLE-GAME HIGHS: DEFENSIVE

Total Tackles

10 at Washington, Sep 23, 2018 10 at Minnesota Vikings, Oct 15, 2017 2.0 vs. Chicago Bears, Dec 15, 2019 2.0 at Los Angeles Rams, Oct 28, 2018 Sacks

...1 more at 2.0.

Passes Defensed

1 vs. Arizona Cardinals, Dec 02, 2018 1 at Washington, Sep 23, 2018

...4 more at 1.

Forced Fumbles 1 vs. Minnesota Vikings, Sep 15, 2019 1 vs. Buffalo Bills, Sep 30, 2018

...2 more at 1.

1 vs. Buffalo Bills, Sep 30, 2018 1 vs. Chicago Bears, Sep 09, 2018

...2 more at 1.

Tackles For Loss 4 at Los Angeles Rams, Oct 28, 2018

3 vs. Chicago Bears, Dec 15, 2019

2020 GAME-BY-GAME REGULAR SEASON STATISTICS (PACKERS)

| | | | | | T | ACKI | LES | | | IN | ERC | ₽T | ION | S | 0. | FU | MB | | S | T | | MIS | C | | |
|--------|---------------|-----|------|-----|-----|------|-----|-----|-----|-----|------|-----|------|-----|----|----|-----|----|-----|----|----|-----|---|-----|-------|
| DATE | OPPONENT | P/S | TK S | A | SK | YDS | TFL | YDS | QBH | NO | YDS | LG | TD | PD | FF | FR | YDS | TK | S A | FF | FR | S | Α | W/L | SCORE |
| 09/13 | at Vikings | S | 2 1 | 1 | 0.0 | 0.0 | 0 | 0 | 0 | 0 | 0 | 0 | 0 | 0 | 0 | 0 | 0 | 0 | 0 0 | 0 | 0 | 0 | 0 | W | 43-34 |
| 09/20 | Lions | | | | | | | | G | AME | INAC | TIV | E/IN | IJŪ | RY | | | | | | | | | W | 42-21 |
| 09/27 | at Saints | | | | | | | | G, | ٩ME | INAC | TIV | E/II | IJU | RY | | | | | | | | | W | 37-30 |
| 10/05 | Falcons | | | | | | | | G | AME | INAC | TIV | E/IN | IJU | RY | | | | | | | | | W | 30-16 |
| 10/18 | at Buccaneers | S | 4 2 | 2 2 | 0.0 | 0.0 | 0 | 0 | 0 | 0 | 0 | 0 | 0 | 0 | 0 | 0 | 0 | 0 | 0 0 | 0 | 0 | 0 | 0 | L | 10-38 |
| 10/25 | at Texans | S | 11 | 0 | 0.0 | 0.0 | 0 | 0 | 0 | 0 | 0 | 0 | 0 | 0 | 0 | 0 | 0 | 0 | 0 0 | 0 | 0 | 0 | 0 | W | 35-20 |
| 2020 T | OTALS | 3-3 | 7 4 | 131 | 0.0 | 0.0 | 0 | 0 | 0 | 0 | 0 | 0 | 0 | 0 | 0 | 0 | 0 | 0 | 0 0 | 0 | 0 | 0 | 0 | 5-1 | |

Fumble Recoveries

Ht: 6-1 | Wt: 207 | Born: September 3, 1984 | NFL Games Played/Started: 214/0 | Acquired: D6c-07

AT A GLANCE ...

- » With 1,624 career points, ranks No. 1 on the all-time franchise scoring list, having surpassed K Ryan Longwell (1,054) in 2015. With 13 points in Week 3 at New Orleans, moved past Hall of Famer Lou Groza (1,608 career points) into No. 20 in NFL history in
- » Is the all-time franchise leader in field goals (338), 50-yard field goals (36) and extra points (610).
- » Has not missed a game in his career, playing in 214 straight contests in the regular season, the second-longest streak in franchise history (QB Brett Favre, 255). Currently ranks No. 2 among active NFL players in consecutive games played (Sam Koch, 230).
- » Has kicked the seven longest field goals in franchise history (58-yarder in 2011, two 57-yarders in 2013, 56-yarders in 2010, 2011 and 2015, 55-yarder in 2014).
- » Tied a single-season franchise record for FG percentage when he connected on 22 of 24 field goals in 2019 (91.67 percent), matching K Jan Stenerud's mark set in 1981 (22 of 24).
- » Registered a franchise-record 10 straight 100-point seasons (2007-16), one of only three players in NFL history to register 100plus points in 10-plus consecutive seasons (Jason Elam, 16, 1993-2008; Adam Vinatieri, 13, 1996-2008).
- » Set a club record with 23 consecutive field goals made (2010-11), topping K Chris Jacke's mark of 17 straight in 1993.
- byping K Gins addes sinds of 17 straight in 1995.

 Is the only player in franchise history to record five FGs in a game three times in his career (Week 5 vs. Detroit in 2013, Week 11 at Minnesota in 2015, Week 2 vs. Minnesota in 2018).
- Minnesota in 2015, Week 2 vs. Minnesota in 2018).

 Holds the NFL postseason record for most consecutive FGs made with 23 straight from 2010-16.
- » Has scored 143 points during his career in the postseason, No. 1 in team history and No. 5 in NFL playoff annals.

2020 SEASON: Has played in all six games and has converted all nine field-goal attempts and 22 of 23 extra-point attempts...Has recorded touchbacks on 30 of 39 kickoffs (76.9 pct.)...At Minnesota (Sept. 13): Connected on both of his field-goal attempts (31, 43) and all five of his extra-point tries. His 11 points tied Detroit K Matt Prater for first among all NFL kickers in Week 1. Posted touchbacks on six of his eight kickoffs... Vs. Detroit (Sept. 20): Was true on two field-goal attempts (43, 35) and four extra points while recording touchbacks on seven of eight kickoffs... At New Orleans (Sept. 27): Converted all three field-goal attempts (52, 33, 49) and all four extra-point attempts to go along with five touchbacks on eight kickoffs. Became the first Packer since 1950 to score 10-plus points in each of the first three games of the season... Vs. Atlanta (Oct. 5): Made his lone field goal attempt, a 48-yarder in the fourth quarter, and three of his four extra-point attempts. Also recorded four touchbacks on six kickoffs... At Tampa Bay (Oct. 18): Kicked a 39-yard field goal and an extra point while recording two touchbacks on three kickoffs... At Houston (Oct. 25): Was true on all five extra-point attempts while recording touchbacks on all six kickoffs.

REGULAR SEASON COMPARISON: KICKING - MINNESOTA VIKINGS

| DATE OPP | W/L | GP/GS | FGA | FGM | PCT | LONG | XPA | XPM | PTS | 1-19 | 20-29 | 30-39 | 40-49 | 50+ | KO | TB |
|---------------------|-------|-------|-----|-----|-------|------|-----|-----|-----|------|-------|-------|-------|-----|-----|----|
| 9/30/07 GB @ MIN | W | Р | 3 | 3 | 100% | 44 | 2 | 2 | 11 | 0-0 | 0-0 | 1-1 | 0-0 | 0-0 | 6 | 2 |
| 11/11/07 GB vs. MIN | W | Р | 2 | 2 | 100% | 39 | 4 | 4 | 10 | 0-0 | 0-0 | 1-1 | 0-0 | 0-0 | 6 | 1 |
| 9/8/08 GB vs. MIN | W | Р | 2 | 1 | 50% | 42 | 3 | 3 | 6 | 0-0 | 0-0 | 0-1 | 0-0 | 0-0 | 5 | 2 |
| 11/9/08 GB @ MIN | L | Р | 3 | 2 | 66.7% | 47 | 3 | 3 | 9 | 0-0 | 0-0 | 0-0 | 1-1 | 0-0 | 5 | 2 |
| 10/5/09 GB @ MIN | L | Р | 1 | 1 | 100% | 31 | 2 | 2 | 5 | 0-0 | 0-0 | 1-1 | 0-0 | 0-0 | 5 | 1 |
| 11/1/09 GB vs. MIN | L | Р | 3 | 2 | 66.7% | 37 | 2 | 2 | 8 | 0-0 | 0-0 | 0-0 | 0-0 | 0-1 | 6 | 0 |
| 11/21/10 GB @ MIN | W | Р | 1 | 1 | 100% | 42 | 4 | 4 | 7 | 0-0 | 0-0 | 0-0 | 1-1 | 0-0 | 6 | 0 |
| 10/23/11 GB @ MIN | W | Р | 4 | 4 | 100% | 58 | 3 | 3 | 15 | 0-0 | 0-0 | 0-0 | 1-1 | 0-0 | 7 | 4 |
| 11/14/11 GB vs. MIN | W | Р | 1 | 1 | 100% | 25 | 6 | 6 | 9 | 0-0 | 1-1 | 0-0 | 0-0 | 0-0 | 8 | 4 |
| 12/2/12 GB vs. MIN | W | Р | 4 | 3 | 75% | 47 | 2 | 2 | 11 | 0-0 | 0-0 | 0-0 | 1-1 | 0-0 | 6 | 3 |
| 12/30/12 GB @ MIN | L | Р | 2 | 2 | 100% | 51 | 4 | 4 | 10 | 0-0 | 0-0 | 0-0 | 0-0 | 1-1 | 6 | 0 |
| 10/27/13 GB @ MIN | W | Р | 3 | 3 | 100% | 45 | 5 | 5 | 14 | 0-0 | 0-0 | 0-0 | 1-1 | 0-0 | 8 | 3 |
| 11/24/13 GB vs. MIN | T | Р | 2 | 2 | 100% | 27 | 2 | 2 | 8 | 0-0 | 1-1 | 0-0 | 0-0 | 0-0 | 6 | 0 |
| 11/23/14 GB @ MIN | W | Р | 1 | 1 | 100% | 48 | 3 | 3 | 6 | 0-0 | 0-0 | 0-0 | 1-1 | 0-0 | 5 | 0 |
| 11/22/15 GB @ MIN | W | Р | 5 | 5 | 100% | 52 | 1 | 1 | 16 | 0-0 | 0-0 | 0-0 | 1-1 | 0-0 | 8 | 2 |
| 1/3/16 GB vs. MIN | L | Р | 2 | 2 | 100% | 43 | 1 | 1 | 7 | 0-0 | 1-1 | 0-0 | 0-0 | 0-0 | 4 | 2 |
| 12/24/16 GB vs. MIN | W | Р | 1 | 1 | 100% | 48 | 5 | 5 | 8 | 0-0 | 0-0 | 0-0 | 1-1 | 0-0 | 7 | 5 |
| 10/15/17 GB @ MIN | L | Р | 1 | 1 | 100% | 26 | 1 | 1 | 4 | 0-0 | 1-1 | 0-0 | 0-0 | 0-0 | 3 | 2 |
| 9/16/18 GB vs. MIN | T | Р | 6 | 5 | 83.3% | 48 | 2 | 2 | 17 | 0-0 | 0-0 | 1-1 | 0-0 | 0-0 | 8 | 6 |
| 11/25/18 GB @ MIN | L | Р | 1 | 1 | 100% | 38 | 2 | 2 | 5 | 0-0 | 0-0 | 1-1 | 0-0 | 0-0 | 4 | 3 |
| 12/23/19 GB @ MIN | W | Р | 3 | 3 | 100% | 42 | 1 | 0 | 9 | 0-0 | 0-0 | 0-0 | 1-1 | 0-0 | 5 | 5 |
| 9/13/20 GB @ MIN | W | Р | 2 | 2 | 100% | 43 | 5 | 5 | 11 | 0-0 | 0-0 | 1-1 | 0-0 | 0-0 | 8 | 6 |
| 10/24/10 GB vs. MIN | W | Р | 0 | 0 | 0% | 0 | 4 | 4 | 4 | 0-0 | 0-0 | 0-0 | 0-0 | 0-0 | 5 | 0 |
| 10/2/14 GB vs. MIN | W | Р | 0 | 0 | 0% | 0 | 6 | 6 | 6 | 0-0 | 0-0 | 0-0 | 0-0 | 0-0 | 7 | 2 |
| 9/18/16 GB @ MIN | L | Р | 0 | 0 | 0% | 0 | 2 | 2 | 2 | 0-0 | 0-0 | 0-0 | 0-0 | 0-0 | 3 | 1 |
| 9/15/19 GB vs. MIN | W | Р | 0 | 0 | 0% | 0 | 3 | 3 | 3 | 0-0 | 0-0 | 0-0 | 0-0 | 0-0 | 4 | 4 |
| 12/23/17 GB vs. MIN | L | Р | 0 | 0 | 0% | 0 | 0 | 0 | 0 | 0-0 | 0-0 | 0-0 | 0-0 | 0-0 | 1 | 0 |
| TOTALS | 16/11 | 27/0 | 53 | 48 | 90.6% | 58 | 78 | 77 | 221 | 0-0 | 4-4 | 6-7 | 9-9 | 1-2 | 152 | 60 |

POSTSEASON COMPARISON: KICKING - MINNESOTA VIKINGS

| DATE OPP | W/L | GP/GS | FGA | FGM | PCT | LONG | XPA | XPM | PTS | 1-19 | 20-29 | 30-39 | 40-49 | 50+ | K0 | TB |
|-------------------|-----|-------|-----|-----|------|------|-----|-----|-----|------|-------|-------|-------|-----|----|----|
| 1/5/13 GB vs. MIN | W | Р | 1 | 1 | 100% | 20 | 3 | 3 | 6 | 0-0 | 1-1 | 0-0 | 0-0 | 0-0 | 5 | 2 |
| TOTALS | 1/0 | 1/0 | 1 | 1 | 100% | 20 | 3 | 3 | 6 | 0-0 | 1-1 | 0-0 | 0-0 | 0-0 | 5 | 2 |

| MAS | ON CROS | BY'S NF | L REGUL | AR SEAS | ON KICK | ING S | TATISTIC | s | | | |
|--------|---------|---------|---------|---------|---------|-------|----------|-----|-------|-----|-------|
| DATE | TEAM | GP | FGM | FGA | PCT. | LG | XP | XPA | PCT. | BLK | PTS |
| 2007 | Packers | 16 | 31 | 39 | 79.5 | 53 | 48 | 48 | 100.0 | 1 | 141 |
| 2008 | Packers | 16 | 27 | 34 | 79.4 | 53 | 46 | 46 | 100.0 | 2 | 127 |
| 2009 | Packers | 16 | 27 | 36 | 75.0 | 52 | 48 | 49 | 98.0 | 0 | 129 |
| 2010 | Packers | 16 | 22 | 28 | 78.6 | 56 | 46 | 46 | 100.0 | 2 | 112 |
| 2011 | Packers | 16 | 24 | 28 | 85.7 | 58 | 68 | 69 | 98.6 | 0 | 140 |
| 2012 | Packers | 16 | 21 | 33 | 63.6 | 54 | 50 | 50 | 100.0 | 0 | 113 |
| 2013 | Packers | 16 | 33 | 37 | 89.2 | 57 | 42 | 42 | 100.0 | 0 | 141 |
| 2014 | Packers | 16 | 27 | 33 | 81.8 | 55 | 53 | 55 | 96.4 | 3 | 134 |
| 2015 | Packers | 16 | 24 | 28 | 85.7 | 56 | 36 | 36 | 100.0 | 1 | 108 |
| 2016 | Packers | 16 | 26 | 30 | 86.7 | 53 | 44 | 47 | 93.6 | 1 | 122 |
| 2017 | Packers | 16 | 15 | 19 | 78.9 | 50 | 33 | 35 | 94.3 | 1 | 78 |
| 2018 | Packers | 16 | 30 | 37 | 81.1 | 53 | 34 | 36 | 94.4 | 0 | 124 |
| 2019 | Packers | 16 | 22 | 24 | 91.7 | 54 | 40 | 41 | 97.6 | 0 | 106 |
| 2020 | Packers | 6 | 9 | 9 | 100.0 | 52 | 22 | 23 | 95.7 | 0 | 49 |
| NFL TO | OTALS | 214 | 338 | 415 | 81.4 | 58 | 610 | 623 | 97.9 | 11 | 1,624 |

| MAS | ON CROS | BY'S NF | L POSTSE | ASON K | ICKING S | TATIS | STICS | | | | |
|--------|---------|---------|----------|--------|----------|-------|-------|-----|-------|-----|-----|
| DATE | TEAM | GP | FGM | FGA | PCT. | LG | ХР | XPA | PCT. | BLK | PTS |
| 2007 | Packers | 2 | 2 | 2 | 100.0 | 37 | 8 | 8 | 100.0 | 0 | 14 |
| 2009 | Packers | 1 | 1 | 2 | 50.0 | 20 | 6 | 6 | 100.0 | 0 | 9 |
| 2010 | Packers | 4 | 3 | 4 | 75.0 | 43 | 16 | 16 | 100.0 | 0 | 25 |
| 2011 | Packers | 1 | 2 | 2 | 100.0 | 47 | 2 | 2 | 100.0 | 0 | 8 |
| 2012 | Packers | 2 | 2 | 2 | 100.0 | 31 | 7 | 7 | 100.0 | 0 | 13 |
| 2013 | Packers | 1 | 2 | 2 | 100.0 | 34 | 2 | 2 | 100.0 | 0 | 8 |
| 2014 | Packers | 2 | 7 | 7 | 100.0 | 48 | 3 | 3 | 100.0 | 0 | 24 |
| 2015 | Packers | 2 | 4 | 4 | 100.0 | 43 | 5 | 5 | 100.0 | 0 | 17 |
| 2016 | Packers | 3 | 3 | 4 | 75.0 | 56 | 10 | 10 | 100.0 | 0 | 19 |
| 2019 | Packers | 2 | 0 | 0 | 0.0 | 0 | 6 | 6 | 100.0 | 0 | 6 |
| NFL TO | OTALS | 20 | 26 | 29 | 89.7 | 56 | 65 | 65 | 100.0 | 0 | 143 |

| MAS | ON CROS | BY'S NFL | REGUL | AR SEAS | ON FIE | LD-GOAL | ACCURA | CY STAT | ristics | | |
|--------|---------|----------|-------|---------|--------|---------|--------|---------|---------|-------|-------|
| DATE | TEAM | 1-19 | PCT. | 20-29 | PCT. | 30-39 | PCT. | 40-49 | PCT. | 50+ | PCT. |
| 2007 | Packers | 1-1 | 100.0 | 8-8 | 100.0 | 10-11 | 90.9 | 9-14 | 64.3 | 3-5 | 60.0 |
| 2008 | Packers | 1-1 | 100.0 | 8-8 | 100.0 | 10-13 | 76.9 | 5-6 | 83.3 | 3-6 | 50.0 |
| 2009 | Packers | 1-1 | 100.0 | 13-13 | 100.0 | 7-9 | 77.8 | 4-7 | 57.1 | 2-6 | 33.3 |
| 2010 | Packers | 1-1 | 100.0 | 7-8 | 87.5 | 4-5 | 80.0 | 8-10 | 80.0 | 2-4 | 50.0 |
| 2011 | Packers | 1-1 | 100.0 | 4-5 | 80.0 | 14-14 | 100.0 | 3-5 | 60.0 | 2-3 | 66.7 |
| 2012 | Packers | 0-0 | 0.0 | 5-5 | 100.0 | 5-7 | 71.4 | 9-12 | 75.0 | 2-9 | 22.2 |
| 2013 | Packers | 1-1 | 100.0 | 13-13 | 100.0 | 8-8 | 100.0 | 6-8 | 75.0 | 5-7 | 71.4 |
| 2014 | Packers | 0-0 | 0.0 | 7-7 | 100.0 | 11-12 | 91.7 | 5-7 | 71.4 | 4-7 | 57.1 |
| 2015 | Packers | 1-1 | 100.0 | 7-7 | 100.0 | 4-4 | 100.0 | 8-11 | 72.7 | 4-5 | 80.0 |
| 2016 | Packers | 1-1 | 100.0 | 6-6 | 100.0 | 13-15 | 86.7 | 5-6 | 83.3 | 1-2 | 50.0 |
| 2017 | Packers | 0-0 | 0.0 | 8-8 | 100.0 | 2-4 | 50.0 | 4-4 | 100.0 | 1-3 | 33.3 |
| 2018 | Packers | 0-0 | 0.0 | 4-4 | 100.0 | 10-11 | 90.9 | 11-15 | 73.3 | 5-7 | 71.4 |
| 2019 | Packers | 1-1 | 100.0 | 2-2 | 100.0 | 11-11 | 100.0 | 7-8 | 87.5 | 1-2 | 50.0 |
| 2020 | Packers | 0-0 | 0.0 | 0-0 | 0.0 | 4-4 | 100.0 | 4-4 | 100.0 | 1-1 | 100.0 |
| NFL TO | DTALS | 9-9 | 100.0 | 92-94 | 97.9 | 113-128 | 88.3 | 88-117 | 75.2 | 36-67 | 53.7 |

| MAS | ON CROS | BY'S NFL | POSTSE | ASON F | IELD-GO | AL ACCI | JRACY S | STATISTI | cs | | |
|--------|---------|----------|--------|--------|---------|---------|---------|----------|-------|-----|-------|
| DATE | TEAM | 1-19 | PCT. | 20-29 | PCT. | 30-39 | PCT. | 40-49 | PCT. | 50+ | PCT. |
| 2007 | Packers | 0-0 | 0.0 | 0-0 | 0.0 | 2-2 | 100.0 | 0-0 | 0.0 | 0-0 | 0.0 |
| 2009 | Packers | 0-0 | 0.0 | 1-1 | 100.0 | 0-0 | 0.0 | 0-0 | 0.0 | 0-1 | 0.0 |
| 2010 | Packers | 0-0 | 0.0 | 1-1 | 100.0 | 1-1 | 100.0 | 1-1 | 100.0 | 0-1 | 0.0 |
| 2011 | Packers | 0-0 | 0.0 | 0-0 | 0.0 | 1-1 | 100.0 | 1-1 | 100.0 | 0-0 | 0.0 |
| 2012 | Packers | 0-0 | 0.0 | 1-1 | 100.0 | 1-1 | 100.0 | 0-0 | 0.0 | 0-0 | 0.0 |
| 2013 | Packers | 0-0 | 0.0 | 1-1 | 100.0 | 1-1 | 100.0 | 0-0 | 0.0 | 0-0 | 0.0 |
| 2014 | Packers | 2-2 | 100.0 | 0-0 | 0.0 | 1-1 | 100.0 | 4-4 | 100.0 | 0-0 | 0.0 |
| 2015 | Packers | 0-0 | 0.0 | 2-2 | 100.0 | 1-1 | 100.0 | 1-1 | 100.0 | 0-0 | 0.0 |
| 2016 | Packers | 0-0 | 0.0 | 0-0 | 0.0 | 1-1 | 100.0 | 0-1 | 0.0 | 2-2 | 100.0 |
| 2019 | Packers | 0-0 | 0.0 | 0-0 | 0.0 | 0-0 | 0.0 | 0-0 | 0.0 | 0-0 | 0.0 |
| NFL TO | DTALS | 2-2 | 100.0 | 6-6 | 100.0 | 9-9 | 100.0 | 7-8 | 87.5 | 2-4 | 50.0 |

Points

SINGLE-GAME HIGHS: KICKER

Field Goal Attempts

Field Goals Made 5 vs. Minnesota Vikings, Sep 16, 2018 5 at Minnesota Vikings, Nov 22, 2015

...1 more at 5. 6 vs. Minnesota Vikings, Sep 16, 2018

5 at Detroit Lions, Oct 07, 2018 ...5 more at 5.

Longest Field Goals Made 58 at Minnesota Vikings, Oct 23, 2011 57 at Dallas Cowboys, Dec 15, 2013

...1 more at 57.
7 vs. Chicago Bears, Nov 09, 2014
7 vs. Tennessee Titans, Dec 23, 2012 PATs Made

...1 more at 7.

PAT Attempts

7 vs. Chicago Bears, Nov 09, 2014 7 vs. Tennessee Titans, Dec 23, 2012 ...1 more at 7. 17 vs. Minnesota Vikings, Sep 16, 2018 16 at Minnesota Vikings, Nov 22, 2015

...2 more at 16.

Special Teams Tackles 2 at Dallas Cowboys, Nov 29, 2007
1 at Dallas Cowboys, Oct 06, 2019

...23 more at 1.

| | 07111112 2 7 07 | | | | | | (| | , | | | | |
|--------|-----------------|---|-----|----------|-------|----|----|-----|-----------|-----|-----|-----|-------|
| | | | | FIELD GO | ALS | | | EXT | RA POINTS | 3 | | | |
| DATE | OPPONENT | | FGM | FGA | PCT | LG | XP | XPA | PCT | BLK | PTS | W/L | SCORE |
| 09/13 | at Vikings | Р | 2 | 2 | 100.0 | 43 | 5 | 5 | 100.0 | 0 | 11 | W | 43-34 |
| 09/20 | Lions | Р | 2 | 2 | 100.0 | 43 | 4 | 4 | 100.0 | 0 | 10 | W | 42-21 |
| 09/27 | at Saints | Р | 3 | 3 | 100.0 | 52 | 4 | 4 | 100.0 | 0 | 13 | W | 37-30 |
| 10/05 | Falcons | Р | 1 | 1 | 100.0 | 48 | 3 | 4 | 75.0 | 0 | 6 | W | 30-16 |
| 10/18 | at Buccaneers | Р | 1 | 1 | 100.0 | 39 | 1 | 1 | 100.0 | 0 | 4 | L | 10-38 |
| 10/25 | at Texans | Р | 0 | 0 | 0.0 | 0 | 5 | 5 | 100.0 | 0 | 5 | W | 35-20 |
| 2020 T | OTALS | 6 | 9 | 9 | 100.0 | 52 | 22 | 23 | 95.7 | 0 | 49 | 5-1 | |

Ht: 6-2 | Wt: 238 | Born: February 14, 1997 | NFL Games Played/Started: 2/1 | Acquired: D3-20

AT A GLANCE ...

- » Last name is pronounced duh-gwa-rah.
- » Posted 1,117 receiving yards at the University of Cincinnati, joining Brent Celek (1,135 yards) as the only tight ends in school history to post 1,000-plus receiving yards.
- » Registered 92 career receptions, the most in school history by a tight end, with 77 of those catches coming in his final two seasons.
- » Earned first-team All-American Athletic Conference honors as a senior in 2019 after leading the Bearcats with 39 receptions for 504 yards (12.9 avg.) and seven TDs.
- » His 504 receiving yards in 2019 were the second most in a season by a TE in school annals, trailing only Travis Kelce's 722 yards in 2012.
- Selected by the Packers in the third round (No. 94 overall) of the 2020 NFL Draft, the highest-drafted player out of the University of Cincinnati since Kelce was picked No. 61 overall by Kansas City in 2013.
- » Posted 240 catches for 3,274 yards (13.6 avg.) and 42 TDs at Folsom (Calif.) High School, including 114 receptions for 1,671 yards (14.7 avg.) and 24 TDs as a senior as he earned all-state honors from MaxPrens.

CAREER HIGHLIGHTS

- Selected by the Packers in the third round (No. 94 overall) of the 2020 NFL Draft, becoming the highest-drafted player from the University of Cincinnati since Chiefs TE Travis Kelce in 2013 (No. 61 overall).
- » Became just the fifth player from the University of Cincinnati to be drafted by Green Bay, joining Brandon Underwood (2009), Jay Bachman (1967), Ron Köstelnik (1961) and Fred Radeker (1947)
- Redeker (1947).

 Posted 1,117 receiving yards at the University of Cincinnati, joining Brent Celek (1,135 yards) as the only tight ends in school history to post 1,000-plus receiving yards.
- Registered 92 career receptions, the most in school history

- by a tight end, with 77 of those catches coming in his final two seasons.
- » Appeared in 46 games with 27 starts during his four seasons with the Bearcats and posted 12 TD receptions.
- Earned first-team All-American Athletic Conference honors as a senior in 2019 after leading the Bearcats with 39 receptions for 504 yards (12.9 avg.) and seven TDs.
 His 504 receiving yards in 2019 were the second most in a
- » His 504 receiving yards in 2019 were the second most in a season by a TE in school annals, trailing only Kelce's 722 vards in 2012.
- » As a junior in 2018, earned second-team All-AAC recognition after ranking No. 2 on the Bearcats with 38 catches for 468 yards (12.3 avg.) and five TDs.
- » Posted 240 catches for 3,274 yards (13.6 avg.) and 42 TDs at Folsom (Calif.) High School, including 114 receptions for 1,671 yards (14.7 avg.) and 24 TDs as a senior as he earned all-state honors from MaxPreps.
- » Helped his high school post a 30-1 record over his final two seasons, including a CIF Division I state title as a senior in 2014
- Earned his bachelor's degree and master's degree in sports administration.

2020 SEASON: Played in two games and had one reception for 12 yards...Placed on injured reserve on Oct. 13...At Minnesota (Sept. 13): Started and played 24 snaps in his NFL debut as the Packers opened the game with two tight ends. Became just the second rookie Green Bay TE since the 1970 AFL-NFL merger to start in the season opener (Richard Rodgers, 2014). Helped spring WR Allen Lazard for a 19-yard run late in the first quarter, taking out CB Mike Hughes and S Anthony Harris with a block. Posted his first career catch midway through the second quarter when he hauled in a 12-yarder from QB Aaron Rodgers... Vs. Detroit (Sept. 20): Inactive (ankle/shin)...At New Orleans (Sept. 27): Inactive (ankle)...Vs. Atlanta (Oct. 5): Played seven snaps on offense and one on special teams, but departed late in the fourth quarter with a significant knee injury.

REGULAR SEASON COMPARISON: RECEIVING - MINNESOTA VIKINGS

| DATE OPP | W/L GP/GS | REC | YDS. | AVG. | TD | LG | TGTS | YAC |
|------------------|-----------|-----|------|------|----|----|------|-----|
| 9/13/20 GB @ MIN | W S | 1 | 12 | 12.0 | 0 | 12 | 2 | 11 |
| TOTALS | 1/0 1/1 | 1 | 12 | 12.0 | 0 | 12 | 2 | 11 |

| Josi | AH DEGU | IARA'S N | IFL RE | GULAF | R SEASO | N RUSH | iing/R | ECEI | VING ST | ATISTI | cs | | | | |
|--------|-------------------|----------|--------|-------|---------|--------|--------|------|---------|--------|------|----|----|--|--|
| | RECEIVING RUSHING | | | | | | | | | | | | | | |
| DATE | TEAM | GP | GS | NO. | YDS. | AVG. | LG | TD | NO. | YDS. | AVG. | LG | TD | | |
| 2020 | Packers | 2 | 1 | 1 | 12 | 12.0 | 12 | 0 | 0 | 0 | 0.0 | 0 | 0 | | |
| NFL TO | OTALS | 2 | 1 | 1 | 12 | 12.0 | 12 | 0 | 0 | 0 | 0.0 | 0 | 0 | | |

| Josi | JOSIAH DEGUARA'S NFL REGULAR SEASON RETURN STATISTICS | | | | | | | | | | | | | | |
|--------|---|------|------|------|----|----|-----|----|------|------|----|----|--|--|--|
| | KICKOFF RETURNS PUNT RETURNS | | | | | | | | | | | | | | |
| DATE | TEAM | RET. | YDS. | AVG. | LG | TD | NO. | FC | YDS. | AVG. | LG | TD | | | |
| 2020 | Packers | 0 | 0 | 0.0 | 0 | 0 | 0 | 0 | 0 | 0.0 | 0 | 0 | | | |
| NFL TO | OTALS | 0 | 0 | 0.0 | 0 | 0 | 0 | 0 | 0 | 0.0 | 0 | 0 | | | |

SINGLE-GAME HIGHS: RUSHING/RECEIVING

 Receptions
 1 at Minnesota Vikings, Sep 13, 2020
 Longest Receptions
 12 at Minnesota Vikings, Sep 13, 2020

 Receiving Yards
 12 at Minnesota Vikings, Sep 13, 2020
 All-purpose yards
 12 at Minnesota Vikings, Sep 13, 2020

2020 GAME-BY-GAME REGULAR SEASON STATISTICS (PACKERS)

| | | | | REC | EIVING | | | | RUS | HING | | | | |
|--------|---------------|-----|----------------------|------|--------|------|-------|-----------|------|------|----|----|-------|-------|
| DATE | OPPONENT | P/S | NO. | YDS. | AVG. | LG | TD | NO. | YDS. | AVG. | LG | TD | W/L | SCORE |
| 09/13 | at Vikings | S | 1 | 12 | 12.0 | 12 | 0 | 0 | 0 | 0.0 | 0 | 0 | W | 43-34 |
| 09/20 | Lions | | | | | GAME | INACT | IVE/INJUR | Υ | | | | W | 42-21 |
| 09/27 | at Saints | | GAME INACTIVE/INJURY | | | | | | | | | | W | 37-30 |
| 10/05 | Falcons | Р | 0 | 0 | 0.0 | 0 | 0 | 0 | 0 | 0.0 | 0 | 0 | W | 30-16 |
| 10/18 | at Buccaneers | | INJURED RESERVE | | | | | | | | | | L | 10-38 |
| 10/25 | at Texans | | INJURED RESERVE | | | | | | | | | W | 35-20 | |
| 2020 T | OTALS | 2-1 | 1 | 12 | 12.0 | 12 | 0 | 0 | 0 | 0.0 | 0 | 0 | 5-1 | |

| | | | | KICKOFF | RETURI | NS | | | P | JNT RET | URNS | | | | |
|--------|-----------------|-----|----------------------|---------|--------|-----|---------|----------|------|---------|------|-------|------|-------|-------|
| DATE | OPPONENT | P/S | RET | YDS | AVG | LG | TD | NO | FC | YDS | AVG | LG | TD 1 | W/L | SCORE |
| 09/13 | at Vikings | S | 0 | 0 | 0.0 | 0 | 0 | 0 | 0 | 0 | 0.0 | 0 | 0 | W | 43-34 |
| 09/20 | Lions | | | | | GAN | ME INAC | CTIVE/IN | JURY | | | | | W | 42-21 |
| 09/27 | at Saints | | GAME INACTIVE/INJURY | | | | | | | | | | W | 37-30 | |
| 10/05 | Falcons | Р | 0 | 0 | 0.0 | 0 | 0 | 0 | 0 | 0 | 0.0 | 0 | 0 | W | 30-16 |
| 10/18 | at Buccaneers | | | | | 11 | NJURE | RESER | RVE | | | | | L | 10-38 |
| 10/25 | at Texans | | INJURED RESERVE | | | | | | | | W | 35-20 | | | |
| 2020 T | 2020 TOTALS 2-1 | | 0 | 0 | 0.0 | 0 | 0 | 0 | 0 | 0 | 0.0 | 0 | 0 | 5-1 | |

Ht: 6-0 | Wt: 247 | Born: May 2, 1998 | NFL Games Played/Started: 6/0 | Acquired: D2-20

AT A GLANCE ...

- » Was a three-time All-ACC first-team selection and finished his career as Boston College's all-time leader in rushing yards (4.238). rushing touchdowns (38) and all-purpose yards (4.618).
- Registered 14 career 150-yard rushing games, the most by any ACC player over the last 20 seasons (Lamar Jackson, 13; Dalvin Cook. 12).
- » His four career 200-yard rushing games rank No. 4 in ACC history. while his 20 career 100-yard rushing games are tied for No. 7 in
- ACC annals and No. 2 in BC history.

 Was one of only two FBS players (Wisconsin RB Jonathan Taylor) to finish in the top 15 in the country in rushing yards per game each of the last three seasons (2017-19).
- Posted 1,000-plus yards rushing in each of his three seasons with the Eagles, becoming the first player in school history to register 1.000-plus vards in each of his first three seasons.
- » Earned third-team All-America recognition from *The Associated* Press in 2019 after setting career highs in rushing attempts (318) and rushing yards (1,685), and tying his career best with 14 rushing TDs
- Attended Lawrence Academy in Groton, Mass., where he was named the 2015 NEPSAC Class B co-Player of the Year after leading his team to the ISL and Wayne Sanborn titles.

CAREER HIGHLIGHTS

- Selected by the Packers in the second round (No. 62 overall) of the 2020 NFL Draft, becoming the 16th Boston College player drafted by the Packers and the first since NT B.J. Raji was selected with the No. 9 overall pick in the 2009 NFL Draft
- Became the first Boston College running back to be taken in the first two rounds of the draft since William Green was selected in the first round (No. 16 overall) in the 2002 NFL Draft by the Cleveland Browns.
- Was a three-time All-ACC first-team selection and finished his career as Boston College's all-time leader in rushing yards (4,238), rushing touchdowns (38) and all-purpose yards (4,618).
- Was one of only two FBS players (Wisconsin RB Jonathan Taylor) to finish in the top 15 in the country in rushing yards per game each of the last three seasons (2017-19).
- Posted 1,000-plus yards rushing in each of his three seasons with the Eagles, becoming the first player in school history to register 1,000-plus yards in each of his first three

- » Registered 14 career 150-yard rushing games, the most by any ACC player over the last 20 seasons (Lamar Jackson, 13; Dálvin Cook, 12).
- Despite playing just three seasons, finished his career ranked No. 4 in ACC history in rushing yards. Posted the fourth-best (1,685 yards in 2019) and the fifth-best (1,589 in 2017) single-season rushing totals in school history
- history. As a junior in 2019, set career highs in rushing attempts (318) and rushing yards (1,685), and tied his career best with 14 rushing TDs on his way to earning third-team All-America honors from The Associated Press and first-team All-ACC recognition. Rushed for 1,108 yards and 10 TDs on 227 carries (4.9 avg.
- as a sophomore in 2018 as he earned first-team All-ACC
- Posted 1,589 rushing yards as a true freshman in 2017, the most by a freshman in school history and the second most by a freshman in ACC annals, on his way to being named the ACC Rookie of the Year and the ACC Offensive Rookie of the Vear
- Was named an FWAA Freshman All-American, the first Eagle to be named to the FWAA team since LB Luke Kuechly in 2009. Also earned a spot on the ESPN.com Freshman All-American team.
- Majored in communications.

2020 SEASON: Has appeared in all six games and has 76 rushing yards on 18 carries (4.2 wg)...At Minnesota (Sept. 13): Carried the ball two times for 14 yards (7.0 avg.) in his NFL debut, appearing on five plays. First NFL carry came in the second quarter as he picked up 6 yards...Vs. Detroit (Sept. 20): Had 17 rushing yards on five carries (3.4 avg.), including a career-long 12-yard run on Green Bay's final possession...At New Orleans (Sept. 37): Appeared no pix plays generally law Minnesota. (Sept. 27): Appeared on six plays on special teams...Vs. Atlanta (Oct. 5): Played three snaps on offense and six on special teams and posted a 3-yard carry... At Tampa Bay (Oct. 18): Posted a season-high 31 yards on five carries (6.2 avg.), highlighted by a career-long 20-yard run in the fourth quarter... At Houston (Oct. 25): Carried the ball five times for 11 yards (2.2 avg.) in 14 snaps of action on offense.

AJ DILLON'S NFL REGULAR SEASON RUSHING/RECEIVING STATISTICS

| | | | | | RU | SHING | | | | REC | EIVING | | |
|-------|---------|----|----|-----|------|-------|----|-----|------|------|--------|----|---|
| DATE | TEAM | GP | GS | NO. | YDS. | AVG. | TD | NO. | YDS. | AVG. | LG | TD | |
| 2020 | Packers | 6 | 0 | 18 | 76 | 4.2 | 20 | 0 | 0 | 0 | 0.0 | 0 | 0 |
| NFL T | | | | 18 | 76 | 4.2 | 20 | 0 | 0 | 0 | 0.0 | 0 | 0 |

AJ DILLON'S NFL REGULAR SEASON RETURN STATISTICS

| | | | KICKOFF | RETURNS | | | | | PUNT RETU | JRNS | | |
|-------|---|---|---------|---------|---|---|---|----|-----------|------|----|----|
| DATE | 7. 12. 12. 12. 12. 12. 12. 12. 12. 12. 12 | | | | | | | FC | YDS. | AVG. | LG | TD |
| 2020 | Packers | 0 | 0 | 0.0 | 0 | 0 | 0 | 0 | 0 | 0.0 | 0 | 0 |
| NFL T | DTALS | 0 | 0 | 0.0 | 0 | 0 | 0 | 0 | 0 | 0.0 | 0 | 0 |

SINGLE-GAME HIGHS: RUSHING/RECEIVING

Rush Attempts 5 at Houston Texans, Oct 25, 2020

5 at Tampa Bay Buccaneers, Oct 18, 2020

..1 more at 5.

31 at Tampa Bay Buccaneers, Oct 18, 2020 Rushing Yards

17 vs. Detroit Lions, Sen 20, 2020.

Longest Runs 20 at Tampa Bay Buccaneers, Oct 18, 2020

12 vs. Detroit Lions, Sep 20, 2020 31 at Tampa Bay Buccaneers, Oct 18, 2020

17 vs. Detroit Lions, Sen 20, 2020

2020 GREEN BAY PACKERS

All-purpose vards

| | | | | RU | SHING | | RECEIVING | | | | | | | |
|-------------|---------------|-----|-----|------|-------|----|-----------|-----|------|------|----|----|-----|-------|
| DATE | OPPONENT | P/S | NO. | YDS. | AVG. | LG | TD | NO. | YDS. | AVG. | LG | TD | W/L | SCORE |
| 09/13 | at Vikings | Р | 2 | 14 | 7.0 | 8 | 0 | 0 | 0 | 0.0 | 0 | 0 | W | 43-34 |
| 09/20 | Lions | Р | 5 | 17 | 3.4 | 12 | 0 | 0 | 0 | 0.0 | 0 | 0 | W | 42-21 |
| 09/27 | at Saints | Р | 0 | 0 | 0.0 | 0 | 0 | 0 | 0 | 0.0 | 0 | 0 | W | 37-30 |
| 10/05 | Falcons | Р | 1 | 3 | 3.0 | 3 | 0 | 0 | 0 | 0.0 | 0 | 0 | W | 30-16 |
| 10/18 | at Buccaneers | Р | 5 | 31 | 6.2 | 20 | 0 | 0 | 0 | 0.0 | 0 | 0 | L | 10-38 |
| 10/25 | at Texans | Р | 5 | 11 | 2.2 | 5 | 0 | 0 | 0 | 0.0 | 0 | 0 | W | 35-20 |
| 2020 TOTALS | | 6-0 | 18 | 76 | 4.2 | 20 | 0 | 0 | 0 | 0.0 | 0 | 0 | 5-1 | |

Ht: 5-10 | Wt: 192 | Born: October 7, 1993 | NFL Games Played/Started: 39/0 | Acquired: W (JAX)-19

AT A GLANCE ...

- » Appeared in the final four regular-season games and both postseason contests for the Packers last season after being claimed off waivers from Jacksonville on Dec. 3.
- » Had four punt returns for 51 yards (12.8 avg.) vs. Washington (Dec. 8) in his Green Bay debut, the first time a Packer had four punt returns of 10-plus yards in a game since WR Derrick Mayes posted four at Minnesota on Dec. 1, 1997.
- » Before joining the Packers, played in 31 regular-season games with the Houston Texans (2016-18) and the Jacksonville Jaguars (2019)
- » Appeared in 12 games as a rookie for Houston in 2016, finishing No. 3 in the AFC and No. 8 in the NFL with an average of 9.7 yards on punt returns (27 returns for 261 yards).
- » Finished his San Jose State career ranked No. 1 in school history in all-purpose yards (6,146), kickoff return yards (2,374) and kickoff return TDs (three) and No. 2 in rushing yards (2,803).
- » As a senior in 2015, ranked No. 11 in the country with a school-record 1,601 rushing yards and No. 2 in the nation with a school-record 2,637 all-purpose yards.

2020 SEASON: Has appeared in four games and has 43 rushing yards on four carries (10.8 avg.) and five receptions for 26 yards (5.2 avg.)... Has returned three punts for 11 yards (3.7 avg.) with seven fair catches and seven kickoffs for 136 yards (19.4 avg.)...Was inactive for two contests (wrist)...At Minnesota (Sept. 13): Posted a career-high 38 rushing yards on just three carries (12.7 avg.), highlighted by a career-long 21-yard run early the fourth quarter to the Minnesota 46. Also had a 6-yard reception, a kickoff return for 18 yards and a punt return for zero yards...Vs. Detroit (Sept. 20): Recorded a 4-yard catch and two kickoff returns for 34 yards (17.0 avg.) before departing the game in the fourth quarter (concussion evaluation)...At New Orleans (Sept. 27): Had a 5-yard carry, two receptions for 8 yards (4.0 avg.) and two kickoff returns for 30 yards (15.0 avg.)...Vs. Atlanta (Oct. 5): Posted an 8-yard reception, an 11-yard punt return and two kickoff returns for 54 yards (27.0 avg.), highlighted by a season-long 34-yard return in the third quarter...At Tampa Bay (Oct. 18): Inactive (wrist)...At Houston (Oct. 25): Inactive (wrist)...At Houston (Oct. 25): Inactive (wrist)...

REGULAR SEASON COMPARISON: RECEIVING - MINNESOTA VIKINGS

| DATE OPP | W/L GP/GS | REC | YDS. | AVG. | TD | LG | TGTS | YAC |
|-------------------|-----------|-----|------|------|----|----|------|-----|
| 12/23/19 GB @ MIN | W P | 1 | 6 | 6.0 | 0 | 6 | 1 | 10 |
| 9/13/20 GB @ MIN | W P | 1 | 6 | 6.0 | 0 | 6 | 1 | 10 |
| TOTALS | 2/0 2/0 | 2 | 12 | 6.0 | 0 | 6 | 2 | 20 |

REGULAR SEASON COMPARISON: RUSHING - MINNESOTA VIKINGS

| DATE OPP | W/L GP/GS | CAR | YDS. | AVG. | TD | LG |
|------------------|-----------|-----|------|------|----|----|
| 9/13/20 GB @ MIN | W P | 3 | 38 | 12.7 | 0 | 21 |
| TOTALS | 1/0 1/0 | 3 | 38 | 12.7 | 0 | 21 |

REGULAR SEASON COMPARISON: KICK RETURNS - MINNESOTA VIKINGS

| DATE OPP | W/L GP/GS | NO. | YDS. | AVG. | LG | TD |
|-------------------|-----------|-----|------|------|----|----|
| 10/9/16 HST @ MIN | L P | 2 | 53 | 26.5 | 33 | 0 |
| 9/13/20 GB @ MIN | W P | 1 | 18 | 18.0 | 18 | 0 |
| TOTALS | 1/1 2/0 | 3 | 71 | 23.7 | 33 | 0 |

REGULAR SEASON COMPARISON: PUNT RETURNS - MINNESOTA VIKINGS

| DATE OPP | W/L G | P/GS | NO. | YDS. | AVG. | LG | TD |
|-------------------|-------|------|-----|------|------|----|----|
| 10/9/16 HST @ MIN | L | Р | 2 | 33 | 16.5 | 18 | 0 |
| 12/23/19 GB @ MIN | W | P | 4 | 26 | 6.5 | 11 | 0 |
| 9/13/20 GB @ MIN | W | P | 1 | 0 | 0.0 | 0 | 0 |
| TOTALS | 2/1 | 3/0 | 7 | 59 | 8.4 | 18 | 0 |

TYLER ERVIN'S NFL REGULAR SEASON RUSHING/RECEIVING STATISTICS DATE TEAM GS YDS TD I G 2016 12 3 3.0 3 0 3 18 6.0 9 n Texans 1 2017 0 12 3.0 6 0 8 38 4.8 7 0 Texans 2018 9 0 0 0 0.0 0 0 3 35 11.7 19 0 Texans 0 0 0 0 0 0 0 2019 Jaguars 6 0 0.0 0 0.0 2019 0 1 10 10 0 0 2 11 5.5 6 0 **Packers** 4 10 0 0 2 0 2019 TOTAL 1 10 10.0 10 5.5 6 0 0 **Packers** 4 4 43 10.8 21 5 26 5.2 8 0 NEL TOTALS 128 6.1 0

TYLER ERVIN'S NFL POSTSEASON RUSHING/RECEIVING STATISTICS DATE TEAM GP GS NO. YDS. AVG. LG TD NO. YDS. AVG. LG 2016 Texans 2 0 0 0 0.0 0 0 0 0 0.0 0 0 2019 Packers 0 0 7 7

12.5

12.5

18

18

0

1

7.0

7.0

7

0

0

7

| TYLE | TYLER ERVIN'S NFL REGULAR SEASON RETURN STATISTICS | | | | | | | | | | | | |
|--|--|----|---------|---------|----|---|--------------|----|-----|-----|----|----|--|
| | | | KICKOFF | RETURNS | | | PUNT RETURNS | | | | | | |
| DATE TEAM RET. YDS. AVG. LG TD NO. FC YDS. AVG. LG | | | | | | | | | | | LG | TD | |
| 2016 | Texans | 14 | 263 | 18.8 | 33 | 0 | 27 | 23 | 261 | 9.7 | 57 | 0 | |
| 2017 | Texans | 5 | 93 | 18.6 | 24 | 0 | 8 | 4 | 60 | 7.5 | 21 | 0 | |
| 2018 | Texans | 10 | 253 | 25.3 | 36 | 0 | 21 | 7 | 175 | 8.3 | 27 | 0 | |
| 2019 | Jaguars | 5 | 107 | 21.4 | 25 | 0 | 5 | 0 | 9 | 1.8 | 6 | 0 | |
| 2019 | Packers | 6 | 160 | 26.7 | 45 | 0 | 11 | 10 | 106 | 9.6 | 18 | 0 | |
| 2019 | TOTAL | 11 | 267 | 24.3 | 45 | 0 | 16 | 10 | 115 | 7.2 | 18 | 0 | |
| 2020 | Packers | 7 | 136 | 19.4 | 34 | 0 | 3 | 7 | 11 | 3.7 | 11 | 0 | |
| NFL TO | DTALS | 47 | 1,012 | 21.5 | 45 | 0 | 75 | 51 | 622 | 8.3 | 57 | 0 | |

| TYLE | R ERVIN'S | NFL POS | TSEASO | N RETU | RN ST | ATISTI | cs | | | | | |
|--------|--------------|---------|---------|---------|-------|--------|-----|----|-----------|------|----|----|
| | | | KICKOFF | RETURNS | | | | | PUNT RETU | JRNS | | |
| DATE | TEAM | RET. | YDS. | AVG. | LG | TD | NO. | FC | YDS. | AVG. | LG | TD |
| 2016 | Texans | 1 | 14 | 14.0 | 14 | 0 | 4 | 2 | 23 | 5.8 | 16 | 0 |
| 2019 | Packers | 3 | 41 | 13.7 | 23 | 0 | 1 | 3 | 6 | 6.0 | 6 | 0 |
| NFL TO | NFL TOTALS 4 | | 55 | 13.8 | 23 | 0 | 5 | 5 | 29 | 5.8 | 16 | 0 |

SINGLE-GAME HIGHS: RUSHING/RECEIVING

2

4

NFL TOTALS

0

2

2

25

25

| Rush Attempts | 3 at Minnesota Vikings, Sep 13, 2020 3 vs. Jacksonville Jaguars, Sep 10, 2017 | Kickoff Return Yards | 156 at New England Patriots, Sep 09, 2018 89 at Detroit Lions, Dec 29, 2019 |
|--------------------|---|------------------------|--|
| Rushing Yards | 38 at Minnesota Vikings, Sep 13, 2020 10 at Detroit Lions, Dec 29, 2019 | Longest Kickoff Return | 45 vs. Chicago Bears, Dec 15, 2019 36 at New England Patriots, Sep 09, 2018 |
| Longest Runs | 21 at Minnesota Vikings, Sep 13, 2020 12 at Minnesota Vikings, Sep 13, 2020 | Fair Catches | 5 at New England Patriots, Sep 22, 2016 4 at Minnesota Vikings, Dec 23, 2019 |
| Receptions | 4 vs. Jacksonville Jaguars, Sep 10, 2017 | | 2 more at 4. |
| | 3 at Cincinnati Bengals, Sep 14, 2017 | Punt Return Yards | 57 at Jacksonville Jaguars, Nov 13, 2016 |
| Receiving Yards | 19 at Jacksonville Jaguars, Oct 21, 2018 18 vs. Jacksonville Jaguars, Sep 10, 2017 | Longest Punt Return | 51 vs. Washington, Dec 08, 2019 57 at Jacksonville Jaguars, Nov 13, 2016 |
| Longest Receptions | 19 at Jacksonville Jaguars, Oct 21, 2018 | | 27 vs. New York Giants, Sep 23, 2018 |
| | 12 at New England Patriots, Sep 09, 2018 | Punt Returns | 4 at Minnesota Vikings, Dec 23, 2019 |
| All-purpose yards | 188 at New England Patriots, Sep 09, 2018 121 at Detroit Lions, Dec 29, 2019 | | 4 vs. Washington, Dec 08, 2019 4 more at 4. |
| Kickoff Returns | 5 at New England Patriots, Sep 09, 2018 4 at Detroit Lions, Dec 29, 2019 | Special Teams Tackles | 1 at New England Patriots, Sep 24, 2017 1 at Jacksonville Jaguars, Nov 13, 2016 3 more at 1. |
| | | Miscellaneous Tackles | 1 at Minnesota Vikings, Dec 23, 2019 |

2020 GAME-BY-GAME REGULAR SEASON STATISTICS (PACKERS)

| | | | | RUSHING | | | | | RECEIVING | | | | | |
|--------|-----------------|-----|-----|----------------------|------|------|-------|-------------|-----------|------|----|----|-------|-------|
| | | | | | | | | | | | | | | |
| DATE | OPPONENT | P/S | NO. | YDS. | AVG. | LG | TD | NO. | YDS. | AVG. | LG | TD | W/L | SCORE |
| 09/13 | at Vikings | Р | 3 | 38 | 12.7 | 21 | 0 | 1 | 6 | 6.0 | 6 | 0 | W | 43-34 |
| 09/20 | Lions | Р | 0 | 0 | 0.0 | 0 | 1 | 4 | 4.0 | 4 | 0 | W | 42-21 | |
| 09/27 | at Saints | Р | 1 | 5 | 5.0 | 5 | 0 | 2 | 8 | 4.0 | 5 | 0 | W | 37-30 |
| 10/05 | Falcons | Р | 0 | 0 | 0.0 | 0 | 0 | 1 | 8 | 8.0 | 8 | 0 | W | 30-16 |
| 10/18 | at Buccaneers | | | | | GAME | INACT | TIVE/INJURY | | | | | L | 10-38 |
| 10/25 | at Texans | | | GAME INACTIVE/INJURY | | | | | | | | W | 35-20 | |
| 2020 T | 2020 TOTALS 4-0 | | 4 | 43 | 10.8 | 21 | 0 | 5 | 26 | 5.2 | 8 | 0 | 5-1 | |

| | | | | KICKOFF RETURNS | | | | PUNT RETURNS | | | | | | | |
|--------|-----------------|-----|-----|----------------------|------|-----|---------|--------------|------|-----|------|----|-------|-----|-------|
| DATE | OPPONENT | P/S | RET | YDS | AVG | LG | TD | NO | FC | YDS | AVG | LG | TD | W/L | SCORE |
| 09/13 | at Vikings | Р | 1 | 18 | 18.0 | 18 | 0 | 1 | 1 | 0 | 0.0 | 0 | 0 | W | 43-34 |
| 09/20 | Lions | Р | 2 | 34 | 17.0 | 19 | 0 | 1 | 2 | 0 | 0.0 | 0 | 0 | W | 42-21 |
| 09/27 | at Saints | Р | 2 | 30 | 15.0 | 17 | 0 | 0 | 3 | 0 | 0.0 | 0 | 0 | W | 37-30 |
| 10/05 | Falcons | Р | 2 | 54 | 27.0 | 34 | 0 | 1 | 1 | 11 | 11.0 | 11 | 0 | W | 30-16 |
| 10/18 | at Buccaneers | | | | | GAN | ME INAC | CTIVE/II | JURY | | | | | L | 10-38 |
| 10/25 | at Texans | | | GAME INACTIVE/INJURY | | | | | | | | W | 35-20 | | |
| 2020 T | 2020 TOTALS 4-0 | | 7 | 136 | 19.4 | 34 | 0 | 3 | 7 | 11 | 3.7 | 11 | 0 | 5-1 | |

Ht: 6-4 | Wt: 257 | Born: July 28, 1999 | NFL Games Played/Started: 6/0 | Acquired: D7b-20

AT A GLANCE ...

- » Was drafted by the Packers with the second of two selections in the seventh round (No. 242 overall), a pick obtained from Baltimore in 2018 in exchange for RB Ty Montgomery
- Appeared in 38 games with 24 starts at defensive end during his three seasons at Miami, recording 106 tackles (46 solo), 29 tackles for a loss, 121/2 sacks, four fumble recoveries, four forced fumbles and five passes defensed.
- » Played in 12 games with 11 starts as a junior in 2019 and posted 37 tackles (21 solo), nine tackles for a loss, five sacks and two forced fumbles.
- » Started all 13 games as a sophomore in 2018 and registered a career-high 60 tackles (20 solo), a career-best 17 tackles for a loss and a career-high 51/2 sacks.
- Ranked No. 4 in the Atlantic Coast Conference and No. 2 on the team with the 17 tackles for a loss in 2018.
- » As a senior at Lake Worth (Fla.) Community High School, posted a school-record 18 sacks, 97 tackles and 59 tackles for a loss.
- Became just the second defensive player from the University of Miami (Fla.) to be drafted by the Packers, joining LB Bob McDougal (ninth round, 1947).

CAREER HIGHLIGHTS

- Was drafted by the Packers with the second of two selections in the seventh round (No. 242 overall), a pick obtained from Baltimore in 2018 in exchange for RB Ty Montgomery.
- Became just the second defensive player from the University of Miami (Fla.) to be drafted by the Packers, joining LB Bob

- McDougal (ninth round, 1947). Appeared in 38 games with 24 starts at defensive end during his three seasons at Miami, recording 106 tackles (46 solo), 29 tackles for a loss, 12½ sacks, four fumble recoveries,
- 29 lacknes for a loss, 1272 sacks, four inhibite recoveries, four forced fumbles and five passes defensed. Played in 12 games with 11 starts as a junior in 2019 and posted 37 tackles (21 solo), nine tackles for a loss, five sacks and two forced fumbles.
- Started all 13 games as a sophomore in 2018 and registered a career-high 60 tackles (20 solo), a career-best 17 tackles for a loss and a career-high 5½ sacks.
- Ranked No. 4 in the Atlantic Coast Conference and No. 2 on the team with the 17 tackles for a loss in 2018.
- Saw action in all 13 games for the Hurricanes as a true freshman in 2017, posting nine tackles (five solo), three tackles for a loss and two sacks.
- As a senior at Lake Worth (Fla.) Community High School, posted a school-record 18 sacks, 97 tackles and 59 tackles for a loss.
- Majored in religious studies.

2020 SEASON: Has played in all six contests...At Minnesota (Sept. 13): Played in his first NFL game, seeing action on defense (spt. snaps) and special teams (two snaps)...Vs. Detroit (Sept. 20): Saw action for two snaps on defense...At New Orleans (Sept. 27): Due to injuries, saw increased action on defense, playing in 16 snaps while also seeing action on one play on special teams. Recorded first career solo tackle on defense... Vs. Atlanta (Oct. 5): Played on a season-high 24 defensive snaps... At Tampa Bay (Oct. 18): Saw action on 16 defensive plays, registering a career-best three tackles (two solo)...At Houston (Oct. 25): Played seven snaps on defense and eight on special

| JONA | ATHAN G | ARVIN'S | NFL | RI | ĒG | UI | LAR | SE | ASC | N D | EFE | NSI | VE : | ST/ | λTI | STI | CS | ; | | | | | | | | |
|--------|---------|---------|-----|----|----|----|-----|------|-----|-----|-----|-----|------|-----|-----|-----|----|------|-----|----|---|----|----|----|----|----|
| | | | | | | | T | ACKL | ES | | | IN | TERC | EPT | ION | S | 0. | . FU | MB | | | ST | | | MI | SC |
| DATE | TEAM | GP | GS | TK | S | Α | TFL | YDS | SK | YDS | QBH | NO | YDS | LG | TD | PD | FF | FR | YDS | TK | S | Α | FF | FR | S | Α |
| 2020 | Packers | 6 | 0 | 4 | 2 | 2 | 0 | 0 | 0.0 | 0.0 | 0 | 0 | 0 | 0 | 0 | 0 | 0 | 0 | 0 | 0 | 0 | 0 | 0 | 0 | 0 | 0 |
| NFL TO | OTALS | 6 | 0 | 4 | 2 | 2 | 0 | 0 | 0.0 | 0.0 | 0 | 0 | 0 | 0 | 0 | 0 | 0 | 0 | 0 | 0 | 0 | 0 | 0 | 0 | 0 | 0 |

SINGLE-GAME HIGHS: DEFENSIVE

Total Tackles 3 at Tampa Bay Buccaneers, Oct 18, 2020

1 at New Orleans Saints, Sep 27, 2020

| | | | | | | | _ | | _ | _ | <u>`</u> | _ | _ | _ | -, | _ | | _ | | _ | _ | _ | | |
|--------|---------------|-----|--------|-----|------|-----|-----|-----|-----|------|----------|------|----|----|------|-----|------|-----|------|----|-----|---|-----|-------|
| | | | | T | ACKI | LES | | | INT | TERC | ₽Τ | ON | S | 0. | FUI | MB | | ST | | | MIS | C | | |
| DATE | OPPONENT | P/S | TK S A | SK | YDS | TFL | YDS | QBH | NO | YDS | LG | TD I | PD | FF | FR ' | YDS | TK S | S A | FF I | FR | S | Α | W/L | SCORE |
| 09/13 | at Vikings | Р | 0 0 0 | 0.0 | 0.0 | 0 | 0 | 0 | 0 | 0 | 0 | 0 | 0 | 0 | 0 | 0 | 0 (| 0 0 | 0 | 0 | 0 | 0 | W | 43-34 |
| 09/20 | Lions | Р | 000 | 0.0 | 0.0 | 0 | 0 | 0 | 0 | 0 | 0 | 0 | 0 | 0 | 0 | 0 | 0 (| 0 0 | 0 | 0 | 0 | 0 | W | 42-21 |
| 09/27 | at Saints | Р | 110 | 0.0 | 0.0 | 0 | 0 | 0 | 0 | 0 | 0 | 0 | 0 | 0 | 0 | 0 | 0 (| 0 0 | 0 | 0 | 0 | 0 | W | 37-30 |
| 10/05 | Falcons | Р | 000 | 0.0 | 0.0 | 0 | 0 | 0 | 0 | 0 | 0 | 0 | 0 | 0 | 0 | 0 | 0 (| 0 0 | 0 | 0 | 0 | 0 | W | 30-16 |
| 10/18 | at Buccaneers | Р | 3 1 2 | 0.0 | 0.0 | 0 | 0 | 0 | 0 | 0 | 0 | 0 | 0 | 0 | 0 | 0 | 0 (| 0 0 | 0 | 0 | 0 | 0 | L | 10-38 |
| 10/25 | at Texans | Р | 000 | 0.0 | 0.0 | 0 | 0 | 0 | 0 | 0 | 0 | 0 | 0 | 0 | 0 | 0 | 0 (| 0 0 | 0 | 0 | 0 | 0 | W | 35-20 |
| 2020 T | OTALS | 6-0 | 422 | 0.0 | 0.0 | 0 | 0 | 0 | 0 | 0 | 0 | 0 | 0 | 0 | 0 | 0 | 0 (| 0 0 | 0 | 0 | 0 | 0 | 5-1 | |

Ht: 6-5 | Wt: 277 | Born: December 3, 1997 | NFL Games Played/Started: 21/1 | Acquired: D1a-19

AT A GLANCE ...

- » Ranks No. 2 on the team with five QB hits in 2020 and ranks No. 3 on the team with 1.5 sacks.
- » Played in all 16 games as a rookie and finished No. 5 on the team with 19 QB pressures. Also registered 30 tackles (14 solo), two sacks, three tackles for a loss, a fumble recovery and seven QB
- » Appeared in both 2019 playoff contests and registered two tackles (both assisted) and a QB pressure.
- » Earned first-team All-Big Ten recognition from the league's coaches as a sophomore and as a junior at the University of Michigan, also earning second-team honors from *The Associated Press* in both of those seasons.
- » Was part of Michigan defenses that ranked in the top five in the country in total defense in all three of his seasons with the Wolverines (No. 2 in 2018, No. 3 in 2017, No. 1 in 2016).
- Was named the 2015 All-USA Defensive Player of the Year by USA Today following his senior season at Paramus Catholic (N.J.) High School and was rated as the top prospect in the nation by Rivals.com, Scout.com and ESPN.

2020 SEASON: Has seen action in five games with one start.

registering nine tackles (four solo), five QB hits (No. 2 on the team), 1.5 sacks (No. 3 on the team) and a tackle for a loss...Missed Week 4 with an ankle injury...At Minnesota (Sept. 13): Posted two tackles (one solo) and two QB hits while playing 32 snaps on defense and one on special teams. Hit QB Kirk Cousins late in the second quarter and with just under 10 minutes to go in the fourth quarter, with both plays resulting in incompletions...Vs. Detroit (Sept. 20): Played 33 snaps on defense and one on special teams, recording four tackles (two solo), a team-high 1.5 sacks, a tackle for a loss and was tied for the team lead with two QB hits. In the third quarter, pressured QB Matt Stafford on a play that resulted in an interception returned 7 yards for a TD. Sacked Stafford in the fourth quarter to force a third-and-30 the Lions did not convert and Detroit punted on fourth down. With just over three minutes to play in the game, split a sack of Stafford with LB Preston Smith to force a fourth-and-16 the Lions did not convert...At New Orleans (Sept. 27): Suffered an ankle injury during the game that limited him to 18 snaps on defense...Vs. Atlanta (Oct. 5): inactive (ankle)...At Tampa Bay (Oct. 18): Returned from injury and played 17 snaps on defense, recording two tackles (one solo) and a QB hit, and four snaps on special teams...At Houston (Oct. 25): Saw action on 44 defensive snaps and three special teams plays.

REGULAR SEASON COMPARISON: DEFENSIVE - MINNESOTA VIKINGS

| | | | | | | | | | TACI | KLES | | N | IISC | |
|--------------------|-----|-------|-----|------|------|------|------|-----|------|------|-----|----|------|----|
| DATE OPP | W/L | GP/GS | TOT | SOLO | ASST | SACK | YDS. | INT | TFL | PD | QBH | TD | FF | FR |
| 9/15/19 GB vs. MIN | W | Р | 0 | 0 | 1 | 0.0 | 0 | 0 | 0 | 0 | 0 | 0 | 0 | 0 |
| 12/23/19 GB @ MIN | W | Р | 2 | 0 | 2 | 0.0 | 0 | 0 | 0 | 0 | 1 | 0 | 0 | 0 |
| 9/13/20 GB @ MIN | W | Р | 2 | 1 | 1 | 0.0 | 0 | 0 | 0 | 0 | 2 | 0 | 0 | 0 |
| TOTALS | 3/0 | 3/0 | 4 | 1 | 4 | 0.0 | 0 | 0 | 0 | 0 | 3 | 0 | 0 | 0 |

RASHAN GARY'S NFL REGULAR SEASON DEFENSIVE STATISTICS YDS LG TD PD FF S A TFL YDS SK YDS QBH NO FR YDS TK S A FF FR S DATE TFAM TK 30 14 16 16 2.0 13.0 0 0 0 0 0 0 2019 Packers 16 0 3 7 0 0 0 0 0 0 1 0 0 5 1 9 4 5 1 10 1.5 12.5 5 0 0 0 0 0 0 0 0 0 0 0 0 0 0 0 2020 Packers 0 0 0 26 3.5 25.5 12 0 0 0 0 0 0 NFL TOTALS 21 1 39 18 21 4

| RAS | HAN GAR | RY'S NFL P | osi | TS | EΑ | S | ON | DEF | EN: | SIVE | ST | \TI | STIC | s | | | | | | | | | | | | |
|-------|---------|------------|-----|----|----|---|-----|------|-----|------|-----|-----|------|----|----|----|----|------|-----|----|---|----|----|----|-----|----|
| | | | | | | | T | ACKL | ES | | | IN | TERC | | | | | . FU | MB | | | ST | | | MIS | SC |
| DATE | TEAM | GP | GS | TK | S | Α | TFL | YDS | SK | YDS | QBH | NO | YDS | LG | TD | PD | FF | FR | YDS | TK | S | Α | FF | FR | S | Α |
| 2019 | Packers | 2 | 0 | 2 | 0 | 2 | 0 | 0 | 0.0 | 0.0 | 0 | 0 | 0 | 0 | 0 | 0 | 0 | 0 | 0 | 0 | 0 | 0 | 0 | 0 | 0 | 0 |
| NFL T | OTALS | 2 | 0 | 2 | 0 | 2 | 0 | 0 | 0.0 | 0.0 | 0 | 0 | 0 | 0 | 0 | 0 | 0 | 0 | 0 | 0 | 0 | 0 | 0 | 0 | 0 | 0 |

SINGLE-GAME HIGHS: DEFENSIVE

Total Tackles 6 vs. Denver Broncos, Sep 22, 2019 4 vs. Detroit Lions, Sep 20, 2020

...2 more at 4.

1.5 vs. Detroit Lions, Sep 20, 2020 1.0 vs. Chicago Bears, Dec 15, 2019

...1 more at 1.0.

Fumble Recoveries

1 vs. Denver Broncos, Sep 22, 2019

1 vs. Detroit Lions, Sep 20, 2020

1 vs. Chicago Bears, Dec 15, 2019

...2 more at 1.

Sacks

7

| | | | | | 1 | ACKL | .ES | | | INT | TERCI | EPT | ION | S | 0. | FUI | ИB | | S | Г | | MIS | SC | | |
|--------|---------------|-----|----|-----|-----|------|-----|-----|-----|-----|-------|-----|------|-----|----|------|-----|----|-----|------|---|-----|----|-----|-------|
| DATE | OPPONENT | P/S | TK | S A | SK | YDS | TFL | YDS | QBH | NO | YDS | LG | TD | PD | FF | FR ' | YDS | ΤK | S A | FF I | R | S | Α | W/L | SCORE |
| 09/13 | at Vikings | Р | 2 | 1 1 | 0.0 | 0.0 | 0 | 0 | 2 | 0 | 0 | 0 | 0 | 0 | 0 | 0 | 0 | 0 | 0 0 | 0 | 0 | 0 | 0 | W | 43-34 |
| 09/20 | Lions | Р | 4 | 2 2 | 1.5 | 12.5 | 1 | 10 | 2 | 0 | 0 | 0 | 0 | 0 | 0 | 0 | 0 | 0 | 0 0 | 0 | 0 | 0 | 0 | W | 42-21 |
| 09/27 | at Saints | S | 1 | 0 1 | 0.0 | 0.0 | 0 | 0 | 0 | 0 | 0 | 0 | 0 | 0 | 0 | 0 | 0 | 0 | 0 0 | 0 | 0 | 0 | 0 | W | 37-30 |
| 10/05 | Falcons | | | | | | | | G/ | AME | INAC | TIV | E/IN | IJŰ | RY | | | | | | | | | W | 30-16 |
| 10/18 | at Buccaneers | Р | 2 | 1 1 | 0.0 | 0.0 | 0 | 0 | 1 | 0 | 0 | 0 | 0 | 0 | 0 | 0 | 0 | 0 | 0 0 | 0 | 0 | 0 | 0 | L | 10-38 |
| 10/25 | at Texans | Р | 0 | 0 0 | 0.0 | 0.0 | 0 | 0 | 0 | 0 | 0 | 0 | 0 | 0 | 0 | 0 | 0 | 0 | 0 0 | 0 | 0 | 0 | 0 | W | 35-20 |
| 2020 T | OTALS | 5-1 | 9 | 4 5 | 1.5 | 12.5 | 1 | 10 | 5 | 0 | 0 | 0 | 0 | 0 | 0 | 0 | 0 | 0 | 0 0 | 0 | 0 | 0 | 0 | 5-1 | |

Ht: 5-11 | Wt: 197 | Born: February 2, 1995 | NFL Games Played/Started: 15/1 | Acquired: FA-18

AT A GLANCE ...

- » Played in two games with one start last season and posted seven tackles (four solo) and a pass defensed before being placed on injured reserve (ankle) on Sept. 16, 2019. Was activated from injured reserve on Jan. 18, 2020, but was inactive for the NFC Championship Game.
- » Played in eight games as a rookie before being placed on injured reserve (ankle) on Dec. 8, 2018. Registered three tackles (two solo), a sack and a pass defensed on defense as well as contributing on special teams with five tackles, a forced fumble and a 26-yard carry on a fake punt.
- » Started 39 of 58 games played in five years for James Madison, amassing 292 tackles (161 solo) and five tackles for a loss. Posted 34 passes defensed as well as 14 interceptions for 258 return yards, both school records.
- Was a first-team All-Colonial Athletic Association honoree as a fifth-year senior in 2017 after posting 82 tackles (44 solo), five interceptions, 12 passes defensed, a forced fumble and a fumble
- » Attended First Colonial (Virginia Beach, Va.) High School, where he lettered at RB, WR, CB and S for one season. Intercented five passes on defense and had 900 yards of total offense and five TDs as a WR in his lone varsity season, earning first-team All-Beach

2020 SEASON: Has played in five games and has posted 19 tackles (13 solo), one sack, one tackle for a loss, one quarterback hit and two passes defensed...Also has two tackles on special teams...Was inactive for one contest (quadricep)...At Minnesota teams...Was inactive for one contest (quadricep)...At Minnesota (Sept. 13): Inactive (quadricep)...Vs. Detroit (Sept. 20): Played on 21 snaps on defense and four snaps on special teams in his season debut, making two tackles (both solo) on defense...At New Orleans (Sept. 27): Saw action on six plays on defense and 12 plays on special teams, making one assisted tackle on defense...Vs. Atlanta (Oct. 5): Played 50 snaps and registered a career-high seven tackles (four solo), a sack, a tackle for a loss and a quarterback hit. Also played 12 snaps on special teams and made a tackle. With 1.55 remaining in the sepond quarter, rapade a tackle. made a tackle. With 1:55 remaining in the second guarter, ran down QB Matt Ryan for an 11-yard sack... At Tampa Bay (Oct. 18): Recorded two solo tackles while playing 24 snaps on defense. Also played 17 snaps on special teams. At Houston (Oct. 25): Played 34 snaps on defense, matching his career high with seven total tackles (five solo) while setting a career high with two passes defensed before exiting the game with an oblique injury. Also recorded one tackle on seven special teams snaps.

REGULAR SEASON COMPARISON: DEFENSIVE - MINNESOTA VIKINGS

| | | | | | | | | TAC | KLES | | - 1 | MISC | |
|--------------------|----------|-------|------|------|------|------|-----|-----|------|-----|-----|------|----|
| DATE OPP | W/L GP/G | S TOT | SOLO | ASST | SACK | YDS. | INT | TFL | PD | QBH | TD | FF | FR |
| 9/15/19 GB vs. MIN | W P | 1 | 0 | 1 | 0.0 | 0 | 0 | 0 | 0 | 0 | 0 | 0 | 0 |
| TOTALS | 1/0 1/0 | 1 | 0 | 1 | 0.0 | 0 | 0 | 0 | 0 | 0 | 0 | 0 | 0 |

| RAVI | EN GREE | NE'S NFL F | REG | JL/ | \R | SEA | SON | DE | FEN | SIV | E S | TAT | IST | TIC: | s | | | | | | | | | | |
|--------|---------|------------|------|-----|-----|-----|-------|-----|------|-----|-----|------|-----|------|----|----|----|-----|----|---|----|----|----|----|----|
| | | | | | | T/ | ACKLE | S | | | IN | TERC | EPT | ION | S | 0. | FU | MB | | | ST | | | MI | SC |
| DATE | TEAM | GP | GS T | K S | A | TFL | YDS | SK | YDS | QBH | NO | YDS | LG | TD | PD | FF | FR | YDS | TK | S | Α | FF | FR | S | Α |
| 2018 | Packers | 8 | 0 | 3 : | 2 1 | 1 | 12 | 1.0 | 12.0 | 1 | 0 | 0 | 0 | 0 | 1 | 0 | 0 | 0 | 2 | 2 | 0 | 1 | 0 | 0 | 0 |
| 2019 | Packers | 2 | 1 | 7 4 | 1 3 | 0 | 0 | 0.0 | 0.0 | 0 | 0 | 0 | 0 | 0 | 1 | 0 | 0 | 0 | 0 | 0 | 0 | 0 | 0 | 0 | 0 |
| 2020 | Packers | 5 | 0 1 | 9 1 | 3 6 | 1 | 11 | 1.0 | 11.0 | 1 | 0 | 0 | 0 | 0 | 2 | 0 | 0 | 0 | 2 | 1 | 1 | 0 | 0 | 0 | 0 |
| NFL TO | OTALS | 15 | 1 2 | 9 1 | 10 | 2 | 23 | 2.0 | 23.0 | 2 | 0 | 0 | 0 | 0 | 4 | 0 | 0 | 0 | 4 | 3 | 1 | 1 | 0 | 0 | 0 |

SINGLE-GAME HIGHS: DEFENSIVE

Total Tackles 7 at Houston Texans, Oct 25, 2020 7 vs. Atlanta Falcons, Oct 05, 2020 1.0 vs. Atlanta Falcons, Oct 05, 2020 Sacks 1.0 vs. Miami Dolphins. Nov 11, 2018 Passes Defensed 2 at Houston Texans, Oct 25, 2020

1 at Chicago Bears, Sep 05, 2019

...1 more at 1.

Tackles For Loss 1 vs. Atlanta Falcons, Oct 05, 2020 1 vs. Miami Dolphins, Nov 11, 2018 Special Teams Tackles

1 at Houston Texans, Oct 25, 2020 1 vs. Atlanta Falcons, Oct 05, 2020 2 more at 1.

Special Teams Forced Fumbles 1 vs. San Francisco 49ers, Oct 15, 2018

2020 CAME BY CAME BECLUAD SEASON STATISTICS (BACKERS)

| 2020 | GAIVIE-B 1-G | WIAIE L | CEC | UL | MK | JEA | 130 | N 3 | IAI | 131 | 103 | (F | AC | N | -KS | ') | | | | | | | | |
|--------|---------------|---------|-----|------|-----|------|-----|-----|-----|-----|------|------|------|-----|------|------|---|------|-----|-----|----|-----|-----|-------|
| | | | | | T | ACKL | ES. | | | IN | TERC | EPT | ION | S | 0. | FUME | 3 | | ST | | IV | ISC | | |
| DATE | OPPONENT | P/S | TK | S A | SK | YDS | TFL | YDS | QBH | NO | YDS | LG | TD I | PD | FF F | R YE | S | TK S | A F | F F | 3 | S A | W/L | SCORE |
| 09/13 | at Vikings | | | | | | | | GA | ME | INAC | ΓIVE | /IN | JUF | RΥ | | | | | | | | W | 43-34 |
| 09/20 | Lions | Р | 2 | 2 0 | 0.0 | 0.0 | 0 | 0 | 0 | 0 | 0 | 0 | 0 | 0 | 0 | 0 | 0 | 0 0 | 0 | 0 (| | 0 0 | W | 42-21 |
| 09/27 | at Saints | Р | 1 | 0 1 | 0.0 | 0.0 | 0 | 0 | 0 | 0 | 0 | 0 | 0 | 0 | 0 | 0 | 0 | 0 0 | 0 | 0 (| | 0 0 | W | 37-30 |
| 10/05 | Falcons | Р | 7 | 4 3 | 1.0 | 11.0 | 1 | 11 | 1 | 0 | 0 | 0 | 0 | 0 | 0 | 0 | 0 | 11 | 0 | 0 (| | 0 0 | W | 30-16 |
| 10/18 | at Buccaneers | Р | 2 | 2 0 | 0.0 | 0.0 | 0 | 0 | 0 | 0 | 0 | 0 | 0 | 0 | 0 | 0 | 0 | 0 0 | 0 | 0 (| | 0 0 | L | 10-38 |
| 10/25 | at Texans | Р | 7 | 5 2 | 0.0 | 0.0 | 0 | 0 | 0 | 0 | 0 | 0 | 0 | 2 | 0 | 0 | 0 | 1 0 | 1 | 0 (| | 0 0 | W | 35-20 |
| 2020 T | OTALS | 5-0 | 19 | 13 6 | 1.0 | 11.0 | 1 | 11 | 1 | 0 | 0 | 0 | 0 | 2 | 0 | 0 | 0 | 2 1 | 1 | 0 (| ונ | 0 0 | 5-1 | |

Ht: 6-0 | Wt: 196 | Born: September 18, 1994 | NFL Games Played/Started: 10/0 | Acquired: D6a-19

AT A GLANCE ...

- » Appeared in four games as a rookie in 2019, seeing time on special teams and defense.
- Played in 42 games with 35 starts at the University of Toledo, totaling 114 tackles (85 solo), two interceptions, 29 passes defensed, a forced fumble and a fumble recovery
- As a senior in 2018, started all 13 games and set career highs in tackles (43), solo tackles (33) and passes defensed (13, tied for No. 1 in the Mid-American Conference)
- » Began his collegiate career as a walk-on, earning a scholarship after the 2016 season. Was awarded the team's Binder Memorial Award as the team's top walk-on in 2016, and was UT's 2018 nominee for the Burlsworth Trophy, awarded annually to the best player in the nation who began his career as a walk-on.
- Earned all-county and all-conference honors in his junior and senior seasons at Burlington Township (N.J.) High School.

2020 SEASON: Has played in all six games and has registered two solo tackles and two passes defensed. Has also made one special teams tackle...At Minnesota (Sept. 13): Appeared on 10 plays on special teams, notching the first assisted special teams plays on special teams, notoning the first assisted special teams tackle of his NFL career on kickoff coverage at the end of the third quarter...Vs. Detroit (Sept. 20): Played on five plays on defense and 12 on special teams... At New Orleans (Sept. 27): Saw action on nine snaps on special teams...Vs. Atlanta (Oct. 5): Played 12 snaps on defense, recording his first career tackle and two passes defensed. Late in the fourth quarter, hit WR Olamide Zaccheaus as the pass arrived to force an incompletion and record his first as the pass arrived to force an incompletion and record his first career pass defensed. On the game's final play, punched the ball out of WR Christian Blake's hands to force another incompletion... At Tampa Bay (Oct. 18): Saw action on five defensive plays, making a solo tackle. Also appeared on 13 plays on special teams... At Houston (Oct. 25): Appeared on 18 plays on special teams.

KA'DAR HOLLMAN'S NFL REGULAR SEASON DEFENSIVE STATISTICS DATE TEAM GP YDS SK YDS OBH NO YDS LG TD PD FF FR YDS TK S A FF FR TK S A TEL 0 2019 Packers 4 0 0 0 0 0 0.0 0.0 0 0 0 0 0 0 0 0 0 0 0 0 0 0 0 0 2 2 0 0 0.0 0 0 0 0 0 2 0 0 ol 1 0 1 0 0 0 0 6 0.0 2020 Packers 0 2 2 0 0 0.0 0.0 0 0 0 0 0 2 0 0 0 1 0 1 0 0 0 0 NEL TOTALS 10

SINGLE-GAME HIGHS: DEFENSIVE

Total Tackles 1 at Tampa Bay Buccaneers, Oct 18, 2020 Special Teams Tackles

Passes Defensed 2 vs. Atlanta Falcons, Oct 05, 2020

1 at Minnesota Vikings, Sep 13, 2020 1 vs. Atlanta Falcons, Oct 05, 2020

| | OAIIIE DI O | | · | | | | | | | - 1. | | | | ٠, | | | | | | | | | |
|--------|---------------|-----|-----------|------|-----|-----|-----|-----|------|------|-----|----|----|-----|-----|------|-----|----|----|-----|---|-----|-------|
| | | | | TACK | LES | | | IN. | TERC | EPT | ION | S | 0. | FUI | MB | | S | T | | MIS | C | | |
| DATE | OPPONENT | P/S | TK S A SI | YDS | TFL | YDS | QBH | NO | YDS | LG | TD | PD | FF | FR | YDS | TK S | S A | FF | FR | S | Α | W/L | SCORE |
| 09/13 | at Vikings | Р | 0.0 0 0.0 | 0.0 | 0 | 0 | 0 | 0 | 0 | 0 | 0 | 0 | 0 | 0 | 0 | 1 (| 0 1 | 0 | 0 | 0 | 0 | W | 43-34 |
| 09/20 | Lions | Р | 0.0 0 0.0 | 0.0 | 0 | 0 | 0 | 0 | 0 | 0 | 0 | 0 | 0 | 0 | 0 | 0 (| 0 0 | 0 | 0 | 0 | 0 | W | 42-21 |
| 09/27 | at Saints | Р | 0.0 0 0.0 | 0.0 | 0 | 0 | 0 | 0 | 0 | 0 | 0 | 0 | 0 | 0 | 0 | 0 (| 0 0 | 0 | 0 | 0 | 0 | W | 37-30 |
| 10/05 | Falcons | Р | 1 1 0 0.0 | 0.0 | 0 | 0 | 0 | 0 | 0 | 0 | 0 | 2 | 0 | 0 | 0 | 0 (| 0 0 | 0 | 0 | 0 | 0 | W | 30-16 |
| 10/18 | at Buccaneers | Р | 1 1 0 0.0 | 0.0 | 0 | 0 | 0 | 0 | 0 | 0 | 0 | 0 | 0 | 0 | 0 | 0 (| 0 0 | 0 | 0 | 0 | 0 | L | 10-38 |
| 10/25 | at Texans | Р | 0.0 0 0.0 | 0.0 | 0 | 0 | 0 | 0 | 0 | 0 | 0 | 0 | 0 | 0 | 0 | 0 (| 0 0 | 0 | 0 | 0 | 0 | W | 35-20 |
| 2020 T | OTALS | 6-0 | 2 2 0 0.0 | 0.0 | 0 | 0 | 0 | 0 | 0 | 0 | 0 | 2 | 0 | 0 | 0 | 1 (| 0 1 | 0 | 0 | 0 | 0 | 5-1 | |

Ht: 6-0 | Wt: 196 | Born: April 3, 1996 | NFL Games Played/Started: 36/12 | Acquired: D2-18

AT A GLANCE ...

- » Played in 14 regular-season games in 2019, posting four tackles (two solo) on defense and six tackles on special teams while also appearing in the NFC Championship Game and registering a tackle on special teams
- » Played in all 16 games with 10 starts as a rookie in 2018 and posted 59 tackles (37 solo), a tackle for a loss, a QB pressure and 13 passes defensed (No. 2 on the team). Added three tackles on special teams and a recovery of a blocked punt for a TD.
- » Named a permanent team captain on defense for lowe in 2017 and was a consensus first-team All-American as well as first-team All-Big Ten by the league's coaches and media.
- Set career highs as a junior in 2017 in games started (13), tackles (48), solo tackles (34), passes defensed (26, No. 1 in the nation), interception return yards (168, No. 2 in the nation) and forced fumbles (one), while his career-best eight interceptions led the nation and tied the single-season school record.
- Along with football, lettered four times in basketball and three times in track and field at Lake Dallas High School in Corinth, Texas.

2020 SEASON: Played in all six games (two starts), seeing time on defense and special teams...At Minnesota (Sept. 13): Saw action on two plays on defense and 14 plays on special teams, but did not record a statistic... Vs. Detroit (Sept. 20): Played five but did not record a statistic... Vs. Detroit (Sept. 20): Played five snaps on defense and 19 on special teams, recording one pass defensed and returning one punt for 6 yards. It was his third career punt return and first since 2018... At New Orleans (Sept. 27): Saw action on 16 snaps on special teams... Vs. Atlanta (Oct. 5): Played in a season high 28 snaps on defense, recording two solo tackles, and saw action on 11 special teams plays... At Tampa Bay (Oct. 18): Started in place of injured CB Kevin King and was one of two players (Adrian Amos) to play all 65 defensive snaps, finishing tied for No. 2 on the team with six tackles (five solo). Also saw action on 10 plays on special teams. Slashed into the backfield and stopped RB LeSean McCoy for a gain of 1 yard on third-and-2 to force a punt in the first quarter. At Houston on third-and-2 to force a punt in the first guarter... At Houston (Oct. 25): Started in place of injured CB Kevin King for the second straight week and played on all 68 defensive snaps as well as nine special teams plays, finishing with four solo tackles and a tackle for a loss. In the first quarter, stopped RB David Johnson for a loss of 1-yard on third-and-1 to force a punt.

REGULAR SEASON COMPARISON: DEFENSIVE - MINNESOTA VIKINGS

| | | | | | | | | | | TAC | KLES | | N | IISC | |
|---------|------------|-------|-------|-----|------|------|------|------|-----|-----|------|-----|----|------|----|
| DATE | OPP | W/L/T | GP/GS | TOT | SOLO | ASST | SACK | YDS. | INT | TFL | PD | QBH | TD | FF | FR |
| 9/16/18 | GB vs. MIN | T | Р | 3 | 2 | 1 | 0.0 | 0 | 0 | 0 | 0 | 0 | 0 | 0 | 0 |
| 11/25/1 | 8 GB @ MIN | L | S | 9 | 7 | 2 | 0.0 | 0 | 0 | 0 | 1 | 0 | 0 | 0 | 0 |
| TOTALS | } | 0/1/1 | 2/1 | 12 | 9 | 3 | 0.0 | 0 | 0 | 0 | 1 | 0 | 0 | 0 | 0 |

| JOSH | 1 JACKS | ON'S NFL R | EGU | LA | R S | SEA: | SON | DE | FEN | ISIV | E S | TAT | IST | ГІС | s | | | | | | | | | | |
|--------|---------|------------|------|----|-----|------|------|-----|-----|------|------|------|-----|-----|----|----|------|-----|----|---|----|----|----|----|----|
| | | | | | | TA | CKLE | S | | | - IN | TERC | EPT | ION | S | 0. | . FU | MB | | | ST | | | MI | SC |
| DATE | TEAM | GP 0 | S TK | S | Α | TFL | YDS | SK | YDS | QBH | NO | YDS | LG | TD | PD | FF | FR | YDS | TK | S | Α | FF | FR | S | Α |
| 2018 | Packers | 16 1 | 0 59 | 37 | 22 | 1 | - 1 | 0.0 | 0.0 | 0 | 0 | 0 | 0 | 0 | 13 | 0 | 0 | 0 | 4 | 4 | 0 | 0 | 1 | 0 | 0 |
| 2019 | Packers | 14 | 0 4 | 2 | 2 | 0 | 0 | 0.0 | 0.0 | 0 | 0 | 0 | 0 | 0 | 0 | 0 | 0 | 0 | 5 | 5 | 0 | 0 | 0 | 0 | 0 |
| 2020 | Packers | 6 | 2 12 | 11 | 1 | 1 | 1 | 0.0 | 0.0 | 0 | 0 | 0 | 0 | 0 | 1 | 0 | 0 | 0 | 0 | 0 | 0 | 0 | 0 | 0 | 0 |
| NFL TO | OTALS | 36 1 | 2 75 | 50 | 25 | 2 | 2 | 0.0 | 0.0 | 0 | 0 | 0 | 0 | 0 | 14 | 0 | 0 | 0 | 9 | 9 | 0 | 0 | 1 | 0 | 0 |

| JOSI | 1 JACKS | ON'S NFL | POS | ST | SE | A | SON | I DE | FEN | ISIV | E S1 | ΙAΤ | ISTI | CS | | | | | | | | | | | | |
|-------|---------|----------|-----|----|----|---|-----|------|-----|------|------|-----|------|-----|-----|----|----|------|-----|----|---|----|----|----|----|----|
| | | | | | | | T | ACKL | ES | | | IN | TERC | EPT | ION | S | 0. | . FU | МВ | | | ST | | | MI | SC |
| DATE | TEAM | GP | GS | TK | S | Α | TFL | YDS | SK | YDS | QBH | NO | YDS | LG | TD | PD | FF | FR | YDS | TK | S | Α | FF | FR | S | Α |
| 2019 | Packers | 1 | 0 | 0 | 0 | 0 | 0 | 0 | 0.0 | 0.0 | 0 | 0 | 0 | 0 | 0 | 0 | 0 | 0 | 0 | 1 | 1 | 0 | 0 | 0 | 0 | 0 |
| NFL T | OTALS | 1 | 0 | 0 | 0 | 0 | 0 | 0 | 0.0 | 0.0 | 0 | 0 | 0 | 0 | 0 | 0 | 0 | 0 | 0 | 1 | 1 | 0 | 0 | 0 | 0 | 0 |

SINGLE-GAME HIGHS: DEFENSIVE

Total Tackles 9 at Minnesota Vikings, Nov 25, 2018 7 vs. Buffalo Bills. Sep 30, 2018 Passes Defensed 2 vs. Atlanta Falcons, Dec 09, 2018 2 at New England Patriots, Nov 04, 2018

..2 more at 2.

Tackles For Loss 1 at Houston Texans, Oct 25, 2020

1 vs. Chicago Bears, Sep 09, 2018

Special Teams Tackles 2 at San Francisco 49ers, Nov 24, 2019 1 at Minnesota Vikings, Dec 23, 2019

.6 more at 1. Special Teams Fumble Recoveries 1 at Chicago Bears, Dec 16, 2018

| | | | | | T | ACKL | ES. | | | IN | TERCI | PT | ION | S | 0. | FUM | IB | | S | Г | | MIS | C | | |
|--------|---------------|-----|----|------|-----|------|-----|-----|-----|----|-------|----|-----|----|----|------|----|----|-----|------|---|-----|---|-----|-------|
| DATE | OPPONENT | P/S | TK | S A | SK | YDS | TFL | YDS | QBH | NO | YDS | LG | TD | PD | FF | FR Y | DS | TK | S A | FF F | R | S | Α | W/L | SCORE |
| 09/13 | at Vikings | Р | 0 | 0 0 | 0.0 | 0.0 | 0 | 0 | 0 | 0 | 0 | 0 | 0 | 0 | 0 | 0 | 0 | 0 | 0 0 | 0 | 0 | 0 | 0 | W | 43-34 |
| 09/20 | Lions | Р | 0 | 0 0 | 0.0 | 0.0 | 0 | 0 | 0 | 0 | 0 | 0 | 0 | 1 | 0 | 0 | 0 | 0 | 0 0 | 0 | 0 | 0 | 0 | W | 42-21 |
| 09/27 | at Saints | Р | 0 | 0 0 | 0.0 | 0.0 | 0 | 0 | 0 | 0 | 0 | 0 | 0 | 0 | 0 | 0 | 0 | 0 | 0 0 | 0 | 0 | 0 | 0 | W | 37-30 |
| 10/05 | Falcons | Р | 2 | 2 (| 0.0 | 0.0 | 0 | 0 | 0 | 0 | 0 | 0 | 0 | 0 | 0 | 0 | 0 | 0 | 0 0 | 0 | 0 | 0 | 0 | W | 30-16 |
| 10/18 | at Buccaneers | S | 6 | 5 1 | 0.0 | 0.0 | 0 | 0 | 0 | 0 | 0 | 0 | 0 | 0 | 0 | 0 | 0 | 0 | 0 0 | 0 | 0 | 0 | 0 | L | 10-38 |
| 10/25 | at Texans | S | 4 | 4 (| 0.0 | 0.0 | 1 | 1 | 0 | 0 | 0 | 0 | 0 | 0 | 0 | 0 | 0 | 0 | 0 0 | 0 | 0 | 0 | 0 | W | 35-20 |
| 2020 T | OTALS | 6-2 | 12 | 11 1 | 0.0 | 0.0 | 1 | 1 | 0 | 0 | 0 | 0 | 0 | 1 | 0 | 0 | 0 | 0 | 0 0 | 0 | 0 | 0 | 0 | 5-1 | |

Ht; 6-5 | Wt; 311 | Born: December 26, 1995 | NFL Games Played/Started; 22/20 | Acquired: D2-19

AT A GLANCE ...

- » Played in all 16 games and started the final 14 contests of the season at left guard as a rookie in 2019, taking over for injured G Lane Taylor in Week 3.
- Was named to the PFWA All-Rookie team, only the second Packers guard to be selected since 1974 (Daryn Colledge, 2006)
- Helped clear the way for RB Aaron Jones, who posted a career-high 1,084 rushing yards and a career-best 16 rushing TDs, which was tied for the NFL lead in 2019 and was the second most in team history behind only FB Jim Taylor (19 in 1962).

 Selected by the Packers in the second round (No. 44 overall) of the
- 2019 NFL Draft, becoming just the second Mississippi State offensive lineman since 2000 to be selected in the first two rounds of the draft (Packers T Derek Sherrod, first round, 2011)
- Played in 49 career contests with 34 starts at Mississippi State opening games at four different positions on the offensive line (26 at C, five at LT, two at LG, one at RT).
- Earned first-team All-America honors from The Athletic as a senior and was the recipient of the Kent Hull Trophy, awarded annually to the top offensive lineman in the state of Mississippi

2020 SEASON: Has started all six games, opening five at LG and one at RT...Has helped the Packers rank No. 1 in the NFL in giveaways (two), No. 2 in scoring (32.8 ppg) and time of possession (32:58), tied for No. 2 in sacks allowed (eight), No. 4 in yards per play (6.17), No. 8 in total offense (393.7 ypg), No. 10 in rushing offense (132.2 ypg) and No. 9 in yards per cry (4.75)...At Minnesota (Sept. 13): Started at RT for the first time in his career, appearing on the first 32 snaps of the game there

before moving back to LG after an injury to Lucas Patrick (shoulder). Played the final 46 snaps of the game at LG, helping (shoulder). Played the final 46 snaps of the game at LG, helping the Packers register their first zero-sack game against the Vikings since Oct. 24, 2010, and their first game in franchise history with 40-plus points, 500-plus yards, 30-plus first downs and no urnovers. Blocked for OB Aaron Rodgers as he connected on 32 of 44 passes for 364 yards and four IDs with no INTs for a 127.5 rating... Vs. Detroit (Sept. 20): Started at LG and played all 73 snaps, helping clear holes for RB Aaron Jones' career-high 168 rushing yards and two TDs on 18 carries (9.3 avg.) as Jones finished with a career-best 236 yards from scrimmage, the third most in a game in franchise history. Part of an offense that racked up 259 yards rushing on 35 attempts (7.4 avg.), the top yardage total by Green Bay since Dec. 28, 2003, vs. Denver (262 yards on 4 carries). Also was part of a line that allowed just one sack of 34 carries). Also was part of a line that allowed just one sack of Rodgers on the afternoon...At New Orleans (Sept. 27): Started at LG and played all 62 snaps as the line allowed just one sack on the evening and protected Rodgers as he connected on 21 of 32 passes for 283 yards and three TDs for a 124.9 rating Vs. Atlanta passes for 283 yards and three IDS for a 124.9 rating VS. Atlanta (Oct. 5): Started at LG and played all 63 snaps, helping protect Rodgers as he was sacked just once on the evening and completed 27 of 33 passes for 327 yards and four TDs with no INTS for a 147.5 rating...Alt Tampa Bay (Oct. 18): Started at LG and played all 63 snaps...At Houston (Oct. 25): Started at LG and played 60 of 62 snaps (not on the field for two kneel-downs). Was part of a line that did not allow a sack as Rodgers connected on 23 of 34 passes for 283 yards and four TDs with no INTS (1324 Arting). (132.4 rating)

| ELGT | ON JENK | INS' NFI | L REG | ULAR SEASON STATISTICS |
|--------|---------|----------|-------|------------------------|
| DATE | TEAM | GP | GS | |
| 2019 | Packers | 16 | 14 | |
| 2020 | Packers | 6 | 6 | |
| NFL TO | DTALS | 22 | 20 | |

| ELG | TON JENK | INS' NFL | L POS | TSEASON STATISTICS |
|-------|----------|----------|-------|--------------------|
| DATE | TEAM | GP | GS | |
| 2019 | Packers | 2 | 2 | |
| NFL T | OTALS | 2 | 2 | |

Ht: 5-9 | Wt: 208 | Born: December 2, 1994 | NFL Games Played/Started: 45/33 | Acquired: D5b-17

AT A GLANCE ...

- » Has scored 26 total TDs since 2019, No. 1 in the league.
 » Was tied for the NRL lead in rushing TDs (16) in 2019, the second most in team history behind only F8 Juli Taylor (19 in 1962), and was tied for the league lead with 19 total TDs, which tied for the second most in franchise annals behind only RB Ahman Green (20 in 2003).
- » Including playoffs, posted a team-record 23 TDs last season,
- topping Green's single-season franchise high of 22 TDs in 2003.

 Rushed for 28 TDs from 2017-19, the most ever by a Packer in his first three seasons in the NFL.
- Is one of only five RBs in league history to post 2,000-plus rushing yards and 25-plus rushing TDs with an average of 5-plus yards per carry in their first three seasons (Paul Lowe, Gale Sayers, Jim Brown, Larry Johnson).
- » Is one of only two active NFL running backs (Browns RB Nick Chubb) with 500-plus career rushing attempts and an average of 5plus yards per carry (5.05 average on 525 attempts).
- » Ranked No. 1 in the league in yards per carry (5.47) in 2018, the first Packer to lead the league in the category since the NFL went to a 16-oame schedule in 1978.
- » His average of 5.47 yards per carry in 2018 was the second-best single-season mark in franchise history among Packers with 100plus carries behind only RB Gerry Ellis (5.49 in 1985).
- Finished his career at Texas-El Paso ranked No. 1 in school history in rushing yards (4,114) and 100-yard rushing games (17), No. 2 in rushing touchdowns (33) and all-purpose yards (4,760), and No. 3 in rushing attempts (688) and points (240).

2020 SEASON: Has started all five games he has appeared in and has posted 389 rushing yards and five TDs on 75 carries (5.2 avg.)...Ranks No. 7 in the league in rushing yards per game (7.7 8 ypg) and tied for No. 5 in rushing TDs...Among players with 75-plus rushing attempts, ranks No. 2 in the league in yards per carry...Also has 18 receptions for 161 yards (8.9 avg.) and two TDs, giving him seven total TDs on the season (tied for No. 1 in NFL)...Among RBs with 75-plus touches, ranks No. 3 in the NFL in yards per touch (5.9 avg.)...Was inactive for one game (caff)...At Minnesota (Sept. 13): Posted 66 rushing yards and a TD on 16 carries (4.1 avg.) along with four receptions for 10

yards (2.5 avg.). Scored from 5 yards out with 3:19 remaining in the game, giving him at least one rushing TD in each of his last four games against Minnesota as he matched the longest streak against the Vikings in team history (Paul Hornung, Elijah Pitts, Eddie Lacy). Vs. Detroit (Sept. 20): Finished with a career-high 168 yards and two TDs on 18 carries (9.3 avg.) and added 68 yards and a TD on four catches (17.0 avg.), giving him a career-high 236 yards from scrimmage, the third most in a game in team history behind only Billy Howton (257 on Oct. 21, 1956) and Don Hutson (237 on Nov. 21, 1943). Became the first player in franchise history to have two games with 225-plus yards from scrimmage (226 at Kansas City on Oct. 27, 2019). On the opening play from scrimmage in the second half, took it up the middle for a 75-yard TD run vs. Dallas on Oct. 24, 2004. Became the first player in team history to post 150-plus rushing TDs. 65-plus receiving yards and a receiving TD in a game. Was just the fifth NFL player since the 1970 AFL-NFL merger to hit those marks in a single game (Delvin Williams, 1976; Franco Harris, 1979; Priest Holmes, 2002; Chris Johnson, 2009)... At New Orleans (Sept. 27): Led the team with 69 rushing TDs in each of the first three games, the first Green Bay RB to do since Brent Fullwood in 1989. Added two receptions for 17 yards (8.5 avg.)... Vs. Atlanta (0ct. 5): Posted a team-high 71 rushing yards on 15 carries (4.7 avg.), and added five receptions for 40 yards (8.0 avg.) and 17 Scored on a 6-yard reception in the first quarter, giving him at least one TD in each of the first four games. Became just the fifth Packer since 1950 to score a TD in each of the first four games of the season (Billy Howton, 1952; Donny Anderson, 1971; Bill Schroeder, 2001; Jordy Nelson, 2016). On Green Bay's opening drive, had a 23-yard run up the middle to the Atlanta 6 and then hauled in a 6-yard TD pass from 6 and 6 yard from the first four games of the season (Billy Howton, 1952; Donny Anderson, 1971; Bill Schroed

REGULAR SEASON COMPARISON: RECEIVING - MINNESOTA VIKINGS

| DATE OPP | W/L | GP/GS | REC | YDS. | AVG. | TD | LG | TGTS | YAC |
|--------------------|-----|-------|-----|------|------|----|----|------|-----|
| 10/15/17 GB @ MIN | L | Р | 1 | 1 | 1.0 | 0 | 1 | 4 | 3 |
| 11/25/18 GB @ MIN | L | S | 3 | 21 | 7.0 | 0 | 10 | 5 | 29 |
| 9/15/19 GB vs. MIN | W | S | 4 | 34 | 8.5 | 0 | 15 | 6 | 31 |
| 12/23/19 GB @ MIN | W | S | 2 | 6 | 3.0 | 0 | 3 | 3 | 7 |
| 9/13/20 GB @ MIN | W | S | 4 | 10 | 2.5 | 0 | 6 | 6 | 20 |
| TOTALS | 3/2 | 5/4 | 14 | 72 | 5.1 | Π | 15 | 24 | 90 |

REGULAR SEASON COMPARISON: RUSHING - MINNESOTA VIKINGS

| DATE OPP | W/L | GP/GS | CAR | YDS. | AVG. | TD | LG |
|---------------------|-----|-------|-----|------|------|----|-----|
| 10/15/17 GB @ MIN | L | Р | 13 | 41 | 3.2 | 0 | 9 |
| 12/23/17 GB vs. MIN | L | Р | 3 | 13 | 4.3 | 0 | 6 |
| 11/25/18 GB @ MIN | L | S | 17 | 72 | 4.2 | 1 | 11 |
| 9/15/19 GB vs. MIN | W | S | 23 | 116 | 5.0 | 1 | 15 |
| 12/23/19 GB @ MIN | W | S | 23 | 154 | 6.7 | 2 | 56t |
| 9/13/20 GB @ MIN | W | S | 16 | 66 | 4.1 | 1 | 15 |
| TOTALS | 3/3 | 6/4 | 95 | 462 | 4.9 | 5 | 56T |

| AAR | ON JONE | S' NFL R | EGUL | .AR SE | ASON RU | JSHING/ | RECEI | VING | STATIS | STICS | | | |
|--------|---------|----------|------|--------|---------|---------|-------|------|--------|-------|--------|-----|----|
| | | | | | RU | SHING | | | | REC | EIVING | | |
| DATE | TEAM | GP | GS | NO. | YDS. | AVG. | LG | TD | NO. | YDS. | AVG. | LG | TD |
| 2017 | Packers | 12 | 4 | 81 | 448 | 5.5 | 46t | 4 | 9 | 22 | 2.4 | 9 | 0 |
| 2018 | Packers | 12 | 8 | 133 | 728 | 5.5 | 67 | 8 | 26 | 206 | 7.9 | 24t | 1 |
| 2019 | Packers | 16 | 16 | 236 | 1,084 | 4.6 | 56t | 16 | 49 | 474 | 9.7 | 67t | 3 |
| 2020 | Packers | 5 | 5 | 75 | 389 | 5.2 | 75t | 5 | 18 | 161 | 8.9 | 30 | 2 |
| NFL TO | OTALS | 45 | 33 | 525 | 2,649 | 5.0 | 75t | 33 | 102 | 863 | 8.5 | 67t | 6 |

| AAR | ON JONES | ' NFL P | OSTS | EASON | RUSHIN | IG/RECE | EIVING | STA | TISTICS | ; | | | |
|--------|----------|---------|------|-------|--------|---------|--------|-----|---------|------|--------|----|----|
| | | | | | RU | SHING | | | | REC | EIVING | | |
| DATE | TEAM | GP | GS | NO. | YDS. | AVG. | LG | TD | NO. | YDS. | AVG. | LG | TD |
| 2019 | Packers | 2 | 2 | 33 | 118 | 3.6 | 23 | 3 | 6 | 31 | 5.2 | 9t | 1 |
| NFL TO | OTALS | 2 | 2 | 33 | 118 | 3.6 | 23 | 3 | 6 | 31 | 5.2 | 9t | 1 |

| AAR | ON JONES' | NFL REG | ULAR SE | EASON R | ETURI | N STA | TISTICS | ; | | | | |
|--------|-----------|---------|---------|---------|-------|-------|---------|----|-----------|------|----|----|
| | | | KICKOFF | RETURNS | | | | | PUNT RETU | JRNS | | |
| DATE | TEAM | RET. | YDS. | AVG. | LG | TD | NO. | FC | YDS. | AVG. | LG | TD |
| 2017 | Packers | 0 | 0 | 0.0 | 0 | 0 | 0 | 0 | 0 | 0.0 | 0 | 0 |
| 2018 | Packers | 0 | 0 | 0.0 | 0 | 0 | 0 | 0 | 0 | 0.0 | 0 | 0 |
| 2019 | Packers | 0 | 0 | 0.0 | 0 | 0 | 0 | 0 | 0 | 0.0 | 0 | 0 |
| 2020 | Packers | 0 | 0 | 0.0 | 0 | 0 | 0 | 0 | 0 | 0.0 | 0 | 0 |
| NFL TO | DTALS | 0 | 0 | 0.0 | 0 | 0 | 0 | 0 | 0 | 0.0 | 0 | 0 |

| AAR | ON JONES | ' NFL POS | TSEASO | N RETU | RN ST | ATIST | rics | | | | | |
|--------|----------|-----------|---------|---------|-------|-------|------|----|-----------|------|----|----|
| | | | KICKOFF | RETURNS | | | | | PUNT RETU | JRNS | | |
| DATE | TEAM | RET. | YDS. | AVG. | LG | TD | NO. | FC | YDS. | AVG. | LG | TD |
| 2019 | Packers | 0 | 0 | 0.0 | 0 | 0 | 0 | 0 | 0 | 0.0 | 0 | 0 |
| NFL TO | OTALS | 0 | 0 | 0.0 | 0 | 0 | 0 | 0 | 0 | 0.0 | 0 | 0 |

SINGLE-GAME HIGHS: RUSHING/RECEIVING

| Rush Attempts | 25 at Detroit Lions, Dec 29, 2019 23 at Minnesota Vikings, Dec 23, 2019 | Longest Receptions | 67t at Kansas City Chiefs, Oct 27, 2019 50 at Kansas City Chiefs, Oct 27, 2019 |
|-----------------|---|-----------------------|---|
| | 1 more at 23. | Receiving TDs | 2 at Kansas City Chiefs, Oct 27, 2019 |
| Rushing Yards | 168 vs. Detroit Lions, Sep 20, 2020 154 at Minnesota Vikings, Dec 23, 2019 | | 1 vs. Atlanta Falcons, Oct 05, 2020 3 more at 1. |
| Longest Runs | 75t vs. Detroit Lions, Sep 20, 2020 67 vs. Miami Dolphins, Nov 11, 2018 | All-purpose yards | 236 vs. Detroit Lions, Sep 20, 2020 226 at Kansas City Chiefs, Oct 27, 2019 |
| Rushing TDs | 4 at Dallas Cowboys, Oct 06, 2019 | Miscellaneous Tackles | 1 at Minnesota Vikings, Dec 23, 2019 |
| | 3 vs. Carolina Panthers, Nov 10, 2019 | Most TDs | 4 at Dallas Cowboys, Oct 06, 2019 |
| Receptions | 7 at Kansas City Chiefs, Oct 27, 2019 | | 3 vs. Detroit Lions, Sep 20, 2020 |
| | 7 at Dallas Cowboys, Oct 06, 2019 | | 1 more at 3. |
| Receiving Yards | 159 at Kansas City Chiefs, Oct 27, 2019 | | |
| | 75 at Dallas Cowboys, Oct 06, 2019 | | |

100-YARD RECEIVING GAMES (1): REGULAR SEASON DATE TEAM NO. YDS.

| DAIL | ILAM | NO. | IDO. | Avu. | Lu | 10 |
|----------|--------------|----------------|------------|------|-----|----|
| 10/27/19 | at Chiefs | 7 | 159 | 22.7 | 67t | 2 |
| 100-YAF | RD RUSHING G | AMES (9): REGU | LAR SEASON | | | |
| DATE | TEAM | ATT. | YDS. | AVG. | LG | TD |
| 10/08/17 | at Cowboys | 19 | 125 | 6.6 | 22 | 1 |
| 10/22/17 | SAINTS | 17 | 131 | 7.7 | 46t | 1 |
| 11/11/18 | DOLPHINS | 15 | 145 | 9.7 | 67 | 2 |
| 09/15/19 | VIKINGS | 23 | 116 | 5.0 | 15 | 1 |
| 10/06/19 | at Cowboys | 19 | 107 | 5.6 | 18t | 4 |
| 12/08/19 | WASHINGTON | 16 | 134 | 8.4 | 42 | 1 |
| 12/23/19 | at Vikings | 23 | 154 | 6.7 | 56t | 2 |
| 12/29/19 | at Lions | 25 | 100 | 4.0 | 14 | 0 |
| 09/20/20 | LIONS | 18 | 168 | 9.3 | 75t | 2 |
| | | | | | | |

| | | | | RUS | SHING | | | _ | REC | EIVING | | | | |
|--------|---------------|-----|-----|------|-------|------|--------|-----------|------|--------|----|----|-----|-------|
| DATE | OPPONENT | P/S | NO. | YDS. | AVG. | LG | TD | NO. | YDS. | AVG. | LG | TD | W/L | SCORE |
| 09/13 | at Vikings | S | 16 | 66 | 4.1 | 15 | 1 | 4 | 10 | 2.5 | 6 | 0 | W | 43-34 |
| 09/20 | Lions | S | 18 | 168 | 9.3 | 75t | 2 | 4 | 68 | 17.0 | 30 | 1 | W | 42-21 |
| 09/27 | at Saints | S | 16 | 69 | 4.3 | 19 | 1 | 2 | 17 | 8.5 | 12 | 0 | W | 37-30 |
| 10/05 | Falcons | S | 15 | 71 | 4.7 | 23 | 0 | 5 | 40 | 8.0 | 23 | 1 | W | 30-16 |
| 10/18 | at Buccaneers | S | 10 | 15 | 1.5 | 7 | 1 | 3 | 26 | 8.7 | 20 | 0 | L | 10-38 |
| 10/25 | at Texans | | | | | GAME | INACTI | IVE/INJUF | RY | | | | W | 35-20 |
| 2020 T | OTALS | 5-5 | 75 | 389 | 5.2 | 75t | 5 | 18 | 161 | 8.9 | 30 | 2 | 5-1 | |

Ht: 6-3 | Wt: 288 | Born: September 26, 1996 | NFL Games Played/Started: 20/4 | Acquired: D5-19

AT A GLANCE ...

- » Last name is pronounced kee-kee.
- Played in 14 games as a rookie and posted 11 tackles (seven solo) and a QB pressure. Also saw action in both playoff contests and recorded three tackles (all solo), including a tackle for a loss
- » Moved into the starting lineup early in his sophomore campaign and went on to start the final 35 games of his career. Did not miss a game at Texas A&M, appearing in all 52 contests from 2015-18.
- » Started all 13 games for the Aggies as a senior in 2018 and led the team with a career-high seven sacks. Ranked No. 2 on the team with a career-best 11 tackles for a loss
- Earned all-state honors as a senior at George Ranch High School in Richmond, Texas, after recording 60 tackles, 10 tackles for a loss and five sacks

2020 SEASON: Has played in all six games with four starts, recording 14 tackles (seven solo), two sacks, one tackle for a loss, two guarterback hits, one forced fumble and one pass defensed...At Minnesota (Sept. 13): Made his first NFL start, appearing on 29 snaps on defense and three snaps on special

teams...Vs. Detroit (Sept. 20): Started and played on 35 defensive snaps and three special teams snaps, making two tackles (both solo). Late in the first quarter, shed T Tyrell Crosby's block to drop RB Adrian Peterson for no gain. Stood up G Oday Aboushi early in the third quarter to again stop Peterson for no gain... At New Orleans (Sept. 27): Played on 28 snaps on defense and seven on special teams, recording two tackles (both solo), one tackle for a loss, one pass defensed, one forced fumble and a team-leading two sacks. Early in the second quarter, ran a stunt with LB Rashan Gary to beat G Andrus Peat and strip-sack OB Drew Brees, the first sack and first forced fumble of his NFL career. Late in the second quarter, got past Peat for a second time to drop Brees for a 7-yard sack on first down. Four plays later, got a hand up to deflect a pass from Brees over the middle and record the first pass defensed of his career... Vs. Atlanta (Oct. 5): Started and appeared on 35 defensive snaps, making three tackles (all solo). Also played three snaps on special teams...At Tampa Bay (Oct. 18): Started and recorded a career-high six tackles (all assisted) while appearing on 37 defensive plays. Also appeared on eight plays on special teams... At Houston (Oct. 25): Recorded one assisted tackle while appearing on 30 defensive snaps. Also played eight snaps on special teams.

| KING | SLEY KI | EKE'S NFL | REG | JLA | ۱R | SEA | SOI | N D | EFEI | NSIV | /E \$ | AT | ΓIS | TIC | s | | | | | | | | | | |
|--------|--|-----------|-------|-----|----|-----|-----|-----|------|------|-------|-----|-----|-----|----|----|----|-----|----|---|---|----|----|---|---|
| | TACKLES INTERCEPTIONS O. FUMB ST MISC DATE TEAM GP GS TK S A TFL YDS SK YDS QBH NO YDS LG TD PD FF FR YDS TK S A FF FR S A | | | | | | | | | | | | | | | SC | | | | | | | | | |
| DATE | TEAM | GP | GS TK | S | Α | TFL | YDS | SK | YDS | QBH | NO | YDS | LG | TD | PD | FF | FR | YDS | TK | S | Α | FF | FR | S | Α |
| 2019 | Packers | 14 | 0 11 | 7 | 4 | 0 | 0 | 0.0 | 0.0 | - 1 | 0 | 0 | 0 | 0 | 0 | 0 | 0 | 0 | 0 | 0 | 0 | 0 | 0 | 0 | 0 |
| 2020 | Packers | 6 | 4 14 | 7 | 7 | 1 | 7 | 2.0 | 13.0 | 2 | 0 | 0 | 0 | 0 | 1 | 1 | 0 | 0 | 0 | 0 | 0 | 0 | 0 | 0 | 0 |
| NFL TO | OTALS | 20 | 4 25 | 14 | 11 | 1 | 7 | 2.0 | 13.0 | 3 | 0 | 0 | 0 | 0 | 1 | 1 | 0 | 0 | 0 | 0 | 0 | 0 | 0 | 0 | 0 |

| KING | SLEY K | EKE'S NF | L PO | ST | SE | A | SO | N DE | FE | NSI | /E S | TAT | гіѕт | IC: | 5 | | | | | | | | | | | |
|--------|---------|----------|------|----|----|---|-----|------|-----|-----|------|-----|------|-----|-----|----|----|------|-----|----|---|----|----|----|-----|----|
| | | | | | | | T | ACKL | ES | | | IN | TERC | EPT | ION | S | 0. | . FU | MB | | | ST | | | MIS | SC |
| DATE | TEAM | GP | GS | TK | S | Α | TFL | YDS | SK | YDS | QBH | NO | YDS | LG | TD | PD | FF | FR | YDS | TK | S | Α | FF | FR | S | Α |
| 2019 | Packers | 2 | 0 | 3 | 3 | 0 | 1 | - 1 | 0.0 | 0.0 | 0 | 0 | 0 | 0 | 0 | 0 | 0 | 0 | 0 | 0 | 0 | 0 | 0 | 0 | 0 | 0 |
| NFL TO | OTALS | 2 | 0 | 3 | 3 | 0 | - 1 | 1 | 0.0 | 0.0 | 0 | 0 | 0 | 0 | 0 | 0 | 0 | 0 | 0 | 0 | 0 | 0 | 0 | 0 | 0 | 0 |

SINGLE-GAME HIGHS: DEFENSIVE

Passes Defensed

Total Tackles 6 at Tampa Bay Buccaneers, Oct 18, 2020 4 at Los Angeles Chargers, Nov 03, 2019 2 0 at New Orleans Saints Sen 27, 2020 Sacks

1 at New Orleans Saints, Sep 27, 2020

Forced Fumbles 1 at New Orleans Saints, Sep 27, 2020 1 at New Orleans Saints, Sep 27, 2020 Tackles For Loss

| | | | | | | | | | | | | ٠,- | | | | -, | | | | | | | | | |
|--------|---------------|-----|------|-------|-----|------|-----|-----|-----|-----|------|-----|-----|----|----|----|-----|----|-----|----|----|-----|---|-----|-------|
| | | | | | Ţ | ACKL | _ES | | | IN. | TERC | PΤ | ION | S | 0. | FU | MB | | S | T | | MIS | C | | |
| DATE | OPPONENT | P/S | TK S | S A | SK | YDS | TFL | YDS | QBH | NO | YDS | LG | TD | PD | FF | FR | YDS | TK | S A | FF | FR | S | Α | W/L | SCORE |
| 09/13 | at Vikings | S | 0 (| 0 0 | 0.0 | 0.0 | 0 | 0 | 0 | 0 | 0 | 0 | 0 | 0 | 0 | 0 | 0 | 0 | 0 0 | 0 | 0 | 0 | 0 | W | 43-34 |
| 09/20 | Lions | S | 2 2 | 20(| 0.0 | 0.0 | 0 | 0 | 0 | 0 | 0 | 0 | 0 | 0 | 0 | 0 | 0 | 0 | 0 0 | 0 | 0 | 0 | 0 | W | 42-21 |
| 09/27 | at Saints | Р | 2 2 | 2 0 2 | 2.0 | 13.0 | 1 | 7 | 2 | 0 | 0 | 0 | 0 | 1 | 1 | 0 | 0 | 0 | 0 0 | 0 | 0 | 0 | 0 | W | 37-30 |
| 10/05 | Falcons | S | 3 3 | 300 | 0.0 | 0.0 | 0 | 0 | 0 | 0 | 0 | 0 | 0 | 0 | 0 | 0 | 0 | 0 | 0 0 | 0 | 0 | 0 | 0 | W | 30-16 |
| 10/18 | at Buccaneers | S | 6 (| 0 6 (| 0.0 | 0.0 | 0 | 0 | 0 | 0 | 0 | 0 | 0 | 0 | 0 | 0 | 0 | 0 | 0 0 | 0 | 0 | 0 | 0 | L | 10-38 |
| 10/25 | at Texans | Р | 1 (| 1 (| 0.0 | 0.0 | 0 | 0 | 0 | 0 | 0 | 0 | 0 | 0 | 0 | 0 | 0 | 0 | 0 0 | 0 | 0 | 0 | 0 | W | 35-20 |
| 2020 T | OTALS | 6-4 | 14 | 772 | 2.0 | 13.0 | 1 | 7 | 2 | 0 | 0 | 0 | 0 | 1 | 1 | 0 | 0 | 0 | 0 0 | 0 | 0 | 0 | 0 | 5-1 | |

Ht: 6-3 | Wt: 200 | Born: May 5, 1995 | NFL Games Played/Started: 34/29 | Acquired: D2a-17

AT A GLANCE ...

- » Appeared in 15 games with 14 starts in 2019 and posted career highs across the board with 59 tackles (45 solo), a sack, a teamleading five interceptions (tied for No. 4 in the NFL) and 18 passes defensed (No. 2 on the team).
- » In 2018, started all six games he appeared in during a season shortened by groin and hamstring injuries. Recorded 22 tackles (16 solo), a tackle for a loss, an interception, a fumble recovery and a pass defensed.
- » Appeared in nine games with five starts as a rookie in 2017, registering 31 tackles (23 solo), a tackle for a loss and eight passes defensed before being placed on injured reserve (shoulder) on Dec.
- » Played in all 48 games with 35 starts in his four seasons at Washington and registered 165 tackles (107 solo), 8½ tackles for a loss, six interceptions, 28 passes defensed, two forced fumbles and two fumble recoveries. Earned honorable mention All-Pacific-12 recombition as a lunior and senior.
- » Started all 14 games at cornerback as a senior in 2016 as he helped the Huskies to their first conference title since 2000 and their first College Football Playoff berth.
- » Won the Tyee Sports Council Community Service Award at the team's postseason banquet and was an honorable mention Academic All-Pac-12 selection in 2016.

2020 SEASON: Started four games and missed two due to injury...At Minnesota (Sept. 13): Tied for No. 2 on the team with four solo tackles as part of a five-tackle performance and played in 51 of 52 defensive snaps, the third most on the defense and a game high for the secondary...Vs. Detroit (Sept. 20): Played 53 snaps and tied for No. 2 on the team with four tackles (three solo)...At New Orleans (Sept. 27): Saw action on all 61 defensive snaps, registering four tackles (three solo)...Vs. Atlanta (Oct. 5): Saw action on 30 plays and registered three tackles (two solo) before a quadricep injury ended his day after halftime...At Tampa Bay (Oct. 18): Inactive (quadricep)...At Houston (Oct. 25): Inactive (quadricep).

REGULAR SEASON COMPARISON: DEFENSIVE - MINNESOTA VIKINGS

| | | | | | | | | | TAC | KLES | | N | /IISC | |
|-------------|-----------|---------|-----|------|------|------|------|-----|-----|------|-----|----|-------|----|
| DATE OF | PP W/L/ | T GP/GS | TOT | SOLO | ASST | SACK | YDS. | INT | TFL | PD | QBH | TD | FF | FR |
| 9/16/18 GE | vs. MIN T | S | 3 | 1 | 2 | 0.0 | 0 | 0 | 0 | 0 | 0 | 0 | 0 | 0 |
| 9/15/19 GE | vs. MIN W | S | 2 | 0 | 2 | 0.0 | 0 | 1 | 0 | 0 | 0 | 0 | 0 | 0 |
| 12/23/19 GE | © MIN W | S | 5 | 3 | 2 | 0.0 | 0 | 1 | 1 | 1 | 0 | 0 | 0 | 0 |
| 9/13/20 GE | @ MIN W | S | 5 | 4 | 1 | 0.0 | 0 | 0 | 0 | 0 | 0 | 0 | 0 | 0 |
| TOTALS | 3/0/ | 1 4/4 | 15 | 8 | 7 | 0.0 | 0 | 2 | 1 | 1 | 0 | 0 | 0 | 0 |

| KEVI | IN KING' | S NFL REG | UL | AR: | SE | AS | ON | DEF | EN | SIVI | E ST | ΑT | ISTI | cs | | | | | | | | | | ļ | | |
|--------|----------|-----------|----|-----|----|----|-----|------|-----|------|------|----|------|-----|-----|----|----|----|-----|----|---|----|----|----|----|----|
| | | | | | | | TA | CKLE | S | | | IN | TERC | EPT | ION | S | 0. | FU | MB | | | ST | | | MI | SC |
| DATE | TEAM | GP | GS | TK | S | Α | TFL | YDS | SK | YDS | QBH | NO | YDS | LG | TD | PD | FF | FR | YDS | ΤK | S | Α | FF | FR | S | Α |
| 2017 | Packers | 9 | 5 | 31 | 23 | 8 | 1 | 4 | 0.0 | 0.0 | 0 | 0 | 0 | 0 | 0 | 8 | 0 | 0 | 0 | 1 | 1 | 0 | 0 | 0 | 0 | 0 |
| 2018 | Packers | 6 | 6 | 22 | 16 | 6 | 1 | 2 | 0.0 | 0.0 | 0 | 1 | 0 | 0 | 0 | 3 | 0 | 1 | 0 | 1 | 1 | 0 | 0 | 0 | 0 | 0 |
| 2019 | Packers | 15 | 14 | 59 | 45 | 14 | 4 | 4 | 1.0 | 2.0 | 0 | 5 | 54 | 39 | 0 | 17 | 1 | 0 | 0 | 0 | 0 | 0 | 0 | 0 | 0 | 0 |
| 2020 | Packers | 4 | 4 | 16 | 12 | 4 | 0 | 0 | 0.0 | 0.0 | 0 | 0 | 0 | 0 | 0 | 0 | 0 | 0 | 0 | 0 | 0 | 0 | 0 | 0 | 0 | 0 |
| NFL TO | OTALS | 34 | 29 | 128 | 96 | 32 | 6 | 10 | 1.0 | 2.0 | 0 | 6 | 54 | 39 | 0 | 28 | 1 | 1 | 0 | 2 | 2 | 0 | 0 | 0 | 0 | 0 |

| KEVI | N KING' | S NFL POS | STSI | EA: | sc | N | DE | FEN | SIV | E S | TATI | ST | ICS | | | | | | | | | | | | | |
|--------|---------|-----------|------|-----|----|---|-----|------|-----|-----|------|----|-------|-----|-----|----|----|------|-----|----|---|----|----|----|----|----|
| | | | | | | | T | ACKL | ES | | | IN | ITERO | EPT | ION | S | 0. | . FU | MB | | | ST | | | MI | SC |
| DATE | TEAM | GP | GS | TK | S | Α | TFL | YDS | SK | YDS | QBH | NO | YDS | LG | TD | PD | FF | FR | YDS | TK | S | Α | FF | FR | S | Α |
| 2019 | Packers | 2 | 2 | 7 | 5 | 2 | 0 | 0 | 0.0 | 0.0 | 0 | 0 | 0 | 0 | 0 | 3 | 0 | 0 | 0 | 0 | 0 | 0 | 0 | 0 | 0 | 0 |
| NFL TO | DTALS | 2 | 2 | 7 | 5 | 2 | 0 | 0 | 0.0 | 0.0 | 0 | 0 | 0 | 0 | 0 | 3 | 0 | 0 | 0 | 0 | 0 | 0 | 0 | 0 | 0 | 0 |

SINGLE-GAME HIGHS: DEFENSIVE

Total Tackles 8 vs. Denver Broncos, Sep 22, 2019 8 at Detroit Lions, Oct 07, 2018 1.0 at Chicago Bears, Sep 05, 2019

Sacks Passes Defensed 4 vs. Philadelphia Eagles, Sep 26, 2019

3 vs. Carolina Panthers. Nov 10, 2019

Forced Fumbles 1 at Dallas Cowboys, Oct 06, 2019 **Fumble Recoveries**

1 vs. San Francisco 49ers, Oct 15, 2018

Tackles For Loss

Special Teams Tackles

Interceptions

1 at Minnesota Vikings, Dec 23, 2019 1 vs. Carolina Panthers, Nov 10, 2019 ...4 more at 1.

1 at Minnesota Vikings, Dec 23, 2019 1 at New York Giants, Dec 01, 2019

...4 more at 1.

Interception Return Yards 39 at Minnesota Vikings, Dec 23, 2019

15 at Dallas Cowboys, Oct 06, 2019 1 vs. San Francisco 49ers, Oct 15, 2018 1 vs. Chicago Bears, Sep 28, 2017

| | | | | | T/ | ACKL | ES | | | IN | TERC | EPT | ION | S | 0. | FUMI | 3 | | S | Г | | MIS | C | | |
|--------|---------------|-----|----|------|-----|------|-------|------|-----|----|------|------|------|----|----|------|----|----|-----|------|----|-----|---|-----|-------|
| DATE | OPPONENT | P/S | TK | S A | SK | YDS | TFL Y | DS (| QBH | NO | YDS | LG | TD I | PD | FF | FR Y | วร | TK | S A | FF I | FR | S | Α | W/L | SCORE |
| 09/13 | at Vikings | S | 5 | 4 1 | 0.0 | 0.0 | 0 | 0 | 0 | 0 | 0 | 0 | 0 | 0 | 0 | 0 | 0 | 0 | 0 0 | 0 | 0 | 0 | 0 | W | 43-34 |
| 09/20 | Lions | S | 4 | 3 1 | 0.0 | 0.0 | 0 | 0 | 0 | 0 | 0 | 0 | 0 | 0 | 0 | 0 | 0 | 0 | 0 0 | 0 | 0 | 0 | 0 | W | 42-21 |
| 09/27 | at Saints | S | 4 | 3 1 | 0.0 | 0.0 | 0 | 0 | 0 | 0 | 0 | 0 | 0 | 0 | 0 | 0 | 0 | 0 | 0 0 | 0 | 0 | 0 | 0 | W | 37-30 |
| 10/05 | Falcons | S | 3 | 2 1 | 0.0 | 0.0 | 0 | 0 | 0 | 0 | 0 | 0 | 0 | 0 | 0 | 0 | 0 | 0 | 0 0 | 0 | 0 | 0 | 0 | W | 30-16 |
| 10/18 | at Buccaneers | | | | | | | | GA | ME | INAC | TIVI | E/IN | JU | RY | | | | | | | | | L | 10-38 |
| 10/25 | at Texans | | | | | | | | GΑ | ME | INAC | TIVI | E/IN | JU | RY | | | | | | | | | W | 35-20 |
| 2020 T | OTALS | 4-4 | 16 | 12 4 | 0.0 | 0.0 | 0 | 0 | 0 | 0 | 0 | 0 | 0 | 0 | 0 | 0 | 0 | 0 | 0 0 | 0 | 0 | 0 | 0 | 5-1 | |

Ht: 6-2 | Wt: 235 | Born: August 31, 1992 | NFL Games Played/Started: 76/57 | Acquired: FA-20

AT A GLANCE ...

- » Played in 73 games with 54 starts for the Cleveland Browns over six seasons (2014-19) and registered 463 tackles (288 solo), 111/2 sacks, two interceptions, 17 passes defensed, four forced fumbles and three fumble recoveries.
- » Voted a Browns defensive captain by teammates for three consecutive seasons (2017-19).
- » Registered the most solo tackles (171) and the second-most tackles (281) in the NFL from 2016-17 (Seattle LB Bobby Wagner, 300), according to Sportradar.
- According to Sportradar, was the only player in the NFL to rank in the top five in the league in tackles in both 2016 and 2017.
- » Started 38 consecutive games from the beginning of his sophomore year to the end of his senior season at the University of lowa and was named defensive captain for each of his final two seasons.

2020 SEASON: Started three games before suffering a shoulder injury...Was placed on injured reserve on Oct. 3...At Minnesota (Sept. 13): Logged his first start in a Green Bay uniform, leading the Packers with 12 tackles (six solo) while appearing on all 52 defensive plays. Also appeared on three plays on special teams...Vs. Detroit (Sept. 20): Started and played all 59 defensive snaps and five snaps on special teams, finishing with a team-high 12 tackles (10 solo). Marked his third career game with at least 10 solo tackles and first since notching 10 solo tackles at Pittsburgh (Jan. 1, 2017)...At New Orleans (Sept. 27): Started and played on 17 defensive snaps, recording three tackles (all solo) before exiting with a shoulder injury sustained midway. (all solo) before exiting with a shoulder injury sustained midway through the second quarter. Also played two snaps on special

REGULAR SEASON COMPARISON: DEFENSIVE - MINNESOTA VIKINGS

| | | | | | | | | | TAC | KLES | | N | IISC | |
|----------------------|-----|-------|-----|------|------|------|------|-----|-----|------|-----|----|------|----|
| DATE OPP | W/L | GP/GS | TOT | SOLO | ASST | SACK | YDS. | INT | TFL | PD | QBH | TD | FF | FR |
| 10/29/17 CLV vs. MIN | L | S | 8 | 7 | 1 | 0.0 | 0 | 0 | 1 | 1 | 0 | 0 | 0 | 0 |
| 9/13/20 GB @ MIN | W | S | 12 | 6 | 6 | 0.0 | 0 | 0 | 0 | 0 | 0 | 0 | 0 | 0 |
| TOTALS | 1/1 | 2/2 | 20 | 13 | 7 | 0.0 | 0 | 0 | - 1 | - 1 | 0 | 0 | 0 | 0 |

| CHB | ISTIAN K | (IRKSEY'S | MEI | ı D | EGI | 11 ^ | D C | ΕΛS | ion. | DEE | ENS | :IV | E ST | · A - | rie | TI | ٠. | | | | | | | | |
|--------|----------|-----------|-----|-----|-----|------|-----|------|----------|------|-----|-----|-------------|------------|-----|----|----|----|-----|----|----------|----------|------|----|----|
| CHK | ISTIAN K | IIKKSET S | 713 | -10 | -60 | , | | | | DEI | | ж | | / | 113 | | | | | | | | | | |
| | | | | | | | TAC | KLES | <u> </u> | | | IN | <u>TERC</u> | <u>EPT</u> | ION | S | 0. | FU | MB | | <u> </u> | <u> </u> | | МІ | SC |
| DATE | TEAM | GP | GS | TK | S | Α | TFL | YDS | SK | YDS | QBH | NO | YDS | LG | TD | PD | FF | FR | YDS | ΤK | S | ١FI | FR | S | Α |
| 2014 | Browns | 16 | 8 | 75 | 41 | 34 | 5 | 15 | 2.0 | 7.0 | 4 | 0 | 0 | 0 | 0 | 2 | 1 | 0 | 0 | 6 | 6 | 0 (| 0 (0 | 0 | 0 |
| 2015 | Browns | 16 | 5 | 53 | 34 | 19 | 5 | 20 | 3.5 | 13.0 | 5 | 0 | 0 | 0 | 0 | 1 | 1 | 1 | 0 | 10 | 6 | 4 (| 0 (0 | 0 | 0 |
| 2016 | Browns | 16 | 16 | 143 | 93 | 50 | 11 | 36 | 2.5 | 16.0 | 7 | 0 | 0 | 0 | 0 | 3 | 0 | 0 | 0 | 5 | 3 2 | 2 (| 0 (0 | 0 | 0 |
| 2017 | Browns | 16 | 16 | 138 | 86 | 52 | 6 | 19 | 3.5 | 13.5 | 6 | 0 | 0 | 0 | 0 | 5 | 2 | 1 | 0 | 0 | 0 | 0 0 | 0 (0 | 0 | 0 |
| 2018 | Browns | 7 | 7 | 43 | 29 | 14 | 1 | 3 | 0.0 | 0.0 | 0 | 2 | 17 | 13 | 0 | 5 | 0 | 1 | 8 | 0 | 0 | 0 0 | 0 (0 | 0 | 0 |
| 2019 | Browns | 2 | 2 | 11 | 6 | 5 | 2 | 3 | 0.0 | 0.0 | 0 | 0 | 0 | 0 | 0 | 0 | 0 | 0 | 0 | 0 | 0 | 0 0 | 0 (0 | 0 | 0 |
| 2020 | Packers | 3 | 3 | 27 | 19 | 8 | 0 | 0 | 0.0 | 0.0 | 0 | 0 | 0 | 0 | 0 | 0 | 0 | 0 | 0 | 0 | 0 | 0 (| 0 (| 0 | 0 |
| NFL TO | OTALS | 76 | 57 | 490 | 308 | 182 | 30 | 96 | 11.5 | 49.5 | 22 | 2 | 17 | 13 | 0 | 16 | 4 | 3 | 8 | 21 | 15 | 6 (| 0 | 0 | 0 |

SINGLE-GAME HIGHS: DEFENSIVE

| otal Tackles | 17 vs. Tennessee Titans, Oct 22, 2017 |
|--------------|--|
| | 16 vs. New England Patriots, Oct 09, 2016 |
| Sacks | 1.0 vs. Jacksonville Jaguars, Nov 19, 2017 |

1.0 at Detroit Lions, Nov 12, 2017 ...8 more at 1.0.

Passes Defensed 2 vs. Los Angeles Chargers, Oct 14, 2018 1 at Pittsburgh Steelers, Oct 28, 2018

..13 more at 1. Forced Fumbles 1 vs. Jacksonville Jaguars, Nov 19, 2017 1 vs. Tennessee Titans, Oct 22, 2017 .2 more at 1.

1 at Tampa Bay Buccaneers, Oct 21, 2018 **Fumble Recoveries** 1 at Indianapolis Colts, Sep 24, 2017

Tackles For Loss 3 at Pittsburgh Steelers, Jan 01, 2017 2 vs. Tennessee Titans, Sep 08, 2019

.1 more at 2.

Snecial Teams Tackles

Interceptions 1 at Tampa Bay Buccaneers, Oct 21, 2018 1 vs. Los Angeles Chargers, Oct 14, 2018 Interception Return Yards 13 at Tampa Bay Buccaneers, Oct 21, 2018

4 vs. Los Angeles Chargers, Oct 14, 2018 3 vs. Oakland Raiders, Sep 27, 2015 2 vs. Baltimore Ravens, Nov 30, 2015

2 more at 2

| | | | | | | T/ | ACKL | ES | | | IN. | TERC | EPT | ION | S | 0. | FUN | 1B | | S | Ī | | MIS | SC. | | |
|--------|---------------|-----|----|----|---|-----|------|-----|-----|-----|------|------|-----|-----|-----|----|------|----|----|-----|------|---|-----|-----|-----|-------|
| DATE | OPPONENT | P/S | TK | S | A | SK | YDS | TFL | YDS | QBH | NO | YDS | LG | TD | PD | FF | FR Y | DS | TK | S A | FF F | R | S | Α | W/L | SCORE |
| 09/13 | at Vikings | S | 12 | 6 | 6 | 0.0 | 0.0 | 0 | 0 | 0 | 0 | 0 | 0 | 0 | 0 | 0 | 0 | 0 | 0 | 0 0 | 0 | 0 | 0 | 0 | W | 43-34 |
| 09/20 | Lions | S | 12 | 10 | 2 | 0.0 | 0.0 | 0 | 0 | 0 | 0 | 0 | 0 | 0 | 0 | 0 | 0 | 0 | 0 | 0 0 | 0 | 0 | 0 | 0 | W | 42-21 |
| 09/27 | at Saints | S | 3 | 3 | 0 | 0.0 | 0.0 | 0 | 0 | 0 | 0 | 0 | 0 | 0 | 0 | 0 | 0 | 0 | 0 | 0 0 | 0 | 0 | 0 | 0 | W | 37-30 |
| 10/05 | Falcons | | | | | | | | | | INJU | JRED | RE | SEF | RVE | | | | | | | | | | W | 30-16 |
| 10/18 | at Buccaneers | | | | | | | | | | INJI | JRED | RE | SEF | RVE | | | | | | | | | | L | 10-38 |
| 10/25 | at Texans | | | | | | | | | | INJI | JRED | RE | SEF | RVE | | | | | | | | | | W | 35-20 |
| 2020 T | OTALS | 3-3 | 27 | 19 | 8 | 0.0 | 0.0 | 0 | 0 | 0 | 0 | 0 | 0 | 0 | 0 | 0 | 0 | 0 | 0 | 0 0 | 0 | 0 | 0 | 0 | 5-1 | |

Ht: 6-3 | Wt: 313 | Born: November 4, 1994 | NFL Games Played/Started: 33/18 | Acquired: FA-18

AT A GLANCE ...

- » Appeared in all 16 games with 10 starts in 2019 and registered 36 tackles (19 solo), 1½ sacks, a forced fumble, a fumble recovery, a QB hit and three QB pressures. Also started both postseason contests and led the defensive line with seven tackles (four solo).
- » Started his rookie season on Green Bay's practice squad before being signed to the active roster on Oct. 6. Played in the final 12 games in 2018 with his five starts coming in the final six weeks of the season, posting 33 tackles (21 solo), a tackle for a loss, four QB pressures and two QB hits.
- Played in 40 games over four seasons at Northwestern, starting the final 39 contests for the Wildcats. Racked up 101 tackles (46 solo), 181/2 tackles for a loss, 31/2 sacks, three passes defensed and two forced fumbles.
- » Started all 13 games at DT as a senior, serving as a captain and earning honorable mention All-Big Ten recognition as he helped the Wildcats rank No. 9 in the NCAA in run defense (107.7 ypg).

2020 SEASON: Has played in five games with three starts, recording six tackles (one solo)...Was inactive for one contest (shoulder)...At Minnesota (Sept. 13): Played 23 snaps on defense and 10 snaps on special teams...Vs. Detroit (Sept. 20): Made his first start of the season, seeing action on 33 plays on wade nis first start of the season, seeing action on 33 plays on defense and 11 plays on special teams... At New Orleans (Sept. 27): Started and recorded two tackles (both assisted) while appearing on 29 defensive snaps and 13 snaps on special teams... Vs. Atlanta (Oct. 5): Started and registered four tackles (one solo) while playing 35 defensive snaps. Also played seven snaps on special teams... Nat Tampa Bay (Oct. 18): Appeared on nine plays on defense and five plays on special teams before exiting with a shoulder injury... At Houston (Oct. 25): Inactive (shoulder)

REGULAR SEASON COMPARISON: DEFENSIVE - MINNESOTA VIKINGS

| | | | | | | | | | TAC | KLES | | N | /IISC | |
|--------------------|-----|-------|-----|------|------|------|------|-----|-----|------|-----|----|-------|----|
| DATE OPP | W/L | GP/GS | TOT | SOLO | ASST | SACK | YDS. | INT | TFL | PD | QBH | TD | FF | FR |
| 11/25/18 GB @ MIN | L | S | 1 | 1 | 0 | 0.0 | 0 | 0 | 0 | 0 | 1 | 0 | 0 | 0 |
| 9/15/19 GB vs. MIN | W | Р | 1 | 1 | 0 | 0.0 | 0 | 0 | 0 | 0 | 0 | 0 | 0 | 0 |
| 12/23/19 GB @ MIN | W | S | 1 | 1 | 0 | 0.0 | 0 | 0 | 0 | 0 | 0 | 0 | 0 | 0 |
| TOTALS | 2/1 | 3/2 | 3 | 3 | 0 | 0.0 | 0 | 0 | 0 | 0 | 1 | 0 | 0 | 0 |

| TYLE | ER LANC | ASTER'S N | FLI | REC | 3U | LAF | R SEA | 102 | I DE | FEN | SIV | E S | TA' | TIS | TIC | s | | | | | | | | | ļ , |
|-------|---------|-----------|------|------|------|-----|--------|-----|------|-----|-----|------|-----|-----|-----|----|------|-----|----|---|----|----|----|----|-----|
| | | | | | | | TACKL | S | | | IN | TERC | EPT | ION | S | 0. | . FU | MB | | | ST | | | МІ | SC |
| DATE | TEAM | GP | GS 1 | ГК | S | A T | FL YDS | SK | YDS | QBH | NO | YDS | LG | TD | PD | FF | FR | YDS | ΤK | S | Α | FF | FR | S | Α |
| 2018 | Packers | 12 | 5 3 | 33 2 | 21 1 | 2 | 2 4 | 0.0 | 0.0 | 2 | 0 | 0 | 0 | 0 | 0 | 0 | 0 | 0 | 0 | 0 | 0 | 0 | 0 | 0 | 0 |
| 2019 | Packers | 16 | 10 3 | 36 1 | 19 1 | 7 | 4 9 | 1.5 | 9.0 | 1 | 0 | 0 | 0 | 0 | 0 | 1 | 1 | 0 | 0 | 0 | 0 | 0 | 0 | 0 | 0 |
| 2020 | Packers | 5 | 3 | 6 | 1 | 5 | 0 0 | 0.0 | 0.0 | 0 | 0 | 0 | 0 | 0 | 0 | 0 | 0 | 0 | 0 | 0 | 0 | 0 | 0 | 0 | 0 |
| NFL T | OTALS | 33 | 18 | 75 4 | 11 3 | 4 | 6 13 | 1.5 | 9.0 | 3 | 0 | 0 | 0 | 0 | 0 | 1 | 1 | 0 | 0 | 0 | 0 | 0 | 0 | 0 | 0 |

| TYLE | ER LANC | ASTER'S N | IFL | PC | S | TS | EA | SON | DE | FEN | SIVE | E ST | ΓΑΤ | IST | ICS | 5 | | | | | | | | | | |
|--------|---------|-----------|-----|----|---|----|-----|------|-----|-----|------|------|------|-----|-----|----|----|------|-----|----|---|----|----|----|----|----|
| | | | | | | | T | ACKL | ES | | | IN | TERC | EPT | ION | S | 0. | . FU | MB | | | ST | | | MI | SC |
| DATE | TEAM | GP | GS | TK | S | Α | TFL | YDS | SK | YDS | QBH | NO | YDS | LG | TD | PD | FF | FR | YDS | TK | S | Α | FF | FR | S | Α |
| 2019 | Packers | 2 | 2 | 7 | 4 | 3 | 0 | 0 | 0.0 | 0.0 | 0 | 0 | 0 | 0 | 0 | 0 | 0 | 0 | 0 | 0 | 0 | 0 | 0 | 0 | 0 | 0 |
| NFL TO | OTALS | 2 | 2 | 7 | 4 | 3 | 0 | 0 | 0.0 | 0.0 | 0 | 0 | 0 | 0 | 0 | 0 | 0 | 0 | 0 | 0 | 0 | 0 | 0 | 0 | 0 | 0 |

SINGLE-GAME HIGHS: DEFENSIVE

Total Tackles 10 at Chicago Bears, Dec 16, 2018 8 vs. Denver Broncos, Sep 22, 2019 Sacks 1.0 vs. Carolina Panthers, Nov 10, 2019 0.5 at Los Angeles Chargers, Nov 03, 2019 Forced Fumbles

1 at Kansas City Chiefs, Oct 27, 2019

Fumble Recoveries Tackles For Loss

1 at Kansas City Chiefs, Oct 27, 2019 1 vs. Washington, Dec 08, 2019

1 vs. Carolina Panthers, Nov 10, 2019

...4 more at 1.

| | | | | | T | ACK | LES | | | IN | TERCI | PT | ON | S | 0. | FUI | MB | | S | T | | MIS | C | | |
|--------|---------------|-----|------|-----|-----|-----|-----|-----|-----|-----|-------|-----|------|-----|-----|-----|-----|----|-----|----|----|-----|---|-----|-------|
| DATE | OPPONENT | P/S | TK S | A | SK | YDS | TFL | YDS | QBH | NO | YDS | LG | TD | PD | FF | FR | YDS | TK | S A | FF | FR | S | Α | W/L | SCORE |
| 09/13 | at Vikings | Р | 0 0 | 0 (| 0.0 | 0.0 | 0 | 0 | 0 | 0 | 0 | 0 | 0 | 0 | 0 | 0 | 0 | 0 | 0 0 | 0 | 0 | 0 | 0 | W | 43-34 |
| 09/20 | Lions | S | 0 0 | 0 (| 0.0 | 0.0 | 0 | 0 | 0 | 0 | 0 | 0 | 0 | 0 | 0 | 0 | 0 | 0 | 0 0 | 0 | 0 | 0 | 0 | W | 42-21 |
| 09/27 | at Saints | S | 2 (| 2 (| 0.0 | 0.0 | 0 | 0 | 0 | 0 | 0 | 0 | 0 | 0 | 0 | 0 | 0 | 0 | 0 0 | 0 | 0 | 0 | 0 | W | 37-30 |
| 10/05 | Falcons | S | 4 1 | 3 | 0.0 | 0.0 | 0 | 0 | 0 | 0 | 0 | 0 | 0 | 0 | 0 | 0 | 0 | 0 | 0 0 | 0 | 0 | 0 | 0 | W | 30-16 |
| 10/18 | at Buccaneers | Р | 0 0 | 0 (| 0.0 | 0.0 | 0 | 0 | 0 | 0 | 0 | 0 | 0 | 0 | 0 | 0 | 0 | 0 | 0 0 | 0 | 0 | 0 | 0 | L | 10-38 |
| 10/25 | at Texans | | | | | | | | G. | AME | INAC | TIV | E/IN | IJU | IRY | | | | | | | | | W | 35-20 |
| 2020 T | OTALS | 5-3 | 6 1 | 5 | 0.0 | 0.0 | 0 | 0 | 0 | 0 | 0 | 0 | 0 | 0 | 0 | 0 | 0 | 0 | 0 0 | 0 | 0 | 0 | 0 | 5-1 | |

Ht: 6-5 | Wt: 227 | Born: December 11, 1995 | NFL Games Played/Started: 20/6 | Acquired: FA-18 (PS-Jax.

AT A GLANCE ...

- » Played in all 16 games with three starts in 2019 and caught 35 passes for 477 yards (13.6 avg.) and three TDs, with all of his receptions coming in the final 11 contests.
- » Ranked No. 2 on the team in receiving yards and was tied for No. 3 on the team with seven tackles on special teams last season.
- on the team with seven tackies on special teams last season.

 Registered the first 100-yard receiving game of his career in a victory at the N.Y. Giants in Week 13, pacing the team with a career-high 103 yards and a TD on three receptions (34.3 avg.).
- » Entered the NFL as an undrafted free agent with the Jacksonville Jaguars in May 2018, spending the first 15 weeks of that season on Jacksonville's practice squad before being signed to Green Bay's active roster on Dec. 18, 2018.
- » Appeared in 48 games with 45 starts at lowa State and finished his career as the school's all-time leader in receptions (241), receiving yards (3,360) and 100-yard receiving games (12).
- » Became the only player in school history to post 40-plus-receptions and 500-plus receiving yards in four consecutive seasons (2014-17).

2020 SEASON: Started all three games he has appeared in and has registered 13 receptions for 254 yards (19.5 avg.) and two TDS...Among players with 10-plus catches on the season, ranks No. 2 in the league in yards per catch...Ranks No. 12 in the NFL in third-down receiving yards with 152 yards on five catches (30.4 avg.), with all five receptions picking up first downs...Ranks No. 1 in the NFL in yards per reception on third

down among players with five-plus catches...Also has two carries for 17 yards (8.5 avg.)...Was placed on injured reserve (core) on Oct. 3...At Minnesota (Sept. 13): Started and played 68 of 78 snaps, hauling in four passes for 63 yards (15.8 avg.) and a TD. Early in the fourth quarter, caught a pass down the middle for 38 yards down to the Minnesota 5 on third-and-7. Two plays later, caught a 4-yard TD pass from OB Aaron Rodgers with CB Mike Hughes in fight coverage. Added a 19-yard pickup on an endaround run late in the first quarter down to the Minnesota 25...Vs. Detroit (Sept. 20): Started and played 61 of 73 snaps, posting three receptions for 45 yards (15.0 avg.), highlighted by a 25-yard gain on a crossing route in the third quarter...At New Orleans (Sept. 27): Started and played 59 of 62 snaps, posting a career-high six receptions for a career-best 146 yards (24.3 avg.) and a TD. His 146 receiving yards were the most by a Packer that entered the league as an undrafted player in the Common Draft Era (since 1966). Early in the second quarter, got behind CB Marshon Lattimore to make a diving catch at the New Orleans 2 for a career-long 48-yard catch. Two plays later, scored on a 5-yard TD reception. On the opening drive of the third quarter on hird-and-10, found an opening down the seam for a career-long 72-yard catch to the New Orleans 3, getting past CB P.J. Williams to make the catch near the 30 before taking it down to the 3.

REGULAR SEASON COMPARISON: RECEIVING - MINNESOTA VIKINGS

| DATE OPP | W/L GP/GS | REC | YDS. | AVG. | TD | LG | TGTS | YAC |
|-------------------|-----------|-----|------|------|----|----|------|-----|
| 12/23/19 GB @ MIN | W S | 5 | 45 | 9.0 | 0 | 15 | 9 | 24 |
| 9/13/20 GB @ MIN | W S | 4 | 63 | 15.8 | 1 | 38 | 4 | 22 |
| TOTALS | 2/0 2/2 | 9 | 108 | 12.0 | 1 | 38 | 13 | 46 |

| ALLE | EN LAZAR | D'S NFL | REG | ULAR SEASON | RECEIVING S | TATISTICS | | |
|-------|----------|---------|-----|-------------|-------------|-----------|----|----|
| | | | | | | RECEIVING | | |
| DATE | TEAM | GP | GS | NO. | YDS. | AVG. | LG | TD |
| 2018 | Packers | 1 | 0 | 1 | 7 | 7.0 | 7 | 0 |
| 2019 | Packers | 16 | 3 | 35 | 477 | 13.6 | 43 | 3 |
| 2020 | Packers | 3 | 3 | 13 | 254 | 19.5 | 72 | 2 |
| NFL T | OTALS | 20 | 6 | 49 | 738 | 15.1 | 72 | 5 |

| ALLE | N LAZAR | D'S NFL | POST | SEASON RECEIVI | NG STATISTIC | cs | | |
|-------|---------|---------|------|----------------|--------------|--------|----|----|
| | | | | | REC | EIVING | | |
| DATE | TEAM | GP | GS | NO. | YDS. | AVG. | LG | TD |
| 2019 | Packers | 2 | 2 | 3 | 36 | 12.0 | 19 | 0 |
| NFL T | OTALS | 2 | 2 | 3 | 36 | 12.0 | 19 | 0 |

SINGLE-GAME HIGHS: RUSHING/RECEIVING

| Rush Attempts | 1 at New Orleans Saints, Sep 27, 2020 1 at Minnesota Vikings, Sep 13, 2020 | Longest Receptions | 72 at New Orleans Saints, Sep 27, 2020 48 at New Orleans Saints, Sep 27, 2020 |
|-----------------|---|-----------------------|---|
| | 1 more at 1. | Receiving TDs | 1 at New Orleans Saints, Sep 27, 2020 |
| Rushing Yards | 21 at San Francisco 49ers, Nov 24, 2019 19 at Minnesota Vikings, Sep 13, 2020 | | 1 at Minnesota Vikings, Sep 13, 2020 3 more at 1. |
| Longest Runs | 21 at San Francisco 49ers, Nov 24, 2019 19 at Minnesota Vikings, Sep 13, 2020 | All-purpose yards | 144 at New Orleans Saints, Sep 27, 2020 103 at New York Giants, Dec 01, 2019 |
| Receptions | 6 at New Orleans Saints, Sep 27, 2020 5 at Minnesota Vikings, Dec 23, 2019 1 more at 5. | Special Teams Tackles | 2 at New York Giants, Dec 01, 2019 1 vs. Carolina Panthers, Nov 10, 2019 3 more at 1. |
| Receiving Yards | 146 at New Orleans Saints, Sep 27, 2020 103 at New York Giants, Dec 01, 2019 | Most TDs | 1 at New Orleans Saints, Sep 27, 2020 1 at Minnesota Vikings, Sep 13, 2020 3 more at 1. |

100-YARD RECEIVING GAMES (2): REGULAR SEASON

| DATE | TEAM | NO. | YDS. | AVG. | LG | TD |
|----------|-----------|-----|------|------|----|----|
| 12/01/19 | at Giants | 3 | 103 | 34.3 | 43 | 1 |
| 09/27/20 | at Saints | 6 | 146 | 24.3 | 72 | 1 |

| | | | | REC | EIVING | | | | RU | SHING | | | | |
|--------|---------------|-----|-----|------|--------|------|--------|---------|------|-------|----|----|-----|-------|
| DATE | OPPONENT | P/S | NO. | YDS. | AVG. | LG | TD | NO. | YDS. | AVG. | LG | TD | W/L | SCORE |
| 09/13 | at Vikings | S | 4 | 63 | 15.8 | 38 | 1 | 1 | 19 | 19.0 | 19 | 0 | W | 43-34 |
| 09/20 | Lions | S | 3 | 45 | 15.0 | 25 | 0 | 0 | 0 | 0.0 | 0 | 0 | W | 42-21 |
| 09/27 | at Saints | S | 6 | 146 | 24.3 | 72 | 1 | 1 | -2 | -2.0 | -2 | 0 | W | 37-30 |
| 10/05 | Falcons | | | | | INJU | JRED R | RESERVE | | | | | W | 30-16 |
| 10/18 | at Buccaneers | | | | | INJU | JRED R | RESERVE | | | | | L | 10-38 |
| 10/25 | at Texans | | | | | INJU | JRED R | RESERVE | | | | | W | 35-20 |
| 2020 T | OTALS | 3-3 | 13 | 254 | 19.5 | 72 | 2 | 2 | 17 | 8.5 | 19 | 0 | 5-1 | |

Ht: 6-6 | Wt: 267 | Born: May 19, 1984 | NFL Games Played/Started: 207/177 | Acquired: FA-18

AT A GLANCE ...

- » Is one of only nine tight ends in NFL history to play in 200-plus regular-season games and post 350-plus receptions.
- Has played in 207 games since entering the NFL in 2006, the second most among tight ends over that span behind only Raiders
- TE Jason Witten (214).

 Appeared in 170 contests for the Jacksonville Jaguars during his 2 seasons with the team (2006-17), the third most in franchise history. Played in either 15 or 16 regular-season games in nine of his seasons in Jacksonville.
- » Finished his career with the Jaguars ranked No. 3 in team history in receiving yards (4,502) and receptions (375) and No. 2 in receiving TDs (33), tops among tight ends in all three categories
- Was named to the Pro Bowl in 2010, the first tight end in team history to be honored, after posting career highs in receptions (58), receiving yards (700) and receiving TDs (10)
- » Ranked No. 1 among NFL tight ends with an average of 16.2 yards per catch in 2009, the top mark by an NFL tight end (min. 32 rec.) since Jaguars TE Ernest Wilford registered a 16.6-yard average in 2005.
- » Helped block for the top four single-season rushing-yardage totals in franchise history (2006-07, 2010, 2017). In 2017, helped the Jaguars lead the league in rushing (141.4 ypg) for the first time in franchise history.
- Won the Mackey Award in 2005, given to the nation's top tight end, after catching 59 passes for 741 yards (12.6 avg.) and 10 TDs as a senior at UCLA. Is the only tight end in school history to be selected in the first round of the NFL Draft.

2020 SEASON: Has started all five games he has appeared in and has three catches for 31 yards (10.3 avg.) and a TD...Has helped clear holes for a rushing attack that ranks No. 10 in yards per game (132.2) and No. 9 in yards per carry (4.75)...At Minnesota (Sept. 13): Started and played 32 snaps, helping clear holes for the Packers to rush for 158 yards on 32 carries (4.9 avg.)...Vs. Detroit (Sept. 20): Started and played 33 snaps, helping the Packers rack up 259 rushing yards on 35 carries (7.4 avg.), the top yardage total for Green Bay since Dec. 28, 2003, vs. Denver (262 yards on 34 carries). Added a 4-yard reception...At New Orleans (Sept. 27): Started and played 20 snaps, hauling in an 18-yard TD pass late in the third quarter, his longest receiving TD since a 30-yarder vs. Baltimore on 5ept. 24, 2017, when he was with the Jaguars. Scored on a wheel route, making a leaping grab over S Malcolm Jenkins for the TD...Vs. Atlanta (Oct. 5): inactive (Knee), snapping a streak of 51 consecutive regular-season (knee), snapping a streak of 51 consecutive regular-season games played...At Tampa Bay (Oct. 18): Started and played 21 snaps...At Houston (Oct. 25): Started and played 31 snaps, hauling in a 9-yard reception.

REGULAR SEASON COMPARISON: RECEIVING - MINNESOTA VIKINGS

| DATE OPP | W/L/T (| GP/GS | REC | YDS. | AVG. | TD | LG | TGTS | YAC |
|----------------------|---------|-------|-----|------|------|----|----|------|-----|
| 11/23/08 JAX vs. MIN | L | S | 4 | 41 | 10.3 | 0 | 21 | 0 | 0 |
| 9/9/12 JAX @ MIN | L | S | 5 | 52 | 10.4 | 1 | 18 | 5 | 36 |
| 9/16/18 GB vs. MIN | T | P | 0 | 0 | 0 | 0 | 0 | 1 | 0 |
| 11/25/18 GB @ MIN | L | S | 1 | 4 | 4.0 | 0 | 4 | 1 | 0 |
| 9/15/19 GB vs. MIN | W | S | 0 | 0 | 0 | 0 | 0 | 1 | 0 |
| 12/23/19 GB @ MIN | W | S | 1 | 2 | 2.0 | 0 | 2 | 1 | 1 |
| TOTALS | 2/3/1 | 6/5 | 11 | 99 | 9.0 | 1 | 21 | 9 | 37 |

| MAR | CEDES L | EWIS' NF | L REC | SULAR | SEASON | RUSHI | NG/RE | CEIVI | NG STA | TISTIC | S | | |
|--------|---------|----------|-------|-------|--------|--------|-------|-------|--------|--------|-------|----|----|
| | | | | | REC | EIVING | | | | RUS | SHING | | |
| DATE | TEAM | GP | GS | NO. | YDS. | AVG. | LG | TD | NO. | YDS. | AVG. | LG | TD |
| 2006 | Jaguars | 15 | 3 | 13 | 126 | 9.7 | 31 | 1 | 0 | 0 | 0.0 | 0 | 0 |
| 2007 | Jaguars | 16 | 16 | 37 | 391 | 10.6 | 25 | 2 | 0 | 0 | 0.0 | 0 | 0 |
| 2008 | Jaguars | 16 | 16 | 41 | 489 | 11.9 | 30t | 2 | 0 | 0 | 0.0 | 0 | 0 |
| 2009 | Jaguars | 15 | 15 | 32 | 518 | 16.2 | 47 | 2 | 0 | 0 | 0.0 | 0 | 0 |
| 2010 | Jaguars | 16 | 16 | 58 | 700 | 12.1 | 42t | 10 | 0 | 0 | 0.0 | 0 | 0 |
| 2011 | Jaguars | 15 | 15 | 39 | 460 | 11.8 | 62 | 0 | 0 | 0 | 0.0 | 0 | 0 |
| 2012 | Jaguars | 16 | 15 | 52 | 540 | 10.4 | 26 | 4 | 0 | 0 | 0.0 | 0 | 0 |
| 2013 | Jaguars | 11 | 11 | 25 | 359 | 14.4 | 41 | 4 | 0 | 0 | 0.0 | 0 | 0 |
| 2014 | Jaguars | 8 | 8 | 18 | 206 | 11.4 | 63t | 2 | 0 | 0 | 0.0 | 0 | 0 |
| 2015 | Jaguars | 16 | 16 | 16 | 226 | 14.1 | 45 | 0 | 0 | 0 | 0.0 | 0 | 0 |
| 2016 | Jaguars | 10 | 10 | 20 | 169 | 8.5 | 37 | 1 | 0 | 0 | 0.0 | 0 | 0 |
| 2017 | Jaguars | 16 | 16 | 24 | 318 | 13.3 | 37 | 5 | 0 | 0 | 0.0 | 0 | 0 |
| 2018 | Packers | 16 | 4 | 3 | 39 | 13.0 | 30 | 0 | 0 | 0 | 0.0 | 0 | 0 |
| 2019 | Packers | 16 | 11 | 15 | 156 | 10.4 | 25 | 1 | 0 | 0 | 0.0 | 0 | 0 |
| 2020 | Packers | 5 | 5 | 3 | 31 | 10.3 | 18t | 1 | 0 | 0 | 0.0 | 0 | 0 |
| NFL TO | DTALS | 207 | 177 | 396 | 4,728 | 11.9 | 63t | 35 | 0 | 0 | 0.0 | 0 | 0 |

MARCEDES LEWIS' NFL POSTSEASON RUSHING/RECEIVING STATISTICS DATE TEAM GP GS NO. YDS AVG LG TD NO YDS AVG. LG 2007 2 2 6 90 15.0 34 0 0 0 0.0 0 0 Jaguars 3 3 21 1 0 0 0.0 0 0 2017 Jaguars 4 5.3 16 2 2 2 14 7.0 0 0.0 0 0 2019 Packers 11 n 0

10.4

34

1

0

0

0.0

0 0

| MAR | CEDES L | EWIS' NFL | REGULA | R SEAS | ON RE | TURN | STATIS | TICS | | | | |
|--------|---------|-----------|---------|---------|-------|------|--------|------|----------|------|----|----|
| | | | KICKOFF | RETURNS | ; | | | | PUNT RET | URNS | | |
| DATE | TEAM | RET. | YDS. | AVG. | LG | TD | NO. | FC | YDS. | AVG. | LG | TD |
| 2006 | Jaguars | 0 | 0 | 0.0 | 0 | 0 | 0 | 0 | 0 | 0.0 | 0 | 0 |
| 2007 | Jaguars | 0 | 0 | 0.0 | 0 | 0 | 0 | 0 | 0 | 0.0 | 0 | 0 |
| 2008 | Jaguars | 0 | 0 | 0.0 | 0 | 0 | 0 | 0 | 0 | 0.0 | 0 | 0 |
| 2009 | Jaguars | 0 | 0 | 0.0 | 0 | 0 | 0 | 0 | 0 | 0.0 | 0 | 0 |
| 2010 | Jaguars | 0 | 0 | 0.0 | 0 | 0 | 0 | 0 | 0 | 0.0 | 0 | 0 |
| 2011 | Jaguars | 0 | 0 | 0.0 | 0 | 0 | 0 | 0 | 0 | 0.0 | 0 | 0 |
| 2012 | Jaguars | 0 | 0 | 0.0 | 0 | 0 | 0 | 0 | 0 | 0.0 | 0 | 0 |
| 2013 | Jaguars | 0 | 0 | 0.0 | 0 | 0 | 0 | 0 | 0 | 0.0 | 0 | 0 |
| 2014 | Jaguars | 0 | 0 | 0.0 | 0 | 0 | 0 | 0 | 0 | 0.0 | 0 | 0 |
| 2015 | Jaguars | 0 | 0 | 0.0 | 0 | 0 | 0 | 0 | 0 | 0.0 | 0 | 0 |
| 2016 | Jaguars | 0 | 0 | 0.0 | 0 | 0 | 0 | 0 | 0 | 0.0 | 0 | 0 |
| 2017 | Jaguars | 0 | 0 | 0.0 | 0 | 0 | 0 | 0 | 0 | 0.0 | 0 | 0 |
| 2018 | Packers | 0 | 0 | 0.0 | 0 | 0 | 0 | 0 | 0 | 0.0 | 0 | 0 |
| 2019 | Packers | 0 | 0 | 0.0 | 0 | 0 | 0 | 0 | 0 | 0.0 | 0 | 0 |
| 2020 | Packers | 0 | 0 | 0.0 | 0 | 0 | 0 | 0 | 0 | 0.0 | 0 | 0 |
| NFL TO | OTALS | 0 | 0 | 0.0 | 0 | 0 | 0 | 0 | 0 | 0.0 | 0 | 0 |

| MAR | CEDES L | EWIS' NFL | POSTSE | ASON RE | TURN | STAT | ISTICS | | | | | | |
|--|---------|-----------|---------|---------|------|------|--------|---|-----------|------|---|---|--|
| | | | KICKOFF | RETURNS | | | | | PUNT RETU | JRNS | | | |
| DATE TEAM RET. YDS. AVG. LG TD NO. FC YDS. AVG. LG | | | | | | | | | | | | | |
| 2007 | Jaguars | 0 | 0 | 0.0 | 0 | 0 | 0 | 0 | 0 | 0.0 | 0 | 0 | |
| 2017 | Jaguars | 0 | 0 | 0.0 | 0 | 0 | 0 | 0 | 0 | 0.0 | 0 | 0 | |
| 2019 | Packers | 0 | 0 | 0.0 | 0 | 0 | 0 | 0 | 0 | 0.0 | 0 | 0 | |
| NFL TO | OTALS | 0 | 0 | 0.0 | 0 | 0 | 0 | 0 | 0 | 0.0 | 0 | 0 | |

SINGLE-GAME HIGHS: RUSHING/RECEIVING

Receptions 7 at Tennessee Titans, Dec 30, 2012 7 at Cleveland Browns, Nov 20, 2011 103 at Tennessee Titans, Dec 30, 2012 **Receiving Yards**

77 vs. Tampa Bay Buccaneers, Dec 11, 2011 Longest Receptions 63t at Washington, Sep 14, 2014 62 vs. Tampa Bay Buccaneers, Dec 11, 2011

Receiving TDs 3 vs. Baltimore Ravens, Sep 24, 2017

2 at Houston Texans, Nov 18, 2012 ...3 more at 2.

All-purpose yards

77 vs. Tampa Bay Buccaneers, Dec 11, 2011 1 vs. Philadelphia Eagles, Sep 26, 2019 Miscellaneous Tackles 1 vs. Tennessee Titans, Dec 22, 2013

Most TDs

...10 more at 1. 3 vs. Baltimore Ravens, Sep 24, 2017 2 at Houston Texans, Nov 18, 2012

...3 more at 2.

103 at Tennessee Titans, Dec 30, 2012

100-YARD RECEIVING GAMES (1): REGULAR SEASON

7

12

125

7

NFL TOTALS

| DATE | TEAM | NO. | YDS. | AVG. | LG | TD |
|----------|-----------|-----|------|------|----|----|
| 12/30/12 | at Titans | 7 | 103 | 14.7 | 25 | 0 |

| | | | | REC | EIVING | | | | RUS | SHING | | | | |
|--------|---------------|-----|-----|------|--------|--------|-------|----------|------|-------|----|----|-----|-------|
| DATE | OPPONENT | P/S | NO. | YDS. | AVG. | LG | TD | NO. | YDS. | AVG. | LG | TD | W/L | SCORE |
| 09/13 | at Vikings | S | 0 | 0 | 0.0 | 0 | 0 | 0 | 0 | 0.0 | 0 | 0 | W | 43-34 |
| 09/20 | Lions | S | 1 | 4 | 4.0 | 4 | 0 | 0 | 0 | 0.0 | 0 | 0 | W | 42-21 |
| 09/27 | at Saints | S | 1 | 18 | 18.0 | 18t | 1 | 0 | 0 | 0.0 | 0 | 0 | W | 37-30 |
| 10/05 | Falcons | | | | | GAME I | NACTI | VE/INJUR | Υ | | | | W | 30-16 |
| 10/18 | at Buccaneers | S | 0 | 0 | 0.0 | 0 | 0 | 0 | 0 | 0.0 | 0 | 0 | L | 10-38 |
| 10/25 | at Texans | S | 1 | 9 | 9.0 | 9 | 0 | 0 | 0 | 0.0 | 0 | 0 | W | 35-20 |
| 2020 T | OTALS | 5-5 | 3 | 31 | 10.3 | 18t | 1 | 0 | 0 | 0.0 | 0 | 0 | 5-1 | |

Ht: 6-3 | Wt: 301 | Born: July 27, 1991 | NFL Games Played/Started: 92/92 | Acquired: D5a-14

AT A GLANCE ...

- » Has started at center in all 92 contests he has played in since entering the league in 2014. Currently has a streak of 63 consecutive regular-season games started.
- Has helped the offense average 4.50 yards per carry since entering the NFL in 2014, which ranks No. 5 in the league over that span.
- Was the only player on offense to play every snap for the Packers in 2018, the third time in his career that he played 100 percent of the offensive snaps in a season (2014, 2017)
- » Started all 16 games in 2018 and was named a Pro Bowl alternate for the first time in his career as he helped the Packers rank No. 2 in the NFL in yards per carry (5.01) and giveaways (15) and No. 1 in rushing first-down percentage (29.4).
- » Started every game in 2014, becoming the first rookie center to open every game for the Packers since the league went to a 16game schedule in 1978.
- Was named to the PFWA's All-Rookie team in 2014, the first Green Bay center to be honored since its inception in 1974
- Became the first Green Bay rookie to start at center in the season opener since the 1970 AFL-NFL merger
- Was named first-team All-Big Ten by both the coaches and the media as a senior in 2013, helping Ohio State rank No. 5 in the nation in rushing (308.6 yards per game). Was part of a Buckeyes team that won 24 consecutive games from 2012-13.

2020 SEASON: Has started all six games at C and has helped the Packers rank No. 1 in the NFL in giveaways (two), No. 2 in scoring (32.8 ppg) and time of possession (32:58), tied for No. 2 in sacks allowed (eight), No. 4 in yards per play (6.17), No. 8 in total offense (393.7 ypg), No. 10 in rushing offense (132.2 ypg)

and No. 9 in yards per carry (4.75)... At Minnesota (Sept. 13): Started at C and played all 78 snaps, helping the Packers register their first zero-sack game against the Vikings since Oct. 24, 2010, and their first game in franchise history with 40-plus points, 500and then hist gather in Halichine history with 40-plus points, 300-plus first downs and no turnovers. Blocked for QB Aaron Rodgers as he connected on 32 of 44 passes for 364 yards and four TDs with no INTs for a 127.5 rating...Vs. Detroit (Sept. 20): Started at C and played 65 of 73 snaps, missing the final eight plays due to injury (hand). Helped clear holes for RB Aaron Jones' career-high 168 rushing yards and two TDs on 18 carries (9.3 avg.) as Jones finished with a career-best 236 yards from (3.3 avg.), as offices finished with a career-pest 250 yards from scrimmage, the third most in a game in franchise history. Part of an offense that racked up 259 yards rushing on 35 attempts (7.4 avg.), the top yardage total by Green Bay since Dec. 28, 2003, vs. Denver (262 yards on 34 carries). Also was part of a line that allowed just one sack of Rodgers on the afternoon... At New Orleans (Sept. 27): Started at C and played all 62 snaps as the line allowed just one sack on the evening and protected Rodgers as he connected on 21 of 32 passes for 283 yards and three TDs for a 124.9 rating... Vs. Atlanta (Oct. 5): Started at C and played all 63 snaps, helping protect Rodgers as he was sacked just once on the evening and completed 27 of 33 passes for 327 yards and four TDs with no INTs for a 147.5 rating...At Tampa Bay (Oct. 18): Started and played all 63 snaps...At Houston (Oct. 25): Started at C and played all 62 snaps, part of a line that did not allow a sack as Rodgers connected on 23 of 34 passes for 283 yards and four TDs with no INTs (132.4 rating).

| COR | EY LINSI | EY'S NFL | REGI | ILAR SEASON STATISTICS | |
|-------|----------|----------|------|------------------------|--|
| DATE | TEAM | GP | GS | | |
| 2014 | Packers | 16 | 16 | | |
| 2015 | Packers | 13 | 13 | | |
| 2016 | Packers | 9 | 9 | | |
| 2017 | Packers | 16 | 16 | | |
| 2018 | Packers | 16 | 16 | | |
| 2019 | Packers | 16 | 16 | | |
| 2020 | Packers | 6 | 6 | | |
| NEI T | OTALS | 92 | 92 | | |

| COR | EY LINSL | EY'S NFL | POS | TSEASON STATISTICS |
|--------|----------|----------|-----|--------------------|
| DATE | TEAM | GP | GS | |
| 2014 | Packers | 2 | 2 | |
| 2015 | Packers | 2 | 2 | |
| 2016 | Packers | 3 | 3 | |
| 2019 | Packers | 2 | 2 | |
| NFL TO | OTALS | 9 | 9 | |

Ht: 6-4 | Wt: 219 | Born: November 2, 1998 | Acquired: D1-20

AT A GLANCE ...

- » Finished his career at Utah State ranked No. 2 in school history in passing yards (8,600), completions (689) and attempts (1,125), tied for No. 2 in TD passes (60), and No. 3 in completion percentage (61.2) despite playing just three seasons.
- » Set school career records for total offense (9,003 yards), 300-yard passing games (12) and completions of 80-plus yards (four)
- » Earned honorable mention All-Mountain West recognition as a junior in 2019 after setting a single-season school record with 293 completions and posting 3,402 passing yards, the second most in a season in school history.
- As a sophomore in 2018, set Utah State single-season records for TD passes (32), passing yards (3,567) and 300-yard passing
- Became just the fifth Utah State player in school history to be selected in the first round of the NFL draft, joining Bill Munson (L.A. Rams, 1964, No. 7 overall) as the only QBs in school history to be picked in the first round.
- Became the ninth QB in franchise history and the fourth since the 1970 AFL-NFL merger to be selected in the first round by the
- Was named the California Interscholastic Foundation (CIF) Division 1 Valley League Offensive Player of the Year by the Bakersfield Californian and earned all-area co-MVP honors as a senior in 2015 at Liberty High School in Bakersfield, Calif.

CAREER HIGHLIGHTS

- Selected by the Packers in the first round (No. 26 overall) of the 2020 NFL Draft, a pick obtained from the Miami Dolphins in exchange for Green Bay's first-round pick (No. 30 overall) and its fourth-round selection (No. 136). Became just the fifth Utah State player in school history to be selected in the first round of the NFL draft, joining Bill Munson (L.A. Rams, 1964, No. 7 overall) as the only QBs in

- school history to be picked in the first round.

 Became the ninth QB in franchise history and the fourth since the 1970 AFL-NFL merger to be selected in the first round by the Packers.
- round by the rackers. Joined Utah's Alex Smith (No. 1 overall by San Francisco in 2005) and Wyoming's Josh Allen (No. 7 overall by Buffalo in 2018) as the only OBs in Mountain West Conference history to be selected in the first round.
- to be selected in the instroum. Finished his career at Utah State ranked No. 2 in school history in passing yards (8,600), completions (689) and attempts (1,125), tied for No. 2 in TD passes (60) and No. 3 in completion percentage (61.2) despite playing just three seasons.
- Set school career records for total offense (9,003 yards), 300-yard passing games (12) and completions of 80-plus yards (four).
- Earned honorable mention All-Mountain West recognition as Zatheu findhode flention final marwoulliain west recognition as a junior in 2019 after setting a single-season school record with 293 completions and posting 3, 402 passing yards, the second most in a season in school history.
 As a sophomore in 2018, set Utah State single-season records for TD passes (32), passing yards (3,567) and 300-yard assign gampe, (seapp.)
- yard passing games (seven).

 Appeared in 12 games and started the final six contests of the season as a redshirt freshman, setting a single-season school record for passing yards (1,631) by a freshman.

 Was named the California Interscholastic Foundation (CIF)
- Division 1 Valley League Offensive Player of the Year by the Bakersfield Californian and earned all-area co-MVP honors as a senior in 2015 at Liberty High School in Bakersfield,
- As a senior at Liberty High, threw for 2,148 yards and 24 TDs while rushing for 806 yards and eight TDs as he led the Lions to their first-ever Central Section Division I title.
- Earned his degree in human movement science.

2020 SEASON: Has been inactive (third QB) for all six games.

| | OAIIIE DI O | | | | | | | ~ | | ,, | | ,,,,,,,, | , | | | | | | |
|--------|---------------|-----|-----|----------|-----|-----|------------|-------|----|-------|----|----------|------|-----|-------|-------|----|-----|-------|
| | | | | | | | P <i>F</i> | ISSIN | G | | | | | F | RUSHI | NG | | | |
| DATE | OPPONENT | P/S | ATT | CMP | YDS | PCT | Y/A | Y/C | TD | INT | LG | SK/YD | RATE | ATT | YDS | LG | TD | W/L | SCORE |
| 09/13 | at Vikings | | | | | | | | I۱ | IACTI | VE | | | | | | | W | 43-34 |
| 09/20 | Lions | | | INACTIVE | | | | | | | | | | | W | 42-21 | | | |
| 09/27 | at Saints | | | | | | | | | | | | | | W | 37-30 | | | |
| 10/05 | Falcons | | | | | | | | IN | IACTI | VE | | | | | | | W | 30-16 |
| 10/18 | at Buccaneers | | | | | | | | IN | IACTI | VE | | | | | | | L | 10-38 |
| 10/25 | at Texans | | | INACTIVE | | | | | | | | | | | | | | W | 35-20 |
| 2020 T | OTALS | 0-0 | Π | Π | Π | 0.0 | 0.0 | 0.0 | Π | Π | Π | 0/0 | 0.0 | Ω | Π | Π | Ω | 5-1 | |

Ht: 6-2 | Wt: 234 | Born: April 25, 1996 | NFL Games Played/Started: 6/0 | Acquired: W (KC)-20

AT A GLANCE ...

- Was claimed off waivers from the Kansas City Chiefs on Aug. 5, 2020.
- » Originally signed with the Chiefs as an undrafted free agent in May 2019 and spent his entire rookie season with Kansas City on injured reserve.
- Played quarterback in college, completing 208 of 313 passes (66.5 pct.) for 2,509 yards and 31 touchdowns with just five interceptions. Added 1,589 rushing yards and 42 TDs on 282 attempts (5.6 avg.) and 42 TDs and also recorded 51 receptions for 553 yards (10.8 avg.) and two TDs.
- » In 2018, became Princeton's first two-time first-team All-American since Keith Elias (1992-93) after leading the Tigers to their first perfect season since 1964.

2020 SEASON: Has played in all five games, seeing time on offense and special teams, and has registered two tackles on special teams... Was elevated from the practice squad the day before the Week 1-2 contests and then was signed to the 53-man roster on Sept. 26... At Minnesota (Sept. 13): Made his NFL debut, appearing on one play on offense and 14 on special teams... Vs. Detroit (Sept. 20): Appeared on 11 plays on offense and seven on special teams... At New Orleans (Sept. 27): Played two snaps on offense and 15 on special teams... Vs. Atlanta (Oct. 5): Played six snaps on offense and 15 on special teams... At Tampa Bay (Oct. 18): Played five snaps on offense and 20 on special teams, posting a tackle when he upended WR Cyril Grayson at the Tampa Bay 18 on a first-quarter kickoff return... At Houston (Oct. 25): Played nine snaps on offense and posted a tackle on special teams in 16 snaps of action.

| ЈОНІ | N LOVET | T'S NFL | REGL | JLAR SE | EASON F | RUSHING | G/REC | EIVIN | G STAT | ISTICS | | | | | |
|---|-------------------|---------|------|---------|---------|---------|-------|-------|--------|--------|--|--|--|--|--|
| | RECEIVING RUSHING | | | | | | | | | | | | | | |
| DATE TEAM GP GS NO. YDS. AVG. LG TD NO. YDS. AVG. LG TI | | | | | | | | | | | | | | | |
| 2020 | Packers | 6 | 0 | 0 | 0 | 0 | 0.0 | 0 | 0 | | | | | | |
| NFL TO | OTALS | 6 | 0 | 0 | 0 | 0 | 0 | 0.0 | 0 | 0 | | | | | |

SINGLE-GAME HIGHS: RUSHING/RECEIVING

Special Teams Tackles

1 at Houston Texans, Oct 25, 2020 1 at Tampa Bay Buccaneers, Oct 18, 2020

| | OAIII DI O | | | | | | | (| | | | | | |
|--------|---------------|-----|-----|------|--------|----|----|-----|------|-------|----|----|-----|-------|
| | | | | REC | EIVING | | | | RUS | SHING | | | | |
| DATE | OPPONENT | P/S | NO. | YDS. | AVG. | LG | TD | NO. | YDS. | AVG. | LG | TD | W/L | SCORE |
| 09/13 | at Vikings | Р | 0 | 0 | 0.0 | 0 | 0 | 0 | 0 | 0.0 | 0 | 0 | W | 43-34 |
| 09/20 | Lions | Р | 0 | 0 | 0.0 | 0 | 0 | 0 | 0 | 0.0 | 0 | 0 | W | 42-21 |
| 09/27 | at Saints | Р | 0 | 0 | 0.0 | 0 | 0 | 0 | 0 | 0.0 | 0 | 0 | W | 37-30 |
| 10/05 | Falcons | Р | 0 | 0 | 0.0 | 0 | 0 | 0 | 0 | 0.0 | 0 | 0 | W | 30-16 |
| 10/18 | at Buccaneers | Р | 0 | 0 | 0.0 | 0 | 0 | 0 | 0 | 0.0 | 0 | 0 | L | 10-38 |
| 10/25 | at Texans | Р | 0 | 0 | 0.0 | 0 | 0 | 0 | 0 | 0.0 | 0 | 0 | W | 35-20 |
| 2020 T | OTALS | 6-0 | 0 | 0 | 0.0 | 0 | 0 | 0 | 0 | 0.0 | 0 | 0 | 5-1 | |

Ht: 6-6 | Wt: 296 | Born: June 9, 1994 | NFL Games Played/Started: 69/41 | Acquired: D4b-16

AT A GLANCE ...

- Has only missed one game in his first five seasons.
 Started all 16 games for the first time in his career in 2019 and recorded a career-high 62 tackles (33 solo), his first career interception, and also started both playoff games.
- » Saw action in all 16 contests and made eight starts in 2018, setting career highs in solo tackles (39), sacks (three) and passes defensed (four) while also registering the first forced fumble of his career.
- » Played in all 16 games with 11 starts in 2017 and registered 34 tackles (22 solo), two sacks, seven tackles for a loss, a fumble recovery for a touchdown, two passes defensed, eight quarterback hits and six QB pressures.
- Saw action in 15 games as a rookie in 2016 and registered 14 tackles (eight solo), two sacks, three tackles for a loss, nine QB pressures and three QB hits. Also appeared in all three postseason contests and recorded two tackles (one solo) and a QB pressure.
- » Played in 48 games with 33 starts for Northwestern and registered 134 tackles (83 solo), 31½ tackles for a loss, 12½ sacks, three interceptions (one returned for a TD), 21 passes defensed, three fumble recoveries and three forced fumbles.

2020 SEASON: Started all six contests, recording 10 tackles (eight solo)...At Minnesola (Sept. 13): Saw action on 39 defensive snaps while also appearing on eight plays on special teams...Vs. Detroit (Sept. 20): Played 44 snaps and registered two tackles (one solo) while also playing 11 snaps on special teams...At New Orleans (Sept. 27): Saw action on 32 defensive snaps and recorded one solo tackle while also appearing on seven special teams plays...Vs. Atlanta (Dct. 5): Played 43 defensive snaps and registered a tackle. Also saw action on five plays on special teams...At Tampa Bay (Oct. 18): Saw action on 43 defensive plays, leading the defensive line for the fifth straight week, and tied for No. 4 on the team with five tackles (all assisted)...At Houston (Oct. 25): Played 29 defensive snaps, registering two tackles (one solo), and 10 snaps on special teams. Midway through the second quarter, stuffed RB David Johnson for no gain on the Houston 2-yard line.

REGULAR SEASON COMPARISON: DEFENSIVE - MINNESOTA VIKINGS

| | | | | | | | | | TACI | KLES | | N | IISC | |
|---------------------|-------|-------|-----|------|------|------|------|-----|------|------|-----|----|------|----|
| DATE OPP | W/L/T | GP/GS | TOT | SOLO | ASST | SACK | YDS. | INT | TFL | PD | QBH | TD | FF | FR |
| 10/15/17 GB @ MIN | L | S | 2 | 1 | 1 | 0.0 | 0 | 0 | 0 | 0 | 0 | 0 | 0 | 0 |
| 12/23/17 GB vs. MIN | L | Р | 2 | 2 | 0 | 0.0 | 0 | 0 | 0 | 1 | 1 | 0 | 0 | 0 |
| 9/16/18 GB vs. MIN | T | Р | 2 | 2 | 0 | 0.0 | 0 | 0 | 0 | 0 | 0 | 0 | 0 | 0 |
| 11/25/18 GB @ MIN | L | S | 4 | 3 | 1 | 1.0 | 8 | 0 | 2 | 0 | 1 | 0 | 0 | 0 |
| 9/15/19 GB vs. MIN | W | S | 3 | 1 | 2 | 0.0 | 0 | 0 | 1 | 0 | 1 | 0 | 0 | 1 |
| 12/23/19 GB @ MIN | W | S | 7 | 2 | 5 | 0.0 | 0 | 0 | 0 | 1 | 0 | 0 | 0 | 0 |
| TOTALS | 2/3/1 | 6/4 | 20 | 11 | 9 | 1.0 | 8 | 0 | 3 | 2 | 3 | 0 | 0 | 1 |

| DEA | N LOWR | Y'S NFL REG | UL | .AR | SE | AS | SON | DE | FEI | ISIV | E ST | Ατ | IST | ICS | ; | | | | | | | | | | |
|--------|---------|-------------|------|-----|-----|----|-----|------|-----|------|------|----|------|-----|-----|----|----|----|-----|-----|------|----|----|----|----|
| | | | | | | | TAC | KLES | | | | IN | TERC | EPT | ION | S | 0. | FU | MB | | S | T | | МІ | SC |
| DATE | TEAM | GP (| GS | TK | S | Α | TFL | YDS | SK | YDS | QBH | NO | YDS | LG | TD | PD | FF | FR | YDS | TK | S A | FF | FR | S | Α |
| 2016 | Packers | 15 | 0 | 14 | 8 | 6 | 3 | 20 | 2.0 | 19.0 | 2 | 0 | 0 | 0 | 0 | 1 | 0 | 0 | 0 | 0 (| 0 0 | 0 | 0 | 0 | 0 |
| 2017 | Packers | 16 | 11 | 34 | 22 | 12 | 5 | 28 | 2.0 | 21.0 | 5 | 0 | 0 | 0 | 0 | 2 | 0 | 1 | 62 | 0 (| 0 (0 | 0 | 0 | 0 | 0 |
| 2018 | Packers | 16 | 8 | 57 | 39 | 18 | 6 | 27 | 3.0 | 23.0 | 4 | 0 | 0 | 0 | 0 | 4 | 1 | 1 | 0 | 0 (| 0 0 | 0 | 0 | 0 | 0 |
| 2019 | Packers | 16 | 16 | 62 | 33 | 29 | 5 | 2 | 0.0 | 0.0 | 9 | 1 | 7 | 7 | 0 | 2 | 0 | 1 | 0 | 0 (| 0 (0 | 0 | 0 | 0 | 0 |
| 2020 | Packers | 6 | 6 | 10 | 2 | 8 | 0 | 0 | 0.0 | 0.0 | 0 | 0 | 0 | 0 | 0 | 0 | 0 | 0 | 0 | 0 (| 0 0 | 0 | 0 | 0 | 0 |
| NFL TO | OTALS | 69 | 41 1 | 77 | 104 | 73 | 19 | 77 | 7.0 | 63.0 | 20 | 1 | 7 | 7 | 0 | 9 | 1 | 3 | 62 | 0 (| 0 0 | 0 | 0 | 0 | 0 |

| DEA | N LOWRY | 'S NFL PO | STS | SE | AS | 0 | N D | EFE | NSI | VE S | STAT | ris' | TICS | ; | | | | | | | | | | | | |
|--------|---------|-----------|-----|----|----|---|-----|------|-----|------|------|------|------|-----|-----|----|----|----|-----|----|---|----|----|----|----|----|
| | | | | | | | T | ACKL | ES | | | IN | TERC | EPT | ION | S | 0. | FU | MB | | | ST | | | MI | SC |
| DATE | TEAM | GP | GS | TK | S | Α | TFL | YDS | SK | YDS | QBH | NO | YDS | LG | TD | PD | FF | FR | YDS | TK | S | Α | FF | FR | S | Α |
| 2016 | Packers | 3 | 0 | 2 | 1 | 1 | 0 | 0 | 0.0 | 0.0 | 0 | 0 | 0 | 0 | 0 | 0 | 0 | 0 | 0 | 0 | 0 | 0 | 0 | 0 | 0 | 0 |
| 2019 | Packers | 2 | 2 | 5 | 2 | 3 | 0 | 0 | 0.0 | 0.0 | 0 | 0 | 0 | 0 | 0 | 0 | 0 | 0 | 0 | 0 | 0 | 0 | 0 | 0 | 0 | 0 |
| NFL TO | OTALS | 5 | 2 | 7 | 3 | 4 | 0 | 0 | 0.0 | 0.0 | 0 | 0 | 0 | 0 | 0 | 0 | 0 | 0 | 0 | 0 | 0 | 0 | 0 | 0 | 0 | 0 |

SINGLE-GAME HIGHS: DEFENSIVE

Total Tackles 9 vs. Denver Broncos, Sep 22, 2019

Sacks

7 at Minnesota Vikings, Dec 23, 2019 1.0 vs. Arizona Cardinals, Dec 02, 2018 1.0 at Minnesota Vikings, Nov 25, 2018

...4 more at 1.0.

Passes Defensed 2 vs. Detroit Lions, Dec 30, 2018 1 at Minnesota Vikings, Dec 23, 2019

...6 more at 1. 1 at Chicago Bears, Dec 16, 2018 Forced Fumbles

Fumble Recoveries

1 vs. Minnesota Vikings, Sep 15, 2019 1 at Chicago Bears, Dec 16, 2018 ...1 more at 1. 3 vs. Denver Broncos, Sep 22, 2019

2 at Minnesota Vikings, Nov 25, 2018

...1 more at 2.

1 vs. Chicago Bears, Dec 15, 2019 Interceptions Interception Return Yards 7 vs. Chicago Bears, Dec 15, 2019

Tackles For Loss

| | | | TACKLES TK S A SK YDS TFL YDS QBH N | | | | | INT | ERCE | PT | ION | S | 0. | FUI | ИB | | S | Г | | MIS | SC | | | | |
|--------|---------------|-----|--------------------------------------|-----|-----|-----|-----|-----|------|----|-----|----|------|-----|----|------|-----|----|-----|------|----|---|---|-----|-------|
| DATE | OPPONENT | P/S | TK | S A | SK | YDS | TFL | YDS | QBH | NO | YDS | LG | TD I | PD | FF | FR ' | YDS | TK | S A | FF F | R | S | Α | W/L | SCORE |
| 09/13 | at Vikings | S | 0 | 0 0 | 0.0 | 0.0 | 0 | 0 | 0 | 0 | 0 | 0 | 0 | 0 | 0 | 0 | 0 | 0 | 0 0 | 0 | 0 | 0 | 0 | W | 43-34 |
| 09/20 | Lions | S | 2 | 1 1 | 0.0 | 0.0 | 0 | 0 | 0 | 0 | 0 | 0 | 0 | 0 | 0 | 0 | 0 | 0 | 0 0 | 0 | 0 | 0 | 0 | W | 42-21 |
| 09/27 | at Saints | S | 0 | 0 0 | 0.0 | 0.0 | 0 | 0 | 0 | 0 | 0 | 0 | 0 | 0 | 0 | 0 | 0 | 0 | 0 0 | 0 | 0 | 0 | 0 | W | 37-30 |
| 10/05 | Falcons | S | 1 | 0 1 | 0.0 | 0.0 | 0 | 0 | 0 | 0 | 0 | 0 | 0 | 0 | 0 | 0 | 0 | 0 | 0 0 | 0 | 0 | 0 | 0 | W | 30-16 |
| 10/18 | at Buccaneers | S | 5 | 0 5 | 0.0 | 0.0 | 0 | 0 | 0 | 0 | 0 | 0 | 0 | 0 | 0 | 0 | 0 | 0 | 0 0 | 0 | 0 | 0 | 0 | L | 10-38 |
| 10/25 | at Texans | S | 2 | 1 1 | 0.0 | 0.0 | 0 | 0 | 0 | 0 | 0 | 0 | 0 | 0 | 0 | 0 | 0 | 0 | 0 0 | 0 | 0 | 0 | 0 | W | 35-20 |
| 2020 T | OTALS | 6-6 | 10 | 2 8 | 0.0 | 0.0 | 0 | 0 | 0 | 0 | 0 | 0 | 0 | 0 | 0 | 0 | 0 | 0 | 0 0 | 0 | 0 | 0 | 0 | 5-1 | |

Ht: 6-3 | Wt: 240 | Born: June 17, 1998 | NFL Games Played/Started: 1/1 | Acquired: D5-20

AT A GLANCE ...

- » Dating back to 2000, is one of only of six Big Ten players to register at least three interceptions (four), three forced fumbles (four), three fumble recoveries (three) and three sacks (31/2) according to sports-reference.com. He also recorded 177 tackles (106 solo), 13 tackles for a loss and nine passes defensed
- Missed five games due to an injury in 2019 but registered a careerbest 66 tackles (36 solo) in eight games to lead the team with an average of 8.25 tackles per game.
- » Named All-Big Ten honorable mention by the coaches and the media and won the Gary Tinsley Award as a senior, given to the
- player who best embraced Tinsley's underdog persona. Saw action in 12 games with nine starts as a junior in 2018
- finishing No. 4 on the Gophers with 59 tackles (34 solo) Played in 25 games with one start over his first two seasons
- Played quarterback and safety for Burnsville (Minn.) High School, earning first-team all-state honors from The Associated Press as an all-purpose player while also being selected as a finalist for Mr. Football in the state of Minnesota

CAREER HIGHLIGHTS

- Selected by the Packers in the fifth round (No. 175 overall) of the 2020 NFL Draft, becoming the 42nd player from the University of Minnesota to be drafted by the Packers, the most of any school.
- Dating back to 2000, is one of only of six Big Ten players to register at least three interceptions (four), three forced fumbles (four), three fumble recoveries (three) and three sacks (3½), according to sports-reference.com. He also recorded 177 tackles (106 solo), 13 tackles for a loss and nine passes defensed.
- Missed five games due to an injury in 2019 but registered a career-best 66 tackles (36 solo) in eight games to lead the team with an average of 8.25 tackles per game.
- Named All-Big Ten honorable mention by the coaches and the media and won the Gary Tinsley Award as a senior, given to the player who best embraced Tinsley's underdog
- Saw action in 12 games with nine starts as a junior, finishing No. 4 on the Gophers with 59 tackles (34 solo).
- Appeared in all 12 games as a sophomore and finished No. 3 on the team with 61/2 tackles for a loss.
- Played in 13 games and made one start as a true freshman, recording 10 tackles (seven solo), an interception and a fumble recovery
- Graduated with a degree in business and marketing

2020 SEASON: Has played in one game with one start, recording six tackles (all solo) and one tackle for a loss...Spent the first six weeks of the season on injured reserve before returning to the 53-man roster on Oct. 24... At Houston (Oct. 25): Started and played 29 defensive snaps in his NFL debut, making six tackles (all solo) and a tackle for a loss. On Houston's first drive of the second half, pushed TE Darren Fells into the backfield and met RB David Johnson for a 1-yard loss, marking the first tackle of his NFL career. Also played nine snaps on special teams.

2019: Started all eight games he appeared in and was named All-Big Ten honorable mention by the coaches and the media...Won the Gary Tinsley Award, given to the player who best embraced Tinsley's underdog persona...Recorded 66 tackles (36 solo), including 2½ for a loss, a sack, two forced fumbles and two INTs...Posted seven or more tackles in five contests...Missed five games due to injury...At Fresno State (Sept. 7): Led the team with 13 tackles (seven solo), the second-most tackles in a game during his career. At Purdue (Sept. 28): Registered six tackles (five solo) and a career-best two INTs, marking the first multiple-INT game by a Gopher since DB Cedric Thompson recorded two versus the Boilermakers in 2014. Vs. Illinois (Oct. 5): Forced two fumbles and led the team in tackles with seven (six solo)... Vs. Nebraska (Oct. 12): Named the Big Ten Player of the

Week after leading the Gophers with a career-best 15 tackles (six solo). Was one of five players in the conference to register at least one game with 15-plus tackles in 2019... At Northwestern (Nov. 23): Notched eight tackles (six solo) and a sack...Vs. Wisconsin (Nov. 30): Recorded a team-high nine tackles (four

2018: Saw action in 12 games with nine starts, recording 59 tackles (34 solo), 3½ tackles for a loss and two passes defensed...Ranked No. 4 on the Gophers in tackles...Registered five-plus tackles in six contests...Vs. Miami of Ohio (Sept. 15): Registered a pass defensed and led the team with eight tackles (six solo), the second most in a game on the season...At Maryland (Sept. 22): Posted seven tackles (four solo), including one for a loss...Vs. lowa (Oct. 6): Recorded four tackles (three solo), a half-tackle for a loss and a pass defensed...At Ohio State (Oct. 13): Notched six tackles (five solo), including one for a loss...At Nebraska (Oct. 20): Recorded a season-high 10 tackles (six solo), including one for a loss, marking the third time in the last four games he registered a TFL...At Illinois (Nov. 3): Registered seven tackles, including six solo to tie his season high.

2017: Appeared in all 12 games and recorded 42 tackles (29 solo), 6½ tackles for a loss (No. 3 on the team), an INT, two forced fumbles and two fumble recoveries...At Oregon State (Sept. 9): Notched two tackles (one solo) and a sack, and recovered a fumble at the OSU 24-yard line late in the first quarter to set up a drive that resulted in a TD that gave the Gophers a 17-0 lead... At Purdue (Oct. 7): Posted seven tackles (five solo), and with the Boilermakers driving to the Minnesota 7-yard line in the second quarter, intercepted QB David Blough in the end zone the second quarter, intercepted UB David Blough in the end zone to preserve a one-point lead and give the Gophers the ball at the 20-yard line...Vs. Michigan State (Oct. 14): Finished with a season-high eight tackles (four sollo), a pass defensed and a forced fumble...Vs. Illinois (Oct. 21): Forced a fumble and notched five solo tackles...At Northwestern (Nov. 18): Recorded two tackles (one solo) and a sack, bringing down QB Clayton Thorson at the NU 48-yard line on a third down in the second quarter to force a punt. Vs. Wisconsin (Nov. 25): Recovered a quarter to force a punt...Vs. Wisconsin (Nov. 25): Recovered a fumble and registered three solo tackles.

2016: Played in 13 games and made one start, recording 10 tackles (seven solo), a half-sack, an INT and a fumble recovery... Vs. Oregon State (Sept. 1): Made his collegiate debut, recording a pass defensed and recovering a fumble that gave the Gophers the ball on their own 41-yard line, setting up a drive that resulted in a TD to give Minnesota a 14-7 lead in the second quarter...Vs. Indiana State (Sept. 10): Posted two assisted stackles and a half-sack (the first of his career)... Vs. Colorado
State (Sept. 24): Made his first career start and tallied two solo
tackles...Vs. lowa (Oct. 8): Recorded his first career interception, picking off C.J. Beathard at the Minnesota 21 with just under seven minutes to play in the game and the Gophers holding a one-point lead...Vs. Washington State (Holiday Bowl, Dec. 27): Recorded a season-best three tackles (two solo)

HIGH SCHOOL: Played quarterback and safety for Burnsville (Minn.) High School...Led the team to a 9-2 overall mark and a 7-1 mark in conference play as a senior...Earned first-team all-state honors from the AP as an all-purpose contributor...Was named a finalist for Mr. Football in the state of Minnesota... As a senior, completed 63 of 117 passes (53.8 pct.) for 877 yards and nine TDs while also rushing for 400 yards and eight TDs on 88 carries (4.5 avg.)...On defense, finished with 79 tackles, two forced fumbles, an interception and 13 pass breakups...Paced a defense that recorded two shutouts and held the opposition to 10 or fewer points in seven of 11 games.

PERSONAL: Given name Kamal Adrian Martin...First name is pronounced kuh-MALL...Born in Burnsville, Minn. ...Participated in community events such as Feed My Starving Children and Hope Kids MN as well as the annual turkey drive put on at TCF Bank Stadium...Has volunteered at multiple elementary schools in the Twin Cities area...Visited Tampa General Hospital while down in Florida for the Outback Bowl...Older brother, Kashif, also went to school at the University of Minnesota...Residence: Burnsville, Minn.

KAMAL MARTIN'S NFL REGULAR SEASON DEFENSIVE STATISTICS TACKLES INTERCEPTIONS 0. FUMB ST MISC DATE TEAM GP GS TK 8 A FFL YDS SK YDS QBH NO YDS LG TD PD FF FR YDS IK 8 FF FR SA 2020 Packers 1 1 6 6 0 1 0 0.0 <td

SINGLE-GAME HIGHS: DEFENSIVE

Total Tackles 6 at Houston Texans, Oct 25, 2020 Tackles For Loss 1 at Houston Texans, Oct 25, 2020

| | 0 | | | | | | | | | | | ٠,- | | | | -, | | | | | | | | | |
|--------|---------------|-----|------|-------|------|-------|-----|-------|----|------|-------|------|------|----|------|------|---|----|-----|----|----|-----|---|-----|-------|
| | | | | | T | ACKLE | S | | | INT | ERCE | PTI | ONS | S | 0. | FUMI | 3 | | ST | Г | | MIS | C | | |
| DATE | OPPONENT | P/S | TK S | S A | SK ' | YDS T | FL۱ | YDS Q | ВН | NO Y | 'DS I | LG 1 | TD F | D | FF I | R YE | S | TK | S A | FF | FR | S | Α | W/L | SCORE |
| 09/13 | at Vikings | | | | | | | | | INJU | IRED | RE | SER | VE | | | | | | | | | | W | 43-34 |
| 09/20 | Lions | | | | | | | | | INJU | IRED | RE | SER | VE | | | | | | | | | | W | 42-21 |
| 09/27 | at Saints | | | | | | | | | INJU | IRED | RE | SER | VE | | | | | | | | | | W | 37-30 |
| 10/05 | Falcons | | | | | | | | | INJU | IRED | RE | SER | ٧E | | | | | | | | | | W | 30-16 |
| 10/18 | at Buccaneers | | | | | | | | | INJU | IRED | RE | SER | VE | | | | | | | | | | L | 10-38 |
| 10/25 | at Texans | S | 6 6 | 0 0 | 0.0 | 0.0 | 1 | 0 | 0 | 0 | 0 | 0 | 0 | 0 | 0 | 0 | 0 | 0 | 0 0 | 0 | 0 | 0 | 0 | W | 35-20 |
| 2020 T | OTALS | 1-1 | 6 6 | 6 0 0 | 0.0 | 0.0 | 1 | 0 | 0 | 0 | 0 | 0 | 0 | 0 | 0 | 0 | 0 | 0 | 0 0 | 0 | 0 | 0 | 0 | 5-1 | |

Ht: 5-10 | Wt: 182 | Born: October 11, 1994 | NFL Games Played/Started: 21/3 | Acquired: FA-20

AT A GLANCE ...

- » A third-year player out of Tulane University, was originally drafted by the New York Jets in the sixth round (No. 179 overall) of the 2018 NFL Draft.
- » Was traded on Aug. 31, 2019, to the Seattle Seahawks.
- » Spent part of last season on the practice squads of the Seahawks and Jacksonville Jaguars before being promoted to the Jaguars' active roster, where he went on to play in four games with one start
- » As a rookie, played in 16 games with two starts for the Jets, recording 19 tackles (16 solo) and a pass defensed.

2020 SEASON: Signed with Green Bay on Sept. 7 and was inactive for four of the first five games. Suffered a hamstring injury in his Packers debut and was placed on injured reserve on Oct. 20...At Minnesota (Sept. 13): Inactive (healthy scratch)...Vs. Detroit (Sept. 20): Inactive (healthy scratch)...At New Orleans (Sept. 27): Inactive (healthy scratch)...S. Atlanta (Oct. 5): Inactive (healthy scratch)...At Tampa Bay (Oct. 18): Saw his first action as a Packer, but his day was ended after two plays on special teams due to a hamstring injury.

REGULAR SEASON COMPARISON: DEFENSIVE - MINNESOTA VIKINGS

| | | | | | | | | | | TAC | KLES | | N | IISC | |
|---------|---------------|-----|-------|-----|------|------|------|------|-----|-----|------|-----|----|------|----|
| DATE | OPP | W/L | GP/GS | TOT | SOLO | ASST | SACK | YDS. | INT | TFL | PD | QBH | TD | FF | FR |
| 10/21/1 | 8 NYJ vs. MIN | L | S | 6 | 5 | 1 | 0.0 | 0 | 0 | 1 | 0 | 0 | 0 | 0 | 0 |
| TOTALS | 3 | 0/1 | 1/1 | 6 | 5 | 1 | 0.0 | 0 | 0 | 1 | 0 | 0 | 0 | 0 | 0 |

| PAR | RY NICKI | ERSON'S NF | L R | EGI | UL | .AR | SEA | SO | N DE | FEN | ISI | VE S | TA | TIS | TI | cs | | | | | | | | | |
|--------|----------|------------|------|-----|----|-----|-------|-----|------|-----|-----|------|-----|-----|----|----|----|-----|----|---|----|----|----|----|----|
| | | | | | | T | ACKLI | ES | | | IN | TERC | EPT | ION | S | 0. | FU | MB | | | ST | | | MI | SC |
| DATE | TEAM | GP G | S TK | S | Α | TFL | YDS | SK | YDS | QBH | NO | YDS | LG | TD | PD | FF | FR | YDS | ΤK | S | Α | FF | FR | S | Α |
| 2018 | Jets | 16 | 2 19 | 16 | 3 | 1 | 7 | 0.0 | 0.0 | 0 | 0 | 0 | 0 | 0 | 1 | 0 | 0 | 0 | 2 | 2 | 0 | 0 | 0 | 0 | 0 |
| 2019 | Jaguars | 4 | 1 3 | 2 | 1 | 0 | 0 | 0.0 | 0.0 | 0 | 0 | 0 | 0 | 0 | 0 | 0 | 0 | 0 | 3 | 2 | 1 | 0 | 0 | 0 | 0 |
| 2020 | Packers | 1 | 0 0 | 0 | 0 | 0 | 0 | 0.0 | 0.0 | 0 | 0 | 0 | 0 | 0 | 0 | 0 | 0 | 0 | 0 | 0 | 0 | 0 | 0 | 0 | 0 |
| NFL TO | OTALS | 21 | 3 22 | 18 | 4 | 1 | 7 | 0.0 | 0.0 | 0 | 0 | 0 | 0 | 0 | 1 | 0 | 0 | 0 | 5 | 4 | 1 | 0 | 0 | 0 | 0 |

SINGLE-GAME HIGHS: DEFENSIVE

 Total Tackles
 6 vs. Minnesota Vikings, Oct 21, 2018

 6 vs. Denver Broncos, Oct 07, 2018

 Passes Defensed
 1 vs. Indianapolis Colts, Oct 14, 2018

Tackles For Loss Special Teams Tackles 1 vs. Minnesota Vikings, Oct 21, 2018 2 at Atlanta Falcons, Dec 22, 2019

1 at Oakland Raiders, Dec 15, 2019

...2 more at 1.

| | | | | | | | | | | (| | | -, | | | | | | | | |
|--------|---------------|-----|--------|------|--------|------|-------|------|-------|----------|-----|------|--------|-----|-----|----|----|-----|---|-----|-------|
| | | | | TA | CKLE | S | | INT | TERCE | PTIO | NS | 0. | FUMB | | S | T | | MIS | C | | |
| DATE | OPPONENT | P/S | TK S A | SK Y | 'DS TE | L YD | S QBI | I NO | YDS I | LG TD | PD | FF I | FR YDS | TI | (SA | FF | FR | S | Α | W/L | SCORE |
| 09/13 | at Vikings | | | | | | | | INAC | CTIVE | | | | | | | | | | W | 43-34 |
| 09/20 | Lions | | | | | | | | INAC | CTIVE | | | | | | | | | | W | 42-21 |
| 09/27 | at Saints | | | | | | | | INAC | CTIVE | | | | | | | | | | W | 37-30 |
| 10/05 | Falcons | | | | | | | | INAC | CTIVE | | | | | | | | | | W | 30-16 |
| 10/18 | at Buccaneers | Р | 0000 | 0.0 | 0.0 | 0 | 0 | 0 0 | 0 | 0 0 | 0 | 0 | 0 (|) (| 0 0 | 0 | 0 | 0 | 0 | L | 10-38 |
| 10/25 | at Texans | | | | | | | INJ | URED | RESE | RVE | | | | | | | | | W | 35-20 |
| 2020 T | OTALS | 1-0 | 0000 | 0.0 | 0.0 | 0 | 0 | 0 0 | 0 | 0 0 | 0 | 0 | 0 (|) (| 0 0 | 0 | 0 | 0 | 0 | 5-1 | |

Ht: 6-7 | Wt: 314 | Born: January 2, 1996 | NFL Games Played/Started: 6/0 | Acquired: FA-19

AT A GLANCE ...

- » Was inactive for three games for the Packers in 2019 before being placed on injured reserve (elbow) on Dec. 21. Was signed to the active roster from the practice squad on Nov. 26, 2019 after spending the first 11 weeks of the season on the practice squad.
- Signed by Green Bay as an undrafted free agent on May 3, 2019.
 Played in 45 games with 32 starts over four seasons (2015-18) at
- » Played in 45 games with 32 starts over four seasons (2015-18) at Virginia Tech, lining up as a starter at left tackle for two seasons (2016-17) before moving to right tackle for his senior season.

2020 SEASON: Has appeared in all six games, seeing limited action on offense and special teams...At Minnesota (Sept. 13): Made his NFL debut, appearing on seven plays on special teams (field goals and extra points)...Vs. Detroit (Sept. 20): Saw his first NFL action from scrimmage, tating over at LT for David Bakhtiari for the final five plays of the game with the Packers leading, 42-21. Also appeared on six plays on special teams...At New Orleans (Sept. 27): Played seven snaps on special teams...Vs. Atlanta (Oct. 5): Appeared on five plays on special teams...At Tampa Bay (Oct. 18): Played two snaps on special teams...At Houston (Oct. 25): Appeared on five plays on special teams...At Houston (Oct. 25): Appeared on five plays on special teams...

YOSH NIJMAN'S NFL REGULAR SEASON STATISTICS

| DATE | TEAM | GP | GS |
|--------|---------|----|----|
| 2020 | Packers | 6 | 0 |
| NFL TO | OTALS | 6 | 0 |

Ht: 6-3 | Wt: 313 | Born: July 30, 1993 | NFL Games Played/Started: 46/12 | Acquired: FA-16

AT A GLANCE ...

- » Matched his career-high with 14 games played last season, seeing significant time at center in relief of an injured Corey Linsley in Week 5 at Dallas (55 snaps) and in Week 17 at Detroit (68 snaps).
- » Made a career-best four starts in 2018, opening two games at left guard and two at right guard.
- Played in 12 games with two starts in 2017, opening at LG in Week
 4 vs. Chicago and at RG in Week 17 at Detroit.
 Spent the entire 2016 season on Green Bay's practice squad. Was
- » Spent the entire 2016 season on Green Bay's practice squad. Was originally signed by the Packers as an undrafted free agent on June 1, 2016, after participating in Green Bay's rookie orientation camp that May on a tryout basis.
- » Appeared in 44 career games with 26 starts at Duke, closing out his career with 21 consecutive starts at LG.
- » Earned honorable mention All-Atlantic Coast Conference recognition from the Atlantic Coast Sports Media Association and the conference's coaches as a senior in 2015 after helping pave the way for an offense that averaged 192.9 rushing yards per game.

2020 SEASON: Has started all six games, opening five at RG and one at LG...Has helped the Packers rank No. 1 in the NFL in giveaways (two), No. 2 in scoring (32.8 ppg) and time of possession (32:58), tied for No. 2 in sacks allowed (eight), No. 4 in yards per play (6.17), No. 8 in total offense (393.7 ypg), No. 10 in rushing offense (132.2 ypg) and No. 9 in yards per carry (4.75)...At Minnesota (Sept. 13): Started at LG, appearing on the

first 32 snaps of the game before departing in the second quarter due to a shoulder injury, and did not return. Helped the offense rack up 271 total yards in the first half...Vs. Detroit (Sept. 20): Started at RG and played all 73 snaps with the first 65 snaps at RG and the final eight at C in place of an injured Corey Linsley (hand). Helped clear holes for RB Aaron Jones' career-high 168 rushing yards and two TDs on 18 carries (9.3 avg.) as Jones finished with a career-best 236 yards from scrimmage, the third most in a game in franchise history. Part of an offense that racked up 259 yards rushing on 35 attempts (7.4 avg.), the top yardage total by Green Bay since Dec. 28, 2003, vs. Denver (262 yards on 34 carries). Also was part of a line that allowed just one sack of Rodgers on the afternoon...Al New Orleans (Sept. 27): Started at RG and played all 62 snaps as the line allowed just one sack on the evening as the Packers became the first team in NFL history to score 35-plus points with no turnovers in each of the first three games of the season. Protected Rodgers as he connected on 21 of 32 passes for 283 yards and three TDs for a 124.9 rating...Vs. Atlanta (Oct. 5): Started at RG and played all 63 snaps, helping protect Rodgers as he was sacked just once on the evening and completed 27 of 33 passes for 327 yards and four TDs with no INTs for a 147.5 rating... Atl Houston (Oct. 25): Started at RG and played all 62 snaps...At Houston (Oct. 25): Started at RG and played all 62 snaps, part of a line that did not allow a sack as Rodgers connected on 23 of 34 passes for 283 yards and four TDs with no INTs (132.4 rating).

| ГЕАМ | GP | GS | |
|---------|--------------------|-------------------------|--------------------------|
| | | | |
| Packers | 12 | 2 | |
| Packers | 14 | 4 | |
| Packers | 14 | 0 | |
| Packers | 6 | 6 | |
| TALS | 46 | 12 | |
| F | Packers Packers | Packers 14 Packers 6 | Packers 14 0 Packers 6 6 |

| LUC | AS PATRIC | K'S NFL | POS | TSEASON STATISTICS |
|--------|-----------|---------|-----|--------------------|
| DATE | TEAM | GP | GS | |
| 2019 | Packers | 2 | 0 | |
| NFL TO | OTALS | 2 | 0 | |

Ht: 6-3 | Wt: 238 | Born: September 7, 1995 | NFL Games Played/Started: 3/0 | Acquired: FA-19

AT A GLANCE ...

- » Spent the entire 2019 season on the Packers' practice squad after originally signing with Green Bay as an undrafted free agent on May
- » Played in 41 games with 22 starts over four seasons at Arkansas (2014, 2016-18), seeing action at linebacker and at defensive end. Totaled 105 tackles (54 solo), 181/2 tackles for a loss, 71/2 sacks, 16 QB hurries, four forced fumbles, two fumble recoveries and two passes defensed
- » Attended Dillard High School in Fort Lauderdale, Fla., where he registered 83 tackles, 34 tackles for a loss, 25 sacks and four forced fumbles as a senior in 2013. Saw time at cornerback, safety, LB and DE for the Panthers.
- His cousin, Darius Butler, played defensive back in the NFL for nine seasons with the New England Patriots (2009-10), Carolina Panthers (2011) and Indianapolis Colts (2012-17)

2020 SEASON: Has played in three games, appearing on defense and special teams...Was inactive for Weeks 1-3 (groin)...Vs. Atlanta (Oct. 5): Made his NFL debut, playing eight defensive snaps and seven snaps on special teams...At Tampa Bay (Oct. 18): Appeared on 10 plays on defense and 15 plays on special teams...At Houston (Oct. 25): Played seven snaps on special teams

RANDY RAMSEY'S NFL REGULAR SEASON DEFENSIVE STATISTICS DATE TEAM GP GS TK S A TFL YDS SK YDS QBH NO YDS LG TD PD FF FR YDS TK S A FF FR S A 0 0 0 0 0 2020 Packers 3 0 0 0 0 0 0.0 0.0 0 0 0 0 0 0 0 0 0 0 **NFL TOTALS** 0 0 0 0 0 0 0 0 3 0 0.0 0.0 0 0 0 0 0 0 0 0 0 0 0

| | | | | | | | | | | ٠,- | | | | , | | | | | | | | |
|--------|---------------|-----|--------|-----|-------|-------|---------|-----|-------|------|------|----|------|-------|----|-----|----|----|-----|---|-----|-------|
| | | | | T. | ACKL | ES | | IN. | TERCI | PTI | ONS | 3 | 0. F | UMB | | S | T | | MIS | C | | |
| DATE | OPPONENT | P/S | TK S A | SK | YDS 1 | TFL \ | YDS QBH | NO | YDS | LG T | TD F | םי | FF F | R YDS | TK | S A | FF | FR | S | Α | W/L | SCORE |
| 09/13 | at Vikings | | | | | | G | AME | INAC | TIV | E/IN | JU | RY | | | | | | | | W | 43-34 |
| 09/20 | Lions | | | | | | G | AME | INAC | TIV | E/IN | JU | RY | | | | | | | | W | 42-21 |
| 09/27 | at Saints | | | | | | G | AME | INAC | TIV | E/IN | JU | RY | | | | | | | | W | 37-30 |
| 10/05 | Falcons | Р | 000 | 0.0 | 0.0 | 0 | 0 0 | 0 | 0 | 0 | 0 | 0 | 0 | 0 0 | 0 | 0 0 | 0 | 0 | 0 | 0 | W | 30-16 |
| 10/18 | at Buccaneers | Р | 000 | 0.0 | 0.0 | 0 | 0 0 | 0 | 0 | 0 | 0 | 0 | 0 | 0 0 | 0 | 0 0 | 0 | 0 | 0 | 0 | L | 10-38 |
| 10/25 | at Texans | Р | 000 | 0.0 | 0.0 | 0 | 0 0 | 0 | 0 | 0 | 0 | 0 | 0 | 0 0 | 0 | 0 0 | 0 | 0 | 0 | 0 | W | 35-20 |
| 2020 T | OTALS | 3-0 | 000 | 0.0 | 0.0 | 0 | 0 0 | 0 | 0 | 0 | 0 | 0 | 0 | 0 0 | 0 | 0 0 | 0 | 0 | 0 | 0 | 5-1 | |

Ht: 5-11 | Wt: 186 | Born: December 28, 1993 | NFL Games Played/Started: 24/5 | Acquired: FA-18

AT A GLANCE ...

- » Set career highs in 2019 in games played (13), starts (four), total tackles (30), solo tackles (23) and passes defensed (one). Also tied for the team lead with a career-best nine tackles on special teams.
- » After being released by the Kansas City Chiefs following the 2018 training camp, spent Weeks 2-9 on the Packers' practice squad before being elevated to Green Bay's active roster, where he would go on to play in five games before being placed on injured reserve (shoulder) on Dec. 22, 2018.
- » Spent his entire rookie season (knee) and the first eight games of his second season (ankle) on injured reserve. After being released by the San Francisco 49ers on Oct. 31, 2017, was signed to the Kansas City Chiefs' practice squad on Nov. 9, 2017, where he would finish the season.
- » Was selected by the San Francisco 49ers in the third round of the 2016 NFL Draft with the No. 68 overall pick.
- » Played in 27 games with seven starts in three seasons (2013-15) at Mississippi State, totaling 99 tackles (69 solo), 5½ tackles for a loss, five INTs and 13 passes defensed. Missed the second half of his senior season with a knee injury.

2020 SEASON: Has played in all six games with one start, logging 17 tackles (11 solo), two quarterback hits, one pass defensed and two special teams tackles...At Minnesota (Sept. 13): Appeared on 24 plays on defense and 18 plays on special teams, logging two tackles (both solo) on defense. Also posted one assisted special teams tackle...Vs. Detroit (Sept. 20): Played on 12 snaps on defense and 23 snaps on special teams, finishing with one solo tackle, one quarterback hit and one pass defensed...At New Orleans (Sept. 27): Played on 32 snaps on defense and 24 snaps on special teams, logging three tackles (two solo) and one special teams tackle...Vs. Atlanta (Oct. 5): Appeared on 39 defensive plays, registering five tackles (three solo) before exiting the game in the fourth quarter with an injury. Also appeared on 17 plays on special teams... At Tampa Bay (Oct. 18): Recorded on quarterback hit while playing 22 defensive snaps. Also played 23 snaps on special teams... At Houston (Oct. 13): Made his first start of the season in place of an injured Darnell Savage and made a season-high six tackles (three solo) while playing all 68 defensive snaps. All played nine snaps on special teams.

REGULAR SEASON COMPARISON: DEFENSIVE - MINNESOTA VIKINGS

| | | | | | | | | TAC | KLES | | I | /IISC | |
|------------------|---------|--------|------|------|------|------|-----|-----|------|-----|----|-------|----|
| DATE OPP | W/L GP/ | GS TOT | SOLO | ASST | SACK | YDS. | INT | TFL | PD | QBH | TD | FF | FR |
| 9/13/20 GB @ MIN | W F | 2 | 2 | 0 | 0.0 | 0 | 0 | 0 | 0 | 0 | 0 | 0 | 0 |
| TOTALS | 1/0 1/ | 0 2 | 2 | 0 | 0.0 | 0 | 0 | 0 | 0 | 0 | 0 | 0 | 0 |

| WILL | . REDMO | ND'S NFL R | EGU | LA | R S | EAS | SON | DE | FEN | ISIV | E S | TAT | IST | TIC: | s | | | | | | | | | | |
|--------|---------|------------|------|----|-----|-----|------|-----|-----|------|-----|------|-----|------|----|----|------|-----|----|---|----|----|----|----|----|
| | | | | | | TA | CKLE | S | | | IN | TERC | EPT | ION | S | 0. | . FU | MB | | | ST | | | МІ | SC |
| DATE | TEAM | GP (| S TI | S | Α | TFL | YDS | SK | YDS | QBH | NO | YDS | LG | TD | PD | FF | FR | YDS | ΤK | S | Α | FF | FR | S | Α |
| 2018 | Packers | 5 | 0 (| 0 | 0 | 0 | 0 | 0.0 | 0.0 | 0 | 0 | 0 | 0 | 0 | 0 | 0 | 0 | 0 | 1 | 1 | 0 | 0 | 0 | 0 | 0 |
| 2019 | Packers | 13 | 4 30 | 23 | 7 | 1 | 2 | 0.0 | 0.0 | 0 | 0 | 0 | 0 | 0 | 1 | 0 | 0 | 0 | 8 | 6 | 2 | 0 | 0 | 0 | 0 |
| 2020 | Packers | 6 | 1 17 | 11 | 6 | 0 | 0 | 0.0 | 0.0 | 2 | 0 | 0 | 0 | 0 | 1 | 0 | 0 | 0 | 2 | 1 | 1 | 0 | 0 | 0 | 0 |
| NFL TO | OTALS | 24 | 5 47 | 34 | 13 | - 1 | 2 | 0.0 | 0.0 | 2 | 0 | 0 | 0 | 0 | 2 | 0 | 0 | 0 | 11 | 8 | 3 | 0 | 0 | 0 | 0 |

| WILL | REDMO | ND'S NFL | POS | TS | ŝΕ | A\$ | NO | DE | FEN | ISIV | E ST | ΑT | ISTI | cs | | | | | | | | | | | | |
|-------|---------|----------|-----|----|----|-----|-----|------|-----|------|------|----|------|-----|-----|----|----|------|-----|----|---|----|----|----|-----|----|
| | | | | | | | T | ACKL | ES | | | IN | TERC | EPT | ION | S | 0. | . FU | MB | | | ST | | | MIS | SC |
| DATE | TEAM | GP | GS | TK | S | Α | TFL | YDS | SK | YDS | QBH | NO | YDS | LG | TD | PD | FF | FR | YDS | TK | S | Α | FF | FR | S | Α |
| 2019 | Packers | 2 | 0 | 1 | 1 | 0 | 0 | 0 | 0.0 | 0.0 | 0 | 0 | 0 | 0 | 0 | 0 | 0 | 0 | 0 | 1 | 1 | 0 | 0 | 0 | 0 | 0 |
| NFL T | OTALS | 2 | 0 | 1 | 1 | 0 | 0 | 0 | 0.0 | 0.0 | 0 | 0 | 0 | 0 | 0 | 0 | 0 | 0 | 0 | 1 | 1 | 0 | 0 | 0 | 0 | 0 |

SINGLE-GAME HIGHS: DEFENSIVE

Tackles For Loss Special Teams Tackles 1 at Dallas Cowboys, Oct 06, 2019 3 at Los Angeles Chargers, Nov 03, 2019

3 at Dallas Cowboys, Oct 06, 2019

59

| | | | | | T | ACKL | ES | | | IN | TERCI | EPT | ION | S | 0. | FUI | ИB | | S | T | | MIS | C | | |
|--------|---------------|-----|----|------|-----|------|-----|-----|-----|----|-------|-----|-----|----|----|------|-----|----|-----|------|---|-----|---|-----|-------|
| DATE | OPPONENT | P/S | TK | S A | SK | YDS | TFL | YDS | QBH | NO | YDS | LG | TD | PD | FF | FR ' | YDS | TK | S A | FF I | R | S | Α | W/L | SCORE |
| 09/13 | at Vikings | Р | 2 | 2 (| 0.0 | 0.0 | 0 | 0 | 0 | 0 | 0 | 0 | 0 | 0 | 0 | 0 | 0 | 1 | 0 1 | 0 | 0 | 0 | 0 | W | 43-34 |
| 09/20 | Lions | Р | 1 | 1 (| 0.0 | 0.0 | 0 | 0 | 1 | 0 | 0 | 0 | 0 | 1 | 0 | 0 | 0 | 0 | 0 0 | 0 | 0 | 0 | 0 | W | 42-21 |
| 09/27 | at Saints | Р | 3 | 2 1 | 0.0 | 0.0 | 0 | 0 | 0 | 0 | 0 | 0 | 0 | 0 | 0 | 0 | 0 | 1 | 1 0 | 0 | 0 | 0 | 0 | W | 37-30 |
| 10/05 | Falcons | Р | 5 | 3 2 | 0.0 | 0.0 | 0 | 0 | 0 | 0 | 0 | 0 | 0 | 0 | 0 | 0 | 0 | 0 | 0 0 | 0 | 0 | 0 | 0 | W | 30-16 |
| 10/18 | at Buccaneers | Р | 0 | 0 0 | 0.0 | 0.0 | 0 | 0 | 1 | 0 | 0 | 0 | 0 | 0 | 0 | 0 | 0 | 0 | 0 0 | 0 | 0 | 0 | 0 | L | 10-38 |
| 10/25 | at Texans | S | 6 | 3 3 | 0.0 | 0.0 | 0 | 0 | 0 | 0 | 0 | 0 | 0 | 0 | 0 | 0 | 0 | 0 | 0 0 | 0 | 0 | 0 | 0 | W | 35-20 |
| 2020 T | OTALS | 6-1 | 17 | 11 6 | 0.0 | 0.0 | 0 | 0 | 2 | 0 | 0 | 0 | 0 | 1 | 0 | 0 | 0 | 2 | 11 | 0 | 0 | 0 | 0 | 5-1 | |

Ht: 6-2 | Wt: 225 | Born: December 2, 1983 | NFL Games Played/Started: 187/180 | Acquired: D1-05

AT A GLANCE ...

- » Ranks No. 1 in NFL history (min. 1,500 attempts) in career passer rating (102.8), interception percentage (1.37) and TD/INT ratio 4.43, 381/86)
- Has been selected to the Pro Bowl in eight of the last 11 seasons (2009, 2011-12, 2014-16, 2018-19).
- Set an NFL single-season record in 2018 with his interception percentage of 0.34 (two INTs on 597 attempts), besting the previous mark held by Chiefs QB Damon Huard (0.41 in 2006). Also set a league record in 2018 for consecutive passing attempts without an INT (402).
- Has posted eight seasons (2009, 2011-12, 2014-16, 2018-19) with 500-plus passing attempts and fewer than 10 INTs, the most in NFL history ahead of Patriots QB Tom Brady (six) and Falcons QB Matt
- Has been named the NFL's Most Valuable Player by *The Associated Press* twice in his career (2011, 2014), one of only eight players in league history to win the award multiple times.
- Is one of only three QBs in NFL history with 40.000-plus passing yards and 3,000-plus rushing yards (Fran Tarkenton, John Elway).
- In 180 career regular-season starts (since 2008), has posted 62 games with 300-plus passing yards (No. 5 in the NFL over that span), 112 without an interception (No. 1, min. 15 attempts) and 95 with a 100-plus passer rating (No. 2).
- In the franchise record books, holds seven of the top eight single-season marks for passer rating (2009-14, 2016), four of the top six for passing TDs (2011-12, 2014, 2016), six of the top seven for completion percentage (2010-14, 2016) and five of the top seven for passing yards (2009, 2011, 2014, 2016, 2018).
- In 2011, set an NFL single-season record with a 122.5 passer rating and set franchise records for TD passes (45), passing yards (4,643), completion percentage (68.3), yards per attempt (9.25) and 300-yard games (eight, matched in 2014).

2020 SEASON: Has started all six games and has completed 137 of 208 passes (65.9 pct.) for 1,657 yards and 17 TDs with two INTs (113.4 rating)...Ranks No. 2 in the NFL in passer rating and TD/INT ratio (8.50) and No. 3 in passing TDs and interception percentage (0.96)...Joins Tom Brady (21/2 in 2007) and Peyton Manning (22/2 in 2013) as the only QBs in NFL history to throw 17-plus TD passes with two or fewer INTs in the first six games 17-plus ID passes with two or fewer INIs in the first six games of the season. His 17 TDs are tied for his most through six games (2011)...Ranks No. 5 in the league with a 117.4 passer rating on third down, completing 38 of 60 passes for a league-high 620 yards and six TDs (tied for No. 3) with two INTs...Has completed six passes of 40-plus yards on the season, tied for No. 1 in the NFL...At Minnesota (Sept. 13): Completed 32 of 44 passes (72.7 pct.) for 364 yards and four TDs with no INTs for a 127.5 rating, just the second time in his career that he posted 30-bus completions 350-bus capsalistics. plus completions, 350-plus passing yards, four-plus TDs and no INTs in a game (vs. Washington; Sept. 15, 2013). Became only

the second NFL quarterback to hit those marks in a season opener since the 1970 AFL-NFL merger (Andrew Luck, 2016). Connected on four passes of 35-plus yards (45, 40, 39, 38), matching his single-game career high (vs. San Francisco; Dec. 5, 2010). Completed 20 passes for 337 yards and four TDs to WRs Davante Adams, Allen Lazard and Marquez Valdes-Scantling, just Davante Adams, Allen Lazard and Marquez Valdes-Scantling, just the second time since the NFL merger that the Packers have had a WR corps register 20-plus catches for 300-plus yards and fourplus TDs in a single game (vs. Denver; Oct. 2, 2011)... Vs. Detroit (Sept. 20): Connected on 18 of 30 passes (60.0 pct.) for 240 yards and two TDs with no INTs for a 107.6 rating. Posted three completions of 25-plus yards on the afternoon (41-yarder to Valdes-Scantling, 30-yarder to RB Aaron Jones, 25-yarder to Valdes-Scantling, 21 of 32 passes (65.6 pct.) for 283 yards and three TDs with no INTs. There a say of TD assess to text and three TDs with no INTs. Threw a pair of TD passes to tight ends, an 18-yarder to Marcedes Lewis late in the third guarter and a 1yarder to Robert Tonyan late in the fourth quarter, his first game with two TD passes to TEs since Nov. 15, 2015, vs. Detroit. with two TD passes to TEs since Nov. 15. 2015, vs. Detroit. Connected with Lazard for a season-long 72-yard completion on the opening drive of the second half down to the New Orleans 3, his league-best 21st completion of 70-plus yards since 2008. Added 12 rushing yards on two carries (6.0 avg.), highlighted by a season-long 13-yard pickup on a third-and-12 late in the first quarter. Vs. Atlanta (0ct. 5): Threw for 327 yards and four TDs with no INTs on 27-of-33 passing (81.8 pct.), just the third game in his career that he posted a completion percentage of 80-plus, 325-plus passing yards, four-plus passing TDs and zero INTs (vs. Washington in 2013, vs. Oakland in 2019). Completed all 20 of his passes targeted for RBs and TEs as those position groups wasnington in 2013, vs. Jakiand in 2019). Completed all 20 of his passes targeted for RBs and TEs as those position groups finished with 20 receptions for 241 yards (12.1 avg.) and four TDs, the third-most receiving yards by Green Bay's RBs/TEs in a game since the 1970 merger behind only the 285 yards at Tampa Bay in 1980 and the 269 vs. Washington in 1983. It marked his ninth career game with 325-plus passing yards, four-plus passing TDs and zero INTs as he moved past Manning for the third most all-time behind Drew Brees (17) and Tom Brady (12)...At Tampa Bay (Oct. 18): Completed 16 of 35 passes (45.7 pct.) for 160 Bay (Oct. 18): Completed 16 of 35 passes (45.7 pct.) for 160 yards with two INTs for a 35.4 rating. Threw just his third career pick-six when he was intercepted for a TD by CB Jamel Dean in the second quarter on his 6,215th career passing attempt...At Houston (Oct. 25): Connected on 23 of 34 passes (67.6 pct.) for 283 yards and four TDs with no INTs for a 132.4 rating, his 21st career game with four-plus TD passes and zero INTs, the third care in the passes of the control of the co most in NFL history behind only Brees (25) and Brady (21).
Posted a 142.0 passer rating on third down, connecting on 7 of
11 passes for 125 yards and two TDs, with all seven of those completions going to Adams.

REGULAR SEASON COMPARISON: PASSING - MINNESOTA VIKINGS

| DATE OPP | W/L/T | GP/GS | C | ATT | YDS. | AVG. | TD | LG | INT | SK | SKYD | RTG |
|---------------------|--------|-------|-----|-----|-------|------|----|----|-----|----|------|-------|
| 11/11/07 GB vs. MIN | W | Р | 2 | 2 | 17 | 8.5 | 0 | 15 | 0 | 0 | 0 | 102.1 |
| 9/8/08 GB vs. MIN | W | S | 18 | 22 | 178 | 8.1 | 1 | 56 | 0 | 0 | 0 | 115.5 |
| 11/9/08 GB @ MIN | L | S | 15 | 26 | 142 | 5.5 | 0 | 19 | 0 | 4 | 32 | 72.9 |
| 10/5/09 GB @ MIN | L | S | 26 | 37 | 384 | 10.4 | 2 | 62 | 1 | 8 | 42 | 110.6 |
| 11/1/09 GB vs. MIN | L | S | 26 | 41 | 287 | 7.0 | 3 | 42 | 0 | 6 | 29 | 108.5 |
| 10/24/10 GB vs. MIN | W | S | 21 | 34 | 295 | 8.7 | 2 | 45 | 2 | 0 | 0 | 84.8 |
| 11/21/10 GB @ MIN | W | S | 22 | 31 | 301 | 9.7 | 4 | 47 | 0 | 3 | 23 | 141.3 |
| 10/23/11 GB @ MIN | W | S | 24 | 30 | 335 | 11.2 | 3 | 79 | 0 | 4 | 28 | 146.5 |
| 11/14/11 GB vs. MIN | W | S | 23 | 30 | 250 | 8.3 | 4 | 25 | 0 | 3 | 22 | 140.3 |
| 12/2/12 GB vs. MIN | W | S | 27 | 35 | 286 | 8.2 | 1 | 33 | 1 | 2 | 3 | 98.0 |
| 12/30/12 GB @ MIN | L | S | 28 | 40 | 365 | 9.1 | 4 | 73 | 0 | 5 | 32 | 131.8 |
| 10/27/13 GB @ MIN | W | S | 24 | 29 | 285 | 9.8 | 2 | 76 | 0 | 2 | 3 | 130.6 |
| 10/2/14 GB vs. MIN | W | S | 12 | 17 | 156 | 9.2 | 3 | 66 | 0 | 2 | 14 | 138.7 |
| 11/23/14 GB @ MIN | W | S | 19 | 29 | 209 | 7.2 | 2 | 34 | 0 | 1 | 2 | 109.7 |
| 11/22/15 GB @ MIN | W | S | 16 | 34 | 212 | 6.2 | 2 | 37 | 0 | 2 | 16 | 86.9 |
| 1/3/16 GB vs. MIN | L | S | 28 | 44 | 291 | 6.6 | 1 | 37 | 1 | 5 | 17 | 80.8 |
| 9/18/16 GB @ MIN | L | S | 20 | 36 | 213 | 5.9 | 1 | 39 | 1 | 5 | 33 | 70.7 |
| 12/24/16 GB vs. MIN | W | S | 28 | 38 | 347 | 9.1 | 4 | 48 | 0 | 4 | 39 | 136.6 |
| 10/15/17 GB @ MIN | L | S | 2 | 4 | 18 | 4.5 | 0 | 10 | 0 | 0 | 0 | 62.5 |
| 9/16/18 GB vs. MIN | T | S | 30 | 42 | 281 | 6.7 | 1 | 34 | 0 | 4 | 28 | 97.4 |
| 11/25/18 GB @ MIN | L | S | 17 | 28 | 198 | 7.1 | 1 | 36 | 0 | 4 | 26 | 94.0 |
| 9/15/19 GB vs. MIN | W | S | 22 | 34 | 209 | 6.1 | 2 | 39 | 0 | 2 | 18 | 101.2 |
| 12/23/19 GB @ MIN | W | S | 26 | 40 | 216 | 5.4 | 0 | 18 | 1 | 3 | 17 | 68.3 |
| 9/13/20 GB @ MIN | W | S | 32 | 44 | 364 | 8.3 | 4 | 45 | 0 | 0 | 0 | 127.5 |
| TOTALS | 15/8/1 | 24/23 | 508 | 747 | 5,839 | 7.8 | 47 | 79 | 7 | 69 | 424 | |

POSTSEASON COMPARISON: PASSING - MINNESOTA VIKINGS

| DATE OPP | W/L | GP/GS | C | ATT | YDS. | AVG. | TD | LG | INT | SK | SKYD | RTG |
|-------------------|-----|-------|----|-----|------|------|----|----|-----|----|------|-------|
| 1/5/13 GB vs. MIN | W | S | 23 | 33 | 274 | 8.3 | 1 | 32 | 0 | 3 | 24 | 104.9 |
| TOTALS | 1/0 | 1/1 | 23 | 33 | 274 | 8.3 | 1 | 32 | 0 | 3 | 24 | |

| AAR | ON RODG | ERS' NF | L REG | ULAR | SEASO | N PAS | SING ST | TATIST | rics | | | | | |
|-------|---------|---------|-------|-------|-------|-------|---------|--------|------|------|-----|-----|-------|-------|
| DATE | TEAM | GP | GS | ATT. | CMP. | PCT. | YDS | AVG. | TD | INT. | LG | SK | LST | RATE |
| 2005 | Packers | 3 | 0 | 16 | 9 | 56.3 | 65 | 4.1 | 0 | 1 | 16 | 3 | 28 | 39.8 |
| 2006 | Packers | 2 | 0 | 15 | 6 | 40.0 | 46 | 3.1 | 0 | 0 | 16 | 3 | 18 | 48.2 |
| 2007 | Packers | 2 | 0 | 28 | 20 | 71.4 | 218 | 7.8 | 1 | 0 | 43 | 3 | 24 | 106.0 |
| 2008 | Packers | 16 | 16 | 536 | 341 | 63.6 | 4,038 | 7.5 | 28 | 13 | 71t | 34 | 231 | 93.8 |
| 2009 | Packers | 16 | 16 | 541 | 350 | 64.7 | 4,434 | 8.2 | 30 | 7 | 83t | 50 | 306 | 103.2 |
| 2010 | Packers | 15 | 15 | 475 | 312 | 65.7 | 3,922 | 8.3 | 28 | 11 | 86t | 31 | 193 | 101.2 |
| 2011 | Packers | 15 | 15 | 502 | 343 | 68.3 | 4,643 | 9.2 | 45 | 6 | 93t | 36 | 219 | 122.5 |
| 2012 | Packers | 16 | 16 | 552 | 371 | 67.2 | 4,295 | 7.8 | 39 | 8 | 73 | 51 | 293 | 108.0 |
| 2013 | Packers | 9 | 9 | 290 | 193 | 66.6 | 2,536 | 8.7 | 17 | 6 | 83t | 21 | 117 | 104.9 |
| 2014 | Packers | 16 | 16 | 520 | 341 | 65.6 | 4,381 | 8.4 | 38 | 5 | 80t | 28 | 174 | 112.2 |
| 2015 | Packers | 16 | 16 | 572 | 347 | 60.7 | 3,821 | 6.7 | 31 | 8 | 65t | 46 | 314 | 92.7 |
| 2016 | Packers | 16 | 16 | 610 | 401 | 65.7 | 4,428 | 7.3 | 40 | 7 | 66t | 35 | 246 | 104.2 |
| 2017 | Packers | 7 | 7 | 238 | 154 | 64.7 | 1,675 | 7.0 | 16 | 6 | 72 | 22 | 168 | 97.2 |
| 2018 | Packers | 16 | 16 | 597 | 372 | 62.3 | 4,442 | 7.4 | 25 | 2 | 75t | 49 | 353 | 97.6 |
| 2019 | Packers | 16 | 16 | 569 | 353 | 62.0 | 4,002 | 7.0 | 26 | 4 | 74t | 36 | 284 | 95.4 |
| 2020 | Packers | 6 | 6 | 208 | 137 | 65.9 | 1,657 | 8.0 | 17 | 2 | 72 | 7 | 77 | 113.4 |
| TOTAL | .S | 187 | 180 | 6,269 | 4,050 | 64.6 | 48,603 | 7.8 | 381 | 86 | 93t | 455 | 3,045 | 102.8 |

| AAR | ON RODG | ERS' N | FL PO | STSEAS | STICS | | | | | | | | | |
|-------|---------|--------|-------|--------|-------|------|-------|------|----|------|-----|----|-----|-------|
| DATE | TEAM | GP | GS | ATT. | CMP. | PCT. | YDS | AVG. | TD | INT. | LG | SK | LST | RATE |
| 2007 | Packers | 1 | 0 | 0 | 0 | 0.0 | 0 | 0.0 | 0 | 0 | 0 | 0 | 0 | 0.0 |
| 2009 | Packers | 1 | 1 | 42 | 28 | 66.7 | 423 | 10.1 | 4 | 1 | 44 | 5 | 19 | 121.4 |
| 2010 | Packers | 4 | 4 | 132 | 90 | 68.2 | 1,094 | 8.3 | 9 | 2 | 38 | 8 | 53 | 109.8 |
| 2011 | Packers | 1 | 1 | 46 | 26 | 56.5 | 264 | 5.7 | 2 | 1 | 21 | 4 | 23 | 78.5 |
| 2012 | Packers | 2 | 2 | 72 | 49 | 68.1 | 531 | 7.4 | 3 | 1 | 44 | 4 | 33 | 97.6 |
| 2013 | Packers | 1 | 1 | 26 | 17 | 65.4 | 177 | 6.8 | 1 | 0 | 26 | 4 | 20 | 97.8 |
| 2014 | Packers | 2 | 2 | 69 | 43 | 62.3 | 494 | 7.2 | 4 | 2 | 46t | 3 | 26 | 91.1 |
| 2015 | Packers | 2 | 2 | 80 | 45 | 56.3 | 471 | 5.9 | 4 | 1 | 60 | 2 | 15 | 84.9 |
| 2016 | Packers | 3 | 3 | 128 | 80 | 62.5 | 1,004 | 7.8 | 9 | 2 | 42t | 10 | 79 | 103.8 |
| 2019 | Packers | 2 | 2 | 66 | 47 | 71.2 | 569 | 8.6 | 4 | 2 | 65 | 5 | 38 | 104.9 |
| TOTAL | .S | 19 | 18 | 661 | 425 | 64.3 | 5,027 | 7.6 | 40 | 12 | 65 | 45 | 306 | 100.0 |

| AAR | ON RODG | ERS' NI | FL REG | GULAR SEASON RUSHING STAT | ISTICS | |
|-------|---------|---------|--------|---------------------------|--------|----|
| DATE | TEAM | NO. | YDS. | AVG. | LG | TD |
| 2005 | Packers | 2 | 7 | 3.5 | 8 | 0 |
| 2006 | Packers | 2 | 11 | 5.5 | 6 | 0 |
| 2007 | Packers | 7 | 29 | 4.1 | 13 | 0 |
| 2008 | Packers | 56 | 207 | 3.7 | 21 | 4 |
| 2009 | Packers | 58 | 316 | 5.4 | 35 | 5 |
| 2010 | Packers | 64 | 356 | 5.6 | 27 | 4 |
| 2011 | Packers | 60 | 257 | 4.3 | 25 | 3 |
| 2012 | Packers | 54 | 259 | 4.8 | 27t | 2 |
| 2013 | Packers | 30 | 120 | 4.0 | 18 | 0 |
| 2014 | Packers | 43 | 269 | 6.3 | 19 | 2 |
| 2015 | Packers | 58 | 344 | 5.9 | 18 | 1 |
| 2016 | Packers | 67 | 369 | 5.5 | 23 | 4 |
| 2017 | Packers | 24 | 126 | 5.3 | 18 | 0 |
| 2018 | Packers | 43 | 269 | 6.3 | 23 | 2 |
| 2019 | Packers | 46 | 183 | 4.0 | 17 | 1 |
| 2020 | Packers | 8 | 45 | 5.6 | 13 | 0 |
| TOTAL | .S | 622 | 3,167 | 5.1 | 35 | 28 |

| AAR | ON RODG | ERS' NF | L POS | TSEASON RUSHING STATISTICS | | |
|-------|---------|---------|-------|----------------------------|----|----|
| DATE | TEAM | NO. | YDS. | AVG. | LG | TD |
| 2007 | Packers | 0 | 0 | 0.0 | 0 | 0 |
| 2009 | Packers | 3 | 13 | 4.3 | 13 | 1 |
| 2010 | Packers | 14 | 54 | 3.9 | 25 | 2 |
| 2011 | Packers | 7 | 66 | 9.4 | 16 | 0 |
| 2012 | Packers | 5 | 40 | 8.0 | 17 | 0 |
| 2013 | Packers | 2 | 11 | 5.5 | 9 | 0 |
| 2014 | Packers | 4 | 8 | 2.0 | 12 | 0 |
| 2015 | Packers | 3 | 20 | 6.7 | 19 | 0 |
| 2016 | Packers | 8 | 62 | 7.8 | 28 | 0 |
| 2019 | Packers | 6 | 14 | 2.3 | 14 | 0 |
| TOTAL | .S | 52 | 288 | 5.5 | 28 | 3 |

SINGLE-GAME HIGHS: QUARTERBACK

 Pass Attempts
 61 vs. Detroit Lions, Nov 15, 2015 56 vs. Chicago Bears, Oct 20, 2016 37 xt. New York, Jets, Dec 23, 2018 480 vs. Washington, Sep 15, 2013 442 at New York Jets, Dec 23, 2018 ...1 more at 442.

##2 at New York Dels, Dels 23, 2015

...I more at 442.

TD Passes 6 vs. Chicago Bears, Nov 09, 2014
6 at Houston Texans, Oct 14, 2012

Long Passes 93t vs. St. Louis Rams, Oct 16, 2011
86t vs. Miami Dolphins, Oct 17, 2010

Completion Percentage 86.4 vs. Miami Dolphins, Oct 17, 2010 86.4 vs. Carolina Panthers, Oct 19, 2014 82.8 at Minnesota Vikings, Oct 27, 2013

 Passer Rating
 158.3 vs. Oakland Raiders, Oct 20, 2019

 Rush Attempts
 154 at Cleveland Browns, Oct 25, 2009

 Rushing Yards
 12 at Atlanta Falcons, Nov 28, 2010

 Rushing Yards
 60 at Atlanta Falcons, Oct 30, 2016

 57 at Indianapolis Colts, Oct 07, 2012

 35 vs. Minnesota Vikings, Nov 01, 2009

 27t vs. Detroit Lions, Dec 09, 2012

...1 more at 27.

Rushing TDs 2 at New York Jets, Dec 23, 2018
2 vs. Denver Broncos, Oct 02, 2011

SINGLE-GAME HIGHS - POSTSEASON: QUARTERBACK

Pass Attempts 46 vs. New York Giants, Jan 15, 2012 45 at Atlanta Falcons, Jan 22, 2017 31 at San Francisco 49ers, Jan 19, 2020 Pass Completions 31 at Atlanta Falcons, Jan 15, 2011 Yards Passing 423 at Arizona Cardinals, Jan 10, 2010 366 at Atlanta Falcons, Jan 15, 2011 TD Passes 4 vs. New York Giants, Jan 08, 2017

4 at Arizona Cardinals, Jan 10, 2010 Long Passes 65 at San Francisco 49ers, Jan 19, 2020

60 at Arizona Cardinals, Jan 16, 2016 86.1 at Atlanta Falcons, Jan 15, 2011 Completion Percentage

79.5 at San Francisco 49ers, Jan 19, 2020

Passer Rating 136.8 at Atlanta Falcons, Jan 15, 2011

125.4 vs. Dallas Cowboys, Jan 11, 2015 7 vs. New York Giants, Jan 15, 2012 7 at Chicago Bears, Jan 23, 2011 Rush Attempts Rushing Yards 66 vs. New York Giants, Jan 15, 2012 46 at Atlanta Falcons, Jan 22, 2017 **Longest Runs** 28 at Atlanta Falcons, Jan 22, 2017

25 at Chicago Bears, Jan 23, 2011 Rushing TDs 1 at Chicago Bears, Jan 23, 2011 1 at Atlanta Falcons, Jan 15, 2011

...1 more at 1.

300-YARD PASSING GAMES (62): REGULAR SEASON

| 300-YAI | RD PASSING GA | AMES (62): REGULA | R SEASON | | | |
|--------------|---------------|-------------------|----------|------|-----|----|
| DATE | TEAM | NO. | YDS. | AVG. | LG | TD |
| 09/14/08 | at Lions | 24 | 328 | 13.7 | 62 | 3 |
| 10/05/08 | FALCONS | 25 | 313 | 12.5 | 44t | 3 |
| 11/02/08 | at Titans | 22 | 314 | 14.3 | 52 | 1 |
| 12/28/08 | LIONS | 21 | 308 | 14.7 | 71t | 3 |
| 10/05/09 | at Vikings | 26 | 384 | 14.8 | 62t | 2 |
| 10/18/09 | LIONS | 29 | 358 | 12.3 | 47t | 2 |
| 11/22/09 | 49ERS | 32 | 344 | 10.8 | 64t | 2 |
| 11/26/09 | at Lions | 28 | 348 | 12.4 | 68 | 3 |
| 12/20/09 | at Steelers | 26 | 383 | 14.7 | 83t | 3 |
| 09/27/10 | at Bears | 34 | 316 | 9.3 | 28 | 1 |
| 10/17/10 | DOLPHINS | 18 | 313 | 17.4 | 86t | 1 |
| 11/21/10 | at Vikings | 22 | 301 | 13.7 | 47 | 4 |
| 11/28/10 | at Falcons | 26 | 344 | 13.2 | 35 | 1 |
| 12/26/10 | GIANTS | 25 | 404 | 16.2 | 80t | 4 |
| 09/08/11 | SAINTS | 27 | 312 | 11.6 | 36 | 3 |
| 09/18/11 | at Panthers | 19 | 308 | 16.2 | 84t | 2 |
| 10/02/11 | BRONCOS | 29 | 408 | 14.1 | 61 | 4 |
| 10/09/11 | at Falcons | 26 | 396 | 15.2 | 70t | 2 |
| 10/16/11 | RAMS | 18 | 316 | 17.6 | 93t | 3 |
| 10/23/11 | at Vikings | 24 | 335 | 14.0 | 79t | 3 |
| 11/24/11 | at Lions | 22 | 307 | 14.0 | 65t | 2 |
| 12/04/11 | at Giants | 28 | 369 | 13.2 | 33 | 4 |
| 09/09/12 | 49ERS | 30 | 303 | 10.1 | 49 | 2 |
| 09/30/12 | SAINTS | 31 | 319 | 10.3 | 20 | 4 |
| 10/14/12 | at Texans | 24 | 338 | 14.1 | 48t | 6 |
| 10/21/12 | at Rams | 30 | 342 | 11.4 | 52 | 3 |
| 12/23/12 | TITANS | 27 | 342 | 12.7 | 34 | 3 |
| 12/30/12 | at Vikings | 28 | 365 | 13.0 | 73 | 4 |
| 09/08/13 | at 49ers | 21 | 333 | 15.9 | 38 | 3 |
| 09/15/13 | WASHINGTON | 34 | 480 | 14.1 | 57 | 4 |
| 10/13/13 | at Ravens | 17 | 315 | 18.5 | 64t | 1 |
| 12/29/13 | at Bears | 25 | 318 | 12.7 | 48t | 2 |
| 09/14/14 | JETS | 25 | 346 | 13.8 | 80t | 3 |
| 09/28/14 | at Bears | 22 | 302 | 13.7 | 46 | 4 |
| 10/26/14 | at Saints | 28 | 418 | 14.9 | 70t | 1 |
| 11/09/14 | BEARS | 18 | 315 | 17.5 | 73t | 6 |
| 11/16/14 | EAGLES | 22 | 341 | 15.5 | 64 | 3 |
| 11/30/14 | PATRIOTS | 24 | 368 | 15.3 | 45t | 2 |
| 12/08/14 | FALCONS | 24 | 327 | 13.6 | 60t | 3 |
| 12/21/14 | at Buccaneers | 31 | 318 | 10.3 | 30 | 1 |
| 09/28/15 | CHIEFS | 24 | 333 | 13.9 | 52 | 5 |
| 11/08/15 | at Panthers | 25 | 369 | 14.8 | 53t | 4 |
| 11/15/15 | LIONS | 35 | 333 | 9.5 | 32 | 2 |
| 10/20/16 | BEARS | 39 | 326 | 8.4 | 25 | 3 |
| 11/13/16 | at Titans | 31 | 371 | 12.0 | 46 | 2 |
| 11/20/16 | at Washington | 26 | 351 | 13.5 | 47 | 3 |
| 11/28/16 | at Eagles | 30 | 313 | 10.4 | 50 | 2 |
| 12/24/16 | VIKINGS | 28 | 347 | 12.4 | 48 | 4 |
| 01/01/17 | at Lions | 27 | 300 | 11.1 | 39 | 4 |
| 09/10/17 | SEAHAWKS | 28 | 311 | 11.1 | 32t | 1 |
| 09/17/17 | at Falcons | 33 | 343 | 10.4 | 33t | 2 |
| 09/24/17 | BENGALS | 28 | 313 | 11.2 | 72 | 3 |
| 10/07/18 | at Lions | 32 | 442 | 13.8 | 54 | 3 |
| 10/15/18 | 49ERS | 25 | 425 | 17.0 | 60 | 2 |
| . 5, . 6, 10 | .52.10 | 20 | .20 | | 30 | ۷ |

| 11/15/18 | at Seahawks | 21 | 332 | 15.8 | 57 | 2 |
|----------|---------------|------------------|-------|------|-----|----|
| 12/23/18 | at Jets | 37 | 442 | 11.9 | 49t | 2 |
| 09/26/19 | EAGLES | 34 | 422 | 12.4 | 58 | 2 |
| 10/20/19 | RAIDERS | 25 | 429 | 17.2 | 74t | 5 |
| 10/27/19 | at Chiefs | 23 | 305 | 13.3 | 67t | 3 |
| 12/29/19 | at Lions | 27 | 323 | 12.0 | 33 | 2 |
| 09/13/20 | at Vikings | 32 | 364 | 11.4 | 45t | 4 |
| 10/05/20 | FALCONS | 27 | 327 | 12.1 | 29 | 4 |
| 300-YAI | RD PASSING GA | AMES (7): POSTSE | EASON | | | |
| DATE | TEAM | NO. | YDS. | AVG. | LG | TD |
| 01/10/10 | at Cardinals | 28 | 423 | 15.1 | 44 | 4 |
| 01/15/11 | at Falcons | 31 | 366 | 11.8 | 34 | 3 |
| 02/06/11 | STEELERS | 24 | 304 | 12.7 | 38 | 3 |
| 01/11/15 | COWBOYS | 24 | 316 | 13.2 | 46t | 3 |
| 01/08/17 | GIANTS | 25 | 362 | 14.5 | 42t | 4 |
| | | | | | | |

2020 GAME-BY-GAME REGULAR SEASON STATISTICS (PACKERS)

28

31

01/15/17 at Cowboys

01/19/20 at 49ers

| 2020 | GAIVIE-B1-G | MIVIE F | EGU | LAR | JEA. | SOI | 317 | 4113 | 110 | 3 (F | AC | NEKS, | , | | | | | | |
|--------|---------------|---------|-----|-----|-------|------|-----|-------|-----|------|-----|-------|-------|-----|-------|----|----|-----|-------|
| | | | | | | | PA | SSINC | ì | | | | | F | RUSHI | NG | | | |
| DATE | OPPONENT | P/S | ATT | CMP | YDS | PCT | Y/A | Y/C | TD | INT | LG | SK/YD | RATE | ATT | YDS | LG | TD | W/L | SCORE |
| 09/13 | at Vikings | S | 44 | 32 | 364 | 72.7 | 8.3 | 11.4 | 4 | 0 | 45t | 0/0 | 127.5 | 1 | 2 | 2 | 0 | W | 43-34 |
| 09/20 | Lions | S | 30 | 18 | 240 | 60.0 | 8.0 | 13.3 | 2 | 0 | 41 | 1/11 | 107.6 | 2 | 12 | 8 | 0 | W | 42-21 |
| 09/27 | at Saints | S | 32 | 21 | 283 | 65.6 | 8.8 | 13.5 | 3 | 0 | 72 | 1/12 | 124.9 | 2 | 12 | 13 | 0 | W | 37-30 |
| 10/05 | Falcons | S | 33 | 27 | 327 | 81.8 | 9.9 | 12.1 | 4 | 0 | 29 | 1/12 | 147.5 | 1 | 5 | 5 | 0 | W | 30-16 |
| 10/18 | at Buccaneers | S | 35 | 16 | 160 | 45.7 | 4.6 | 10.0 | 0 | 2 | 20 | 4/42 | 35.4 | 2 | 14 | 8 | 0 | L | 10-38 |
| 10/25 | at Texans | S | 34 | 23 | 283 | 67.6 | 8.3 | 12.3 | 4 | 0 | 45t | 0/0 | 132.4 | 0 | 0 | 0 | 0 | W | 35-20 |
| 2020 T | OTALS | 6-6 | 208 | 137 | 1,657 | 65.9 | 8.0 | 12.1 | 17 | 2 | 72 | 7/77 | 113.4 | 8 | 45 | 13 | 0 | 5-1 | |

355

326

12.7

10.5

35

65

2

2

Ht: 6-4 | Wt: 307 | Born: August 8, 1997 | NFL Games Played/Started: 6/0 | Acquired: D6a-20

AT A GLANCE ...

- » Earned first-team All-Big Ten honors from the conference's coaches as both a junior and a senior, also taking home first-team recognition from the media as a senior in 2019.
- Was a two-time recipient (2018-19) of the Hugh R. Radar Award as the University of Michigan's top offensive lineman and was named to the watch list for the Outland Trophy in 2019.
- Appeared in 32 career games with 25 starts for the Wolverines, opening 24 contests at left tackle and one at right tackle.
- Was drafted by the Packers with the first of three choices in the sixth round (No. 192 overall), the first offensive lineman selected by the team out of the University of Michigan since G Joe O'Donnell in 1963 (third round, No. 40 overall).
- Attended St. Joseph's Preparatory School in Philadelphia, Pa. where he helped the Hawks win two straight PIAA Class AAAA state
- » Father, Jon, was an All-Big Ten selection at Michigan in 1995 and went on to play 14 seasons in the NFL as an offensive tackle with the Houston Oilers/Tennessee Titans (1996-99), Philadelphia Eagles (2000-08) and San Diego Chargers (2009).

CAREER HIGHLIGHTS

- Selected by the Packers with the first of three choices in the sixth round (No. 192 overall), a pick that was acquired from the Las Vegas Raiders in 2019 for WR Trevor Davis.
- Became the first offensive lineman selected by the Packers out of the University of Michigan since G Joe O'Donnell in 1963 (third round, No. 40 overall).
- Appeared in 32 career games with 25 starts for the Wolverines, opening 24 contests at left tackle and one at right tackle.
- Earned first-team All-Big Ten honors from the conference's coaches as both a junior and a senior, also taking home first-

- team recognition from the media as a senior in 2019.
- Was a two-time recipient (2018-19) of the Hugh R. Radar Award as the University of Michigan's top offensive lineman and was named to the watch list for the Outland Trophy in
- Started in a bowl game in each of his final three seasons with the Wolverines
- Helped protect QB Shea Patterson in 2019 as he threw for 3,061 yards and 23 TDs on the season, the second-most passing yards in a season in school history.
- As a junior in 2018, earned second-team All-Big Ten recognition from the media.
- Appeared in eight games with one start as a sophomore in 2017 after sitting out his redshirt freshman season in 2016 due to injury.
- Attended St. Joseph's Preparatory School in Philadelphia, Pa., where he helped the Hawks win two straight PIAA Class AAAA state titles.
- Earned his degree in sociology.

2020 SEASON: Has played in all six games, seeing time on offense and special teams...At Minnesota (Sept. 13): Made his NFL debut, entering the game at RG early in the fourth quarter in place of an injured Lane Taylor (knee) and appearing on the final 5 snaps of the game. Also played seven snaps on special teams...Vs. Detroit (Sept. 20): Played the final eight snaps of the game at RG with starter Lucas Patrick moving to C in place of an game at RG with starter Lucas Partick moving to C in piace of an injured Corey Linsley (hand). Also appeared on six plays on special teams... At New Orleans (Sept. 27): Played seven snaps on special teams... At Nampa Bay (Oct. 18): Played two snaps on special teams... At Tampa Bay (Oct. 18): Played two snaps on special teams... At Houston (Oct. 25): Came in for Elgton Jenkins at LG for the final two snaps of the game (kneel-downs). Also played five snaps on special teams.

JON RUNYAN'S NFL REGULAR SEASON STATISTICS

| DATE | TEAM | GP | GS |
|--------|---------|----|----|
| 2020 | Packers | 6 | 0 |
| NFL TO | OTALS | 6 | 0 |

Ht: 5-11 | Wt: 198 | Born: July 30, 1997 | NFL Games Played/Started: 19/19 | Acquired: D1b-19

AT A GLANCE ...

- » Earned PFWA All-Rookie team honors in 2019 after starting all 14 games he appeared in and recording 61 tackles (41 solo), a tackle for a loss, a team-high two forced fumbles, two interceptions (tied for No. 2 on the team), seven passes defensed, a QB hit and two QB pressures
- Was the only NFL rookie to register multiple INTs and multiple forced fumbles in 2019 (according to Sportradar)
- Became the first rookie safety to start for the Packers in Week 1 since Morgan Burnett in 2010.
- Earned All-Big Ten honors from media and coaches in each of his final two seasons at Maryland, being named honorable mention in 2017 and second team in 2018.
- » Started all 36 games over his final three seasons with the Terrapins.
- » Became the first defensive player from Maryland to be chosen in the first round since LB Shawne Merriman was picked No. 12 overall by the San Diego Chargers in 2005.

2020 SEASON: Started five contests and is tied for No. 2 on the team with 27 tackles and ranks No. 3 on the team with 18 solo tackles. Suffered a quadricep injury in Week 6 that forced him to miss Week 7...At Minnesota (Sept. 13): Started the season miss Week 7...At Minnesota (Sept. 13): Started the season opener for the second straight year and played in 46 defensive snaps and five on special teams, finishing tied for No. 3 on the team with five tackles (three solo)...Vs. Detroit (Sept. 20): Played in 54 of the 59 defensive snaps, posting four tackles (two solo)...At New Orleans (Sept. 27): Saw action on all 61 snaps and finished with seven tackles, including ranking No. 2 on the team with five solo tackles...Vs. Atlanta (Oct. 5): Finished third on the team with five solo tackles as part of a six-tackle parformance recorded a pass defensed and brought down RB performance, recorded a pass defensed and brought down RB Todd Gurley three yards behind the line of scrimmage in the second quarter for a tackle for a loss...At Tampa Bay (Oct. 18): Saw action on 43 snaps and tied for No. 4 on the team with five tackles (three solo) but his day was limited due to a quadricep injury suffered in the third quarter... At Houston (Oct. 25): Inactive (quadricep).

REGULAR SEASON COMPARISON: DEFENSIVE - MINNESOTA VIKINGS

| | | | | | | | | | TAC | KLES | | ľ | MISC | |
|--------------------|-----|-------|-----|------|------|------|------|-----|-----|------|-----|----|------|----|
| DATE OPP | W/L | GP/GS | TOT | SOLO | ASST | SACK | YDS. | INT | TFL | PD | QBH | TD | FF | FR |
| 9/15/19 GB vs. MIN | W | S | 7 | 6 | 1 | 0.0 | 0 | 0 | 0 | 2 | 0 | 0 | 1 | 0 |
| 12/23/19 GB @ MIN | W | S | 3 | 1 | 2 | 0.0 | 0 | 0 | 0 | 0 | 0 | 0 | 0 | 0 |
| 9/13/20 GB @ MIN | W | S | 5 | 3 | 2 | 0.0 | 0 | 0 | 0 | 0 | 0 | 0 | 0 | 0 |
| TOTALS | 3/0 | 3/3 | 15 | 10 | 5 | 0.0 | 0 | Ο | Ω | 2 | Ο | Π | - 1 | n |

| DARI | DARNELL SAVAGE'S NFL REGULAR SEASON DEFENSIVE STATISTICS | | | | | | | | | | | | | | | | | | | | | | | | | |
|--------|--|----|----|----|---------|----|-----|-----|-----|-----|-----|----|------|-----|-----|----|----|----|-----|----|---|----|----|----|-----|----|
| | | | | - | TACKLES | | | | | | | | TERC | EPT | ION | S | 0. | FU | MB | | | ST | | | MIS | SC |
| DATE | TEAM | GP | GS | TK | S | Α | TFL | YDS | SK | YDS | QBH | NO | YDS | LG | TD | PD | FF | FR | YDS | TK | S | Α | FF | FR | S | Α |
| 2019 | Packers | 14 | 14 | 61 | 41 | 20 | 1 | 2 | 0.0 | 0.0 | 1 | 2 | 37 | 28 | 0 | 7 | 2 | 0 | 0 | 0 | 0 | 0 | 0 | 0 | 0 | 0 |
| 2020 | Packers | 5 | 5 | 27 | 18 | 9 | 1 | 3 | 0.0 | 0.0 | 0 | 0 | 0 | 0 | 0 | 1 | 0 | 0 | 0 | 0 | 0 | 0 | 0 | 0 | 0 | 0 |
| NFL TO | OTALS | 19 | 19 | 88 | 59 | 29 | 2 | 5 | 0.0 | 0.0 | - 1 | 2 | 37 | 28 | 0 | 8 | 2 | 0 | 0 | 0 | 0 | 0 | 0 | 0 | 0 | 0 |

| DAR | NELL SA | VAGE'S NF | L P | 05 | зT | SE | EAS | он і | DEF | ENS | IVE | ST | ATIS | STIC | cs | | | | | | | | | | | |
|-------|---------|-----------|-----|----|----|----|-----|------|-----|-----|-----|----|------|------|-----|----|----|------|-----|----|---|----|----|----|----|----|
| | | | | | | | T | ACKL | ES | | | IN | TERC | EPT | ION | S | 0. | . FU | MB | | | ST | | | MI | SC |
| DATE | TEAM | GP | GS | TK | S | Α | TFL | YDS | SK | YDS | QBH | NO | YDS | LG | TD | PD | FF | FR | YDS | TK | S | Α | FF | FR | S | Α |
| 2019 | Packers | 2 | 2 | 12 | 9 | 3 | 1 | 4 | 0.0 | 0.0 | 0 | 0 | 0 | 0 | 0 | 0 | 0 | 0 | 0 | 0 | 0 | 0 | 0 | 0 | 0 | 0 |
| NFL T | OTALS | 2 | 2 | 12 | 9 | 3 | 1 | 4 | 0.0 | 0.0 | 0 | 0 | 0 | 0 | 0 | 0 | 0 | 0 | 0 | 0 | 0 | 0 | 0 | 0 | 0 | 0 |

SINGLE-GAME HIGHS: DEFENSIVE

Total Tackles 7 at New Orleans Saints, Sep 27, 2020

7 vs. Carolina Panthers, Nov 10, 2019

.2 more at 7.

Passes Defensed 2 vs. Minnesota Vikings, Sep 15, 2019

1 vs. Atlanta Falcons, Oct 05, 2020

...5 more at 1.

Forced Fumbles 1 vs. Washington, Dec 08, 2019

1 vs. Minnesota Vikings, Sep 15, 2019

Tackles For Loss 1 vs. Atlanta Falcons, Oct 05, 2020 1 at Detroit Lions, Dec 29, 2019

Interceptions 1 at New York Giants, Dec 01, 2019

1 vs. Denver Broncos, Sep 22, 2019 Intercention Return Yards 28 at New York Giants Dec 01 2019

9 vs. Chicago Bears, Dec 15, 2019

| | | | | | T | ACKL | ES | | | IN | TERCI | PT | ION | S | 0. | FUI | MB | | S | T | | MIS | C | | |
|--------|---------------|-----|----|----|-------|------|-----|-----|-----|----|-------|------|------|----|----|------|-----|----|-----|----|----|-----|---|-----|-------|
| DATE | OPPONENT | P/S | TK | S | SK | YDS | TFL | YDS | QBH | NO | YDS | LG | TD | PD | FF | FR ' | YDS | TK | S A | FF | FR | S | Α | W/L | SCORE |
| 09/13 | at Vikings | S | 5 | 3 | 2 0.0 | 0.0 | 0 | 0 | 0 | 0 | 0 | 0 | 0 | 0 | 0 | 0 | 0 | 0 | 0 0 | 0 | 0 | 0 | 0 | W | 43-34 |
| 09/20 | Lions | S | 4 | 2 | 0.0 | 0.0 | 0 | 0 | 0 | 0 | 0 | 0 | 0 | 0 | 0 | 0 | 0 | 0 | 0 0 | 0 | 0 | 0 | 0 | W | 42-21 |
| 09/27 | at Saints | S | 7 | 5 | 0.0 | 0.0 | 0 | 0 | 0 | 0 | 0 | 0 | 0 | 0 | 0 | 0 | 0 | 0 | 0 0 | 0 | 0 | 0 | 0 | W | 37-30 |
| 10/05 | Falcons | S | 6 | 5 | 0.0 | 0.0 | 1 | 3 | 0 | 0 | 0 | 0 | 0 | 1 | 0 | 0 | 0 | 0 | 0 0 | 0 | 0 | 0 | 0 | W | 30-16 |
| 10/18 | at Buccaneers | S | 5 | 3 | 0.0 | 0.0 | 0 | 0 | 0 | 0 | 0 | 0 | 0 | 0 | 0 | 0 | 0 | 0 | 0 0 | 0 | 0 | 0 | 0 | L | 10-38 |
| 10/25 | at Texans | | | | | | | | GΑ | ME | INAC | ΓIVI | E/IN | JU | RY | | | | | | | | | W | 35-20 |
| 2020 T | OTALS | 5-5 | 27 | 18 | 0.0 | 0.0 | 1 | 3 | 0 | 0 | 0 | 0 | 0 | 1 | 0 | 0 | 0 | 0 | 0 0 | 0 | 0 | 0 | 0 | 5-1 | |

Ht: 6-6 | Wt: 208 | Born: October 30, 1995 | NFL Games Played/Started: 38/0 | Acquired: D5b-18

AT A GLANCE ...

- » Was tied for No. 9 in the NFL last season with 29 punts placed inside the 20, the most by a Packer since P Tim Masthay posted 30
- Averaged 44.7 yards per punt as a rookie in 2018, the third-best single-season mark (min. 35 punts) in team history behind only Masthay (45.6 in 2011) and Craig Hentrich (45.0 in 1997).
- » Became the first punter in team history to register a punt of 58-plus yards in each of his first three NFL games and was the first NFL punter to do so since Redskins P Tress Way in 2014.
- Holds University of Alabama records for career punting yards (11,074), attempts (243) and average yards per punt (45.6).
- Selected to an All-America team in three of his four seasons at Alabama, earning first-team honors in 2014 and second-team recognition in 2016 and 2017
- Ranked No. 3 in the nation and No. 2 in the SEC with an average of 47.2 yards per punt as a junior in 2016.
- Was one of four punters chosen in the 2018 NFL Draft, marking the most selected in one draft since four were picked in 1999. Became the first punter drafted out of Alabama since the N.Y. Giants selected Bryne Diehl in 1995 in the seventh round (No. 225 overall).

2020 SEASON: Has appeared in all six games and has posted a 45.5-yard gross average and a 38.7-yard net average on 18 punts, with seven punts inside the 20... At Minnesota (Sept. 13): Punted one time for 40 yards, a third-quarter kick that was downed at the Minnesota 19... Vs. Detroit (Sept. 20): Placed all three of his punts inside the 20 while posting a 42.7-yard gross and net average... At New Orleans (Sept. 27): Recorded one punt late in the second quarter, a kick that traveled 38 yards and was returned 14 yards...Vs. Allanta (Oct. 5): Posted a 40.5-yard gross average and a 30.5-yard net average on two punts... At Tampa Bay (Oct. 18): Punted a season-high seven times while posting a 46.4-yard gross average and a 42.1-yard net average with two punts placed inside the 20... At Houston (Oct. 25): Recorded a 51.8-yard gross average and a 37.6-yard net average on four punts, with one blocked punt. Notched a season-long 62-yard punt midway through the first quarter, and downed a 47-yard punt at the 2-yard line in the second quarter. 2020 SEASON: Has appeared in all six games and has posted a yard punt at the 2-yard line in the second quarter.

REGULAR SEASON COMPARISON: PUNTING - MINNESOTA VIKINGS

| DATE OPP | W/L/TGP/GS | NO. | YDS. | AVG. | TB | 120 | LG |
|--------------------|------------|-----|-------|------|----|-----|----|
| 9/16/18 GB vs. MIN | T P | 5 | 259 | 51.8 | 1 | 2 | 63 |
| 11/25/18 GB @ MIN | L P | 6 | 276 | 46.0 | 1 | 3 | 56 |
| 9/15/19 GB vs. MIN | W P | 8 | 381 | 47.6 | 1 | 1 | 59 |
| 12/23/19 GB @ MIN | W P | 5 | 234 | 46.8 | 0 | 2 | 60 |
| 9/13/20 GB @ MIN | W P | 1 | 40 | 40.0 | 0 | 1 | 40 |
| TOTALS | 3/1/1 5/0 | 25 | 1,190 | 0.0 | 3 | 9 | 63 |

| JK S | COTT'S I | NFL R | EGULA | R SEAS | ON PUN | TING ST | TATIST | ics | | | | | |
|-------|----------|-------|-------|--------|--------|--------------|--------|-------------|------|----|------|----|----|
| DATE | TEAM | GP | NO. | YDS. | AVG. | OPP. Ret. | YDS. | NET YDS. | AVG. | ТВ | IN20 | LG | ВК |
| 2018 | Packers | 16 | 71 | 3,176 | 44.7 | 20 | 206 | 2,790 | 38.8 | 9 | 19 | 67 | 1 |
| 2019 | Packers | 16 | 77 | 3,386 | 44.0 | 26 | 233 | 3,073 | 39.9 | 4 | 29 | 66 | 0 |
| 2020 | Packers | 6 | 18 | 819 | 45.5 | 7 | 63 | 736 | 38.7 | 1 | 7 | 62 | 1 |
| NFL T | OTALS | 38 | 166 | 7,381 | 44.5 | 53 | 502 | 6,599 | 39.3 | 14 | 55 | 67 | 2 |

| JK S | COTT'S I | IFL P | OSTSE | ASON P | UNTING | STATIS | STICS | | | | | | |
|-------|----------|-------|-------|--------|--------|--------------|-------|-------------|------|----|------|----|----|
| DATE | TEAM | GP | NO. | YDS. | AVG. | OPP. RET. | YDS. | NET YDS. | AVG. | ТВ | IN20 | LG | BK |
| 2019 | Packers | 2 | 8 | 345 | 43.1 | 2 | 36 | 309 | 38.6 | 0 | 2 | 62 | 0 |
| NFL T | OTALS | 2 | 8 | 345 | 43.1 | 2 | 36 | 309 | 38.6 | 0 | 2 | 62 | 0 |

SINGLE-GAME HIGHS: PUNTER

9 at Chicago Bears, Sep 05, 2019 8 vs. Minnesota Vikings, Sep 15, 2019 428 at Chicago Bears, Sep 05, 2019 **Gross Punting Yards** 381 vs. Minnesota Vikings, Sep 15, 2019 **Gross Punting Avg** 55.3 vs. Oakland Raiders, Oct 20, 2019 53.0 vs. Denver Broncos, Sep 22, 2019 **Net Punting Yards** 392 at Chicago Bears, Sep 05, 2019 336 vs. Minnesota Vikings, Sep 15, 2019 **Net Punting Avg** 51.7 vs. Detroit Lions, Oct 14, 2019 47.3 vs. Denver Broncos, Sep 22, 2019

Longest Punts Inside the 20

67 at Seattle Seahawks, Nov 15, 2018 66 vs. Denver Broncos, Sep 22, 2019 5 at Chicago Bears, Sep 05, 2019 3 vs. Detroit Lions, Sep 20, 2020 ...2 more at 3. 1 at Washington, Sep 23, 2018

Pass Attempts Special Teams Tackles 1 at New York Jets, Dec 23, 2018 1 at Chicago Bears, Dec 16, 2018

| | | | | | | OPP. | | NET | | | | | | W/L/ | |
|--------|---------------|---|-----|------|------|------|------|------|------|----|------|----|----|------|-------|
| DATE | OPPONENT | | NO. | YDS. | AVG. | RET. | YDS. | YDS. | AVG | TB | IN20 | LG | BK | T | SCORE |
| 09/13 | at Vikings | Р | 1 | 40 | 40.0 | 0 | 0 | 40 | 40.0 | 0 | 1 | 40 | 0 | W | 43-34 |
| 09/20 | Lions | Р | 3 | 128 | 42.7 | 0 | 0 | 128 | 42.7 | 0 | 3 | 54 | 0 | W | 42-21 |
| 09/27 | at Saints | Р | 1 | 38 | 38.0 | 1 | 14 | 24 | 24.0 | 0 | 0 | 38 | 0 | W | 37-30 |
| 10/05 | Falcons | Р | 2 | 81 | 40.5 | 0 | 0 | 61 | 30.5 | 1 | 0 | 44 | 0 | W | 30-16 |
| 10/18 | at Buccaneers | Р | 7 | 325 | 46.4 | 4 | 30 | 295 | 42.1 | 0 | 2 | 55 | 0 | L | 10-38 |
| 10/25 | at Texans | Р | 4 | 207 | 51.8 | 2 | 19 | 188 | 37.6 | 0 | 1 | 62 | 1 | W | 35-20 |
| 2020 T | OTALS | 6 | 18 | 819 | 45.5 | 7 | 63 | 736 | 38.7 | 1 | 7 | 62 | 1 | 5-1 | |

Ht: 6-2 | Wt: 202 | Born: September 11, 1997 | NFL Games Played/Started: 6/0 | Acquired: D7a-20

AT A GLANCE ...

- » Saw action in 46 games with 12 starts in four seasons at TCU and posted 88 tackles (58 solo), two tackles for a loss, a sack, two interceptions, a fumble recovery, two forced fumbles and 12
- » As a senior in 2019, started all 10 games he played in and ranked No. 4 on the team with 44 tackles (29 solo) and No. 3 with eight passes defensed.
- » Registered a 98-yard interception return for a touchdown at Oklahoma in 2019, 1 yard shy of the school record.
- Played in 11 games with two starts as a junior and totaled 38 tackles (25 solo), an INT and four passes defensed as part of a defense that led the Big 12 in total defense (338.2 ypg) for the second consecutive season.
- » Appeared in 25 games as a freshman and sophomore, contributing primarily on special teams.
- Selected by the Packers in the seventh round (No. 236 overall) of the 2020 NFL Draft, marking the 19th player from TCU drafted by Green Bay and the second consecutive year that the Packers drafted a Horned Frogs player in the seventh round (LB Ty Summers, No. 226 overall).

CAREER HIGHLIGHTS

» Selected by the Packers in the seventh round (No. 236 overall) of the 2020 NFL Draft, marking the 19th player from

- TCU drafted by Green Bay and the second consecutive year that the Packers drafted a player from the school in the seventh round (LB Ty Summers, No. 226 overall). Prior to the last two years, the last time Green Bay drafted a Horned Frog defender was in 1986 (LB Gary Spann, 10th round, No. 263 overall). Saw action in 46 games with 12 starts in four seasons at TCU and posted 88 tackles (58 solo), two tackles for a loss, a sack, two interceptions, a fumble recovery, two forced furthles and 12 passes defensed fumbles and 12 passes defensed.
- As a senior, started all 10 games he played in and ranked No. 4 on the team with 44 tackles (29 solo) and No. 3 with seven passes defensed.
- Registered a 98-yard interception return for a touchdown at Oklahoma in 2019, 1 yard shy of the school record.
- Played in 11 games with two starts as a junior and totaled 38 tackles (25 solo), an interception and four passes defensed as part of a defense that led the Big 12 in total defense
- (338.2 ypg) for the second consecutive season.

 Appeared in 25 games as a freshman and sophomore, contributing mostly on special teams.

 Earned first-team all-district honors and all-state honorable
- mention as a junior and as a senior at Summit High School in Arlington, Texas.
- Majored in communications.

2020 SEASON: at Minnesota (Sept. 13): Played in first NFL game, seeing action on defense (three snaps) and special teams

| VER | NON SCO | TT'S NFL | RE | GU | LA | ۱R | SE | ASO | N D | EFE | NSI | /E | STA | TIS | TIC | cs | | | | | | | | | | |
|--------|---------|----------|----|----|----|----|-----|------|-----|-----|-----|----|------|-----|-----|----|----|------|-----|----|---|----|----|----|----|----|
| | | | | | | | T | ACKL | ES | | | IN | TERC | EPT | ION | S | 0. | . FU | MB | | | ST | | | MI | SC |
| DATE | TEAM | GP | GS | TK | S | Α | TFL | YDS | SK | YDS | QBH | NO | YDS | LG | TD | PD | FF | FR | YDS | TK | S | Α | FF | FR | S | Α |
| 2020 | Packers | 9 | 0 | 3 | 3 | 0 | 2 | 4 | 1.0 | 1.0 | 1 | 0 | 0 | 0 | 0 | 0 | 0 | 0 | 0 | 3 | 3 | 0 | 0 | 0 | 0 | 0 |
| NFL TO | OTALS | 9 | 0 | 3 | 3 | 0 | 2 | 4 | 1.0 | 1.0 | 1 | 0 | 0 | 0 | 0 | 0 | 0 | 0 | 0 | 3 | 3 | 0 | 0 | 0 | 0 | 0 |

SINGLE-GAME HIGHS: DEFENSIVE

| Total Tackles | 2 vs. Detroit Lions, Sep 20, 2020 | Tackles For Loss | 1 at Houston Texans, Oct 25, 2020 |
|---------------|-------------------------------------|-----------------------|-------------------------------------|
| | 1 at Houston Texans, Oct 25, 2020 | | 1 vs. Detroit Lions, Sep 20, 2020 |
| Sacks | 1.0 vs. Detroit Lions, Sep 20, 2020 | Special Teams Tackles | 1 vs. Atlanta Falcons, Oct 05, 2020 |
| | | | 1 at New Orleans Saints Sen 27, 202 |

Falcons. Oct 05. 2020 Orleans Saints, Sep 27, 2020

...1 more at 1.

2020 CAME BY CAME DECILIAD SEASON STATISTICS (DACKEDS)

| 2020 | OAINE-DI-OA | | | - | | 0 | ~~ | 214 6 | ,,, | | | - (: | _ | OIL | | υ, | | | | | | | | | | |
|--------|---------------|-----|----|-----|-----|-----|-----|-------|-----|-----|-------|------|-----|-----|----|----|-----|----|---|-----|------|----|-----|---|-----|-------|
| | | | | | 1 | ACK | LES | | | IN. | TERC | EPT | 101 | IS | 0. | FU | MB | | | ST | | | MIS | C | | |
| DATE | OPPONENT | P/S | TK | S A | SK | YDS | TFL | YDS | QBH | NO | YDS | LG | TD | PD | FF | FR | YDS | TK | S | A I | FF I | FR | S | Α | W/L | SCORE |
| 09/13 | at Vikings | Р | 0 | 0 0 | 0.0 | 0.0 | 0 | 0 | 0 | 0 | 0 | 0 | 0 | 0 | 0 | 0 | 0 | 0 | 0 | 0 | 0 | 0 | 0 | 0 | W | 43-34 |
| 09/20 | Lions | Р | 2 | 2 (| 1.0 | 1.0 | 1 | 1 | 1 | 0 | 0 | 0 | 0 | 0 | 0 | 0 | 0 | 1 | 1 | 0 | 0 | 0 | 0 | 0 | W | 42-21 |
| 09/27 | at Saints | Р | 0 | 0 0 | 0.0 | 0.0 | 0 | 0 | 0 | 0 | 0 | 0 | 0 | 0 | 0 | 0 | 0 | 1 | 1 | 0 | 0 | 0 | 0 | 0 | W | 37-30 |
| 10/05 | Falcons | | | | | | | | | | DID N | OT I | PLA | Υ | | | | | | | | | | | W | 30-16 |
| 10/18 | at Buccaneers | | | | | | | | | | DID N | OT I | PLA | Υ | | | | | | | | | | | L | 10-38 |
| 10/25 | at Texans | | | | | | | | | | DID N | OT I | PLA | Υ | | | | | | | | | | | W | 35-20 |
| 2020 T | OTALS | 3-0 | 2 | 2 (| 1.0 | 1.0 | 1 | - 1 | 1 | 0 | 0 | 0 | 0 | 0 | 0 | 0 | 0 | 2 | 2 | 0 | 0 | 0 | 0 | 0 | 5-1 | |

Ht: 5-11 | Wt: 186 | Born: November 1, 1995 | NFL Games Played/Started: 10/0 | Acquired: FA-19

AT A GLANCE ...

Saw action in six games as a rookie in 2019, primarily on special teams. Had nine kickoff returns for 147 yards (16.3 avg.). Originally signed by Green Bay as an undrafted free agent in May

Played in 57 games with 36 starts over four seasons at North Dakota State, helping the Bison compile a 54-4 record (.915) from 2015-18 and capture three NGAA Division I national titles (2015, 2017-18).
Finished his career ranked No. 2 in NDSU annals with 188 receptions and 2,841 receiving yards (15.1 avg.) and was No. 6 with 20 receiving TDs.

2020 SEASON: Has appeared in four games and has three

catches for 37 yards (12.3 avg.)...Has one punt return for 6 yards with four fair catches and two kickoff returns for 36 yards (18.0 with four fair catches and two kickoff returns for 36 yards (18.1 avg.)...Was signed to the active roster from the practice squad on Sept. 26...At New Orleans (Sept. 27): Made his season debut, appearing on 23 plays on offense...Vs. Atlanta (Oct. 5): Played 36 snaps and posted a career-high 21 yards on two receptions (10.5 avg.), highlighted by a career-long 19-yard catch over the middle down to the Atlanta 6 on a third-and-7 in the first quarter...At Tampa Bay (Oct. 18): Posted a 16-yard reception in six snaps of work on offense and also handled punt returns and kickoff fextra with WR Tutler Enior stellaging (weight). Did not have sax shaps of work of orders and also failured pure feeting shickoff returns with WR Tyler Ervin sidelined (wrist). Did not have any returns, posting two fair catches on punts...At Houston (Oct. 25): Played 29 snaps on offense and nine on special teams, returning one punt for 6 yards with two fair catches and two kickoffs for 36 yards (18.0 avg.).

| DAR | RIUS SHE | PHERD'S | NFL | REGUL | AR SEA | SON RU | ISHING | G/REC | EIVING | STATIS | TICS | | |
|--------|----------|---------|-----|-------|--------|--------|--------|-------|--------|--------|-------|----|----|
| | | | | | REC | EIVING | | | | RUS | SHING | | |
| DATE | TEAM | GP | GS | NO. | YDS. | AVG. | LG | TD | NO. | YDS. | AVG. | LG | TD |
| 2019 | Packers | 6 | 0 | 1 | 1 | 1.0 | 1 | 0 | 0 | 0 | 0.0 | 0 | 0 |
| 2020 | Packers | 4 | 0 | 3 | 37 | 12.3 | 19 | 0 | 0 | 0 | 0.0 | 0 | 0 |
| NFL TO | OTALS | 10 | 0 | 4 | 38 | 9.5 | 19 | 0 | 0 | 0 | 0.0 | 0 | 0 |

| DARI | RIUS SHEF | HERD'S N | FL REGI | JLAR SE | ASON | RETU | RN STA | гізтіс | s | | | |
|--------|-----------|----------|---------|---------|------|------|--------|--------|-----------|------|----|----|
| | | | KICKOFF | RETURNS | | | | | PUNT RETU | JRNS | | |
| DATE | TEAM | RET. | YDS. | AVG. | LG | TD | NO. | FC | YDS. | AVG. | LG | TD |
| 2019 | Packers | 9 | 147 | 16.3 | 21 | 0 | 2 | 11 | -9 | -4.5 | 0 | 0 |
| 2020 | Packers | 2 | 36 | 18.0 | 19 | 0 | 1 | 4 | 6 | 6.0 | 6 | 0 |
| NFL TO | OTALS | 11 | 183 | 16.6 | 21 | 0 | 3 | 15 | -3 | -1.0 | 6 | 0 |

SINGLE-GAME HIGHS: RUSHING/RECEIVING

| Receptions | 2 vs. Atlanta Falcons, Oct 05, 2020 1 at Tampa Bay Buccaneers, Oct 18, 2020 1 more at 1. | Longest Kickoff Return | 21 vs. Detroit Lions, Oct 14, 2019 20 vs. Oakland Raiders, Oct 20, 2019 1 more at 20. |
|----------------------|--|------------------------|---|
| Receiving Yards | 21 vs. Atlanta Falcons, Oct 05, 2020 16 at Tampa Bay Buccaneers, Oct 18, 2020 | Fair Catches | 3 vs. Philadelphia Eagles, Sep 26, 2019 2 at Houston Texans, Oct 25, 2020 |
| Longest Receptions | 19 vs. Atlanta Falcons, Oct 05, 2020 | | 4 more at 2. |
| | 16 at Tampa Bay Buccaneers, Oct 18, 2020 | Punt Return Yards | 6 at Houston Texans, Oct 25, 2020 |
| All-purpose yards | 79 vs. Detroit Lions, Oct 14, 2019 | Longest Punt Return | 6 at Houston Texans, Oct 25, 2020 |
| | 60 vs. Oakland Raiders, Oct 20, 2019 | Punt Returns | 1 at Houston Texans, Oct 25, 2020 |
| Kickoff Returns | 5 vs. Detroit Lions, Oct 14, 2019 | | 1 vs. Detroit Lions, Oct 14, 2019 |
| | 4 vs. Oakland Raiders, Oct 20, 2019 | | 1 more at 1. |
| Kickoff Return Yards | 87 vs. Detroit Lions, Oct 14, 2019 | Miscellaneous Tackles | 1 vs. Philadelphia Eagles, Sep 26, 2019 |
| | 60 vs. Oakland Raiders, Oct 20, 2019 | | |

| | | | | REC | EIVING | | | | RUS | SHING | | | | |
|--------|---------------|-----|-----|------|--------|-------------|-------|-------|------|-------|----|----|-----|-------|
| DATE | OPPONENT | P/S | NO. | YDS. | AVG. | LG | TD | NO. | YDS. | AVG. | LG | TD | W/L | SCORE |
| 09/13 | at Vikings | | | | | PR <i>A</i> | CTICE | SQUAD | | | | | W | 43-34 |
| 09/20 | Lions | | | | | PR <i>A</i> | CTICE | SQUAD | | | | | W | 42-21 |
| 09/27 | at Saints | Р | 0 | 0 | 0.0 | 0 | 0 | 0 | 0 | 0.0 | 0 | 0 | W | 37-30 |
| 10/05 | Falcons | Р | 2 | 21 | 10.5 | 19 | 0 | 0 | 0 | 0.0 | 0 | 0 | W | 30-16 |
| 10/18 | at Buccaneers | Р | 1 | 16 | 16.0 | 16 | 0 | 0 | 0 | 0.0 | 0 | 0 | L | 10-38 |
| 10/25 | at Texans | Р | 0 | 0 | 0.0 | 0 | 0 | 0 | 0 | 0.0 | 0 | 0 | W | 35-20 |
| 2020 T | OTALS | 4-0 | 3 | 37 | 12.3 | 19 | 0 | 0 | 0 | 0.0 | 0 | 0 | 5-1 | |

Ht: 6-5 | Wt: 265 | Born: November 17, 1992 | NFL Games Played/Started: 86/72 | Acquired: UFA-19 (WAS)

AT A GLANCE ...

- Was named a Pro Bowl alternate in 2019 in his first season with the Packers after ranking No. 8 in the NFL with a career-best 12 sacks and finishing No. 2 on the team with 29 QB hits and 43 QB pressures.
- » in 2019, he joined LB Za'Darius Smith (13½) as the only duo in NFL history with 12-plus sacks each in their first season as teammates
- Was the only player in the NFL with 25-plus sacks (36.5), five-plus INTs (five) and five-plus forced fumbles (five) from 2015-19.
- Has never missed a game in his NFL career, appearing in all 81 regular-season contests since 2015.
- » Played in 64 games with 50 starts for the Washington Redskins (2015-18), including starts in all 48 games over his final three seasons with the team.
- » Played collegiately at Mississippi State from 2011-14. As a senior, earned first-team All-SEC honors from the league's coaches and became the first player in conference history to be named SEC Defensive Lineman of the Week for three consecutive weeks.

2020 SEASON: Started all six games, recording 12 tackles (eight solo), a half-sack, two QB hits and a tackle for a loss...At Minnesota (Sept. 13): Played on 43 defensive snaps but did not record a statistic. Extended streak of never missing an NFL game in his carer with his 81 regular-season games played since 2015, tied with Kansas City LB Damien Wilson and New Orleans LB Damario Davis for the most among NFL linebackers...Vs. Detroit (Sept. 20): Played 55 of the possible 59 defensive snaps and recorded three tackles (two solo), a half-sack and a QB hit. With just over three minutes to play in the game, split a sack of QB Matt Stafford with LB Rashan Gary to force a fourth-and-16 he Lions did not convert...At New Orleans (Sept. 27): Saw action on 58 defensive snaps (most for a Green Bay DL or LB) and two special teams plays and tallied three tackles (two solo)...Vs. Atlanta (Oct. 5): Posted two assisted tackles and played on 67 defensive snaps, which tied for the second most on the team...At Tampa Bay (Oct. 18): Registered a solo tackle and QB hit on 43 defensive snaps...At Houston (Oct. 25): Finished excond among LBs with 49 snaps played, recording three tackles (two solo) and a tackle for a loss. Brought QB Deshaun Watson down for a loss of a yard on a run play on fourth-and-1, giving GB the ball at the HOU 46-yard line.

REGULAR SEASON COMPARISON: DEFENSIVE - MINNESOTA VIKINGS

| | | | | | | | | | TACI | KLES | | N | IISC | |
|----------------------|-----|-------|-----|------|------|------|------|-----|------|------|-----|----|------|----|
| DATE OPP | W/L | GP/GS | TOT | SOLO | ASST | SACK | YDS. | INT | TFL | PD | QBH | TD | FF | FR |
| 11/13/16 WAS vs. MIN | W | S | 4 | 2 | 2 | 2.0 | 16 | 1 | 2 | 1 | 2 | 0 | 0 | 0 |
| 11/12/17 WAS vs. MIN | L | S | 2 | 1 | 1 | 0.0 | 0 | 0 | 0 | 0 | 1 | 0 | 0 | 0 |
| 9/15/19 GB vs. MIN | W | S | 4 | 3 | 1 | 0.0 | 0 | 1 | 0 | 1 | 3 | 0 | 0 | 0 |
| 12/23/19 GB @ MIN | W | S | 4 | 1 | 3 | 0.5 | 2 | 0 | 0 | 0 | 1 | 0 | 0 | 0 |
| TOTALS | 3/1 | 4/4 | 14 | 7 | 7 | 2.5 | 18 | 2 | 2 | 2 | 7 | 0 | 0 | 0 |

| PRES | STON SMIT | H'S NF | L RE | GU | LAF | R S | EAS | SON | DEI | FENS | IVE | ST. | ATI | STI | CS | ; | | | | | | | | | |
|--------|------------|--------|------|-----|-----|-----|-----|------|------|-------|-----|-----|------|-----|-----|----|----|------|-----|----|-----|----|-----|---|----|
| | | | | | | | T/ | CKLE | S | | | IN | TERC | EPT | 101 | S | 0. | . FU | MB | | S | T | | M | SC |
| DATE | TEAM | GP | GS | TK | S | Α | TFL | YDS | SK | YDS | QBH | NO | YDS | LG | TD | PD | FF | FR | YDS | TK | SA | FF | FR | S | Α |
| 2015 | Washington | 16 | 2 | 30 | 20 | 10 | 6 | 39 | 8.0 | 77.0 | 10 | 0 | 0 | 0 | 0 | 4 | 2 | 1 | 0 | 5 | 4 1 | 1 | 0 | 0 | 0 |
| 2016 | Washington | 16 | 16 | 38 | 22 | 16 | 8 | 37 | 4.5 | 31.5 | 12 | 1 | 22 | 22 | 0 | 3 | 0 | 0 | 0 | 0 | 0 0 | 0 | 0 (| 0 | 0 |
| 2017 | Washington | 16 | 16 | 42 | 31 | 11 | 10 | 48 | 8.0 | 40.5 | 21 | 2 | 26 | 18 | 0 | 3 | 1 | 1 | 12 | 0 | 0 0 | 0 | 0 (| 0 | 0 |
| 2018 | Washington | 16 | 16 | 53 | 30 | 23 | 5 | 26 | 4.0 | 32.5 | 16 | 1 | 3 | 3 | 0 | 3 | 0 | 1 | 1 | 0 | 0 0 | 0 | 0 (| 0 | 0 |
| 2019 | Packers | 16 | 16 | 75 | 42 | 33 | 11 | 69 | 12.0 | 88.0 | 29 | 1 | 5 | 5 | 0 | 3 | 1 | 0 | 0 | 0 | 0 0 | 0 | 0 (| 0 | 0 |
| 2020 | Packers | 6 | 6 | 12 | 8 | 4 | 1 | 1 | 0.5 | 2.5 | 2 | 0 | 0 | 0 | 0 | 0 | 0 | 0 | 0 | 0 | 0 0 | 0 | 0 (| 0 | 0 |
| NFL TO | OTALS | 86 | 72 | 250 | 153 | 97 | 41 | 220 | 37.0 | 272.0 | 90 | 5 | 56 | 22 | 0 | 16 | 4 | 3 | 13 | 5 | 4 1 | 1 | 0 | 0 | 0 |

| PRES | STON SMITI | H'S NFI | L PO | ST | SI | ĒΑ | so | N DI | EFE | NSI | /E S | TAT | rist | ICS | 5 | | | | | | | | | j | | |
|--------|------------|---------|------|----|----|----|-----|------|-----|------|------|-----|-------|-----|-----|----|----|----|-----|----|---|----|----|----|----|----|
| | | | | | | | T | ACKL | .ES | | | IN | ITERC | EPT | ION | S | 0. | FU | MB | | | ST | | | MI | SC |
| DATE | TEAM | GP | GS | TK | S | Α | TFL | YDS | SK | YDS | QBH | NO | YDS | LG | TD | PD | FF | FR | YDS | ΤK | S | Α | FF | FR | S | Α |
| 2015 | Washington | 1 | 0 | 3 | 2 | 1 | 1 | 5 | 1.0 | 5.0 | - 1 | 0 | 0 | 0 | 0 | 0 | 0 | 0 | 0 | 0 | 0 | 0 | 0 | 0 | 0 | 0 |
| 2019 | Packers | 2 | 2 | 7 | 4 | 3 | - 1 | 6 | 2.0 | 6.0 | 3 | 0 | 0 | 0 | 0 | 0 | 0 | 0 | 0 | 0 | 0 | 0 | 0 | 0 | 0 | 0 |
| NFL TO | OTALS | 3 | 2 | 10 | 6 | 4 | 2 | 11 | 3.0 | 11.0 | 4 | 0 | 0 | 0 | 0 | 0 | 0 | 0 | 0 | 0 | 0 | 0 | 0 | 0 | 0 | 0 |

SINGLE-GAME HIGHS: DEFENSIVE

Total Tackles 9 vs. Carolina Panthers, Nov 10, 2019

9 at Los Angeles Chargers, Nov 03, 2019 3.0 vs. Denver Broncos, Sep 22, 2019 Sacks

3.0 at Philadelphia Eagles, Dec 26, 2015 Passes Defensed 1 at Detroit Lions. Dec 29, 2019 1 vs. Minnesota Vikings, Sep 15, 2019

...14 more at 1. Forced Fumbles 1 vs. Denver Broncos, Sep 22, 2019

1 vs. Denver Broncos, Dec 24, 2017 ..2 more at 1.

...2 more at 1. 1 vs. Dallas Cowboys, Oct 21, 2018 1 vs. Arizona Cardinals, Dec 17, 2017 **Fumble Recoveries**

...1 more at 1.

Tackles For Loss 2 vs. Carolina Panthers, Nov 10, 2019

2 vs. Detroit Lions, Oct 14, 2019 ...7 more at 2.

1 vs. Minnesota Vikings, Sep 15, 2019 Interceptions

1 vs. Houston Texans. Nov 18, 2018 ...3 more at 1.

Interception Return Yards 22 vs. Minnesota Vikings, Nov 13, 2016 18 vs. Arizona Cardinals, Dec 17, 2017

Special Teams Tackles 1 at Dallas Cowboys, Jan 03, 2016 1 vs. New York Giants, Nov 29, 2015 ...3 more at 1.

Special Teams Forced Fumbles 1 vs. Miami Dolphins, Sep 13, 2015

| | | | | | TACK | LES | | | IN. | TERC | EPT | ION | S | 0. | FUI | MB | | S | T | | MIS | SC | | |
|--------|---------------|-----|------|---------|------|-----|-----|-----|-----|------|-----|-----|----|----|-----|-----|----|-----|----|----|-----|----|-----|-------|
| DATE | OPPONENT | P/S | TK S | S A SK | YDS | TFL | YDS | QBH | NO | YDS | LG | TD | PD | FF | FR | YDS | TK | S A | FF | FR | S | Α | W/L | SCORE |
| 09/13 | at Vikings | S | 0 (| 0.0 0 | 0.0 | 0 | 0 | 0 | 0 | 0 | 0 | 0 | 0 | 0 | 0 | 0 | 0 | 0 0 | 0 | 0 | 0 | 0 | W | 43-34 |
| 09/20 | Lions | S | 3 2 | 2 1 0.5 | 2.5 | 0 | 0 | 1 | 0 | 0 | 0 | 0 | 0 | 0 | 0 | 0 | 0 | 0 0 | 0 | 0 | 0 | 0 | W | 42-21 |
| 09/27 | at Saints | S | 3 . | 1 2 0.0 | 0.0 | 0 | 0 | 0 | 0 | 0 | 0 | 0 | 0 | 0 | 0 | 0 | 0 | 0 0 | 0 | 0 | 0 | 0 | W | 37-30 |
| 10/05 | Falcons | S | 2 2 | 2 0 0.0 | 0.0 | 0 | 0 | 0 | 0 | 0 | 0 | 0 | 0 | 0 | 0 | 0 | 0 | 0 0 | 0 | 0 | 0 | 0 | W | 30-16 |
| 10/18 | at Buccaneers | S | 1 : | 1 0 0.0 | 0.0 | 0 | 0 | 1 | 0 | 0 | 0 | 0 | 0 | 0 | 0 | 0 | 0 | 0 0 | 0 | 0 | 0 | 0 | L | 10-38 |
| 10/25 | at Texans | S | 3 2 | 2 1 0.0 | 0.0 | 1 | 1 | 0 | 0 | 0 | 0 | 0 | 0 | 0 | 0 | 0 | 0 | 0 0 | 0 | 0 | 0 | 0 | W | 35-20 |
| 2020 T | OTALS | 6-6 | 12 8 | 8 4 0.5 | 2.5 | 1 | 1 | 2 | 0 | 0 | 0 | 0 | 0 | 0 | 0 | 0 | 0 | 0 0 | 0 | 0 | 0 | 0 | 5-1 | |
| | | | | | | | | | | | | | | | | | | | | | | | | |

Ht: 6-4 | Wt: 272 | Born: September 8, 1992 | NFL Games Played/Started: 80/38 | Acquired: UFA-19 (BAL)

AT A GLANCE ...

- » First name is pronounced zuh-DAIR-ee-us.
- Tied for No. 3 in the NFL with six sacks.
- Ranks No. 5 in the NFL with 19.5 sacks since 2019.
- He became the first Packer to have five sacks in the first four games of the season since Clay Matthews (seven in 2012)
- Named NFC Defensive Player of the Week for the second time in his career (2018) after the Week 4 win over Atlanta where he registered three sacks. He is the only player in the league to have a three-sack game in each of the last three seasons.
- Registered a sack in each of the first two games of the 2020 season for the first time in his career
- Made his first career Pro Bowl in his first season with the Packers, an injury replacement for Chicago Bears LB Khalil Mack.
- Posted the most sacks in franchise history by a player in his first season with the Packers, with his 131/2 sacks ranking No. 6 in the
- NFL in 2019 and tying for No. 5 for a single season in team history. Spent the first four seasons of his career in Baltimore, (2015-18), helping the Rayens rank in the top five in the league in overall defense (No. 3, 319.4 ypg), run defense (No. 2, 96.8 ypg) and scoring defense (No. 5, 20.5 ppg) over that span.
- Of his 18½ sacks during his time in Baltimore, 12½ of them came on third down, the most on the Ravens from 2015-18
- Appeared in all 16 games with eight starts in 2018 and posted 45 tackles (26 solo) and a team-leading 81/2 sacks for a Baltimore
- defense that finished No. 1 in the NFL in overall defense (292.9 ypg) and No. 2 in scoring defense (17.9 ppg). According to Sportradar, ranked No. 3 among NFL linebackers with 25 QB hits and was tied for No. 6 in total pressures (sacks/hurries/knockdowns) with 35 in 2018
- Started all 24 games in his two seasons at Kentucky, recording 120 tackles (50 solo), 14 tackles for a loss, 101/2 sacks, three passes defensed and two fumble recoveries.

2020 SEASON: Started all six contests and is tied for No. 3 in the NFL with six sacks...Leads the team with 11 QB hits and seven tackles for a loss...For the first time in his career, he registered a sack in each of the first two games of the season...At Minnesota (Sept. 13): Started and saw action on 43 snaps on defense. recording two tackles (both solo), a sack, a tackle for a loss and a OB hit. It marked the fourth year in a row he recorded a sack in the season opener. Is one of three players (CHI DT Akiem Hicks and ARI LB Chandler Jones) to register a sack in Week 1 in each of the last four seasons (2017-20). Midway through the first quarter, sacked QB Kirk Cousins on third-and-eight for a loss of 7 yards, forcing a punt. The Packers ensuing drive started on the GB 40-yard line and resulted in a TD to take an eight-point lead...Vs. Detroit (Sept. 20): Played the second-most snaps (56) on the defense, posting four tackles (three solo), a sack, a tackle for a loss and two QB hits. Took down QB Matt Stafford on second-and-six in the second quarter to force a third-and-16 from the Detroit 1-yard line, and then on third down, tackled RB Adrian Peterson after a 4-yard gain to force a punt. The Packers' ensuing drive resulted in a TD and put Green Bay up, 17-14...At New Orleans (Sept. 27): Played on 56 defensive snaps and seven on special teams, recording two tackles (one solo) and forcing and recovering a fumble of QB Taysom Hill at the GB 43-yard line recovering a lumine of up 14950m fm at the up 4-5-yau lime early in the fourth quarter. The ensuing drive finished off with a field goal to give the Packers a 30-27 lead with just under nine minutes to play...Vs. Atlanta (Oct. 5): Named NFC Defensive Player of the Week for the second time in his career (2018) after leading the team with eight tackles (six solo), three sacks, four tackles for a loss and five QB hits. It was the third three-plus sack game of his career (3.5 at MIN in 2019 and 3.0 at TEN in 2018)...At Tampa Bay (Oct. 25): In 49 defensive plays, recorded a tackle and a QB hit...At Houston (Oct. 25): Posted three tackles (two solo), a sack, a tackle for a loss and two QB hits on 50 defensive plays. Took down QB Deshaun Watson for a loss of 6 yards in the second quarter, forcing a third-and-15 that Houston did not convert.

REGULAR SEASON COMPARISON: DEFENSIVE - MINNESOTA VIKINGS

| | | | | | | | | | TAC | KLES | | N | IISC | |
|--------------------|-----|-------|-----|------|------|------|------|-----|-----|------|-----|----|------|----|
| DATE OPP | W/L | GP/GS | TOT | SOLO | ASST | SACK | YDS. | INT | TFL | PD | QBH | TD | FF | FR |
| 10/22/17 BLT @ MIN | L | Р | 1 | 0 | 1 | 0.0 | 0 | 0 | 0 | 0 | 0 | 0 | 0 | 0 |
| 9/15/19 GB vs. MIN | W | S | 7 | 3 | 4 | 0.0 | 0 | 0 | 0 | 0 | 2 | 0 | 0 | 0 |
| 12/23/19 GB @ MIN | W | S | 8 | 6 | 2 | 3.5 | 32 | 0 | 5 | 0 | 2 | 0 | 0 | 0 |
| 9/13/20 GB @ MIN | W | S | 2 | 2 | 0 | 1.0 | 7 | 0 | 1 | 0 | 1 | 0 | 0 | 0 |
| TOTALS | 3/1 | 4/3 | 18 | 11 | 7 | 4.5 | 39 | 0 | 6 | 0 | 5 | 0 | 0 | 0 |

ZA'DARIUS SMITH'S NFL REGULAR SEASON DEFENSIVE STATISTICS YDS QBH NO YDS LG TD PD FF FR YDS TK S A FF FR TEAM S A TFL YDS SK S DATE TK 20 10 28 0 0 0 0 0 0 0 15 n 30 7 5.5 24.5 0 0 0 1 n 0 0 2015 Rayene 7 N 20 10 10 9.0 0 0 0 0 0 0 0 0 0 ol o 2016 Ravens 13 4 4 16 1.0 4 n 1 1 0 0 0 0 0 0 00000 0 ol o 2017 Ravens 14 4 24 15 9 3 16 3.5 22.0 16 1 1 0 2018 16 8 45 26 19 10 56 8.5 61.0 25 0 0 0 0 2 1 0 0 000 0 0 0 Ravens 16 16 78 44 34 19 126 13.5 51 0 0 0 0 0 1 0 0 0000 0 0 0 2019 Packers 112.5 0 0 0 0 0 ol ololol 0 0 0 0 2020 Packers 6 6 20 14 6 7 50 6.0 48.0 11 1 1 NFL TOTALS 80 38 217 129 88 50 292 38.0 277.0 114 0 0 0 0 5 5 0 0 0 0 0 0 0 0

| ZA'D | ARIUS S | MITH'S NFL | PO | s | T | SE | AS | ON I | DEF | ENS | IVE | STA | ATIS | TIC | s | | | | | | | | | | | |
|-------|---------|------------|-----|---|---|----|-----|------|-----|-----|-----|-----|------|-----|-----|----|----|------|-----|----|---|----|----|----|----|----|
| | | | | | | | T | ACKL | ES | | | IN | TERC | EPT | ION | S | 0. | . FU | MB | | | ST | | | MI | SC |
| DATE | TEAM | GP G | S T | K | S | A | TFL | YDS | SK | YDS | QBH | NO | YDS | LG | TD | PD | FF | FR | YDS | TK | S | Α | FF | FR | S | Α |
| 2018 | Ravens | 1 | 1 | 1 | 1 | 0 | 0 | 0 | 0.0 | 0.0 | 0 | 0 | 0 | 0 | 0 | 0 | 0 | 0 | 0 | 0 | 0 | 0 | 0 | 0 | 0 | 0 |
| 2019 | Packers | 2 | 2 | 9 | 5 | 4 | 1 | 4 | 2.0 | 4.0 | 3 | 0 | 0 | 0 | 0 | 0 | 0 | 0 | 0 | 0 | 0 | 0 | 0 | 0 | 0 | 0 |
| NFL T | OTALS | 3 | 3 1 | 0 | 6 | 4 | 1 | 4 | 2.0 | 4.0 | 3 | 0 | 0 | 0 | 0 | 0 | 0 | 0 | 0 | 0 | 0 | 0 | 0 | 0 | 0 | 0 |

SINGLE-GAME HIGHS: DEFENSIVE

Total Tackles 10 at Los Angeles Chargers, Nov 03, 2019 8 vs. Atlanta Falcons, Oct 05, 2020

...1 more at 8.

Sacks 3.5 at Minnesota Vikings, Dec 23, 2019 3.0 vs. Atlanta Falcons, Oct 05, 2020

...1 more at 3.0.

Passes Defensed 1 vs. Cincinnati Bengals, Nov 18, 2018

1 vs. Pittsburgh Steelers, Nov 04, 2018

...3 more at 1.

Forced Fumbles 1 at New Orleans Saints, Sep 27, 2020

1 vs. Washington, Dec 08, 2019

...3 more at 1.

Fumble Recoveries 1 at New Orleans Saints, Sep 27, 2020 5 at Minnesota Vikings, Dec 23, 2019 4 vs. Atlanta Falcons, Oct 05, 2020 Tackles For Loss

| | | | | | T | ACKL | ES | | | IN | TERCI | PT | IONS | | 0. F | UMB | | S | T | | MIS | C | | |
|--------|---------------|-----|----|------|-----|------|-----|-----|-----|----|-------|----|------|---|------|-------|----|-----|----|----|-----|---|-----|-------|
| DATE | OPPONENT | P/S | TK | S A | SK | YDS | TFL | YDS | QBH | NO | YDS | LG | TD P | D | FF F | R YDS | ΤK | SA | FF | FR | S | Α | W/L | SCORE |
| 09/13 | at Vikings | S | 2 | 2 0 | 1.0 | 7.0 | 1 | 7 | 1 | 0 | 0 | 0 | 0 | 0 | 0 | 0 0 | 0 | 0 0 | 0 | 0 | 0 | 0 | W | 43-34 |
| 09/20 | Lions | S | 4 | 3 1 | 1.0 | 10.0 | 1 | 10 | 2 | 0 | 0 | 0 | 0 | 0 | 0 | 0 0 | 0 | 0 0 | 0 | 0 | 0 | 0 | W | 42-21 |
| 09/27 | at Saints | S | 2 | 11 | 0.0 | 0.0 | 0 | 0 | 0 | 0 | 0 | 0 | 0 | 0 | 1 | 1 0 | 0 | 0 0 | 0 | 0 | 0 | 0 | W | 37-30 |
| 10/05 | Falcons | S | 8 | 6 2 | 3.0 | 25.0 | 4 | 27 | 5 | 0 | 0 | 0 | 0 | 0 | 0 | 0 0 | 0 | 0 0 | 0 | 0 | 0 | 0 | W | 30-16 |
| 10/18 | at Buccaneers | S | 1 | 0 1 | 0.0 | 0.0 | 0 | 0 | 1 | 0 | 0 | 0 | 0 | 0 | 0 | 0 0 | 0 | 0 0 | 0 | 0 | 0 | 0 | L | 10-38 |
| 10/25 | at Texans | S | 3 | 2 1 | 1.0 | 6.0 | 1 | 6 | 2 | 0 | 0 | 0 | 0 | 0 | 0 | 0 0 | 0 | 0 0 | 0 | 0 | 0 | 0 | W | 35-20 |
| 2020 T | OTALS | 6-6 | 20 | 14 6 | 6.0 | 48.0 | 7 | 50 | 11 | 0 | 0 | 0 | 0 | 0 | 1 | 1 0 | 0 | 0 0 | 0 | 0 | 0 | 0 | 5-1 | |

Ht; 6-5 | Wt; 214 | Born: September 30, 1996 | NFL Games Played/Started: 14/7 | Acquired: D6-18

AT A GLANCE ...

- » First name is pronounced eck-wah-nihm-ee-ous.
- » Spent the entire 2019 season on injured reserve due to an ankle injury sustained in the preseason
- » Played in 12 games with seven starts in 2018 and posted 21 receptions for 328 yards (15.6 avg.). Ranked No. 5 in the league among rookies (min. 15 rec.) in yards per catch.
- Of his 21 receptions on the season, 13 picked up first downs (58.3 percent) and 12 were for 15-plus yards (52.2 percent).
 Teamed with WR Marquez Valdes-Scantling to become the first
- rookie duo in team history to both register 20-plus receptions with an average of 15.0-plus yards per catch.
- Started 25 of the 32 games he played in over three seasons at Notre Dame, catching 92 passes for 1,484 yards (16.1 avg.) and 13
- » Named Notre Dame's Offensive Player of the Year as a sophomore in 2016 after leading the Irish with 58 receptions for 961 yards (16.5 avg.) and nine TDs. Ranked No. 6 in receiving yards, tied for No. 6 in TD receptions and No. 7 in receiving yards per game (80.1) among FBS freshmen and sophomores.

2020 SEASON: Has played in two games and has been inactive for one contest...Was placed on injured reserve (knee) on Sept. 19 and then was activated from injured reserve on Oct. 17...At Minnesota (Sept. 13): Inactive (healthy scratch). At Tampa Bay (Oct. 18): Played 11 snaps on offense and six on special teams. At Houston (Oct. 25): Appeared on three plays on offense and nine on special teams, downing a JK Scott punt at the Houston 2-yard line in the second quarter.

REGULAR SEASON COMPARISON: RECEIVING - MINNESOTA VIKINGS

| DATE OPP | W/L GP/GS | REC | YDS. | AVG. | TD | LG | TGTS | YAC |
|-------------------|-----------|-----|------|------|----|----|------|-----|
| 11/25/18 GB @ MIN | L S | 3 | 53 | 17.7 | 0 | 23 | 5 | 2 |
| TOTALS | 0/1 1/1 | 3 | 53 | 17.7 | 0 | 23 | 5 | 2 |

EQUANIMEOUS ST. BROWN'S NFL REGULAR SEASON RUSHING/RECEIVING STATISTICS

| | | | | | REC | EIVING | | | | RUS | SHING | | |
|-------|---------|----|----|-----|------|--------|----|----|-----|------|-------|----|----|
| DATE | TEAM | GP | GS | NO. | YDS. | AVG. | LG | TD | NO. | YDS. | AVG. | LG | TD |
| 2018 | Packers | 12 | 7 | 21 | 328 | 15.6 | 54 | 0 | 1 | 5 | 5.0 | 5 | 0 |
| 2020 | Packers | 2 | 0 | 0 | 0 | 0.0 | 0 | 0 | 0 | 0 | 0.0 | 0 | 0 |
| NFL T | OTALS | 14 | 7 | 21 | 328 | 15.6 | 54 | 0 | 1 | 5 | 5.0 | 5 | 0 |

EQUANIMEOUS ST. BROWN'S NFL REGULAR SEASON RETURN STATISTICS

| | | | KICKOF | F RETURNS | 3 | | | | PUNT RET | URNS | | |
|-------|---------|------|--------|-----------|----|----|-----|----|----------|------|----|----|
| DATE | TEAM | RET. | YDS. | AVG. | LG | TD | NO. | FC | YDS. | AVG. | LG | TD |
| 2018 | Packers | 0 | 0 | 0.0 | 0 | 0 | 0 | 0 | 0 | 0.0 | 0 | 0 |
| 2020 | Packers | 0 | 0 | 0.0 | 0 | 0 | 0 | 0 | 0 | 0.0 | 0 | 0 |
| NFL T | OTALS | 0 | 0 | 0.0 | 0 | 0 | 0 | 0 | 0 | 0.0 | 0 | 0 |

SINGLE-GAME HIGHS: RUSHING/RECEIVING

Rush Attemnts Rushing Yards Longest Runs Receptions

1 at Minnesota Vikings, Nov 25, 2018 5 at Minnesota Vikings, Nov 25, 2018

5 at Minnesota Vikings, Nov 25, 2018 5 at New York Jets, Dec 23, 2018

3 at Minnesota Vikings, Nov 25, 2018 ...1 more at 3.

Receiving Yards

89 at Detroit Lions, Oct 07, 2018 **Longest Receptions** 54 at Detroit Lions, Oct 07, 2018 34 at New York Jets, Dec 23, 2018

All-purpose yards

94 at New York Jets, Dec 23, 2018 89 at Detroit Lions, Oct 07, 2018

94 at New York Jets Dec 23 2018

2020 GAME-BY-GAME REGULAR SEASON STATISTICS (PACKERS)

| | | | | RECI | EIVING | | | | RUS | HING | | | | |
|--------|---------------|-----|-----|------|--------|------|-------|------------|------|------|----|----|-----|-------|
| DATE | OPPONENT | P/S | NO. | YDS. | AVG. | LG | TD | NO. | YDS. | AVG. | LG | TD | W/L | SCORE |
| 09/13 | at Vikings | | | | | GAME | INACT | TIVE/INJUF | RΥ | | | | W | 43-34 |
| 09/20 | Lions | | | | | INJU | JRED | RESERVE | | | | | W | 42-21 |
| 09/27 | at Saints | | | | | INJU | JRED | RESERVE | | | | | W | 37-30 |
| 10/05 | Falcons | | | | | INJU | JRED | RESERVE | | | | | W | 30-16 |
| 10/18 | at Buccaneers | Р | 0 | 0 | 0.0 | 0 | 0 | 0 | 0 | 0.0 | 0 | 0 | L | 10-38 |
| 10/25 | at Texans | Р | 0 | 0 | 0.0 | 0 | 0 | 0 | 0 | 0.0 | 0 | 0 | W | 35-20 |
| 2020 T | OTALS | 2-0 | 0 | 0 | 0.0 | 0 | 0 | 0 | 0 | 0.0 | 0 | 0 | 5-1 | |

| | | | I | KICKOFF | RETURI | NS | | | P | UNT RET | URNS | | | | |
|--------|---------------|-----|-----|---------|--------|-----|-------|----------|------|---------|------|----|----|-----|-------|
| DATE | OPPONENT | P/S | RET | YDS | AVG | LG | TD | NO | FC | YDS | AVG | LG | TD | W/L | SCORE |
| 09/13 | at Vikings | | | | | GAM | E INA | CTIVE/IN | JURY | | | | | W | 43-34 |
| 09/20 | Lions | | | | | IN | JURE | D RESER | RVE | | | | | W | 42-21 |
| 09/27 | at Saints | | | | | IN | JURE | D RESER | RVE | | | | | W | 37-30 |
| 10/05 | Falcons | | | | | IN | JURE | D RESER | RVE | | | | | W | 30-16 |
| 10/18 | at Buccaneers | Р | 0 | 0 | 0.0 | 0 | 0 | 0 | 0 | 0 | 0.0 | 0 | 0 | L | 10-38 |
| 10/25 | at Texans | Р | 0 | 0 | 0.0 | 0 | 0 | 0 | 0 | 0 | 0.0 | 0 | 0 | W | 35-20 |
| 2020 T | OTALS | 2-0 | 0 | 0 | 0.0 | 0 | 0 | 0 | 0 | 0 | 0.0 | 0 | 0 | 5-1 | |

Ht: 6-4 | Wt: 251 | Born: June 26, 1996 | NFL Games Played/Started: 12/1 | Acquired: D3-19

AT A GLANCE ...

- » Appeared in six games with one start during the regular season in 2019 after spending the first eight games of the season on injured reserve (ankle)
- Played in both playoff contests with one start and caught a 9-yard TD pass in the NFC Championship Game at San Francisco becoming just the second rookie tight end in team history (Richard Rodgers) to catch a TD pass in the postseason.
- » Selected by the Packers in the third round (No. 75 overall) of the 2019 NFL Draft, becoming the highest-drafted tight end by Green Bay since Bubba Franks in 2000 (No. 14 overall).
- Earned first-team All-America honors from The Associated Press in 2018 after setting Texas A&M records for a tight end with 10 receiving TDs and 832 receiving yards.
- » Finished No. 1 in the country among tight ends in receiving TDs and ranked No. 2 in receiving yards (832) and yards per catch (17.3 avg.) in 2018.

2020 SEASON: Has played in all six games, seeing action on offense and special teams, and has four receptions for 39 yards (9.8 avg.) and a TD...At Minnesota (Sept. 13): Appeared on 12 snaps on offense and 13 on special teams...Vs. Detroit (Sept. 20): Played 16 snaps on offense and 16 on special teams...At New Orleans (Sept. 27): Played 20 snaps and posted the first New Urleans (Sept. 27): Played 2U snaps and posted the first catches of his career in the regular season, hauling in three passes for 36 yards (12.0 avg.). His first grab came early in the fourth quarter as he made a catch in the flat and took it took the sideline for a 12-yard pickup. Later in the quarter, made a backsideline for a 12-yard pickup. Later in the quarter, made a back-shoulder catch for a career-long 23-yard gain to the New Orleans 31 on a scoring drive that would put Green Bay ahead, 37-27...Vs. Atlanta (Oct. 5): Played 14 snaps on offense and four on special teams...At Tampa Bay (Oct. 18): Appeared on 20 plays on offense and two on special teams...At Houston (Oct. 25): Played 20 snaps on offense and posted his first career regular-season TD catch, coming across the field to make a lefthanded grab for a 3-yard score early in the second guarter.

REGULAR SEASON COMPARISON: RECEIVING - MINNESOTA VIKINGS

| DATE OPP | W/L GP/GS | REC | YDS. | AVG. | TD | LG | TGTS | YAC |
|------------------|-----------|-----|------|------|----|----|------|-----|
| 9/13/20 GB @ MIN | W P | 0 | 0 | 0 | 0 | 0 | 1 | 0 |
| TOTALS | 1/0 1/0 | 0 | 0 | 0 | 0 | 0 | 1 | 0 |

JACE STERNBERGER'S NFL REGULAR SEASON RUSHING/RECEIVING STATISTICS

| | | | | | REC | EIVING | | | | RUS | SHING | | |
|--------|---------|----|----|-----|------|--------|----|----|-----|------|-------|----|----|
| DATE | TEAM | GP | GS | NO. | YDS. | AVG. | LG | TD | NO. | YDS. | AVG. | LG | TD |
| 2019 | Packers | 6 | 1 | 0 | 0 | 0.0 | 0 | 0 | 0 | 0 | 0.0 | 0 | 0 |
| 2020 | Packers | 6 | 0 | 4 | 39 | 9.8 | 23 | 1 | 0 | 0 | 0.0 | 0 | 0 |
| NFL TO | OTALS | 12 | 1 | 4 | 39 | 9.8 | 23 | 1 | 0 | 0 | 0.0 | 0 | 0 |

JACE STERNBERGER'S NFL POSTSEASON RUSHING/RECEIVING STATISTICS

| | | | | | REC | EIVING | | | | RUS | SHING | | |
|-------|---------|----|----|-----|------|--------|----|----|-----|------|-------|----|----|
| DATE | TEAM | GP | GS | NO. | YDS. | AVG. | LG | TD | NO. | YDS. | AVG. | LG | TD |
| 2019 | Packers | 2 | 1 | 3 | 15 | 5.0 | 8t | 1 | 0 | 0 | 0.0 | 0 | 0 |
| NFL T | OTALS | 2 | 1 | 3 | 15 | 5.0 | 8t | 1 | 0 | 0 | 0.0 | 0 | 0 |

SINGLE-GAME HIGHS: RUSHING/RECEIVING

Receptions 3 at New Orleans Saints, Sep 27, 2020

1 at Houston Texans, Oct 25, 2020 36 at New Orleans Saints, Sep 27, 2020 Receiving Yards 3 at Houston Texans, Oct 25, 2020 Longest Receptions 23 at New Orleans Saints, Sep 27, 2020

12 at New Orleans Saints, Sep 27, 2020 Receiving TDs 1 at Houston Texans, Oct 25, 2020

All-purpose vards

Special Teams Tackles Most TDs

36 at New Orleans Saints, Sep 27, 2020 3 at Houston Texans, Oct 25, 2020 1 vs. Carolina Panthers, Nov 10, 2019 1 at Houston Texans, Oct 25, 2020

| | | | | REC | EIVING | | | | RUS | HING | | | | |
|--------|---------------|-----|-----|------|--------|----|----|-----|------|------|----|----|-----|-------|
| DATE | OPPONENT | P/S | NO. | YDS. | AVG. | LG | TD | NO. | YDS. | AVG. | LG | TD | W/L | SCORE |
| 09/13 | at Vikings | Р | 0 | 0 | 0.0 | 0 | 0 | 0 | 0 | 0.0 | 0 | 0 | W | 43-34 |
| 09/20 | Lions | Р | 0 | 0 | 0.0 | 0 | 0 | 0 | 0 | 0.0 | 0 | 0 | W | 42-21 |
| 09/27 | at Saints | Р | 3 | 36 | 12.0 | 23 | 0 | 0 | 0 | 0.0 | 0 | 0 | W | 37-30 |
| 10/05 | Falcons | Р | 0 | 0 | 0.0 | 0 | 0 | 0 | 0 | 0.0 | 0 | 0 | W | 30-16 |
| 10/18 | at Buccaneers | Р | 0 | 0 | 0.0 | 0 | 0 | 0 | 0 | 0.0 | 0 | 0 | L | 10-38 |
| 10/25 | at Texans | Р | 1 | 3 | 3.0 | 3t | 1 | 0 | 0 | 0.0 | 0 | 0 | W | 35-20 |
| 2020 T | OTALS | 6-0 | 4 | 39 | 9.8 | 23 | 1 | 0 | 0 | 0.0 | 0 | 0 | 5-1 | |

Ht: 5-11 | Wt: 189 | Born: August 7, 1996 | NFL Games Played/Started: 27/4 | Acquired: FA-19

AT A GLANCE ...

- » Played in all 16 regular-season games for the Packers in 2019, seeing time on defense and special teams, and started one of two playoff games he appeared in.
- In his first season with Green Bay, posted 26 tackles (17 solo), an interception, a forced fumble, a QB hit and eight passes defensed on defense while returning three kickoffs for 48 yards (16.0 avg.) and adding two tackles on special teams
- » Originally entered the NFL as an undrafted free agent with Philadelphia in 2018 and spent the first seven weeks of the 2018 season on the Eagles' practice squad before being promoted to the active roster on Oct. 26, where he would appear in five games with one start
- Played in every game for Georgia State from 2014-17, a schoolrecord 49 games, with 44 starts, and earned All-Sun Belt recognition in each of his last three seasons.

2020 SEASON: Has appeared in all six games with three starts and has recorded 12 tackles (eight solo), three passes defensed and one interception, which he returned 7 yards for a score...At

Minnesota (Sept. 13): Played 36 snaps on defense and 11 snaps on special teams...Posted three tackles (two solo) on defense...Vs. Detroit (Sept. 20): Made the second start of his career and first in a Packer uniform, appearing on 43 defensive snaps and 13 snaps on special teams. Registered one solo tackle, two passes defensed and returned an interception for his first career touchdown, intercepting QB Matthew Stafford's pass intended for WR Danny Amendola at the Detroit 7 and returning it for the score. Became the first Packer with a pick-six since CB Bashaud Breeland vs. Atlanta on Dec. 9, 2018... At New Orleans (Sept. 27): Recorded two tackles (both solo) while playing on 44 snaps on defense and 12 snaps on special teams. On a thirdand-4 play midway through the fourth quarter, sniffed out a screen pass to drop RB Alvin Kamara for no gain and force a punt...Vs. Atlanta (Oct. 5): Played three defensive snaps, registering one assisted tackle before exiting the game with a concussion. Also played two snaps on special teams...At Tampa Bay (Oct. 18): Started and recorded three tackles (one solo) while appearing on 46 defensive plays. Also played seven snaps on special teams... At Houston (Oct. 25): Started and made three tackles (all solo) and one pass defensed on a season-high 63 defensive snaps. Also played one snap on special teams.

REGULAR SEASON COMPARISON: DEFENSIVE - MINNESOTA VIKINGS

| | | | | | | | | | TACI | KLES | | N | IISC | |
|-------------------|-----|-------|-----|------|------|------|------|-----|------|------|-----|----|------|----|
| DATE OPP | W/L | GP/GS | TOT | SOLO | ASST | SACK | YDS. | INT | TFL | PD | QBH | TD | FF | FR |
| 12/23/19 GB @ MIN | W | Р | 0 | 0 | 0 | 0.0 | 0 | 0 | 0 | 1 | 0 | 0 | 0 | 0 |
| 9/13/20 GB @ MIN | W | Р | 2 | 1 | 1 | 0.0 | 0 | 0 | 0 | 0 | 0 | 0 | 0 | 0 |
| TOTALS | 2/0 | 2/0 | 2 | 1 | 1 | 0.0 | 0 | 0 | 0 | 1 | 0 | 0 | 0 | 0 |

| CHA | NDON SI | JLLIVAN'S | NFL | RE | GUI | LAR | SE | ASC |)N D | EFE | NS | IVE | ST. | AT | IST | IC: | S | | | | | | | | |
|--------|---------|-----------|-------|----|-----|-----|------|-----|------|-----|----|------|-----|-----|-----|-----|------|-----|----|---|----|----|----|----|----|
| | | | | | | TA | CKLE | S | | | IN | TERC | EPT | ION | S | 0. | . FU | MB | | | ST | | | MI | SC |
| DATE | TEAM | GP | GS TK | S | Α | TFL | YDS | SK | YDS | QBH | NO | YDS | LG | TD | PD | FF | FR | YDS | ΤK | S | Α | FF | FR | S | Α |
| 2018 | Eagles | 5 | 1 11 | 7 | 4 | 0 | 0 | 0.0 | 0.0 | 0 | 0 | 0 | 0 | 0 | 1 | 0 | 0 | 0 | 0 | 0 | 0 | 0 | 0 | 0 | 0 |
| 2019 | Packers | 16 | 0 26 | 17 | 9 | 0 | 0 | 0.0 | 0.0 | 1 | 1 | 7 | 7 | 0 | 8 | 1 | 0 | 0 | 2 | 1 | 1 | 0 | 0 | 0 | 0 |
| 2020 | Packers | 6 | 3 12 | 8 | 4 | 0 | 0 | 0.0 | 0.0 | 0 | 1 | 7 | 7t | 1 | 3 | 0 | 0 | 0 | 0 | 0 | 0 | 0 | 0 | 0 | 0 |
| NFL TO | OTALS | 27 | 4 49 | 32 | 17 | 0 | 0 | 0.0 | 0.0 | 1 | 2 | 14 | 7t | 1 | 12 | 1 | 0 | 0 | 2 | 1 | 1 | 0 | 0 | 0 | 0 |

| CHA | NDON SU | JLLIVAN'S | NF | L F | 90 | S | ΓSE. | ASO | N E | EFE | NSI' | VE | STA | TIS | TI | cs | | | | | | | | L, | | |
|-------|---------|-----------|----|-----|----|---|------|------|-----|-----|------|----|------|-----|-----|----|----|------|-----|----|---|----|----|----|-----|----|
| | | | | | | | T | ACKL | ES | | | IN | TERC | EPT | ION | S | 0. | . FU | MB | | | ST | | | MIS | SC |
| DATE | TEAM | GP | GS | TK | S | Α | TFL | YDS | SK | YDS | QBH | NO | YDS | LG | TD | PD | FF | FR | YDS | TK | S | Α | FF | FR | S | Α |
| 2019 | Packers | 2 | 1 | 1 | 1 | 0 | 0 | 0 | 0.0 | 0.0 | 0 | 0 | 0 | 0 | 0 | 0 | 0 | 0 | 0 | 0 | 0 | 0 | 0 | 0 | 0 | 0 |
| NFL T | OTALS | 2 | 1 | 1 | 1 | 0 | 0 | 0 | 0.0 | 0.0 | 0 | 0 | 0 | 0 | 0 | 0 | 0 | 0 | 0 | 0 | 0 | 0 | 0 | 0 | 0 | 0 |

SINGLE-GAME HIGHS: DEFENSIVE

Total Tackles 6 at New Orleans Saints, Nov 18, 2018 4 at San Francisco 49ers, Nov 24, 2019 2 more at 4

Passes Defensed 2 vs. Detroit Lions, Sen 20, 2020. 2 at Detroit Lions, Dec 29, 2019 Forced Fumbles

1 vs. Chicago Bears, Dec 15, 2019

Interceptions

1 vs. Detroit Lions, Sep 20, 2020

Intercention Return Yards

1 at Dallas Cowboys, Oct 06, 2019 7 vs. Detroit Lions, Sep 20, 2020

7 at Dallas Cowboys, Oct 06, 2019 **Special Teams Tackles**

1 at New York Giants, Dec 01, 2019 1 vs. Carolina Panthers, Nov 10, 2019

2020 GREEN BAY PACKERS

| | | | | T | ACKI | LES | | | IN | TERCI | EPT | ION | S | 0. | FUI | MB | | S | ſ | | MIS | C | | |
|--------|---------------|-----|--------|-----|------|-----|-----|-----|----|-------|-----|-----|----|----|-----|-----|----|-----|------|---|-----|---|-----|-------|
| DATE | OPPONENT | P/S | TK S A | SK | YDS | TFL | YDS | QBH | NO | YDS | LG | TD | PD | FF | FR | YDS | TK | S A | FF F | R | S | Α | W/L | SCORE |
| 09/13 | at Vikings | Р | 2 1 1 | 0.0 | 0.0 | 0 | 0 | 0 | 0 | 0 | 0 | 0 | 0 | 0 | 0 | 0 | 0 | 0 0 | 0 | 0 | 0 | 0 | W | 43-34 |
| 09/20 | Lions | S | 110 | 0.0 | 0.0 | 0 | 0 | 0 | 1 | 7 | 7 | 1 | 2 | 0 | 0 | 0 | 0 | 0 0 | 0 | 0 | 0 | 0 | W | 42-21 |
| 09/27 | at Saints | Р | 220 | 0.0 | 0.0 | 0 | 0 | 0 | 0 | 0 | 0 | 0 | 0 | 0 | 0 | 0 | 0 | 0 0 | 0 | 0 | 0 | 0 | W | 37-30 |
| 10/05 | Falcons | Р | 101 | 0.0 | 0.0 | 0 | 0 | 0 | 0 | 0 | 0 | 0 | 0 | 0 | 0 | 0 | 0 | 0 0 | 0 | 0 | 0 | 0 | W | 30-16 |
| 10/18 | at Buccaneers | S | 3 1 2 | 0.0 | 0.0 | 0 | 0 | 0 | 0 | 0 | 0 | 0 | 0 | 0 | 0 | 0 | 0 | 0 0 | 0 | 0 | 0 | 0 | L | 10-38 |
| 10/25 | at Texans | S | 3 3 0 | 0.0 | 0.0 | 0 | 0 | 0 | 0 | 0 | 0 | 0 | 1 | 0 | 0 | 0 | 0 | 0 0 | 0 | 0 | 0 | 0 | W | 35-20 |
| 2020 T | OTALS | 6-3 | 12 8 4 | 0.0 | 0.0 | 0 | 0 | 0 | 1 | 7 | 7t | 1 | 3 | 0 | 0 | 0 | 0 | 0 0 | 0 | 0 | 0 | 0 | 5-1 | |

Ht: 6-1 | Wt: 241 | Born: December 31, 1995 | NFL Games Played/Started: 22/1 | Acquired: D7-19

AT A GLANCE ...

- » Played in all 16 regular-season games on special teams as a rookie and registered seven tackles (tied for No. 3 on the team). Also appeared in both playoff contests on special teams and posted two tackles.
- Joined LB Rashan Gary and G Elgton Jenkins as the only Green Bay rookies to play all 16 games and both postseason contests in 2019.
 Played in 51 games with 32 starts for TCU (2014-18) and recorded
- Played in 51 games with 32 starts for TCU (2014-18) and recorded 319 tackles (168 solo), the second most by a Horned Frog in the first 18 seasons of the tenure of head coach Gary Patterson.
 Tallied 14 games with 10-plus tackles from 2015-18, ranking No. 3
- » Tallied 14 games with 10-plus tackles from 2015-18, ranking No. 3 in the Big 12 over that time span (Kansas LB Joe Dineen, 22 and TCU LB Travin Howard, 17), according to sports-reference.com.
- » Was a dual-threat quarterback and a safety at Reagan High School in San Antonio, Texas, earning unanimous All-District 26-5A honors as a senior

2020 SEASON: Has played in all six games with one start,

recording 22 tackles (16 solo) and two tackles on special teams...At Minnesota (Sept. 13): Appeared on a team-high 19 snaps on special teams...Vs. Detroit (Sept. 20): Appeared on 23 snaps on special teams...Vs. Detroit (Sept. 20): Appeared on 23 snaps on special teams...At New Orleans (Sept. 27): Stepped in or injured LB Christian Kirksey to record a team-leading nine tackles (six solo) while playing 44 defensive snaps, the first defensive action of his career. With 6:30 remaining in the second quarter, combined with LB Krys Barnes to bring down RB Latavius Murray, the first tackle of his NFL career. Midway through the fourth quarter, made a shoestring tackle of WR Deonte Harris on a crossing route to negate a big gain. Also played 19 snaps on special teams... Vs. Atlanta (Oct. 5): Made his first career start, registering seven tackles (six solo) on 52 defensive snaps. Also played 18 snaps on special teams... At Tampa Bay (Oct. 18): Recorded four tackles (two solo) while playing 22 defensive snaps. Also recorded one special teams tackle while playing 25 special teams snaps... At Houston (Oct. 25): Posted two tackles (both solo) on 18 defensive snaps after filling in for an injured Barnes early in the second half. Also made one tackle on 24 special teams snaps.

| TY S | UMMERS | 6' NFL REC | GUL | AR | SI | ĒΑ | SOI | N DE | FE | NSI\ | /E S | TA | ГІЅТ | ICS | 5 | | | | | | | | | | | |
|--------|---------|------------|-----|----|----|----|-----|-------|-----|------|------|----|------|-----|-----|----|----|----|-----|----|---|----|----|----|----|----|
| | | | | | | | T/ | ACKLI | S | | | IN | TERC | EPT | ION | S | 0. | FU | MB | | | ST | | | MI | SC |
| DATE | TEAM | GP | GS | TK | S | Α | TFL | YDS | SK | YDS | QBH | NO | YDS | LG | TD | PD | FF | FR | YDS | ΤK | S | Α | FF | FR | S | Α |
| 2019 | Packers | 16 | 0 | 0 | 0 | 0 | 0 | 0 | 0.0 | 0.0 | 0 | 0 | 0 | 0 | 0 | 0 | 0 | 0 | 0 | 4 | 2 | 2 | 0 | 0 | 0 | 0 |
| 2020 | Packers | 6 | 1 | 22 | 16 | 6 | 0 | 0 | 0.0 | 0.0 | 0 | 0 | 0 | 0 | 0 | 0 | 0 | 0 | 0 | 2 | 1 | 1 | 0 | 0 | 0 | 0 |
| NFL TO | TALS | 22 | 1 | 22 | 16 | 6 | 0 | 0 | 0.0 | 0.0 | 0 | 0 | 0 | 0 | 0 | 0 | 0 | 0 | 0 | 6 | 3 | 3 | 0 | 0 | 0 | 0 |

| TY S | UMMERS | ' NFL POS | TSI | EΑ | sc | N | DE | FEN | SIV | E ST | ΓΑΤΙ | ST | ICS | | | | | | | | | | | | | |
|---------------------------------------|---------|-----------|-----|----|----|---|-----|-----|-----|------|------|----|-----|----|----|----|----|----|-----|----|---|---|----|----|---|---|
| TACKLES INTERCEPTIONS O. FUMB ST MISC | | | | | | | | | | | | | | | | | | | | | | | | | | |
| DATE | TEAM | GP | GS | TK | S | Α | TFL | YDS | SK | YDS | QBH | NO | YDS | LG | TD | PD | FF | FR | YDS | TK | S | Α | FF | FR | S | Α |
| 2019 | Packers | 2 | 0 | 0 | 0 | 0 | 0 | 0 | 0.0 | 0.0 | 0 | 0 | 0 | 0 | 0 | 0 | 0 | 0 | 0 | 2 | 0 | 2 | 0 | 0 | 0 | 0 |
| NFL TO | OTALS | 2 | 0 | 0 | 0 | 0 | 0 | 0 | 0.0 | 0.0 | 0 | 0 | 0 | 0 | 0 | 0 | 0 | 0 | 0 | 2 | 0 | 2 | 0 | 0 | 0 | 0 |

SINGLE-GAME HIGHS: DEFENSIVE

Total Tackles 9 at New Orleans Saints, Sep 27, 2020

7 vs. Atlanta Falcons, Oct 05, 2020

Special Teams Tackles

1 at Houston Texans, Oct 25, 2020 1 at Tampa Bay Buccaneers, Oct 18, 2020

...4 more at 1.

| | | | | | T/ | ACKL | ES | | | IN | TERC | EPT | ION | S | 0. | FUMB | | S | T | | MIS | C | | |
|--------|---------------|-----|----|------|-----|------|-----|-----|-----|----|------|-----|------|----|------|-------|----|-----|------|---|-----|---|-----|-------|
| DATE | OPPONENT | P/S | TK | S A | SK | YDS | TFL | YDS | QBH | NO | YDS | LG | TD F | PD | FF I | R YDS | TK | SA | FF F | R | S | Α | W/L | SCORE |
| 09/13 | at Vikings | Р | 0 | 0 0 | 0.0 | 0.0 | 0 | 0 | 0 | 0 | 0 | 0 | 0 | 0 | 0 | 0 0 | (| 0 0 | 0 | 0 | 0 | 0 | W | 43-34 |
| 09/20 | Lions | Р | 0 | 0 0 | 0.0 | 0.0 | 0 | 0 | 0 | 0 | 0 | 0 | 0 | 0 | 0 | 0 0 | (| 0 0 | 0 | 0 | 0 | 0 | W | 42-21 |
| 09/27 | at Saints | Р | 9 | 6 3 | 0.0 | 0.0 | 0 | 0 | 0 | 0 | 0 | 0 | 0 | 0 | 0 | 0 0 | (| 0 0 | 0 | 0 | 0 | 0 | W | 37-30 |
| 10/05 | Falcons | S | 7 | 6 1 | 0.0 | 0.0 | 0 | 0 | 0 | 0 | 0 | 0 | 0 | 0 | 0 | 0 0 | (| 0 0 | 0 | 0 | 0 | 0 | W | 30-16 |
| 10/18 | at Buccaneers | Р | 4 | 2 2 | 0.0 | 0.0 | 0 | 0 | 0 | 0 | 0 | 0 | 0 | 0 | 0 | 0 0 | 1 | 10 | 0 | 0 | 0 | 0 | L | 10-38 |
| 10/25 | at Texans | Р | 2 | 2 0 | 0.0 | 0.0 | 0 | 0 | 0 | 0 | 0 | 0 | 0 | 0 | 0 | 0 0 | 1 | 0 1 | 0 | 0 | 0 | 0 | W | 35-20 |
| 2020 T | OTALS | 6-1 | 22 | 16 6 | 0.0 | 0.0 | 0 | 0 | 0 | 0 | 0 | 0 | 0 | 0 | 0 | 0 0 | 2 | 11 | 0 | 0 | 0 | 0 | 5-1 | |

Ht: 6-3 | Wt: 324 | Born: November 22, 1989 | NFL Games Played/Started: 79/50 | Acquired: FA-13

AT A GLANCE ...

- » Has opened games at three different spots on the offensive line during his seven-year career (46 at left guard, two at left tackle, two at right guard). Started all 45 games he played in during the 2016-18 seasons, the most by a Green Bay player over that span.
- » In three seasons as a full-time starter (2016-18), helped the Packers rank No. 1 in the NFL over that span with an average of 4.66 yards per carry, the best three-year mark by the team since 1961-63 (4.72 avg.)
- » Started all 15 games he appeared in during the 2017 season, opening 13 at LG and two at LT, the first starts of his career at LT.
- » Started a career-high 16 games at LG in 2016, one of three Green Bay linemen (David Bakhtiari, Bryan Bulaga) to open every game on the season.
- » Made his first career starts in 2015, opening at RG at Detroit in Week 13 in place of an injured T.J. Lang and at LG in Week 17 vs. Minnesota with Josh Sitton sliding to LT in place of an injured Bakhtiari
- » A four-year letterman at Oklahoma State, he was a unanimous first-team All-Big 12 selection at RG by the conference's coaches as a senior in 2012 and also earned first-team all-conference recognition from The Associated Press.

2020 SEASON: Started one game before sustaining a significant knee injury...Was placed on injured reserve on Sept. 22...At Minnesota (Sept. 13): Started at R6 and played 63 snaps before sustaining a significant knee injury midway through the fourth quarter. Helped the Packers register their first zero-sack game against the Vikings since Oct. 24, 2010, and their first game in franchise history with 40-plus points, 500-plus yards, 30-plus first downs and no turnovers. Blocked for 0B Aaron Rodgers as he connected on 32 of 44 passes for 364 yards and four TDs with no INTs for a 127.5 rating...Vs. Detroit (Sept. 20): Inactive (knee).

| LAN | E TAYLOF | R'S NFL R | REGUL |
|--------|----------|-----------|-------|
| DATE | TEAM | GP | GS |
| 2013 | Packers | 10 | 0 |
| 2014 | Packers | 16 | 0 |
| 2015 | Packers | 4 | 2 |
| 2016 | Packers | 16 | 16 |
| 2017 | Packers | 15 | 15 |
| 2018 | Packers | 15 | 14 |
| 2019 | Packers | 2 | 2 |
| 2020 | Packers | 1 | 1 |
| NFL TO | OTALS | 79 | 50 |

| LANE | ETAYLO | R'S NFL P | osts | EASON STATISTICS |
|--------|---------|-----------|------|------------------|
| DATE | TEAM | GP | GS | |
| 2014 | Packers | 2 | 0 | |
| 2015 | Packers | 2 | 0 | |
| 2016 | Packers | 3 | 3 | |
| NFL TO | OTALS | 7 | 3 | |

| DATE | OPPONENT | P/S | | W/L | SCORE |
|--------|---------------|-----|----------------------|-----|-------|
| 09/13 | at Vikings | S | | W | 43-34 |
| 09/20 | Lions | | GAME INACTIVE/INJURY | W | 42-21 |
| 09/27 | at Saints | | INJURED RESERVE | W | 37-30 |
| 10/05 | Falcons | | INJURED RESERVE | W | 30-16 |
| 10/18 | at Buccaneers | | INJURED RESERVE | L | 10-38 |
| 10/25 | at Texans | | INJURED RESERVE | W | 35-20 |
| 2020 T | OTALS | 1-1 | | 5-1 | |

Ht: 6-1 | Wt: 220 | Born: December 21, 1995 | NFL Games Played/Started: 6/1 | Acquired: FA-19

AT A GLANCE ...

- » Spent the entire 2019 season on the Packers' practice squad. Originally signed by Green Bay on July 7, 2019.
 Entered the NFL as an undrafted free agent with the Tampa Bay
- Buccaneers on May 10, 2019.
- Played in 45 games with 30 starts at Ferris State (2015-18) and posted 121 receptions for 2,091 yards (17.3 avg.) and 12 TDs, finishing his career ranked No. 7 in school history in receiving

2020 SEASON: Has appeared in all six games with one start. seeing time on offense and special teams, and has posted three receptions for 26 yards (8.7 avg.) and a TD...At Minnesota (Sept. 13): Made his NFL debut, appearing on one play on

offense and 14 on special teams...Vs. Detroit (Sept. 20): Appeared on 15 plays on offense and 15 on special teams...At New Orleans (Sept. 27): Played four snaps on offense and 15 on special teams...Vs. Atlanta (Oct. 5): With injuries to WRs Davante Adams and Allen Lazard, made his first career start, appearing on 45 snaps on offense. Postablibit first career start, Davante Adams and Allen Lazard, made his first career start, appearing on 45 snsps on offense. Posted his first career reception with just under a minute remaining in the first half, hauling in a short pass from QB Aaron Rodgers on fourth-and-and then taking it down the left sideline for a 20-yard gain to the Atlanta 8, setting up a TE Robert Tonyan TD catch on the next play to give Green Bay a 20-3 lead at the half...At Tampa Bay (Dct. 18): Played 32 snaps on offense and nine on special teams...At Houston (Oct. 25): Played 10 snaps on offense and caught two passes for 6 yards (3.0 avg.), highlighted by his first career TD catch, a 1-yarder from QB Aaron Rodgers with 14 seconds remaining in the first half seconds remaining in the first half.

| MAL | MALIK TAYLOR'S NFL REGULAR SEASON RUSHING/RECEIVING STATISTICS | | | | | | | | | | | | | | |
|-------|--|----|----|-----|------|------|----|----|-----|------|------|----|----|--|--|
| | RECEIVING RUSHING | | | | | | | | | | | | | | |
| DATE | TEAM | GP | GS | NO. | YDS. | AVG. | LG | TD | NO. | YDS. | AVG. | LG | TD | | |
| 2020 | Packers | 6 | 1 | 3 | 26 | 8.7 | 20 | 1 | 0 | 0 | 0.0 | 0 | 0 | | |
| NFL T | OTALS | 6 | 1 | 3 | 26 | 8.7 | 20 | 1 | 0 | 0 | 0.0 | 0 | 0 | | |

SINGLE-GAME HIGHS: RUSHING/RECEIVING

Receptions

2 at Houston Texans, Oct 25, 2020 1 vs. Atlanta Falcons, Oct 05, 2020

Receiving Yards Longest Receptions 20 vs. Atlanta Falcons, Oct 05, 2020 6 at Houston Texans, Oct 25, 2020 20 vs. Atlanta Falcons, Oct 05, 2020 5 at Houston Texans. Oct 25, 2020

Receiving TDs All-purpose yards

Most The

1 at Houston Texans, Oct 25, 2020 20 vs. Atlanta Falcons, Oct 05, 2020 6 at Houston Texans, Oct 25, 2020 1 at Houston Texans, Oct 25, 2020

2020 GAME-BY-GAME REGULAR SEASON STATISTICS (PACKERS)

| | | | | RECEIVING | | | | | RUSHING | | | | | |
|--------|---------------|-----|-----|-----------|------|----|----|-----|---------|------|----|----|-----|-------|
| DATE | OPPONENT | P/S | NO. | YDS. | AVG. | LG | TD | NO. | YDS. | AVG. | LG | TD | W/L | SCORE |
| 09/13 | at Vikings | Р | 0 | 0 | 0.0 | 0 | 0 | 0 | 0 | 0.0 | 0 | 0 | W | 43-34 |
| 09/20 | Lions | Р | 0 | 0 | 0.0 | 0 | 0 | 0 | 0 | 0.0 | 0 | 0 | W | 42-21 |
| 09/27 | at Saints | Р | 0 | 0 | 0.0 | 0 | 0 | 0 | 0 | 0.0 | 0 | 0 | W | 37-30 |
| 10/05 | Falcons | S | 1 | 20 | 20.0 | 20 | 0 | 0 | 0 | 0.0 | 0 | 0 | W | 30-16 |
| 10/18 | at Buccaneers | Р | 0 | 0 | 0.0 | 0 | 0 | 0 | 0 | 0.0 | 0 | 0 | L | 10-38 |
| 10/25 | at Texans | Р | 2 | 6 | 3.0 | 5 | 1 | 0 | 0 | 0.0 | 0 | 0 | W | 35-20 |
| 2020 T | OTALS | 6-1 | 3 | 26 | 8.7 | 20 | 1 | 0 | 0 | 0.0 | 0 | 0 | 5-1 | |

| | | | | KICKOFF | RETURI | VS | | PUNT RETURNS | | | | | | | |
|--------|---------------|-----|-----|---------|--------|----|----|--------------|----|-----|-----|----|----|-----|-------|
| DATE | OPPONENT | P/S | RET | YDS | AVG | LG | TD | NO | FC | YDS | AVG | LG | TD | W/L | SCORE |
| 09/13 | at Vikings | Р | 0 | 0 | 0.0 | 0 | 0 | 0 | 0 | 0 | 0.0 | 0 | 0 | W | 43-34 |
| 09/20 | Lions | Р | 0 | 0 | 0.0 | 0 | 0 | 0 | 0 | 0 | 0.0 | 0 | 0 | W | 42-21 |
| 09/27 | at Saints | Р | 0 | 0 | 0.0 | 0 | 0 | 0 | 0 | 0 | 0.0 | 0 | 0 | W | 37-30 |
| 10/05 | Falcons | S | 0 | 0 | 0.0 | 0 | 0 | 0 | 0 | 0 | 0.0 | 0 | 0 | W | 30-16 |
| 10/18 | at Buccaneers | Р | 0 | 0 | 0.0 | 0 | 0 | 0 | 0 | 0 | 0.0 | 0 | 0 | L | 10-38 |
| 10/25 | at Texans | Р | 0 | 0 | 0.0 | 0 | 0 | 0 | 0 | 0 | 0.0 | 0 | 0 | W | 35-20 |
| 2020 T | OTALS | 6-1 | 0 | 0 | 0.0 | 0 | 0 | 0 | 0 | 0 | 0.0 | 0 | 0 | 5-1 | |

Ht: 6-5 | Wt: 237 | Born: April 30, 1994 | NFL Games Played/Started: 33/7 | Acquired: FA-17

AT A GLANCE ...

- » Appeared in 11 games with one start in 2019 and posted 10 receptions for 100 yards (10.0 avg.) and a TD.
- Caught a 54-yard TD pass from QB Aaron Rodgers at Seattle in 2018, becoming the first Packer to post a TD catch of 50-plus yards on his first career reception since WR Jessie Clark (75-yard TD catch) vs. Tampa Bay on Oct. 2, 1983.
- » Joined the Packers in December 2017 and spent the final four weeks that season on Green Bay's practice squad. Originally entered the NFL with the Detroit Lions in May 2017 as an undrafted free agent
- Played WR for his final three seasons at Indiana State, where he finished as the school's leader in career TD receptions (20), singleseason TD receptions (10, 2016) and most consecutive games with a reception (21, 2015-16)
- » Earned second-team All-Missouri Valley Football Conference honors as a senior in 2016 after leading the team in receptions (56), receiving yards (699) and receiving TDs (10).

2020 SEASON: Has played in all six games with five starts and has posted 18 receptions for 230 yards (12.8 avg.) and a teamhigh five TDs...Is tied for No. 5 in the league and tied for No. 1 among tight ends in TD catches...Became the first Green Bay TE in the Super Bowl era (since 1966) to have five receiving TDs in the first four games of the season...At Minnesota (Sept. 13): Played 48 snaps on offense and 10 on special teams, helping clear holes for the Packers to rush for 158 yards on 32 carries (4.9 avg.)...Vs. Detroit (Sept. 20): Started and played 44 snaps,

posting two receptions for 25 yards (12.5 avg.), highlighted by an 11-yard TD reception with 14 seconds remaining in the first half. Also helped the Packers rack up 259 rushing yards on 35 carries (7.4 avg.), the top yardage total for Green Bay since Dec. 28, 2003, vs. Denver (262 yards on 34 carries)... At New Orleans (Sept. 27): Started and played 39 snaps, posting a career-high five receptions for 50 yards (10.0 avg.) and a TD, his second straight game with a TD catch. His TD catch came with just over two minutes remaining in the game, a 1-yard grab in the flat that put Green Bay up, 37-27. Registered a career-best four receiving first downs, including catches of 10, 14 and 15 yards...Vs. Atlanta (0ct. 5): Led the team with a career-high 98 receiving vards on gisk catches (16.3 avg.) as he became just the third TE in yards on six catches (16.3 avg.) as he became just the third TE in franchise history to post three receiving TDs in a game (Keith Jackson in 1996, Jermichael Finley in 2011). Registered TD catches of 19, 8 and 21 yards, giving him a TD catch in three straight games as he became the first Green Bay TE to do so since Finley in 2011-12. Became the first undrafted player to have three receiving TDs in a game for the Packers since E Bob Mann on Oct. 14, 1951. Posted three receptions of 20-plus yards (27, on Oct. 14, 1951. Posted three receptions of 2U-plus yards (21, 20), the most by a Green Bay TE since Richard Rodgers had three at Detroit on Dec. 3, 2015...At Tampa Bay (Oct. 18): Started and played 37 snaps, hauling in three passes for 25 yards (8.3 avg)...At Houston (Oct. 25): Started and appeared on 31 snaps, catching two passes for 32 yards (16.0 avg.). Made a diving grab for 31 yards to the Green Bay 48 early in the second

ROBERT TONYAN'S NFL REGULAR SEASON RUSHING/RECEIVING STATISTICS

| | | | | | | RUSHING | | | | | | | |
|-----------------|---------|----|----|-----|------|---------|-----|----|-----|------|------|----|----|
| DATE | TEAM | GP | GS | NO. | YDS. | AVG. | LG | TD | NO. | YDS. | AVG. | LG | TD |
| 2018 | Packers | 16 | 1 | 4 | 77 | 19.3 | 54t | 1 | 0 | 0 | 0.0 | 0 | 0 |
| 2019 | Packers | 11 | 1 | 10 | 100 | 10.0 | 28 | 1 | 0 | 0 | 0.0 | 0 | 0 |
| 2020 | Packers | 6 | 5 | 18 | 230 | 12.8 | 31 | 5 | 0 | 0 | 0.0 | 0 | 0 |
| NFL TOTALS 33 7 | | | | 32 | 407 | 12.7 | 54t | 7 | 0 | 0 | 0.0 | 0 | 0 |

ROBERT TONYAN'S NFL POSTSEASON RUSHING/RECEIVING STATISTICS

| | RECEIVING | | | | | | | | | RUSHING | | | | | | |
|-------|-----------|----|----|-----|------|------|----|----|-----|---------|------|----|----|--|--|--|
| DATE | TEAM | GP | GS | NO. | YDS. | AVG. | LG | TD | NO. | YDS. | AVG. | LG | TD | | | |
| 2019 | Packers | 2 | 0 | 0 | 0 | 0.0 | 0 | 0 | 0 | 0 | 0.0 | 0 | 0 | | | |
| NFL T | OTALS | 2 | 0 | 0 | 0 | 0.0 | 0 | 0 | 0 | 0 | 0.0 | 0 | 0 | | | |

SINGLE-GAME HIGHS: RUSHING/RECEIVING

Receptions 6 vs. Atlanta Falcons, Oct 05, 2020 5 at New Orleans Saints, Sep 27, 2020

Receiving Yards 98 vs. Atlanta Falcons, Oct 05, 2020 54 at Seattle Seahawks, Nov 15, 2018

Longest Receptions 54t at Seattle Seahawks, Nov 15, 2018 31 at Houston Texans, Oct 25, 2020. 3 vs. Atlanta Falcons, Oct 05, 2020 Receiving TDs

1 at New Orleans Saints, Sep 27, 2020

...3 more at 1.

All-purpose yards

Special Teams Tackles Minst TDs

98 vs. Atlanta Falcons, Oct 05, 2020 54 at Seattle Seahawks, Nov 15, 2018 1 at Chicago Bears, Dec 16, 2018 3 vs. Atlanta Falcons, Oct 05, 2020 1 at New Orleans Saints, Sep 27, 2020 3 more at 1

| | | | | REC | EIVING | | | | RUS | HING | | | | |
|--------|---------------|-----|-----|------|--------|----|----|-----|------|------|----|----|-----|-------|
| DATE | OPPONENT | P/S | NO. | YDS. | AVG. | LG | TD | NO. | YDS. | AVG. | LG | TD | W/L | SCORE |
| 09/13 | at Vikings | Р | 0 | 0 | 0.0 | 0 | 0 | 0 | 0 | 0.0 | 0 | 0 | W | 43-34 |
| 09/20 | Lions | S | 2 | 25 | 12.5 | 14 | 1 | 0 | 0 | 0.0 | 0 | 0 | W | 42-21 |
| 09/27 | at Saints | S | 5 | 50 | 10.0 | 16 | 1 | 0 | 0 | 0.0 | 0 | 0 | W | 37-30 |
| 10/05 | Falcons | S | 6 | 98 | 16.3 | 27 | 3 | 0 | 0 | 0.0 | 0 | 0 | W | 30-16 |
| 10/18 | at Buccaneers | S | 3 | 25 | 8.3 | 11 | 0 | 0 | 0 | 0.0 | 0 | 0 | L | 10-38 |
| 10/25 | at Texans | S | 2 | 32 | 16.0 | 31 | 0 | 0 | 0 | 0.0 | 0 | 0 | W | 35-20 |
| 2020 T | OTALS | 6-5 | 18 | 230 | 12.8 | 31 | 5 | 0 | 0 | 0.0 | 0 | 0 | 5-1 | |

Ht; 6-5 | Wt; 310 | Born; October 17, 1991 | NFL Games Played/Started; 60/45 | Acquired; UFA-19 (DEN)

AT A GLANCE ...

- » Has played in 60 games with 45 starts during his career and has started games at four different positions (28 at right guard, eight at left guard, seven at right tackle, two at left tackle).
- » Started a career-high 16 games for Green Bay last season, opening every game at RG in his first season with the Packers. Appeared on 99.8 percent of the offensive snaps, the highest percentage on the team in 2019.
- Appeared in 20 games with 11 starts for Denver from 2016-18, including 16 games played with 11 starts for the Broncos in 2018. Helped block for RB Phillip Lindsay in 2018, who ranked No. 3 in the league in yards per carry (5.40), the third-best average among running backs in franchise history behind only Clinton Portis (5.52 in 2002, 5.49 in 2003).
- Played in 20 games with 14 starts for the Miami Dolphins from 2014-16, including a 2015 campaign that saw him start 12 games
- Was selected by the Dolphins in the third round (No. 67 overall) of the 2014 NFL Draft, the highest-drafted offensive lineman out of North Dakota State.

2020 SEASON: Has started four games, opening three at RT and one at LT... Dressed but did not play in one game and was

inactive for another...Has helped the Packers rank No. 1 in the NFL in giveaways (two), No. 2 in scoring (32.8 ppg) and time of possession (32:58), tied for No. 2 in sacks allowed (eight), No. 4 in total offense (393.7 ypg), No. 10 in rushing offense (132.2 ypg) and No. 9 in yards per carry (4.75)...At Minnesota (Sept. 13): Inactive (knee), snapping a streak of 32 consecutive games played...Vs. Detroit (Sept. 20): Was active, but did not see any action (knee)...At New Orleans (Sept. 27): Made his season debut, opening at RT and playing all 62 snaps. Was part of a line that allowed just one sack on the evening as the Packers became the first team in NFL history to evening as the Packers became the first team in NFL history to score 35-plus points with no turnovers in each of the first three games of the season. Protected QB Aaron Rodgers as he connected on 21 of 32 passes for 283 yards and three TDs for a 124.9 rating...Vs. Atlanta (Oct. 5): Started at RT and played all 63 snaps, helping protect Rodgers as he was sacked just once on the evening and completed 27 of 33 passes for 327 yards and four TDs with no INTs for a 147.5 rating... At Tampa Bay (Oct. 18): Started at RT and played all 63 snaps...At Houston (Oct. 25): Started at LT in place of an injured David Bakhtiari (chest), just his second career start in the NFL at LT (Oct. 9, 2016). Was part of a line that did not allow a sack as Rodgers connected on 23 of 34 passes for 283 yards and four TDs with no INTs (132.4 rating).

| BILL | Y TURNE | R'S NFL I | REGU |
|--------|----------|-----------|------|
| DATE | TEAM | GP | GS |
| 2014 | Dolphins | 2 | 0 |
| 2015 | Dolphins | 13 | 12 |
| 2016 | Dolphins | 5 | 2 |
| 2016 | Broncos | 3 | 0 |
| 2016 | TOTAL | 8 | 2 |
| 2017 | Broncos | 1 | 0 |
| 2018 | Broncos | 16 | 11 |
| 2019 | Packers | 16 | 16 |
| 2020 | Packers | 4 | 4 |
| NFL TO | OTALS | 60 | 45 |

| BILL | Y TURNEI | R'S NFL I | POSTS | SEASON STATISTICS |
|-------|----------|-----------|-------|-------------------|
| DATE | TEAM | GP | GS | |
| 2019 | Packers | 2 | 2 | |
| NFL T | OTALS | 2 | 2 | |

Ht: 6-4 | Wt: 206 | Born: October 10, 1994 | NFL Games Played/Started: 38/24 | Acquired: D5c-18

has posted 242 receiving yards and a TD on 15 catches (16.1 avg.)...Among players with 15-plus receptions, ranks No. 11 in the NFL in yards per catch...Has three receptions of 35-plus

yards on the season, tied for No. 6 in the league...Has 117 yards

receiving on five catches (23.4 avg.) on third down, ranking No. 4

receiving on tive carcines (23.4 avg.) on unito down, ranking wo. 4 in the NFL in yards per reception among players with five-plus third-down catches... At Minnesota (Sept. 13): Played 42 snaps and hauled in four passes for 96 yards (24.0 avg.) and a TD, his fourth career game with 95-plus yards receiving on four or fewer catches, the most in the NFL since 2018. Scored on a 45-yard TD catch with 14 seconds remaining in the first half, beating CB Cameron Dantzler down the right sideline before hauling in the second with the 5 and taking it is for the second. On a third and 5

pass inside the 5 and taking it in for the score. On a third-and-5 late in the third quarter, got behind CB Mike Hughes to make a 39-yard grab to the Minnesota 2...Vs. Detroit (Sept. 20):

Appeared on 46 plays and caught three passes for 64 yards (21.3

Appeared on 46 plays and caught three passes for 64 yards (21.3 avg.), highlighted by a 41-yard grab down the right sideline early in the fourth quarter with CB Jeff Okudah in coverage...At New Orleans (Sept. 27): Started and played 57 snaps, posting a 5-yard reception...Vs. Atlanta (Oct. 5): Started and played 61 of 63 snaps, hauling in four passes for 45 yards (11.3 avg.) with all four of the receptions picking up first downs...At Tampa Bay (Oct. 18): Started and played 53 of 63 snaps, posting three catches for 32 yards (10.7 avg.)...At Houston (Oct. 25): Started and played 51 of 62 snaps, but did not have any receptions.

AT A GLANCE ...

- » First name is pronounced mar-KWEZ.
- Has averaged 16.1 yards per catch since entering the league in 2018, No. 7 in the NFL over that span among players with 75-plus

Has 11 receptions of 40-plus yards since 2018, which ranks tied for No. 4 in the NFL over that span.

- » Is one of only four players in franchise history (WRs Billy Howton, Boyd Dowler and James Lofton) to register 25-plus receptions and an average of 15-plus yards per catch in both of his first two NFL
- » Caught 26 passes for 452 yards and two TDs last season, an average of 17.4 yards per catch that ranked No. 8 in the NFL (min. 25 rec.
- » Posted 38 catches for 581 yards and two TDs in 2018, an average of 15.3 yards per catch that was the top mark posted by a Green Bay rookie (min. 25 rec.) since Lofton (17.8 in 1978)
- » Registered two 100-yard receiving games in 2018, tied for No. 2 in
- franchise history among rookies behind only Howton (six in 1952).

 » Posted an average of 17.3 yards per catch on his 75 career receptions at South Florida, the top mark in school history (min. 70 receptions).

2020 SEASON: Has played in all six games with four starts and

REGULAR SEASON COMPARISON: RECEIVING - MINNESOTA VIKINGS

| DATE OPP | W/L/T GP/GS | REC | YDS. | AVG. | TD | LG | TGTS | YAC |
|--------------------|-------------|-----|------|------|----|-----|------|-----|
| 9/16/18 GB vs. MIN | T P | 1 | 3 | 3.0 | 0 | 3 | 1 | 0 |
| 11/25/18 GB @ MIN | L S | 1 | 3 | 3.0 | 0 | 3 | 2 | 0 |
| 9/15/19 GB vs. MIN | W S | 3 | 19 | 6.3 | 0 | 14 | 5 | 8 |
| 12/23/19 GB @ MIN | W P | 1 | 6 | 6.0 | 0 | 6 | 1 | 5 |
| 9/13/20 GB @ MIN | W P | 4 | 96 | 24.0 | 1 | 45t | 6 | 22 |
| TOTALS | 3/1/1 5/2 | 10 | 127 | 12.7 | 1 | 45T | 15 | 35 |

MARQUEZ VALDES-SCANTLING'S NFL REGULAR SEASON RUSHING/RECEIVING STATISTICS

| | | | | | REC | EIVING | | | | RU | SHING | | |
|--------|------------------|----|----|-----|-------|--------|-----|-----|------|------|-------|----|---|
| DATE | TEAM | GP | GS | NO. | YDS. | AVG. | LG | NO. | YDS. | AVG. | LG | TD | |
| 2018 | Packers | 16 | 10 | 38 | 581 | 15.3 | 60 | 2 | 2 | 29 | 14.5 | 21 | 0 |
| 2019 | Packers | 16 | 10 | 26 | 452 | 17.4 | 74t | 2 | 2 | 9 | 4.5 | 9 | 0 |
| 2020 | Packers | 6 | 4 | 15 | 242 | 16.1 | 45t | 1 | 1 | 9 | 9.0 | 9 | 0 |
| NFL TO | NFL TOTALS 38 24 | | | 79 | 1,275 | 16.1 | 74t | 5 | 5 | 47 | 9.4 | 21 | 0 |

MARQUEZ VALDES-SCANTLING'S NFL POSTSEASON RUSHING/RECEIVING STATISTICS

| | | | | | REC | EIVING | | | | RUS | SHING | | |
|-------|----------------|----|-----|------|------|--------|----|---|-----|-----|-------|---|---|
| DATE | TEAM | GP | NO. | YDS. | AVG. | LG | TD | | | | | | |
| 2019 | Packers | 2 | 0 | 1 | 8 | 8.0 | 0 | 0 | 0.0 | 0 | 0 | | |
| NFL T | NFL TOTALS 2 0 | | | 1 | 8 | 8.0 | 8 | 0 | 0 | 0 | 0.0 | 0 | 0 |

SINGLE-GAME HIGHS: RUSHING/RECEIVING

2 vs. Arizona Cardinals, Dec 02, 2018 **Rush Attempts** 1 at Houston Texans, Oct 25, 2020

...2 more at 1. Rushing Yards 29 vs. Arizona Cardinals, Dec 02, 2018

9 at Houston Texans. Oct 25, 2020 ...1 more at 9.

21 vs. Arizona Cardinals, Dec 02, 2018 Longest Runs 9 at Houston Texans, Oct 25, 2020

...1 more at 9. 7 at Detroit Lions, Oct 07, 2018 6 vs. Denver Broncos, Sep 22, 2019 Receptions

1 more at 6

Receiving Yards

133 vs. Oakland Raiders, Oct 20, 2019 103 vs. San Francisco 49ers. Oct 15, 2018 Longest Receptions 74t vs. Oakland Raiders, Oct 20, 2019

60 vs. San Francisco 49ers, Oct 15, 2018 Receiving TDs 1 at Minnesota Vikings, Sep 13, 2020

1 vs. Oakland Raiders, Oct 20, 2019

...3 more at 1.

All-purpose yards

Kickoff Returns Kickoff Return Yards Longest Kickoff Return Special Teams Tackles Miscellaneous Tackles Most TDs

133 vs. Oakland Raiders, Oct 20, 2019 103 vs. San Francisco 49ers, Oct 15, 2018 1 vs. Chicago Bears, Sep 09, 2018 21 vs. Chicago Bears, Sep 09, 2018 21 vs. Chicago Bears, Sep 09, 2018 2 at Washington, Sep 23, 2018 1 vs. Detroit Lions, Oct 14, 2019 1 at Minnesota Vikings, Sep 13, 2020 1 vs. Oakland Raiders, Oct 20, 2019

...3 more at 1.

100-YARD RECEIVING GAMES (3): REGULAR SEASON

| DATE | TEAM | NO. | YDS. | AVG. | LG | TD |
|----------|-------------|-----|------|------|-----|----|
| 10/15/18 | 49ERS | 3 | 103 | 34.3 | 60 | 0 |
| 11/04/18 | at Patriots | 3 | 101 | 33.7 | 51 | 0 |
| 10/20/19 | RAIDERS | 2 | 133 | 66.5 | 74t | 1 |

2020 GAME-BY-GAME REGULAR SEASON STATISTICS (PACKERS)

| | | | | REC | EIVING | | | RUS | SHING | | | | | |
|--------|---------------|-----|-----|------|--------|-----|----|-----|-------|------|----|----|-----|-------|
| DATE | OPPONENT | P/S | NO. | YDS. | AVG. | LG | TD | NO. | YDS. | AVG. | LG | TD | W/L | SCORE |
| 09/13 | at Vikings | Р | 4 | 96 | 24.0 | 45t | 1 | 0 | 0 | 0.0 | 0 | 0 | W | 43-34 |
| 09/20 | Lions | Р | 3 | 64 | 21.3 | 41 | 0 | 0 | 0 | 0.0 | 0 | 0 | W | 42-21 |
| 09/27 | at Saints | S | 1 | 5 | 5.0 | 5 | 0 | 0 | 0 | 0.0 | 0 | 0 | W | 37-30 |
| 10/05 | Falcons | S | 4 | 45 | 11.3 | 17 | 0 | 0 | 0 | 0.0 | 0 | 0 | W | 30-16 |
| 10/18 | at Buccaneers | S | 3 | 32 | 10.7 | 15 | 0 | 0 | 0 | 0.0 | 0 | 0 | L | 10-38 |
| 10/25 | at Texans | S | 0 | 0 | 0.0 | 0 | 0 | 1 | 9 | 9.0 | 9 | 0 | W | 35-20 |
| 2020 T | OTALS | 6-4 | 15 | 242 | 16.1 | 45t | 1 | 1 | 9 | 9.0 | 9 | 0 | 5-1 | |

| | | | | | | | | - (| | -, | | | | | |
|--------|---------------|-----|-----|---------|--------|----|----|-----|----|---------|------|----|----|-----|-------|
| | | | | KICKOFF | RETURI | NS | | | P | UNT RET | URNS | | | | |
| DATE | OPPONENT | P/S | RET | YDS | AVG | LG | TD | NO | FC | YDS | AVG | LG | TD | W/L | SCORE |
| 09/13 | at Vikings | Р | 0 | 0 | 0.0 | 0 | 0 | 0 | 0 | 0 | 0.0 | 0 | 0 | W | 43-34 |
| 09/20 | Lions | Р | 0 | 0 | 0.0 | 0 | 0 | 0 | 0 | 0 | 0.0 | 0 | 0 | W | 42-21 |
| 09/27 | at Saints | S | 0 | 0 | 0.0 | 0 | 0 | 0 | 0 | 0 | 0.0 | 0 | 0 | W | 37-30 |
| 10/05 | Falcons | S | 0 | 0 | 0.0 | 0 | 0 | 0 | 0 | 0 | 0.0 | 0 | 0 | W | 30-16 |
| 10/18 | at Buccaneers | S | 0 | 0 | 0.0 | 0 | 0 | 0 | 0 | 0 | 0.0 | 0 | 0 | L | 10-38 |
| 10/25 | at Texans | S | 0 | 0 | 0.0 | 0 | 0 | 0 | 0 | 0 | 0.0 | 0 | 0 | W | 35-20 |
| 2020 T | OTALS | 6-4 | 0 | 0 | 0.0 | 0 | 0 | 0 | 0 | 0 | 0.0 | 0 | 0 | 5-1 | |

Ht: 6-6 | Wt: 315 | Born: October 21, 1989 | NFL Games Played/Started: 108/89 | Acquired: FA-20

AT A GLANCE ...

- » Was signed by the Green Bay Packers as a free agent on March 17,
- Appeared in 102 games with 87 starts during his first seven years in the NFL, playing for the Baltimore Ravens for four seasons (2013-16) and the Detroit Lions for three seasons (2017-19).
- Started all 40 games he appeared in at right tackle for the Lions over the last three seasons
- During his three seasons (2014-16) as a starter with the Ravens, helped Baltimore rank No. 3 in the league over that span in sacks allowed (76)
- Entered the league as a fifth-round pick (No. 168 overall) with the Ravens in 2013.
- A native of West Allis, Wis., he appeared in 51 games with 37 starts at the University of Wisconsin, where he earned first-team All-Big Ten recognition and second-team All-America honors as a senior in
- In his three seasons as a starter for the Badgers (2010-12), was a part of offenses that ranked in the top 15 in the nation in rushing all three years and in the top 10 in scoring in two of three seasons (2010-11).

2020 SEASON: Has appeared in all six games with two starts at RT...At Minnesota (Sept. 13): Played the final 46 snaps of the game at RT, taking over for Elgton Jenkins in the second quarter

after Jenkins moved back to LG in place of an injured Lucas Patrick (shoulder). Helped the Packers register their first zero-sack game against the Vikings since Oct. 24, 2010, and their first sack game against the Vikings since Uct. 24, 2010, and their Irist game in franchise history with 40-plus points, 500-plus yards, 30-plus first downs and no turnovers. Blocked for QB Aaron Rodgers as he connected on 32 of 44 passes for 364 yards and four TDs with no INTs for a 127.5 rating... Vs. Detroit (Sept. 20): Made his first start in a Green Bay uniform, opening at RT and appearing on all 73 snaps. Helped clear holes for RB Aaron Jones' career-high 168 rushing yards and two TDs on 18 carries (9.3 avg.) as Jones finished with a career-best 236 yards from avg.) as Jones finished with a career-best 236 yards from scrimmage, the third most in a game in franchise history. Part of an offense that racked up 259 yards rushing on 35 attempts (7.4 avg.), the top yardage total by Green Bay since Dec. 28, 2003, vs. Denver (262 yards on 34 carries). Also was part of a line that allowed just one sack of Rodgers on the afternoon...Alt New Orleans (Sept. 27): Appeared on seven plays on special teams...Vs. Atlanta (Oct. 5): Played seven snaps on offense as an extra lineman and aneaged on five plays on special teams. teanis... Vs. Ariania (Uct. 9). Frayeti seveni snaps on intense as an extra lineman and appeared on five plays on special teams... At Tampa Bay (Oct. 18): Took over at LT for David Bakhtiari (chest) on the second offensive play from scrimmage in the second half and played the final 23 snaps of the game... At Houston (Oct. 25): Started at RT with Billy Turner moving to LT in place of an injured Bakhtiari (chest). Was part of a line that did not allow a sack as Rodgers connected on 23 of 34 passes for 283 varis and four TDs with no INTS (132 4 ratios). 283 yards and four TDs with no INTs (132.4 rating).

| RICK | WAGNE | R'S NFL | REGU | AR SEASON STATISTICS | s |
|--------|---------|---------|------|----------------------|---|
| DATE | TEAM | GP | GS | | |
| 2013 | Ravens | 16 | 2 | | |
| 2014 | Ravens | 15 | 15 | | |
| 2015 | Ravens | 16 | 16 | | |
| 2016 | Ravens | 15 | 14 | | |
| 2017 | Lions | 13 | 13 | | |
| 2018 | Lions | 15 | 15 | | |
| 2019 | Lions | 12 | 12 | | |
| 2020 | Packers | 6 | 2 | | |
| NFL TO | OTALS | 108 | 89 | | |

Ht: 6-0 | Wt: 213 | Born: April 3, 1995 | NFL Games Played/Started: 52/19 | Acquired: D4b-17

AT A GLANCE ...

- » Is the only player in team history to register 400-plus rushing yards and 200-plus receiving yards in each of his first three seasons in the NFL (2017-19).
- » Was tied for No. 2 in the NFL among running backs with five receiving TDs last season, tied for the second most in team history in a season among RBs behind only Johnny (Blood) McNally (10 in 1931)
- » Posted a TD reception in four consecutive games in 2019 (Weeks 6-9), tying Ahman Green for the longest single-season streak by a Green Bay RB in team history.
- » Rushed for a team-high 556 yards in 2017, the fourth most by a Green Bay rookie in team history, and four TDs on 153 carries (3.6 avg.).
- » After moving into the starting lineup in Week 11 as a rookie, posted 672 yards from scrimmage over that span (No. 11 in the NFL) and 455 rushing yards (No. 10). Registered 100-plus yards from scrimmage in four of the final six games.
- » Finished his career at Brigham Young as the school's all-time leader in rushing yards (3,901), rushing attempts (726) and 100yard rushing games (16).

2020 SEASON: Has played in all six games with two starts and has rushed for 219 yards on 52 carries (4.2 avg.) and a TD with 17 receptions for 156 yards (9.2 avg.)...Has posted two tackles

on special teams...At Minnesota (Sept. 13): Rushed for 21 yards on seven carries (3.0 avg.) and added four receptions for 21 yards (5.3 avg.). Caught a swing pass from QB Aaron Rodgers early in the first quarter, making LB Eric Wilson miss in the flat before taking it for a 15-yard gain...Vs. Detroit (Sept. 20): Posted 63 rushing yards on just eight carries (7.9 avg.), the most rushing yards by a Green Bay RB on eight or fewer carries since DeShawn Wynn (7-106, vs. Detroit in 2008). Had a season-long 18-yard run early in the third quarter...At New Orleans (Sept. 27): Rushed for 14 yards on six carries (2.3 avg.) and had a 3-yard reception...Vs. Atlanta (Oct. 5): Started as the Packers opened up with two RBs and led the team with a career-high eight receptions for a career-best 95 yards (11.9 avg.). Registered 77 receiving yards in the first half alone, the most in a half by Green Bay RB since Eddie Lacy posted 85 yards at New Orleans on Oct. 26, 2014. Became the first Packers RB to post eight-plus catches and 95-plus receiving yards in a game since Dorsey Levens (10-99) vs. Detroit on Nov. 21, 1999. Had a season-long 29-yard grab down the right sideline midway through the first quarter...At Tampa Bay (Oct. 18): Led the team with 34 rushing yards on four carries (8.5 avg.), including a season-long 25-yard run in the first quarter...At Houston (Oct. 25): Started in place of an injured Aaron Jones (calf) and paced the team with 77 rushing yards of 30 avg.) for a season-high 114 yards from scrimmage. Scored his first TD of the season on a 1-yard run up the middle with 3:40 remaining to extend Green Bay's lead to 35-13.

REGULAR SEASON COMPARISON: RECEIVING - MINNESOTA VIKINGS

| DATE OPP | W/L/T GP/GS | REC | YDS. | AVG. | TD | LG | TGTS | YAC |
|---------------------|-------------|-----|------|------|----|-----|------|-----|
| 12/23/17 GB vs. MIN | L S | 0 | 0 | 0 | 0 | 0 | 3 | 0 |
| 9/16/18 GB vs. MIN | T S | 3 | 12 | 4.0 | 0 | 7 | 4 | 17 |
| 9/15/19 GB vs. MIN | W P | 3 | 13 | 4.3 | 1 | 15t | 4 | 23 |
| 12/23/19 GB @ MIN | W P | 2 | 19 | 9.5 | 0 | 11 | 2 | 20 |
| 9/13/20 GB @ MIN | W P | 4 | 21 | 5.3 | 0 | 15 | 4 | 27 |
| TOTALS | 3/1/1 5/2 | 12 | 65 | 5.4 | 1 | 15 | 17 | 87 |

| JAM | JAMAAL WILLIAMS' NFL REGULAR SEASON RUSHING/RECEIVING STATISTICS | | | | | | | | | | | | | | |
|--------|--|----|----|-----|--------|------|----|----|-----|------|------|-----|----|--|--|
| | | | | REC | EIVING | | | | | | | | | | |
| DATE | TEAM | GP | GS | NO. | YDS. | AVG. | LG | TD | NO. | YDS. | AVG. | LG | TD | | |
| 2017 | Packers | 16 | 7 | 153 | 556 | 3.6 | 25 | 4 | 25 | 262 | 10.5 | 54t | 2 | | |
| 2018 | Packers | 16 | 8 | 121 | 464 | 3.8 | 20 | 3 | 27 | 210 | 7.8 | 26 | 0 | | |
| 2019 | Packers | 14 | 2 | 107 | 460 | 4.3 | 45 | 1 | 39 | 253 | 6.5 | 17 | 5 | | |
| 2020 | Packers | 6 | 2 | 52 | 219 | 4.2 | 25 | 1 | 17 | 156 | 9.2 | 29 | 0 | | |
| NFL TO | OTALS | 52 | 19 | 433 | 1,699 | 3.9 | 45 | 9 | 108 | 881 | 8.2 | 54t | 7 | | |

JAMAAL WILLIAMS' NFL POSTSEASON RUSHING/RECEIVING STATISTICS DATE TEAM GP GS NO. YDS AVG I G NO YDS AVG LG TD 2 0 4 9 23 0 10 3.3 9 0 2019 **Packers** 4 3 2 0 9 0 9 NFL TOTALS 4 2.3 4 3 10 3.3 0

SINGLE-GAME HIGHS: RUSHING/RECEIVING

22 at Detroit Lions, Dec 31, 2017 **Rush Attempts**

21 vs. Tampa Bay Buccaneers, Dec 03, 2017 .1 more at 21.

Rushing Yards 113 vs. Tampa Bay Buccaneers, Dec 03, 2017

104 vs. Detroit Lions. Oct 14, 2019 Longest Runs 45 vs. Detroit Lions, Oct 14, 2019 25 at Tampa Bay Buccaneers, Oct 18, 2020

...1 more at 25.

Rushing TDs 1 at Houston Texans, Oct 25, 2020

1 at Kansas City Chiefs, Oct 27, 2019 ...7 more at 1.

Receptions 8 vs. Atlanta Falcons. Oct 05, 2020 7 at San Francisco 49ers, Nov 24, 2019 .1 more at 7.

Receiving Yards 95 vs. Atlanta Falcons, Oct 05, 2020 69 at Cleveland Browns, Dec 10, 2017

..1 more at 69.

Longest Receptions 54t at Pittsburgh Steelers, Nov 26, 2017 30t at Cleveland Browns, Dec 10, 2017

Receiving TDs 1 at Los Angeles Chargers, Nov 03, 2019 1 at Kansas City Chiefs, Oct 27, 2019

...5 more at 1.

All-purpose yards

Longest Kickoff Return

Special Teams Tackles

145 vs. Detroit Lions. Oct 14, 2019 3 vs. Arizona Cardinals, Dec 02, 2018 Kickoff Returns 1 vs. Detroit Lions, Oct 14, 2019

..1 more at 1.

Kickoff Return Yards 72 vs. Arizona Cardinals, Dec 02, 2018

23 at Minnesota Vikings, Nov 25, 2018 30 vs. Arizona Cardinals, Dec 02, 2018 23 at Minnesota Vikings, Nov 25, 2018

156 at New York Jets, Dec 23, 2018

2 at Tampa Bay Buccaneers, Oct 18, 2020 1 vs. Chicago Bears, Dec 15, 2019 6 more at 1

1 at Carolina Panthers, Dec 17, 2017 Miscellaneous Tackles 2 at Kansas City Chiefs, Oct 27, 2019 2 at Cleveland Browns, Dec 10, 2017 Most TDs

...1 more at 2.

100-YARD RUSHING GAMES (2): REGULAR SEASON

| DATE | TEAM | ATT. | YDS. | AVG. | LG | TD |
|----------|------------|------|------|------|----|----|
| 12/03/17 | BUCCANEERS | 21 | 113 | 5.4 | 25 | 1 |
| 10/14/19 | LIONS | 14 | 104 | 7.4 | 45 | 0 |

2020 CAME BY CAME BECLUAD SEASON STATISTICS (BACKEDS)

| 2020 | OAIVIL-DI-O | | LOOLA | CLAC | JOIN 0 1 | A 1 10 1 | 100 | (FAORL | -110, | | | | | |
|--------|----------------|-----|-------|------|----------|----------|-----|--------|-------|--------|----|----|-----|-------|
| | | | | RUS | SHING | | | | REC | EIVING | | | | |
| DATE | OPPONENT | P/S | NO. | YDS. | AVG. | LG | TD | NO. | YDS. | AVG. | LG | TD | W/L | SCORE |
| 09/13 | at Vikings | Р | 7 | 21 | 3.0 | 5 | 0 | 4 | 21 | 5.3 | 15 | 0 | W | 43-34 |
| 09/20 | Lions | Р | 8 | 63 | 7.9 | 18 | 0 | 0 | 0 | 0.0 | 0 | 0 | W | 42-21 |
| 09/27 | at Saints | Р | 6 | 14 | 2.3 | 6 | 0 | 1 | 3 | 3.0 | 3 | 0 | W | 37-30 |
| 10/05 | Falcons | S | 8 | 10 | 1.3 | 5 | 0 | 8 | 95 | 11.9 | 29 | 0 | W | 30-16 |
| 10/18 | at Buccaneers | Р | 4 | 34 | 8.5 | 25 | 0 | 0 | 0 | 0.0 | 0 | 0 | L | 10-38 |
| 10/25 | at Texans | S | 19 | 77 | 4.1 | 13 | 1 | 4 | 37 | 9.3 | 17 | 0 | W | 35-20 |
| 2020 T | 020 TOTALS 6-2 | | 52 | 219 | 4.2 | 25 | 1 | 17 | 156 | 9.2 | 29 | 0 | 5-1 | |

2020 CAME BY CAME DECILIAD SEASON STATISTICS (DACKEDS)

| 2020 | GAIVIE-DI-G | WINIT I | LOULA | K SEA | 3014 3 | IAII | 3110 | S (PA | CKEK | 3) | | | | | |
|--------|---------------|---------|-------|---------|--------|------|------|-------|------|---------|------|----|----|-----|-------|
| | | | | KICKOFF | RETURI | NS | | | P | UNT RET | URNS | | | | |
| DATE | OPPONENT | P/S | RET | YDS | AVG | LG | TD | NO | FC | YDS | AVG | LG | TD | W/L | SCORE |
| 09/13 | at Vikings | Р | 0 | 0 | 0.0 | 0 | 0 | 0 | 0 | 0 | 0.0 | 0 | 0 | W | 43-34 |
| 09/20 | Lions | Р | 0 | 0 | 0.0 | 0 | 0 | 0 | 0 | 0 | 0.0 | 0 | 0 | W | 42-21 |
| 09/27 | at Saints | Р | 0 | 0 | 0.0 | 0 | 0 | 0 | 0 | 0 | 0.0 | 0 | 0 | W | 37-30 |
| 10/05 | Falcons | S | 0 | 0 | 0.0 | 0 | 0 | 0 | 0 | 0 | 0.0 | 0 | 0 | W | 30-16 |
| 10/18 | at Buccaneers | Р | 0 | 0 | 0.0 | 0 | 0 | 0 | 0 | 0 | 0.0 | 0 | 0 | L | 10-38 |
| 10/25 | at Texans | S | 0 | 0 | 0.0 | 0 | 0 | 0 | 0 | 0 | 0.0 | 0 | 0 | W | 35-20 |
| 2020 T | OTALS | 6-2 | 0 | 0 | 0.0 | 0 | 0 | 0 | 0 | 0 | 0.0 | 0 | 0 | 5-1 | |

Ht: 6-4 | Wt: 305 | Born: April 15, 1989 | NFL Games Played/Started: 71/23 | Acquired: FA-20

2020 SEASON: Has played in three games, recording three defensed when he tipped a pass from QB Drew Brees late in the tackles (one solo) and a pass defensed...Was elevated from the second quarter...Vs. Atlanta (Oct. 5): Played 11 snaps on practice squad the day before the Week 3-4 contests and then defense and one snap on special teams, making one assisted was signed to the 53-man roster on Oct. 24...At New Orleans (Sept. 27): Saw his first regular-season action since Jan. 1, 2017, appearing on six defensive snaps and recording one pass eight plays on special teams.

defense and one snap on special teams, making one assisted tackle on defense... At Houston (Oct. 25): Made two tackles (one solo) while appearing on six defensive plays. Also appeared on

REGULAR SEASON COMPARISON: DEFENSIVE - MINNESOTA VIKINGS

| | | | | | | | | TACKLES | | | | I | /IISC | |
|-------------------|-----|-------|-----|------|------|------|------|---------|-----|----|-----|----|-------|----|
| DATE OPP | W/L | GP/GS | TOT | SOLO | ASST | SACK | YDS. | INT | TFL | PD | QBH | TD | FF | FR |
| 9/22/13 CLV @ MIN | W | Р | 2 | 1 | 1 | 1.0 | 6 | 0 | 1 | 0 | 1 | 0 | 0 | 0 |
| TOTALS | 1/0 | 1/0 | 2 | 1 | 1 | 1.0 | 6 | 0 | 1 | 0 | 1 | 0 | 0 | 0 |

| BILL | BILLY WINN'S NFL REGULAR SEASON DEFENSIVE STATISTICS | | | | | | | | | | | | | | | | | | | | | | | | | |
|-------|--|----|----|-----|----|----|-----|------|-----|------|-----|----|------|-----|-----|----|----|----|-----|----|---|----|----|----|----|----|
| | | | | | | | TA | CKLE | S | | | IN | TERC | EPT | ION | S | 0. | FU | MB | | | ST | | | MI | SC |
| DATE | TEAM | GP | GS | TK | S | Α | TFL | YDS | SK | YDS | QBH | NO | YDS | LG | TD | PD | FF | FR | YDS | TK | S | Α | FF | FR | S | Α |
| 2012 | Browns | 16 | 10 | 26 | 19 | 7 | 5 | 0 | 1.0 | 6.0 | 5 | 1 | 0 | 0 | 0 | 3 | 0 | 2 | 35 | 0 | 0 | 0 | 0 | 0 | 0 | 0 |
| 2013 | Browns | 11 | 3 | 21 | 18 | 3 | 6 | 21 | 2.0 | 13.0 | 4 | 0 | 0 | 0 | 0 | 0 | 1 | 0 | 0 | 0 | 0 | 0 | 0 | 0 | 0 | 0 |
| 2014 | Browns | 13 | 5 | 31 | 17 | 14 | 4 | 12 | 0.0 | 0.0 | 2 | 1 | 0 | 0 | 0 | 2 | 1 | 0 | 0 | 0 | 0 | 0 | 0 | 0 | 0 | 0 |
| 2015 | Colts | 12 | 3 | 14 | 6 | 8 | 1 | 1 | 0.0 | 0.0 | 1 | 0 | 0 | 0 | 0 | 0 | 0 | 2 | 2 | 0 | 0 | 0 | 0 | 0 | 0 | 0 |
| 2016 | Broncos | 16 | 2 | 19 | 8 | 11 | 1 | 4 | 0.0 | 0.0 | 0 | 0 | 0 | 0 | 0 | 0 | 0 | 1 | 4 | 0 | 0 | 0 | 0 | 0 | 0 | 0 |
| 2020 | Packers | 3 | 0 | 3 | 1 | 2 | 0 | 0 | 0.0 | 0.0 | 0 | 0 | 0 | 0 | 0 | 1 | 0 | 0 | 0 | 0 | 0 | 0 | 0 | 0 | 0 | 0 |
| NFL T | OTALS | 71 | 23 | 114 | 69 | 45 | 17 | 38 | 3.0 | 19.0 | 12 | 2 | 0 | 0 | 0 | 6 | 2 | 5 | 41 | 0 | 0 | 0 | 0 | 0 | 0 | 0 |

SINGLE-GAME HIGHS: DEFENSIVE

Total Tackles 5 vs. New Orleans Saints, Oct 25, 2015

5 at Buffalo Bills, Nov 30, 2014

...2 more at 5.

Sacks 1.0 at Pittsburgh Steelers, Dec 29, 2013 1.0 at Minnesota Vikings, Sep 22, 2013

..1 more at 1.0.

2 vs. Buffalo Bills, Sep 23, 2012 1 at New Orleans Saints, Sep 27, 2020 Passes Defensed

3 more at 1

Forced Fumbles 1 vs. Cincinnati Bengals, Dec 14, 2014

1 vs. Chicago Bears, Dec 15, 2013

Fumble Recoveries 1 at Tampa Bay Buccaneers, Oct 02, 2016 1 at Pittsburgh Steelers, Dec 06, 2015

...3 more at 1.

Tackles For Loss 2 at Baltimore Ravens, Dec 28, 2014 2 at Baltimore Ravens, Sep 27, 2012 1 at Carolina Panthers, Dec 21, 2014 Interceptions

1 vs. Pittsburgh Steelers, Nov 25, 2012

2020 CAME BY CAME BEGIN AD SEASON STATISTICS (BRONCOS/BACKERS)

| 2020 | 2020 CAME-BI-CAME RECOLAR GEAGOR GIATIOTICS (BROROCO) FACRERO) | | | | | | | | | | | | | | | | | | | | | | | | |
|----------------|--|-----|---------|-----|-----|-----|-----|-----|-----|---------------|-------|------|-----|-----------------|-------|------|-----|----|-----|----|-----|---|---|-----|-------|
| | | | TACKLES | | | | | | | INTERCEPTIONS | | | | O. FUMB | | | ST | | | | MIS | C | | | |
| DATE | OPPONENT | P/S | TK | S A | SK | YDS | TFL | YDS | QBH | NO | YDS | LG | TD | PD | FF | FR 1 | /DS | TK | S A | FF | FR | S | Α | W/L | SCORE |
| 09/14 | Titans | | | | | | | | | INJU | URED | RE | SEF | RVE | | | | | | | | | | L | 14-16 |
| 09/20 | Lions | | | | | | | | | PR | ACTIO | CE S | QU. | AD _. | | | | | | | | | | W | 42-21 |
| 09/27 | at Saints | Р | 0 | 0 0 | 0.0 | 0.0 | 0 | 0 | 0 | 0 | 0 | 0 | 0 | 1 | 0 | 0 | 0 | 0 | 0 0 | 0 | 0 | 0 | 0 | W | 37-30 |
| 10/05 | Falcons | Р | 1 | 0 1 | 0.0 | 0.0 | 0 | 0 | 0 | 0 | 0 | 0 | 0 | 0 | 0 | 0 | 0 | 0 | 0 0 | 0 | 0 | 0 | 0 | W | 30-16 |
| 10/18 | PRACTICE SQUAD | | | | | | | | | | | | | L | 10-38 | | | | | | | | | | |
| 10/25 | at Texans | Р | 2 | 1 1 | 0.0 | 0.0 | 0 | 0 | 0 | 0 | 0 | 0 | 0 | 0 | 0 | 0 | 0 | 0 | 0 0 | 0 | 0 | 0 | 0 | W | 35-20 |
| 2020 TOTALS 3- | | 3-0 | 3 | 1 2 | 0.0 | 0.0 | 0 | 0 | 0 | 0 | 0 | 0 | 0 | 1 | 0 | 0 | 0 | 0 | 0 0 | 0 | 0 | 0 | 0 | 4-2 | |