WEEKLY MEDIA INFORMATION PACKET GREEN BAY PACKERS AT SAN FRANCISCO 49ERS 7:20 PM CT | THURSDAY, NOVEMBER 5, 2020 | LEVI'S STADIUM



Packers Communications • Lambeau Field Atrium • 1265 Lombardi Avenue • Green Bay, WI 54304 920/569-7500 • 920/569-7201 fax

Jason Wahlers, Sarah Quick, Tom Fanning, Nathan LoCascio

#### VOL. XXII; NO. 11 GREEN BAY (5-2)



AT SAN FRANCISCO (4-4) Thursday, Nov. 5, 7:20 p.m. CST Levi's Stadium



#### PACKERS AND 49ERS FACE OFF ON TNF

The Green Bay Packers will go on the road for a Thursday night matchup with the San Francisco 49ers.

- It is the first-ever Thursday meeting between the teams. It is also the first time the Packers have played at the 49ers in the regular season in back-to-back years since 1973-74.
- This will be the fourth game (including playoffs) for Green Bay at Levi's Stadium (2015, 2019, 2019 NFC Championship).
- Dating back to 1996, Green Bay has an 11-3 mark against San Francisco during the regular season.
- This will be the third of five scheduled prime-time games for the Packers. Green Bay won its first two matchups this season, winning at New Orleans in Week 3 and at home against Atlanta in Week 4.
- The Packers have won 10 of their last 12 regular-season games, including five of their last six on the road.
- After each of the previous four regular-season losses by Green Bay under Head Coach Matt LaFleur, the Packers responded with a victory the next week.
- Dating back to 2019, Green Bay is 6-2 (.750) in night games during the regular season. The Packers are tied for the most wins in night games in the NFL over that span (Sportradar).

### **ON THURSDAYS**

- The Packers have won four of the last six games they have played on a Thursday night.
- In the last five games he has played on a Thursday night, QB Aaron Rodgers has thrown for 12 TDs and one INT with a passer rating of 107.3.
- Rodgers has started 11 Thursday night games in his career and has registered 23 passing TDs, five INTs and a passer rating of 101.8.
- Dating back to 2011, when Rodgers started his first Thursday night game, his passer rating of 101.8 as a starter ranks No. 4 in the NFL (min. 200 pass att.). while his 23 passing TDs rank No. 1 in the league (Sportradar).
- In games played on Thursday, day or night, Rodgers has recorded a passer rating of 100-plus seven times, tied for the most in the NFL (min. 15 pass att.) since 2008 (according to Stathead.com). Green Bay has won six of the seven Thursday games in which Rodgers' passer rating has eclipsed 100.0.
- In eight Thursday night games, WR Davante Adams has registered five receiving TDs, tied for No. 3 in the NFL since 2014 (Sportradar).

#### WITH THE CALL

FOX will broadcast the game to a national audience. Play-by-play man Joe Buck joins analyst Troy Aikman with Erin Andrews and Kristina Pink reporting from the sidelines. The game is also available through Amazon Prime Video with your choice of announcers: Hannah Storm and Andrea Komer or the south amaia

**REGULAR-SEASON WEEK 9** 

Storm and Andrea Kremer, or the scouts amazon feed with Daniel Jeremiah, Bucky Brooks and Joy Taylor.

- Milwaukee's WTMJ (620 AM), airing Green Bay games since November 1929, heads up the Packers Radio Network that is made up of 50 stations in four states. Wayne Larrivee (play-by-play), two-time Packers Pro Bowler Larry McCarren (analyst) and three-time Packers Pro Bowler and two-time All-Pro John Kuhn (sideline) will call the action. McCarren first joined the team's broadcasts in 1995 and enters his 25th season calling Packers games. After originally being paired together in 1999, McCarren and Larrivee enter their 22nd season of broadcasts together. They surpassed Jim Irwin and Max McGee for the most regular-season and postseason games broadcast for the Packers with 313 at the 2018 season opener against Chicago.
- the 2018 season opener against Chicago. The broadcast is also available on Srius Satellite Radio (WTMJ feed), WTMJ.com via desktop computer and on numerous devices through NFL Game Pass.
- Westwood One Sports will air the game on radio across the country. Ryan Radtke (play-by-play) and Rod Woodson (analyst) will call the action with Scott Graham hosting pregame and halftime shows.

<b>REGULAR SEASON</b>			
Date	Opponent	Time (CT)	TV/Att.
Sun., Sept. 13	at Minnesota Vikings	W, 43-34	0
Sun., Sept. 20	DETROIT LIONS	W, 42-21	0
Sun., Sept. 27	at New Orleans Saints	W, 37-30	748
Mon., Oct. 5	ATLANTA FALCONS	W, 30-16	0
Sun., Oct. 11	BYE		
Sun., Oct. 18	at Tampa Bay Buccaneers	L, 10-38	15,540
Sun., Oct. 25	at Houston Texans	W, 35-20	12,618
Sun., Nov. 1	MINNESOTA VIKINGS	L, 22-28	0
Thu., Nov. 5	at San Francisco 49ers	7:20 p.m.	FOX/NFLN
Sun., Nov. 15	JACKSONVILLE JAGUARS	12 p.m.	FOX
Sun., Nov. 22	at Indianapolis Colts	*12 p.m.	FOX
Sun., Nov. 29	CHICAGO BEARS	*7:20 p.m.	NBC
Sun., Dec. 6	PHILADELPHIA EAGLES	*3:25 p.m.	CBS
Sun., Dec. 13	at Detroit Lions	*12 p.m.	FOX
Dec. 19/Dec. 20	CAROLINA PANTHERS	TBD	TBD
Sun., Dec. 27	TENNESSEE TITANS	*7:15 p.m.	NBC
Sun., Jan. 3	at Chicago Bears	*12 p.m.	FOX
*-Start time and broadcast may shift due to NFL flexible scheduling			

#### **NFL POSTSEASON DATES**

Jan. 9-10 AFC and NFC Wild Card Playoffs	
Jan. 16-17 AFC and NFC Divisional Playoffs	
Jan. 24 AFC and NFC Championship Games	
Feb. 7 Super Bowl LV, Raymond James Stadium, Tampa Ba	ay



THE DOPE SHEET

### HEAD COACH MATT LAFLEUR

#### LAFLEUR LEADS THE PACK

Green Bay Packers Head Coach **Matt LaFleur** (la-flew-er) is in his second season and building off the success he guided the team to in Year 1.

Dating back to 2019, the Packers are tied for the thirdbest regular-season record in the NFL:

	Regular-Season
Team	Record (Since 2019)
1. Baltimore	19-4 (.864)
2. Kansas City	19-5 (.783)
3t. Green Bay	18-5 (.783)
3t. New Orleans	18-5 (.783)
5. Seattle	17-6 (.739)

LaFleur led Green Bay to a 17-3 record in his first 20 regular-season games, which tied for No. 2 in NFL history for the most wins by a head coach in his first 20 regular-season games:

Wins in First 20	
Regular-Season Games	
9-90 18	
019-20 17	
47 17	
922-23 17	
26 17	

- LaFleur became the first Packer head coach to start both of his first two seasons 3-0.
- LaFleur joined Phil Bengston (1968-69) as the only head coaches in franchise history to win the season opener in their first two seasons.
- ► LaFleur led the biggest one-year win improvement in franchise history last season:

Seasons	Win Improvement
1. 2018 (6) to 2019 (13	3) +7
2t. 1928 (6) to 1929 (12)	+6
2t. 1958 (1) to 1959 (7)	+6
2t. 1971 (4) to 1972 (10)	+6
2t. 1988 (4) to 1989 (10)	+6

► LaFleur (13-3) finished with the most NFL wins by a Packer head coach in their first season:

	Regular-Season
Head Coach, 1st Season	Record
1. Matt LaFleur, 2019	13-3
2t. Mike Holmgren, 1992	9-7
2t. Mike Sherman, 2000	9-7
4t. Forrest Gregg, 1984	8-8
4t. Mike McCarthy, 2006	8-8
4t. Ray Rhodes, 1999	8-8
7. Vince Lombardi, 1959	7-5

- LaFleur joined Jim Caldwell and Steve Mariucci as the only head coaches with 13-plus wins to go undefeated in their division in their first season.
- ► LaFleur **tied for the third-most wins** by an NFL head coach in their first season:

1. Matt LaFleur, 2019 2t. Mike Holmgren, 1992 2t. Mike Sherman, 2000 4t. Forrest Gregg, 1984	Home Record 7-1 6-2 6-2 5-3
4t. Ray Rhodes, 1999	5-3

LaFleur led Green Bay to seven home wins, the most by a Packers head coach in his first season:

Re	gular-Season
Head Coach, First Season	Record
1t. Jim Caldwell, IND, 2009	14-2
1t. George Seifert, SF, 1989	14-2
3t. Matt LaFleur, GB, 2019	13-3
3t. Jim Harbaugh, SF, 2011	13-3
3t. Steve Mariucci, SF, 1997	13-3

- ► LaFleur became the first coach in franchise history to lead his team to a division title in his first season.
- LaFleur guided Green Bay to a 6-0 record in the NFC North. Dating back to 1967, it was just the second time (6-0 in 2011) that Green Bay had gone undefeated in division games.
- Dating back to 2002 when the NFC North was formed, the Packers are the only team to go undefeated in the division in a single regular season (2019, 2011).
- While LaFleur was the first Packer head coach to lead his team to the postseason in his first year, he was the fourth consecutive head coach to win his first postseason game. The other three head coaches to win their first playoff game led Green Bay to the postseason in their second seasons (Mike McCarthy, Mike Sherman and Mike Holmgren).
- Dating back to 1970, LaFleur joined McCarthy as the only head coaches in franchise history to lead their teams to the NFC Championship Game in their first appearance in the postseason.
- ► LaFleur became the first head coach to reach a conference championship in his first season since Jim Harbaugh led San Francisco to the NFC Championship Game in 2011.
- LaFleur is the first head coach in franchise history to win seven of his first eight NFL games and the first to win his first three road NFL contests.
- LaFleur is the 19th NFL head coach and the first since Jim Harbaugh in 2011 to win at least seven of his first eight games (Elias Sports Bureau).
- He joined Vince Lombardi (3-0) as the only head coaches in franchise history to win their first three NFL games.
- It was the first time since 2015 and just the third time (2011) in the last 12 seasons that Green Bay has started 3-0.
- According to the Elias Sports Bureau, LaFleur joined John Harbaugh (2008) and Don Coryell (1973) as the only head coaches since the merger (1970) to win each of their first two games, both against divisional opponents.
- With a win at Chicago in Week 1 of 2019, LaFleur became the sixth head coach in franchise history to win his first game, joining Curly Lambeau, Vince Lombardi, Phil Bengston, Forrest Gregg and Ray Rhodes. He joins Lombardi as the only Packers head coaches to beat the Bears in their first game.
- LaFleur became only the second coach to make his head-coaching debut in the NFL's primetime kickoff game (since 2002), joining Jim Zorn, who made his debut with Washington in a losing effort against the New York Giants (16-7) in 2008.



Two years after he co-founded the Packers with Curly Lambeau, George Calhoun began writing a piece called The Dope Sheet, which served as the official press release from 1921-24.

#### **ON THE ROAD**

DOPE SH

Green Bay has performed well on the road over the years and this season has been no different.

- The Packers opened with two road wins and had a regular-season road winning streak of five, the team's longest since 2011 and tied for the third-longest since the NFL/AFL merger. It ended in Week 6 as Green Bay suffered its first loss of the season. The Packers responded with a road win over the Houston Texans in Week 7.
- Green Bay has a 3-1 record on the road this season, a .750 winning percentage that is tied for No. 4 in the NFL. Its three road wins are tied for the second most in the league (Kansas City, four).
- The Packers rank No. 5 in the NFL in points per game on the road in 2020 (31.3).
- Green Bay is tied for the league lead in away games with 30-plus points this season:

_	Road Games With
<u>Team</u>	<u>30-Plus Points</u>
1t. Green Bay	3
1t. Baltimore	3
1t. L.A. Rams	3
1t. San Francisco	3
1t. Seattle	3

- The Packers rank No. 6 in the NFL with a touchdowndrive efficiency of 34.1% (percentage of drives that result in a TD) on the road in 2020 (Sportradar).
- Dating back to 2019, the Packers are tied for No. 6 in the NFL in road winning percentage:

<u>Team</u>	Road W-L Record	Pct.
<ol> <li>Kansas City</li> </ol>	11-1	.917
2. Baltimore	10-1	.909
3. San Francisco	o 10-2	.833
4t. New Orleans	9-2	.818
4t. Seattle	9-2	.818
6t. Buffalo	9-3	.750
6t. Green Bay	/ 9-3	.750
8. Tennessee	7-4	.636

- Green Bay was 6-2 (.750) on the road during the 2019 regular season, marking just the fourth time since 1978 (7-1 in 2011 / 6-2 in 2007 and 2004), when the NFL went to a 16-game schedule, that Green Bay won six-plus road games in the regular season (pro-football-reference.com).
- Since 2000, Green Bay is one of only six NFL teams to have a regular-season road record above .500:

<u>Team</u>	W-L Record	Pct.
<ol> <li>New England</li> </ol>	107-56-0	.656
2. Pittsburgh	95-67-1	.586
3. Philadelphia	94-68-1	.580
4. New Orleans	92-71-0	.564
5. Indianapolis	90-74-0	.549
6. Green Bay	86-78-0	.524
7. Denver	79-84-0	.485
8t. Dallas	77-87-0	.470
8t. N.Y. Giants	77-87-0	.470
10. Seattle	76-86-1	.469

#### TAKING CARE OF THE BALL

Green Bay was No. 2 in the NFL in 2019 in giveaways with a franchise-record-tying 13. So far this season, the Packers lead the NFL in fewest giveaways:

Team	Giveaways
1. Green Bay	3
2. Tennessee	4
3t. Kansas City	5
3t. New Orleans	5
5. Detroit	6
6. Four teams	7

- The Packers' three giveaways this year are the fewest in team history through the first seven games of a season (four in 2014 and 2015).
- Green Bay finished 2019 tied for No. 3 in the NFL in turnover differential (+12) and is tied for No. 12 in the league this season (+1).
- The Packers have won the TO margin in four games this season, all victories. The Packers won the turnover margin in nine games during the 2019 regular season (9-0 record), the most in a season for Green Bay since 2015 (10 games) and the first time the Packers have posted a perfect record when winning the TO margin since 2012 (8-0 record).
- The Packers have a league-best five zero-turnover games in 2020. Dating back to 2019, Green Bay is No. 1 in the NFL in zero-turnover games with 14 (New Orleans is No. 2 with 10).
- Green Bay set the franchise record for the most zero-turnover games in a season last year (according to the Elias Sports Bureau):

	Games with
Season 1, 2019	Zero Turnovers
	9
2t. 2016, 2015, 2009	ð

The Packers' interception rate is the second lowest in the NFL this season:

Team	Interception Rate
1. Kansas City	0.34%
2. Green Bay	0.80%
3. Las Vegas	0.85%
4. New Orleans	1.17%
5. Atlanta	1.26%

- In 2019, QB Aaron Rodgers did not throw an interception in eight straight games (Games 7-14) and 277 attempts, the second-longest streak of his career (402 in 2018).
- Rodgers' eight straight games without an INT was the second-longest streak in team history behind his nine-game streak in 2018 and was the longest streak in the NFL last season (min. 15 pass att.); pro-football-reference.com.
- Since 1932, Rodgers ranks No. 1 in the NFL in touchdown/interception ratio, according to Sportradar (min. 1,500 att.):

	D/INT Ratio (Since 1932) GB 4.47 (384/86)
2. Russell Wilson, S	A 3.42 (253/74)
3. Tom Brady, NE	3.05 (559/183)

# THE DOPE SHEET

### **OFFENSE AMONG THE BEST**

The Packers rank near the top of the league in numerous offensive categories. They are one of five teams to average over 30 points per game this season:

<b>Team</b>	Points Per Game
1. Seattle	34.3
2. Tampa Bay	31.7
3. Kansas City	31.6
<b>4. Green Bay</b>	<b>31.3</b>
5. Pittsburgh	30.1
Team	40-Point Games
1t. Green Bay	2
1t. Tennessee	2
3t. Eight teams	1

- Dating back to 1940, Green Bay is tied for the sixth-most 40-plus point games it has recorded in a single season. In 2011, the Packers registered the most with six (profootball-reference.com).
- Green Bay has scored 219 points this season, the fifth most by the Packers through the first seven games of a season since they entered the NFL in 1921 (1942: 241 / 2011: 230 / 1996: 227 / 1961: 222).
- Green Bay ranks in the top 10 in the NFL in total yards per game (394.6, No. 9), yards per play (6.15, No. 6), rushing yards per game (128.9, No. 9), rushing yards per play (4.72, No. 9) and passing yards per game (265.7, No. 9).

<u>Team</u>	30-Point Games
1. Seattle	6
2t. Green Bay	5
2t. Cleveland	5
2t. Kansas City	5

Team1. Green Bay2. Cincinnati3. Las Vegas4. Pittsburgh5. San Francisco	Avg. Time of Possession 32:52 32:41 32:40 32:35 32:26
<u>Team</u>	<u>3rd-Down Pct.</u>
1. Buffalo	51.58%

6. Green Bay	49.41%	
5. New Orleans	49.46%	
3t. Pittsburgh	49.50%	
3t. Kansas City	49.50%	
2. Las Vegas	51.09%	
1. Buttalo	51.58%	

- ► The Packers have given up one sack/zero sacks in six games this year, tied with Kansas City for the **most in the NFL**. In total, Green Bay has allowed nine sacks this season, **tied for the third fewest in the NFL**. The Packers are also in the top 10 in sacks/pass attempt at 3.61 percent, ranking **No. 6 in the league**.
- Green Bay has scored 21 touchdowns on 28 red-zone drives, the fifth-most TDs on red-zone drives in the NFL, and its red-zone drive-TD percentage of 75.0 ranks No. 7 in the league this season.
- ► The Packers rank No. 4 in the NFL in offensive points scored on drives started in the final two minutes of the half and game (35), and are No. 1 in the league with five passing TDs, according to Sportradar.

- The Packers have scored points on their first drive in all seven games this season (four field goals, three TDs), becoming just the third NFL team since 2000 (2007 New England Patriots, 2018 Kansas City Chiefs) to score on their opening drive in each of the first seven games of the season (Sportradar).
- ► The Packers rank No. 1 in the NFL this season with 33 points scored on opening drives.
- Scoring on the opening drive in seven straight games is the longest single-season stretch by Green Bay since since Sportradar started tracking in 2000.
- The Packers' average field position after kickoffs is 27.7 this season, ranking No. 4 in the NFL.

### SOME HISTORY THIS SEASON

The Packers set some all-time marks with their performance so far this season.

- Dating back to 1940, Green Bay (219 and three) joins the 2015 New England Patriots (249 and three) as the only NFL teams with 210-plus points and three or fewer turnovers in the first seven games of a season (stathead. com).
- QB Áaron Rodgers (20/2) joined Tom Brady (27/2 in 2007, 20/1 in 2015) as the only QBs in NFL history to throw 20-plus TD passes with two or fewer INTs in the first seven games of a season.
- WR Davante Adams (43-502-7) joined Sterling Sharpe (50-564-7 in 1993) as the only Packers since 1950 to have 40-plus catches, 500-plus receiving yards and seven-plus receiving TDs in the first seven games of the season.
- Adams is the only player in the league this season to have three games with two-plus TD catches. Since 1950, he joins Billy Howton (1956) and James Jones (2012) as the only Packers to have three games with two-plus TD receptions in the first seven games of the season.
- The Packers started 5-1 for the second consecutive season. It was the first time since 1965-66 that Green Bay has won at least five of its first six games in backto-back seasons. Green Bay joined the Seattle Seahawks (5-1 in 2019 and 2020) as the only teams in the NFL to win at least five of its first six games in each of the last two seasons (Stathead.com).
- Green Bay was the first team in NFL history to score 150plus points with no turnovers in the first four games of a season.
- The Packers scored 152 points in the first four contests, the most in team history through four games since Green Bay joined the NFL in 1921 (previous high was 148 in 2011).
- Green Bay posted four consecutive games with 30-plus points and no turnovers (Weeks 1-4) for just the second time in franchise history (Weeks 14-17 in 2016). According to the Elias Sports Bureau, it tied for the second-longest streak in the NFL since turnovers were first tracked in 1933 (2010 New England Patriots did it in seven straight games).
- This season marked just the second time in franchise history that the Packers opened the season scoring 30-plus points in each of the first four games. The only other time it happened was in 1919 when Green Bay started the 11-game season scoring 30-plus points in nine straight games (53, 61, 54, 87, 76, 33, 85, 53, 46).
- Green Bay joined the 1991 Buffalo Bills (87 points, 1, 119 yards) as the only teams in NFL history to register 85-plus points and 1,000-plus total yards in the first two games of the season (per the Elias Sports Bureau).
- It was the first time since 1919 that the Packers scored 40-plus points in both of their first two games.
- ► The Packers did not turn the ball over in the first four games this season. According to the Elias Sports Bureau, it ties (2014, 2016, 2019) for the most consecutive games without a turnover by the Packers since 1933, the first year turnovers were tracked.
- ► Green Bay was just the fourth team since the merger to not have a turnover in the first four games of a season (1995 Rams / 2013 Titans / 2017 Saints).

### THE DOPE ON THIS WEEK'S OPPONENT:



Packers vs. 49ers:

HE DOPE SHE

Regular season, all-time: 32-28-1 All-time, Postseason: 4-4 All-time, at San Francisco (regular season):

- 10-17-1 (1-1 at Levi's Stadium)
- Streaks: Green Bay is 3-3 in its last six regular-season games vs. San Francisco

Last meeting, regular season:

Nov. 24, 2019, Levi's Stadium, 49ers won, 37-8

#### COACHES CAPSULES

Matt LaFleur: 18-5-0, .783; (1-1 postseason); 2nd NFL season Kyle Shanahan: 27-29, .482 (2-1 postseason); 4th NFL season Head to Head: 0-2 (regular and postseason)

vs. Opponent: LaFleur 0-2 vs. 49ers; Shanahan 2-1 vs. Packers (regular and postseason)

MATT LaFLEUR...In his second season as the Packers' 15th head coach.

- In his 12th season in the NFL, having previously served as an offensive coordinator for two seasons (Los Angeles Rams, 2017; Tennessee Titans, 2018), a quarterbacks coach for six seasons (Washington Redskins, 2010-13; Atlanta Falcons, 2015-16), and an offensive assistant for two seasons (Houston Texans, 2008-09).
- In his first season leading the Packers in 2019, because the first coach in club history to lead the team to the playoffs in his debut season. Also led the largest one-year win improvement in team history (plus-seven wins).
- Became only the fifth coach in NFL history to win 13-plus regularseason games in his first season as a head coach (Jim Caldwell, George Seifert, Jim Harbaugh, Steve Mariucci).
- Guided the Titans' offense in 2018 to a No. 7 league ranking in rushing (126.4 ypg) as Tennessee registered 11 games with 100plus rushing yards, tied for No. 2 in the NFL.
- Helped the Rams lead the league in scoring with an average of 29.9 points per game in 2017, more than doubling their average from 2016 (14.0 ppg).
- Tutored QB Matt Ryan, who led the league in passer rating (117.1) in 2016 on his way to being named NFL Most Valuable Player by *The Associated Press, and* QB Robert Griffin III, who became the first QB in Washington franchise history to win AP Offensive Rookie of the Year in 2012.

KYLE SHANAHAN... In his fourth year as the 49ers' 20th head coach.

- Named Coach of the Year by Sporting News in 2019 after leading the 49ers to a 13-3 regular-season record, the NFC West division title and an appearance in Super Bowl LIV.
- His 2019 offense led the NFL in rushing touchdowns (23), ranked second in points per game (29.9) and rushing yards per game (144.1) and fourth in total offense (381.1 yards per game).
- Possesses 17 seasons of coaching experience at the NFL level, including nine as an offensive coordinator for the Atlanta Falcons (2015-16), Cleveland Browns (2014), Washington Redskins (2010-13) and Houston Texans (2008-09).
- In 2016, helped the Falcons reach Super Bowl LI and guided the Atlanta offense to franchise records in yards per game (415.8), points scored (540), net passing yards per game (295.3) and yards per play (6.7).
- Was named Assistant Coach of the Year in 2016 by both The Associated Press and the Pro Football Writers of America.

#### **THE PACKERS-49ERS SERIES**

- Originally dating back to 1950, the series featured two games per season from 1953-66 with the teams trading dominant stretches. San Francisco won 13 times in a span of 15 games between 1950-58, while the Packers won 10 of 11 games between 1950-64.
- In more recent times, the series has been noted for its postseason clashes. Green Bay defeated San Francisco 27-17 in the 1996 NFC Divisional playoff before going on to win the next two postseason meetings, a 35-14 home victory in the 1996 NFC Divisional playoff en route to the Super Bowl XXXI title, and a 23-10 win at San Francisco in the 1997 NFC Championship game. The two teams met in the playoffs for a fourth straight season in 1998, with the 49ers winning, 30-27.

The clubs faced off in the playoffs in 2012, 2013, and 2019, with San Francisco coming away with wins in all three contests.

#### NOTABLE CONNECTIONS

Packers head coach Matt LaFleur and his brother, 49ers passing game coordinator Mike, worked together in Atlanta for two seasons (2015-16)...Matt LaFleur has also worked with 49ers head coach Kyle Shanahan in Atlanta (2015-16), Washington (2010-13) and Houston (2008-09)...Shanahan's father, Mike Shanahan, was the head coach in Washington when LaFleur was the guarterbacks coach...Packers offensive line coach Adam Stenavich spent two seasons as the 49ers' assistant offensive line coach...49ers offensive assistant Bobby Slowik is a native of Green Bay...Green Bay players with connections to California include: WR Davante Adams (Palo Alto, Fresno State), T David Bakhtiari (San Mateo), LB Krys Barnes (Bakersfield, UCLA), DL Kenny Clark (Rialto, UCLA), RB Tyler Ervin (Colton, San Jose State), CB Kevin King (Oakland), TE Marcedes Lewis (Long Beach, UCLA), QB Jordan Love (Bakersfield), QB Aaron Rodgers (Chico, Butte CC, University of California), WR Equanimeous St. Brown (Anaheim), and RB Jamaal Williams (Fontana)... California natives on the Packers' coaching staff include offensive coordinator Nathaniel Hackett (Fullerton) and defensive line coach Jerry Montgomery (Los Angeles)...Mike LaFleur was an offensive intern in Cleveland in 2014 when Packers defensive coordinator Mike Pettine was the head coach...Pettine coached with 49ers assistant offensive line coach Chris Foerster in Baltimore from 2005-07...Matt LaFleur has worked with a number of 49ers assistant coaches, including special teams coordinator Richard Hightower (Houston, 2008; Washington 2010-13), run game coordinator Mike McDaniel (Houston, 2008; Washington, 2011-13; Atlanta, 2015-16). defensive coordinator Robert Saleh (Central Michigan, 2004; Houston, 2008-09), assistant head coach/tight ends Jon Embree (Washington, 2010), offensive line coach John Benton (Houston, 2008-09), Foerster (Washington, 2010-13), run game specialist/outside linebackers coach Johnny Holland (Houston, 2008-09), Slowik (Washington, 2011-13), offensive assistant Katie Sowers (Atlanta, 2016) and running backs coach Robert Turner Jr. (Washington, 2010-13; Atlanta, 2015-16).. Pettine, Packers special teams coordinator Shawn Mennenga and assistant defensive backs coach Ryan Downard worked with Hightower (2014), McDaniel (2014) and 49ers defensive quality control Brian Fleury (2014-15) in Cleveland...Holland played linebacker for the Packers for seven seasons (1987-93)...Matt LaFleur was on the Houston coaching staff when 49ers inside linebackers coach DeMeco Rvans played linebacker for the Texans...Hackett coached alongside Saleh, Benton, 49ers safeties coach Daniel Bullocks, passing game specialist Mike Rutenberg and assistant defensive line coach Aaron Whitecotton in Jacksonville...Packers tight ends coach Justin Outten was on the Atlanta coaching staff with Matt and Mike LaFleur, McDaniel and Turner Jr. ... Packers inside linebackers coach Kirk Olivadotti was on the Washington staff with Matt and Mike LaFleur, Shanahan, Hightower, Embree and Turner Jr. ... Embree was the head coach at Colorado in 2011-12 when Bakhtiari played for the Buffaloes and he was the position coach for Packers TE Marcedes Lewis at UCLA in 2004-05...Foerster was Packers G/T Billy Turner's offensive line coach when Turner played for the Dolphins early in the 2016 season...Packers outside linebackers coach Mike Smith and 49ers wide receivers coach Wes Welker were teammates at Texas Tech...Packers assistant chief of staff Joe McKillip worked with 49ers administrative assistant to the head coach Nick Kray on the N.C. State football operations staff (2015-16)...Packers S Will Redmond was a third-round draft pick of the 49ers in 2016, spending parts of the 2016-17 seasons with the organization...49ers RB Tevin Coleman, OL Tom Compton and OL Ben Garland played in Atlanta when Matt LaFleur and Outten were on the coaching staff (2015-16)...Packers S Adrian Amos and 49ers K Robbie Gould played together in Chicago in 2015...Packers LB Za'Darius Smith and 49ers FB Kyle Juszczyk played together in Baltimore for two seasons (2015-16)...Matt LaFleur was the quarterbacks coach at Notre Dame when 49ers OL Mike McGlinchey was a freshman for the Fighting Irish...49ers CB K'Waun Williams signed as an undrafted free agent with Cleveland when Pettine was the head coach ... Former college teammates include: Packers LB Randy Ramsey and 49ers LB Dre Greenlaw (Arkansas); Packers DL Montravius Adams and Ford (Auburn); Packers DL Billy Winn and 49ers CB Jamar Taylor (Boise State): Packers RB Jamaal Williams and 49ers LB Fred Warner (BYU); Packers G Lucas Patrick and 49ers OL Laken Tomlinson (Duke); Packers CB Josh Jackson, 49ers QB C.J.Beathard and TE George Kittle (Iowa): Packers WR Equanimeous St. Brown and McGlinchev (Notre Dame); King and 49ers WR Dante Pettis (Washington).

# THE DOPE SHEET (

### **2020 SCHEDULE NOTES**

NFL Regular-Season Rank Offense Defense

at Minnesota Vikings (2-5)	16	29
Detroit Lions (3-4)	22	22t
at New Orleans Saints (5-2)	10	8
Atlanta Falcons (2-6)	6	28
at Tampa Bay Buccaneers (5-2)	14	1
at Houston Texans (1-6)	15	30
at San Francisco 49ers (4-4)	12	6
Jacksonville Jaguars (1-6)	24	31
at Indianapolis Colts (5-2)	17	3
Chicago Bears (5-3)	29	12
Philadelphia Eagles (3-4-1)	26	9
Carolina Panthers (3-5)	19	15
Tennessee Titans (5-2)	5	25

#### A LOOK AT THE SCHEDULE

The Green Bay Packers' 2020 NFL regular-season schedule is highlighted by five prime-time contests (subject to flexible scheduling) on the original schedule for the seventh straight year (2014-20).

- The Packers opened the season at the Minnesota Vikings for the first time in team history, marking the third straight year that Green Bay faced a divisional foe in Week 1, which last happened in 1996-98 when the Packers were in the NFC Central. The previous time the two teams met in Week 1 was in 2008 on Monday Night Football at Lambeau Field.
- ► For the third consecutive year, Green Bay opened the season with two NFC North games as they hosted the Detroit Lions in Week 2. It was the earliest the Lions had visited Green Bay since 2003 (Week 2).
- In Week 3, Green Bay traveled to New Orleans to face the Saints in a Sunday night contest, marking the third straight prime-time meeting at the Saints (2008 on MNF, 2014 on SNF). The winning team had scored 34-plus points in seven of the previous nine matchups and that continued this season as Green Bay won, 37-30.
- The Packers had another night game in Week 4, this time against the Atlanta Falcons, marking the second time in three years (2018) that Green Bay had a MNF contest going into its bye.
- After the third Week 5 bye (1995, 2009) for the Packers, they will play their only set of back-to-back road games, the fewest in a season for Green Bay since 2013 (zero).
- The Packers made their first trip to Tampa since a 20-3 win in 2014 to take on the Buccaneers in Week 6 and then headed to Houston to face the Texans in Week 7. It

was the fifth matchup between the Packers and Texans, with Green Bay improving to 4-1 in the series, including a 3-0 mark in Houston.

- Green Bay returned home and to an NFC North opponent in Week 8 when it hosted the Vikings, marking the first time since 2009 that Minnesota and Green Bay squared off twice by Week 8.
- The Packers face a long trip on a short turnaround, traveling west to take on the San Francisco 49ers on a Thursday night in Week 9. It is the first-ever Thursday meeting between the teams.
- The Packers next take on two AFC South teams, hosting the Jacksonville Jaguars in Week 10 and visiting the Indianapolis Colts in Week 11. The Packers are 4-2 all-time against the Jaguars, including wins in both of the last two matchups (2012 in Green Bay and 2016 in Jacksonville), while Green Bay is looking for its first regular-season win in Indinapolis, having lost the previous four games at the Colts.
- Green Bay will then return to Lambeau Field, finishing the regular season with four of its last six games at home for the first time since 1977.
- The matchup against Chicago in Week 12 on a Sunday night at Lambeau Field marks the 15th consecutive regular season that the Packers and Bears have squared off in primetime. It also will be the third and final home game in November, the most for Green Bay in the month of November since 2014.
- The Packers stay at home to face the Philadelphia Eagles in Week 13. It is the Eagles' first visit to Lambeau Field in the month of December. In the last six meetings in Green Bay, four have been decided by seven points or less.
- In Week 14, Green Bay goes to Detroit to face the Lions. The Packers swept the season series last season for the ninth time in the last 16 years.
- Week 15 brings a game against the Carolina Panthers that will take place on either Saturday or Sunday. The date and time will be determined at least four weeks in advance of the game. Five of the last six matchups between the teams have been decided by eight points or less, including a 24-16 victory by Green Bay last season at Lambeau Field. The Packers have a 5-2 mark at home vs. Carolina, scoring 30-plus points in five of those games.
- Green Bay's last regular-season home game is slated for a Sunday night versus the Tennessee Titans in Week 16, the second-ever prime-time game against the Titans (MNF in 2004). It is one of two prime-time contests in 2020 for Green Bay against teams that played in the conference championship games last season (San Francisco).
- For the fourth time in the last five years, Green Bay will end the regular season on the road, traveling to Chicago to take on the Bears. It is the first time since 2013 that the Packers will close out the regular season at Chicago and marks only the second regular-season meeting between the teams at Soldier Field in the month of January (2004 season).

#### **CONSECUTIVE-SELLOUT STREAK ON PAUSE**

Due to health-and-safety concerns, the Packers made the decision to not have fans at the first three home games of the 2020 season and did not sell tickets, which puts a pause to the franchise's sellout streak at 350 regular-season games (not including replacement games).

- The league's longest-tenured stadium, Lambeau Field is hosting its 64th season of football in 2020. For the victory over Seattle in the Divisional round of the 2019 playoffs, 78,998 Packers fans filled Lambeau Field for the second-highest paid attendance in stadium history (79,704 in the Divisional round of the 2014 playoffs versus Dallas).
- Across American professional sports, only Boston's Fenway Park (1912) and Chicago's Wrigley Field (1914) have longer tenures.

#### **BREAKING DOWN THE ROSTER**

The Packers enter Week 9 of the 2020 season with a 53-man roster that is composed of 24 offensive players, 26 defensive players and three specialists.

- Of the 53 players on Green Bay's roster, 31 of them (58.5 percent) were draft picks of the Packers. Green Bay has seven players that were drafted in the first round, including six that were selected by the Packers.
- Green Bay has 12 players on the roster that began their careers as undrafted free agents.
- Over 40 percent of the players (22 of 53, 41.5 percent) on Green Bay's roster entered the league as a sixthround or seventh-round pick or as an undrafted player.
- Of the 53 players on the roster, 45 of them (84.9 percent) are 28 years old or younger (as of November 5, 2020) and 20 players (37.7 percent) are 24 years old or younger.
- Of the 53 players on the roster, 17 of them (32.1 percent) played collegiately outside of the "Power Five" conferences (ACC, Big 10, Big 12, Pac-12 and SEC).

### **PRONUNCIATION GUIDE**

#### **PLAYERS**

FLATENS	
Montravius Adams	mon-TRAY-vee-us
Jaire Alexander	ji-air
Adrian Amos	AY-miss
David Bakhtiari	bock-tee-R-ee
Reggie Begelton	BEG-ul-tin
Damarea Crockett	duh-mar-ee-ay
Josiah Deguara	duh-gwa-rah
Kabion Ento	kay-be-on N-toe
Devin Funchess	FUN-chess
Tipa Galeai	tee-puh nah-lee-eye
	kuh-DARR HOLE-man
	EL-ton
	KEE-KEE
Allen Lazard	luh-ZARD
John Lovett	love-it
Kamal Martin	kuh-MALL
	(rhymes with Josh) NY-man
Willington Previlon	PREV-ih-lahn
Za'Darius Smith	zuh-DARE-ee-us
Equanimeous St. Brown	eck-wah-nihm-ee-ous
Simon Stepaniak	step-uh-nack
Jace Sternberger	JAYCE
Chandon Sullivan	CHAN-din
Robert Tonyan	TUN-yin
	gmar-KWEZ

### GREEN BAY'S ROSTER ...

BY AGE (as of Novem)	20 players
25-28 29-32 33-plus	25 players 5 players 3 players
<b>BY EXPERIENCE</b> R-1 2-3 4-5 6-9 10-plus	10 players 21 players 10 players 9 players 3 players
BY DRAFT ROUND 1st 2nd/3rd 4th/5th 6th/7th Undrafted	7 players 11 players 13 players 9 players 13 players
BY COLLEGIATE CON SEC Big 10 Pac-12 ACC NCAA Division I FCS Mountain West Big 12 FBS Independents American Conference USA MAC NCAA Division II Sun Belt	FERENCE 11 players 10 players 5 players 6 players 6 players 4 players 2 players 2 player 1 player 1 player 1 player 1 player 1 player

#### **COACHES**

Wendel DavisWEN-del
Ryan Downard DOWN-erd
Kevin Koger KO-ger
Matt LaFleurla-flew-er
Mark Lovatluh-VOTT
Ruvell Martin ROO-vell
Shawn Mennenga MEN-in-guh
Kirk Olivadottiah-luh-vuh-DOT-ee
Justin Outten OW-ten
Mike PettinePETT-in
Adam Stenavich STEN-uh-vitch
Rayna Stewartruh-NAY

### **ROSTER/ALPHABETICAL**

NO.	NAME	POS.	HT.	WT.	AGE	EXP	COLLEGE	HOMETOWN	HOW ACQ.
17	Adams, Davante	WR	6-1	215	27	7	Fresno State	Palo Alto, Calif.	D2-14
90	Adams, Montravius	DL		304	25	4	Auburn	Vienna, Ga.	D3-17
23 31	Alexander, Jaire Amos, Adrian	CB S		196 214	23 27	3 6	Louisville Penn State	Charlotte, N.C. Baltimore, Md.	D1-18 UFA-19 (CHI)
69	Bakhtiari. David	T	6-4		29	8	Colorado	San Mateo. Calif.	D4a-13
51	Barnes, Krys	LB		229	22	Ř	UCLA	Bakersfield, Calif.	FA-20
8	Boyle, Tim	QB		232	26	3	Eastern Kentucky	Middletown, Conn.	FA-18
43	Bradley, Hunter	LS		241	26 26	3 4	Mississippi State	Collierville, Tenn.	D7b-18
57 42	Burgess, James Burks, Oren	LB LB		236 233	20 25	4	Louisville Vanderbilt	Homestead, Fla. Lorton, Va.	FA-20 D3-18
97	Clark, Kenny	DL		314	25	5	UCLA	Rialto, Calif.	D1-16
2	Crosby, Mason	Κ		207	36	14	Colorado	Georgetown, Texas	D6c-07
28	Dillon, AJ	RB		247	22	R	Boston College	Groton, Mass.	D2-20
32 53	Ervin, Tyler Garvin, Jonathan	RB LB	5-10	192 257	27 21	5 R	San Jose State Miami	Colton, Calif. Lake Worth, Fla.	W (JAX)-19 D7b-20
52	Gary, Rashan	LB		277	22	2	Michigan	Paramus, N.J.	D1a-19
24	Greene, Raven	S	5-11	197	25	3	James Madison	Virginia Beach, Va.	FA-18
29	Hollman, Ka'dar	CB		196	26	2	Toledo	Burlington, N.J.	D6a-19
37 74	Jackson, Josh Jenkins, Elgton	CB G		196 311	24 24	3 2	lowa Mississippi State	Corinth, Texas Clarksdale, Miss.	D2-18 D2-19
33	Jones, Aaron	RB		208	25	4	Texas-El Paso	El Paso. Texas	D5b-17
96	Keke, Kingsley	DL		288	24	2	Texas A&M	Richmond, Texas	D5-19
20	King, Kevin	CB		200	25	4	Washington	Oakland, Calif.	D2a-17
95	Lancaster, Tyler	DL		313	25	3	Northwestern	Plainfield, III.	FA-18
89 63	Lewis, Marcedes Linsley, Corey	TE C		267 301	36 29	15 7	UCLA Ohio State	Long Beach, Calif. Boardman, Ohio	FA-18 D5a-14
10	Linsley, Corey Love, Jordan	QB		219	29	Ŕ	Utah State	Bakersfield, Calif.	D5a-14 D1-20
45	Lovett, John	TE		234	24	2	Princeton	Hyattsville, Md.	W (KC)-20
94	Lowry, Dean	DL	6-6	296	26	5	Northwestern	Rockford, III.	D4b-16
54 73	Martin, Kamal	LB T	6-3 6-7	240 314	22 24	R 1	Minnesota	Burnsville, Minn.	D5-20 FA-19
73 62	Nijman, Yosh Patrick, Lucas	G		314 313	24	4	Virginia Tech Duke	Maplewood, N.J. Brentwood, Tenn.	FA-19 FA-16
56	Ramsey, Randy	LB		238	25	1	Arkansas	Fort Lauderdale, Fla.	FA-19
25	Redmond, Will	S	5-11		26	5	Mississippi State	Memphis, Tenn.	FA-18
12	Rodgers, Aaron	QB	6-2		36	16	California	Chico, Calif.	D1-05
76 26	Runyan, Jon	G S		307 198	23 23	R 2	Michigan Maryland	Philadelphia, Pa. Bear, Del.	D6a-20 D1b-19
6	Savage, Darnell Scott, JK	P		208	23 25	2	Alabama	Denver, Colo.	D10-19 D5b-18
36	Scott, Vernon	S		202	23	R	TCU	Arlington, Texas	D7a-20
82	Shepherd, Darrius	WR	5-11		25	2	North Dakota State	Blue Springs, Mo.	FA-19
91 55	Smith, Preston Smith, Za'Darius	LB LB		265 272	27 28	6 6	Mississippi State	Stone Mountain, Ga.	UFA-19 (WAS) UFA-19 (BAL)
19	St. Brown, Equanimeous	WR		212	20 24	3	Kentucky Notre Dame	Greenville, Ala. Anaheim, Calif.	D6-18
87	Sternberger, Jace	TE		251	24	2	Texas A&M	Kingfisher, Okla.	D3-19
39	Sullivan, Chandon	CB		189	24	3	Georgia State	Winder, Ga.	FA-19
44	Summers, Ty	LB		241	24	2	TCU Farria Chata	San Antonio, Texas	D7-19
86 85	Taylor, Malik Tonyan, Robert	WR TE		220 237	24 26	1 3	Ferris State Indiana State	Montrose, Mich. McHenry, III.	FA-19 FA-17
77	Turner, Billy	G/T		310	29	7	North Dakota State	Arden Hills, Minn.	UFA-19 (DEN)
83	Valdes-Scantling, Marquez	WR	6-4	206	26	3	South Florida	St. Petersburg, Fla.	D5c-18
71	Wagner, Rick	T		315	31	8	Wisconsin	West Allis, Wis.	FA-20
30 93	Williams, Jamaal Winn, Billy	RB DL		213 305	25 31	4 8	Brigham Young Boise State	Fontana, Calif. Las Vegas, Nev.	D4b-17 FA-20
							20100 01110	240 10940, 1101.	
Practic 84	e Squad (16) Begelton, Reggie	WR	6-0	200	27	1	Lamar	Beaumont, Texas	FA-20
41	Black, Henry	S		200	23	R	Baylor	Shreveport, La.	FA-20
64	Braden, Ben	G	6-6	329	26	2	Michigan	Rockford, Mich.	FA-20
49	Dafney, Dominique	TE		243	23	R	Indiana State	West Des Moines, Iowa	FA-20
50 80	Galeai, Tipa Griffin-Stewart, Nakia	LB TE		229 252	23 23	R R	Utah State Pittsburgh	Euless, Texas Tenafly, N.J.	FA-20 FA-20
59	Harris, De'Jon	LB		232	23	R	Arkansas	Marrero, La.	FA-20
68	Johnson, Zack	G	6-6	301	23	R	North Dakota State	Spring Lake Park, Minn.	FA-20
78	Pope, Ryan	Т	6-7	320	24	1	San Diego State	Lakewood, Calif.	FA-20
99 11	Previlon, Willington Roberts, Seth	DL WR		287 195	23 29	R 6	Rutgers West Alabama	Orange, N.J. Tallahassee, Fla.	FA-20 FA-20
34	Russell, KeiVarae	CB		195 194	29 27	о 4	Notre Dame	Everett, Wash.	FA-20 FA-20
46	Samuels, Stanford	CB		187	21	R	Florida State	Pembroke Pines, Fla.	FA-20
98	Scott, Delontae	DL		246	23	R	SMU	Irving, Texas	FA-20
22 88	Williams, Dexter Winfree, Juwann	RB	5-11		23	2 2	Notre Dame	Winter Garden, Fla.	D6b-19 FA-20
		Ŵ'n	0-1	210	24	2	Colorado	Englewood, N.J.	FA-20
Reserv 72	e/NFIN (2) Stepaniak, Simon	G	6-4	316	23	R	Indiana	Hamilton, Ohio	D6c-20
27	Taylor, Patrick	RB		217	22	R	Memphis	Humble, Texas	FA-20
Injured	Reserve (6)								
81	Deguara, Josiah	TE		238	23	R	Cincinnati	Folsom, Calif.	D3-20
48	Ento, Kabion	CB		187	24	1	Colorado	Pine Bluff, Ark.	FA-19
58 13	Kirksey, Christian Lazard, Allen	LB WR	6-2 6-5	235 227	28 24	7 2	Iowa Iowa State	St. Louis, Mo. Urbandale, Iowa	FA-20 FA-18 (PS-Jax.)
35	Nickerson, Parry	CB		182	24	3	Tulane	Harvey, La.	FA-20
65	Taylor, Lane	G	6-3	324	30	8	Oklahoma State	Arlington, Texas	FA-13
	e/Opt-Out (1)								
11	Funchess, Devin	WR	6-4	225	26	6	Michigan	Farmington Hills, Mich.	UFA-20 (IND)

### **ROSTER/NUMERICAL**

NO.	NAME	POS.	HT.	WT.	AGE	EXP	COLLEGE	HOMETOWN	HOW ACQ.
2	Mason Crosby	Κ	6-1	207	36	14	Colorado	Georgetown, Texas	D6c-07
6	JK Scott	P		208	25	3	Alabama	Denver, Colo.	D5b-18
8 10	Tim Boyle Jordan Love	QB QB	6-4 6-4	232 219	26 22	3 R	Eastern Kentucky Utah State	Middletown, Conn. Bakersfield, Calif.	FA-18 D1-20
12	Aaron Rodgers	QB	6-2		36	16	California	Chico, Calif.	D1-05
17	Davante Adams	WR	6-1	215	27	7	Fresno State	Palo Alto, Calif.	D2-14
19 20	Equanimeous St. Brown	WR CB		214 200	24 25	3 4	Notre Dame	Anaheim, Calif.	D6-18 D2a-17
20	Kevin King Jaire Alexander	CB	5-10		23	3	Washington Louisville	Oakland, Calif. Charlotte, N.C.	D2a-17 D1-18
24	Raven Greene	S	5-11		25	3	James Madison	Virginia Beach, Va.	FA-18
25	Will Redmond	S	5-11		26	5	Mississippi State	Memphis, Tenn.	FA-18
26 28	Darnell Savage AJ Dillon	S RB	5-11	198 247	23 22	2 R	Maryland Restor College	Bear, Del. Groton, Mass.	D1b-19 D2-20
20	Ka'dar Hollman	CB		196	26	2	Boston College Toledo	Burlington, N.J.	D2-20 D6a-19
30	Jamaal Williams	RB		213	25	4	Brigham Young	Fontana, Calif.	D4b-17
31	Adrian Amos	S		214	27	6	Penn State	Baltimore, Md.	UFA-19 (CHI)
32	Tyler Ervin Aaron Jones	RB	5-10		27	5	San Jose State Texas-El Paso	Colton, Calif.	W (JAX)-19
33 36	Vernon Scott	RB S		208 202	25 23	4 R	TCU	El Paso, Texas Arlington, Texas	D5b-17 D7a-20
37	Josh Jackson	CB	6-0	196	24	3	lowa	Corinth, Texas	D2-18
39	Chandon Sullivan	CB	5-11		24	3	Georgia State	Winder, Ga.	FA-19
42	Oren Burks	LB		233	25	3	Vanderbilt	Lorton, Va.	D3-18
43 44	Hunter Bradley Ty Summers	LS LB		241 241	26 24	3 2	Mississippi State TCU	Collierville, Tenn. San Antonio, Texas	D7b-18 D7-19
44	John Lovett	TE		234	24	2	Princeton	Hyattsville, Md.	W (KC)-20
51	Krys Barnes	LB		229	22	R	UCLA	Bakersfield, Calif.	FA-20
52	Rashan Gary	LB		277	22	2	Michigan	Paramus, N.J.	D1a-19
53	Jonathan Garvin	LB LB		257 240	21 22	R R	Miami	Lake Worth, Fla.	D7b-20 D5-20
54 55	Kamal Martin Za'Darius Smith	LB	6-4	240	22	к 6	Minnesota Kentucky	Burnsville, Minn. Greenville, Ala.	UFA-19 (BAL)
56	Randy Ramsey	LB	6-3	238	25	ĭ	Arkansas	Fort Lauderdale, Fla.	FA-19
57	James Burgess	LB	6-0	236	26	4	Louisville	Homestead, Fla.	FA-20
62	Lucas Patrick	G	6-3	313	27	4	Duke	Brentwood, Tenn.	FA-16
63 69	Corey Linsley David Bakhtiari	C T		301 310	29 29	7 8	Ohio State Colorado	Boardman, Ohio San Mateo, Calif.	D5a-14 D4a-13
71	Rick Wagner	Ť		315	31	8	Wisconsin	West Allis, Wis.	FA-20
73	Yosh Nijman	Т	6-7	314	24	1	Virginia Tech	Maplewood, N.J.	FA-19
74	Elgton Jenkins	G		311	24	2	Mississippi State	Clarksdale, Miss.	D2-19
76 77	Jon Runyan Billy Turner	G G/T		307 310	23 29	R 7	Michigan North Dakota State	Philadelphia, Pa. Arden Hills, Minn.	D6a-20 UFA-19 (DEN)
82	Darrius Shepherd	WR	5-11		29 25	2	North Dakota State	Blue Springs, Mo.	FA-19 (DEN)
83	Marquez Valdes-Scantling			206	26	3	South Florida	St. Petersburg, Fla.	D5c-18
85	Robert Tonyan	TE	6-5	237	26	3	Indiana State	McHenry, III.	FA-17
86	Malik Taylor	WR TE	6-1 6-4	220 251	24 24	1	Ferris State	Montrose, Mich.	FA-19
87 89	Jace Sternberger Marcedes Lewis	TE	6-6	267	24 36	15	Texas A&M UCLA	Kingfisher, Okla. Long Beach, Calif.	D3-19 FA-18
90	Montravius Adams	DL	6-4	304	25	4	Auburn	Vienna, Ga.	D3-17
91	Preston Smith	LB		265	27	6	Mississippi State	Stone Mountain, Ga.	UFA-19 (WAS)
93	Billy Winn	DL		305	31	8	Boise State	Las Vegas, Nev.	FA-20
94 95	Dean Lowry Tyler Lancaster	DL DL		296 313	26 25	5 3	Northwestern Northwestern	Rockford, III. Plainfield, III.	D4b-16 FA-18
96	Kingsley Keke	DL		288	24	2	Texas A&M	Richmond, Texas	D5-19
97	Kenny Člark	DL	6-3	314	25	5	UCLA	Rialto, Calif.	D1-16
	e Squad (16)			105				Table in the	54.00
11 22	Seth Roberts Dexter Williams	WR RB	6-2 5-11	195 212	29 23	6 2	West Alabama Notre Dame	Tallahassee, Fla. Winter Garden, Fla.	FA-20 D6b-19
34	KeiVarae Russell	CB	5-11		23 27	4	Notre Dame	Everett, Wash.	FA-20
41	Henry Black	S		204	23	R	Baylor	Shreveport, La.	FA-20
46	Stanford Samuels	CB		187	21	R	Florida State	Pembroke Pines, Fla.	FA-20
49 50	Dominique Dafney	TE LB		243 229	23 23	R R	Indiana State	West Des Moines, Iowa	FA-20 FA-20
50 59	Tipa Galeai De'Jon Harris	LB		229	23 23	R	Utah State Arkansas	Euless, Texas Marrero, La.	FA-20 FA-20
64	Ben Braden	G		329	26	2	Michigan	Rockford, Mich.	FA-20
68	Zack Johnson	G	6-6	301	23	R	North Dakota State	Spring Lake Park, Minn.	FA-20
78	Ryan Pope	T	6-7	320	24	1	San Diego State	Lakewood, Calif.	FA-20
80 84	Nakia Griffin-Stewart Reggie Begelton	TE WR	6-5	252 200	23 27	R 1	Pittsburgh Lamar	Tenafly, N.J. Beaumont, Texas	FA-20 FA-20
88	Juwann Winfree	WR		210	24	2	Colorado	Englewood, N.J.	FA-20
98	Delontae Scott	DL		246	23	R	SMU	Irving, Texas	FA-20
99	Willington Previlon	DL	6-5	287	23	R	Rutgers	Orange, N.J.	FA-20
	e/NFIN (2)			a ·	a-	-			
27 72	Patrick Taylor Simon Stepaniak	RB G	6-2 6-4	217 316	22 23	R R	Memphis Indiana	Humble, Texas Hamilton, Ohio	FA-20 D6c-20
Injurod	Reserve (6)								
13	Allen Lazard	WR	6-5	227	24	2	Iowa State	Urbandale. Iowa	FA-18 (PS-Jax.)
35	Parry Nickerson	CB	5-10	182	26	3	Tulane	Harvey, La.	FA-20
48	Kabion Ento	CB	6-1	187	24	1	Colorado	Pine Bluff, Ark.	FA-19
58	Christian Kirksey	LB		235	28	7	lowa Okłabarna Stata	St. Louis, Mo.	FA-20
65 81	Lane Taylor Josiah Deguara	G TE		324 238	30 23	8 R	Oklahoma State Cincinnati	Arlington, Texas Folsom, Calif.	FA-13 D3-20
	e/Opt-Out (1)								
11	Devin Funchess	WR	6-4	225	26	6	Michigan	Farmington Hills, Mich.	UFA-20 (IND)

F	ROSTER/	POSITIONAL	
QUARTERBACKS (3)			
8 Boyle, Tim 12 Rodgers, Aaron		10 Love, Jordan	QB
RUNNING BACKS (4)			
28 Dillon, AJ 32 Ervin, Tyler		30 Williams, Jamaal 33 Jones, Aaron	
WIDE RECEIVERS (5)			
17 Adams, Davante 82 Shepherd, Darrius 86 Taylor, Malik	WR	19 St. Brown, Equanimeous 83 Valdes-Scantling, Marquez	
TIGHT ENDS (4)			
45 Lovett, John 87 Sternberger, Jace		85 Tonyan, Robert 89 Lewis, Marcedes	TE TE
OFFENSIVE LINE (8)			
62 Patrick, Lucas 69 Bakhtiari. David		63 Linsley, Corey 71 Wagner, Rick	
73 Nijman, Ýosh	T	74 Jenkins, Elgton	
76 Runyan, Jon	G	77 Turner, Billy	G/T
LINEBACKERS (10)			
42 Burks, Oren		44 Summers, Ty	
51 Barnes, Krys 53 Garvin, Jonathan		52 Gary, Rashan 54 Martin, Kamal	
55 Smith, Za'Darius	LB	56 Ramsey, Randy	LB
57 Burgess, James	LB	91 Smith, Preston	LB
DEFENSIVE BACKS (10)			
20 King, Kevin 24 Greene, Raven		23 Alexander, Jaire 25 Redmond, Will	
26 Savage, Darnell	S	29 Hollman, Ka'dar	CB
31 Amos, Adrian	S	36 Scott, Vernon	
37 Jackson, Josh	UB	39 Sullivan, Chandon	
DEFENSIVE LINE (6)			
90 Adams, Montravius 94 Lowry, Dean		93 Winn, Billy 95 Lancaster, Tyler	DL וח
96 Keke, Kingsley	DL	97 Clark, Kenny	DL
SPECIALISTS (3)			
2 Crosby, Mason		6 Scott, JK	P
43 Bradley, Hunter	LS		

### **ROSTER/HOW BUILT**

YEAR	DRAFTEES (31)	FREE AGENTS (12)	<b>COLLEGE FREE AGENTS (8)</b>	TRADES/WAIVERS (2)	PRACTICE SQUAD (0)
2005	QB A. Rodgers (1)				
2007	K M. Crosby (6c)				
2013	T D. Bakhtiari (4a)				
2014	WR D. Adams (2) C C. Linsley (5a)				
2016	DL K. Clark (1) DL D. Lowry (4b)		G L. Patrick (FA-16)		
2017	CB K. King (2a) DL M. Adams (3) RB J. Williams (4b) RB A. Jones (5b)	TE R. Tonyan (FA-17)			
2018	CB J. Alexander (1) CB J. Jackson (2) LB O. Burks (3) P J. Scott (5b) WR M. Valdes-Scantling (5c) WR E. St. Brown (6) LS H. Bradley (7b)	TE M. Lewis (FA-18) S W. Redmond (FA-18)	QB T. Boyle (FA-18) S R. Greene (FA-18) DL T. Lancaster (FA-18)		
2019	LB R. Gary (1a) S D. Savage (1b) G E. Jenkins (2) TE J. Sternberger (3) DL K. Keke (5) CB K. Hollman (6a) LB T. Summers (7)	S A. Amos (UFA-19 CHI) LB P. Smith (UFA-19 WAS) LB Z. Smith (UFA-19 BAL) CB C. Sullivan (FA-19) WR M. Taylor (FA-19) G/T B. Turner (UFA-19 DEN)	T Y. Nijman (FA-19) LB R. Ramsey (FA-19) WR D. Shepherd (FA-19)	RB T. Ervin (W JAX -19)	
2020	QB J. Love (1) RB A. Dillon (2) LB K. Martin (5) G J. Runyan (6a) S V. Scott (7a) LB J. Garvin (7b)	LB J. Burgess (FA-20) T R. Wagner (FA-20) DL B. Winn (FA-20)	LB K. Barnes (FA-20)	TE J. Lovett (W KC -20)	

### **DEPTH CHART**

Unofficial, Nov. 2, 2020

WR:	17	Davante Adams	86	Malik Taylor	19	Equanimeous St. Brown
LT:	69	David Bakhtiari	73	Yosh Nijman		
LG:	74	Elgton Jenkins	<u>76</u>	<u>Jon Runyan</u>		
C:	63	Corey Linsley	62	Lucas Patrick		
RG:	62	Lucas Patrick	<u>76</u>	<u>Jon Runyan</u>		
RT:	77	Billy Turner	71	Rick Wagner		
TE:	89	Marcedes Lewis	87	Jace Sternberger		
TE:	85	Robert Tonyan	45	John Lovett		
WR:	83	Marquez Valdes-Scantling	82	Darrius Shepherd		
QB:	12	Aaron Rodgers	8	Tim Boyle	<u>10</u>	Jordan Love
RB:	33	Aaron Jones	30	Jamaal Williams	32	Tyler Ervin
					<u>28</u>	AJ Dillon

#### DEFENSE

DE:	94	Dean Lowry	90	Montravius Adams		
NT:	97	Kenny Clark	93	Billy Winn		
DE:	96	Kingsley Keke	95	Tyler Lancaster		
OLB:	91	Preston Smith	<u>53</u>	Jonathan Garvin	56	Randy Ramsey
ILB:	<u>51</u>	<u>Krys Barnes</u>	44	Ty Summers	57	James Burgess
ILB:	<u>54</u>	<u>Kamal Martin</u>	42	Oren Burks		
OLB:	55	Za'Darius Smith	52	Rashan Gary		
CB:	23	Jaire Alexander	39	Chandon Sullivan	29	Ka'dar Hollman
CB:	20	Kevin King	37	Josh Jackson		
S:	31	Adrian Amos	25	Will Redmond	<u>36</u>	Vernon Scott
S:	26	Darnell Savage	24	Raven Greene		
			SPE	CIAL TEAMS		
K:	2	Mason Crosby				
P:	6	JK Scott				
H:	6	JK Scott				

PR:	32	Tyler Ervin	82	Darrius Shepherd	3	7 Josh Jackson	
KR:	32	Tyler Ervin	82	Darrius Shepherd	3	9 Chandon Sullivan	
LS:	43	Hunter Bradley					

## Rookies are underlined ##

### COACH LOCATIONS AT LAMBEAU FIELD

- Coaches' Box: Butch Barry (senior analyst), Luke Butkus (assistant offensive line), Wendel Davis (defensive quality control), Ryan Downard (assistant defensive backs), Nathaniel Hackett (offensive coordinator), Kevin Koger (offensive quality control), Connor Lewis (offensive quality control), Christian Parker (defensive quality control) and Rayna Stewart (special teams quality control).
- Sideline: Maurice Drayton (assistant special teams), Luke Getsy (quarterbacks/passing game coordinator), Jerry Gray (defensive backs), Ruvell Martin (coaching assistant minority fellowship), Shawn Mennenga (special teams coordinator), Jerry Montgomery (defensive line), Kirk Olivadotti (inside linebackers), Justin Outten (tight ends), Mike Pettine (defensive coordinator), Ben Sirmans (running backs), Mike Smith (outside linebackers), Adam Stenavich (offensive line) and Jason Vrable (wide receivers).
  \*Locations may vary in away stadiums

# GAME-BY-GAME STARTERS

	2020 REGULAR SEASON OFFENSE												
DATE	OPPONENT	WR	TE	LT	LG	C	RG	RT	TE	WR	QB	RB	RB
9/13	at Minnesota	D. Adams	M. Lewis	D. Bakhtiari	L. Patrick	C. Linsley	L. Taylor	E. Jenkins	J. Deguara	A. Lazard	A. Rodgers	A. Jones	
9/20	Detroit	D. Adams	M. Lewis	D. Bakhtiari	E. Jenkins	C. Linsley	L. Patrick	R. Wagner	R. Tonyan	A. Lazard	A. Rodgers	A. Jones	
9/27	at New Orleans	M. Valdes-Scantling	M. Lewis	D. Bakhtiari	E. Jenkins	C. Linsley	L. Patrick	B. Turner	R. Tonyan	A. Lazard	A. Rodgers	A. Jones	
10/5	Atlanta	M. Taylor		D. Bakhtiari	E. Jenkins	C. Linsley	L. Patrick	B. Turner	R. Tonyan	M. Valdes-Scantling	A. Rodgers	A. Jones	J. Williams
10/18	at Tampa Bay	D. Adams	M. Lewis	D. Bakhtiari	E. Jenkins	C. Linsley	L. Patrick	B. Turner	R. Tonyan	M. Valdes-Scantling	A. Rodgers	A. Jones	
10/25	at Houston	D. Adams	M. Lewis	B. Turner	E. Jenkins	C. Linsley	L. Patrick	R. Wagner	R. Tonyan	M. Valdes-Scantling	A. Rodgers	J. Williams	
11/1	Minnesota	D. Adams	M. Lewis	B. Turner	E. Jenkins	C. Linsley	L. Patrick	R. Wagner	R. Tonyan	M. Valdes-Scantling	A. Rodgers	J. Williams	
11/5	at San Francisco												
11/15	Jacksonville												
11/22	at Indianapolis												
11/29	Chicago												
12/6	Philadelphia												
12/13	at Detroit												
12/20	Carolina												
12/27	Tennessee												
1/3	at Chicago												

							ULAR SEASO	N						
DATE	OPPONENT	DE	NT	DE	OLB	OLB	ILB	ILB	OLB	CB	CB	CB	s	s
9/13	at Minnesota	D. Lowry	K. Clark	K. Keke		P. Smith	C. Kirksey	K. Barnes	Z. Smith	J. Alexander	K. King		A. Amos	D. Savage
9/20	Detroit	D. Lowry	T. Lancaster	K. Keke		P. Smith	C. Kirksey		Z. Smith	J. Alexander	K. King	C. Sullivan	A. Amos	D. Savage
9/27	at New Orleans	D. Lowry	T. Lancaster		R. Gary	P. Smith	C. Kirksey	K. Barnes	Z. Smith	J. Alexander	K. King		A. Amos	D. Savage
10/5	Atlanta	D. Lowry	T. Lancaster	K. Keke		P. Smith	K. Barnes	T. Summers	Z. Smith	J. Alexander	K. King		A. Amos	D. Savage
10/18	a tTampa Bay D. Lowry K. Clark K. Keke P. Smith <u>K. Barnes</u> Z. Smith J. Alexander J. Jackson C. Sullivan A. Amos D. Savage													
10/25	at Houston	D. Lowry	K. Clark			P. Smith	K. Barnes	K. Martin	Z. Smith	J. Alexander	J. Jackson	C. Sullivan	A. Amos	W. Redmon
11/1	Minnesota	D. Lowry	K. Clark	K. Keke		P. Smith	K. Barnes	K. Martin	Z. Smith	J. Alexander	J. Jackson		A. Amos	D. Savage
11/5	at San Francisco													
11/15	Jacksonville													
11/22	at Indianapolis													
11/29	Chicago													
12/6	Philadelphia													
12/13	at Detroit													
12/20	Carolina													
12/27	Tennessee													
1/3	at Chicago													

Rookies underlined.

## **PLAYER PARTICIPATION**

PAVERS         918         920         927         103         1016         1016         1116         1176         1120         1		@ MIN	DET	@ NO	ATL	@ TB	JLAR SEAS @ Hou	MIN	@ SF	JAX	@ IND	CHI	PHI	@ DET	CAR	TEN	@ CHI				
biole         biole <t< th=""><th>PLAYERS</th><th>9/13</th><th>9/20</th><th>9/27</th><th>10/5</th><th></th><th>10/25</th><th>11/1</th><th>11/5</th><th></th><th>11/22</th><th>11/29</th><th>12/6</th><th>12/13</th><th>12/20</th><th>12/27</th><th>1/3</th><th>GP</th><th>GS</th><th>DNP</th><th>1</th></t<>	PLAYERS	9/13	9/20	9/27	10/5		10/25	11/1	11/5		11/22	11/29	12/6	12/13	12/20	12/27	1/3	GP	GS	DNP	1
body         by         by        by         by<	Adams, Davante								-	-	-	•	-	-	-	-	-	5		0	
Non-AnderNo <th< td=""><td>Adams, Montravius</td><td>GXGI</td><td>Р</td><td>Р</td><td>Р</td><td>Р</td><td>Р</td><td>P</td><td>-</td><td>-</td><td>-</td><td>-</td><td>-</td><td>-</td><td>-</td><td>-</td><td>-</td><td>6</td><td>0</td><td>0</td><td>T</td></th<>	Adams, Montravius	GXGI	Р	Р	Р	Р	Р	P	-	-	-	-	-	-	-	-	-	6	0	0	T
balanchU. <thu< td=""><td>Alexander, Jaire</td><td>CB</td><td>CB</td><td>CB</td><td>CB</td><td>CB</td><td>CB</td><td>CB</td><td>-</td><td>-</td><td>-</td><td>-</td><td>-</td><td>-</td><td>-</td><td>-</td><td>-</td><td>7</td><td>7</td><td>0</td><td></td></thu<>	Alexander, Jaire	CB	CB	CB	CB	CB	CB	CB	-	-	-	-	-	-	-	-	-	7	7	0	
binse, pois         bis         bis        bis         bis <th< td=""><td>Amos, Adrian</td><td>S</td><td></td><td>S</td><td></td><td>S</td><td></td><td></td><td>-</td><td>-</td><td>-</td><td>-</td><td>-</td><td>-</td><td>-</td><td>-</td><td>-</td><td>7</td><td></td><td>0</td><td></td></th<>	Amos, Adrian	S		S		S			-	-	-	-	-	-	-	-	-	7		0	
booth         booth <t< td=""><td>Bakhtiari, David</td><td></td><td></td><td></td><td></td><td></td><td></td><td></td><td>-</td><td>-</td><td>-</td><td>-</td><td>-</td><td>-</td><td>-</td><td>-</td><td>-</td><td></td><td>_</td><td>0</td><td></td></t<>	Bakhtiari, David								-	-	-	-	-	-	-	-	-		_	0	
Barb         PO         PO        PO        PO        PO<	Barnes, Krys										-			-		-					
body         by											-			-		-					1
mate, bernnn	Black, Henry								-	-	-	•	-	-	-	-	-		_		1
bandyPP	Boyle, Tim								-	-	-	-	-	-	-	-	-			2	1
margesnnn <n<n< th="">nn<n<n< th="">n<n<n< th="">n<n<n<n<n<n<n< th="">n<n<n<n<n<n<n<n<n< th="">n<n<n<n<n<n<n<n<n<n<n<n<n<n<n<n<n<n<n<< td=""><td>Braden, Ben</td><td></td><td></td><td></td><td></td><td></td><td></td><td></td><td>-</td><td>-</td><td>-</td><td>•</td><td>-</td><td>-</td><td>-</td><td>-</td><td>-</td><td>0</td><td></td><td></td><td>0</td></n<n<n<n<n<n<n<n<n<n<n<n<n<n<n<n<n<n<<></n<n<n<n<n<n<n<n<></n<n<n<n<n<n<></n<n<></n<n<></n<n<>	Braden, Ben								-	-	-	•	-	-	-	-	-	0			0
Desc. Series         P        P         P <t< td=""><td>Bradley, Hunter</td><td></td><td></td><td></td><td></td><td></td><td></td><td></td><td>-</td><td></td><td>-</td><td>•</td><td>-</td><td>-</td><td>-</td><td>-</td><td>•</td><td></td><td></td><td></td><td>1</td></t<>	Bradley, Hunter								-		-	•	-	-	-	-	•				1
Digs. Marg.MIMIMIMINNN <td>Burgess, James</td> <td></td> <td></td> <td></td> <td></td> <td></td> <td></td> <td></td> <td>-</td> <td>-</td> <td>-</td> <td>-</td> <td>-</td> <td>-</td> <td>-</td> <td>-</td> <td>-</td> <td></td> <td></td> <td></td> <td></td>	Burgess, James								-	-	-	-	-	-	-	-	-				
<tt>Damby Money P</tt> PP <th< td=""><td></td><td></td><td></td><td></td><td></td><td></td><td></td><td></td><td>-</td><td>-</td><td>-</td><td>•</td><td>-</td><td>-</td><td>-</td><td>-</td><td>•</td><td></td><td></td><td>0</td><td>1</td></th<>									-	-	-	•	-	-	-	-	•			0	1
partynn<n<n<n<n<n<n<n<n<n<n<n<n<n<n<n<n<n<n<n<n<n<n<n<n<n<n<n<n<n<n<n<n<n<<									-	-	-	•	-	-	-	-	-				:
Depart all of the intervalThe intervalI									-	•	-	•	-	-	-	-	-				1
<tt>Dens. AllowPPP</tt>									-		-	-	-	-	-	-	-		_		
min. kaloomin <td></td> <td>-</td> <td>_</td> <td></td> <td>1</td>																		-	_		1
Des. Frag.PPPPDes. Des. Des. Des. Des. Des. Des. Des.	Dillon, AJ								-		-			-	-	-	-				1
DetailPP <td>Ento, Kabion</td> <td></td> <td></td> <td></td> <td></td> <td></td> <td></td> <td></td> <td>-</td> <td></td> <td>-</td> <td>-</td> <td>-</td> <td>-</td> <td>-</td> <td>-</td> <td>-</td> <td>0</td> <td>_</td> <td>0</td> <td>1</td>	Ento, Kabion								-		-	-	-	-	-	-	-	0	_	0	1
Dariely conditional P     P	Ervin, Tyler			Р		GXGI	GXGI	P	-	-	-	-	-	-	-	-	-	5	0	0	
DaysDaysD PP<	Galeai, Tipa								-	-	-	-	-	-	-	-	-	1			1
Drawes         OMO         P         P         P         D        D         D         D<	Garvin, Jonathan								-	-	-	-	-	-	-	-	-				1
christic standnnn											-					-					
Hanon, Jacob         PS	Greene, Raven	GXGI	Р			Р		GXGI	-	-	-	-	-	-	-	-	-				
Intrin         PS         PS        PS         PS <th< td=""><td>Griffin-Stewart, N.</td><td>^</td><td>^</td><td></td><td></td><td></td><td></td><td></td><td>-</td><td>-</td><td>-</td><td>-</td><td>-</td><td>-</td><td>-</td><td>-</td><td>-</td><td></td><td></td><td></td><td></td></th<>	Griffin-Stewart, N.	^	^						-	-	-	-	-	-	-	-	-				
Holman, KalarPPP<	Hanson, Jake								-	-	-	-	-	-	-	-	-				
mate         P <td>Harris, De'Jon</td> <td></td> <td></td> <td></td> <td></td> <td></td> <td></td> <td></td> <td>-</td> <td>-</td> <td>-</td> <td>-</td> <td>-</td> <td>-</td> <td>-</td> <td>-</td> <td>-</td> <td>1</td> <td></td> <td></td> <td></td>	Harris, De'Jon								-	-	-	-	-	-	-	-	-	1			
name         Partice         P	Hollman, Ka'dar								-	-	-	-	-	-	-	-	-				
Joheson, Zach         PS	Jackson, Josh	P	Р	Р	Р	CB	CB	CB	-	-	-	-	-	-	-	-	-	7	3	0	
Base         Base         Base         Base         Diff         Diff<         Diff< <thdiff< th=""> <thdif< th=""> <thdif< th=""></thdif<></thdif<></thdiff<>	Jenkins, Elgton	RT	LG	LG	LG	LG	LG	LG	-	-	-	-	-	-	-	-	-	7	7	0	
Keek         DE         DE         DE         P         DE         ·<         ·<         ·<         ·<         ·<         ·<         ·<         ·<         ·<         ·<         ·<         ·<         ·<         ·<         ·< <td>Johnson, Zack</td> <td>PS</td> <td>PS</td> <td>PS</td> <td>PS</td> <td>PS</td> <td>PS</td> <td>PS</td> <td>-</td> <td>-</td> <td>-</td> <td>•</td> <td>-</td> <td>-</td> <td>-</td> <td>-</td> <td>-</td> <td>0</td> <td>0</td> <td>0</td> <td></td>	Johnson, Zack	PS	PS	PS	PS	PS	PS	PS	-	-	-	•	-	-	-	-	-	0	0	0	
King, Kevin         CB         CB         GKB         GKB         GKB         GKB         GKB         GKB         GKB         GKB         G         I	Jones, Aaron	RB	RB	RB	RB	RB	GXGI	GXGI	-	-	-	-	-	-	-	-	-	5	5	0	
Nikesp. Chistan         ILB	Keke, Kingsley	DE	DE	Р	DE	DE	Р	DE	-	-	-	-	-	-	-	-	-	7	5	0	Г
Lanzatz, Tyler         P         NT	King, Kevin	CB	CB	CB	CB	GXGI	GXGI	GXGI	-	-	-	-	-	-	-	-	-	4	4	0	
Lazard, Allen         WR         WR         UR         UR <thur< th="">         UR         UR</thur<>	Kirksey, Christian	ILB	ILB	ILB	IR	IR	IR	IR	-	-	-	-	-	-	-	-	-	3	3	0	
Lenis, Marcodes         TE         TE         GAXI         TE	Lancaster, Tyler	Р	NT	NT	NT	Р	GXGI	Р	-	-	-	•	-	-	-	-	-	6	3	0	ŀ
Linsey, Corey         C         <		WR	WR	WR	IR	IR	IR	IR	-	-	-	•	-	-	-	-	-	3	3	0	1
Lovel, Jordan         N         <	Lewis, Marcedes	TE	TE	TE	GXGI	TE	TE	TE	-	-	-	-	-	-	-	-	-	6	6	0	1
Lore, Jordam     N	Linsley, Corey	C	C	C	C	C	C	C	-	-	-	-	-	-	-	-	-	7	7	0	T
Decomp. Data         DE		N	N	N	N	N	N	N	-	-	-	-	-	-	-	-	-	0	0	0	
Lowy, DameDefDEDEDEDEDEDEDEDEDEDEDDD <t< td=""><td>Lovett, John</td><td>Р</td><td>Р</td><td>Р</td><td>Р</td><td>Р</td><td>Р</td><td>Р</td><td>-</td><td>-</td><td>-</td><td>-</td><td>•</td><td>-</td><td>-</td><td>-</td><td>-</td><td>7</td><td>0</td><td>0</td><td></td></t<>	Lovett, John	Р	Р	Р	Р	Р	Р	Р	-	-	-	-	•	-	-	-	-	7	0	0	
Matrin Kamal         IR         I <thi< th="">         I         <thi< th="">         I</thi<></thi<>		DE	DE	DE	DE	DE	DE	DE	-	-	-	-	-	-	-	-	-	7	7	0	1
Nickerson, Parry         N		IR	IR	IR	IR	IR	ILB	ILB	-	•	-	•	-	-	-	-	•	2	2	0	0
Nipman, Yosh     P		N	N	N	N	Р	IR	IR	-	-	-	-	-	-	-	-	-	1	0	0	4
Patrick Lucas         LG         RG		Р	Р	Р	Р	Р	Р	Р	-	-	-	-	-	-	-	-	-	7	0	0	T
Pope, Pope, Pope, Pope, Pope         PS         <		LG	RG	RG	RG	RG	RG	RG	-	-	-		-	-	-	-	-		7	0	h
Previolon, Willington         PS         X         PS         PS <td></td> <td>^</td> <td>PS</td> <td>PS</td> <td>PS</td> <td>PS</td> <td>PS</td> <td>PS</td> <td>-</td> <td>-</td> <td>-</td> <td>-</td> <td>•</td> <td>-</td> <td>-</td> <td>-</td> <td>-</td> <td>0</td> <td>0</td> <td>0</td> <td>1</td>		^	PS	PS	PS	PS	PS	PS	-	-	-	-	•	-	-	-	-	0	0	0	1
Bansey, Fandy         GXGI         GXGI         GXGI         GXGI         GXGI         P		PS	X	PS	PS	PS	PS	PS	-	-	-	-	-	-	-	-	-	0	0	1	t,
Redmond, Will         P									-	-	-	-	-	-	-	-	-			0	
Radger, Aaron         OB         O		Р			Р	Р	S	Р	-	-	-	-	-	-	-	-	-				
Runyan, Jon         P <t< td=""><td></td><td>QB</td><td>QB</td><td>QB</td><td>QB</td><td>QB</td><td></td><td>QB</td><td></td><td>-</td><td>-</td><td>•</td><td>-</td><td>-</td><td></td><td>-</td><td></td><td></td><td></td><td></td><td>h</td></t<>		QB	QB	QB	QB	QB		QB		-	-	•	-	-		-					h
Russell, KelVarae         A         A         A         A         A         A         A         PS         L <thl< th="">         L         L</thl<>									-	-	-		-		-	-	-				
Samuels, Stanford         PS						٨	^	PS	-	-	-	•	-	-	-	-	-				1
Starage. Damaell         S         S         S         S         S         S         C/C         S         -         0		PS	PS	PS	PS	PS	PS	PS	-	-	-	-	-	-	-	-	-			0	1
Scott, Delontae         PS         P									-	-	-	•	-		-	-					t
Scott, JK         P         P         P         P         P         P         P         P         P         P         P         P         P         P         Active         A		PS	PS	PS		PS		PS	-	-	-	-	-	-	-	-	-	0	0	0	
Scott, Vernom         P         P         Active         Active <td></td> <td>-</td> <td>-</td> <td>-</td> <td>-</td> <td></td> <td>-</td> <td></td> <td></td> <td></td> <td></td> <td>1</td>											-	-	-	-		-					1
Shepherd, Darrius         PS         PS         P									-	-	-	-	-	-	-	-	-				
Smith, Preston         OLB         OLD		-							-		-				-						
Smith, Za'Darius         OLB         OLD         I         I         I         I         P         P         P         I         I         I         I         P         P         P         I         I         I         I         P         P         P         I         I         I         I         P         P         P         P         I         I         I         P </td <td></td> <td></td> <td></td> <td>OLB</td> <td>OLB</td> <td>OLB</td> <td>OLB</td> <td>OLB</td> <td>-</td> <td>-</td> <td>-</td> <td>-</td> <td>-</td> <td>-</td> <td>-</td> <td>-</td> <td>-</td> <td></td> <td></td> <td></td> <td></td>				OLB	OLB	OLB	OLB	OLB	-	-	-	-	-	-	-	-	-				
St. Brown, E.       GXGI       III       III       III       III       III       III       P <th< td=""><td></td><td></td><td></td><td></td><td></td><td></td><td></td><td></td><td>-</td><td></td><td>-</td><td></td><td></td><td></td><td>-</td><td></td><td></td><td></td><td>_</td><td></td><td></td></th<>									-		-				-				_		
Stepaniak, Simon         RAIFIN         <									-	-	-	-	-	-	-	-	-	3	0	0	t
Sternberger, Jace         P						R/NFIN	R/NFIN	R/NFIN	-	-	-		-		-	-					
Sullvan, Chandon         P         CB         P         P         CB         CB         CB         CB         P         -									-	-	-		-		-	-	-				
Summers.Typ         P         P         P         IB         P <t< td=""><td></td><td></td><td></td><td></td><td></td><td></td><td></td><td></td><td>-</td><td>-</td><td>-</td><td></td><td></td><td></td><td>-</td><td>-</td><td></td><td></td><td></td><td></td><td></td></t<>									-	-	-				-	-					
Taylor, Lane         RG         GXGI         IR									-	-	-	-	-		-	-	-				1
Argor, Maik         P         P         P         WR         P <t< td=""><td></td><td></td><td></td><td></td><td></td><td></td><td></td><td></td><td>-</td><td>-</td><td>-</td><td></td><td></td><td></td><td>-</td><td>-</td><td></td><td></td><td></td><td></td><td>t</td></t<>									-	-	-				-	-					t
Taylor, Patrick         RNFIN				Р	WB		Р	Р	-	-	-		-		-	-	-	7			
$ \begin{array}{c c c c c c c c c c c c c c c c c c c $																					t
Organ         Organ <th< td=""><td></td><td></td><td></td><td></td><td></td><td></td><td></td><td></td><td></td><td></td><td></td><td></td><td></td><td></td><td></td><td></td><td></td><td></td><td></td><td></td><td>t</td></th<>																					t
Addes-Scanting, M.         P         P         WR         WR         WR         VR         -<											-										t
Wagner, Rick         P         RI         P         P         P         RI         RI         r.         <											-		_			-					┢
Millians, Deder         PS         PS         PS         PS         P         PS         -         -         -         -         -         1         0         0           Willians, Jamaal         P         P         PS         PS         PS         -         -         -         -         -         1         0         0           Willians, Jamaal         P         P         PS         RB         RB         PS         -         -         -         -         -         1         0         0           Willians, Jamaal         P         P         PS         RB         RB         -         -         -         -         -         1         0         0           Willians, Jamaal         P         P         PS         PS         PS         -         -         -         -         -         -         1         0         0           Willians, Jamaal         P         P         PS         PS         PS         -         -         -         -         -         -         -         -         -         -         -         -         -         -         0         0         0																					t
Williams, Jamaal         P         P         P         RB         P         RB         RB         -         -         -         -         -         -         -         7         3         0           Winfree, Juwann         ^         ^         ^         ^         PS         PS         PS         -         -         -         -         -         -         7         3         0																					┢
Mining during to the second												-									
																					t

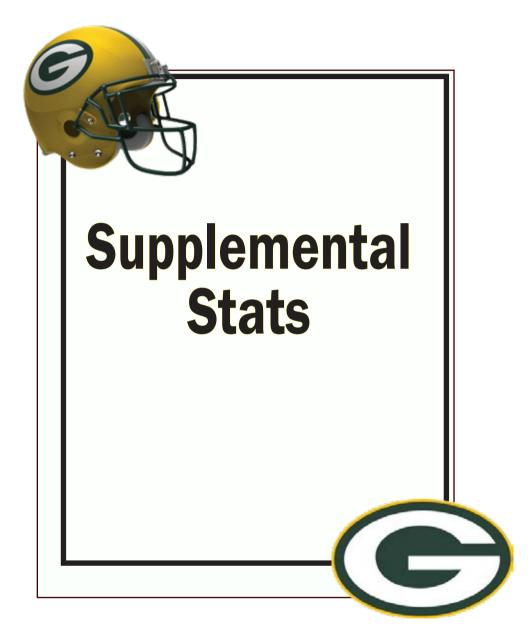
LEGEND:

CAPS=Starter, GXGI=Game Inactive/Injury, P=Player was a substitution, N=On Inactive List, X=Did Not Play (Non-injury), GXGD=Game Inactive, IR=Injured Reserve, NOT=Not on Roster, PS=Practice Squad, R/WFIN=Reserve/NFIN, PSIR=Practice Squad/Injured Reserve, ^=With Other Team

### WEEKLY INACTIVES

9/13	at	Minnesota:	M. Adams, R. Greene, J. Love, P. Nickerson, R. Ramsey, E. St. Brown, B. Turner
9/20		Detroit:	K. Clark, J. Deguara, J. Love, P. Nickerson, R. Ramsey, L. Taylor
9/27	at	New Orleans:	D. Adams, K. Clark, J. Deguara, J. Love, P. Nickerson, R. Ramsey
10/5		Atlanta:	D. Adams, K. Clark, R. Gary, J. Love, M. Lewis, P. Nickerson
10/18	at	Tampa Bay:	T. Ervin, K. King, J. Love
10/25	at	Houston:	D. Bakhtiari, T. Ervin, A. Jones, K. King, T. Lancaster, J. Love, D. Savage
11/1		Minnesota:	D. Bakhtiari, R. Greene, A. Jones, K. King, J. Love, R. Ramsey, B. Winn
11/5	at	San Francisco:	
11/15		Jacksonville:	
11/22	at	Indianapolis:	
11/29		Chicago:	
12/6		Philadelphia:	
12/13	at	Detroit:	
12/19 or 12	/20	Carolina:	
12/27		Tennessee:	
1/3/21	at	Chicago:	
SEASON	N TOTALS:	D. Adams, (2), M.	Adams (1), D. Bakhtiari (2), K. Clark (3), J. Deguara (2), T. Ervin (2), R. Gary (1),

R. Greene (2), A. Jones (2), K. King (3), T. Lancaster (1), M. Lewis (1), J. Love (7), P. Nickerson (4), R. Ramsey (4), D. Savage (1), E. St. Brown (1), L. Taylor (1), B. Turner (1), B. Winn (1)



### TEAM STATS

#### GREEN BAY PACKERS / REGULAR SEASON WEEK 8 / THROUGH SUNDAY, NOVEMBER 1, 2020

MATT LAFLEUR (7 GAMES)

WON 5,	LOS	r <b>2</b>		
09/13	W	43-34	at Minnesota	
09/20	W	42-21	Detroit	
09/27	W	37-30	at New Orleans	
10/05	W	30-16	Atlanta	
10/18	L	10-38	at Tampa Bay	15,540
10/25	W	35-20	at Houston	12,618
11/01	L	22-28	Minnesota	

2020 TEAM STATISTIC	· c	
2020 TEAM OFAIIOIN	GB	OPP.
FIRST DOWNS	162	150
Rushing	44	55
Passing	102	81
Penalty	16	14
Third Down-Made/Att	42/85	32/75
Third Down Efficiency	49.4%	42.7%
Fourth Down-Made/Att	7/12	4/9
Fourth Down Efficiency	58.3%	44.4%
TOTAL NET YARDS	2,762	2,426
Avg. Per Game	394.6	346.6
Total Plays	449	409
Avg. Per Play	6.2	5.9
NET YARDS RUSHING	902	833
Avg. Per Game	128.9	119.0
Total Rushes	191	179
Avg. Per Rush	4.7	4.7
NET YARDS PASSING	1,860	1,593
Avg. Per Game	265.7	227.6
Sacked/Yards Lost	9/88	16/118
Gross Yards	1,948	1,711
Attempts/Completions	249/164	214/153
Pct. of Completion	65.9%	71.5%
Had Intercepted	2	2
PUNTS/AVERAGE	19/45.1	25/43.9
Net Punting Average	38.7	41.8
PUNT RETURN/AVG.	6/5.3	7/9.0
KICKOFF RETURN/AVG.	11/20.5	
INTERCEPTION RETURN/AVG.	2/1.5	2/34.5
PENALTIES/YARDS	39/364	36/287
FUMBLES/BALL LOST	3/1	5/2
TOUCHDOWNS	27	23
Rushing	6	10
Passing	20	12
Returns	1	1
EXTRA POINTS/ATTEMPTS	24/25	19/20
TWO POINT CONVERSION/ATT.	2/2	3/3
FIELD GOALS/ATTEMPTS	9/9	8/10
AVG. TIME OF POSSESSION	32:52	27:08

SCORE BY PERIODS		Q1		Q2	Q3	Q4		OT	PTS
TEAM		40		77	52	50		0	219
OPPONENTS		35		51	47	54		0	187
SCORING	TD	RU	PA	RT	K-PAT	FG	2PT	S	PTS
M. Crosby	0	0	0	0	24/25	9/9	0	0	51
D. Adams	7	0	7	0	0/0	0/0	0	0	42
A. Jones	7	5	2	0	0/0	0/0	0	0	42
R. Tonyan	5	0	5	0	0/0	0/0	0	0	30
A. Lazard	2	0	2	0	0/0	0/0	0	0	12
J. Williams	1	1	0	0	0/0	0/0	2	0	10
M. Lewis	1	0	1	0	0/0	0/0	0	0	6
J. Sternberger	1	0	1	0	0/0	0/0	0	0	6
C. Sullivan	1	0	0	1	0/0	0/0	0	0	6
M. Taylor	1	0	1	0	0/0	0/0	0	0	6
M. Valdes-Scantling	1	0	1	0	0/0	0/0	0	0	6
J. Alexander	0	0	0	0	0/0	0/0	0	1	2
TEAM	27	6	20	1	24/25	9/9	2	1	219
OPPONENTS	23	10	12	1	19/20	8/10	3	0	187

RUSHING	NO.	YD		AVG		LONG		TD
A. Jones	75	38	9	5.2		75t		5
J. Williams	68	29	4	4.3		25		1
A. Dillon	23	97	7	4.2		20		0
A. Rodgers	10	54		5.4		13		0
T. Ervin	4	43		10.8		21		0
A. Lazard	2	17		8.5		19		0
M. Valdes-Scantling	2	13		6.5		9		0
T. Boyle	7	-5		-0.7		0		0
TEAM	191	90		4.7		75t		6
OPPONENTS	179	83	3	4.7		49		10
RECEIVING	TAR	NO.	YDS		AVG	LON	3	TD
D. Adams	58	43	502		11.7	45t		7
R. Tonyan	27	23	309		13.4	45		5
J. Williams	25	23	183		8.0	29		0
A. Jones	28	18	161		8.9	30		2
M. Valdes-Scantling	35	16	261		16.3	45t		1
A. Lazard	17	13	254		19.5	72		2
J. Sternberger	10	7	85		12.1	27		1
T. Ervin	9	6	33		5.5	8		0
D. Shepherd	7	4	43		10.8	19		0
M. Taylor	5	4	52		13.0	26		1
M. Lewis	8	3	31		10.3	18t		1
J. Deguara	2	1	12		12.0	12		0
A. Dillon	1	1	16		16.0	16		0
A. Rodgers	1	1	-6		6.0	-6		0
E. St. Brown	5	1	12		12.0	12		0
TEAM	238	164	1,94		1.9	72		20
OPPONENTS	208	153	1,71	1 1	1.2	52t		12
INTERCEPTIONS	NO.	YD	S	AVG		LONG		TD
C. Sullivan	1	7		7.0		7t		1
J. Alexander	1	-4		-4.0		-4		0
TEAM	2	3		1.5		7t		1
OPPONENTS	2	69		34.5		37		1
FUMBLES	FUN	I I	.ST	FF 0		REC 0		TD
A. Rodgers	1		1 0	0				0
T. Boyle	1					1		0
A. Jones	1		0	0		0		0
TEAM	3		1	0		1		0
OPPONENTS	6		2	0		1		0
PUNTING	NO.	YDS	AVG	NET	TB	IN	LG	В
J. Scott	19	857	45.1	38.7	1	8	62	1
TEAM	19	857	45.1	38.7	1	8	62	1
OPPONENTS	25	1,098	43.9	41.8	1	6	67	0
PUNT RETURNS	RET	FC	YDS		VG	LONG	i i	TD
T. Ervin	4	7	20		i.0	11		0
D. Shepherd	1	4	6		6.0	6		0
J. Jackson	1	0	6		6.0	6		0
TEAM	6	11	32		.3	11		0
OPPONENTS	7	2	63	9	.0	14		0
KICKOFF RETURNS	NO.	YD	S	AVG		LONG		TD
T. Ervin	7	13	6	19.4		34		0
D. Shepherd	4	89	9	22.3		27		0
TEAM	11	22	5	20.5		34		0
OPPONENTS	13	29	4	22.6		38		0
FIELD GOALS	1-19	20-	29	30-39		40-49		50+
M. Crosby	<b>1-19</b> 0/0	<b>20-</b> 0/		<b>30-39</b> 4/4		<b>40-49</b> 4/4		50+ 1/1
			0					
M. Crosby	0/0	0/	0 0	4/4		4/4		1/1

M. Crosby: (316, 436) (436, 356) (526, 336, 496) (486) (396) (-) (-) OPP: (356) (57WR) (456, 356, 346) (236) (506) (41WL, 386, 296)

2-Pt Conv: J. Williams 2, TM 2-2, OPP 3-3

PASSING	ATT	CMP	YDS	CMP%	YDS/ATT	TD	TD%	INT	INT%	LONG	SACK/	LOST	RATING
A. Rodgers	249	164	1,948	65.9	7.8	20	8.0	2	0.8	72	8/	77	113.0
T. Boyle	0	0	0			0		0			1/	11	
TEAM	249	164	1,948	65.9	7.8	20	8.0	2	0.8	72	9/	88	113.0
OPPONENTS	214	153	1,711	71.5	8.0	12	5.6	2	0.9	52t	16/	118	109.8

### **DEFENSIVE STATS**

#### 2020 REGULAR SEASON GREEN BAY PACKERS DEFENSIVE STATS (THROUGH WEEK 8)

			(TH	ROUGH	WEEK 8)					
PLAYER	SOLO	ASST.	TOTAL	TFL	SACKS/YDS.	QBH	FR	FF	INT./YDS.	PD
K. Barnes	24	21	45	3	1.0/5.0	1	0	0	0/0	0
A. Amos	22	9	31	2	1.0/12.0	2	1	0	0/0	1
D. Savage	20	11	31	1	0.0/0.0	0	0	0	0/0	1
C. Kirksey	19	8	27	0	0.0/0.0	0	0	0	0/0	0
Z. Smith	17	9	26	8	6.0/48.0	11	1	1	0/0	0
J. Alexander	21	4	25	2	1.0/4.0	1	0	0	1/-4	3
T. Summers	16	6	22	0	0.0/0.0	0	0	0	0/0	0
R. Greene	13	6	19	1	1.0/11.0	1	0	0	0/0	2
J. Jackson	15	2	17	1	0.0/0.0	0	0	0	0/0	1
W. Redmond	11	6	17	0	0.0/0.0	2	0	0	0/0	1
K. King	12	4	16	0	0.0/0.0	0	0	0	0/0	0
P. Smith	11	4	15	1	0.5/2.5	2	0	0	0/0	0
K. Keke	7	7	14	1	2.0/13.0	2	0	1	0/0	1
C. Sullivan	9	4	13	0	0.0/0.0	0	0	0	1/7	3
D. Lowry	5	8	13	1	1.0/9.0	1	0	0	0/0	0
K. Clark	8	3	11	0	0.0/0.0	0	0	0	0/0	0
T. Lancaster	3	7	10	0	0.0/0.0	0	0	0	0/0	0
K. Martin	7	2	9	1	0.0/0.0	0	0	0	0/0	0
R. Gary	4	5	9	1	1.5/12.5	5	0	0	0/0	0
M. Adams	3	5	8	1	0.0/0.0	0	0	0	0/0	0
0. Burks	4	1	5	0	0.0/0.0	0	0	1	0/0	0
J. Garvin	2	2	4	0	0.0/0.0	0	0	0	0/0	0
V. Scott	3	0	3	2	1.0/1.0	1	0	0	0/0	0
B. Winn	1	2	3	0	0.0/0.0	0	0	0	0/0	1
H. Black	2	0	2	0	0.0/0.0	0	0	1	0/0	0
K. Hollman	2	0	2	0	0.0/0.0	0	0	0	0/0	2
TOTALS	261	136	397	26	16.0/118.0	29	2	4	2/3	16
			DEF	ENSIVE	SCORES					

INT (1) (8:37) M.Stafford pass short left intended for D.Amendola INTERCEPTED by C.Sullivan at DET 7. C.Sullivan for 7 yards. vs. DET (09/20/20)

FR (0)

Safety (1) (11:43) K.Cousins sacked in End Zone for -4 yards, SAFETY (J.Alexander). @ MIN (09/13/20) SPECIAL TEAMS BIG PLAYS

FR (0)

Regular Season defensive and special teams statistics are based on press box statistics.

### SPECIAL TEAMS STATS

	2020 REGULAR SEASON SPECIAL TEAMS STATS													
PLAYER	TACKLES	SOLO	ASSISTS	FOR FUMBLES	FUMBLE REC	BLKD FG	<b>BLKD PAT</b>	BLKD PUNT						
Oren Burks	3	3	0	1	0	0	0	0						
Vernon Scott	3	3	0	0	0	0	0	0						
Ty Summers	3	2	1	0	0	0	0	0						
Krys Barnes	2	2	0	0	0	0	0	0						
Raven Greene	2	1	1	0	0	0	0	0						
John Lovett	2	1	1	0	0	0	0	0						
Will Redmond	2	1	1	0	0	0	0	0						
Jamaal Williams	2	2	0	0	0	0	0	0						
Henry Black	1	1	0	0	0	0	0	0						
Hunter Bradley	1	0	1	0	0	0	0	0						
Equanimeous St. Brown	1	1	0	0	0	0	0	0						
James Burgess	1	1	0	0	0	0	0	0						
Ka'dar Hollman	1	0	1	0	0	0	0	0						
Dexter Williams	1	1	0	0	0	0	0	0						
2020 TOTALS	25	19	6	1	0	0	0	0						
OPPONENTS	21	13	8	Ó	1	0	0	1						

### **OPPONENT STATS**

#### SAN FRANCISCO 49ERS / REGULAR SEASON WEEK 8 / THROUGH SUNDAY, NOVEMBER 1, 2020

WON 4, LOST 4			
09/13	L	20-24	Arizona
09/20	W	31-13	at N.Y. Jets
09/27	W	36-9	at N.Y. Giants
10/04	L	20-25	Philadelphia
10/11	L	17-43	Miami
10/18	W	24-16	L.A. Rams
10/25	W	33-6	at New England
11/01	L	27-37	at Seattle
		2020 TEAM	STATISTICS

	SF	OPP.
FIRST DOWNS	182	160
Rushing	52	52
Passing	114	86
Penalty	16	22
Third Down-Made/Att	40/92	38/96
Third Down Efficiency	43.5%	39.6%
Fourth Down-Made/Att	3/8	5/9
Fourth Down Efficiency	37.5%	55.6%
TOTAL NET YARDS	3,029	
Avg. Per Game	378.6	314.6
Total Plays	521	484
Avg. Per Play	5.8	5.2
NET YARDS RUSHING	1,016	845
Avg. Per Game	127.0	105.6
Total Rushes	224	210
Avg. Per Rush	4.5	4.0
NET YARDS PASSING	2,013	1,672
Avg. Per Game	251.6	209.0
Sacked/Yards Lost	22/167	14/80
Gross Yards	2,180	1,752
Attempts/Completions	275/186	260/165
Pct. of Completion	67.6%	63.5%
Had Intercepted	8	8
PUNTS/AVERAGE	25/46.8	30/48.5
Net Punting Average	41.2	43.4
PUNT RETURN/AVG.	9/10.2	11/7.1
KICKOFF RETURN/AVG.	12/20.1	21/22.2
INTERCEPTION RETURN/AVG.	8/9.8	8/17.8
PENALTIES/YARDS	48/438	44/383
FUMBLES/BALL LOST	8/3	11/2
TOUCHDOWNS	26	18
Rushing	14	5
Passing	12	12
Returns	0	1
EXTRA POINTS/ATTEMPTS	22/23	15/17
TWO POINT CONVERSION/ATT.	0/3	1/1
FIELD GOALS/ATTEMPTS	10/11	16/18
AVG. TIME OF POSSESSION	32:27	27:33

SCORE BY PER	IODS		Q1	Q2	Q3	Q4	4	OT	PTS
TEAM			44	71	34	59	9	0	208
OPPONENTS			38	41	36	51	3	0	173
SCORING	TD	RU	PA	RT	K-PAT	FG	2PT	S	PTS
R. Gould	0	0	0	0	22/23	10/11	0	0	52
J. McKinnon	5	4	1	0	0/0	0/0	0	0	30
J. Wilson Jr.	5	4	1	0	0/0	0/0	0	0	30
B. Aiyuk	4	2	2	0	0/0	0/0	0	0	24
K. Juszczyk	2	2	0	0	0/0	0/0	0	0	12
G. Kittle	2	0	2	0	0/0	0/0	0	0	12
R. Mostert	2	1	1	0	0/0	0/0	0	0	12
J. Reed	2	0	2	0	0/0	0/0	0	0	12
K. Bourne	1	0	1	0	0/0	0/0	0	0	6
R. Dwelley	1	0	1	0	0/0	0/0	0	0	6
J. Hasty	1	1	0	0	0/0	0/0	0	0	6
D. Samuel	1	0	1	0	0/0	0/0	0	0	6
TEAM	26	14	12	0	22/23	10/11	0	0	208
OPPONENTS	18	5	12	1	15/17	16/18	1	0	173

2-Pt Conv: TM 0-3, OPP 1-1

EMBER I, ZUZU								
RUSHING	NO. 51	YDS 303		AVG 5.9	L	ONG 80t		TD
R. Mostert J. McKinnon	47	209		5.9 4.4		55		1 4
J. Wilson Jr.	38	209		4.4		17		4
J. Hasty	32	132		4.1		20		4
B. Aiyuk	4	69		17.3		20 38t		2
T. Coleman	21	50		2.4		12		0
K. Juszczyk	7	36		5.1		10		2
J. Garoppolo	10	25		2.5		9		0
G. Kittle	2	17		8.5		9		ő
D. Samuel	6	14		2.3		10		ő
N. Mullens	6	-2		-0.3		3		0
TEAM	224	1,01		4.5		80t		14
OPPONENTS	210	845		4.0		25		5
RECEIVING	TAR	NO.	YDS	AV	G	LON	G	TD
G. Kittle	49	37	474	12.		44t		2
B. Aiyuk	43	28	371	13.		35		2
K. Bourne	40	25	352	14.	1	25		1
D. Samuel	22	16	185	11.	6	35		1
J. McKinnon	29	21	157	7.5	5	26		1
R. Mostert	12	11	150	13.		76t		1
K. Juszczyk	14	9	114	12.		41		0
J. Reed	16	11	85	7.7		18t		2
T. Taylor	16	9	77	8.6		29		0
J. Wilson Jr.	7	6	75	12.		19t		1
R. Dwelley	9	6	70	11.		20		1
T. Coleman	4	3	34	11.		18		0
J. Hasty	4	3	27	9.0		16		0
M. Sanu	1	1	9	9.0		9		0
D. Pettis	1	0	0	0.0		0		0
TEAM	267	186	2,180	11.		76t		12
OPPONENTS	248	165	1,748	10.	6	70		12
INTERCEPTIONS	NO.	YDS		VG	L	ONG		TD
J. Taylor	2	8		4.0		8		0
F. Warner	2	3		1.5		3		0
E. Moseley	1	51		i1.0		51		0
J. Tartt	1	16		6.0		16		0
J. Verrett	1	0		0.0		0		0
A. Al-Shaair	1	0		0.0		0		0
TEAM	8	78 142		9.8		51 30t		0
OPPONENTS	8	142	1	7.8		301		1
FUMBLES	FUN			FF		REC		TD
N. Mullens	3	1		0		1		0
D. Pettis	1	1		0 0		0 0		0
C. Beathard	1	1		0		0		0
J. Garoppolo	2	(		0		1		0 0
L. Tomlinson	0	(		0		1		
B. Aiyuk	1	(		0		0		0
J. Hasty J. Wilson Jr.	Ó	(		0		1		0
TEAM	8	3		0		4		0
OPPONENTS	11	2		0		7		0
PUNTING				-				B
M. Wishnowsky	NO. 25	YDS 1,169	AVG 46.8	NET 41.2	<b>TB</b>	IN 12	LG 59	1
TFAM	25			11.2	1	12	59	1
16700	30			13.4	3	13	65	0
OPPONENTS					-			
OPPONENTS								TD
PUNT RETURNS	RET	FC	YDS	AVG		LON	i	
PUNT RETURNS T. Taylor	RET 5	6	58	11.6	;	20	i	0
PUNT RETURNS T. Taylor R. James	<b>RET</b> 5 2	6 1	58 20	11.6 10.0	;	20 12	i	0 0
PUNT RETURNS T. Taylor R. James D. Pettis	<b>RET</b> 5 2 2	6 1 2	58 20 14	11.6 10.0 7.0	; )	20 12 8	i	0 0 0
PUNT RETURNS T. Taylor R. James D. Pettis TEAM	80 RET 5 2 2 2 9	6 1 2 9	58 20 14 <b>92</b>	11.6 10.0 7.0 <b>10.2</b>	; )	20 12 8 20	i	0 0 0 0
PUNT RETURNS T. Taylor R. James D. Pettis TEAM OPPONENTS	RET 5 2 2 9 11	6 1 2 9 9	58 20 14 92 78	11.6 10.0 7.0 <b>10.2</b> 7.1	; ) ?	20 12 8 20 15	i	0 0 0 0
PUNT RETURNS T. Taylor R. James D. Pettis TEAM OPPONENTS KICKOFF RETURNS	RET 5 2 2 9 11 NO.	6 1 2 9 9 9	58 20 14 92 78	11.6 10.0 7.0 10.2 7.1	; ) !	20 12 8 20 15 0NG	i	0 0 0 0 0
PUNT RETURNS T. Taylor R. James D. Pettis TEAM OPPONENTS KICKOFF RETURNS J. McKinnon	RET 5 2 2 9 11 NO. 5	6 1 2 9 9 9 <u>YDS</u> 107	58 20 14 92 78	11.6 10.0 7.0 10.2 7.1 VG 11.4	; ) ? L	20 12 8 20 15 0NG 29	j 	0 0 0 0 0 7D
PUNT RETURNS T. Taylor R. James D. Pettis TEAM OPPONENTS KICKOFF RETURNS J. MCKINNON R. James	RET 5 2 2 9 11 NO. 5 3	6 1 2 9 9 9 <b>9</b> 107 60	58 20 14 92 78	11.6 10.0 7.0 10.2 7.1 VG 11.4 20.0	; ) <u>?</u>	20 12 8 20 15 0NG 29 21	3	0 0 0 0 0 7D 0 0
PUNT RETURNS T. Taylor R. James D. Petis TEAM OPPONENTS KICKOFF RETURNS J. McKinnon R. James J. Hasty	RET 5 2 2 9 11 NO. 5 3 2	6 1 2 9 9 9 7DS 107 60 36	58 20 14 92 78 2 2 2 1	11.6 10.0 7.0 10.2 7.1 10.2 7.1 10.2 7.1 10.2 7.1 10.2 7.1 10.2 7.1 10.2 7.1 10.2 7.1 10.2 7.0 10.2 7.0 10.2 7.0 10.2 7.0 10.2 7.0 10.2 7.0 10.2 7.0 10.2 7.0 10.2 7.0 10.2 7.0 10.2 7.0 10.2 7.0 10.2 7.0 10.2 7.0 10.2 7.0 10.2 7.0 10.2 7.0 10.2 7.0 7.0 10.2 7.0 7.0 10.2 7.1 7.1 7.1 7.1 7.1 7.1 7.1 7.1 7.1 7.1	; ) !	20 12 8 20 15 0NG 29 21 20	j	0 0 0 0 0 70 0 0 0
PUNT RETURNS T. Taylor R. James D. Pettis TEAM OPPONENTS XICKOFF RETURNS J. McKinnon R. James J. Hasty J. Hasty K. White	RET 5 2 2 9 11 NO. 5 3 2 1	6 1 2 9 9 9 107 60 36 20	58 20 14 92 78 2 2 2 1 2 2 1 2	11.6 10.0 7.0 <b>10.2</b> 7.1 1.4 20.0 8.0 20.0	; ) !	20 12 8 20 15 0NG 29 21 20 20	j 	0 0 0 0 0 0 0 0 0 0 0 0
PUNT RETURNS T. Taylor R. James D. Pettis TEAM OPPONENTS KICKOFF RETURNS J. McKinnon R. James J. Hasty K. White D. Pettis	RET 5 2 2 9 11 NO. 5 3 2 1 1	6 1 2 9 9 107 60 36 20 18	58 20 14 92 78 2 2 2 2 1 2 2 1 2 2 1 2 1 2 1 2 1	11.6 10.0 7.0 10.2 7.1 1.4 20.0 8.0 20.0 8.0 8.0	; 2 L	20 12 8 20 15 0NG 29 21 20 20 18	3	0 0 0 0 0 0 0 0 0 0 0 0 0
PUNT RETURNS T. Taylor R. James D. Pettis TEAM OPPONENTS KICKOFF RETURNS J. McKinnon R. James J. Hasty K. White D. Pettis TEAM	RET 5 2 2 9 11 NO. 5 3 2 1 1 1	6 1 2 9 9 7 07 60 36 20 18 241	58 20 14 92 78 2 2 2 2 1 2 2 1 2 2 1 2 2 1 2 2 1 2 2 1 2 2 1 2 2 1 2 2 2 2 1 2 2 2 2 2 2 2 1 4 1 4	11.6 10.0 7.0 10.2 7.1 11.4 20.0 8.0 20.0 8.0 20.0 8.0 20.1	; ; 	20 12 8 20 15 0NG 29 21 20 20 18 29		0 0 0 0 0 0 0 0 0 0 0 0 0 0
PUNT RETURNS T. Taylor R. James D. Pettis TEAM OPPONENTS KICKOFF RETURNS J. McKinnon R. James J. Hasty K. White D. Pettis TEAM OPPONENTS	RET 5 2 2 9 11 NO. 5 3 2 1 1	6 1 2 9 9 107 60 36 20 18	58 20 14 92 78 2 2 2 2 1 2 2 1 2 2 1 2 2 1 2 2 1 2 2 1 2 2 1 2 2 1 2 2 2 2 1 2 2 2 2 2 2 2 1 4 1 4	11.6 10.0 7.0 10.2 7.1 1.4 20.0 8.0 20.0 8.0 8.0	; ; 	20 12 8 20 15 0NG 29 21 20 20 18		0 0 0 0 0 0 0 0 0 0 0 0 0
PUNT RETURNS T. Taylor R. James D. Pettis TEAM OPPONENTS KICKOFF RETURNS J. McKinnon R. James J. Hasty K. White D. Pettis TEAM OPPONENTS FIELD GOALS	RET 5 2 9 11 NO. 5 3 2 1 1 1 2 1 1 2 1 1 2 1 1 1 9	6 1 2 9 9 7 0 8 60 36 6 20 18 241 467 20-2	58 20 14 92 78 2 2 2 2 1 2 1 2 2 1 2 2 2 2 2 2 2 2 2	11.6 10.0 7.0 10.2 7.1 11.4 20.0 8.0 20.0 8.0 20.0 8.0 20.1 22.2 20-39	; 2 L	20 12 8 20 15 0NG 29 21 20 20 18 29 42 42		0 0 0 0 0 0 0 0 0 0 0 0 0 0 0 0 0 0 0
PUNT RETURNS T. Taylor R. James D. Pettis POPPONENTS KUKCOFF RETURNS J. McKinonn R. James J. Hasty K. White J. Hasty FEAM OPPONENTS FEAM OPPONENTS FELD COALS R. Gould	RET           5           2           9           11           NO.           5           3           2           1           12           21           1-19           0/0	6 1 2 9 9 7 07 60 36 20 18 241 467 20-2 2/2	58 20 14 92 78 2 2 2 2 1 2 1 2 2 1 2 2 2 2 2 2 2 2 2	11.6 10.0 7.0 10.2 7.1 10.2 7.1 10.2 7.1 10.2 7.1 10.2 7.1 10.2 7.1 10.2 7.1 10.2 7.1 10.2 7.1 10.2 7.1 10.2 7.1 10.2 7.1 10.2 7.0 10.2 7.0 10.2 7.0 10.2 7.0 10.2 7.0 10.2 7.0 10.2 7.1 10.2 7.0 10.2 7.0 10.2 7.10 10.2 7.1 10.2 10.2 7.1 10.2 7.1 10.2 7.1 10.2 7.1 10.2 7.1 10.2 7.1 10.2 7.1 10.2 7.1 10.2 7.1 10.2 7.1 7.1 10.2 1	; 2 L	20 12 8 20 15 0NG 29 21 20 20 18 29 42 42 42 42	2	0 0 0 0 0 0 0 0 0 0 0 0 0 0 0 0 0 0 0
PUNT RETURNS T. Taylor R. James D. Pettis TEAM OPPONENTS KICKOFF RETURNS J. McKinnon R. James J. Hasty K. White D. Pettis TEAM OPPONENTS FIELD GOALS	RET 5 2 9 11 NO. 5 3 2 1 1 1 2 1 1 2 1 1 2 1 1 1 9	6 1 2 9 9 7 0 8 60 36 6 20 18 241 467 20-2	58 20 14 92 78 2 2 2 2 1 2 1 2 2 1 2 2 2 2 2 2 2 2 2	11.6 10.0 7.0 10.2 7.1 11.4 20.0 8.0 20.0 8.0 20.0 8.0 20.1 22.2 20-39	; 2 L	20 12 8 20 15 0NG 29 21 20 20 18 29 42 42		0 0 0 0 0 0 0 0 0 0 0 0 0 0 0 0 0 0 0

R. Gould: (526, 246) (46G) (526, 326, 55WR, 26G) (-) (37G) (49G) (416, 32G) (-) OPP: (52WR, 56G, 49WR) (41G, 25G) (52G, 42G, 47G) (35G) (26G, 50G, 29G, 31G, 49G) (42G) (40G, 41G) (48G)

PASSING	ATT	CMP	YDS	CMP%	YDS/ATT	TD	TD%	INT	INT%	LONG	SACK/	LOST	RATING
J. Garoppolo	140	94	1,096	67.1	7.8	7	5.0	5	3.6	76t	11/	77	92.4
N. Mullens	98	69	852	70.4	8.7	4	4.1	3	3.1	38	8/	61	97.8
C. Beathard	37	23	232	62.2	6.3	1	2.7	0	0.0	20	3/	29	89.0
M. Wishnowsky	1	0	0	0.0	0.0	0	0.0	0	0.0	00	0/	0	39.6
TEAM	276	186	2,180	67.4	7.9	12	4.3	8	2.9	76t	22/	167	93.6
OPPONENTS	260	165	1,752	63.5	6.7	12	4.6	8	3.1	70	14/	80	85.6

### **OFFENSE - TEAM STATS - GAME-BY-GAME**

				2020	REGULA	R SEASON		S GAME-	BY-GAN	IE OFFE	NSE						
	09/13	09/20	09/27	10/05	10/18	10/25	11/01	11/05	11/15	11/22	11/29	12/06	12/13	12/20	12/27	01/03	
	@		@		@	@		0		@			@			@	
	MIN	DET	NO	ATL	TB	HOU	MIN	SF	JAX	IND	CHI	PHI	DET	CAR	TEN	CHI	Totals
FIRST DOWNS	31	26	24	22	13	22	24										162
Total	11	26	24 6	4	4	5	24 5										44
Rushing Passing	17	9 13	ь 14	4	4 9	5 15	э 17										44 102
Penalty	3	4	4	1	0	2	2										16
THIRD DOWNS						-	-										
Attempts	11	12	11	11	17	12	11										85
Converted	6	6	5	6	7	7	5										42
Percentage	54.5%	50.0%	45.5%	54.5%	41.2%	58.3%	45.5%										49.4%
FOURTH DOWNS																	
Attempts	2	1	2	2	0	0	5										12
Converted	1	1	1	1	0	0	3										7
Percentage	50.0%	100.0%	50.0%	50.0%	0	0	60.0%										58.3%
TOT. OFFENSE																	
Net Yards	522	488	369	403	201	379	400										2,762
Plays	76	66	59	60	61	61	66										449
Avg./Play	6.9	7.4	6.3	6.7	3.3	6.2	6.1										6.2
RUSHING																	
Net Yards	158	259	98	88	94	96	109										902
Rush. Att.	32	35	26	26	21	27	24										191
Avg./Att.	4.9	7.4	3.8	3.4	4.5	3.6	4.5										4.7
PASSING																	
Net Yards	364	229	271	315	107	283	291										1,860
Attempts	44	30	32	33	35	34	41										249
Completions	32	18	21	27	16	23	27										164
Intercepted	0 364	0 240	0 283	0 327	2 160	0 283	0 291										2
Gross Yards																	1,948
Sacked Yards Lost	0.0 0	1.0 11	1.0 12	1.0 12	5.0 53	0.0 0	1.0 0										9.0 88
	0		12	12	55	U	0										00
ADVANCES Rushes	32	35	26	26	21	27	24										191
Completions	32	18	20	20	16	23	24										164
Totals	64	53	47	53	37	50	51										355
Total Drives	10	10	11	9	12	11	8										71
PENALTIES																	
Number	6	8	2	3	6	5	9										39
Yards	63	60	10	30	76	40	85										364
FUMBLES																	
Number	1	0	0	0	1	0	1										3
Lost	0	0	0	0	0	0	1										1
PUNTING																	
Net Yards	40	128	38	81	325	207	38										857
Punts	1	3	1	2	7	5	1										20
Net Avg.	40.0	42.7	24.0	30.5	42.1	31.3	38.0										38.3
Gross Avg.	40.0	42.7	38.0	40.5	46.4	41.4	38.0										42.9
SCORING																	
Points	43	42	37	30	10	35	22										219
Q1	3	3	3	7	10	7	7										40
02	19	14	10	13	0	14	7										77
Q3	7	17	14	7	0	7	0										52
Q4	14	8	10	3	0	7	8										50
OT	0	0	0	0	0	0	0										0
TD Rushing	1	2	1	0	1 0	1	0										6
TD Passing	4 0	2 0	3 0	4 0	0	4	3 0										20 0
TD KO Returns	0	0	0	0	0	0	0										0
TD Punt Returns TD Sp. Teams	0	0	0	0	0	0	0										0
TD Sp. Teams TD Def. Returns	0	1	0	0	0	0	0										1
FG Attempts	2	2	3	1	1	0	0										9
FG Made	2	2	3	1	1	0	0										9
	1	0	0	0	0	0	0										3 1
Safety		-	-														
Safety 2-Pt Attempts	0	1	0	0	0	0	1										2
Safety 2-Pt Attempts 2-Pt Made	0 0	1 1	0	0	0	0	1										2 2

### **DEFENSE - TEAM STATS - GAME-BY-GAME**

				202	REGULA	R SEASO	N PACKERS	GAME.	RY.GAM		NSE						
	09/13	09/20	09/27	10/05	10/18	10/25	11/01	11/05	11/15	11/22	11/29	12/06	12/13	12/20	12/27	01/03	
	@		@		@	@		@		@			@			@	
	MIN	DET	NO	ATL	TB	HOU	MIN	SF	JAX	IND	CHI	PHI	DET	CAR	TEN	CHI	Totals
FIRST DOWNS																	
Total	25	19	21	24	21	20	20										150
Rushing	10	8	5	8	9	4	11										55
Passing	12 3	10 1	14 2	15 1	9 3	15 1	6 3										81 14
Penalty	3		2	1	5	1	3										14
THIRD DOWNS	6	12	11	12	12	14	8										75
Attempts Converted	3	6	5	3	5	6	0 4										32
Percentage	50.0%	50.0%	45.5%	25.0%	41.7%	42.9%	4 50.0%										42.7%
FOURTH DOWNS	00.070	00.070	10.070	20.070		12.070	00.070										
Attempts	1	1	1	4	0	1	1										9
Converted	0	0	1	2	0	0	1										4
Percentage	0.0%	0.0%	100.0%	50.0%	0	0.0%	100.0%										44.4%
TOT. OFFENSE																	
Net Yards	382	307	397	327	324	365	324										2,426
Plays	49	58	58	68	63	64	49										409
Avg./Play	7.8	5.3	6.8	4.8	5.1	5.7	6.6										5.9
RUSHING																	
Net Yards	134	89	122	78	158	79	173										833
Rush. Att.	22	21	20	25	35	22	34										179
Avg./Att.	6.1	4.2	6.1	3.1	4.5	3.6	5.1										4.7
PASSING																	
Net Yards	248	218	275	249	166	286	151										1,593
Attempts	25	33	36	39	28	39	14										214
Completions	19	20	29	28	17	29	11										153
Intercepted	1	1	0	0	0	0	0										2
Gross Yards	259	244	288	285	166	309	160										1,711
Sacked	2.0	4.0	2.0	4.0	0.0	3.0	1.0										16.0
Yards Lost	11	26	13	36	0	23	9										118
ADVANCES																	
Rushes	22	21	20	25	35	22	34										179
Completions	19	20	29	28	17	29	11										153
Totals	41	41	49	53	52	51	45										332
Total Drives	10	11	11	9	11	12	7										71
PENALTIES					_												
Number	5	7	8	3	0	6	7										36
Yards	20	70	83	23	0	55	36										287
FUMBLES						_											
Number	0	0	3	0	0	2	0										5
Lost	0	0	1	0	0	1	0										2
PUNTING						0.0											
Net Yards	80	271	115	122	192	205	113										1,098
Punts Not Aug	2	5	3	3	5	4	3										25
Net Avg.	40.0 40.0	53.0 54.2	38.3 38.3	37.0 40.7	38.4 38.4	44.8 51.3	34.7 37.7										40.6 43.9
Gross Avg.	40.0	J4.2	30.3	40.7	30.4	01.0	37.7										43.9
SCORING Deinte	34	21	30	16	38	20	28										187
Points Q1	34 7	14	30 7	0	38 0	20	28 7										35
01 02	3	0	10	3	28	0	7										30 51
u2 Q3	0	0	10	6	10	7	14										47
Q4	24	7	3	7	0	13	0										54
OT	0	0	0	0	0	0	0										0
TD Rushing	2	1	0	2	2	0	3										10
TD Passing	2	2	3	0	2	2	1										12
TD KO Returns	0	0	0	0	0	0	0										0
TD Punt Returns	0	0	0	0	0	0	0										0
TD Sp. Teams	0	0	0	0	0	0	0										0
TD Def. Returns	0	0	0	0	1	0	0										1
FG Attempts	1	1	3	1	1	3	0										10
FG Made	1	0	3	1	1	2	0										8
Safety	0	0	0	0	0	0	0										0
2-Pt Attempts	3	0	0	0	0	0	0										3
2-Pt Made	3	0	0	0	0	0	0										3
ТОР	18:44	25:14	28:20	30:22	28:23	31:06	27:48										27:08.1

## SACKS / QB HITS / PASSES DEFENSED

#### **2020 REGULAR SEASON**

				QUARTERBACK SACKS
DATE	OPPONENT	SACKS	YARDS	PLAYERS
09/13	at Minnesota	2.0	11	Jaire Alexander 1.0-4.0, Za'Darius Smith 1.0-7.0
09/20	Detroit	4.0	26	Rashan Gary 1.5-12.5, Vernon Scott 1.0-1.0, Za'Darius Smith 1.0-10.0, Preston Smith 0.5-2.5
09/27	at New Orleans	2.0	13	Kingsley Keke 2.0-13.0
10/05	Atlanta	4.0	36	Za'Darius Smith 3.0-25.0, Raven Greene 1.0-11.0
10/18	at Tampa Bay	0.0	0	
10/25	at Houston	3.0	23	Adrian Amos 1.0-12.0, Krys Barnes 1.0-5.0, Za'Darius Smith 1.0-6.0
11/01	Minnesota	1.0	9	Dean Lowry 1.0-9.0
11/05	at San Francisco			**
11/15	Jacksonville			
11/22	at Indianapolis			
11/29	Chicago			
12/06	Philadelphia			
12/13	at Detroit			
12/20	Carolina			
12/27	Tennessee			**
01/03	at Chicago			
TOTAL	S	16.0	118	ZA'DARIUS SMITH 6.0-48.0, KINGSLEY KEKE 2.0-13.0, RASHAN GARY 1.5-12.5, VERNON SCOTT 1.0-1.0, JAIRE ALEXANDER 1.0-4.0, KRYS BARNES 1.0-5.0, DEAN LOWRY 1.0-9.0, RAVEN GREENE 1.0-11.0, ADRIAN AMOS 1.0-12.0, PRESTON SMITH 0.5-2.5

			QUARTERBACK HITS
DATE	OPPONENT	QBH	PLAYERS
09/13	at Minnesota	4	Rashan Gary 2, Jaire Alexander 1, Za'Darius Smith 1
09/20	Detroit	7	Rashan Gary 2, Za'Darius Smith 2, Will Redmond 1, Vernon Scott 1, Preston Smith 1
09/27	at New Orleans	2	Kingsley Keke 2
10/05	Atlanta	7	Za'Darius Smith 5, Adrian Amos 1, Raven Greene 1
10/18	at Tampa Bay	4	Rashan Gary 1, Will Redmond 1, Preston Smith 1, Za'Darius Smith 1
10/25	at Houston	4	Za'Darius Smith 2, Adrian Amos 1, Krys Barnes 1
11/01	Minnesota	1	Dean Lowry 1
11/05	at San Francisco		
11/15	Jacksonville		
11/22	at Indianapolis		
11/29	Chicago		
12/06	Philadelphia		
12/13	at Detroit		
12/20	Carolina		
12/27	Tennessee		
01/03	at Chicago		
TOTAL	S	29	ZA'DARIUS SMITH 11, RASHAN GARY 5, WILL REDMOND 2, ADRIAN AMOS 2, PRESTON SMITH 2, KINGSLEY Keke 2, Dean Lowry 1, Raven Greene 1, Jaire Alexander 1, Krys Barnes 1, Vernon Scott 1

			PASSES DEFENSED
DATE	OPPONENT	PD	PLAYERS
09/13	at Minnesota	1	Jaire Alexander 1
09/20	Detroit	4	Chandon Sullivan 2, Josh Jackson 1, Will Redmond 1
09/27	at New Orleans	3	Jaire Alexander 1, Kingsley Keke 1, Billy Winn 1
10/05	Atlanta	4	Ka'dar Hollman 2, Adrian Amos 1, Darnell Savage 1
10/18	at Tampa Bay	0	
10/25	at Houston	4	Raven Greene 2, Jaire Alexander 1, Chandon Sullivan 1
11/01	Minnesota	0	
11/05	at San Francisco		
11/15	Jacksonville		
11/22	at Indianapolis		
11/29	Chicago		
12/06	Philadelphia		
12/13	at Detroit		
12/20	Carolina		
12/27	Tennessee		
01/03	at Chicago		
TOTAL	S	16	JAIRE ALEXANDER 3, CHANDON SULLIVAN 3, RAVEN GREENE 2, KA'DAR HOLLMAN 2, JOSH JACKSON 1, WILL Redmond 1, Adrian Amos 1, Kingsley Keke 1, Darnell Savage 1, Billy Winn 1

## INTERCEPTIONS

INTERCEPTIONS		(AS OF NOV 2, 2020, 3:13 AM PST)	2020 : REGULAR SEASON
PACKERS INTERCEPTIONS			
PLAYERS	TIMES	WHERE/WHEN	
Jaire Alexander	1	1 at Minnesota - (9/13)	
Chandon Sullivan	1	1 Detroit - (9/20)	
2020 TOTALS	2		

#### FUMBLES (AS OF NOV 2, 2020, 3:13 AM PST) 2020 : REGULAR SEASON PLAYER FUMBLES OWN REC YARDS LOST 0 OWN RECOVERED FUMBLED GAMES Aaron Jones Tim Boyle 0 - at Minnesota (9/13); 1 0 1 0 0 - at Tampa Bay (10/18); 1 - vs Minnesota (11/1); Aaron Rodgers 1 0 0 2020 TOTALS 3 1 1 0

## INDIVIDUAL GXG STATS: PUNTING

			2020 REGUI	AR SEASON IND	IVIDUAL GAME	-BY-GAME STATS			
PUNTI	NG:				JK S	COTT			
DATE	OPP.	NO.	YDS	AVG	ТВ	IN 20	LG	NET	BLK
09/13	at Minnesota	1	40	40.0	0	1	40	40.0	0
09/20	Detroit	3	128	42.7	0	3	54	42.7	0
09/27	at New Orleans	1	38	38.0	0	0	38	24.0	0
10/05	Atlanta	2	81	40.5	1	0	44	30.5	0
10/18	at Tampa Bay	7	325	46.4	0	2	55	42.1	0
10/25	at Houston	4	207	51.8	0	1	62	37.6	1
11/01	Minnesota	1	38	38.0	0	1	38	38.0	0
11/05	at San Francisco								
11/15	Jacksonville								
11/22	at Indianapolis								
11/29	Chicago								
12/06	Philadelphia								
12/13	at Detroit								
12/20	Carolina								
12/27	Tennessee								
01/03	at Chicago								
TOTAL	S	19	857	45.1	1	8	62	38.7	1

### INDIVIDUAL GXG STATS: FIELD GOALS

			2020	<b>REGULAR SE</b>	ASON INDIVI	DUAL GAME	-BY-GAME ST	ATS			
FIELD	GOALS:					MASON	CROSBY				
DATE	OPP.	0-19	20-29	30-39	40-49	50+	TOTAL	FGM	FGA	PCT	LG
09/13	at Minnesota	0/0	0/0	1/1	1/1	0/0	2/2	2	2	100.0%	43
09/20	Detroit	0/0	0/0	1/1	1/1	0/0	2/2	2	2	100.0%	43
09/27	at New Orleans	0/0	0/0	1/1	1/1	1/1	3/3	3	3	100.0%	52
10/05	Atlanta	0/0	0/0	0/0	1/1	0/0	1/1	1	1	100.0%	48
10/18	at Tampa Bay	0/0	0/0	1/1	0/0	0/0	1/1	1	1	100.0%	39
10/25	at Houston	0/0	0/0	0/0	0/0	0/0	0/0	0	0	0.0%	0
11/01	Minnesota	0/0	0/0	0/0	0/0	0/0	0/0	0	0	0.0%	0
11/05	at San Francisco										
11/15	Jacksonville										
11/22	at Indianapolis										
11/29	Chicago										
12/06	Philadelphia										
12/13	at Detroit										
12/20	Carolina										
12/27	Tennessee										
01/03	at Chicago										
TOTAL	S	0/0	0/0	4/4	4/4	1/1	9/9	9	9	100.0%	52

## INDIVIDUAL GXG STATS: KICKOFF RETURNS

			2	020 REGUL	AR SEASO	N INDIVID	UAL GAME	-BY-GAME	STATS						
KICKOR	FF RETURNS:			TYLER	ERVIN					DARRIUS S	HEPHERD				
DATE	OPP.	NO.	YDS	AVG	LG	FC	TD	NO.	YDS	AVG	LG	FC	TD		
09/13	at Minnesota	1	18	18.0	18	0	0			PRACTIC	E SQUAD				
09/20	Detroit	2	34	17.0	19	0	0			PRACTIC	E SQUAD				
09/27	at New Orleans	2	30	15.0	17	0	0	0	0	0.0		0	0		
10/05	Atlanta	2	54	27.0	34	0	0	0	0	0.0		0	0		
10/18	at Tampa Bay			GAME INACT	TIVE/INJURY			0	0	0.0		0	0		
10/25	at Houston			GAME INACT	TIVE/INJURY			2	36	18.0	19	0	0		
11/01	Minnesota	0	0	0.0		0	0	2	53	26.5	27	0	0		
11/05	at San Francisco														
11/15	Jacksonville														
11/22	at Indianapolis														
11/29	Chicago														
12/06	Philadelphia														
12/13	at Detroit														
12/20	Carolina														
12/27	Tennessee														
01/03	at Chicago														
TOTAL	S	7	136	19.4	34	0	0	4	89	22.3	27	0	0		

## INDIVIDUAL GXG STATS: PUNT RETURNS

				20	020 RE	GULAR	SEASO	N INDI	VIDUAL	GAME-	BY-GAI	ME STA	TS						
PUNT	RETURNS:			TYLER	ERVIN				,	IOSH JA	CKSON	1			DA	RRIUS S	HEPHE	RD	
DATE	OPP.	NO.	YDS	AVG	LG	FC	TD	NO.	YDS	AVG	LG	FC	TD	NO.	YDS	AVG	LG	FC	TD
09/13	at Minnesota	1	0	0.0		1	0	0	0	0.0		0	0			PRACTIC	E SQUAD		
09/20	Detroit	1	0	0.0		2	0	1	6	6.0	6	0	0			PRACTIC	E SQUAD		
09/27	at New Orleans	0	0	0.0		3	0	0	0	0.0		0	0	0	0	0.0		0	0
10/05	Atlanta	1	11	11.0	11	1	0	0	0	0.0		0	0	0	0	0.0		0	0
10/18	at Tampa Bay		GA	ME INACT	TIVE/INJL	IRY		0	0	0.0		0	0	0	0	0.0		2	0
10/25	at Houston		GA	ME INACT	TIVE/INJL	IRY		0	0	0.0		0	0	1	6	6.0	6	2	0
11/01	Minnesota	1	9	9.0	9	0	0	0	0	0.0		0	0	0	0	0.0		0	0
11/05	at San Francisco																		
11/15	Jacksonville																		
11/22	at Indianapolis																		
11/29	Chicago																		
12/06	Philadelphia																		
12/13	at Detroit																		
12/20	Carolina																		
12/27	Tennessee																		
01/03	at Chicago																		
TOTAL	S	4	20	5.0	11	7	0	1	6	6.0	6	0	0	1	6	6.0	6	4	0

## **SCORING DRIVES**

### PACKERS 2020 REGULAR SEASON SCORING DRIVES

	OPPONENT	40000055	DRIVE		VADDO	OTHE	FIRST			
	OPPONENT	ACQUIRED				QITIME		SCORING PLAY		OPI
09/13	at Minnesota	Kickoff	GB 25	13	63	Q1 7:33	5	M. Crosby: 31-yard FG	3	0
		Kickoff	GB 44	8	31	Q2 3:31	3	M. Crosby: 43-yard FG	8	7
		Punt	GB 40	11	60	Q2 5:25	4	D. Adams: 24-yard pass from A. Rodgers	15	
		Interception		2	45	Q2 0:11	1	M. Valdes-Scantling: 45-yard pass from A. Rodger		
		Downs	GB 39	8	61	Q3 4:11	3	D. Adams: 1-yard pass from A. Rodgers		10
		Kickoff	GB 25	7	75	Q4 3:51	3	A. Lazard: 4-yard pass from A. Rodgers		18
		Kickoff	GB 25	8	75	Q4 4:36	5	A. Jones: 5-yard run	43	26
09/20	Detroit	Kickoff	GB 25	12	50	Q1 4:51	3	M. Crosby: 43-yard FG	3	7
		Kickoff	GB 25	9	75	Q1 4:55	5	Q2: A. Jones: 7-yard pass from A. Rodgers	10	14
		Punt	GB 38	4	62	Q2 0:46	4	R. Tonyan: 11-yard pass from A. Rodgers	17	14
		Kickoff	GB 25	1	75	Q3 0:12	1	A. Jones: 75-yard run	24	14
		Punt	GB 14	12	69	Q3 6:01	4	M. Crosby: 35-yard FG	34	14
		Kickoff	GB 26	7	74	Q4 5:01	3	A. Jones: 14-yard run	42	21
09/27	at New Orleans	Punt	GB 31	10	35	Q1 5:38	3	M. Crosby: 52-yard FG	3	0
		Kickoff	GB 25	12	60	Q1 5:55	4	Q2: M. Crosby: 33-yard FG	6	7
		Punt	50 yard line	. –	50	Q2 1:27	2	A. Lazard: 5-yard pass from A. Rodgers	13	
		Kickoff	GB 25	7	75	Q3 2:02	2	A. Jones: 1-yard run		17
		Kickoff	GB 25	6	75	Q3 3:38	4	M. Lewis: 18-yard pass from A. Rodgers		20
		Fumble	GB 43	7	26	Q4 3:32	2	M. Crosby: 49-yard FG		27
		Punt	GB 36	7	64	Q4 4:36	5	R. Tonyan: 1-yard pass from A. Rodgers		27
0/05	Atlanta		GB 27	7			4	, , , , , , , , , , , , , , , , , , , ,	7	0
0/05	Atlanta	Punt			73	Q1 3:32	4 5	A. Jones: 6-yard pass from A. Rodgers	13	
		Kickoff	GB 25	11	75	Q2 5:10	3	R. Tonyan: 19-yard pass from A. Rodgers	20	
		Punt	50 yard line		50	Q2 0:51		R. Tonyan: 8-yard pass from A. Rodgers		
		Kickoff	GB 49	4	51	Q3 2:02	2	R. Tonyan: 21-yard pass from A. Rodgers	27	9
		Kickoff	GB 25	10	45	Q4 6:57	4	M. Crosby: 48-yard FG		
10/18	at Tampa Bay	Kickoff	GB 25	10	54	Q1 4:33	3	M. Crosby: 39-yard FG	3	0
		Punt	GB 20	11	80	Q1 7:32	6	A. Jones: 1-yard run	10	
10/25	at Houston	Kickoff	GB 25	10	75	Q1 5:39	5	D. Adams: 3-yard pass from A. Rodgers	7	0
		Punt	GB 12	9	88	Q1 4:37	4	Q2: J. Sternberger: 3-yard pass from A. Rodgers	14	0
		Missed FG	GB 31	9	69	Q2 2:24	5	M. Taylor: 1-yard pass from A. Rodgers	21	0
		Kickoff	GB 25	8	75	Q3 4:11	3	D. Adams: 45-yard pass from A. Rodgers	28	7
		Downs	HOU 46	7	46	Q4 3:18	4	J. Williams: 1-yard run	35	13
11/01	Minnesota	Kickoff	GB 25	13	75	Q1 7:59	5	D. Adams: 5-yard pass from A. Rodgers	7	0
	miniooota	Kickoff	GB 28	15	72	Q1 8:54	7	Q2: D. Adams: 1-yard pass from A. Rodgers	14	7
		Punt	GB 26	9	74	Q4 3:05	5	D. Adams: 7-yard pass from A. Rodgers		28
11/05	at San Francisco									
	Jacksonville									
11/22	at Indianapolis									
11/29	Chicago									
12/06	Philadelphia									
12/13	at Detroit									
12/20	Carolina									
12/27	Tennessee									
01/03	at Chicago									
	AVG			8.4	62.9	4:14.74	3.7			
	TOTALS			294	2,202	148:36	131			

# **DRIVE CHARTS - OPENING DRIVES**

						ON	ASON										
			P	ACKEF	S				OPPO	NENT							
			FIRS	T HALF			SECOI	ND HAL	F								
DATE	OPPONENT	PLAYS	YDS	TIME	RESULT	PLAYS	YDS	TIME	RESULT								
09/13	at Minnesota	13	63	7:33	FG	7	32	4:32	Punt	8	75	4:03	TD	6	26	3:03	Punt
09/20	Detroit	12	50	4:51	FG	1	75	0:12	TD	8	75	4:27	TD	3	4	1:39	Punt
09/27	at New Orleans	10	35	5:38	FG	7	75	2:02	TD	3	9	1:52	Punt	12	58	7:03	FG
10/05	Atlanta	9	3:18	Punt	3	4	1:27	Punt	8	67	4:22	TD					
10/18	at Tampa Bay	1:37	Punt	3	9	2:07	Punt	6	43	2:46	FG						
10/25	at Houston	10	75	5:39	TD	8	75	4:11	TD	3	8	2:06	Punt	11	75	6:05	TD
11/01	Minnesota	13	75	7:59	TD	6	38	2:02	Downs	10	73	6:14	TD	10	85	5:00	TD
11/05	at San Francisco																
11/15	Jacksonville																
11/22	at Indianapolis																
11/29	Chicago																
12/06	Philadelphia																
12/13	at Detroit																
12/20	Carolina																
12/27	Tennessee																
01/03	at Chicago																

## **DRIVE EFFICIENCY - GAME-BY-GAME**

			2020	TILUOLA.	II OLNOOI		H WEEK 8	)	0 211020					
DATE	TEAMS	DRIVES	3/0UT	TD	FGA	FGM	PNT	DWN	TRN	SAF	CLK	POINTS	PTS/DRV	EFF
9/13	Green Bay	10	1	5	2	2	1	1	0	1	1	41	4.10	0.700
	at Minnesota	10	2	4	1	1	2	1	1	0	0	34	3.40	0.600
9/20	Green Bay	10	1	4	2	2	3	0	0	0	1	35	3.50	0.600
	Detroit	11	5	3	1	0	5	1	1	0	0	21	1.91	0.273
9/27	Green Bay	11	1	4	3	3	1	1	0	0	1	37	3.36	0.636
	at New Orleans	11	4	3	3	3	3	0	1	0	0	30	2.73	0.545
10/5	Green Bay	9	1	4	1	1	2	1	0	0	1	30	3.33	0.556
	Atlanta	9	3	2	1	1	3	2	0	0	1	16	1.78	0.333
10/18	Green Bay	12	7	1	1	1	7	0	2	0	1	10	0.83	0.167
	at Tampa Bay	11	3	4	1	1	5	0	0	0	1	31	2.82	0.455
10/25	Green Bay	11	5	5	0	0	5	0	0	0	1	35	3.18	0.455
	at Houston	12	5	2	3	2	4	1	1	0	1	20	1.67	0.333
11/1	Green Bay	8	1	3	0	0	1	2	1	0	1	22	2.75	0.375
	Minnesota	7	1	4	0	0	3	0	0	0	0	28	4.00	0.571
11/5	Green Bay													
	at San Francisco													
11/15	Green Bay													
	Jacksonville													
11/22	Green Bay													
	at Indianapolis													
11/29	Green Bay													
	Chicago													
12/6	Green Bay													
	Philadelphia													
12/13	Green Bay													
	at Detroit													
12/20	Green Bay													
	Carolina													
12/27	Green Bay													
	Tennessee													
1/3	Green Bay													
	at Chicago													
TOTALS	PACKERS	71	17	26	9	9	20	5	3	1	7	210	2.96	0.493
	OPPONENTS	71	23	22	10	8	25	5	4	0	3	180	2.54	0.437

## YARDS GAINED BY DOWN

				PAC	KER	S 202	0 RE	GUL	AR S	PACKERS 2020 REGULAR SEASON YARDS GAINED BY DOWN															
PACKERS											OPPONENT														
		1ST DOWN 2ND DOWN 3RD DOWN					OWN	41	'H D(	DWN	1ST DOWN			2ND DOWN			3RD DOWN			4TH DOWN		JWN			
Date	Opponent	Att	Yds	Avg	Att	Yds	Avg	Att	Yds	Avg	Att	Yds	Avg	Att	Yds	Avg	Att	Yds	Avg	Att	Yds	Avg	Att	Yds	Avg
09/13	at Minnesota	35	215	6.1	28	189	6.8	11	116	10.5	2	2	1.0	28	314	11.2	14	44	3.1	6	24	4.0	1	0	0.0
09/20	Detroit	31	235	7.6	22	151	6.9	12	92	7.7	1	10	10.0	26	158	6.1	19	105	5.5	12	44	3.7	1	0	0.0
09/27	at New Orleans	29	211	7.3	17	31	1.8	11	126	11.5	2	1	0.5	26	211	8.1	20	101	5.1	11	66	6.0	1	19	19.0
10/05	Atlanta	27	145	5.4	20	109	5.5	11	129	11.7	2	20	10.0	31	189	6.1	21	74	3.5	12	39	3.3	4	25	6.3
10/18	at Tampa Bay	24	84	3.5	20	58	2.9	17	59	3.5	0	0	0.0	27	104	3.9	24	161	6.7	12	59	4.9	0	0	0.0
10/25	at Houston	27	138	5.1	22	119	5.4	12	122	10.2	0	0	0.0	29	187	6.4	20	113	5.7	14	66	4.7	1	-1	-1.0
11/01	Minnesota	28	149	5.3	22	148	6.7	11	77	7.0	5	26	5.2	22	118	5.4	18	106	5.9	8	97	12.1	1	3	3.0
11/05	at San Francisco																								
11/15	Jacksonville																								
11/22	at Indianapolis																								
11/29	Chicago																								
12/06	Philadelphia																								
12/13	at Detroit																								
12/20	Carolina																								
12/27	Tennessee																								
01/03	at Chicago																								
	TOTALS	201	1,177	5.9	151	805	5.3	85	721	8.5	12	59	4.9	189	1,281	6.8	136	704	5.2	75	395	5.3	9	46	5.1

## **THIRD-DOWN EFFICIENCY**

PACKERS 2020 REGULAR SEASON THIRD DOWN EFFICIENCY													
PACKERS													
Opponent	3rd & 1	3rd & 2	3rd & 3	3rd & 4	3rd & 5	3rd & 6	3rd & 7	3rd & 8	3rd & 9	3rd & 10+	Total		
at Minnesota	1/2	0/0	0/0	0/1	2/2	1/2	2/2	0/0	0/0	0/2	6/11		
Detroit	0/0	1/1	1/2	1/2	0/0	1/2	0/1	1/1	0/0	1/3	6/12		
at New Orleans	1/2	2/2	0/0	0/0	0/2	0/0	0/1	0/1	0/0	2/3	5/11		
Atlanta	1/1	0/0	1/2	0/0	0/0	1/1	1/1	0/0	0/1	2/5	6/11		
at Tampa Bay	2/2	0/0	1/3	1/1	0/1	0/2	1/1	0/2	0/0	2/5	7/17		
at Houston	1/2	0/1	1/1	1/1	1/1	0/0	1/1	0/0	1/1	1/4	7/12		
Minnesota	1/1	1/2	0/0	1/1	1/1	0/1	0/0	0/0	0/2	1/3	5/11		
at San Francisco													
Jacksonville													
at Indianapolis													
Chicago													
Philadelphia													
at Detroit													
Carolina													
Tennessee													
at Chicago													
TOTALS	7/10	4/6	4/8	4/6	4/7	3/8	5/7	1/4	1/4	9 / 25	42 / 85		
	70.0%	66.7%	50.0%	66.7%	57.1%	37.5%	71.4%	25.0%	25.0%	36.0%	49.4%		
	3RD & 1	-3: 15 / 24	= 62.5%	3RD & 4	-6: 11 / 21	= 52.4%	3RI						
	at Minnesota Detroit at New Orleans Atlanta at Tampa Bay at Tampa Bay at Houston Minnesota at San Francisco Jacksonville at Indianapolis Chicago Philadelphia at Detroit Carolina Tennessee at Chicago	at Minnesota         1 / 2           Detroit         0 / 0           at New Orleans         1 / 2           Atlanta         1 / 1           at Tampa Bay         2 / 2           at Houston         1 / 2           Minnesota         1 / 1           at San Francisco            Jacksonville            at Indiangolis            Philadelphia            Carolina            Tennessee            at Chicago            70.0%         70.0%	Opponent         3rd & 1         3rd & 2           at Minnesota         1 / 2         0 / 0           Detroit         0 / 0         1 / 1           at New Orleans         1 / 2         2 / 2           Atlanta         1 / 1         2 / / 2           Atlanta         1 / 1         0 / 0           at Tampa Bay         2 / 2         0 / 0           at Tampa Bay         2 / 2         0 / 0           at Tampa Bay         2 / 2         0 / 0           at Tampa Bay         2 / 2         0 / 0           at San Francisco             Jacksonville             at Indianpolis             Chicago             at Detroit             at Chicago             at Chicago             at Chicago             at Chicago             at Chicago             at Chicago             TOTALS         7/10         4 / 6	Opponent         3rd & 1         3rd & 2         3rd & 3           at Minnesota         1/2         0/0         0/0           Detroit         0/0         1/2         0/0           At Monesota         1/2         0/0         1/1           at New Orleans         1/2         2/2         0/0           Atlanta         1/1         0/0         1/2           at Tampa Bay         2/2         0/0         1/3           at Houston         1/2         0/1         1/1           Minnesota         1/1         1/2         0/0           at San Francisco	Page           Opponent         3rd & 4         3rd & 2         3rd & 4           at Minnesota         1/2         0/0         0/0         0/1           Detroit         0/0         1/1         1/2         1/2           at New Orleans         1/2         2/2         0/0         0/0           Atlanta         1/1         0/0         1/2         0/0           Atlanta         1/1         0/0         1/2         0/0           at Houston         1/2         0/1         1/1         1/1           at Houston         1/2         0/1         1/1         1/1           Minnesota         1/1         1/2         0/0         1/1           at San Francisco              Jacksonville              at Indianapolis              At Idelphia              At Detroit              Carolina              at Detroit              at Chicago         <	PRAKERS           Opponent         3rd & 1         3rd & 2         3rd & 3         3rd & 4         3rd & 5           at Minnesota         1 / 2         0 / 0         0 / 0         0 / 1         2 / 2           Detroit         0 / 0         1 / 1         1 / 2         0 / 0         0 / 0         0 / 1         2 / 2           Detroit         0 / 0         1 / 1         1 / 2         0 / 0         0 / 0         0 / 2           Atlanta         1 / 1         2 / 2         0 / 0         1 / 2         0 / 0         0 / 0         0 / 2           Atlanta         1 / 1         0 / 0         1 / 2         0 / 0         1 / 1         1 / 1         1 / 1           At Houston         1 / 2         0 / 0         1 / 1         1 / 1         1 / 1         1 / 1           Minnesota         1 / 1         0 / 1         1 / 1         1 / 1         1 / 1         1 / 1           Minnesota         1 / 1         1 / 1         1 / 1         1 / 1         1 / 1         1 / 1           Minnesota         1 / 1         1 / 1         1 / 1         1 / 1         1 / 1         1 / 1           Minnapolitis <td>PACKERS           Opponent         3rd &amp; 1         3rd &amp; 2         3rd &amp; 4         3rd &amp; 4         3rd &amp; 5         3rd &amp; 6           at Minnesota         1/2         0/0         0/0         0/1         2/2         1/2           Detroit         0/0         1/1         1/2         1/2         1/2         1/2           Detroit         0/0         1/1         1/2         0/0         0/0         1/2           at New Orleans         1/2         2/2         0/0         1/0         0/0         1/2           at New Orleans         1/2         2/2         0/0         1/1         0/0         1/1           at Hous Orleans         1/2         0/0         1/1         0/1         0/1         0/1           at Haus Drinesota         1/1         0/1         1/1         1/1         0/1         0/2           at San Francisco                 at Indianpolits                 Chicago                  at Indianapolits</td> <td>IPACKERS           Opponent         3rd &amp; 1         Strd &amp; 2         3rd &amp; 3rd &amp; 4         3rd &amp; 4         3rd &amp; 5         3rd &amp; 6         3rd &amp; 7         at Minnesota         1/2         0/0         0/0         0/1         2/2         1/2         2/2           Detroit         0/0         1/1         1/2         1/2         0/0         1/2         2/2           Detroit         0/0         1/1         1/2         1/2         0/0         1/2         0/0           at New Orleans         1/2         2/2         0/0         0/0         0/2         0/0         0/0         1/2         0/0           Attend         transpage         2/2         0/0         1/3         1/1         0/1         1/1         1/1         1/1         1/1         1/1         1/1         1/1         0/0         1/1         1/1         1/1         0/0         1/1         1/1         1/1         0/0         1/1         1/1         0/0         1/1         1/1         0/0         1/1         1/1         0/0         1/1         1/1         0/0         1/1         1/1         0/0         1/1         1/1         0/0         1/1         1/1         1/1         0/0<td>PACKERS           Opponent         3rd &amp; 1         3rd &amp; 2         3rd &amp; 3rd &amp; 3rd &amp; 4         3rd &amp; 4         3rd &amp; 5         3rd &amp; 6         3rd &amp; 7         3rd &amp; 8           at Minnesota         1/2         0/0         0/0         0/1         2/2         1/2         2/2         0/0           Detroit         0/0         1/1         1/2         1/2         0/0         1/2         0/1         1/1           at New Orleans         1/2         2/2         0/0         0/0         0/1         2/2         0/0         0/1         0/1         0/1         0/1         1/1         0/1         0/1         0/1         1/1         0/1         0/1         0/1         0/1         0/1         0/1         0/1         0/1         0/1         0/1         0/1         0/1         0/1         0/1         0/1         0/1         0/1         0/1         0/0         1/1         0/0         0/0         1/1         0/0         0/0         1/1         0/0         0/0         1/1         0/0         0/0         1/1         0/0         0/0         1/1         0/0         0/0         1/1         0/0         0/0         1/1         0/0         0/0         0/0</td><td>PACKERS           Opponent         3rd &amp; 1         3rd &amp; 2         3rd &amp; 3rd &amp; 3         3rd &amp; 4         3rd &amp; 5         3rd &amp; 6         3rd &amp; 7         3rd &amp; 7<td>PACKERS           Opponent         3rd &amp; 1         3rd &amp; 2         3rd &amp; 3         3rd &amp; 4         3rd &amp; 5         3rd &amp; 6         3rd &amp; 8         3rd &amp; 8</td></td></td>	PACKERS           Opponent         3rd & 1         3rd & 2         3rd & 4         3rd & 4         3rd & 5         3rd & 6           at Minnesota         1/2         0/0         0/0         0/1         2/2         1/2           Detroit         0/0         1/1         1/2         1/2         1/2         1/2           Detroit         0/0         1/1         1/2         0/0         0/0         1/2           at New Orleans         1/2         2/2         0/0         1/0         0/0         1/2           at New Orleans         1/2         2/2         0/0         1/1         0/0         1/1           at Hous Orleans         1/2         0/0         1/1         0/1         0/1         0/1           at Haus Drinesota         1/1         0/1         1/1         1/1         0/1         0/2           at San Francisco                 at Indianpolits                 Chicago                  at Indianapolits	IPACKERS           Opponent         3rd & 1         Strd & 2         3rd & 3rd & 4         3rd & 4         3rd & 5         3rd & 6         3rd & 7         at Minnesota         1/2         0/0         0/0         0/1         2/2         1/2         2/2           Detroit         0/0         1/1         1/2         1/2         0/0         1/2         2/2           Detroit         0/0         1/1         1/2         1/2         0/0         1/2         0/0           at New Orleans         1/2         2/2         0/0         0/0         0/2         0/0         0/0         1/2         0/0           Attend         transpage         2/2         0/0         1/3         1/1         0/1         1/1         1/1         1/1         1/1         1/1         1/1         1/1         0/0         1/1         1/1         1/1         0/0         1/1         1/1         1/1         0/0         1/1         1/1         0/0         1/1         1/1         0/0         1/1         1/1         0/0         1/1         1/1         0/0         1/1         1/1         0/0         1/1         1/1         0/0         1/1         1/1         1/1         0/0 <td>PACKERS           Opponent         3rd &amp; 1         3rd &amp; 2         3rd &amp; 3rd &amp; 3rd &amp; 4         3rd &amp; 4         3rd &amp; 5         3rd &amp; 6         3rd &amp; 7         3rd &amp; 8           at Minnesota         1/2         0/0         0/0         0/1         2/2         1/2         2/2         0/0           Detroit         0/0         1/1         1/2         1/2         0/0         1/2         0/1         1/1           at New Orleans         1/2         2/2         0/0         0/0         0/1         2/2         0/0         0/1         0/1         0/1         0/1         1/1         0/1         0/1         0/1         1/1         0/1         0/1         0/1         0/1         0/1         0/1         0/1         0/1         0/1         0/1         0/1         0/1         0/1         0/1         0/1         0/1         0/1         0/1         0/0         1/1         0/0         0/0         1/1         0/0         0/0         1/1         0/0         0/0         1/1         0/0         0/0         1/1         0/0         0/0         1/1         0/0         0/0         1/1         0/0         0/0         1/1         0/0         0/0         0/0</td> <td>PACKERS           Opponent         3rd &amp; 1         3rd &amp; 2         3rd &amp; 3rd &amp; 3         3rd &amp; 4         3rd &amp; 5         3rd &amp; 6         3rd &amp; 7         3rd &amp; 7<td>PACKERS           Opponent         3rd &amp; 1         3rd &amp; 2         3rd &amp; 3         3rd &amp; 4         3rd &amp; 5         3rd &amp; 6         3rd &amp; 8         3rd &amp; 8</td></td>	PACKERS           Opponent         3rd & 1         3rd & 2         3rd & 3rd & 3rd & 4         3rd & 4         3rd & 5         3rd & 6         3rd & 7         3rd & 8           at Minnesota         1/2         0/0         0/0         0/1         2/2         1/2         2/2         0/0           Detroit         0/0         1/1         1/2         1/2         0/0         1/2         0/1         1/1           at New Orleans         1/2         2/2         0/0         0/0         0/1         2/2         0/0         0/1         0/1         0/1         0/1         1/1         0/1         0/1         0/1         1/1         0/1         0/1         0/1         0/1         0/1         0/1         0/1         0/1         0/1         0/1         0/1         0/1         0/1         0/1         0/1         0/1         0/1         0/1         0/0         1/1         0/0         0/0         1/1         0/0         0/0         1/1         0/0         0/0         1/1         0/0         0/0         1/1         0/0         0/0         1/1         0/0         0/0         1/1         0/0         0/0         1/1         0/0         0/0         0/0	PACKERS           Opponent         3rd & 1         3rd & 2         3rd & 3rd & 3         3rd & 4         3rd & 5         3rd & 6         3rd & 7         3rd & 7 <td>PACKERS           Opponent         3rd &amp; 1         3rd &amp; 2         3rd &amp; 3         3rd &amp; 4         3rd &amp; 5         3rd &amp; 6         3rd &amp; 8         3rd &amp; 8</td>	PACKERS           Opponent         3rd & 1         3rd & 2         3rd & 3         3rd & 4         3rd & 5         3rd & 6         3rd & 8         3rd & 8		

#### OPPONENT 2020 REGULAR SEASON THIRD DOWN EFFICIENCY

OPPONENT												
Date	Opponent	3rd & 1	3rd & 2	3rd & 3	3rd & 4	3rd & 5	3rd & 6	3rd & 7	3rd & 8	3rd & 9	3rd & 10+	Total
09/13	at Minnesota	2/2	0/0	0/0	0/0	0/0	0/0	0/0	1/3	0/0	0/1	3/6
09/20	Detroit	3/4	1/1	0/0	1/1	0/0	0/1	0/0	0/0	0/0	1/5	6/12
09/27	at New Orleans	1/1	1/1	0/1	0/1	1/2	1/1	0/0	0/0	0/1	1/3	5/11
10/05	Atlanta	0/0	0/0	0/0	0/2	3/4	0/3	0/0	0/0	0/0	0/3	3/12
10/18	at Tampa Bay	0/0	1/3	0/1	0/0	0/1	2/2	2/3	0/1	0/0	0/1	5/12
10/25	at Houston	1/2	1/1	1/2	0/1	1/1	2/2	0/1	0/1	0/0	0/3	6/14
11/01	Minnesota	1/2	0/0	0/0	0/0	0/0	0/0	0/1	2/2	1/2	0/1	4/8
12/31	at San Francisco											
12/31	Jacksonville											
12/31	at Indianapolis											
12/31	Chicago											
12/31	Philadelphia											
12/31	at Detroit											
12/31	Carolina											
12/31	Tennessee											
12/31	at Chicago											
	TOTALS	8/11	4/6	1/4	1/5	5/8	5/9	2/5	3/7	1/3	2/17	32 / 75
		72.7%	66.7%	25.0%	20.0%	62.5%	55.6%	40.0%	42.9%	33.3%	11.8%	42.7%
		3RD & 1	-3: 13 / 21	= 61.9%	3RD & 4	-6: 11 / 22	= 50.0%	3R				

# FOURTH-DOWN EFFICIENCY

	2020 REGULAR SEASON FOURTH DOWN EFFICIENCY												
				PAC							NENT		
Date	Opponent	4th & 1	4th & 2	4th & 3	4th & 4	4th & 5+	Total	4th & 1	4th & 2	4th & 3	4th & 4	4th & 5+	Total
09/13	at Minnesota	1/2	0/0	0/0	0/0	0/0	1/2	0 / 0	0/0	0/1	0/0	0/0	0/1
09/20	Detroit	0/0	0/0	0/0	0/0	1/1	1/1	0 / 0	0/0	0/0	0/0	0/1	0/1
09/27	at New Orleans	1/2	0/0	0/0	0/0	0/0	1/2	1/1	0/0	0/0	0/0	0/0	1/1
10/05	Atlanta	0/1	1/1	0/0	0/0	0/0	1/2	0 / 0	1/1	1/1	0/0	0/2	2/4
10/18	at Tampa Bay	0/0	0/0	0/0	0/0	0/0	0/0	0/0	0/0	0/0	0/0	0/0	0/0
10/25	at Houston	0/0	0/0	0/0	0/0	0/0	0/0	0/1	0/0	0/0	0/0	0/0	0/1
11/01	Minnesota	2/2	0/0	1/1	0/0	0/2	3/5	1/1	0/0	0/0	0/0	0/0	1/1
11/05	at San Francisco												
11/15	Jacksonville												
11/22	at Indianapolis												
11/29	Chicago												
12/06	Philadelphia												
12/13	at Detroit												
12/20	Carolina												
12/27	Tennessee												
01/03	at Chicago												
	TOTALS	4/7	1/1	1/1	0 / 0	1/3	7/12	2/3	1/1	1/2	0 / 0	0/3	4/9
		57.1%	100.0%	100.0%	0.0%	33.3%	58.3%	66.7%	100.0%	50.0%	0.0%	0.0%	44.4%

## INSIDE THE 20

		INSIDE THE ES	A
DATE	OPPONENT	OFFENSE	DEFENSE
09/13	at Minnesota	FG - 31 yards Downs FG - 43 yards TD - Pass TD - Pass TD - Run	TD - Run FG - 35 yards TD - Run TD - Pass
09/20	Detroit	TD - Pass TD - Pass Punt FG - 35 yards TD - Run	TD - Run TD - Pass
09/27	at New Orleans	FG - 33 yards TD - Pass TD - Run TD - Pass TD - Pass	TD - Pass TD - Pass FG - 35 yards FG - 34 yards
10/05	Atlanta	TD - Pass Downs TD - Pass TD - Pass	FG - 23 yards TD - Run TD - Run
10/18	at Tampa Bay	TD - Run	TD - Run TD - Pass TD - Pass TD - Run
10/25	at Houston	TD - Pass TD - Pass TD - Pass TD - Run	TD - Pass FG - 38 yards FG - 29 yards TD - Pass
11/01	Minnesota	TD - Pass TD - Pass TD - Pass	TD - Run TD - Run
11/05	at San Francisco		
11/15	Jacksonville		
11/22	at Indianapolis		
11/29	Chicago		
12/06	Philadelphia		
12/13	at Detroit		
12/20	Carolina		
12/27	Tennessee		
01/03	at Chicago		-

	OFFENSE	DEFENSE
Inside the 20	28	23
Scores	25	23
Touchdowns	21	17
Field Goals	4	6
Total Points in 20	160	138
Fumbles	0	0
Interceptions	0	0
Missed Field Goals	0	0
Lost on Downs	2	0
End of Half/Game	0	0
TDs Outside	5	5
Red Zone Percentage	100	100

## **GOAL-TO-GO SITUATIONS**

DATE	OPPONENT	OFFENSE	DEFENSE
09/13	at Minnesota	Field Goal - 31 yards	TD - Run
03/13	at Willinesota	Lost on Downs	TD - Run
		TD - Pass	
		TD - Pass	
		TD - Run	
09/20	Detroit	NONE	TD - Run
			TD - Pass
09/27	at New Orleans	TD - Pass	NONE
		TD - Run	
		TD - Pass	
10/05	Atlanta	TD - Pass Lost on Downs	Field Goal - 23 yards TD - Bun
		TD - Pass	TD - Run TD - Bun
10/18	at Tampa Bay	TD - Pass	TD - Run
10/10	at Tallipa Day	ID - Ruli	TD - Pass
			TD - Run
10/25	at Houston	TD - Pass	TD - Pass
		TD - Pass	Field Goal - 29 yards
		TD - Pass	TD - Pass
		TD - Run	
11/01	Minnesota	TD - Pass	TD - Run
		TD - Pass	TD - Run
11/05	at San Francisco		
11/15	Jacksonville		
11/22	at Indianapolis		
11/29	Chicago		
12/06	Philadelphia		
12/13	at Detroit		
12/20	Carolina		
12/27	Tennessee		
01/03	at Chicago		

	OFFENSE	DEFENSE
Goal-To-Go Situations	18	15
Scores	16	15
Touchdowns	15	13
Field Goals	1	2
Total Points	109	97
Fumbles	0	0
Interceptions	0	0
Missed Field Goals	0	0
Lost on Downs	2	0
End of Half/Game	0	0
Goal to Go Percentage	100	100

# **BIG PLAYS OF 20+ YARDS**

		LAYS OF 20+ YARDS										
OPPONENT	QTR	PACKERS PLAYER	RUN	PASS	DOWN	RESULT	QTR	OPP. PLAYER	RUN	PASS	DOWN	RESULT
at Minnesota	2	Aaron Rodgers -> Davante Adams		24T	2-9-MIN 24	TD	1	Kirk Cousins -> Adam Thielen		25	2-3-MIN 32	TD
	2	Aaron Rodgers -> Marquez Valdes-Scantling		45T	2-10-MIN 45	TD	2	Alexander Mattison run	21		1-10-MIN 25	FG
	3	Aaron Rodgers -> Marquez Valdes-Scantling		39	3-5-MIN 41	TD	2	Kirk Cousins -> Kyle Rudolph		22	1-10-MIN 46	FG
	4	Tyler Ervin run	21		2-2-GB 33	TD	3	Kirk Cousins -> Bisi Johnson		29	1-10-MIN 23	TD
	4			38	3-7-MIN 43	TD	4	Kirk Cousins -> Adam Thielen		37T	1-10-GB 37	TD
	4	Aaron Rodgers -> Davante Adams		40	1-20-GB 37	TD	4	Kirk Cousins -> Bisi Johnson		22	1-10-GB 25	TD
Detroit	2	Aaron Rodgers -> Aaron Jones		22	2-5-GB 39	TD	1	Matthew Stafford -> T.J. Hockenson		29	2-5-DET 30	TD
	3	Aaron Jones run	75T		1-10-GB 25	TD	1	Adrian Peterson run	25		2-9-GB 34	TD
	3	Aaron Rodgers -> Aaron Jones		30	2-15-GB 34	Punt	4	Matthew Stafford -> Marvin Hall		24T	1-10-GB 24	TD
	3	Aaron Rodgers -> Allen Lazard		25	3-2-GB 33	FG	4	Matthew Stafford -> Quintez Cephus		36	1-10-DET 10	Downs
	4	Aaron Rodgers -> Marquez Valdes-Scantling		41	3-4-GB 32	TD						
at New Orleans	2	Aaron Rodgers -> Allen Lazard		48	1-10- 50	TD	1	Alvin Kamara run	49		1-10-NO 33	TD
	3	Aaron Rodgers -> Allen Lazard		72	3-10-GB 25	TD	2	Drew Brees -> Alvin Kamara		21	3-15-NO 20	FG
	4	Aaron Rodgers -> Jace Sternberger		23	1-10-GB 36	TD	3	Drew Brees -> Alvin Kamara		52T	1-10-NO 48	TD
Atlanta	1	Aaron Rodgers -> Robert Tonyan		27	2-10-GB 27	TD	4	Matt Ryan -> Christian Blake		21	1-10-ATL 34	Downs
	1	Aaron Jones run	23		1-10-ATL 29	TD						
	1	Aaron Rodgers -> Jamaal Williams		29	2-1-GB 43	Downs						
	2	Aaron Rodgers -> Malik Taylor		20	4-2-ATL 28	TD						
	3	Aaron Rodgers -> Aaron Jones		23	1-10-GB 49	TD						
	3	Aaron Rodgers -> Robert Tonyan		21T	3-3-ATL 21	TD						
	4	Aaron Rodgers -> Robert Tonyan		20	3-1-GB 35	Punt						
at Tampa Bay	1	Aaron Rodgers -> Aaron Jones		20	3-10-GB 25	FG	2	Tom Brady -> Chris Godwin		25	2-8-GB 41	TD
	1	Jamaal Williams run	25		1-10-GB 34	TD	3	Tom Brady -> Rob Gronkowski		31	2-6-TB 29	FG
	4	AJ Dillon run	20		3-1-GB 21	Punt	3	Ronald Jones II run	25		1-10-TB 35	TD
at Houston	1	Aaron Rodgers -> Davante Adams		28	3-9-GB 23	TD	2	Deshaun Watson -> Will Fuller V		24	2-2-HOU 22	Miss FG
	2	Aaron Rodgers -> Davante Adams		36	2-2-HOU 41	TD	2	Deshaun Watson -> Randall Cobb		28	1-5-GB 49	Miss FG
	2	Aaron Rodgers -> Robert Tonyan		31	1-10-GB 17	Punt	3	Deshaun Watson -> Duke Johnson		30	2-1-GB 45	FG
	3	Aaron Rodgers -> Davante Adams		45T	3-4-HOU 45	TD						
Minnesota	3	Aaron Rodgers -> Robert Tonyan		45	2-17-GB 18	Downs	1	Dalvin Cook run	21T		1-10-GB 21	TD
	4	Aaron Rodgers -> Malik Taylor		26	3-10-50	TD	3	Dalvin Cook run	37		1-10-MIN 15	TD
	4	Aaron Rodgers -> Jace Sternberger		27	1-20-MIN 34	TD	3	Kirk Cousins -> Dalvin Cook		50T	3-9-50	TD
at San Francisco					-						-	
lacksonville												
Chicago												
Philadelphia												
at Detroit												
Carolina												
Tennessee												
				-				-				
	at Minnesola Detroit at New Orleans at New Orleans Atlanta at Tampa Bay at Tampa Bay at Tampa Bay at Tampa Bay at Iampa Ba	at Minnesola 2 2 3 4 4 4 4 4 4 4 4 4 4 4 4 4	at Minnesola     2     Asren Rodgers - Davante Adams       2     Araren Rodgers - Marquez Valdes-Scantling       4     Araren Rodgers - Marquez Valdes-Scantling       3     Araren Rodgers - Alaren Jones       3     Araren Rodgers - Marten Lazard       4     Araren Rodgers - Marten Lazard       4     Araren Rodgers - Marten Lazard       5     Araren Rodgers - Marten Lazard       6     Araren Rodgers - Marten Lazard       7     Araren Rodgers - Marten Lazard       8     Araren Rodgers - Marten Lazard       9     Araren Rodgers - Marten Lazard       1     Araren Rodgers - Marten Lazard       2     Araren Rodgers - Sharten Torpan       1     Araren Rodgers - Marten Lazard       2     Araren Rodgers - Sharten Torpan       3     Araren Rodgers - Sharten       4     Araren Rodgers - Robert Torpan       4     Araren Rodgers - Sharten Adams       4     Araren Rodgers - Sharten Adams       4     Araren Rodgers - Sharten Adams       4     Araren Rodgers - Sharent Torpan       4     Ara	at Minnesolu,         2         Arane Radgers > Davanle Adams         2           4         Arane Radgers > Marquez Valdes-Scanting         21           4         Arane Rodgers > Marquez Valdes-Scanting         21           4         Arane Rodgers > Marquez Valdes-Scanting         21           4         Arane Rodgers > Alten Lazard         21           2         Arane Rodgers > Alten Lazard         70           2         Arane Rodgers > Alten Lazard         70           3         Arane Rodgers > Alten Lazard         70           4         Arane Rodgers > Alten Lazard         70           3         Arane Rodgers > Alten Lazard         71           4         Arane Rodgers > Alten Lazard         71           3         Arane Rodgers > Alten Lazard         71           4         Arane Rodgers > Alten Lazard         71           4         Arane Rodgers > Alten Lazard         72           4         Arane Rodgers > Alten Schott Forgen         72           4         Arane Rodgers > Alten Lazard         73           4         Arane Rodgers > Alten Schott Forgen         72           4         Arane Rodgers > Alten Altense         73           4         Arane Rodgers > Alten Altense         73 <td>athmesola         2         Aaron Rodgers -&gt; Marquer Valens-Scanting         -         457           Aron Rodgers -&gt; Marquer Valens-Scanting         -         457           Aron Rodgers -&gt; Marquer Valens-Scanting         -         47           4         Aron Rodgers -&gt; Marquer Valens-Scanting         -         40           2         Aron Rodgers -&gt; Alten Lazard         40         40           2         Aron Rodgers -&gt; Alten Lazard         -         20           3         Aron Rodgers -&gt; Alten Lazard         -         20           3         Aron Rodgers -&gt; Alten Lazard         -         20           4         Aron Rodgers -&gt; Alten Lazard         -         21           4         Aron Rodgers -&gt; Alten Lazard         -         23           4         <td< td=""><td>at Minnesola         2         Aaron Rodgers - Davante Adams         2         2-9-MiN 24           Aaron Rodgers - Marquez Vallees-Scantling         40         2-9-MiN 24           Aaron Rodgers - Marquez Vallees-Scantling         5         3           4         Tyte Froin run         21         2-2-8-8.33           4         Aaron Rodgers - Alona Lazard         30         3         3-3-MiN 14           4         Aaron Rodgers - Davante Adams         40         1-20-68.37           2         Aaron Rodgers - Alona Adams         50         21-75-68.34           3         Aaron Rodgers - Alona Adams         70         1-10-68.25           3         Aaron Rodgers - Alona Lazard         48         1-10-50           3         Aaron Rodgers - Alona Lazard         48         1-10-50           3         Aaron Rodgers - Alona Lazard         48         1-10-50           4         Aaron Rodgers - Alona Lazard         48         1-10-68.36           4         Aaron Rodgers - Alona Lazard         48         1-10-68.36           4         Aaron Rodgers - Alona Lazard         48         1-10-68.36           4         Aaron Rodgers - Alona Lazard         29         2-10-68.37           4         Aaron Rodgers - Alon</td><td>at Minnesola         2         Araren Rodgers - Davanite Adams         241         2-9-MiN 24         TD           2         Araren Rodgers - Marquez Valdes-Scantling         457         2-10-MiN 45         TD           4         Araren Rodgers - Marquez Valdes-Scantling         457         2-10-MiN 45         TD           4         Araren Rodgers - Marquez Valdes-Scantling         40         12-0-G83         TD           4         Araren Rodgers - Manne Lazard         40         12-0-G83         TD           2         Araren Rodgers - Manne Lazard         40         12-0-G83         TD           3         Araren Rodgers - Manne Lazard         40         12-0-G83         TD           3         Araren Rodgers - Maren Lazard         50         2-1-G834         Parte           4         Araren Rodgers - Manne Lazard         41         3-4-G82         TD           4         Araren Rodgers - Manne Lazard         43         1-10-G825         TD           4         Araren Rodgers - Manne Lazard         43         1-10-G825         TD           4         Araren Rodgers - Robert Torpan         23         1-10-G824         TD           4         Araren Rodgers - Robert Torpan         23         1-10-G824         TD</td><td>at Minnesola         2         Azen Rodgers - Davanit Adams         247         2-9-MiN 24         TD         1           2         Azen Rodgers - Marquer Valdes-Scantling         451         2-19-MiN 24         TD         2           4         Aran Rodgers - Marquer Valdes-Scantling         451         2-10-MiN 45         TD         2           4         Aran Rodgers - Marquer Valdes-Scantling         40         2-26-B33         TD         4           4         Aran Rodgers - Alarna Incazard         40         12-06-B37         TD         4           Detroit         2         Aran Rodgers - Alarna Jones         22         2-65-B3         TD         1           3         Aran Rodgers - Alarna Jones         70         1         11-06-B2         70         1           3         Aran Rodgers - Alarna Jones         72         1-10-B3         70         1           4         Aran Rodgers - Alarna Jones         23         1-10-B3         10         1           4         Aran Rodgers - Alarna Jones         23         1-10-B3         10         1           4         Aran Rodgers - Alarna Jones         23         1-10-B4         10         2           4         Aran Rodgers - Robert Toryan</td><td>at Minnesolu         2         Aaren Rodgers &gt; Javante Adams         247         2-9-4MI 24         TD         1         Krik Cousins &gt; Adam Theilem           3         Aaren Rodgers &gt; Marquez Valdes-Scantting         407         2-10-4MI 45         TD         2         Kirk Cousins &gt; Syla Hudoph           4         Tyler Evin run         21         2-2-683         TD         3         Kirk Cousins &gt; Syla Hudoph           4         Aaren Rodgers &gt; Alaron Loard         38         S-7-4MI 43         3         Kirk Cousins &gt; Syla Hudoph           4         Aaren Rodgers &gt; Alaron Jones         12         2-668.39         TD         4         Kirk Cousins &gt; Syla Hudoph           1         Aaren Rodgers &gt; Alaron Jones         77         11-062.82         TD         1         Adrian Rodgers &gt; Maren Loard         10         1         Adrian Rodgers &gt; Maren Loard         10         1         Adrian Rodgers &gt; Maren Loard         10         3         Adren Rodgers &gt; Maren Loard         10         1         Adrian Rodgers &gt; Maren Loard         10         3         10         Maren Rodgers &gt; Maren Loard         10         10         Maren Rodgers &gt; Maren Loard         10         10         Maren Rodgers &gt; Maren Loard         10         10         Maren Rodgers &gt; Maren Rodgers &gt; Maren Rodgers &gt; Maren Loard         10</td><td>at Minnescula         2         Aaron Rodgers - Marquet Vales Scanting         94         2-19-MIN 24         70         1         Kirk Cousins -&gt; Adam Thelen         21           1         Aron Rodgers - Marquet Vales Scanting         91         2-2-68.33         70         2         Kirk Cousins -&gt; Adam Thelen         21           4         Aron Rodgers -&gt; Marquet Vales Scanting         91         2-2-68.33         70         3         Kirk Cousins -&gt; Skin Matom         2           4         Aron Rodgers -&gt; Atom Lazard         40         1-20-68.37         70         4         Kirk Cousins -&gt; Skin Matom         2           1         Aron Rodgers -&gt; Atom Lazard         70         70         4         Kirk Cousins -&gt; Skin Matom         2           3         Aron Rodgers -&gt; Mann Lazard         70         70         4         Kirk Cousins -&gt; Mathmes Matin         2           3         Aron Rodgers -&gt; Mann Lazard         20         2-156.93         Pint         4         Mathmes Mathmes Matin         2           4         Aron Rodgers -&gt; Main Lazard         70         70         1         Admathmes Mathmes Mathmes         2           4         Aron Rodgers -&gt; Main Lazard         70         70         1         Admathmes Mathmes Mathmes         2     <td>at Mmesola         2         Ararn Rodgers - Davante Adams         21         2-9-MIN 24         TD         1         Kirk Cousins - Adam Theilem         2           3         Ararn Rodgers - Marque Vidles-Scantling         457         2-14-MIN 45         TD         2         Alexander Mattion runn         2         2           4         Typer Ervin run         21         2-26-833         TD         3         Kirk Cousins - Skin Huddpin         2         2           4         Ararn Rodgers - Alexande Adams         40         12-06-837         TD         4         Kirk Cousins - Skin Huddpin         2         2           Defroit         2         Aron Rodgers - Alexande Adams         701         1         Matthers Stafford - District Copius         701         701         701         701         701         701         701         701</td><td>at a membed of a membed</td></td></td<></td>	athmesola         2         Aaron Rodgers -> Marquer Valens-Scanting         -         457           Aron Rodgers -> Marquer Valens-Scanting         -         457           Aron Rodgers -> Marquer Valens-Scanting         -         47           4         Aron Rodgers -> Marquer Valens-Scanting         -         40           2         Aron Rodgers -> Alten Lazard         40         40           2         Aron Rodgers -> Alten Lazard         -         20           3         Aron Rodgers -> Alten Lazard         -         20           3         Aron Rodgers -> Alten Lazard         -         20           4         Aron Rodgers -> Alten Lazard         -         21           4         Aron Rodgers -> Alten Lazard         -         23           4 <td< td=""><td>at Minnesola         2         Aaron Rodgers - Davante Adams         2         2-9-MiN 24           Aaron Rodgers - Marquez Vallees-Scantling         40         2-9-MiN 24           Aaron Rodgers - Marquez Vallees-Scantling         5         3           4         Tyte Froin run         21         2-2-8-8.33           4         Aaron Rodgers - Alona Lazard         30         3         3-3-MiN 14           4         Aaron Rodgers - Davante Adams         40         1-20-68.37           2         Aaron Rodgers - Alona Adams         50         21-75-68.34           3         Aaron Rodgers - Alona Adams         70         1-10-68.25           3         Aaron Rodgers - Alona Lazard         48         1-10-50           3         Aaron Rodgers - Alona Lazard         48         1-10-50           3         Aaron Rodgers - Alona Lazard         48         1-10-50           4         Aaron Rodgers - Alona Lazard         48         1-10-68.36           4         Aaron Rodgers - Alona Lazard         48         1-10-68.36           4         Aaron Rodgers - Alona Lazard         48         1-10-68.36           4         Aaron Rodgers - Alona Lazard         29         2-10-68.37           4         Aaron Rodgers - Alon</td><td>at Minnesola         2         Araren Rodgers - Davanite Adams         241         2-9-MiN 24         TD           2         Araren Rodgers - Marquez Valdes-Scantling         457         2-10-MiN 45         TD           4         Araren Rodgers - Marquez Valdes-Scantling         457         2-10-MiN 45         TD           4         Araren Rodgers - Marquez Valdes-Scantling         40         12-0-G83         TD           4         Araren Rodgers - Manne Lazard         40         12-0-G83         TD           2         Araren Rodgers - Manne Lazard         40         12-0-G83         TD           3         Araren Rodgers - Manne Lazard         40         12-0-G83         TD           3         Araren Rodgers - Maren Lazard         50         2-1-G834         Parte           4         Araren Rodgers - Manne Lazard         41         3-4-G82         TD           4         Araren Rodgers - Manne Lazard         43         1-10-G825         TD           4         Araren Rodgers - Manne Lazard         43         1-10-G825         TD           4         Araren Rodgers - Robert Torpan         23         1-10-G824         TD           4         Araren Rodgers - Robert Torpan         23         1-10-G824         TD</td><td>at Minnesola         2         Azen Rodgers - Davanit Adams         247         2-9-MiN 24         TD         1           2         Azen Rodgers - Marquer Valdes-Scantling         451         2-19-MiN 24         TD         2           4         Aran Rodgers - Marquer Valdes-Scantling         451         2-10-MiN 45         TD         2           4         Aran Rodgers - Marquer Valdes-Scantling         40         2-26-B33         TD         4           4         Aran Rodgers - Alarna Incazard         40         12-06-B37         TD         4           Detroit         2         Aran Rodgers - Alarna Jones         22         2-65-B3         TD         1           3         Aran Rodgers - Alarna Jones         70         1         11-06-B2         70         1           3         Aran Rodgers - Alarna Jones         72         1-10-B3         70         1           4         Aran Rodgers - Alarna Jones         23         1-10-B3         10         1           4         Aran Rodgers - Alarna Jones         23         1-10-B3         10         1           4         Aran Rodgers - Alarna Jones         23         1-10-B4         10         2           4         Aran Rodgers - Robert Toryan</td><td>at Minnesolu         2         Aaren Rodgers &gt; Javante Adams         247         2-9-4MI 24         TD         1         Krik Cousins &gt; Adam Theilem           3         Aaren Rodgers &gt; Marquez Valdes-Scantting         407         2-10-4MI 45         TD         2         Kirk Cousins &gt; Syla Hudoph           4         Tyler Evin run         21         2-2-683         TD         3         Kirk Cousins &gt; Syla Hudoph           4         Aaren Rodgers &gt; Alaron Loard         38         S-7-4MI 43         3         Kirk Cousins &gt; Syla Hudoph           4         Aaren Rodgers &gt; Alaron Jones         12         2-668.39         TD         4         Kirk Cousins &gt; Syla Hudoph           1         Aaren Rodgers &gt; Alaron Jones         77         11-062.82         TD         1         Adrian Rodgers &gt; Maren Loard         10         1         Adrian Rodgers &gt; Maren Loard         10         1         Adrian Rodgers &gt; Maren Loard         10         3         Adren Rodgers &gt; Maren Loard         10         1         Adrian Rodgers &gt; Maren Loard         10         3         10         Maren Rodgers &gt; Maren Loard         10         10         Maren Rodgers &gt; Maren Loard         10         10         Maren Rodgers &gt; Maren Loard         10         10         Maren Rodgers &gt; Maren Rodgers &gt; Maren Rodgers &gt; Maren Loard         10</td><td>at Minnescula         2         Aaron Rodgers - Marquet Vales Scanting         94         2-19-MIN 24         70         1         Kirk Cousins -&gt; Adam Thelen         21           1         Aron Rodgers - Marquet Vales Scanting         91         2-2-68.33         70         2         Kirk Cousins -&gt; Adam Thelen         21           4         Aron Rodgers -&gt; Marquet Vales Scanting         91         2-2-68.33         70         3         Kirk Cousins -&gt; Skin Matom         2           4         Aron Rodgers -&gt; Atom Lazard         40         1-20-68.37         70         4         Kirk Cousins -&gt; Skin Matom         2           1         Aron Rodgers -&gt; Atom Lazard         70         70         4         Kirk Cousins -&gt; Skin Matom         2           3         Aron Rodgers -&gt; Mann Lazard         70         70         4         Kirk Cousins -&gt; Mathmes Matin         2           3         Aron Rodgers -&gt; Mann Lazard         20         2-156.93         Pint         4         Mathmes Mathmes Matin         2           4         Aron Rodgers -&gt; Main Lazard         70         70         1         Admathmes Mathmes Mathmes         2           4         Aron Rodgers -&gt; Main Lazard         70         70         1         Admathmes Mathmes Mathmes         2     <td>at Mmesola         2         Ararn Rodgers - Davante Adams         21         2-9-MIN 24         TD         1         Kirk Cousins - Adam Theilem         2           3         Ararn Rodgers - Marque Vidles-Scantling         457         2-14-MIN 45         TD         2         Alexander Mattion runn         2         2           4         Typer Ervin run         21         2-26-833         TD         3         Kirk Cousins - Skin Huddpin         2         2           4         Ararn Rodgers - Alexande Adams         40         12-06-837         TD         4         Kirk Cousins - Skin Huddpin         2         2           Defroit         2         Aron Rodgers - Alexande Adams         701         1         Matthers Stafford - District Copius         701         701         701         701         701         701         701         701</td><td>at a membed of a membed</td></td></td<>	at Minnesola         2         Aaron Rodgers - Davante Adams         2         2-9-MiN 24           Aaron Rodgers - Marquez Vallees-Scantling         40         2-9-MiN 24           Aaron Rodgers - Marquez Vallees-Scantling         5         3           4         Tyte Froin run         21         2-2-8-8.33           4         Aaron Rodgers - Alona Lazard         30         3         3-3-MiN 14           4         Aaron Rodgers - Davante Adams         40         1-20-68.37           2         Aaron Rodgers - Alona Adams         50         21-75-68.34           3         Aaron Rodgers - Alona Adams         70         1-10-68.25           3         Aaron Rodgers - Alona Lazard         48         1-10-50           3         Aaron Rodgers - Alona Lazard         48         1-10-50           3         Aaron Rodgers - Alona Lazard         48         1-10-50           4         Aaron Rodgers - Alona Lazard         48         1-10-68.36           4         Aaron Rodgers - Alona Lazard         48         1-10-68.36           4         Aaron Rodgers - Alona Lazard         48         1-10-68.36           4         Aaron Rodgers - Alona Lazard         29         2-10-68.37           4         Aaron Rodgers - Alon	at Minnesola         2         Araren Rodgers - Davanite Adams         241         2-9-MiN 24         TD           2         Araren Rodgers - Marquez Valdes-Scantling         457         2-10-MiN 45         TD           4         Araren Rodgers - Marquez Valdes-Scantling         457         2-10-MiN 45         TD           4         Araren Rodgers - Marquez Valdes-Scantling         40         12-0-G83         TD           4         Araren Rodgers - Manne Lazard         40         12-0-G83         TD           2         Araren Rodgers - Manne Lazard         40         12-0-G83         TD           3         Araren Rodgers - Manne Lazard         40         12-0-G83         TD           3         Araren Rodgers - Maren Lazard         50         2-1-G834         Parte           4         Araren Rodgers - Manne Lazard         41         3-4-G82         TD           4         Araren Rodgers - Manne Lazard         43         1-10-G825         TD           4         Araren Rodgers - Manne Lazard         43         1-10-G825         TD           4         Araren Rodgers - Robert Torpan         23         1-10-G824         TD           4         Araren Rodgers - Robert Torpan         23         1-10-G824         TD	at Minnesola         2         Azen Rodgers - Davanit Adams         247         2-9-MiN 24         TD         1           2         Azen Rodgers - Marquer Valdes-Scantling         451         2-19-MiN 24         TD         2           4         Aran Rodgers - Marquer Valdes-Scantling         451         2-10-MiN 45         TD         2           4         Aran Rodgers - Marquer Valdes-Scantling         40         2-26-B33         TD         4           4         Aran Rodgers - Alarna Incazard         40         12-06-B37         TD         4           Detroit         2         Aran Rodgers - Alarna Jones         22         2-65-B3         TD         1           3         Aran Rodgers - Alarna Jones         70         1         11-06-B2         70         1           3         Aran Rodgers - Alarna Jones         72         1-10-B3         70         1           4         Aran Rodgers - Alarna Jones         23         1-10-B3         10         1           4         Aran Rodgers - Alarna Jones         23         1-10-B3         10         1           4         Aran Rodgers - Alarna Jones         23         1-10-B4         10         2           4         Aran Rodgers - Robert Toryan	at Minnesolu         2         Aaren Rodgers > Javante Adams         247         2-9-4MI 24         TD         1         Krik Cousins > Adam Theilem           3         Aaren Rodgers > Marquez Valdes-Scantting         407         2-10-4MI 45         TD         2         Kirk Cousins > Syla Hudoph           4         Tyler Evin run         21         2-2-683         TD         3         Kirk Cousins > Syla Hudoph           4         Aaren Rodgers > Alaron Loard         38         S-7-4MI 43         3         Kirk Cousins > Syla Hudoph           4         Aaren Rodgers > Alaron Jones         12         2-668.39         TD         4         Kirk Cousins > Syla Hudoph           1         Aaren Rodgers > Alaron Jones         77         11-062.82         TD         1         Adrian Rodgers > Maren Loard         10         1         Adrian Rodgers > Maren Loard         10         1         Adrian Rodgers > Maren Loard         10         3         Adren Rodgers > Maren Loard         10         1         Adrian Rodgers > Maren Loard         10         3         10         Maren Rodgers > Maren Loard         10         10         Maren Rodgers > Maren Loard         10         10         Maren Rodgers > Maren Loard         10         10         Maren Rodgers > Maren Rodgers > Maren Rodgers > Maren Loard         10	at Minnescula         2         Aaron Rodgers - Marquet Vales Scanting         94         2-19-MIN 24         70         1         Kirk Cousins -> Adam Thelen         21           1         Aron Rodgers - Marquet Vales Scanting         91         2-2-68.33         70         2         Kirk Cousins -> Adam Thelen         21           4         Aron Rodgers -> Marquet Vales Scanting         91         2-2-68.33         70         3         Kirk Cousins -> Skin Matom         2           4         Aron Rodgers -> Atom Lazard         40         1-20-68.37         70         4         Kirk Cousins -> Skin Matom         2           1         Aron Rodgers -> Atom Lazard         70         70         4         Kirk Cousins -> Skin Matom         2           3         Aron Rodgers -> Mann Lazard         70         70         4         Kirk Cousins -> Mathmes Matin         2           3         Aron Rodgers -> Mann Lazard         20         2-156.93         Pint         4         Mathmes Mathmes Matin         2           4         Aron Rodgers -> Main Lazard         70         70         1         Admathmes Mathmes Mathmes         2           4         Aron Rodgers -> Main Lazard         70         70         1         Admathmes Mathmes Mathmes         2 <td>at Mmesola         2         Ararn Rodgers - Davante Adams         21         2-9-MIN 24         TD         1         Kirk Cousins - Adam Theilem         2           3         Ararn Rodgers - Marque Vidles-Scantling         457         2-14-MIN 45         TD         2         Alexander Mattion runn         2         2           4         Typer Ervin run         21         2-26-833         TD         3         Kirk Cousins - Skin Huddpin         2         2           4         Ararn Rodgers - Alexande Adams         40         12-06-837         TD         4         Kirk Cousins - Skin Huddpin         2         2           Defroit         2         Aron Rodgers - Alexande Adams         701         1         Matthers Stafford - District Copius         701         701         701         701         701         701         701         701</td> <td>at a membed of a membed</td>	at Mmesola         2         Ararn Rodgers - Davante Adams         21         2-9-MIN 24         TD         1         Kirk Cousins - Adam Theilem         2           3         Ararn Rodgers - Marque Vidles-Scantling         457         2-14-MIN 45         TD         2         Alexander Mattion runn         2         2           4         Typer Ervin run         21         2-26-833         TD         3         Kirk Cousins - Skin Huddpin         2         2           4         Ararn Rodgers - Alexande Adams         40         12-06-837         TD         4         Kirk Cousins - Skin Huddpin         2         2           Defroit         2         Aron Rodgers - Alexande Adams         701         1         Matthers Stafford - District Copius         701         701         701         701         701         701         701         701	at a membed of a membed

# BIG PLAYS: RUSH 10+, RECEPTIONS 20+, RETURNS 30+

	0000015117	0.00	RUSHES	070	DEAL		RECEPTIONS	0.77	DEAL		RETURNS	070	DEQUIS
	OPPONENT	GAIN	PLAYER	QTR	RESULT	GAIN	PLAYER	QTR		GAIN	PLAYER	QTR	RESULT
09/13	at Minnesota	19	Allen Lazard	1	Downs	24t	Davante Adams	2	TD				
		15	Aaron Jones	3	Punt	45t	Marquez Valdes-Scantling	2	TD				
		21	Tyler Ervin	4	TD	39	Marquez Valdes-Scantling	3	TD				
		12	Tyler Ervin	4	TD	38	Allen Lazard	4	TD				
						40	Davante Adams	4	TD				
09/20	Detroit	12	Aaron Jones	1	FG	22	Aaron Jones	2	TD				
		11	Jamaal Williams	2	Punt	30	Aaron Jones	3	Punt				
		13	Jamaal Williams	2	TD	25	Allen Lazard	3	FG				
		75t	Aaron Jones	3	TD	41	Marquez Valdes-Scantling	4	TD				
		18	Jamaal Williams	3	Punt								
		11	Aaron Jones	3	FG								
		14t	Aaron Jones	4	TD								
		12	AJ Dillon	4	Game								
09/27	at New Orleans	13	Aaron Rodgers	1	FG	48	Allen Lazard	2	TD				
		13	Aaron Jones	2	Punt	72	Allen Lazard	3	TD			1	
		19	Aaron Jones	4	TD	23	Jace Sternberger	4	TD				
10/05	Atlanta	23	Aaron Jones	1	TD	27	Robert Tonyan	1	TD	34	Tyler Ervin (KR)	3	TD
		11	Aaron Jones	4'	FG	29	Jamaal Williams	1	Downs				
		12	Aaron Jones	4	FG	20	Malik Taylor	2	TD				
						23	Aaron Jones	3'	TD				
						21t	Robert Tonyan	3'	TD				
						20	Robert Tonyan	4	Punt				
10/18	at Tampa Bay	25	Jamaal Williams	1	TD	20	Aaron Jones	1	FG				
		20	AI Dillon	4	Punt								
10/25	at Houston	13	Jamaal Williams	4	TD	28	Davante Adams	1'	TD			-	
10/20	at nousion			·		36	Davante Adams	2	TD				
						31	Robert Tonyan	2	Punt				
						45t	Davante Adams	3	TD				
11/01	Minnesota	10	Jamaal Williams	1	TD	45	Robert Tonyan	3	Downs			-	
11/01	wiiniicoota		oumuur wimums	·		26	Malik Taylor	4'	TD				
						27	Jace Sternberger	4	TD				
11/05	at San Francisco						Jace Sterriberger						
	Jacksonville						-				-		
	at Indianapolis												
11/29	Chicago												
12/06	Philadelphia												
12/13	at Detroit												
	Carolina												
12/27	Tennessee												
01/03	at Chicago												

' - result within the same drive

## **BIG-YARDAGE GAMES**

		the second se					
		2020 REGULAR SEASON BIG YAR	DAGE GAMES				
		100-YARD PASS RECEIV	ERS				
DATE	OPPONENT	PLAYER	REC.	YDS.	AVG.	LG	TD
9/13	at Minnesota	Davante Adams	14	156	11.1	40	2
/27	at New Orleans	Allen Lazard	6	146	24.3	72	1
0/25	at Houston	Davante Adams	13	196	15.1	45T	2
		100-YARD RUSHERS					
DATE	OPPONENT	PLAYER	ATT.	YDS.	AVG.	LG	TD
9/20	vs. Detroit	Aaron Jones	18	168	9.3	75T	2
		300-YARD PASSERS					
DATE	OPPONENT	PLAYER	ATT.	YDS.	COMP.	LG	TD
9/13	at Minnesota	Aaron Rodgers	44	364	32	45T	4
0/5	vs. Atlanta	Aaron Rodgers	33	327	27	29	4
		2020 OPPONENTS BIG YARDAG	SE GAMES				
		100-YARD PASS RECEIV					
DATE	OPPONENT	PLAYER	REC.	YDS.	AVG.	LG	TD
9/13	at Minnesota	Adam Thielen	6	110	18.3	37T	2

100-YARD RUSHERS

300-YARD PASSERS

13

ATT.

23

30

ATT.

39

139

113

163

YDS.

309

10.7

AVG

4.9

5.4

COMP

29

52T

LG

25

37

LG

30

2

2

3

2

Alvin Kamara

Ronald Jones II

Deshaun Watson

Dalvin Cook

PLAYER

OPPONENT

at Tampa Bay

vs. Minnesota

OPPONENT

at Houston

at New Orleans

9/27

DATE

10/18

11/1

DATE

10/25

## **COMPLETIONS BY DISTANCE**

				2020 REG	ULAR SEA	SON			
Date	Opponent	Quarterback	Loss	0-9	10-19	20-29	30-39	40-49	50+
09/13	at Minnesota	Rodgers	2	18 (2)	7	1 (1)	2	2 (1)	
09/20	Detroit	Rodgers	1	5 (1)	7 (1)	3	1	1	
09/27	at New Orleans	Rodgers		12 (2)	6 (1)	1		1	1
10/05	Atlanta	Rodgers	1	13 (2)	7 (1)	6 (1)			
10/18	at Tampa Bay	Rodgers	1	7	7	1			
10/25	at Houston	Rodgers	1	13 (3)	4	1	3	1 (1)	
11/01	Minnesota	Rodgers		17 (3)	7	2		1	
11/05	at San Francisco								
11/15	Jacksonville								
11/22	at Indianapolis								
11/29	Chicago								
12/06	Philadelphia								
12/13	at Detroit								
12/20	Carolina								
12/27	Tennessee								
01/03	at Chicago								
	PLAYER TOTALS	Rodgers	6	85 (13)	45 (3)	15 (2)	6	6 (2)	1
		TEAM TOTALS	6	85 (13)	45 (3)	15 (2)	6	6 (2)	1

## WEEKLY INDIVIDUAL STATISTICAL LEADERS

				2020 REGU	ILAR	SEASON GF	REEP	BAY PACK	ERS \	VEEK-BY-W	EEK	LEADERS (THROUGH WEE	K 8)					
		SCORIN	G	PASSING YAI	RDS	CARRIES	3	RUSHIN Yards	-	RECEPTIO	INS	RECEIVING YARDS	TACKLES		SOLO TACKI	.ES	SACKS	
DATE	OPPONENT	PLAYER	NO.	PLAYER	NO.	PLAYER	NO.	PLAYER	NO.	PLAYER	NO.	PLAYER NO.	PLAYER N	10.	PLAYER	NO.	PLAYER	NO.
09/13	at Minnesota	D. Adams	12	A. Rodgers	364	A. Jones	16	A. Jones	66	D. Adams	14	D. Adams 156	C. Kirksey	12	C. Kirksey		J. Alexander Z. Smith	1.0
09/20	Detroit	A. Jones	18	A. Rodgers	240	A. Jones	18	A. Jones	168	A. Jones	4	A. Jones 68	C. Kirksey	12	C. Kirksey	10	R. Gary	1.5
09/27	at New Orleans	M. Crosby	13	A. Rodgers	283	A. Jones	16	A. Jones	69	A. Lazard	6	A. Lazard 146	T. Summers	9	T. Summers	6	K. Keke	2.0
10/05	Atlanta	R. Tonyan	18	A. Rodgers	327	A. Jones	15	A. Jones	71	J. Williams	8	R. Tonyan 98	Z. Smith		Z. Smith T. Summers	6	Z. Smith	3.0
10/18	at Tampa Bay	A. Jones	6	A. Rodgers	160	A. Jones	10	J. Williams	34	D. Adams	6	D. Adams 61	K. Barnes	10	K. Barnes	7		
10/25	at Houston	D. Adams	12	A. Rodgers	283	J. Williams	19	J. Williams	77	D. Adams	13	D. Adams 196	K. Barnes	8	K. Martin		K. Barnes A. Amos Z. Smith	1.0
11/01	Minnesota	D. Adams	18	A. Rodgers	291	J. Williams	16	J. Williams	75	D. Adams	7	R. Tonyan 79	A. Amos	8	A. Amos	6	D. Lowry	1.0
11/05	at San Francisco																	
11/15	Jacksonville																	
11/22	at Indianapolis																	
11/29	Chicago																	
12/06	Philadelphia																	
12/13	at Detroit																	
12/20	Carolina																	
12/27	Tennessee																	
01/03	at Chicago																	
	TIMES LED JDING TIES)	D. ADAMS	3	A. RODGERS	7	A. JONES	5	A. JONES	4	D. ADAMS	4	D. ADAMS 3	C. KIRKSEY K. BARNES		C. KIRKSEY T. SUMMERS	2	Z. SMITH	3

								OP	PONE	NTS		_						_	
		SCORING	3	PASSIN Yards		CARRIES	5	RUSHIN YARDS		RECEPTION		RECEIVING YAP	RDS	TACKLES		SOLO TACK	LES	SACKS	
DATE	OPPONENT	PLAYER	NO.	PLAYER	NO.	PLAYER		PLAYER	NO.	PLAYER	NO.	PLAYER	NO.	PLAYER				PLAYER	NO.
09/13	at Minnesota	D. Cook	16	K. Cousins	259	D. Cook		D. Cook A. Mattison	50	A. Thielen	6	A. Thielen	110	E. Kendricks		E. Kendricks H. Hill	7		
09/20		K. Johnson M. Jones Jr. M. Hall	6	M. Stafford	244	K. Johnson	8	A. Peterson	41	D. Swift	5	T. Hockenson	62	J. Okudah	7	J. Okudah	7	J. Collins Sr.	1.0
09/27		A. Kamara W. Lutz	12	D. Brees	288	L. Murray		L. Murray A. Kamara	58	A. Kamara	13	A. Kamara	139	M. Jenkins	9	M. Jenkins	7	D. Davis	1.0
10/05	Atlanta	T. Gurley II	12	M. Ryan	285	T. Gurley II	16	T. Gurley II	57	0. Zaccheaus	8	O. Zaccheaus		D. Jones F. Oluokun		D. Jones K. Sheffield	6	C. Harris	1.0
10/18	at Tampa Bay	R. Jones II	12	T. Brady	166	R. Jones II	23	R. Jones II		C. Godwin R. Gronkowski		R. Gronkowski	78	D. White	10	D. White	9	L. David J. Pierre-Paul	1.5
10/25	at Houston	K. Fairbairn	8	D. Watson	309	D. Johnson	14	D. Johnson	42	R. Cobb	8	R. Cobb	95	Z. Cunningham	11	T. Adams	5		
11/01	Minnesota	D. Cook	24	K. Cousins	160	D. Cook	30	D. Cook	163	A. Thielen J. Jefferson	3	D. Cook	63	E. Kendricks	12	E. Kendricks	8	D. Wonnum	1.0
11/05	at San Francisco								_										
11/15	Jacksonville																		
11/22	at Indianapolis																		
11/29	Chicago																		
12/06	Philadelphia																		
12/13	at Detroit																		
12/20	Carolina																		
12/27	Tennessee																		
01/03	at Chicago																		

# TURNOVER CHART

		2020 REGULAR SEASON - DEFENSIVE TAKEAWAYS				
DATE	OPPONENT	TAKEAWAY	QTR.	SCORE	YD-LINE	RESULT
09/13	at Minnesota	J. Alexander INT (K. Cousins)	2	15-7	MIN-41	TD
09/20	Detroit	C. Sullivan INT (M. Stafford)	3	42-21	DET-7	TD
09/27	at New Orleans	Z. Smith FR (Z. Smith FF)	4	27-27	GB-43	FG
10/05	Atlanta	None				
10/18	at Tampa Bay	None				
10/25	at Houston	A. Amos FR (H. Black FF)	4	35-20	GB-32	EOG
11/01	Minnesota	None				
11/05	at San Francisco					
11/15	Jacksonville					
11/22	at Indianapolis					
11/29	Chicago					
12/06	Philadelphia					
12/13	at Detroit	-				
12/20	Carolina					
12/27	Tennessee					
01/03	at Chicago					

		2020 REGULAR SEASON - OFFENSIVE GIVEAWAYS				
DATE	OPPONENT	GIVEAWAY	QTR.	SCORE	YD-LINE	RESULT
9/13	at Minnesota	None				
9/20	Detroit	None				
9/27	at New Orleans	None				
10/5	Atlanta	None				
10/18	at Tampa Bay	A. Rodgers INT (J. Dean) A. Rodgers INT (M. Edwards)	2 2	10-7 10-31	GB-32 GB-39	TD TD
10/25	at Houston	None				
11/1	Minnesota	A. Rodgers fumble (D. Wonnum FF; E. Wilson FR)	4	22-28	MIN-24	EOG
11/05	at San Francisco	••				
11/15	Jacksonville					
11/22	at Indianapolis					
11/29	Chicago					
12/06	Philadelphia	-				
12/13	at Detroit					
12/20	Carolina					
12/27	Tennessee					
01/03	at Chicago					

2020 REGULAR SEASON - TURNOVERS						
Offense:	3 Giveaways 14 Points (2 TD, 0 FG)	Ratio				
Defense:	4 Takeaways 17 Points (2 TD, 1 FG)	+1 (4 takes, 3 gives)				
Special Teams:	0 Giveaways 0 Points (0 TD, 0 FG) 0 Takeaways 0 Points (0 TD, 0 FG)	Points Off Turnovers Ratio +3 (17 scored, 14 allowed)				

## TAKEAWAY/GIVEAWAY CHART

DATE	OPPONENT	GB +/- RATIO	GB TAKES	POINTS OFF Takes	GB GIVES	POINTS OFF Gives	POINTS OFF To ratio
09/13	at Minnesota	+1	1 (0 FUM, 1 INT)	7	0 (0 FUM, 0 INT)	0	+7
09/20	Detroit	+1	1 (0 FUM, 1 INT)	7	0 (0 FUM, 0 INT)	0	+7
09/27	at New Orleans	+1	1 (1 FUM, 0 INT)	3	0 (0 FUM, 0 INT)	0	+3
10/05	Atlanta	0	0 (0 FUM, 0 INT)	0	0 (0 FUM, 0 INT)	0	0
10/18	at Tampa Bay	-2	0 (0 FUM, 0 INT)	0	2 (0 FUM, 2 INT)	14	-14
10/25	at Houston	+1	1 (1 FUM, 0 INT)	0	0 (0 FUM, 0 INT)	0	0
11/01	Minnesota	-1	0 (0 FUM, 0 INT)	0	1 (1 FUM, 0 INT)	0	0
11/05	at San Francisco						
11/15	Jacksonville						
11/22	at Indianapolis						
11/29	Chicago						
12/06	Philadelphia						
12/13	at Detroit						
12/20	Carolina						
12/27	Tennessee						
01/03	at Chicago						
	TOTALS	+1	4 (2 FUM, 2 INT)	17	3 (1 FUM, 2 INT)	14	+3

# **TEAM HIGHS AND LOWS**

HIGH		OPPONENT	(THROUGH WEEK 8)		DATE	LOW
	<b>DATE</b> 9/13	at Minnesota	CATEGORY Points	OPPONENT at Tampa Bay	DATE 10/18	10
43 19	9/13	at Minnesota	Points in a Quarter	at Tampa Bay	10/18	0
15	3/13	at Winnesota		vs. Minnesota	11/1	0
25	9/20	vs. Detroit	Points in a Half	at Tampa Bay	10/18	0
25 5	9/13	at Minnesota	Total Touchdowns	at Tampa Bay	10/18	1 1
76	9/13	at Minnesota	Total Plays	at New Orleans	9/27	59
522	9/13	at Minnesota	Total Net Yards	at Tampa Bay	10/18	201
31	9/13	at Minnesota	Total First Downs	at Tampa Bay	10/18	13
11	9/13	at Minnesota	First Downs Rushing	vs. Atlanta	10/5	4
				at Tampa Bay	10/18	
17	9/13	at Minnesota	First Downs Passing	at Tampa Bay	10/18	9
4	9/20	vs. Detroit	First Down Penalties	at Tampa Bay	10/18	0
8.3%	10/25	at Houston	Third Down Efficiency	at Tampa Bay	10/18	41.29
7.4	9/20	vs. Detroit	Average Yards Per Play	at Tampa Bay	10/18	3.3
259	9/20	vs. Detroit	Total Net Yards Rushing	vs. Atlanta	10/5	88
35 7.4	9/20	vs. Detroit	Rushing Attempts	at Tampa Bay	10/18	21
7.4	9/20	vs. Detroit	Rushing Average Yards	vs. Atlanta	10/5	3.4
2	9/20	vs. Detroit	Rushing Touchdowns	vs. Atlanta	10/5	0
				vs. Minnesota	11/1	
364	9/13	at Minnesota	Total Net Yards Passing	at Tampa Bay	10/18	107
44	9/13	at Minnesota	Passing Attempts	vs. Detroit	9/20	30
32	9/13	at Minnesota	Passing Completions	at Tampa Bay	10/18	16
4	9/13	at Minnesota	Passing Touchdowns	at Tampa Bay	10/18	0
9.3	10/5	vs. Atlanta	Passing Yards Average	at Tampa Bay	10/18	2.7
2	10/18	at Tampa Bay	Passes Thrown for Interception	at Minnesota	9/13	0
				vs. Detroit	9/20	
				at New Orleans	9/27	
				vs. Atlanta	10/5	
				at Houston	10/25	
				vs. Minnesota	11/1	
5	10/18	at Tampa Bay	Times Sacked	at Minnesota	9/13	0
				at Houston	10/25	
53	10/18	at Tampa Bay	Sack Yards Lost	at Minnesota	9/13	0
				at Houston	10/25	
-	10/10			vs. Minnesota	11/1	
5	10/18	at Tampa Bay	QB Sacks	at Minnesota	9/13	0
-				at Houston	10/25	
7	10/18	at Tampa Bay	Total Punts	at Minnesota	9/13	1
				at New Orleans	9/27	
	10/10		<b>T N</b>	vs. Minnesota	11/1	
325	10/18	at Tampa Bay	Total Punt Yards	at New Orleans	9/27	38
10.1	40/40	the Transmer Days	Durat Owners Avenue as Manda	vs. Minnesota	11/1	00
46.4	10/18	at Tampa Bay	Punt Gross Average Yards	at New Orleans	9/27	38
40.7	0/00	Datasit	Doub Not Avenue ve Vende	vs. Minnesota	11/1	0.4
42.7	9/20	vs. Detroit	Punt Net Average Yards	at New Orleans	9/27	24
2	9/20	vs. Detroit	Punt Returns	at New Orleans	9/27	0
44	10/5	we Atlant-	Dunt Datum Vanda	at Tampa Bay	10/18	
11	10/5	vs. Atlanta	Punt Return Yards	at Minnesota	9/13	0
		1		at New Orleans	9/27	1
44.0	40/5		Burt Datum Vanda Augus	at Tampa Bay	10/18	0.0
11.0	10/5	vs. Atlanta	Punt Return Yards Average	at Minnesota	9/13 9/27	0.0
				at New Orleans		
0	0/00	up Detroit	Kiekoff Daturna	at Tampa Bay	10/18	0
2 54	9/20 10/5	vs. Detroit vs. Atlanta	Kickoff Returns Kickoff Return Yards	at Tampa Bay	10/18	0
				at Tampa Bay	10/18	0
9	11/1	vs. Minnesota	Total Penalties	at New Orleans	9/27	2
85	11/1	vs. Minnesota	Penalty Yards	at New Orleans	9/27	10
1	9/13	at Minnesota	Total Fumbles	vs. Detroit	9/20	0
				at New Orleans	9/27	
				vs. Atlanta	10/5	1
	44/4		Fumbles Lost	at Houston	10/25	0
1	11/1	vs. Minnesota	Fumbles Lost	at Minnesota	9/13	0
				vs. Detroit	9/20	
				at New Orleans	9/27	
				vs. Atlanta	10/5	
				at Tampa Bay	10/18	
	0//0			at Houston	10/25	0.0 -
1:16	9/13	at Minnesota	Time of Possession	at Houston	10/25	28:5
2	10/18	at Tampa Bay	Turnovers	at Minnesota	9/13	0
				vs. Detroit	9/20	
				at New Orleans	9/27	
				vs. Atlanta	10/5	

2020 REGULAR SEASON GREEN BAY PACKERS DEFENSIVE HIGHS AND LOWS (THROUGH WEEK 8)							
HIGH	DATE	OPPONENT	CATEGORY	OPPONENT	DATE	LOW	
38	10/18	at Tampa Bay	Points	vs. Atlanta	10/5	16	
28	10/18	at Tampa Baý	Points in a Quarter	at Minnesota vs. Detroit vs. Atlanta at Tampa Bay at Houston vs. Minnesota	9/13 9/20 10/5 10/18 10/25 11/1	0	
28	10/18	at Tampa Bay	Points in a Half	at Houston	10/25	0	
5	10/18	at Tampa Bay	Total Touchdowns	vs. Atlanta at Houston	10/5 10/25	2	
68	10/5	vs. Atlanta	Total Plays	at Minnesota vs. Minnesota	9/13 11/1	49	
397	9/27	at New Orleans	Total Net Yards	vs. Detroit	9/20	307	
25	9/13	at Minnesota	Total First Downs	vs. Detroit	9/20	19	
11	11/1	vs. Minnesota	First Downs Rushing	at Houston	10/25	4	
15	10/5	vs. Atlanta	First Downs Passing	vs. Minnesota	11/1	6	
3	9/13	at Minnesota	First Down Penalties	vs. Detroit vs. Atlanta at Houston	9/20 10/5 10/25	1	
50.0%	9/13	at Minnesota	Third Down Efficiency	vs. Atlanta	10/5	25.0%	
7.8	9/13	at Minnesota	Average Yards Per Play	vs. Atlanta	10/5	4.8	
173	11/1	vs. Minnesota	Total Net Yards Rushing	vs. Atlanta	10/5	78	
35	10/18	at Tampa Bay	Rushing Attempts	at New Orleans	9/27	20	
6.1	9/13	at Minnesota	Rushing Average Yards	vs. Atlanta	10/5	3.1	
3	11/1	vs. Minnesota	Rushing Touchdowns	at New Orleans at Houston	9/27 10/25	0	
286	10/25	at Houston	Total Net Yards Passing	vs. Minnesota	11/1	151	
39	10/5	vs. Atlanta	Passing Attempts	vs. Minnesota	11/1	14	
29	9/27	at New Orleans	Passing Completions	vs. Minnesota	11/1	11	

			TEAM HIGHS AND LOWS	5		
3 10.1 1	9/27 11/1 9/13	at New Orleans vs. Minnesota at Minnesota	Passing Touchdowns Passing Yards Average Passes Thrown for Interception	vs. Atlanta vs. Atlanta at New Orleans vs. Atlanta at Tampa Bay at Houston	10/5 10/5 9/27 10/5 10/18 10/25	0 5.8 0
4 36 4 5 271 54.2 53 4	9/20 10/5 9/20 9/20 9/20 9/20 9/20 9/20 10/18	vs. Detroit vs. Atlanta vs. Detroit vs. Detroit vs. Detroit vs. Detroit vs. Detroit at Tampa Bay	Times Sacked Sack Yards Lost OB Sacks Total Punts Total Punt Yards Punt Gross Average Yards Punt Net Average Yards Punt Net Average Yards Punt Returns	vs. Minnesota at Tampa Bay at Tampa Bay at Tampa Bay at Minnesota at Minnesota vs. Minnesota vs. Minnesota vs. Atlanta vs. Atlanta vs. Atlanta	11/1 10/18 10/18 9/13 9/13 11/1 11/1 9/13 9/20 10/5 11/1	0 0 2 80 37.7 34.7 0
30	10/18	at Tampa Bay	Punt Return Yards	at Minnesota vs. Detroit vs. Atlanta vs. Minnesota	9/13 9/20 10/5 11/1	0
14.0	9/27	at New Orleans	Punt Return Yards Average	at Minnesota vs. Detroit vs. Atlanta vs. Minnesota	9/13 9/20 10/5 11/1	0.0
4 78 8 83 3	11/1 9/27 9/27 9/27 9/27	vs. Minnesota at New Orleans at New Orleans at New Orleans at New Orleans	Kickoff Returns Kickoff Return Yards Total Penalties Penalty Yards Total Fumbles	at Houston at Houston at Tampa Bay at Tampa Bay at Minnesota vs. Detroit vs. Atlanta at Tampa Bay ys. Minnesota	10/25 10/25 10/18 10/18 9/13 9/20 10/5 10/18 11/1	0 0 0 0
1	9/27	at New Orleans	Fumbles Lost	vs. Minnesota vs. Detroit vs. Atlanta at Tampa Bay vs. Minnesota	9/13 9/20 10/5 10/18 11/1	0
31:06 1	10/25 9/13	at Houston at Minnesota	Time of Possession Turnovers	at Minnesota vs. Atlanta at Tampa Bay vs. Minnesota	9/13 10/5 10/18 11/1	18:44 0

## INDIVIDUAL SINGLE-GAME HIGHS

2020 REGULAR SEASON PACK Fouchdowns	3	Davante Adams	vs. Vikings	11/01	4	Dalvin Cook	vs. Vikings	11,
oucindowns	5	Robert Tonyan	vs. Falcons	10/05	4	Daivin GOOK	vs. vikiliys	
					-			
A11		Aaron Jones	vs. Lions	09/20	00	D. I. Weiter		10
asses Attempted	44	Aaron Rodgers	at Vikings	09/13	39	Deshaun Watson	at Texans	10
						Matt Ryan	vs. Falcons	10
asses Completed	32	Aaron Rodgers	at Vikings	09/13	29	Deshaun Watson	at Texans	10
						Drew Brees	at Saints	09
ompletion Percentage	81.8	Aaron Rodgers	vs. Falcons	10/05	80.5	Drew Brees	at Saints	09
assing Yards	364	Aaron Rodgers	at Vikings	09/13	309	Deshaun Watson	at Texans	10
ards Per Attempt	9.9	Aaron Rodgers	vs. Falcons	10/05	11.4	Kirk Cousins	vs. Vikings	11
ouchdown Passes	4	Aaron Rodgers	at Texans	10/25	3	Drew Brees	at Saints	09
		Aaron Rodgers	vs. Falcons	10/05				
		Aaron Rodgers	at Vikings	09/13	-			
ass Receptions	14	Davante Adams	at Vikings	09/13	13	Alvin Kamara	at Saints	09
eceiving Yards	196	Davante Adams	at Texans	10/25	139	Alvin Kamara	at Saints	09
ouchdown Receptions	3	Davante Adams	vs. Vikings	11/01	2	Alvin Kamara	at Saints	09
		Robert Tonyan	vs. Falcons	10/05		Adam Thielen	at Vikings	09
ushing Yards	168	Aaron Jones	vs. Lions	09/20	163	Dalvin Cook	vs. Vikings	11
ushing Attempts	19	Jamaal Williams	at Texans	10/25	30	Dalvin Cook	vs. Vikings	11
ushing Average	9.3	Aaron Jones	vs. Lions	09/20	5.9	Adrian Peterson	vs. Lions	09
ushing Touchdowns	2	Aaron Jones	vs. Lions	09/20	3	Dalvin Cook	vs. Vikings	11
ards From Scrimmage	236	Aaron Jones	vs. Lions	09/20	226	Dalvin Cook	vs. Vikings	11
ombined Net Yards	230	Aaron Jones	vs. Lions	09/20	220	Dalvin Cook	vs. Vikings	11
terceptions Made	1	Chandon Sullivan	vs. Lions	09/20	1	Jamel Dean	at Buccaneers	10
		Jaire Alexander	at Vikings	09/13	<u> </u>	Mike Edwards	at Buccaneers	10
terceptions Thrown	2	Aaron Rodgers	at Buccaneers	10/18	1	Matthew Stafford	vs. Lions	09
						Kirk Cousins	at Vikings	09
T Return Yards	7	Chandon Sullivan	vs. Lions	09/20	37	Mike Edwards	at Buccaneers	10
ackles	12	Christian Kirksey	vs. Lions	09/20	12	Eric Kendricks	vs. Vikings	11
ionico		Christian Kirksev	at Vikings	09/13	12	Enoridinaridito	to. thungo	
acks	3.0	Za'Darius Smith	vs. Falcons	10/05	1.5	Lavonte David	at Buccaneers	10
IGRS	3.0	Za Dallus Silliui	VS. FdICUIIS	10/00	1.0			
-					-	Jason Pierre-Paul	at Buccaneers	10
unts	7	JK Scott	at Buccaneers	10/18	5	Bradley Pinion	at Buccaneers	10
						Jack Fox	vs. Lions	09
unts Inside the 20	3	JK Scott	vs. Lions	09/20	2	Bryan Anger	at Texans	10
						Jack Fox	vs. Lions	09
unting Average	51.8	JK Scott	at Texans	10/25	54.2	Jack Fox	vs. Lions	09
unt Returns	1	Tyler Ervin	vs. Vikings	11/01	4	Jaydon Mickens	at Buccaneers	10
		Darrius Shepherd	at Texans	10/25	· ·	buyuon monono	at Babbanborb	
					-			
		Tyler Ervin	vs. Falcons	10/05				
		Tyler Ervin	vs. Lions	09/20				
		Josh Jackson	vs. Lions	09/20				
		Tyler Ervin	at Vikings	09/13				
unt Return Yards	11	Tyler Ervin	vs. Falcons	10/05	30	Jaydon Mickens	at Buccaneers	10
ckoff Returns	2	Darrius Shepherd	vs. Vikings	11/01	3	Deonte Harris	at Saints	09
		Darrius Shepherd	at Texans	10/25	-			
		Tyler Ervin	vs. Falcons	10/25	-			
		Tyler Ervin	at Saints	09/27				
		Tyler Ervin	vs. Lions	09/20				
ickoff Return Yards	54	Tyler Ervin	vs. Falcons	10/05	78	Deonte Harris	at Saints	09
eld Goals Attempted	3	Mason Crosby	at Saints	09/27	3	Ka'imi Fairbairn	at Texans	10
						Wil Lutz	at Saints	09
eld Goals Made	3	Mason Crosby	at Saints	09/27	3	Wil Lutz	at Saints	09
								-
020 REGULAR SEASON GREE	N BAY PACK	ERS LONGEST PLAYS						
un From Scrimmage	75	Aaron Jones	vs. Lions	09/20	49	Alvin Kamara	at Saints	09
ouchdown Run	75	Aaron Jones	vs. Lions	09/20	21	Dalvin Cook	vs. Vikings	11
	75		vo. LIUIIS	09/20	52	Drew Brees		
assing Long		Aaron Rodgers	at Saints				at Saints	09
ouchdown Pass Long	45	Aaron Rodgers	at Texans	10/25	52	Drew Brees	at Saints	09
		Aaron Rodgers	at Vikings	09/13				
ass Reception	72	Allen Lazard	at Saints	09/27	52	Alvin Kamara	at Saints	09
ouchdown Reception	45	Davante Adams	at Texans	10/25	52	Alvin Kamara	at Saints	09
		Marguez Valdes-Scantling	at Vikings	09/13	1			
terception Return	7	Chandon Sullivan	vs. Lions	09/20	37	Mike Edwards	at Buccaneers	10
	7		vs. Lions	09/20	32	Jamel Dean		10
ongest INT Return for TD		Chandon Sullivan	VS. LIUIIS	09/20			at Buccaneers	
ongest Opponent's Fumble R					4	Eric Wilson	vs. Vikings	11
unt Return	11	Tyler Ervin	vs. Falcons	10/05	14	DeAndre Carter	at Texans	10
						Deonte Harris	at Saints	09
	34	Tyler Ervin	vs. Falcons	10/05	38	K.J. Osborn	at Vikings	09
ickoff Return								
			at Texans	10/25	67	Brvan Anger	at Texans	10
ckoff Return unt	62	JK Scott	at Texans	10/25	67	Bryan Anger	at Texans	10
nt	62	JK Scott				Jack Fox	vs. Lions	09
			at Texans at Saints at Saints	10/25 09/27 09/27	67 50 57			10 09 10

# TEAM RECORD WHEN...

		ENS REGULAR S	EASON RECORD WHEN		
	2020			2020	
CATEGORY	SEASON	FROM 1992	CATEGORY	SEASON	FROM 199
	W-L-T 2-1	W-L-T 170-55-2		W-L-T 1-0	W-L-T 28-15
PACKERS AT LAMBEAU FIELD			ON SUNDAY NIGHT		
PACKERS ON THE ROAD	3-1	115-113	ON THURSDAY NIGHT	0-0	12-10
PACKERS ON GRASS	2-2	232-101-2	ON MONDAY NIGHT	1-0	28-22
PACKERS ON ARTIFICIAL TURF	3-0	53-67	ON SATURDAY	0-0	4-1
PACKERS IN DOMES	0-0	40-42			
PACKERS OUTDOORS	0-0	240-124-2	KICKOFF AT 12:00 CST	3-1	155-84-2
			KICKOFF AT 3:00/3:05/3:15/3:35 CST	0-1	57-36
PACKERS SCORE FIRST	4-2	189-64-2			
OPPONENT SCORES FIRST	1-0	94-104	VS. NFC	4-2	217-123-2
			VS. NFC NORTH OVERALL	2-1	126-63-2
PACKERS LEAD AFTER 1ST QUARTER	2-1	162-44-1	VS. NFC NORTH AT HOME	1-1	73-21-2
PACKERS TRAIL AFTER 1ST QUARTER	3-0	54-80	VS. NFC NORTH ON THE ROAD	1-0	53-42
PACKERS LEAD AT HALFTIME	4-0	219-41-2	VS. AFC	1-0	68-45
PACKERS TRAIL AT HALFTIME	1-1	53-108-1			
SCORE TIED AT HALFTIME	0-1	13-18	OPPONENTS HAVE 100-YARD RUSHER	0-2	50-56-1
PACKERS LEAD AFTER 3RD QUARTER	4-0	239-28-2	WITH A 300-YARD PASSER	2-0	80-39
PACKERS TRAIL AFTER 3RD QUARTER	0-2	31-132-1	VERSUS A 100-YARD RECEIVER	2-0	89-64-2
GAME GOES TO OVERTIME	0-0	10-8-2	VERSUS A 300-YARD PASSER	1-0	47-32-2
			WITH A 100-YARD RECEIVER	3-0	51-39
PACKERS HAVE 100-YARD RUSHER	1-0	79-20-1	OPPONENTS HAVE 1 100-YARD RECEIVER	2-0	34-45
PACKERS HAVE 300 NET PASSING YARDS	2-0	80-39			
PACKERS HAVE 1 100-YARD RECEIVER	3-0	133-57			

## THE LAST TIME

### **BY OPPONENT**

DITAORENO		DI ULI UNENT
* Never Has Happened *	RUSHING 300 YARDS RUSHING	* Never Has Happened *
218 yards, Ahman Green vs. Denver, 12/28/03	200 YARDS RUSHING	210 yards, Adrian Peterson vs. Minnesota, 12/02/12
168 yards, Aaron Jones vs. Detroit, 09/20/20	100 YARDS RUSHING	163 yards, Dalvin Cook vs. Minnesota, 11/01/20
106 yards/106 yards, DeShawn Wynn/Ryan Grant vs. Detroit, 12/28/08	TWO 100-YARD RUSHERS	* Never Has Happened *
* Never Has Happened *	FIVE TOUCHDOWNS RUSHING	* Never Has Happened *
4 tds, Aaron Jones: (3, 5, 1, 18) @ Dallas, 10/06/19	FOUR TOUCHDOWNS RUSHING	4 tds, DeAngelo Williams: (1, 1, 1, 1) vs. Carolina 11/30/08
3 tds, Aaron Jones: (5, 1, 13) vs. Carolina, 11/10/19	THREE TOUCHDOWNS RUSHING	3 tds, Dalvin Cook: (21, 1, 1) vs. Minnesota, 11/01/20
2 tds, Aaron Jones: (75, 14) vs. Detroit, 09/20/20	TWO TOUCHDOWNS RUSHING	2 tds, Ronald Jones II: (2, 1) @ Tampa Bay, 10/18/20
Brandon Jackson: (6, 4)/Ryan Grant: (3, 56) vs. Seattle, 12/27/09	TWO PLAYERS WITH TWO TD RUSHING	* Never Has Happened *
* Never Has Happened *	THREE PLAYERS WITH ONE TD RUSHING	* Never Has Happened *
71 yards, Aaron Jones vs. Atlanta, 10/05/20	50-74 YARD RUSHING	57 yards, Todd Gurley II vs. Atlanta, 10/05/20
75 yards, Jamaal Williams vs. Minnesota, 11/01/20	75+ YARD RUSHING	163 yards, Dalvin Cook vs. Minnesota, 11/01/20
259 yards, Green Bay 42, Detroit 21 vs. Detroit, 09/20/20	200-299 YARDS RUSHING (TEAM)	235 yards, Green Bay 38, Chicago 17 @ Chicago 09/28/14
259 yards, Green Bay 42, Detroit 21 vs. Detroit, 09/20/20	200+ YARDS RUSHING (TEAM)	235 yards, Green Bay 38, Chicago 17 @ Chicago, 09/28/14
* Never Has Happened *	300+ YARDS RUSHING (TEAM) RECEIVING	* Never Has Happened *
132 yards/104/103 yards, Davante Adams/Jimmy Graham/Marquez Valdes-Scantling vs. San Francisco, 10/15/18	TWO 100-YARD RECEIVERS	125 yards/118 yards, Allen Robinson II/Anthony Miller vs. Chicago, 12/15/19
209 yards, Jordy Nelson vs. N.Y. Jets, 09/14/14	200 YARDS RECEIVING	226 yards, Amari Cooper @ Dallas, 10/06/19
196 yards, Davante Adams @ Houston, 10/25/20	100 YARDS RECEIVING	139 yards, Alvin Kamara @ New Orleans, 09/27/20
* Never Has Happened *	FIVE TOUCHDOWN RECEPTIONS	* Never Has Happened *
* Never Has Happened *	FOUR TOUCHDOWN RECEPTIONS	* Never Has Happened *
3 tds, Davante Adams: (5, 1, 7) vs. Minnesota, 11/01/20	THREE TOUCHDOWN RECEPTIONS	3 tds, Vincent Jackson: (23, 5, 29) @ San Diego, 11/06/11
2 tds, Davante Adams: (3, 45) @ Houston, 10/25/20	TWO TOUCHDOWN RECEPTIONS	2 tds, Alvin Kamara: (11, 52) @ New Orleans, 09/27/20
Randall Cobb: (22, 3)/Jordy Nelson: (3, 11) @ Chicago, 09/28/14	TWO PLAYERS WITH TWO TD RECEPTIONS	* Never Has Happened *
	PASSING	
* Never Has Happened *	500 YARDS PASSING	503 yards, Philip Rivers vs. San Diego, 10/18/15
41 att., Aaron Rodgers vs. Minnesota, 11/01/20	40+ PASS ATTEMPTS	53 att., Mitchell Trubisky vs. Chicago, 12/15/19
55 att., Aaron Rodgers @ Detroit, 12/29/19	50+ PASS ATTEMPTS	53 att., Mitchell Trubisky vs. Chicago, 12/15/19
429 yards, Aaron Rodgers vs. Oakland, 10/20/19	400 YARDS PASSING	463 yards, Dak Prescott @ Dallas, 10/06/19
327 yards, Aaron Rodgers vs. Atlanta, 10/05/20	300 YARDS PASSING	309 yards, Deshaun Watson @ Houston, 10/25/20
* Never Has Happened *	SEVEN TOUCHDOWN PASSES	* Never Has Happened *
6 tds, Aaron Rodgers: (1, 4, 73, 40, 56, 18) vs. Chicago, 11/09/14	SIX TOUCHDOWN PASSES	* Never Has Happened *
5 tds, Aaron Rodgers: (21, 2, 37, 3, 74) vs. Oakland, 10/20/19	FIVE TOUCHDOWN PASSES	5 tds, Matthew Stafford: (8, 13, 2, 5, 12) vs. Detroit, 01/01/12
4 tds, Aaron Rodgers: (3, 3, 1, 45) @ Houston, 10/25/20	FOUR TOUCHDOWN PASSES	4 tds, Kirk Cousins: (14, 3, 75, 22) vs. Minnesota, 09/16/18
* Never Has Happened *	FOUR OR MORE INTERCEPTION GAME	* Never Has Happened *
3 tds, Aaron Rodgers: (5, 1, 7) vs. Minnesota, 11/01/20	THREE TOUCHDOWN PASSES	3 tds, Drew Brees: (11, 10, 52) @ New Orleans, 09/27/20
* Never Has Happened *	THREE INTERCEPTION GAME	* Never Has Happened *
2 int, Ha Ha Clinton-Dix @ Chicago, 12/18/16	TWO INTERCEPTION GAME	2 int, Harrison Smith vs. Minnesota, 12/23/17
4 ints, Brett Favre vs. Chicago, 12/25/05	FOUR INTERCEPTIONS THROWN	4 ints, Nick Foles vs. St. Louis, 10/11/15
3 ints, Aaron Rodgers @ Carolina, 12/17/17	THREE INTERCEPTIONS THROWN	3 ints, Daniel Jones @ N.Y. Giants, 12/01/19
2 ints, Aaron Rodgers @ Tampa Bay, 10/18/20	TWO INTERCEPTIONS THROWN	2 ints, Mitchell Trubisky vs. Chicago, 12/15/19
	COMBINED YARDS	

**BY PACKERS** 

	THE LAST TIME	
100 yards/323 yards, Aaron Jones/Aaron Rodgers @ Detroit, 12/29/19	100-YARD RUSHER AND 300-YARD PASSER	- 108 yards/307 yards, Christian McCaffrey/Kyle Allen vs. Carolina, 11/10/19
156 yards/364 yards, Davante Adams/Aaron Rodgers @ Minnesota, 09/13/20	100-YARD RECEIVER AND 300-YARD PASSER	125/118 yards/334 yards, Allen Robinson II/Anthony Miller/Mitchell Trubisky vs. Chicago, 12/15/19
154 yards/116 yards, Aaron Jones/Davante Adams @ Minnesota, 12/23/19	100-YARD RUSHER AND 100-YARD RECEIVER	108 yards/120 yards, Christian McCaffrey/DJ Moore vs. Carolina, 11/10/19
120 yards/315 yards/113 yards, Eddie Lacy/Aaron Rodgers Jordy Nelson @ Baltimore, 10/13/13	100-YARD RUSHER, 300-YARD PASSER, 100-YARD Receiver	108 yards/307 yards/120 yards, Christian McCaffrey/Kyle Allen DJ Moore vs. Carolina, 11/10/19
	DEFENSE	
7 yards, Chandon Sullivan: (8:37) 9-M.Stafford pass short left intended for 80-D.Amendola INTERCEPTED by 39-C.Sullivan at DET 7. 39-C.Sullivan for 7 yards, TOUCHDOWN. vs. Detroit, 09/20/20	INTERCEPTED PASS RETURNED FOR A Touchdown	32 yards, Jamel Dean: (12:50) (Shotgun) 12-A.Rodgers pass short left intended for 17-D.Adams INTERCEPTED by 35-J.Dean at GB 32: 35-J.Dean for 32 yards, TOUCHDOWN. @ Tampa Bay, 10/18/20
62 yards, Dean Lowry: (4:31) 66-L.Wester reported in as eligible. 3-J.Winston sacked at 6B 3B for -8 yards (97-KClark). FUMBLES (97-KClark) (97-KClark), RCCOVRED by 6B-94- D.Lowry at 6B 38. 94-D.Lowry for 62 yards, TOUCHDOWN. Vs. Tampa Bay, 12/03/17	FUMBLE RETURNED FOR A TOUCHDOWN	15 yards, Desmond Trufant: (14:17) (Shotgun) 12- A.Rodgers sacked at GB 21 for -9 yards (44-V Beasley), FUMBLES (44-V Beasley), FA4-V Beasley), FA4-V Beasley, FA4-V Beasley, FU-10. Trufant at GB 15. 21-D. Trufant for 15 yards, TOUCHDOWN. The Replay Official reviewed the backward pass ruling, and the play was Upheld. The ruling on the field stands. @ Atlanta, 09/17/17
Jaire Alexander: (11:43) 8-K.Cousins sacked in End Zone for -4 yards, SAFETY (23-J.Alexander). @ Minnesota, 09/13/20	SAFETY SCORED	Mark Barron: (2:54) 33-A.Jones up the middle tackled in End Zone for -1 yards, SAFETY (26-M.Barron). @ L.A. Rams, 10/28/18
Green Bay 22, Buffalo 0 VS. Buffalo, 09/30/18	SHUTOUT	Detroit 31, Green Bay 0 vs. Detroit, 12/30/18
4.0 sk, Kabeer Gbaja-Biamila @ Chicago, 01/02/05	FOUR SACK GAME	4.0 sk, Chris Clemons @ Seattle, 09/24/12
3.0 sk, Za'Darius Smith vs. Atlanta, 10/05/20	THREE SACK GAME	3.0 sk, Ezekiel Ansah @ Detroit, 12/31/17
2.0 sk, Kingsley Keke @ New Orleans, 09/27/20	TWO SACK GAME	2.0 sk, Arik Armstead @ San Francisco, 11/24/19
96 yards, Green Bay 35, Houston 20 @ Houston, 10/25/20	LESS THAN 100 RUSHING YARDS	79 yards, Green Bay 35, Houston 20 @ Houston, 10/25/20
134 yards, Green Bay 23, Detroit 20 @ Detroit, 12/29/19	LESS THAN 150 NET PASSING YARDS	107 yards, Tampa Bay 38, Green Bay 10 @ Tampa Bay, 10/18/20
139 yards, Green Bay 23, Minnesota 10 @ Minnesota, 12/23/19	LESS THAN 200 YARDS NET OFFENSE	198 yards, San Francisco 37, Green Bay 8 @ San Francisco, 11/24/19
139 yards, Green Bay 23, Minnesota 10 @ Minnesota, 12/23/19	LESS THAN 300 YARDS NET OFFENSE	201 yards, Tampa Bay 38, Green Bay 10 @ Tampa Bay, 10/18/20
1 to, Minnesota 28, Green Bay 22 vs. Minnesota, 11/01/20	AT LEAST ONE TURNOVER	1 to, Green Bay 35, Houston 20 @ Houston, 10/25/20
3 to, Green Bay 21, Chicago 13 vs. Chicago, 12/15/19	FORCED THREE+ TURNOVERS	3 to, Green Bay 23, Minnesota 10 @ Minnesota, 12/23/19
	SPECIAL TEAMS	
108 yards, Randall Cobb: 6-T.Morstead kicks 73 yards from NO 35 to GB -8. 18-R.Cobb for 108 yards, TOUCHDOWN. VS. New Orleans, 09/08/11	KICKOFF RETURNED FOR A TOUCHDOWN	99 yards, Andre Roberts: 2-M.Crosby kicks 64 yards from GB 35 to NYJ 1. 19-A.Roberts for 99 yards, TOUCHDOWN. @ N.Y. Jets, 12/23/18
55 yards, Micah Hyde: (5:04) 6-S.Martin punts 45 yards to GB 45, Center-48-D.Muhlbach. 33-M.Hyde for 55 yards, TOUCHDOWN. vs. Detroit, 12/28/14	PUNT RETURNED FOR A TOUCHDOWN	75 yards, Marcus Thigpen: (2:27) 8-T.Masthay punts 31 yards to BUF 25, Center-61-B.Goode. 11-M.Thigpen for 75 yards, TOUCHDOWN. @ Buffalo, 12/14/14
* Never Has Happened *	BLOCKED FIELD GOAL RETURNED FOR A TOUCHDOWN	Lamar King: (8:10) 8-R.Longwell 50 yard field goal is BLOCKED (92-LKing). Centre-60-R.Davis, Holder-11-M.Hasselbeck, RECOVFRED by SEA2-4S-Springs at ES4.93.2-4S-Springs for 61 yards, TOUCHDOWN, PENALTY on GB-11-M.Hasselbeck, Unsportsmanlike Conduct, 15 yards, enforced between downs, vs. Scattle, 11/01/99
Geronimo Allison: (7:33) 6-M.Wile punt is BLOCKED by 81- G.Alison, Center-47-K.McDermott, RECOVERED by GB-37- J.Jackson at MIN -1. TOUCHDOWN. vs. Minnesota, 09/16/18	BLOCKED PUNT RETURNED FOR A TOUCHDOWN	Bryan Braman: (5:35) 8-T.Masthay punt is BLOCKED by 50- B.Braman, Center-61-B.Goode, RECOVERED by HST-11-D.Posey at GB 0. TOUCHDOWN. @ Houston, 10/14/12
52 yards, Mason Crosby: (7:36) 2-M.Crosby 52 yard field goal is GODD, Center-43-H.Bradley, Holder-6-J.Scott. @ New Orleans, 09/27/20	MADE FIELD GOAL OF 50 YARDS OR LONGER	50 yards, Ryan Succop: (12:19) 3-R.Succop 50 yard field goal is GOOD, Center-97-Z.Triner, Holder-8-B.Pinion. @ Tampa Bay, 10/18/20
38 yards, Mason Crosby: (6:50) 2-M.Crosby 38 yard field goal is BLOCKED (91-A.Robinson), Center-54-D.Hart, Holder-8- J.Vogel. vs. Detroit, 11/06/17	BLOCKED FIELD GOAL	50 yards, Greg Zuerlein: (4:19) 4-G.Zuerlein 50 yard field goal is BLOCKED (95-D.Jones), Center-44-J.McCluaide, Holder-6- J.Hekker. VS. St. Louis, 10/11/15
JK Scott: (12:17) 6-J.Scott punt is BLOCKED by 38-B.Howell, Center-43-H.Bradley, RECOVERED by HST-51-D.Cole at GB 32. PENALTY on GB-29-K.Hollman, Illegal Use of Hands, 10 yards, enforced at GB 32. @ Houston, 10/25/20	BLOCKED PUNT	Matt Wile: (7:33) 6-M.Wile punt is BLOCKED by 81-G.Allison. Center-47-K.McDermott, RECOVERED by GB-37-J.Jackson at MIN -1. TOUCHDOWN. vs. Minnesota, 09/16/18
Mason Crosby: 2-M.Crosby extra point is No Good, Wide Left, Center-43-H.Bradley, Holder-6-J.Scott. VS. Atlanta, 10/05/20	MISSED POINT AFTER TOUCHDOWN ATTEMPT	Elliott Fry: 1-E.Fry extra point is No Good, Wide Right, Center-47-J.Harris, Holder-4-S.Hofrichter. vs. Atlanta, 10/05/20
Dan Bailey: 5-D.Bailey extra point is Blocked (28-T.Brown), Center-58-A.Cutting, Holder-2-B.Colquitt. VS. Minnesota,	POINT AFTER TOUCHDOWN ATTEMPT BLOCKED	Mason Crosby: 2-M.Crosby extra point is Blocked (77- R.Hageman), Center-61-B.Goode, Holder-8-T.Masthay. VS.

Uan Balley: 5-D Balley extra point is Blocked (2s-1.strom), Center-58-A.Cutting, Holder-2-B.Colquitt. vs. Minnesota, 09/15/19 Atlanta, 12/08/14

	THE LAST TIME	
Jermaine Whitehead: 2-M.Crosby kicks onside 14 yards from GB 35 to GB 49. RECOVERED by GB-35-J.Whitehead. @ Detroit, 12/31/17	SUCCESSFUL ONSIDE KICK	Michael Thomas: 7-K.Fairbairn kicks onside 18 yards from HST 35 to GB 47. RECOVERED by HST-28-M.Thomas. @ Houston, 10/25/20
5 fg, Mason Crosby: (37, 40, 31, 48, 36) vs. Minnesota, 09/16/18	FIVE FIELD GOALS	5 fg, Matt Prater: (26, 22, 41, 51, 54) vs. Detroit, 10/14/19
4 fg, Mason Crosby: (29, 39, 51, 27) vs. San Francisco, 10/15/18	FOUR FIELD GOALS	4 fg, Michael Badgley: (29, 40, 34, 43) @ L.A. Chargers, 11/03/19
3 fg, Mason Crosby: (52, 33, 49) @ New Orleans, 09/27/20	THREE FIELD GOALS	3 fg, Wil Lutz: (45, 35, 34) @ New Orleans, 09/27/20
	TEAM/MISCELLANEOUS	
522 yards, Green Bay 522, Minnesota 382 @ Minnesota, 09/13/20	500 TOTAL YARDS OF OFFENSE	563 yards, Dallas 563, Green Bay 335 @ Dallas, 10/06/19
400 yards, Green Bay 400, Minnesota 324 vs. Minnesota, 11/01/20	400 TOTAL YARDS OF OFFENSE	415 yards, Chicago 415, Green Bay 292 vs. Chicago, 12/15/19
ST: (3:38) (Shotgun) A Rodgers pass short right to D Adams for 6 yards; T002HD0WNST: (10-45) (No Huddle, Shotgun) A Rodgers pass deer right to Allesion for 27 yards, T002HD0WNST: (14:52) (Shotgun) A Rodgers pass short left to E Lary for 32 yards; T002HD0WNST: (204), LTaylor and J:Tetter romet in as eligible. E Lary right tackle for 1 yard, T002HD0WNDEF: (607) (No Huddle, Shotgun) M Sanchez pass short right intended for 8. Celk MITERCPTED by J.Peppers at G8 48. J.Peppers for 25 yards; T002HD0WN, PENALTO vn PHI-M Sanchez, Low Block, 15 yards; enforced between downs. DEF: (10:49) (No Huddle, Shotgun) M Sanchez FUIMELS (M Schotger 10:40) at G8 39, RECOVERD by G8-C.Hayward at PHI 49. CHayward for 49 yards, T002HD0WN, DFS.L1V vn USE 50 yards to G8 25, Center J.Dorenbos. M.Hyde for 75 yards; r0104D0WN, PENALTY on G8, Unsportsmanilk conduct, 15 yards; enforced between downs. Vs. Philadelphia, 11/16/14	TOUCHDOWN ON OFFENSE, DEFENSE AND Special teams	ST: (8:52) (Shotgun) J Freeman pass short right to D.Ward for 6 yards, TOUCHDOWN ST: (11:44) (Shotgun), J Freeman pass short left to K.Winsdown Gr 7 yards, TOUCHOOWN ST: (4:20) (Shotgun) J Freeman pass short right to S Stroughter for 7 yards, TOUCHDOWN LEFC; (52) (Shotgun), A Rodgers pass deep left intended for D.Driver INTERCEPTED by J. Jackson at 68 35. T. Jackson for 35 yards, TOUCHDOWN LOFF. (12:09) (Punt formation) J.Kapinos punt is BLOKED by G. Hayes, Center, B.Goode, RECOVERED by TB-Raher at G3 11. Raher for 31 yards, TOUCHDOWN. @ Tampa Bay, 11/08/09
Jamaal Williams: TWO-POINT CONVERSION ATTEMPT. 30- J.Williams rushes up the middle. ATTEMPT FAILS. The Replay Official reviewed the short of the goal line ruling, and the play was REVERSED. TWO-POINT CONVERSION ATTEMPT. 30-J.Williams rushes up the middle. ATTEMPT SUCCEEDS. vs. Minnesota, 11/01/20	MADE TWO-POINT CONVERSION	Dalvin Cook/Dalvin Cook/Kirk Cousins: two-point CONVERSION ATTEMPT. 33-0. Cook rushes up the middle ATTEMPT SUCCEDS (Pars formation) TWO-POINT CONVERSION ATTEMPT. 33-0. Cook rushes up the middle ATTEMPT SUCCEDES. TWO-POINT CONVERSION ATTEMPT. 8- KCousins pass to 19-A Thielen is complete. ATTEMPT SUCCEEDS PENALTY on BS-0-X King, Defensive Holding. yards, enforced between downs. @ Minnesota, 09/13/20
Aaron Rodgers: two-POINT CONVERSION ATTEMPT. 12- A.Rodgers pass to 83-M.Valdes-Scantling is incomplete. ATTEMPT FAILS. @ Detroit, 10/07/18	FAILED TWO-POINT CONVERSION	Dwayne Haskins Jr.: Two-Point Conversion ATTEMPT. 7-D.Haskins rushes left tackle, ATTEMPT FAILS, VS, Washington, 12/08/19
Green Bay 53, Philadelphia 20 vs. Philadelphia, 11/16/14	50 POINTS	New Orleans 51, Green Bay 29 @ New Orleans, 11/24/08
Green Bay 42, Detroit 21 VS. Detroit, 09/20/20	40 POINTS	Washington 42, Green Bay 24 @ Washington, 11/20/16
Green Bay 44, N.Y. Jets 38 @ N.Y. Jets, 12/23/18	OVERTIME WIN	Miami 23, Green Bay 20 vs. Miami, 10/17/10
Miami 23, Green Bay 20 vs. Miami, 10/17/10	OVERTIME LOSS	Green Bay 44, N.Y. Jets 38 @ N.Y. Jets, 12/23/18
Minnesota 26, Green Bay 26 VS. Minnesota, 11/24/13	OVERTIME TIE	Minnesota 26, Green Bay 26 vs. Minnesota, 11/24/13
0 to, Green Bay 35, Houston 20 @ Houston, 10/25/20	NO TURNOVERS	0 to, Minnesota 28, Green Bay 22 vs. Minnesota 11/01/20

## TRANSACTIONS BY DATE

		. PLAYER	TRANSACTION	9/5	LB	Delontae Scott	Released
/6	WR	Reggie Begelton	Signed to a reserve/future contract	9/5	WR	Darrius Shepherd	Released
'6 '15	FB	Elijah Wellman	Signed to a reserve/future contract	9/5	G	Simon Stepaniak	Placed on reserve/non-football injury
	CB S	DaShaun Amos Raven Greene	Signed to a reserve/future contract Activated from injured reserve;	9/5 9/5	CB RB	Will Sunderland Patrick Taylor	Waived/injured Placed on reserve/non-football injury
10	3	naven dicene	designated for return	9/5	WR	Malik Turner	Released
21	TE	Evan Baylis	Signed	9/5	RB	Dexter Williams	Released
21	T	Cody Conway	Signed	9/5	LB	Tim Williams	Released
21 21	RB CB	Damarea Crockett Kabion Ento	Signed Signed	9/6	DL	Treyvon Hester	Reverted to injured reserve
21	TE	James Looney	Signed	9/6	CB	Will Sunderland	Reverted to injured reserve
21	LB	Randy Ramsey	Signed	9/6 9/6	LB WR	Krys Barnes Reggie Begelton	Signed to practice squad Signed to practice squad
/21	WR	Darrius Shepherd	Signed	9/6	S	Henry Black	Signed to practice squad
/21	WR	Malik Taylor	Signed	9/6	RB	Damarea Crockett	Signed to practice squad
/21	QB	Manny Wilkins	Signed	9/6	LB	Tipa Galeai	Signed to practice squad
21	LB	Tim Williams	Signed	9/6	С	Jake Hanson	Signed to practice squad
24 12	K TE	Mason Crosby Jimmy Graham	Signed contract extension Released	9/6	G	Zack Johnson	Signed to practice squad
17	LB	Christian Kirksey	Signed	9/6 9/6	T/G TE	Alex Light	Signed to practice squad Signed to practice squad
/17	T	Rick Wagner	Signed	9/6	DL	John Lovett Willington Previlon	Signed to practice squad
27	S	Will Redmond	Signed	9/6	LB	Greg Roberts	Signed to practice squad
30	RB	Tyler Ervin	Re-signed	9/6	CB	Stanford Samuels	Signed to practice squad
2	WR	Devin Funchess	Signed	9/6	DL	Delontae Scott	Signed to practice squad
21	LB	Jamal Davis	Claimed off waivers from MIA	9/6	WR	Darrius Shepherd	Signed to practice squad
21 27	DL QB	Gerald Willis Manny Wilkins	Claimed off waivers from MIA Released	9/7	CB	Kabion Ento	Placed on injured reserve
27	LB	Krys Barnes	Signed	9/7 9/7	LB CB	Kamal Martin	Placed on injured reserve Signed
29	S	Henry Black	Signed	9/7	WR	Parry Nickerson Robert Foster	Signed to practice squad
29	T	Travis Bruffy	Signed	9/9	LB	De'Jon Harris	Signed to practice squad
29	CB	Marc-Antoine Dequoy	Signed	9/9	CB	Will Sunderland	Released from injured reserve; injury
29	LB	Tipa Galeai	Signed				settlement
29	S	Frankie Griffin	Signed	9/10	DL	Treyvon Hester	Released from injured reserve; injury settlement
/29 /29	FB QB	Jordan Jones Jalen Morton	Signed Signed	9/10	RB	Damarea Crockett	Released from practice squad
29	DL	Willington Previlon	Signed	9/10	T/G	Alex Light	Released from practice squad
29	CB	Stanford Samuels	Signed	9/10	DL	Daylon Mack	Signed to practice squad
29	LB	Delontae Scott	Signed	9/10	RB	Dexter Williams	Signed to practice squad
29	CB	Will Sunderland	Signed	9/12	LB	Krys Barnes	Signed to active roster
29	RB	Patrick Taylor	Agreed to terms	9/12	LB	Tipa Galeai	Elevated from practice squad to activ roster for gameday
/1	G	Zack Johnson	Signed	9/12	TE	John Lovett	Elevated from practice squad to activ
/1 /1	WR DL	Darrell Stewart Treyvon Hester	Signed Signed				roster for gameday
/26	LB	Jonathan Garvin	Signed	9/14	LB	Tipa Galeai	Reverted to practice squad
1	G	Simon Stepaniak	Signed	9/14	TE	John Lovett	Reverted to practice squad
/1	S	Vernon Scott	Signed	9/16	DL	Daylon Mack	Released from practice squad
/5	G	Jon Runyan	Signed	9/16 9/16	T DL	Ryan Pope Billy Winn	Signed to practice squad Signed to practice squad
/1	QB	Jordan Love	Signed	9/19	TE	John Lovett	Elevated from practice squad to activ
/1	RB	AJ Dillon	Signed				roster for gameday
/9	LB	Kamal Martin	Signed	9/19	DL	Willington Previlon	Elevated from practice squad to activ
/10 /24	C	Jake Hanson Josiah Deguara	Signed	9/19	WR	Equanimeous St. Brown	roster for gameday Placed on injured reserve
27	DL	Gerald Willis	Released	9/21	TE	John Lovett	Reverted to practice squad
28	WR	Devin Funchess	Reserve/Opt-Out	9/21	DL	Willington Previlon	Reverted to practice squad
31	FB	Jordan Jones	Released	9/22	LB	Greg Roberts	Released from practice squad
31	G	Cole Madison	Released	9/22	G	Lane Taylor	Placed on injured reserve
3	QB	Jalen Morton	Released	9/23	TE	Nakia Griffin-Stewart	Signed to practice squad
3	FB	Elijah Wellman	Released	9/26	TE	John Lovett	Signed to active roster
5	FB	John Lovett	Claimed off waivers from KC	9/26	WR	Darrius Shepherd	Signed to active roster
'10 '12	LB S	Jamal Davis Frankie Griffin	Released Released	9/26	DL	Billy Winn	Elevated from practice squad to activ roster for gameday
12	WR	Malik Turner	Signed	9/28	DL	Billy Winn	Reverted to practice squad
15	WR	Travis Fulgham	Claimed off waivers from DET	9/30	WR	Caleb Scott	Signed to practice squad
15	DL	Kenny Clark	Signed contract extension	10/1	WR	Juwann Winfree	Signed to practice squad
15	CB	Marc-Antoine Dequoy	Released	10/3	LB	Christian Kirksey	Placed on injured reserve
15	TE	James Looney	Released	10/3	WR	Allen Lazard	Placed on injured reserve
15	WR	Darrell Stewart	Released	10/5 10/5	WR LB	Reggie Begelton De'Jon Harris	Signed to active roster
/19	T	Travis Bruffy	Released	10/5	LD	De JUII Hairis	Elevated from practice squad to activ roster for gameday
/19 /5	WR CB	Travis Fulgham DaShaun Amos	Released	10/5	DL	Billy Winn	Elevated from practice squad to activ
/5	LB	Krys Barnes	Released	40.10		Dellas llas	roster for gameday
/5	TE	Evan Baylis	Released	10/6	LB	De'Jon Harris Billy Winn	Reverted to practice squad
/5	WR	Reggie Begelton	Released	10/6 10/6	DL WR	Billy Winn Reggie Begelton	Reverted to practice squad Released
5	S	Henry Black	Released	10/6	LB	Curtis Bolton	Released from reserve/physically
5	LB	Curtis Bolton	Placed on reserve/physically unable to				unable to perform
5	T	Cody Conway	Released	10/6		Caleb Scott	Released from practice squad
5	RB	Damarea Crockett	Released	10/8		Reggie Begelton	Signed to practice squad
5	LB	Tipa Galeai	Released	10/12		Dominique Dafney	Signed to practice squad
5	С	Jake Hanson	Released	10/13 10/13		Josiah Deguara Jake Hanson	Placed on injured reserve Placed on injured reserve - practice
5	DL	Treyvon Hester	Waived/injured	10/13	U	Jane HallSUI	squad
5	G	Zack Johnson	Released	10/13		Kalija Lipscomb	Signed to practice squad
5	WR	Jake Kumerow	Released	10/17		Equanimeous St. Brown	Activated from reserve/injured;
5	T	John Leglue	Released	40.00	14/2	Wallie Lineau - 1	designated for return
5	T/G	Alex Light	Released	10/20		Kalija Lipscomb	Released from practice squad
5 5	FB DL	John Lovett Willington Previlon	Released	10/20		Parry Nickerson	Placed on injured reserve
5 5	LB	Grea Roberts	Released Released	10/21 10/24		Ben Braden Henry Black	Signed to practice squad Elevated from practice squad to activ
		andy noborta		10/24	0	nony black	roster for gameday

## TRANSACTIONS BY DATE

10/24 G	Ben Braden	Signed to active roster
10/24 LB	James Burgess	Signed to active roster; placed on exempt/commissioner permission list
10/24 LB	Kamal Martin	Activated from reserve/injured; designated for return
10/24 RB	Dexter Williams	Elevated from practice squad to active roster for gameday
10/24 DL	Billy Winn	Signed to active roster
10/26 S	Henry Black	Reverted to practice squad
10/26 RB	Dexter Williams	Reverted to practice squad

10/26	G	Ben Braden	Released
10/26	LB	James Burgess	Moved to active roster from exempt/commissioner permission list
10/28	G	Ben Braden	Signed to practice squad
10/28	WR	KeiVarae Russell	Signed to practice squad
10/31	S	Henry Black	Elevated from practice squad to active roster for gameday
10/31	WR	Seth Roberts	Signed to practice squad
11/2	S	Henry Black	Reverted to practice squad

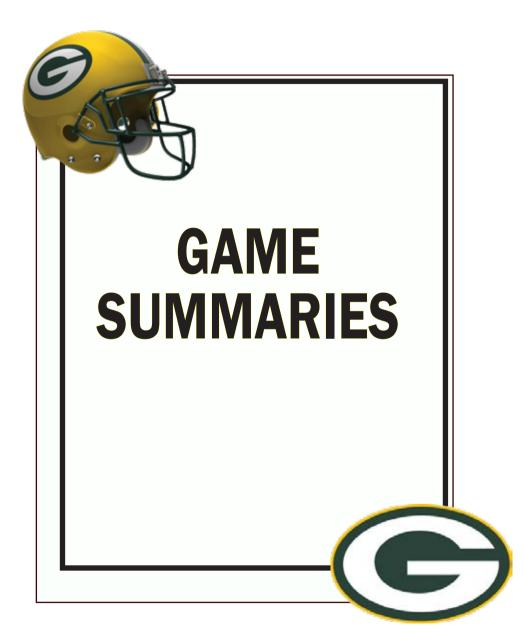
### TRANSACTIONS BY PLAYER

Amos. DaShaun - CB 1/15/20 Signed to reserve/future contract 9/5/20 Released Barnes, Krys -4/29/20 I R Signed 9/5/20 Released Signed to practice squad 9/6/20 9/12/20 Signed to active roster Baylis, Evan TF 1/21/20 Signed 9/5/20 Released Begelton, Reggie - WR 1/6/20 Signed to reserve/future contract 9/5/20 Released 9/6/20 Signed to practice squad 10/5/20 Signed to active roster 10/6/20 Released 10/8/20 Signed to practice squad Black, Henry s 4/29/20 Signed 9/5/20 Released 9/6/20 Signed to practice squad Elevated from practice squad 10/24/20 to active roster for gameday 10/26/20 Reverted to practice squad to active roster for gameday 11/2/20 Reverted to practice squad Bolton, Curtis 9/5/20 I R Placed on reserve/physically unable to perform Released from reserve/ physically unable to perform 10/6/20 Braden, Ben - G 10/21/20 Signed to practice squad 10/24/20 Signed to active roster 10/26/20 Released Signed to practice squad 10/28/20 Bruffy, Travis 4/29/20 . Signed 8/19/20 Released Burgess. James - LB 10/24/20 Signed to active roster; placed on exempt/ commissioner permission list Moved to active roster 10/26/20 from exempt/commissioner permission list Clark, Kenny - DL 8/15/20 Signed contract extension Conway, Cody 1/21/20 Signed 9/5/20 Released Crockett, Damarea - RB 1/21/20 Signed 9/5/20 Released 9/6/20 Signed to practice squad Released from practice squad 9/10/20 2/24/20 Signed contract extension Dafney, Dominique - TE 10/12/20 Signed to Davis II Davis II, Jamal - LB 4/21/20 Clair 8/10/20 Rele Claimed off waivers from MIA Released Deguara, Josiah - TE 7/21/20 Signe Signed 10/13/20 Placed on injured reserve Dequoy, Marc-Antoine - CB 4/29/20 Signed Signed Released 8/15/20 Dillon, AJ - RB 7/1/20 Signed Ento. Kabion - CB 1/21/20 Signed Placed on injured reserve 9/7/20 Ervin, Tyler - RB 3/30/20 F Re-signed 9/9/20 Signed to practice squad Fulgham, Travis - WR 8/15/20 Claimed off 8/19/20 Claimed off waivers from DET Released Funchess, Devin - WR 4/2/20 Signed Signed 7/28/20 Placed on reserve/opt-out Galeai, Tipa 4/29/20 LB Signed 9/5/20 Released 9/6/20 Signed to practice squad 9/12/20 Elevated from practice squad to active roster for gameday Reverted to practice squad 9/14/20

Garvin. Jonathan - LB 5/26/20 Signed Graham, Jimmy - TE 3/12/20 Released Greene, Raven - S 1/18/20 Ac Activated from injured reserve; designated for return Griffin, Frankie - S 4/29/20 Signed 8/12/20 Released Griffin-Stewart, Nakia - TE 9/23/20 Hanson, Jake Signed to practice squad Signed 7/10/20 9/5/20 Released Signed to practice squad 9/6/20 Placed on injured reserve 10/13/20 practice squad Harris, De'Jon 'I R 9/9/20 Signed to practice squad Elevated from practice squad to active roster for gameda 10/6/20 Reverted to practice squad Hester, Treyvon - DL 5/1/20 Signed 10/5/20 to active roster for gameday 9/5/20 Waived/injured 9/6/20 9/10/20 Reverted to injured reserve Released from injured reserve: iniury settlement Johnson, Zack 5/1/20 G Signed 9/5/20 Released 9/6/20 Signed to practice squad Jones, Jordan FB 4/29/20 7/31/20 Signed Released Kirksey, Christian - LB 3/17/20 Signed Signed 10/3/20 Placed on injured reserve Kumerow, Jake - WR 9/5/20 Released Lazard, Allen - WR 10/3/20 Lealue. John - T Placed on injured reserve 9/5/20 . Released Light, Alex - T/G . Released 9/5/20 9/6/20 Signed to practice squad 9/10/20 Released from practice squad Lipscomb, Kalija - WR 10/13/20 Signed Signed to practice squad Released from practice squad 10/20/20 Looney, James 1/21/20 - TE Signed 8/15/20 Released Love, Jordan OR 7/1/20 Signed Lovett, John 8/5/20 TE Claimed off waivers from KC 9/5/20 Released 9/6/20 Signed to practice squad Elevated from practice squad to active roster for gameday 9/12/20 9/14/20 Reverted to practice squad 9/19/20 Elevated from practice squad to active roster for gameday 9/21/20 Reverted to practice squad 9/26/20 Signed to active roster Mack, Daylon DĽ 9/10/20 9/16/20 Signed to practice squad Released from practice squad Madison, Cole 7/31/20 G Released Martin, Kamal 7/9/20 - LB Signed 9/7/20 Placed on injured reserve 10/24/20 Activated from reserve/ injured; designated for return ÔB Morton, Jalen 4/29/20 Signed 8/3/20 Released Nickerson, Parry - CB 9/7/20 Signed 10/20/20 Placed on injured reserve Pope, Ryan - T 9/16/20 9/16/20 Signed to practice squad Previlon, Willington - DL 4/29/20 Signed Released 9/5/20 9/6/20 Signed to practice squad Elevated from practice squad 9/19/20 to active roster for gameday 9/21/20 Reverted to practice squad

Redmond, Will - S 3/27/20 Signed Roberts, Greg - I Ř 9/5/20 Released 9/6/20 Signed to practice squad 9/22/20 Released from practice squad Roberts, Seth WR 10/31/20 Signed to practice squad Runyan, Jon - G 6/5/20 Signed Russell, KeiVarae - WR 10/28/20 Signed to practice squad Samuels, Stanford - CB 4/29/20 Signed 9/5/20 Released 9/6/20 Signed to practice squad Scott, Caleb WR 9/30/20 Signed to practice squad 10/6/20 Released from practice squad Scott Delontae - DI 4/29/20 Signed 9/5/20 Released 9/6/20 Signed to practice squad Scott, Vernon s 6/1/20 Signed Shepherd, Darrius - WR 1/21/20 9/5/20 Signed Released 9/6/20 Signed to practice squad 9/26/20 Signed to active roster St. Brown, Equanimeous - WR 9/19/20 Placed on iniure Placed on injured reserve Activated from reserve/ 10/17/20 injured; designated for return Stepaniak, Simon - G 6/1/20Signed 9/5/20 Placed on reserve/nonfootball injury Stewart, Darrell - WR Signed 5/1/20 8/15/20 Released Sunderland, Will - CB 4/29/20 9/5/20 Signed Waived/iniured 9/6/20 Reverted to injured reserve Released from injured 9/9/20 reserve; injury settlement Taylor, Lane -G 9/22/20 Placed on injured reserve Taylor, Malik -WR 1/21/20 Signed - RB Taylor, Patrick 4/29/20 Agreed to terms Placed on reserve/non-9/5/20 football injury Turner. Malik -WR 8/12/20 9/5/20 Signed Released Wagner, Rick -3/17/20 т . Signed Wellman, Elijah - FB 1/6/20 Signed to reserve/future contract 8/3/2020 Released Wilkins, Manny - QB 1/21/20 Signed 4/27/20 Released Williams, Dexter - RB 9/5/20 Released 9/10/20 Signed to practice squad Elevated from practice squad to active roster for gameday 10/24/20 10/26/20 Reverted to practice squad Williams, Tim 1/21/20 IR Signed 9/5/20 Released Willis, Gerald DL 4/21/20 7/27/20 Claimed off waivers from MIA Released Winn, Billy - DL 9/16/20 Signed to practice squad Elevated from practice squad to active roster for gameday 9/26/20 9/28/20 Reverted to practice squad 10/5/20 Elevated from practice squad to active roster for gameday 10/6/20 Reverted to practice squad 10/24/20 Signed to active roster

Ramsey, Randy - LB 1/21/20 Signed





#### WEEK 1 Green Bay Packers 43, Minnesota Vikings 34



3

7

19 3

7 0

24



Green Bay Packers Minnesota Vikinos

Mi	nne	sota Viki	ngs Sta	rtei	'S
OFFEN	E		DEFENSE		
WR	81	B. Johnson	LE	95	I. Odenigbo
LT	71	R. Reiff	NT	93	S. Stephen
LG	78	D. Dozier	DT	94	J. Johnson
С	56	G. Bradbury	DE	90	J. Holmes
RG	65	P. Elflein	SLB	55	A. Barr
RT	75	B. O'Neill	MLB	54	E. Kendricks
TE	82	K. Rudolph	WLB	50	E. Wilson
WR	19	A. Thielen	CB	27	C. Dantzler
QB	8	K. Cousins	CB	21	M. Hughes
RB	33	D. Cook	S	22	H. Smith
FB	30	C. Ham	FS	41	A. Harris

OFFICIALS: Referse: Bill Vinovich (52), Umpire: Tony Michalek (115), Down Judge: Mike Carr (63), Line Judge: Jeff Seeman (45), Field Judge: David Meslow (118), Side Judge: Dow Wilard (58), Back Judge: Perry Pacanelli (46), Realay Official: Mark Buttervorth: Realay and Assistant Joe Wollan

#### **Scoring Drives**

TEAM	QTR	TIME	SCORING PLAY	GB	MIN
Packers	1	07:27	M.Crosby 31 yd. Field Goal (13-63, 7:33)	3	0
Vikings	1	03:24	D.Cook 1 yd. run (D.Bailey kick) (8-75, 4:03)	3	7
Packers	2	11:39	K.Cousins sacked in end zone by J.Alexander for a Safety	5	7
Packers	2	08:08	M.Crosby 43 yd. Field Goal (8-31, 3:31)	8	7
Packers	2	00:39	D.Adams 24 yd. pass from A.Rodgers (M.Crosby kick) (11-60, 5:25)	15	7
Packers	2	00:14	M.Valdes-Scantling 45 yd. pass from A.Rodgers (M.Crosby kick) (2-45, 0:11)	22	7
Vikings	2	00:00	D.Bailey 35 yd. Field Goal (3-58, 0:14)	22	10
Packers	3	00:09	D.Adams 1 yd. pass from A.Rodgers (M.Crosby kick) (8-61, 4:11)	29	10
Vikings	4	13:53	A.Thielen 37 yd. pass from K.Cousins (D.Cook run) (4-77, 1:16)	29	18
Packers	4	10:02	A.Lazard 4 yd. pass from A.Rodgers (M.Crosby kick) (7-75, 3:51)	36	18
Vikings	4	07:55	D.Cook 3 yd. run (D.Cook run) (7-65, 2:07)	36	26
Packers	4	03:19	A.Jones 5 yd. run (M.Crosby kick) (8-75, 4:36)	43	26
Vikings	4	01:21	A.Thielen 19 yd. pass from K.Cousins (K.Cousins-A.Thielen pass) (9-75, 1:58)	43	34

#### **Green Bay Packers**

PASSING	ATT	CP	YDS	SK/YD	TD	LG	INT	RTG
Aaron Rodgers	44	32	364	0/0	4	45	0	127.5
TOTAL	44	32	364	0/0	4	45	0	127.5
RUSHING		١TT	Y	DS	AVG		LG	TD
Aaron Jones		16		66	4.1		15	1
Tyler Ervin		3		38	12.7		21	0
Jamaal Williams		7		21	3.0		5	0
Allen Lazard		1		19	19.0		19	0
AJ Dillon		2		14	7.0		8	0
Aaron Rodgers		1		2	2.0		2	0
Tim Boyle		2		-2	-1.0		-1	0
TOTAL		32	1	58	4.9		21	1
RECEIVING	1	10	YD	S	AVG		LG	TD
Davante Adams		14	15	i6	11.1		40	2
Marquez Valdes-Scantling		4	g	16	24.0		45t	1
Allen Lazard		4	6	i3	15.8		38	1
Jamaal Williams		4	2	21	5.3		15	0
Aaron Jones		4	1	0	2.5		6	0
Josiah Deguara		1	1	2	12.0		12	0
Tyler Ervin		1		6	6.0		6	0
TOTAL		32	36	i4 ·	11.4		45T	4
TOP DEFENSE	TO	Т	SOLO	AST	S	CK	YDS	INT
Christian Kirksey	1	2	6	6	0	0.0	0.0	0
Krys Barnes		6	4		0	0.0	0.0	0
Darnell Savage		5	3	2	0	0.0	0.0	0
FIELD GOALS	1	GM	/FGA	PE	RCEN	-		SULTS
Mason Crosby			2-2		100.	-	(	31, 43)
TOTAL			2-2		100.	0		

MINNEAPOLIS (AP) — Aaron Rodgers took full advantage of the young cornerbacks and the empty building in Minnesota, passing for 364 yards and four touchdowns to lead the Packers past the Vikings, 43-34. Davante Adams thrived all over the field with a franchise-record-lying 14 catches for 156 yards and two touchdowns. Marquez Valdes-Scantling and Allen Lazard each reached the end zone, too, as Green Bay had its way with a new-look Minnesota defense. Aaron Jones rushed for 66 yards and a touchdown for the Packers, who posted their highest score against the Vikings since a 44-31 victory at the Metrodome on Oct. 27, 2013. This was the most points Minnesota has allowed since coach Mike Zimmer was hired in 2014. Dalvin Cook rushed 12 times for 50 yards, two touchdowns and two two-point conversions. Adam Thielen caught six passes for 110 yards, two scores and another two-pointer, but Cousins underthrew him in the final minute of the first half, when Jaire Alexander, who also recorded a safety on an untouched cornerback blitz in the second quarter, made a bobbling interception.

Minnesota	Vikings
DASSING	A1

PASSING	ATT	CP	YDS	SK/YD	TD	LG	INT	RTG
Kirk Cousins	25	19	259	2/11	2	37	1	118.6
TOTAL	25	19	259	2/11	2	37	1	118.6
RUSHING	1	ATT	Y	DS	AVG		LG	TD
Dalvin Cook		12		50	4.2		12	2
Alexander Mattison		6		50	8.3		21	0
Kirk Cousins		4		34	8.5		16	0
TOTAL		22	1	34	6.1		21	2

RECEIVING	NO	YDS	A	VG	LG	TD
Adam Thielen	6	110	18	8.3	37t	2
Alexander Mattison	4	30		7.5	9	0
Bisi Johnson	3	56	18	B.7	29	0
Kyle Rudolph	2	28	1	4.0	22	0
Justin Jefferson	2	26	13	3.0	17	0
Irv Smith Jr.	1	11	1	1.0	11	0
Dalvin Cook	1	-2	-)	2.0	-2	0
TOTAL	19	259	13	3.6	37T	2
TOP DEFENSE	TOT	SOLO	AST	SCK	YDS	INT
Eric Kendricks	11	7	4	0.0	0.0	0
Anthony Harris	8	5	3	0.0	0.0	0
Holton Hill	7	7	0	0.0	0.0	0
FIELD GOALS	FGN	1/FGA	PER	CENT	RES	ULTS

FIELD GOALS	FGM/FGA	PERCENT	RESULTS
Dan Bailey	1-1	100.0	(35)
TOTAL	1-1	100.0	

Packers	Vikings
31	25
6/11/55%	3/6/50%
1/2/50%	0/1/0%
522	382
76	49
6.9	7.8
32/158	22/134
364	248
44/32	25/19
0	1
0/0	2/11
1/40.0	2/40.0
6/63	5/20
1/0	0/0
41:16	18:44
	31 6/11/55% 1/2/50% 522 76 6.9 32/158 364 44/32 0 0/0 1/40.0 6/63 1/0



#### WEEK 2 Detroit Lions 21, Green Bay Packers 42 0 🕞 Lambeau Field 💿 Sep 20, 2020



0

17

Detroit Lions 14 0 14 Green Bay Packers ... 3

Detroit Lions Starters						Green Bay Packers Starters							
OFFENS	SE		DEFE	NSE		OFFEN	SE		DEFENS	E			
WR	11	M. Jones Jr.	DE	90	T. Flowers	WR	17	D. Adams	DE	94	D. Lowry		
NR	17	M. Hall	DT	71	D. Shelton	TE	89	M. Lewis	NT	95	T. Lancaster		
.T	68	T. Decker	DT	93	D. Hand	LT	69	D. Bakhtiari	DE	96	K. Keke		
G	76	O. Aboushi	LB	58	J. Collins Sr.	LG	74	E. Jenkins	OLB	91	P. Smith		
;	77	F. Ragnow	LB	40	J. Davis	С	63	C. Linsley	ILB	58	C. Kirksey		
RG	73	J. Jackson	LB	52	C. Jones	RG	62	L. Patrick	OLB	55	Z. Smith		
IT	65	T. Crosby	LB	51	J. Tavai	RT	71	R. Wagner	CB	23	J. Alexander		
Έ	88	T. Hockenson	CB	24	A. Oruwariye	TE	85	R. Tonyan	CB	20	K. King		
E	83	J. James	CB	30	J. Okudah	WR	13	A. Lazard	CB	39	C. Sullivan		
IB	9	M. Stafford	S	26	D. Harmon	QB	12	A. Rodgers	S	31	A. Amos		
RB	33	K. Johnson	S	25	W. Harris	RB	33	A. Jones	S	26	D. Savage		

OFFICIALS: Referee: Clete Blakaman (34). Umpire: Fred Bryan (11), Down Judge: Mark Hither (28), Line Judge: Torn Stephan (68), Field Judge: Joe Blubaugh (57), Side Judge: Michael Banks (72), Back Judge: Socht Heverson (33). Beolar Official: Michael Chase. Realay Assistant: Ben Crowell

#### **Scoring Drives**

TEAM	QTR	TIME	SCORING PLAY	DET	GB
Lions	1	10:33	K.Johnson 1 yd. run (M.Prater kick) (8-75, 4:27)	7	0
Packers	1	05:42	M.Crosby 43 yd. Field Goal (12-50, 4:51)	7	3
Lions	1	00:04	M.Jones 4 yd. pass from M.Stafford (M.Prater kick) (13-75, 5:38)	14	3
Packers	2	10:09	A.Jones 7 yd. pass from A.Rodgers (M.Crosby kick) (9-75, 4:55)	14	10
Packers	2	00:14	R.Tonyan 11 yd. pass from A.Rodgers (M.Crosby kick) (4-62, 0:46)	14	17
Packers	3	14:48	A.Jones 75 yd. run (M.Crosby kick) (1-75, 0:12)	14	24
Packers	3	08:32	C.Sullivan 7 yd. interception return (M.Crosby kick)	14	31
Packers	3	01:32	M.Crosby 35 yd. Field Goal (12-69, 6:01)	14	34
Lions	4	13:00	M.Hall 24 yd. pass from M.Stafford (M.Prater kick) (8-75, 3:32)	21	34
Packers	4	07:59	A.Jones 14 vd, run (J.Williams run) (7-74, 5:01)	21	42

\_

\_ \_

#### **Detroit Lions**

Detroit Lions								
PASSING	ATT	CP	YDS	SK/YD	TD	LG	INT	RTG
Matthew Stafford	33	20	244	4/26	2	36	1	91.0
TOTAL	33	20	244	4/26	2	36	1	91.0
RUSHING	, A	TT	YE		AVG		LG	TD
Adrian Peterson		7		41	5.9		25	0
Kerryon Johnson		8		32	4.0		8	1
D'Andre Swift		5		12	2.4		5	0
Matthew Stafford		1		4	4.0		4	0
TOTAL		21	1	39	4.2		25	1
RECEIVING		10	YD		AVG		LG	TD
D'Andre Swift		5	6		12.0		17	0
T.J. Hockenson		4	6		15.5		29	0
Marvin Jones Jr.		4	2	-	5.8		8	1
Quintez Cephus		3	5		18.0		36	0
Danny Amendola		2	2		10.5		13	0
Marvin Hall		1	2	4 2	24.0		24t	1
Jamal Agnew		1		0	0.0		0	0
TOTAL	:	20	24	4 1	2.2		36	2
TOP DEFENSE	T0	Г	SOLO	AST	SC	K	YDS	INT
Jeff Okudah	1	7	7	0	0.	.0	0.0	0
Jahlani Tavai	(	6	3	3	0.	.0	0.0	0
Danny Shelton	1	5	2	3	0	0	0.0	0
FIELD GOALS	F	GM	/FGA	PER	CEN	r	RES	ULTS

No Field Goals

GREEN BAY, Wis. (AP) -- Aaron Jones rushed for a career-high 168 yards and scored three touchdowns, including a 75-yard breakaway, as the Green Bay Packers rallied from an early 11-point deficit to beat the Detroit Lions, Bay Packers failled norm an early in point dencit to beat we bering trong, 42-21, on Stunday, Jones also had a team-high 68 yards receiving on four catches as the Packers (2-0) won their home opener for an eighth consecutive year and improved to 8-0 against NFC North foes during coach. Matt LaFleur's tenure. Jones had a 14-yard touchdown run to go along with his 75-yarder. Rodgers was 18 of 30 for 240 yards with touchdown passes to Jones and Robert Tonyan. After winning, 43-34, at Minnesota last week, the Packers are the eighth team in the Super Bowl era to score at least 40 points in each of their first two games. The last two teams to accomplish that feat -- New Orleans in 2009 and Denver on 2013 -- went on to reach the Super Bowl. Green Bay took the lead for good, 17-14, on Rodgers' 11-yard pass to Tonyan with 14 seconds left in the second quarter. Jones then raced through a hole on the right side and scored on the Packers' first play from scrimmage in the second half. Jones' 75-yard burst was the longest touchdown run by a Packer since Ahman Green had a 90-yarder against Dallas in 2004. The Packers extended the lead to 31-14 later in the third quarter when Rashan Gary pressured Matthew Stafford into throwing an interception that Chandon Sullivan returned for a 7-yard touchdown.

<b>Green Bay Packe</b>	ers							
PASSING	ATT	CP	YDS	SK/YE	) TD	LG	INT	RTG
Aaron Rodgers	30	18	240	1/1	2	41	0	107.6
TOTAL	30	18	240	1/1	2	41	0	107.6
RUSHING	1	١TT	YI	)S	AVG		LG	TD
Aaron Jones		18	1	68	9.3		75t	2
Jamaal Williams		8		63	7.9		18	0
AJ Dillon		5		17	3.4		12	0
Aaron Rodgers		2		12	6.0		8	0
Tim Boyle		2		-1	-0.5		0	0
TOTAL		35	2	59	7.4		75T	2
RECEIVING	1	NO	YE	)S	AVG		LG	TD
Aaron Jones		4	(	58	17.0		30	1
Marquez Valdes-Scantling		3	(	64	21.3		41	0
Allen Lazard		3	4	45	15.0		25	0
Davante Adams		3	:	36	12.0		17	0
Robert Tonyan		2	:	25	12.5	5 14		1
Marcedes Lewis		1		4	4.0		4	0
Tyler Ervin		1		4	4.0		4	0
Aaron Rodgers		1		-6	-6.0		-6	0
TOTAL		18	24	40	13.3		41	2
TOP DEFENSE	TO	Т	SOLO	AST	S	CK	YDS	INT
Christian Kirksey	1	2	10	2	. 0	0.0	0.0	0
Darnell Savage		4	2	2	. 0	0.0	0.0	0
Jaire Alexander		4	3	1	0	0.0	0.0	0
FIELD GOALS		FGM	/FGA	PE	RCEN	Т	RE	SULTS
Mason Crosby		2-2			100.0			43, 35)
TOTAL			2-2		100.	0	,	,

<b>Team Statistics</b>	Lions	Packers
First Downs	19	26
3rd Down Eff. (Made/Att/Pct)	6/12/50%	6/12/50%
4th Down Eff. (Made/Att/Pct)	0/1/0%	1/1/100%
Total Net Yards	307	488
Total Plays	58	66
Yards Per Play	5.3	7.4
Rushes/Net Yards	21/89	35/259
Net Passing	218	229
Pass Attempts/Completions	33/20	30/18
Had Intercepted	1	0
Sacked/Yards Lost	4/26	1/11
Punts/Average	5/54.2	3/42.7
Penalties/Yards	7/70	8/60
Fumbles/Lost	0/0	0/0
Possession Time	25:14	34:46



WEEK 3

Green Bay Packers 37, New Orleans Saints 30 0 🕞 Mercedes-Benz Superdome 💿 Sep 27, 2020

3

10

10

14

10

3



Green Bay Packers New Orleans Saints

Ne	ew	Orleans S	aints \$	Sta	rters	G	reei	n Bay Packe	rs Star	ters	5
OFFEN	ISE		DEFEN	ISE		OFFE	NSE		DEFEN	SE	
WR	10	T. Smith	DE	91	T. Hendrickson	WR	83	M. Valdes-Scantling	DE	94	D. Lowr
G	75	A. Peat	DE	94	C. Jordan	TE	89	M. Lewis	NT	95	T. Lanca
С	62	N. Easton	DT	90	M. Brown	LT	69	D. Bakhtiari	OLB	52	R. Gary
С	78	E. McCoy	DT	98	S. Rankins	LG	74	E. Jenkins	OLB	91	P. Smith
TE	89	J. Hill	LB	47	A. Anzalone	C	63	C. Linsley	ILB	58	C. Kirkse
Т	71	R. Ramczyk	LB	56	D. Davis	RG	62	L. Patrick	ILB	51	K. Barnes
Т	72	T. Armstead	CB	20	J. Jenkins	RT	77	B. Turner	OLB	55	Z. Smith
QB	7	T. Hill	CB	23	M. Lattimore	TE	85	R. Tonyan	CB	23	J. Alexan
QB	9	D. Brees	S	27	M. Jenkins	WR	13	A. Lazard	CB	20	K. King
RB	28	L. Murray	S	43	M. Williams	QB	12	A. Rodgers	S	31	A. Amos
						RB	33	A. Jones	S	26	D. Savag

Scorin	ng Driv	ves			
TEAM	QTR	TIME	SCORING PLAY	GB	NO
Packers	1	07:30	M.Crosby 52 yd. Field Goal (10-35, 5:38)	3	0
Saints	1	05:07	A.Kamara 11 yd. pass from D.Brees (W.Lutz kick) (4-77, 2:23)	3	7
Packers	2	14:12	M.Crosby 33 yd. Field Goal (12-60, 5:55)	6	7
Packers	2	10:32	A.Lazard 5 yd. pass from A.Rodgers (M.Crosby kick) (3-50, 1:27)	13	7
Saints	2	04:28	W.Lutz 45 yd. Field Goal (11-49, 6:04)	13	10
Saints	2	00:06	E.Sanders 10 yd. pass from D.Brees (W.Lutz kick) (11-61, 2:34)	13	17
Packers	3	12:58	A.Jones 1 yd. run (M.Crosby kick) (7-75, 2:02)	20	17
Saints	3	05:55	W.Lutz 35 yd. Field Goal (12-58, 7:03)	20	20
Packers	3	02:17	M.Lewis 18 yd. pass from A.Rodgers (M.Crosby kick) (6-75, 3:38)	27	20
Saints	3	00:33	A.Kamara 52 yd. pass from D.Brees (W.Lutz kick) (3-75, 1:44)	27	27
Packers	4	08:47	M.Crosby 49 yd. Field Goal (7-26, 3:32)	30	27
Packers	4	02:00	R.Tonyan 1 yd. pass from A.Rodgers (M.Crosby kick) (7-64, 4:36)	37	27
Saints	4	00:32	W.Lutz 34 yd. Field Goal (9-59, 1:28)	37	30

#### **Green Bay Packers**

PASSING	ATT	CP	YDS	SK/YD	TD	LG	INT	RTG	
Aaron Rodgers	32	21	283	1/12	3	72	0	124.9	
TOTAL	32	21	283	1/12	3	72	0	124.9	
RUSHING	1	ATT	Y	DS	AVG		LG	TD	
Aaron Jones		16		69	4.3		19	1	
Jamaal Williams		6		14	2.3		6	0	
Aaron Rodgers		2		12	6.0		13	0	
Tyler Ervin		1		5	5.0		5	0	
Allen Lazard		1		-2	-2.0		-2	0	
TOTAL		26		98	3.8		19	1	
RECEIVING		NO	YD	S	AVG		LG	TD	
Allen Lazard		6	14	16	24.3		72	1	
Robert Tonyan		5	5	50	10.0		16	1	
Jace Sternberger		3	3	36	12.0		23	0	
Aaron Jones		2	1	17	8.5		12	0	
Tyler Ervin		2		8	4.0		5	0	
Marcedes Lewis		1	1	8	18.0		18t	1	
Marquez Valdes-Scantling		1		5	5.0		5	0	
Jamaal Williams		1		3	3.0		3	0	
TOTAL		21	28	33	13.5		72	3	
TOP DEFENSE	TO	т	SOLO	AST	S	CK	YDS	INT	
Ty Summers		9	6	3	0	0.0	0.0	0	
Krys Barnes		8	3	5	0	0.0	0.0	0	
Darnell Savage		7	5	2	C	0.0	0.0	0	
FIELD GOALS	F	GM/	FGA	PER	PERCENT			RESULTS	
Mason Crosby		3-3			100.0		(52,	33, 49	
TOTAL			3-3	1	00.0				

NEW ORLEANS (AP) — Aaron Rodgers passed for 283 yards and three touchdowns, and the Packers scored 10 points in the final nine minutes to pull out a 37-30 victory over the New Orleans Saints on Sunday night. With receiver Davante Adams unable to play because of a hamstring injury, Rodgers nonetheless found ways to attack New Orleans (1-2) with a variety of passes, short and long. Allen Lazard caught six passes for 146 yards for Green Bay (3-0), including gains of 48 and 72 yards on throws deep downfield that each set up touchdowns. Saints running back Alvin Kamara built on a sensational start to the season, gaining 197 yards from scrimmage and scoring twice on short passes from Drew Brees, with shifty, tackle-slipping runs after the catch. The game featured a quick sequence of defensive highlights while the game was tied at 27 early in the fourth querensive ingringing winne une gaine was ueu at 27 early in the fourth quarter. Just two plays after Malcolm Jenkins and Marshon Lattimore combined to stop running back Aaron Jones short on fourth-and-1, Za'Darus Smith stripped Taysom Hill on a read-option run and recovered the fumble to give Green Bay possession again near midfield. The Packers parayed the turnover into a go-ahead, 49-yard field goal by Mason Crosby with 8:47 to play.

#### **New Orleans Saints**

PASSING	ATT	CP	YDS	SK/YD	TD	LG	INT	RTG
Drew Brees	36	29	288	2/13	3	52	0	127.8
TOTAL	36	29	288	2/13	3	52	0	127.8
RUSHING		ATT	Y	DS	AVG		LG	TD
Latavius Murray		12		58	4.8		10	0
Alvin Kamara		6		58	9.7		49	0
Taysom Hill		2		6	3.0		8	0
TOTAL		20	1	22	6.1		49	0

RECEIVING	NO	YDS	A	VG	LG	TD
Alvin Kamara	13	139	1	0.7	52t	2
Emmanuel Sanders	4	56	1.	4.0	18	1
Tre'Quan Smith	4	42	1	0.5	19	0
Jared Cook	2	21	1	0.5	13	0
Adam Trautman	2	17	1	8.5	10	0
Deonte Harris	2	5	;	2.5	3	0
Latavius Murray	1	7		7.0	7	0
Taysom Hill	1	1		1.0	1	0
TOTAL	29	288	9	9.9 52T		3
TOP DEFENSE	TOT	SOLO	AST	SCK	YDS	INT
Malcolm Jenkins	9	7	2	0.0	0.0	0
C.J. Gardner-Johnson	7	6	1	0.0	0.0	0
Demario Davis	7	6	1	1.0	12.0	0
FIELD GOALS	FGM	/FGA	PERC	ENT	RES	ULTS

	i um/i un	LIIOLIII	ILCOLIO
Wil Lutz	3-3	100.0	(45, 35, 34)
TOTAL	3-3	100.0	

Team Statistics	Packers	Saints
First Downs	24	21
3rd Down Eff. (Made/Att/Pct)	5/11/45%	5/11/45%
4th Down Eff. (Made/Att/Pct)	1/2/50%	1/1/100%
Total Net Yards	369	397
Total Plays	59	58
Yards Per Play	6.3	6.8
Rushes/Net Yards	26/98	20/122
Net Passing	271	275
Pass Attempts/Completions	32/21	36/29
Had Intercepted	0	0
Sacked/Yards Lost	1/12	2/13
Punts/Average	1/38.0	3/38.3
Penalties/Yards	2/10	8/83
Fumbles/Lost	0/0	3/1
Possession Time	31:40	28:20



#### WEEK 4 Atlanta Falcons 16, Green Bay Packers 30 0 @ Lambeau Field @ Oct 5, 2020

Π

3

13

6 7



At	lan	ta Falcons	s Start	ers		Gı	eei	n Bay Packe	rs Star	ters	5
OFFEN	ISE		DEF	ENSE		OFFEN	ISE		DEFENS	SE	
WR	11	J. Jones	DE	56	D. Fowler Jr.	WR	86	M. Taylor	DE	94	D. Lowry
WR	18	C. Ridley	DE	55	S. Means	LT	69	D. Bakhtiari	NT	95	T. Lancaster
G	77	J. Carpenter	DT	96	T. Davison	LG	74	E. Jenkins	DE	96	K. Keke
G	63	C. Lindstrom	DT	97	G. Jarrett	С	63	C. Linsley	OLB	91	P. Smith
С	51	A. Mack	LB	54	F. Oluokun	RG	62	L. Patrick	ILB	51	K. Barnes
TE	88	L. Stocker	LB	45	D. Jones	RT	77	B. Turner	ILB	44	T. Summers
Т	70	J. Matthews	LB	43	M. Walker	TE	85	R. Tonyan	OLB	55	Z. Smith
Т	76	K. McGary	CB	26	I. Oliver	WR	83	M. Valdes-Scantling	CB	23	J. Alexander
QB	2	M. Ryan	CB	20	K. Sheffield	QB	12	A. Rodgers	CB	20	K. King
RB	21	T. Gurley II	S	32	J. Hawkins	RB	33	A. Jones	S	31	A. Amos
FB	40	K. Smith	S	27	D. Kazee	RB	30	J. Williams	S	26	D. Savage

#### **Scoring Drives**

TEAM	QTR	TIME	SCORING PLAY	ATL	GB
Packers	1	10:01	A.Jones 6 yd. pass from A.Rodgers (M.Crosby kick) (7-73, 3:32)	0	7
Falcons	2	07:38	E.Fry 23 yd. Field Goal (20-94,10:36)	3	7
Packers	2	02:28	R.Tonyan 19 yd. pass from A.Rodgers (kick failed, wl) (11-75, 5:10)	3	13
Packers	2	00:46	R.Tonyan 8 yd. pass from A.Rodgers (M.Crosby kick) (7-50, 0:51)	3	20
Falcons	3	07:20	T.Gurley 5 yd. run (kick failed, wr) (8-67, 4:22)	9	20
Packers	3	05:18	R.Tonyan 21 yd. pass from A.Rodgers (M.Crosby kick) (4-51, 2:02)	9	27
Falcons	4	12:52	T.Gurley 3 yd. run (E.Fry kick) (13-75, 7:26)	16	27
Packers	4	05:55	M.Crosby 48 yd. Field Goal (10-45, 6:57)	16	30

#### **Atlanta Falcons**

PASSING	ATT	CP	YDS	SK/YE	) TD	LG	INT	RTG
Matt Ryan	39	28	285	4/36	50	21	0	92.4
TOTAL	39	28	285	4/36	60	21	0	92.4
RUSHING	P	TT	YE	)S	AVG		LG	TD
Todd Gurley II		16	5	57	3.6		13	2
Brian Hill		4		10	2.5		6	0
Matt Ryan		2		10	5.0		6	0
Ito Smith		2		3	1.5		3	0
Russell Gage		1		-2	-2.0		-2	0
TOTAL		25	7	78	3.1		13	2
RECEIVING		10	YD	S	AVG		LG	TD
Olamide Zaccheaus		8	8	6	10.8		16	0
Hayden Hurst		4	5	1	12.8		18	0
Julio Jones		4	3	2	8.0		19	0
Christian Blake		3	4	7	15.7		21	0
Ito Smith		3	2	4	8.0		11	0
Russell Gage		2	2	2	11.0		13	0
Brian Hill		2	1	3	6.5		9	0
Todd Gurley II		1		6	6.0		6	0
Keith Smith		1		4	4.0		4	0
TOTAL	1	28	28	5	10.2		21	0
TOP DEFENSE	TO	г	SOLO	AST	SC	K	YDS	INT
Deion Jones	1	В	6	2	0.	.0	0.0	0
Foyesade Oluokun	;	В	5	3	0.	.0	0.0	0
Kendall Sheffield	(	6	6	0	0	.0	0.0	0
FIELD GOALS	F	GM/	FGA	GA PERCENT		r	r res	
Elliott Fry			1-1		100.0	)		(23)
TOTAL			1-1		100.0	)		

GREEN BAY, Wis. (AP) — Tight End Robert Tonyan caught three of Aaron Rodgers' four touchdown passes, Za'Darius Smith recorded three sacks and the Packers remained unbeaten with a 30-16 victory over the winless Atlanta Falcons on Monday night. The Packers (4-0) have opened a season by scoring at least 30 points in iour straight games for the first time in franchise history. Star receiver Davante Adams sat out a second straight game with a hamstring injury, receiver Allen Lazard is on injurder deserve with a core problem, and a knee injury sidelined veteran tight end Marcedes Lewis. Yet that didn't slow down Rodgers, who capitalized on Atlanta's depleted secondary to finish 27 of 33 for 327 yards and four touchdowns. Tonyan had touchdown receptions of 19 and 8 yards to cap the Packers' final two firsthalf possessions before adding a 21-yard touchdown reception midway through the third quarter. Todd Gurley's two touchdown runs couldn't slow thous first B-A start since 1999. Atlanta already was playing without safeties Ricardo Allen (elbow) and Keaun Neal (hamstring) as well as cornerback A.J. Terrell (CDVID-19 reserve). That beleaguered secondary took more hits when Damontae Kazee got carted off the field and Jaylinn Hawkins left with a concussion in the second quarter. Green Bay capitalized by scoring touchdowns on three of Its four first-half possessions bo build a 20-3 haltime lead. The Packer's other first-half series ended less than a yard away from the end zone when Deion Jones stuffed Jamaal Williams on fourth-and-goal.

PASSING	ATT	CP	YDS	SK/YD	TD	LG	INT	RTG
Aaron Rodgers	33	27	327	1/12	4	29	0	147.5
TOTAL	33	27	327	1/12	4	29	0	147.5
RUSHING		ATT	Y	DS	AVG		LG	TC
Aaron Jones		15		71	4.7		23	(
Jamaal Williams		8		10	1.3		5	(
Aaron Rodgers		1		5	5.0		5	(
AJ Dillon		1		3	3.0		3	(
Tim Boyle		1		-1	-1.0		-1	(
TOTAL		26		88	3.4		23	(
RECEIVING		NO	YE	)S	AVG		LG	TC
Jamaal Williams		8	9	95	11.9		29	(
Robert Tonyan		6	9	98	16.3		27	3
Aaron Jones		5	4	40	8.0		23	1
Marquez Valdes-Scantling		4	4	45	11.3		17	(
Darrius Shepherd		2	1	21	10.5		19	(
Malik Taylor		1		20	20.0		20	(
Tyler Ervin		1		8	8.0		8	(
TOTAL		27	33	27	12.1		29	4

TOP DEFENSE	TOT	SOLO	AST	SCK	YDS	INT
Za'Darius Smith	8	6	2	3.0	25.0	0
Raven Greene	7	4	3	1.0	11.0	0
Ty Summers	7	6	1	0.0	0.0	0
FIELD GOALS	FGI	M/FGA	PER	CENT	RES	ULTS
Mason Crosby		1-1		100.0		(48)
TOTAL		1-1	1	00.0		

<b>Team Statistics</b>	Falcons	Packers
First Downs	24	22
3rd Down Eff. (Made/Att/Pct)	3/12/25%	6/11/55%
4th Down Eff. (Made/Att/Pct)	2/4/50%	1/2/50%
Total Net Yards	327	403
Total Plays	68	60
Yards Per Play	4.8	6.7
Rushes/Net Yards	25/78	26/88
Net Passing	249	315
Pass Attempts/Completions	39/28	33/27
Had Intercepted	0	0
Sacked/Yards Lost	4/36	1/12
Punts/Average	3/40.7	2/40.5
Penalties/Yards	3/23	3/30
Fumbles/Lost	0/0	0/0
Possession Time	30:22	29:38



WEEK 6 Green Bay Packers 10, Tampa Bay Buccaneers 38

15,540 💿 Raymond James Stadium 💿 Oct 18, 2020

10

0

28



Green Bay Packers Tampa Bay Buccaneers

Та	amp	a Bay Buc	caneers	Starters
OFFEI	ISE		DEFENSE	
WR	13	M. Evans	DL 90	2 W. Gholston
WR	14	C. Godwin	DL 56	6 R. Nuñez-Roches
WR	18	T. Johnson	DL 93	3 N. Suh
G	65	A. Cappa	CB 24	4 C. Davis III
G	74	A. Marpet	CB 23	3 S. Murphy-Bunting
С	66	R. Jensen	S 31	1 A. Winfield Jr.
TE	87	R. Gronkowski	S 33	3 J. Whitehead
Т	76	D. Smith		
Т	78	T. Wirfs		
QB	12	T. Brady		

Gr	een	Bay Packer	s Starl	ers	5
OFFEN	ISE		DEFENS	E	
WR	17	D. Adams	DE	94	D. Lowry
TE	89	M. Lewis	NT	97	K. Clark
LT	69	D. Bakhtiari	DE	96	K. Keke
LG	74	E. Jenkins	OLB	91	P. Smith
С	63	C. Linsley	ILB	51	K. Barnes
RG	62	L. Patrick	OLB	55	Z. Smith
RT	77	B. Turner	CB	23	J. Alexander
TE	85	R. Tonyan	CB	37	J. Jackson
WR	83	M. Valdes-Scantling	CB	39	C. Sullivan
QB	12	A. Rodgers	S	31	A. Amos
RB	33	A. Jones	S	26	D. Savage

0

10

### R. Jones II **Scoring Drives**

RR 27

TEAM	QTR	TIME	SCORING PLAY	GB	TB
Packers	1	10:27	M.Crosby 39 yd. Field Goal (10-54, 4:33)	3	0
Packers	1	00:48	A.Jones 1 yd. run (M.Crosby kick) (11-80, 7:32)	10	0
Buccaneers	2	12:42	J.Dean 32 yd. interception return (R.Succop kick)	10	7
Buccaneers	2	11:02	R.Jones 2 yd. run (R.Succop kick) (1-2, 0:03)	10	14
Buccaneers	2	04:35	T.Johnson 7 yd. pass from T.Brady (R.Succop kick) (11-65, 6:05)	10	21
Buccaneers	2	01:02	R.Gronkowski 12 yd. pass from T.Brady (R.Succop kick) (7-62, 1:40)	10	28
Buccaneers	3	12:14	R.Succop 50 yd. Field Goal (6-43, 2:46)	10	31
Buccaneers	3	02:40	R.Jones 1 yd. run (R.Succop kick) (7-85, 2:47)	10	38

#### **Green Bay Packers**

PASSING	ATT	CP	YDS	SK/YD	TD	LG	INT	RTG
Aaron Rodgers	35	16	160	4/42	0	20	2	35.4
Tim Boyle	0	0	0	1/11	0	0	0	0.0
TOTAL	35	16	160	5/53	0	20	2	35.4
RUSHING	P	TT	YE	IS I	AVG		LG	TD
Jamaal Williams		4	1	34	8.5		25	0
AJ Dillon		5	3	31	6.2		20	0
Aaron Jones		10		15	1.5		7	1
Aaron Rodgers		2		14	7.0		8	0
TOTAL		21	ļ	94	4.5		25	1
RECEIVING	1	10	YD	S I	AVG		LG	TD
Davante Adams		6	6	1 1	0.2		18	0
Marquez Valdes-Scantling		3	3	2 1	0.7		15	0
Aaron Jones		3	2	6	8.7		20	0
Robert Tonyan		3	2	5	8.3		11	0
Darrius Shepherd		1	1	6 1	6.0		16	0
TOTAL		16	16	0 1	0.0		20	(

TOP DEFENSE	TOT	SOLO	AST	SCK	YDS	INT
Krys Barnes	10	7	3	0.0	0.0	0
Josh Jackson	6	5	1	0.0	0.0	0
Kingsley Keke	6	0	6	0.0	0.0	0
FIELD GOALS	FC	GM/FGA	PERCENT		RES	SULTS
Mason Crosby		1-1		100.0		(39)
TOTAL		1-1		100.0		

TAMPA, Fla. (AP) - A stingy Buccaneers defense turned a rare meeting between Tom Brady and Aaron Rodgers into a mismatch. Brady outplayed Rodgers, however a young Bucs secondary was equally impressive in setting Nougers, novement a young buck sectionary was equally impressive in setting the ten for or a 38-10 rout of the previously unbeaten Packers, who unraveled after taking a 10-0 lead thanks to a Mason Crosby field goal and Aaron Jones rushing touchdown and limiting Tampa Bay to just five offensive plays in the first quarter. Rodgers threw two interceptions — Green Bay's first turnovers of the season — within a three-pass span of the second quarter to turn the 10-point lead into a 14-10 deficit. Cornerback Jamel Dean returned the first pick 32 yards for a touchdown, while safety Mike Edwards ran the other back Bits 22 years for a countowin, while safety while Cuwalus fail the other back 38 yards to the Packers 2 to set up another TD. Brady got his favorite larget from his days with the Patriots into the mix, throwing a 12-yard touchdown pass to Rob Gronkowski for a 28-10 haftime lead. Brady also threw a 7-yard TD pass to rookie Tyler Johnson and Ronald Jones rushed for 113 yards and a pair of TDs for Tampa Bay, which didn't turn the ball over, allow a sack or commit a single penalty after being flagged 11 times in a one-point loss to Chicago in its previous game. Both of Rodgers' interceptions — his first with multiple picks since throwing three in a loss to Carolina on Dec. 17, 2017 — came on throws intended for Davante Adams, who had a team-leading six catches for 61 yards in his return from a hamstring injury that sidelined him two games. Rodgers finished 16 of 35 for 160 yards and no touchdowns after completing 70.5 percent of his passes and throwing for 13 TDs and no interceptions in Green Bay's first four games.

							10	38
Tampa Bay Buco	cane	e	rs					
PASSING				SK/YI	D TD	LG	INT	RTG
Tom Brady	27	17	166	0/	02	31	0	104.9
Blaine Gabbert	1	0	0	0/	0 0	0	0	39.6
TOTAL	28	17	166	0/	02	31	0	101.2
RUSHING	1	ATT	Y	DS	AVG		LG	TD
Ronald Jones II		23	1	13	4.9		25	2
Ke'Shawn Vaughn		5		42	8.4		19	0
Blaine Gabbert		3		2	0.7		2	0
LeSean McCoy		4		1	0.3		2	0
TOTAL		35	1	58	4.5		25	2
RECEIVING		NO	Y	S	AVG		LG	TD
Rob Gronkowski		5		78	15.6		31	1
Chris Godwin		5		48	9.6		25	0
Ronald Jones II		2		8	4.0		6	0
Mike Evans		1		10	10.0		10	0
Tyler Johnson		1		7	7.0		7t	1
LeSean McCoy		1		6	6.0		6	0
Scotty Miller		1		6	6.0		6	0
Cameron Brate		1		3	3.0		3	0
TOTAL		17	1	66	9.8		31	2
TOP DEFENSE	TO	т	SOLO	AST	r si	CK	YDS	INT
Devin White	1	0	9		1 1	.0	11.0	0
Lavonte David		8	6	1	2 1	.5	15.0	0
Carlton Davis III		6	5		1 (	0.0	0.0	C
FIELD GOALS		FGM	/FGA	PE	RCEN	T	RE	SULTS
Ryan Succop			1-1		100	.0		(50)
TOTAL			1-1		100.	0		

Team Statistics	Packers Bucc	aneers
First Downs	13	21
3rd Down Eff. (Made/Att/Pct)	7/17/41%	5/12/42%
4th Down Eff. (Made/Att/Pct)	0/0/0%	0/0/0%
Total Net Yards	201	324
Total Plays	61	63
Yards Per Play	3.3	5.1
Rushes/Net Yards	21/94	35/158
Net Passing	107	166
Pass Attempts/Completions	35/16	28/17
Had Intercepted	2	0
Sacked/Yards Lost	5/53	0/0
Punts/Average	7/46.4	5/38.4
Penalties/Yards	6/76	0/0
Fumbles/Lost	1/0	0/0
Possession Time	31:37	28.23



WEEK 7 Green Bay Packers 35, Houston Texans 20

12,618 🕞 NRG Stadium 🕞 Houston, Texas 🕞 Oct 25, 2020

14

0

7

13



20

Green Bay Packers Houston Texans ....

Ho	ust	on Texar	is Start	ers	5	Gr	eei	n Bay Packe	rs	Star
OFFEN	SE		DEFEN	ISE		OFFEN	SE			DEFEN
	73	Z. Fulton	DT	96	P. Hall	WR	17	D. Adams	DE	
	66	N. Martin	DT	92	B. Dunn	TE	89	M. Lewis	NT	
E	87	D. Fells	DE	91	C. Watkins	LT	77	B. Turner	OLB	
E	85	P. Brown	DE	99	J. Watt	LG	74	E. Jenkins	ILB	
QB	4	D. Watson	CB	26	V. Hargreaves III	C	63	C. Linsley	ILB	
RB	31	D. Johnson	CB	21	B. Roby	RG	62	L. Patrick	OLB	
WR	13	B. Cooks	S	23	E. Murray	RT	71	R. Wagner	CB	
WR	15	W. Fuller V	S	20	J. Reid	TE	85	R. Tonyan	CB	
						WR	83	M. Valdes-Scantling	CB	
						QB	12	A. Rodgers	S	
						RB	30	J. Williams	S	

OFFICIALS: Referee: Clay Martin (19), Umpire: Tony Michalek (115), Down Judge: Derick Bowers (74), Field Judge: Mike Weatherford (116), Side Judge: Eugene Hall (103), Back Judge: Steve Patrick (17), Replay Assistant: Kevin Stine, Replay Assistant: Younda Lewis

#### **Scoring Drives**

TEAM	QTR	TIME	SCORING PLAY	GB	HOU
Packers	1	09:21	D.Adams 3 yd. pass from A.Rodgers (M.Crosby kick) (10-75, 5:39)	7	0
Packers	2	13:33	J.Sternberger 3 yd. pass from A.Rodgers (M.Crosby kick) (9-88, 4:37)	14	0
Packers	2	00:14	M.Taylor 1 yd. pass from A.Rodgers (M.Crosby kick) (9-69, 2:24)	21	0
Texans	3	08:55	Da.Johnson 3 yd. pass from D.Watson (K.Fairbairn kick) (11-75, 6:05)	21	7
Packers	3	04:44	D.Adams 45 yd. pass from A.Rodgers (M.Crosby kick) (8-75, 4:11)	28	7
Texans	4	14:12	K.Fairbairn 38 yd. Field Goal (7-47, 3:36)	28	10
Texans	4	09:56	K.Fairbairn 29 yd. Field Goal (7-11, 2:12)	28	13
Packers	4	03:40	J.Williams 1 yd. run (M.Crosby kick) (7-46, 3:18)	35	13
Texans	4	01:33	W.Fuller 6 yd. pass from D.Watson (K.Fairbairn kick) (9-75, 2:07)	35	20

#### **Green Bay Packers**

Jamaal Williams         19         77         4.1         13         1           AJ Dilion         5         11         2.2         5         0           Marquez Valdes-Scantling         1         9         9.0         9         0           Tim Boyle         2         -1         -0.5         0         0           TOTAL         27         96         3.6         13         1           RECEIVING         NO         YDS         AVG         LG         TD           Darante Adams         13         196         15.1         45t         2           Jamaal Williams         4         37         9.3         17         0           Robert Tonyan         2         2         16.0         31         0           Marcelos Lewis         1         9         9.0         9         0           Jace Sternberger         1         3         3.0         3t         1           TOTAL         23         283         12.3         45T         4           TOP DEFINSE         TO         SOLO         AST         SKK         YDS         NNT           Krys Barines         8         4	PASSING	ATT	CP	YDS	SK/YD	TD	LG	INT	RTG
RUSHING         ATT         YDS         AVG         LG         TD           Rumaal Williams         19         77         4.1         13         1           AJ Dillon         5         11         2.2         5         0           Marquez Valdes-Scantling         1         9         9.0         9         0           TIM Boyle         2         -1         -0.5         0         0           TOTAL         27         96         3.6         13         1           BECEIVING         NO         YDS         AVG         LG         TD           Davante Adams         13         196         15.1         451         2           Jamaal Williams         4         37         9.3         17         0           Robert Tonyan         2         32         16.0         31         0           Maiki Taylor         2         6         3.0         5         1           Marcedes Lewis         1         9         9.0         9         0           Jace Stemberger         1         3         3.0         3t         1           TOTAL         23         283         12.3         45T	Aaron Rodgers	34	23	283	0/0	4	45	0	132.4
Jamaal Williams         19         77         4.1         13         1           AJ Dillom         5         11         2.2         5         0           Marquez Valdes-Scantling         1         9         9.0         9         0           TIM Boyle         2         -1         -0.5         0         0           TOTAL         27         96         3.6         13         1           RECEIVING         NO         YDS         AVG         LG         TD           Davante Adams         13         196         15.1         451         2           Jamaal Williams         4         37         9.3         17         0           Robert Tonyan         2         32         16.0         31         0           Maik Taylor         2         6         3.0         5         1           Marcedes Lewis         1         9         9.0         9         0           Jace Stemberger         1         3         3.0         31         1           TOTAL         23         283         12.3         45T         4           TOP DEFENSE         TOT SOLO         AST         SCK	TOTAL	34	23	283	0/0	4	45	0	132.4
Jamaal Williams         19         77         4.1         13         1           AJ Dillom         5         11         2.2         5         0           Marquez Valdes-Scantling         1         9         9.0         9         0           TIM Boyle         2         -1         -0.5         0         0           TOTAL         27         96         3.6         13         1           RECEIVING         NO         YDS         AVG         LG         TD           Davante Adams         13         196         15.1         451         2           Jamaal Williams         4         37         9.3         17         0           Robert Tonyan         2         32         16.0         31         0           Maik Taylor         2         6         3.0         5         1           Marcedes Lewis         1         9         9.0         9         0           Jace Stemberger         1         3         3.0         31         1           TOTAL         23         283         12.3         45T         4           TOP DEFENSE         TOT SOLO         AST         SCK									
AJ Dillon         5         11         2.2         5         0           Marquez Valdes-Scantling         1         9         9.0         9         0           Tim Boyle         2         1         0.5         0         0           TotAL         27         96         3.6         13         1           RECEIVING         NO         YDS         AVG         LG         TD           Jamaal Williams         4         37         9.3         17         0           Robert Tonyan         2         32         16.0         31         0           Maik Taylor         2         6         3.0         5         1           Marcedes Lewis         1         9         9         0         3         3         1           TOTAL         23         283         12.3	RUSHING		TT	YI	DS	AVG		LG	TD
Marquez Valdes-Scantling         1         9         9.0         9         0           Tim Boyle         2         -1         -0.5         0         0           TIM Boyle         2         -1         -0.5         0         0           TOTAL         27         95         3.6         13         1           Davante Adams         13         196         15.1         45t         2           Jamaal Williams         4         37         9.3         17         0           Robert Tonyan         2         2         16.0         31         0           Marcedes Lewis         1         9         9.0         9         0           Jace Sternberger         1         3         3.0         3t         1           TOTAL         23         283         12.3         45T         4           TOP DEFENSE         TOT SOLO         AST         SCK         YDS         INT           Raven Greene         7         5         2         0.0         0         0           Agreense         8         4         4         1.0         5.0         0         Agreen Greene         7         5	Jamaal Williams		19		77	4.1		13	1
Tim Boyle         2         -1         -0.5         0         0           TOTAL         27         96         3.6         13         1           RECEIVING         NO         YDS         AVG         LG         TD           Davante Adams         13         196         15.1         451         2           Jamaal Williams         4         37         9.3         17         0           Robert Tonyan         2         32         16.0         31         0           Maiki Taylor         2         6         3.0         5         1           Marcedes Lewis         1         9         9.0         9         0           Jaces Stemberger         1         3         3.0         3t         1           TOTAL         23         283         12.3         45T         4           TOP DEFENSE         TOT SOLO         AST         SCK         YDS         NIT           Raven Greene         7         5         2         0         0.0         0           Adrian Amos         6         5         1         1.0         12.0         0	AJ Dillon		5		11	2.2		5	0
TOTAL         27         96         3.6         13         1           RECEIVING         N0         YDS         AVG         LG         TD           Davarte Adams         13         196         15.1         451         2           Jamaal Willims         4         37         9.3         17         0           Robert Tonyan         2         32         16.0         31         0           Maik Taylor         2         6         3.0         5         1           Marcedes Lewis         1         9         9.0         9         0           Jace Stemberger         1         3         3.0         3t         1           TOTAL         23         283         12.3         45T         4           TOP DEFENSE         TOT SOLO         AST         SCK         YDS         NT           Raven Greene         7         5         2         0.0         0           Adrian Armos         6         5         1         1.0         12.0         0           FIELD GOALS         FGM/FGA         PERCENT         RESULTS         TesultTs         Tesult Ts	Marquez Valdes-Scantling		1		9	9.0		9	0
NO         VDS         AVG         LG         TD           RECEIVING         NO         YDS         AVG         LG         TD           Davante Adams         13         196         15.1         45         TD           Jamaal Williams         4         37         9.3         17         O           Robert Tonyan         2         32         16(0         31         O           Maik Taylor         2         6         3.0         5         1           Marcedes Lewis         1         9         9.0         9         0           Jace Stemberger         1         3         3.0         3t         1           TOTAL         23         283         12.3         45T         4           TOP DEFENSE         TOT SOLO         AST         SCK         YDS         INT           Krys Barnes         8         4         4         0         5.0         0           Agreen Greene         7         5         2         0.0         0.0         0           Adrian Amos         6         5         1         1.0         12.0         0	Tim Boyle		2		-1	-0.5		0	0
Davante Adams         13         196         15.1         45t         2           Jamaal Williams         4         37         9.3         17         0           Robert Tonyan         2         32         16.0         31         0           Maik Taylor         2         6         3.0         5         1           Marcedes Lewis         1         9         9.0         9         0           Jace Stemberger         1         3         3.0         3t         1           TOTAL         23         283         12.3         45T         4           TOP DEFENSE         TOT         SOLO         AST         SCK         YDS         INT           Raven Greene         7         5         2         0         0.0         0           Adrian Armos         6         5         1         1.0         12.0         0	TOTAL		27		96	3.6		13	1
Davante Adams         13         196         15.1         45t         2           Jamaal Williams         4         37         9.3         17         0           Robert Tonyan         2         32         16.0         31         0           Maik Taylor         2         6         3.0         5         1           Marcedes Lewis         1         9         9.0         9         0           Jace Stemberger         1         3         3.0         3t         1           TOTAL         23         283         12.3         45T         4           TOP DEFENSE         TOT         SOLO         AST         SCK         YDS         INT           Raven Greene         7         5         2         0         0.0         0           Adrian Armos         6         5         1         1.0         12.0         0									
Jamaal Williams         4         37         9.3         17         0           Robert Tonyan         2         32         16.0         31         0           Maiki Taylor         2         32         16.0         31         0           Maiki Taylor         2         6         3.0         5         1           Marcedes Lewis         1         9         9.0         9         0           Jace Stemberger         1         3         3.0         3t         1           TOTAL         23         283         12.3         45T         4           TOP DEFENSE         TOT SOLO         AST         SCK         YDS         INT           Raven Greene         7         5         2         0         0.0         0           Adrian Amos         6         5         1         1.0         12.0         0           FIELD GOALS         FGM/FGA         PERCENT         RESULTS         3         3	RECEIVING	1	10	YD	S I	AVG		LG	TD
Robert Tonyan         2         32         16.0         31         0           Maik Taylor         2         6         3.0         5         1           Marcedes Lewis         1         9         9.0         9         0           Jace Sternberger         1         3         3.0         3t         1           TOTAL         23         283         12.3         45T         4           TOP DEFENSE         TOT SOLO         AST         SCK         YDS         INT           Raven Greene         7         5         2         0.0         0.0         0           Adrian Armos         6         5         1         1.0         12.0         0	Davante Adams		13	19	6 1	15.1		45t	2
Malik Taylor         2         6         3.0         5         1           Marcedes Lewis         1         9         9.0         9         0           Jace Stemberger         1         3         3.0         3t         1           TOTAL         23         283         12.3         45T         4           TOP DEFENSE         TOT SOLO         AST         SCK         YDS         INT           Raven Greene         7         5         2         0.0         0.0         0           Adrian Armos         6         5         1         1.0         12.0         0           FIELD GOALS         FGM/FGA         PERCENT         RESULTS         S         S         S	Jamaal Williams		4	3	7	9.3		17	0
Marcedes Lewis         1         9         9.0         9         0           Jace Sternberger         1         3         3.0         3t         1           TOTAL         23         283         12.3         45T         4           TOP DEFENSE         TOT         SOLO         AST         SCK         YDS         INT           Raven Greene         7         5         2         0.0         0.0         0           Adrian Armos         6         5         1         1.0         12.0         0           FIELD GOALS         FGM/FGA         PERCENT         RESULTS	Robert Tonyan		2	3	2 1	16.0		31	
Jace Sternberger         1         3         3.0         3t         1           TOTAL         23         283         12.3         45T         4           TOP DEFENSE         TOT         SOLO         AST         SCK         YDS         INT           Krys Barnes         8         4         1.0         5.0         0           Raven Greene         7         5         2         0.0         0.0         0           Adrian Armos         6         5         1         1.0         12.0         0           FIELD GOALS         FGM/FGA         PERCENT         RESULTS	Malik Taylor		2		6	3.0		5	1
TOTAL         23         283         12.3         457         4           TOP DEFENSE         TOT         SOLO         AST         SCK         YDS         INT           Krys Barnes         8         4         4         1.0         5.0         0           Raven Greene         7         5         2         0.0         0.0         0           Adrian Amos         6         5         1         1.0         12.0         0           FIELD GOALS         FGM/FGA         PERCENT         RESULTS	Marcedes Lewis		1		9	9.0		9	0
TOP DEFENSE         TOT         SOLO         AST         SCK         YDS         INT           Krys Barnes         8         4         1.0         5.0         0         0         0           Areven Greene         7         5         2         0.0         0.0         0           Adrian Armos         6         5         1         1.0         12.0         0           FIELD GOALS         FGM/FGA         PERCENT         RESULTS	Jace Sternberger		1		3	3.0		3t	1
Krys Barnes         8         4         1.0         5.0         0           Raven Greene         7         5         2         0.0         0.0         0           Adrian Amos         6         5         1         1.0         12.0         0           FIELD GOALS         FGM/FGA         PERCENT         RESULTS	TOTAL		23	28	3 1	2.3		45T	4
Krys Barnes         8         4         1.0         5.0         0           Raven Greene         7         5         2         0.0         0.0         0           Adrian Amos         6         5         1         1.0         12.0         0           FIELD GOALS         FGM/FGA         PERCENT         RESULTS									
Raven Greene         7         5         2         0.0         0           Adrian Arnos         6         5         1         1.0         12.0         0           FIELD GOALS         FGM/FGA         PERCENT         RESULTS	TOP DEFENSE	TO	Г	SOLO	AST	S	CK	YDS	INT
Adrian Amos         6         5         1         1.0         12.0         0           FIELD GOALS         FGM/FGA         PERCENT         RESULTS	Krys Barnes		В	4	4	1	.0	5.0	0
FIELD GOALS FGM/FGA PERCENT RESULTS	Raven Greene		7	5	2	0	.0	0.0	0
	Adrian Amos		6	5	1	1	.0	12.0	0
No Field Goals	FIELD GOALS	1	GM	/FGA	PEF	CEN	Т	RE	SULTS
		No Field	Goal	s					

HOUSTON (AP) — Aaron Rodgers threw for 283 yards and four touchdowns to lead the Packers to a 35-20 victory over the Texans. Rodgers played a near-flawless game and lied his season high for TD passes, despite being without leading rusher Aaron Jones and left tackle David Bakhtiari, Green Bay's strong day on offense was aided by a career-high 196 yards receiving by Davante Adams, who had touchdown receptions of 3 and 45 yards. The Packers took an early lead when Adams grabbed a 3-yard touchdown reception on the first possession. They made it 14-0 when Jace Sternberger caupit a 3-yard TD pass early in the second quarter, a play that was set up by a 36-yard reception by Adams two plays earlier. Malik Taylor scored his first career touchdown on a 1-yard reception late in the second quarter that put the Packers took 3-yard pass by Dushol its advantage to 21-aquin late) in the third quarter, a play gain later in the third durer, but Green Bay pushed its advantage to 21 aquin late in the second quarter that put the Packers on 4-yard reception late in the lead to 21-7 early in the third output the yas advantage to 21 aquin late in the third durer, but Green Bay pushed its advantage to 21 aquin late 1150 yards receiving and two touchdowns, making him just the third player in franchise history to have two such games in one year and the first since Antonio Freeman in 1998. The Texans added a field goal early in the fourth quarter and got another one following a blocked punt that got them vithin 28-13 with about 10 minutes left, before Green Bay made it 35-13 when Jamasi Border acception with advant 90 yard 1998.

10, 2.07)								
Houston Texans								
PASSING	ATT	CP	YDS	SK/YD	TD	LG	INT	RTG
Deshaun Watson	39	29	309	3/23	2	30	0	114.2
TOTAL	39	29	309	3/23	2	30	0	114.2
RUSHING		ATT	Y	DS	AVG		LG	TD
David Johnson		14		42	3.0		13	0
Deshaun Watson		7		38	5.4		14	0
Duke Johnson		1		-1	-1.0		-1	0
TOTAL		22		79	3.6		14	0
RECEIVING		NO	YE	DS .	AVG		LG	TD
Randall Cobb		8	9	95	11.9		28	0
Brandin Cooks		7	(	60	8.6		12	0
Duke Johnson		5		43	8.6		30	0
David Johnson		4	4	42	10.5		16	1
Will Fuller V		3		35	11.7		24	1
Kenny Stills		2		34	17.0		18	0
TOTAL		29	31	09	10.7		30	2
TOP DEFENSE	TO	Т	SOLO	AST	S	CK	YDS	INT
Zach Cunningham	1	1	4	7	0	0.0	0.0	0
Tyrell Adams	1	0	5	5	0	0.0	0.0	0
Eric Murray		6	4	2	C	0.0	0.0	0
FIELD GOALS	F	GM/F	GA	PERCI	ENT		RE	SULTS
Ka'imi Fairbairn			2-3	6	6.7	4	1WL (	38, 29)
TOTAL			2-3	6	6.7			

		_
Team Statistics	Packers	Texans
First Downs	22	20
3rd Down Eff. (Made/Att/Pct)	7/12/58%	6/14/43%
4th Down Eff. (Made/Att/Pct)	0/0/0%	0/1/0%
Total Net Yards	379	365
Total Plays	61	64
Yards Per Play	6.2	5.7
Rushes/Net Yards	27/96	22/79
Net Passing	283	286
Pass Attempts/Completions	34/23	39/29
Had Intercepted	0	0
Sacked/Yards Lost	0/0	3/23
Punts/Average	5/41.4	4/51.3
Penalties/Yards	5/40	6/55
Fumbles/Lost	0/0	2/1
Possession Time	28.54	31.06



WEEK 8 Minnesota Vikings 28, Green Bay Packers 22 0 © Lambeau Field © Nov 1, 2020

7

7

Green Roy Beekers



Minnesota Vikings ...... Green Bay Packers ......

Mi	nne	sota Viki	ngs Sta	rte	rs	G
OFFEN	SE		DEFEN	ISE		OFF
С	56	G. Bradbury	DT	94	J. Johnson	WR
TE	82	K. Rudolph	DT	93	S. Stephen	TE
WR	18	J. Jefferson	DE	90	J. Holmes	LT
WR	19	A. Thielen	DE	95	I. Odenigbo	LG
QB	8	K. Cousins	CB	27	C. Dantzler	C
RB	33	D. Cook	CB	20	J. Gladney	RG
FB	30	C. Ham	S	41	A. Harris	RT
			S	22	H. Smith	TE

Gre	en	<b>Bay Packers</b>	Starte	ers	
OFFENSE			DEFENSE		
WR	17	D. Adams	DE	94	D. Lowry
TE	89	M. Lewis	NT	97	K. Clark
LT	77	B. Turner	DE	96	K. Keke
LG	74	E. Jenkins	OLB	91	P. Smith
C	63	C. Linsley	ILB	51	K. Barnes
RG	62	L. Patrick	ILB	54	K. Martin
RT	71	R. Wagner	OLB	55	Z. Smith
TE	85	R. Tonyan	CB	23	J. Alexander
WR	83	M. Valdes-Scantling	CB	37	J. Jackson
QB	12	A. Rodgers	S	31	A. Amos
RB	30	J. Williams	S	26	D. Savage

14 0

#### **Scoring Drives**

TEAM	QTR	TIME	SCORING PLAY	MIN	GB
Packers	1	07:01	D.Adams 5 yd. pass from A.Rodgers (M.Crosby kick) (13-75, 7:59)	0	7
Vikings	1	00:47	D.Cook 21 yd. run (D.Bailey kick) (10-73, 6:14)	7	7
Packers	2	06:53	D.Adams 1 yd. pass from A.Rodgers (M.Crosby kick) (15-72, 8:54)	7	14
Vikings	2	00:31	D.Cook 1 yd. run (D.Bailey kick) (12-67, 6:22)	14	14
Vikings	3	10:00	D.Cook 1 yd. run (D.Bailey kick) (10-85, 5:00)	21	14
Vikings	3	05:52	D.Cook 50 yd. pass from K.Cousins (D.Bailey kick) (4-63, 2:06)	28	14
Packers	4	02:42	D.Adams 7 yd. pass from A.Rodgers (J.Williams run) (9-74, 3:05)	28	22

#### **Minnesota Vikings**

TOP DEFENSE

Eric Kendricks

Harrison Smith

Jeff Gladney

FIELD GOALS

PASSING	ATT	CP	YDS	SK/YD	TD	LG	INT	RTG
Kirk Cousins	14	11	160	1/9	1	50	0	138.1
TOTAL	14	11	160	1/9	1	50	0	138.1
RUSHING	1	١TT	Y	DS	AVG		LG	TD
Dalvin Cook		30	1	63	5.4		37	3
Alexander Mattison		3		8	2.7		3	0
C.J. Ham		1		2	2.0		2	0
TOTAL		34	1	73	5.1		37	3
RECEIVING	1	0	YD	S	AVG		LG	TD
Adam Thielen		3	2	7	9.0		12	0
Justin Jefferson		3	2	6	8.7		12	0
Dalvin Cook		2	6	3	31.5		50t	1
Chad Beebe		1	1	6	16.0		16	0
Irv Smith Jr.		1	1	6	16.0		16	0
Kyle Rudolph		1	1	2	12.0		12	0
TOTAL		11	16	i0 <sup>.</sup>	14.5	1	50T	1

TOT

12 8 4 0.0 0.0 0

8 5 3 00 00 0

8

No Field Goals

SOLO AST SCK

2 0.0 0.0 0

FGM/FGA PERCENT RESULTS

6

YDS INT

Green Bay Pac								
PASSING	ATT	CP	YDS			LG	INT	RTG
Aaron Rodgers	41	27	291	1/0	-	45	0	110.9
TOTAL	41	27	291	1/0	3	45	0	110.9
RUSHING		ATT	Y	DS	AVG		LG	TD
Jamaal Williams		16		75	4.7		10	0
AJ Dillon		5		21	4.2		8	0
Aaron Rodgers		2		9	4.5		7	0
Marquez Valdes-Scantling		1		4	4.0		4	0
TOTAL		24	1	09	4.5		10	0
RECEIVING	I	NO	YE	)S	AVG		LG	TD
Davante Adams		7	1	53	7.6		15	3
Jamaal Williams		6	1	27	4.5		7	0
Robert Tonyan		5	ĩ	79	15.8		45	0
Jace Sternberger		3	4	46	15.3		27	0
Malik Taylor		1	1	26	26.0		26	0
Marquez Valdes-Scantling		1		19	19.0		19	0
AJ Dillon		1		16	16.0		16	0
Equanimeous St. Brown		1		12	12.0		12	0
Tyler Ervin		1		7	7.0		7	0
Darrius Shepherd		1		6	6.0		6	0
TOTAL		27	2	91	10.8		45	3
TOP DEFENSE	TO	т	SOLO	AST	S	CK	YDS	INT
Adrian Amos		8	6	2	C	0.0	0.0	0
Za'Darius Smith		6	3	3	0	0.0	0.0	0
Jaire Alexander		5	5	0	C	0.0	0.0	0
FIELD GOALS			/FGA	PEI	RCEN	т	RE	SULTS
	No Field	Goal	S					

GREEN BAY, Wis. (AP) — Dalvin Cook gained 226 yards from scrimmage and became the first Minnesota Viking in over four decades to score four touchdowns in a single game as Minnesota defeated the Green Bay Packers 28-22. Cook rushed for 163 yards on 30 carries and had two catches for 63 yards, as his presence gave the Vikings a edge on a day when winds started out at 23 mph and occasionally got stronger, making it difficult to throw downfield. Each of the Vikings if stronger, making it difficult to throw downfield. Each of the Vikings first four possessions ended with Cook touchdowns. He had two 1-yard touchdown bursts plus a touchdown run from 21 yards out. He also caught a third-and-9 pass behind the line of scrimmage and turned ti into a 50-yard score that put Minnesota ahead 28-14. Minnesota withstod a three-touchdown performance from Green Bay's Davante Adams, who had seven catches for 53 yards. Green Bay didn't have leading rusher Aaron Jones, who missed a second straight game with a call injury. The Packers were able to cut the lead to 28-22 when Adams caught a 7-yard touchdown pass and Jamaal Williams ran in a two-point conversion with 2-42 eft. Williams was initially ruled down shy of the goal line before replays determined he had scored. Green Bay og the ball back and reached Minnesota's 41-yard line with 1 seconds and no timeoust left, but rookie D.J. Wonnum sacked Aaron Rodgers and knocked the ball loose. Eric Wilson recovered at the 24 as time expired.

<b>Team Statistics</b>	Vikings	Packers
First Downs	20	24
3rd Down Eff. (Made/Att/Pct)	4/8/50%	5/11/45%
4th Down Eff. (Made/Att/Pct)	1/1/100%	3/5/60%
Total Net Yards	324	400
Total Plays	49	66
Yards Per Play	6.6	6.1
Rushes/Net Yards	34/173	24/109
Net Passing	151	291
Pass Attempts/Completions	14/11	41/27
Had Intercepted	0	0
Sacked/Yards Lost	1/9	1/0
Punts/Average	3/37.7	1/38.0
Penalties/Yards	7/36	9/85
Fumbles/Lost	0/0	1/1
Possession Time	27:48	32:12

### **National Football League Game Summary**

NFL Copyright © 2020 by The National Football League. All rights reserved. This summary and play-by-play is for the express purpose of assisting media in their coverage of the game; any other use of this material is prohibited without the written permission of the National Football League.

	iay, 11/	/1/2020		Μ	linnesota Viking at Lambeau F	s at Green B ield, Green Bay,	-	Packers			Star	t Time: 12:02	PM CST
						y Weather —							
		loudy and W lium on Turf:	5			,		Temp: 34	° F (1.1° C) Hu	midit	y: 50		/ 23 mpł Chill: 22
					o	ficials —							
P	oforoo	: Kemp, Alex	(55)			anelli, Carl (124)			Down Judge:	McK	onzio	Dana (8)	
		: Bradley, Gr			Field Judge: Bro		, 		Side Judge:				
	-	: Edwards, N			Replay Official: Nic		)		oldo suugo.			(20)	
	J					ineups ———	<i>`</i>						
					-	meups		<u> </u>					
	0	™ fense	linnesota Vikings		Defense			Gr Offense	een Bay Pack	ers		Defense	
WD		efferson	15	05		WD	17	D.Adams		DE	04		
	18 J.Je		LE NT		I.Odenigbo S.Stephen	WR		D.Adams B.Turner		NT		D.Lowry K.Clark	
	78 D.E		DT		J.Johnson	IG		E.Jenkins				K.Keke	
		Bradbury	RE		J.Holmes	C		C.Linsley				P.Smith	
		Cleveland	SLB		T.Dye	RG		L.Patrick				K.Barnes	
	75 B.C		MLB		E.Kendricks	RT		R.Wagner		ILB		K.Martin	
		Rudolph	WLB		E.Wilson	TE	89	0				Z.Smith	
	19 A.T	•	LCB		C.Dantzler	TE		R.Tonyan		CB		J.Alexander	
QB		Cousins	RCB		J.Gladney	WR		M.Valdes-Sca	Intling			J.Jackson	
	30 C.H		SS		H.Smith	QB		A.Rodgers		S		A.Amos	
	33 D.0				A.Harris	RB		J.Williams		S		D.Savage	
			- Substitutions		.Osborn, RB 23 odullah, CB 32 M.Fields,				- <b>Substitution</b> 9 E.St. Brown, 32 T.Ervin, S 36	S 25			
M.Boone, F CB 38 H.Ha R.Connelly, O.Johnson,	RB 25 A and, S 4 , LS 58 , TE 83	A.Mattison, Cl 44 J.Metellus A.Cutting, C	R 12 C.Beebe, WR 1 B 29 K.Boyd, RB 31 , LB 47 H.Nickerson 61 B.Jones, T 69 R.	A.AŁ , dt .Hill,		A.Dillon, CB H.Black, LB 52 R.Gary, L	29 k 42 O B 53 ephe	Hollman, RB 3 .Burks, LS 43 I J.Garvin, LB 5	9 E.St. Brown,	S 25 V.Sc 4 T.S 73 Y.	ott, umm Nijm	CB 39 C.Sulliva ners, TE 45 J.L an, G 76 J.Ru	an, S 41 .ovett, L nyan,
M.Boone, F CB 38 H.Ha R.Connelly, O.Johnson,	RB 25 A and, S 4 , LS 58 , TE 83	A.Mattison, Cl 44 J.Metellus A.Cutting, C	R 12 C.Beebe, WR 1 B 29 K.Boyd, RB 31 , LB 47 H.Nickerson 61 B.Jones, T 69 R.	A.AŁ , dt .Hill,	odullah, CB 32 M.Fields 51 H.Mata'afa, LB 57 G 73 D.Samia, WR 81	A.Dillon, CB H.Black, LB 52 R.Gary, L E WR 82 D.Sh	29 k 42 O B 53 ephe	Hollman, RB 3 .Burks, LS 43 I J.Garvin, LB 5	9 E.St. Brown, 32 T.Ervin, S 36 H.Bradley, LB 4 57 J.Burgess, T	S 25 V.Sc 4 T.S 73 Y. Sternl	ott, umm Nijm	CB 39 C.Sulliva ners, TE 45 J.L an, G 76 J.Ru	an, S 41 .ovett, L nyan,
M.Boone, F CB 38 H.Ha R.Connelly, O.Johnson, 98 D.Wonn	RB 25 A and, S 4 , LS 58 , TE 83 num	A.Mattison, Cl 44 J.Metellus A.Cutting, C T.Conklin, T	R 12 C.Beebe, WR 1 B 29 K.Boyd, RB 31 , LB 47 H.Nickerson 61 B.Jones, T 69 R. E 84 I.Smith, DT 92	A.AŁ , dt .Hill,	odullah, CB 32 M.Fields 51 H.Mata'afa, LB 57 G 73 D.Samia, WR 81	A.Dillon, CB H.Black, LB 52 R.Gary, L WR 82 D.Sh 95 T.Lancast	29 k 42 O B 53 ephe ter	Hollman, RB 3 .Burks, LS 43 I J.Garvin, LB 5	9 E.St. Brown, 32 T.Ervin, S 36 H.Bradley, LB 4 57 J.Burgess, T Faylor, TE 87 J.S	S 25 V.Sc 4 T.S 73 Y. Sternl	ott, umm Nijm	CB 39 C.Sulliva ners, TE 45 J.L an, G 76 J.Ru	an, S 41 .ovett, L nyan,
M.Boone, F CB 38 H.Ha R.Connelly, O.Johnson, 98 D.Wonn	RB 25 A and, S 4 , LS 58 , TE 83 num	A.Mattison, Cl 44 J.Metellus A.Cutting, C	R 12 C.Beebe, WR 1 B 29 K.Boyd, RB 31 , LB 47 H.Nickerson 61 B.Jones, T 69 R. E 84 I.Smith, DT 92 – <b>Did Not Play</b> —	A.AŁ , dt .Hill,	odullah, CB 32 M.Fields 51 H.Mata'afa, LB 57 G 73 D.Samia, WR 81	A.Dillon, CB H.Black, LB 52 R.Gary, L E WR 82 D.Sh	29 k 42 O B 53 ephe ter	Hollman, RB 3 .Burks, LS 43 I J.Garvin, LB 5	9 E.St. Brown, 32 T.Ervin, S 36 H.Bradley, LB 4 57 J.Burgess, T Faylor, TE 87 J.S - <b>Did Not Play</b>	S 25 V.Sc 4 T.S 73 Y. Sternl	ott, umm Nijm	CB 39 C.Sulliva ners, TE 45 J.L an, G 76 J.Ru	an, S 41 .ovett, L nyan,
M.Boone, F CB 38 H.Ha R.Connelly, O.Johnson, 98 D.Wonn QB 4 S.Mar	RB 25 A and, S 4 , LS 58 , TE 83 num	A.Mattison, Cl 44 J.Metellus A.Cutting, C T.Conklin, T CB 35 L.Kirk	R 12 C.Beebe, WR 1 B 29 K.Boyd, RB 31 , LB 47 H.Nickerson 61 B.Jones, T69 R. E 84 I.Smith, DT 92 - <b>Did Not Play</b>	A.Ab , DT Hill, J.Ly	odullah, CB 32 M.Fields 51 H.Mata'afa, LB 57 G 73 D.Samia, WR 81 /nch, DT 96 A.Watts, D	A.Dillon, CB H.Black, LB 52 R.Gary, L WR 82 D.Sh 95 T.Lancasl QB 8 T.Boyle	29 k 42 C B 53 ephe ter	. Hollman, RB 3 .Burks, LS 43 I J.Garvin, LB 5 erd, WR 86 M.1	9 E.St. Brown, 32 T.Ervin, S 36 H.Bradley, LB 4 67 J.Burgess, T Faylor, TE 87 J. - <b>Did Not Play</b> - <b>Not Active</b>	S 25 V.Sc 4 T.S 73 Y. Sternl	ott, umm Nijm berg	CB 39 C.Sulliv, hers, TE 45 J.L an, G 76 J.Ru er, DL 90 M.Ac	an, S 41 .ovett, L nyan, dams, D
M.Boone, F CB 38 H.Ha R.Connelly, O.Johnson, 98 D.Wonn QB 4 S.Mar WR 11 T.SI	RB 25 A and, S 4 , LS 58 , TE 83 hum nnion, ( harpe, 1	A.Mattison, Cl 44 J.Metellus A.Cutting, C T.Conklin, T CB 35 L.Kirk	R 12 C.Beebe, WR 1 B 29 K.Boyd, RB 31 , LB 47 H.Nickerson 61 B.Jones, T 69 R. E 84 I.Smith, DT 92 - <b>Did Not Play</b> - <b>Not Active</b> CB 26 C.Jones, CB	A.Ab , DT Hill, J.Ly	odullah, CB 32 M.Fields 51 H.Mata'afa, LB 57 G 73 D.Samia, WR 81	A. Dillon, CB H. Black, LB 3 52 R.Gary, L E WR 82 D.Shi 95 T.Lancasl OB 8 T.Boyle	29 k 42 O B 53 ephe ter	. Hollman, RB 3 .Burks, LS 43 I J.Garvin, LB 5 erd, WR 86 M.1	9 E.St. Brown, 32 T.Ervin, S 36 H.Bradley, LB 4 57 J.Burgess, T Faylor, TE 87 J. - <b>Did Not Play</b> - <b>Not Active</b> 24 R.Greene, R	S 25 V.Sc 4 T.S 73 Y. Sternl	ott, umm Nijm berg	CB 39 C.Sulliv, hers, TE 45 J.L an, G 76 J.Ru er, DL 90 M.Ac	an, S 41 .ovett, L nyan, dams, D
M.Boone, F CB 38 H.Ha R.Connelly, O.Johnson, 98 D.Wonn QB 4 S.Mar WR 11 T.SI	RB 25 A and, S 4 , LS 58 , TE 83 hum nnion, ( harpe, 1	A.Mattison, Cl 44 J.Metellus A.Cutting, C T.Conklin, T CB 35 L.Kirk CB 24 H.Hill,	R 12 C.Beebe, WR 1 B 29 K.Boyd, RB 31 , LB 47 H.Nickerson 61 B.Jones, T 69 R. E 84 I.Smith, DT 92 - <b>Did Not Play</b> - <b>Not Active</b> CB 26 C.Jones, CB	A.Ab , DT Hill, J.Ly	dullah, CB 32 M Fields 51 H.Mata'afa, LB 57 G 73 D.Samia, WR 81 nnch, DT 96 A.Watts, D	A. Dillon, CB H. Black, LB 3 52 R.Gary, L E WR 82 D.Shi 95 T.Lancasl OB 8 T.Boyle	29 k 42 O B 53 ephe ter	. Hollman, RB 3 .Burks, LS 43 l J.Garvin, LB 5 rd, WR 86 M.T 8 20 K.King, S	9 E.St. Brown, 32 T.Ervin, S 36 H.Bradley, LB 4 57 J.Burgess, T Faylor, TE 87 J. - <b>Did Not Play</b> - <b>Not Active</b> 24 R.Greene, R	S 25 V.Sc 4 T.S 73 Y. Sternl	ott, umm Nijm berg	CB 39 C.Sulliv, hers, TE 45 J.L an, G 76 J.Ru er, DL 90 M.Ac	an, S 41 .ovett, L nyan, dams, D
M.Boone, F CB 38 H.Ha R.Connelly, O.Johnson, 98 D.Wonn QB 4 S.Mar WR 11 T.SI	RB 25 A and, S 4 , LS 58 , TE 83 hum nnion, ( harpe, 1	A.Mattison, Cl 44 J.Metellus A.Cutting, C T.Conklin, T CB 35 L.Kirk CB 24 H.Hill,	R 12 C.Beebe, WR 1 B 29 K.Boyd, RB 31 , LB 47 H.Nickerson 61 B.Jones, T 69 R. E 84 I.Smith, DT 92 - <b>Did Not Play</b> - <b>Not Active</b> CB 26 C.Jones, CB	A.Ab , DT Hill, J.Ly	dullah, CB 32 M Fields 51 H.Mata'afa, LB 57 G 73 D.Samia, WR 81 nnch, DT 96 A.Watts, D	A.Dillon, CB H.Black, LB 52 R.Gary, L WR 82 D.Shi 95 T.Lancasl QB 8 T.Boyle d, QB 10 J.Love T 69 D.Bakh	29 k 42 O B 53 ephe ter	. Hollman, RB 3 .Burks, LS 43 l J.Garvin, LB 5 rd, WR 86 M.T 8 20 K.King, S	9 E.St. Brown, 32 T.Ervin, S 36 H.Bradley, LB 4 57 J.Burgess, T Faylor, TE 87 J. - <b>Did Not Play</b> - <b>Not Active</b> 24 R.Greene, R	S 25 V.Sc 4 T.S 73 Y. Sternl	ott, umm Nijm berg	CB 39 C.Sulliv, hers, TE 45 J.L an, G 76 J.Ru er, DL 90 M.Ac	an, S 41 .ovett, L nyan, dams, D
M.Boone, F CB 38 H.Ha R.Connelly, O.Johnson, 98 D.Wonn QB 4 S.Mar WR 11 T.SI	RB 25 A and, S 4 , LS 58 , TE 83 hum nnion, ( harpe, 1	A.Mattison, Cl 44 J.Metellus A.Cutting, C T.Conklin, T CB 35 L.Kirk CB 24 H.Hill,	R 12 C.Beebe, WR 1 B 29 K.Boyd, RB 31 , LB 47 H.Nickerson 61 B.Jones, T 69 R. E 84 I.Smith, DT 92 - <b>Did Not Play</b> - <b>Not Active</b> CB 26 C.Jones, CB	A.Ab , DT Hill, J.Ly	dullah, CB 32 M Fields 51 H.Mata'afa, LB 57 G 73 D.Samia, WR 81 nnch, DT 96 A.Watts, D	A. Dillon, CB H. Black, LB 52 R. Gary, L WR 82 D.Sh 95 T.Lancast QB 8 T.Boyk d, QB 10 J.Lov T 69 D.Bakh nade () & miss 1	29 k 42 O B 53 ephe ter	.Hollman, RB 3 .Burks, LS 43 1 J.Garvin, LB 5 rd, WR 86 M.1 3 20 K.King, S 3 DL 93 B.Winn 2	9 E.St. Brown, 32 T.Ervin, S 36 H.Bradley, LB 4 57 J.Burgess, T aylor, TE 87 J. - Did Not Play - Not Active 24 R.Greene, R -	S 25 V.Sc 4 T.S 73 Y. 5terni B 33	ott, umm Nijm berg	CB 39 C.Sulliv, ters, TE 45 J.L an, G 76 J.Ru er, DL 90 M.Ad nes, LB 56 R.R	an, S 41 .ovett, L nyan, dams, D Ramsey, Camsey,
M.Boone, F CB 38 H.Hz R.Connelly, G.Johnson, 98 D.Wonn QB 4 S.Mar WR 11 T.SI T 74 O.Udc VISITOR:	RB 25 A and, S 4 , LS 58 , TE 83 hum nnion, ( harpe, 1	AMattison, Cl 44 J.Metellus A.Cutting, C T.Conklin, T CB 35 L.Kirk CB 35 L.Kirk CB 24 H.Hill, 85 D.Chisen Minnesota	R 12 C.Beebe, WR 1 8 29 K.Boyd, RB 31 , LB 47 H.Nickerson 61 B.Jones, T 69 R. E 84 I.Smith, DT 92 - Did Not Play - Not Active CB 26 C.Jones, CB a Vikings	A.Ab , DT Hill, J.Ly	dullah, CB 32 M Fields 51 H.Mata'afa, LB 57 G 73 D.Samia, WR 81 nnch, DT 96 A.Watts, D	A. Dillon, CB H. Black, LB 52 R. Gary, L E WR 82 D.Sh 95 T.Lancast QB 8 T.Boyle d, QB 10 J.Lov T 69 D.Bakh nade () & miss 1 7	29 k 42 O B 53 ephe ter	.Hollman, RB .Burks, LS 43 H J.Garvin, LB 5 rd, WR 86 M.1 8 20 K.King, S DL 93 B.Winn 2 7	9 E.St. Brown, 32 T.Ervin, S 36 H.Bradley, LB 4 7 J.Burgess, T raylor, TE 87 J. - <b>Did Not Play</b> - <b>Not Active</b> 24 R.Greene, R	S 25 V.Scc 4 T.S 73 Y. Sterni 3 33 A 9 33 A 4 0	ott, umm Nijm berg	CB 39 C. Sulliv. ners, TE 45 J.L an, G 76 J.Ru er, DL 90 M.Ac nes, LB 56 R.R <b>OT</b> 0	an, S 41 .ovett, L nyan, dams, D Ramsey, Ramsey, <b>Total</b> 28
M.Boone, F CB 38 H.Ha R.Connelly, O.Johnson, 98 D.Wonn QB 4 S.Mar WR 11 T.SI	RB 25 A and, S 4 , LS 58 , TE 83 hum nnion, ( harpe, 1	A.Mattison, Cl 44 J.Metellus A.Cutting, C T.Conklin, T CB 35 L.Kirk CB 24 H.Hill, 85 D.Chisen	R 12 C.Beebe, WR 1 8 29 K.Boyd, RB 31 , LB 47 H.Nickerson 61 B.Jones, T 69 R. E 84 I.Smith, DT 92 - Did Not Play - Not Active CB 26 C.Jones, CB a Vikings	A.Ab , DT Hill, J.Ly	dullah, CB 32 M Fields 51 H.Mata'afa, LB 57 G 73 D.Samia, WR 81 nnch, DT 96 A.Watts, D	A. Dillon, CB H. Black, LB 52 R. Gary, L WR 82 D.Sh 95 T.Lancast QB 8 T.Boyk d, QB 10 J.Lov T 69 D.Bakh nade () & miss 1	29 k 42 O B 53 ephe ter	.Hollman, RB 3 .Burks, LS 43 1 J.Garvin, LB 5 rd, WR 86 M.1 3 20 K.King, S 3 DL 93 B.Winn 2	9 E.St. Brown, 32 T.Ervin, S 36 H.Bradley, LB 4 57 J.Burgess, T aylor, TE 87 J. - Did Not Play - Not Active 24 R.Greene, R -	S 25 V.Sc 4 T.S 73 Y. 5terni B 33	ott, umm Nijm berg	CB 39 C.Sulliv, ters, TE 45 J.L an, G 76 J.Ru er, DL 90 M.Ad nes, LB 56 R.R	an, S 41 .ovett, L nyan, dams, D
M.Boone, F CB 38 H.Hz R.Connelly, O.Johnson, 98 D.Wonn QB 4 S.Mar QB 4 S.Mar WR 11 T.SI T 74 O.Udc	RB 25 A and, S 4 , LS 58 , TE 83 hum nnion, ( harpe, 1	AMattison, Cl 44 J.Metellus A.Cutting, C T.Conklin, T CB 35 L.Kirk CB 35 L.Kirk CB 24 H.Hill, 85 D.Chisen Minnesota	R 12 C.Beebe, WR 1 8 29 K.Boyd, RB 31 , LB 47 H.Nickerson 61 B.Jones, T 69 R. E 84 I.Smith, DT 92 - Did Not Play - Not Active CB 26 C.Jones, CB a Vikings	A.Ab , DT Hill, J.Ly	odullah, CB 32 M Fields 51 H.Mata'afa, LB 57 G 73 D.Samia, WR 81 nnch, DT 96 A.Watts, D 	A. Dillon, CB H. Black, LB 52 R. Gary, L E WR 82 D.Sh 95 T.Lancast QB 8 T.Boyle d, QB 10 J.Lov T 69 D.Bakh nade () & miss 1 7	29 k 42 O B 53 ephe ter	.Hollman, RB .Burks, LS 43 H J.Garvin, LB 5 rd, WR 86 M.1 8 20 K.King, S DL 93 B.Winn 2 7	9 E.St. Brown, 32 T.Ervin, S 36 H.Bradley, LB 4 7 J.Burgess, T raylor, TE 87 J. - <b>Did Not Play</b> - <b>Not Active</b> 24 R.Greene, R	S 25 V.Scc 4 T.S 73 Y. Sterni 3 33 A 9 33 A 4 0	ott, umm Nijm berg	CB 39 C. Sulliv. ners, TE 45 J.L an, G 76 J.Ru er, DL 90 M.Ac nes, LB 56 R.R <b>OT</b> 0	an, S 41 ovett, L nyan, dams, D Ramsey, Ramsey, Total 28
M.Boone, F CB 38 H.Hz R.Connelly, O.Johnson, 98 D.Wonn QB 4 S.Mar QB 4 S.Mar WR 11 T.SI T 74 O.Udc	RB 25 A and, S 4 , LS 58 , TE 83 hum nnion, ( harpe, 1	Mattison, Cl 44 J.Metellus A.Cutting, C T.Conklin, T CB 35 L.Kirk CB 24 H.Hill, 85 D.Chisen Minnesota Green Bay	R 12 C.Beebe, WR 1 8 29 K.Boyd, RB 31 , LB 47 H.Nickerson 61 B.Jones, T 69 R. E 84 I.Smith, DT 92 - Did Not Play - Not Active CB 26 C.Jones, CB a Vikings Packers	A.At , DT Hill, J.Ly 37 C	odullah, CB 32 M Fields 51 H.Mata'afa, LB 57 G 73 D.Samia, WR 81 nnch, DT 96 A.Watts, D 	A. Dillon, CB H. Black, LB 52 R. Gary, L WR 82 D.Sh 95 T. Lancast QB 8 T. Boyle d, QB 10 J.Lov T 69 D.Bakh nade () & miss 1 7 7 7 ring Plays	29 k 42 O B 53 ephe ter	.Hollman, RB .Burks, LS 43 H J.Garvin, LB 5 rd, WR 86 M.1 8 20 K.King, S DL 93 B.Winn 2 7	9 E.St. Brown, 32 T.Ervin, S 36 H.Bradley, LB 4 7 J.Burgess, T raylor, TE 87 J. - <b>Did Not Play</b> - <b>Not Active</b> 24 R.Greene, R	S 25 V.Scc 4 T.S 73 Y. Sterni 3 33 A 9 33 A 4 0	ott, umm Nijm berg	CB 39 C. Sulliv. ners, TE 45 J.L an, G 76 J.Ru er, DL 90 M.Ac nes, LB 56 R.R <b>OT</b> 0	an, S 41 ovett, L nyan, dams, D Ramsey, Ramsey, <b>Total</b> 28 22
M.Boone, Fr CB 38 H.Ha R.Connelly, O. Johnson, 98 D.Wonn QB 4 S.Mar WR 11 T.SI T 74 O.Udd VISITOR: HOME:	RB 25 A and, S 4 , LS 58 , TE 83 mnion, ( harpe, , WR	Mattison, Cl 44 J.Metellus A.Cutting, C T.Conklin, T CB 35 L.Kirk CB 35 L.Kirk CB 24 H.Hill, 85 D.Chisen Minnesota Green Bay tr Time	R 12 C.Beebe, WR 1 2 9 K.Boyd, RB 31 , LB 47 H.Nickerson 61 B.Jones, T 69 R. E 84 I.Smith, DT 92 - Did Not Play - Not Active CB 26 C.Jones, CB a Vikings Packers Play Description	A.At , DT Hill, J.Ly 37 C	dullah, CB 32 M Fields 51 H.Mata'afa, LB 57 G 73 D.Samia, WR 81 nnch, DT 96 A.Watts, D 	A. Dillon, CB H. Black, LB 52 R. Gary, L WR 82 D.Sh 95 T.Lancast QB 8 T.Boyle d, QB 10 J.Lov T 69 D.Bakh nade () & miss 1 7 7 7 ring Plays — fo)	29 k 42 C B 53 ephe ter e, CE tiari, ed).	.Hollman, RB 3 .Burks, LS 43 1 J.Garvin, LB 5 rd, WR 86 M.1 3 20 K.King, S DL 93 B.Winn 2 7 7 7	9 E.St. Brown, 32 T.Ervin, S 36 H.Bradley, LB 4 7 J.Burgess, T raylor, TE 87 J. - <b>Did Not Play</b> - <b>Not Active</b> 24 R.Greene, R	S 25 V.Scc 4 T.S 73 Y. Sterni 3 33 A 9 33 A 4 0	ott, umm Nijm berg	CB 39 C. Sulliv. hers, TE 45 J.L an, G 76 J.Ru er, DL 90 M.Ad hes, LB 56 R.R OT 0 0	an, S 41 ovett, L nyan, dams, D Ramsey, Total 28 22 Home
M.Boone, F CB 38 H.Ha R.Connelly, O.Johnson, 98 D.Wonn QB 4 S.Mar WR 11 T.SI T 74 O.Udc VISITOR: HOME: eam	RB 25 A and, S 4 , LS 58 , LS 58 num mnion, ( harpe, , wR Qt	Mattison, Cl 44 J.Metellus 44 J.Metellus A.Cutting, C T.Conklin, T CB 35 L.Kirk CB 35 L.Kirk CB 24 H.Hill, 85 D.Chisen Minnesota Green Bay tr Time 1 7:01	R 12 C.Beebe, WR 1 8 29 K.Boyd, RB 31 1.B 47 H.Nickerson 61 B.Jones, T 69 R. E 84 I.Smith, DT 92 - Did Not Play	A.Ab , DT Hill, J.Ly 37 C 37 C	vdullah, CB 32 M. Fields 51 H.Mata'afa, LB 57 G 73 D.Samia, WR 81 nnch, DT 96 A.Watts, D 	A. Dillon, CB H.Black, LB 52 R.Gary, L WR 82 D.Sh 95 T.Lancasi QB 8 T.Boyle QB 8 T.Boyle QB 8 T.Boyle d, QB 10 J.Low T 69 D.Bakh nade () & miss 1 7 7 ring Plays fo) py kick) (13-75, 7	29 k 42 C B 53 ephe ter e, CE tiari, ed).	.Hollman, RB 3 .Burks, LS 43 1 J.Garvin, LB 5 rd, WR 86 M.1 3 20 K.King, S DL 93 B.Winn 2 7 7 7	9 E.St. Brown, 32 T.Ervin, S 36 H.Bradley, LB 4 7 J.Burgess, T raylor, TE 87 J. - <b>Did Not Play</b> - <b>Not Active</b> 24 R.Greene, R	S 25 V.Scc 4 T.S 73 Y. Sterni 3 33 A 9 33 A 4 0	ott, umm Nijm berg	CB 39 C. Sulliv. hers, TE 45 J.L an, G 76 J.Ru er, DL 90 M.Ad hes, LB 56 R.R OT 0 0 Visitor	an, S 41 ovett, L nyan, dams, D Ramsey, Ramsey, <b>Total</b> 28 22 Home
M.Boone, F GB 38 H.Ha R.Connelly, O.Johnson, 98 D.Wonn 	RB 25 A and, S 4 , LS 58 TE 83 num nnion, ( harpe, , WR	Mattison, Cl 44 J.Metellus 44 J.Metellus T.Conklin, T CB 35 L.Kirk CB 35 L.Kirk CB 24 H.Hill, 85 D.Chisen Minnesota Green Bay tr Time 1 7:01 1 0:47	R 12 C.Beebe, WR 1 8 29 K.Boyd, RB 31 LB 47 H.Nickerson 61 B.Jones, T 69 R. E 84 I.Smith, DT 92 - Did Not Play	A.Ab , DT Hill, J.L) 37 C 37 C 55 fr i (D.	dullah, CB 32 M. Fields 51 H. Mata'afa, LB 57 6 73 D. Samia, WR 81 nnch, DT 96 A.Watts, D 	A. Dillon, CB H.Black, LB 52 R.Gary, L WS 82 D.Sh 95 T.Lancasi QB 8 T.Boyk GB 10 J.Low T 69 D.Bakh nade () & miss 1 7 7 7 ring Plays fo) yy kick) (13-75, 7 4)	29 k 42 C B 53 ephe ter e, CE tiari, ed)	.Holiman, RB .Burks, LS 43 i J.Garvin, LB 5 rd, WR 86 M.1 3 20 K.King, S DL 93 B.Winn 2 7 7 7	9 E.St. Brown, 32 T.Ervin, S 36 H.Bradley, LB 4 7 J.Burgess, T raylor, TE 87 J. - <b>Did Not Play</b> - <b>Not Active</b> 24 R.Greene, R	S 25 V.Scc 4 T.S 73 Y. Sterni 3 33 A 9 33 A 4 0	ott, umm Nijm berg	CB 39 C. Sulliv. hers, TE 45 J.L er, DL 90 M.Ad er, DL 90 M.Ad hes, LB 56 R.R 0 0 0 Visitor 0	an, S 41 overti, L dams, D Ramsey, Total 28 22 Hom
M.Boone, F CB 38 H.Ha R.Connelly, O. Johnson, 98 D. Wonn QB 4 S.Mar QB 4 S.Mar QB 4 S.Mar WR 11 T.Sl T 74 O.Udc VISITOR: HOME: eam iackers iackers iackers	RB 25 A nd, S 4 , LS 58 TE 83 hum harpe, , WR Qt	Mattison, Cl 44 J.Metellus 44 J.Metellus 7 T.Conklin, T CB 35 L.Kirk CB 35 L.Kirk CB 24 H.Hill, 85 D.Chisen Minnesota Green Bay tr Time 1 7:01 1 0:47 2 6:53	R 12 C.Beebe, WR 1 8 29 K.Boyd, RB 31 LB 47 H.Nickerson 61 B.Jones, T 69 R. E 84 I.Smith, DT 92 - Did Not Play	A.At , DT Hill, J.L) 37 C 37 C	dullah, CB 32 M. Fields 51 H.Mata'afa, LB 57 G 73 D.Samia, WR 81 nnch, DT 96 A.Watts, D 	A. Dillon, CB H. Black, LB 52 R. Gary, L WR 82 D.Sh 95 T. Lancast QB 8 T. Boyk GB 10 J.Low T 69 D.Bakh nade () & miss 1 7 7 ring Plays fo) py kick) (13-75, 7 4) py kick) (15-72, 8	29 k 42 C B 53 ephe ter e, CE tiari, ed)	.Holiman, RB .Burks, LS 43 i J.Garvin, LB 5 rd, WR 86 M.1 3 20 K.King, S DL 93 B.Winn 2 7 7 7	9 E.St. Brown, 32 T.Ervin, S 36 H.Bradley, LB 4 7 J.Burgess, T raylor, TE 87 J. - <b>Did Not Play</b> - <b>Not Active</b> 24 R.Greene, R	S 25 V.Scc 4 T.S 73 Y. Sterni 3 33 A 9 33 A 4 0	ott, umm Nijm berg	CB 39 C. Sulliv. hers, TE 45 J.L an, G 76 J.Ru er, DL 90 M.Ac nes, LB 56 R.R 0 0 Visitor 0 7	an, S 41 covett, L dams, D tamsey, Total 28 22 Home
M.Boone, F CB 38 H.Ha R.Connelly, O. Johnson, 98 D. Wonn QB 4 S.Mar WR 11 T.Sl T 74 O.Udc VISITOR: HOME: 'eam ikings ackers ikings iackers	RB 25 A and, S 4 , IS 58 , TE 83 sum nnion, ( harpe, , WR Qt	Mattison, Cl 44 J.Metellus A.Cutting, C T.Conklin, T CB 35 L.Kirk CB 35 L.Kirk CB 24 H.Hill, 85 D.Chisen CB 24 H.Hill, 85 D.Chisen CB 24 H.Hill, 85 D.Chisen C CB 24 H.Hill, 85 D.Chisen C C C C C C C C C C C C C C C C C C C	R 12 C.Beebe, WR 1 8 29 K.Boyd, RB 31 , LB 47 H.Nickerson 61 B.Jones, T 69 R. E 84 I.Smith, DT 92 - Did Not Play	A.Ab , DT Hill, J.Ly 37 C 37 C 37 C (D.B (D.B	dullah, CB 32 M. Fields 51 H.Mata'afa, LB 57 G 73 D.Samia, WR 81 nnch, DT 96 A.Watts, D 	A. Dillon, CB H. Black, LB 52 R. Gary, L VR 82 D.Sh 95 T.Lancast QB 8 T.Boyle QB 8 T.Boyle d, QB 10 J.Lov T 69 D.Bakh nade () & miss 1 7 7 7 ring Plays fo) y kick) (13-75, 7 4) yy kick) (15-72, 8	29 k 42 C B 53 ephe ter e, CE tiari, ed)	.Holiman, RB .Burks, LS 43 i J.Garvin, LB 5 rd, WR 86 M.1 3 20 K.King, S DL 93 B.Winn 2 7 7 7	9 E.St. Brown, 32 T.Ervin, S 36 H.Bradley, LB 4 7 J.Burgess, T raylor, TE 87 J. - <b>Did Not Play</b> - <b>Not Active</b> 24 R.Greene, R	S 25 V.Scc 4 T.S 73 Y. Sterni 3 33 A 9 33 A 4 0	ott, umm Nijm berg	CB 39 C. Sulliv. hers, TE 45 J.L an, G 76 J.Ru er, DL 90 M.Ac hes, LB 56 R.R OT 0 0 Visitor 0 7 7	an, S 41 covett, L dams, D Ramsey, Total 22 Hom 1 1
M.Boone, F CB 38 H.Ha R.Connelly, O.Johnson, 98 D.Wonn QB 4 S.Mar QB 4 S.Mar WR 11 T.SI T 74 O.Udc VISITOR: HOME: VISITOR: HOME: vackers fikings fackers fikings	RB 25 A and, S 4 , IS 58 , TE 83 num nnion, ( harpe, , WR Qt	Mattison, Cl 44 J.Metellus 44 J.Metellus A.Cutting, C CB 35 L.Kirk CB 35 L.Kirk CB 24 H.Hill, 85 D.Chisen Minnesota Green Bay tr Time 1 7:01 1 0:47 2 6:53 3 10:00	R 12 C.Beebe, WR 1 8 29 K.Boyd, RB 31 1.B 47 H.Nickerson 61 B.Jones, T 69 R. E 84 I.Smith, DT 92 - Did Not Play	A.Atc , DT Hill, J.Ly 37 C 37 C 37 C (D.B (D.B (D.B	dullah, CB 32 M. Fields 51 H.Mata'afa, LB 57 G 73 D.Samia, WR 81 nnch, DT 96 A.Watts, D 	A. Dillon, CB H.Black, LB 52 R.Gary, L WR 82 D.Sh 95 T.Lancast QB 8 T.Boyle QB 8 T.Boyle d, QB 10 J.Low T 69 D.Bakh nade () & miss 1 7 7 rring Plays fo) py kick) (13-75, 7 4) py kick) (15-72, 8 )	29 k 42 Q B 53 ephe ler e e e c fiari, ed). 7:59, 3:54,	.Holiman, RB .Burks, LS 43 i J.Garvin, LB 5 rd, WR 86 M.1 3 20 K.King, S DL 93 B.Winn 2 7 7 7	9 E.St. Brown, 32 T.Ervin, S 36 H.Bradley, LB 4 7 J.Burgess, T raylor, TE 87 J. - <b>Did Not Play</b> - <b>Not Active</b> 24 R.Greene, R	S 25 V.Scc 4 T.S 73 Y. Sterni 3 33 A 9 33 A 4 0	ott, umm Nijm berg	CB 39 C. Sulliv. hers, TE 45 J.L an, G 76 J.Ru er, DL 90 M.Ad hes, LB 56 R.R OT 0 0 Visitor 0 7 7 14	an, S 41 covett, L dams, D tamsey, Total 28 22 Hom 1 1 1 1 1 1
M.Boone, F CB 38 H.Hz R.Connelly, O.Johnson, 98 D.Wonn QB 4 S.Mar WR 11 T.Sl T 74 O.Udc VISITOR: HOME:	RB 25 A and, S 4 , TE 83 ium nnion, ( harpe, oh, WR	Mattison, Cl 44 J.Metellus 44 J.Metellus 7 T.Conklin, T CB 35 L.Kirk CB 35 L.Kirk CB 24 H.Hill, 85 D.Chisen CB 25 D.Chisen CB 25 D.Chisen CB 26 D.Chisen CB 26 D.Chisen CB 26 D.Chisen CB 26 D.Chisen CB 27 D.Chisen CB 26 D.Chisen CB 26 D.Chisen CB 27 D.Chisen CB 26 D.Chisen CB 27 D.Chisen CB 2	R 12 C.Beebe, WR 1 8 29 K.Boyd, RB 31 1, B 47 H.Nickerson 61 B.Jones, T 69 R. E 84 I.Smith, DT 92 - Did Not Play	A.Ab , DT Hill, J.L) 37 C 37 C 37 C (D.B (D.B (D.B (D.B (D.B (D.B	Jdullah, CB 32 M. Fields 51 H. Mata'afa, LB 57 6 73 D. Samia, WR 81 nnch, DT 96 A.Watts, D 	A. Dillon, CB H.Black, LB 52 R.Gary, L WR 82 D.Sh 95 T.Lancasi QB 8 T.Boyk QB 10 J.Low T 69 D.Bakh nade () & miss 1 7 7 7 ring Plays fo) yy kick) (13-75, 7 4) yy kick) (15-72, 8 ) kick) (4-63, 2:06	29 k 42 C B 53 epheter e e, CE tiari, ed) - 7:59 3:54	.Holiman, RB .Burks, LS 43 i J.Garvin, LB 5 rd, WR 86 M.1 3 20 K.King, S DL 93 B.Winn 2 7 7 7	9 E.St. Brown, 32 T.Ervin, S 36 H.Bradley, LB 4 7 J.Burgess, T raylor, TE 87 J. - <b>Did Not Play</b> - <b>Not Active</b> 24 R.Greene, R	S 25 V.Scc 4 T.S 73 Y. Sterni 3 33 A 9 33 A 4 0	ott, umm Nijm berg	CB 39 C. Sulliv. ters, TE 45 J.L an, G 76 J.Ru er, DL 90 M.Ac hes, LB 56 R.R 0 0 Visitor 0 7 7 14 21	an, S 41 .ovett, L nyan, dams, D Ramsey, Ramsey, <b>Total</b> 28

## **Final Individual Statistics**

	Min	nesot	a Viki	ings							Gre	en Ba	y Pac	kers			
RUSHING			ATT	YDS	AVG	LG	i TD	RUSH	ING				ATT	YDS	AVG	LG	TD
D.Cook			30	163	5.4	37	/ 3	J.Willi	ams				16	75	4.7	10	0
A.Mattison			3	8	2.7	3	3 0	A.Dillo	on				5	21	4.2	8	0
C.Ham			1	2	2.0	2	2 0	A.Rod	gers				2	9	4.5	7	0
								M.Valo	des-Sc	antling			1	4	4.0	4	0
Total			34	173	5.1	37	3	Total					24	109	4.5	10	0
PASSING	ATT	СМР	YDS	SK/YD	TD I	G IN	RT	PASS	ING		ATT	СМР	YDS	SK/YD	TD I	LG IN	RT
K.Cousins	14	11	160	1/9	1 !	5 <b>0</b> 0	138.1	A.Rod	gers		41	27	291	1/0	3	45 0	110.9
Total	14	11	160	1/9	1	50 0	138.1	Total			41	27	291	1/0	3	45 0	110.9
PASS RECEIVING		TAR	REC	YDS	AVG	LG	i TD	PASS	RECE	IVING		TAR	REC	YDS	AVG	LG	TD
A.Thielen		4	3	27	9.0	12	2 0	D.Ada	ms			12	7	53	7.6	15	3
J.Jefferson		4	3	26	8.7	12	2 0	J.Willi	ams			6	6	27	4.5	7	0
D.Cook		3	2	63	31.5	50	) 1	R.Ton	yan			7	5	79	15.8	45	0
I.Smith		1	1	16	16.0	16	5 0	J.Ster	nberge	er		4	3	46	15.3	27	0
C.Beebe		1	1	16	16.0	16	6 0	M.Tay	lor			1	1	26	26.0	26	0
K.Rudolph		1	1	12	12.0	12	2 0	M.Val	des-Sc	antling		1	1	19	19.0	19	0
								A.Dillo	on			1	1	16	16.0	16	0
								E.St. E	Brown			3	1	12	12.0	12	0
								T.Ervi	n			3	1	7	7.0	7	0
								D.She	pherd			1	1	6	6.0	6	0
Total		14	11	160	14.5	50	) 1	Total				39	27	291	10.8	45	3
INTERCEPTIONS			NO	YDS	AVG	LG	i TD	INTE	RCEPT	TIONS			NO	YDS	AVG	LG	TD
Total			0	0	0	0	0	Total					0	0	0	0	0
PUNTING	NO	YDS	AVG	NET	тв	IN20	LG	PUNT	ING		NO	YDS	AVG	NET	тв	IN20	LG
B.Colquitt	3	113	37.7	34.7	0	0	43	J.Scot	t		1	38	38.0	38.0	0	1	38
Total	3	113	37.7	34.7	0	0	43	Total			1	38	38.0	38.0	0	1	38
PUNT RETURNS		NO	YDS	AVG	FC	LG	i TD	PUNT	RETU	JRNS		NO	YDS	AVG	FC	LG	TD
[OUT OF BOUNDS]		1	0	0.0	0	0	0	T.Ervi				1	9	9.0	0	9	0
Total		0	0	0.0	0	0	0	[DOW Total	NEDJ			2 1	0 9	0.0 9.0	0	0 9	0
									_								
KICKOFF RETURNS		NO	YDS	AVG	FC	LG		_	-	ETURNS		NO	YDS	AVG	FC	LG	TD
K.Osborn		2	40	20.0	0	27		D.She				2	53	26.5	0	27	0
M.Boone		1	17	17.0	0	17		[TOUG	CHBAC	KJ		3	0	0.0	0	0	0
A.Abdullah Total		1 4	9 66	9.0 16.5	0	9 27	-	Total				2	53	26.5	0	27	0
Minnesota V	likinac				-		-					-			-		-
FUMBLES	rikiliys			FUM	LOS	т о	WN-REC	YDS	TD	FORCED	OPF	-REC	YDS	TD	OUT-	BDS	
D.Wonnum				0		0	C	0	0	1		0	0	0		0	
E.Wilson				0		0	C	0	0	0		1	4	0		0	
Total				0		0	C	0	0	1		1	4	0		0	
Green Bay P FUMBLES	ackers			FUM	LOS	т <u>о</u>	WN-REC		тр	FORCED	OP	-REC	YDS	TD	OUT-	RDS	
						-					577	-	-		001-		
A.Rodgers				1		1	C		0	0		0	0	0		0	
Total				1		1	C	0	0	0		0	0	0		0	

## **Final Team Statistics**

	Visitor Vikings	Home Packers
TOTAL FIRST DOWNS	20	24
By Rushing		5
By Passing	6	17
By Penalty	3	2
THIRD DOWN EFFICIENCY	4-8-50%	5-11-45%
FOURTH DOWN EFFICIENCY	1-1-100%	3-5-60%
TOTAL NET YARDS	324	400
Total Offensive Plays (inc. times thrown passing)	49	66
Average gain per offensive play	6.6	6.1
NET YARDS RUSHING	173	109
Total Rushing Plays	34	24
Average gain per rushing play	5.1	4.5
Tackles for a loss-number and yards	2-3	0-0
NET YARDS PASSING	151	291
Times thrown - yards lost attempting to pass	1-9	1-0
Gross yards passing	160	291
PASS ATTEMPTS-COMPLETIONS-HAD INTERCEPTED	14-11-0	41-27-0
Avg gain per pass play (inc.# thrown passing)	10.1	6.9
KICKOFFS Number-In End Zone-Touchbacks	5-3-3	4-0-0
PUNTS Number and Average	3-37.7	1-38.0
Had Blocked	0	0
FGs - PATs Had Blocked	0-0	0-0
Net Punting Average	34.7	38.0
TOTAL RETURN YARDAGE (Not Including Kickoffs)	0	9
No. and Yards Punt Returns	0-0	1-9
No. and Yards Kickoff Returns	4-66	2-53
No. and Yards Interception Returns	0-0	0-0
PENALTIES Number and Yards	7-36	9-85
FUMBLES Number and Lost	0-0	1-1
TOUCHDOWNS	4	3
Rushing	3	0
Passing	1	3
EXTRA POINTS Made-Attempts	4-4	3-3
Kicking Made-Attempts	4-4	2-2
Rushing Made-Attempts	0-0	1-1
FIELD GOALS Made-Attempts	0-0	0-0
RED ZONE EFFICIENCY	2-2-100%	3-3-100%
GOAL TO GO EFFICIENCY	2-2-100%	2-2-100%
SAFETIES	0	0
FINAL SCORE	28	22
TIME OF POSSESSION	27:48	32:12

## **Ball Possession And Drive Chart**

#### Minnesota Vikings

#	Time Recd	Time Lost		How Ball Obtained	Drive Began	# Play	Yds Gain	Yds Pen	Net Yds	1st Down	Last Scrm	How Given Up
1	7:01	0:47		Kickoff	MIN 27	10	78	-5	73	5	GB 21	Touchdown
2	6:53	0:31		Kickoff	MIN 33	12	62	5	67	6	* GB 1	Touchdown
3	15:00	10:00	5:00	Kickoff	MIN 15	10	65	20	85	5	* GB 1	Touchdown
4	7:58	5:52		Downs	MIN 37	4	63	0	63	2	50	Touchdown
5	14:49	11:06	3:43		MIN 6	5	33	-10	23	1	MIN 29	Punt
6	8:15	5:47	2:28	Downs	MIN 32	3	7	0	7	0	MIN 39	Punt
7	2:42	0:47	1:55	Kickoff	MIN 22	5	16	0	16	1	MIN 38	Punt

(	172)	Average	MIN	25

ŧ	Time Recd	Time Lost		How Ball Obtained	Drive Began	# Play	Yds Gain	Yds Pen	Net Yds	1st Down	Last Scrm	How Given Up
1	15:00	7:01	7:59	Kickoff	GB 25	13	75	0	75	5	* MIN 5	Touchdown
2	0:47	6:53	8:54	Kickoff	GB 28	15	76	-4	72	7	* MIN 1	Touchdown
3	0:31	0:00	0:31	Kickoff	GB 29	1	8	0	8	0	GB 29	End of Half
4	10:00	7:58		Kickoff	GB 25	6	48	-10	38	1	MIN 37	Downs
5	5:52	14:49		Kickoff	GB 25	10	51	-20	31	2	MIN 44	Punt
6	11:06	8:15	2:51	Punt	GB 36	7	32	0	32	2	MIN 32	Downs
7	5:47	2:42	3:05	Punt	GB 26	9	79	-5	74	5	* MIN 7	Touchdown
8	0:47	0:00	0:47	Punt	GB 28	5	31	0	31	2	MIN 41	Fumble

(222) Average GB 28

\* inside opponent's 20

Time of	Possession by Quarter	1st	2nd	3rd	4th	от	Total
Visitor	Minnesota Vikings	6:14	6:22	7:06	8:06		27:48
Home	Green Bay Packers	8:46	8:38	7:54	6:54		32:12
Kickoff	Drive NoStart Average	Vikings: 4 -	MIN 24		Packers: 5	- GB 26	

### **Final Defensive Statistics**

Minnesota Vikings			Re	egular	Defens	ive Pl	ays					S	pecial <sup>-</sup>	Team	s			Misc		
	TKL	AST	сомв	SK	/ YDS	TFL	Q	IN	PD	FF	FR	TKL	AST	FF	FR	BL	TKL	AST	FF	FR
E.Kendricks	8	4	12	0	0	0	0	0	0	0	0	0	0	0	0	0	0	0	0	0
J.Gladney	6	2	8	0	0	0	0	0	0	0	0	0	0	0	0	0	0	0	0	0
H.Smith	5	3	8	0	0	0	0	0	1	0	0	0	0	0	0	0	0	0	0	0
A.Harris	5	1	6	0	0	0	0	0	1	0	0	0	0	0	0	0	0	0	0	0
J.Johnson	3	1	4	0	0	0	0	0	0	0	0	0	0	0	0	0	0	0	0	0
E.Wilson	2	2	4	0	0	0	0	0	0	0	1	0	0	0	0	0	0	0	0	0
J.Holmes	1	3	4	0	0	0	0	0	0	0	0	0	0	0	0	0	0	0	0	0
I.Odenigbo	0	4	4	0	0	0	0	0	0	0	0	0	0	0	0	0	0	0	0	0
K.Boyd	2	0	2	0	0	0	0	0	0	0	0	0	0	0	0	0	0	0	0	0
C.Dantzler	2	0	2	0	0	0	0	0	0	0	0	0	0	0	0	0	0	0	0	0
S.Stephen	2	0	2	0	0	0	0	0	0	0	0	0	0	0	0	0	0	0	0	0
H.Mata'afa	2	0	2	0	0	0	0	0	0	0	0	0	0	0	0	0	0	0	0	0
H.Hand	2	0	2	0	0	0	0	0	0	0	0	0	0	0	0	0	0	0	0	0
D.Wonnum	1	0	1	1	0	0	2	0	0	1	0	0	0	0	0	0	0	0	0	0
T.Dye	1	0	1	0	0	0	0	0	0	0	0	0	0	0	0	0	0	0	0	0
M.Fields	1	0	1	0	0	0	0	0	0	0	0	0	0	0	0	0	0	0	0	0
A.Watts	0	1	1	0	0	0	0	0	0	0	0	0	0	0	0	0	0	0	0	0
J.Metellus	0	0	0	0	0	0	0	0	0	0	0	1	0	0	0	0	0	0	0	0
H.Nickerson	0	0	0	0	0	0	0	0	0	0	0	1	0	0	0	0	0	0	0	0
K.Osborn	0	0	0	0	0	0	0	0	0	0	0	1	0	0	0	0	0	0	0	0
Total	43	21	64	1	0	0	2	0	2	1	1	3	0	0	0	0	0	0	0	0

TKL = Tackle AST = Assist COMB = Combined QH=QB Hit IN = Interception PD = Pass Defense FF = Forced Fumble FR = Fumble Recovery

Green Bay Packers			R	egular	Defens	ive Pla	ays					s	pecial	Team	s			Misc		
	TKL	AST	СОМВ	SK	/ YDS	TFL	QH	IN	PD	FF	FR	TKL	AST	FF	FR	BL	TKL	AST	FF	FR
A.Amos	6	2	8	0	0	1	0	0	0	0	0	0	0	0	0	0	0	0	0	0
Z.Smith	3	3	6	0	0	1	0	0	0	0	0	0	0	0	0	0	0	0	0	0
J.Alexander	5	0	5	0	0	0	0	0	0	0	0	0	0	0	0	0	0	0	0	0
J.Jackson	4	1	5	0	0	0	0	0	0	0	0	0	0	0	0	0	0	0	0	0
K.Clark	4	0	4	0	0	0	0	0	0	0	0	0	0	0	0	0	0	0	0	0
T.Lancaster	2	2	4	0	0	0	0	0	0	0	0	0	0	0	0	0	0	0	0	0
D.Savage	2	2	4	0	0	0	0	0	0	0	0	0	0	0	0	0	0	0	0	0
K.Barnes	1	3	4	0	0	0	0	0	0	0	0	0	0	0	0	0	0	0	0	0
D.Lowry	3	0	3	1	9	1	1	0	0	0	0	0	0	0	0	0	0	0	0	0
P.Smith	3	0	3	0	0	0	0	0	0	0	0	0	0	0	0	0	0	0	0	0
K.Martin	1	2	3	0	0	0	0	0	0	0	0	0	0	0	0	0	0	0	0	0
C.Sullivan	1	0	1	0	0	0	0	0	0	0	0	0	0	0	0	0	0	0	0	0
H.Black	0	0	0	0	0	0	0	0	0	0	0	1	0	0	0	0	0	0	0	0
E.St. Brown	0	0	0	0	0	0	0	0	0	0	0	1	0	0	0	0	0	0	0	0
T.Summers	0	0	0	0	0	0	0	0	0	0	0	1	0	0	0	0	0	0	0	0
J.Burgess	0	0	0	0	0	0	0	0	0	0	0	1	0	0	0	0	0	0	0	0
M.Taylor	0	0	0	0	0	0	0	0	0	0	0	0	0	0	0	0	1	0	0	0
Total	35	15	50	1	9	3	1	0	0	0	0	4	0	0	0	0	1	0	0	0

### **First Half Summary**

						Fir	st	H	alf S	Summary								
		PE	RIOD S	CORES						-	OF POSSESS	SION						
Vikings			7	7 = 14					Vikings		12:36							
Packers			7	7 = 14					Packers		17:24							
									- Scorir	ng Plays ———								
Team	Qtr	Time	Play D	escript	ion (Ext	ra Po	int)	(Driv	e Info)	)					<u>،</u>	/isito	r H	lome
Packers	1	7:01	D.Adam	ns 5 yd.	pass fror	n A.Ro	odge	rs (M.	Crosby	kick) (13-75, 7:59)							0	7
Vikings	1	0:47	D.Cook	21 yd.	run (D.Ba	iley k	ick) (	(10-73	8, 6:14)								7	7
Packers	2	6:53	D.Adam	ns 1 yd.	pass from	n A.Ro	odge	rs (M.	Crosby	kick) (15-72, 8:54)							7	14
Vikings	2	0:31	D.Cook	1 yd. ri	un (D.Bai	ley kic	k) (1	2-67,	6:22)							1	4	14
											Minnesot	a Viking	js		Greer	n Bay	Pack	
TOTAL FIRST													1					12
		ning-Pass	sing-by F	enalty								7 - 3 -					4 - 7	
THIRD DOWN		ENCY										2-3-67					3-5-60	
TOTAL NET Y												14						59
Total Off		·											22 74					29
NET YARDS F																		81 78
NET YARDS F													6 75					78 78
Gross Ya		sing rds lost at	Homotio	a to por								، ۱۰						78 0-0
Pass Attempt												8 - 7 -				10	- 11	
Punts-Numbe			iuu inte	recpier	•							0-				12		- 0
Penalties-Nur		-										4 - 1	-				-	20
Fumbles-Num												0 -						- 0
Red Zone Effi		- 2001										1-1-100º				2-	2-10	
Average Drive												MIN 3				_	GB	
		Mi	nnesot	a Vikin	igs						Gre	en Bay	Packe	ers				
RUSHING				ATT	YDS	AVG	3	LG	TD	RUSHING			ATT	YDS	AV	G	LG	TD
D.Cook				13	74	5.	7	21	2	J.Williams			11	56	5.	1	10	0
										A.Dillon			5	21	4.	2	8	0
										M.Valdes-Scantling			1	4	4.	0	4	0
Total				13	74	5.	7	21	2	Total			17	81	4.	8	10	0
PASSING		ATT	СМР	YDS	SK/YD	TD	LG	IN	RT	PASSING	ATT	СМР	YDS	SK/YD	TD	LG	IN	RT
K.Cousins		8	7	75	1/9	0	16	0	105.7	A.Rodgers	12	11	78	0/0	2	16	0	133.3
Total		8	7	75	1/9	0	16	0	105.7	Total	12	11	78	0/0	2	16	0	133.3
PASS RECEIV	/ING		TAR	REC	YDS	AVG	5	LG	TD	PASS RECEIVING		TAR	REC	YDS	AV	G	LG	TD
J.Jefferson			2	2	19	9.	5	12	0	D.Adams		5	4	25	6.	3	14	2
A.Thielen			3	2	15	7.	5	9	0	R.Tonyan		2	2	12	6.	0	8	0
I.Smith			1	1	16	16.0	C	16	0	J.Williams		2	2	6	3.	0	5	0
D.Cook			1	1	13	13.0	C	13	0	A.Dillon		1	1	16	16.	0	16	0
K.Rudolph			1	1	12	12.0	C	12	0	J.Sternberger		1	1	13	13.	0	13	0
										D.Shepherd		1	1	6	6.	0	6	0
Total			8	7	75	10.	7	16	0	Total		12	11	78	7.	1	16	2

**Minnesota Vikings Regular Defensive Plays** Special Teams Misc TKL AST COMB SK / YDS TFL Q IN PD FF FR TKL AST FF FR BL TKL AST FF FR E.Kendricks H.Smith J.Holmes E.Wilson Total 0 0 

### **First Half Summary**

		R	egular	Defens	ive Pl	ays					S	pecial	Team	IS			Misc		
TKL	AST	СОМВ	SK	/ YDS	TFL	QH	IN	PD	FF	FR	TKL	AST	FF	FR	BL	TKL	AST	FF	FR
3	2	5	0	0	0	0	0	0	0	0	0	0	0	0	0	0	0	0	0
3	1	4	0	0	0	0	0	0	0	0	0	0	0	0	0	0	0	0	0
3	0	3	0	0	0	0	0	0	0	0	0	0	0	0	0	0	0	0	0
1	1	2	0	0	0	0	0	0	0	0	0	0	0	0	0	0	0	0	0
10	4	14	0	0	0	0	0	0	0	0	0	0	0	0	0	0	0	0	0
	3 3 3 1	3 2 3 1 3 0 1 1	TKL         AST         COMB           3         2         5           3         1         4           3         0         3           1         1         2	TKL         AST         COMB         SK           3         2         5         0           3         1         4         0           3         0         3         0           1         1         2         0	TKL         AST         COMB         SK         / YDS           3         2         5         0         0           3         1         4         0         0           3         0         3         0         0           1         1         2         0         0	TKL         AST         COMB         SK         / YDS         TFL           3         2         5         0         0         0           3         1         4         0         0         0           3         0         3         0         0         0           1         1         2         0         0         0	3       2       5       0       0       0       0         3       1       4       0       0       0       0         3       0       3       0       0       0       0         1       1       2       0       0       0       0	TKL         AST         COMB         SK         / YDS         TFL QH         IN           3         2         5         0         0         0         0         0           3         1         4         0         0         0         0         0           3         0         3         0         0         0         0         0           1         1         2         0         0         0         0         0	TKL         AST         COMB         SK         / YDS         TFL QH         IN         PD           3         2         5         0	TKL         AST         COMB         SK         / YDS         TFL         OH         IN         PD         FF           3         2         5         0	TKL         AST         COMB         SK         / YDS         TFL QH         IN         PD         FF         FR           3         2         5         0	TKL         AST         COMB         SK         / YDS         TFL QH         IN         PD         FF         FR         TKL           3         2         5         0 <td>TKL         AST         COMB         SK         / YDS         TFL         H         N         PD         FF         FR         TKL         AST           3         2         5         0</td> <td>TKL         AST         COMB         SK         / YDS         TFL QH         IN         PD         FF         FR         TKL         AST         FF           3         2         5         0&lt;</td> <td>TKL         AST         COMB         SK         / YDS         TFL QH         IN         PD         FF         FR         TKL         AST         FF         FR           3         2         5         0</td> <td>TKL         AST         COMB         SK         / YDS         TFL         PH         IN         PD         FF         FR         TKL         AST         FF         FR         BL           3         2         5         0&lt;</td> <td>TKL         AST         COMB         SK         / YDS         TFL QH         IN         PD         FF         TKL         AST         FF         FR         BL         TKL           3         2         5         0         <td< td=""><td>TKL         AST         COMB         SK         / YDS         TFL QH         IN         PD         FF         FR         TKL         AST         FF         FR         BL         TKL         AST           3         2         5         0</td><td>TKL         AST         COMB         SK         / YDS         TFL QH         IN         PD         FF         FR         TKL         AST         FF         FR         BL         TKL         AST         FF         R         BL</td></td<></td>	TKL         AST         COMB         SK         / YDS         TFL         H         N         PD         FF         FR         TKL         AST           3         2         5         0	TKL         AST         COMB         SK         / YDS         TFL QH         IN         PD         FF         FR         TKL         AST         FF           3         2         5         0<	TKL         AST         COMB         SK         / YDS         TFL QH         IN         PD         FF         FR         TKL         AST         FF         FR           3         2         5         0	TKL         AST         COMB         SK         / YDS         TFL         PH         IN         PD         FF         FR         TKL         AST         FF         FR         BL           3         2         5         0<	TKL         AST         COMB         SK         / YDS         TFL QH         IN         PD         FF         TKL         AST         FF         FR         BL         TKL           3         2         5         0 <td< td=""><td>TKL         AST         COMB         SK         / YDS         TFL QH         IN         PD         FF         FR         TKL         AST         FF         FR         BL         TKL         AST           3         2         5         0</td><td>TKL         AST         COMB         SK         / YDS         TFL QH         IN         PD         FF         FR         TKL         AST         FF         FR         BL         TKL         AST         FF         R         BL</td></td<>	TKL         AST         COMB         SK         / YDS         TFL QH         IN         PD         FF         FR         TKL         AST         FF         FR         BL         TKL         AST           3         2         5         0	TKL         AST         COMB         SK         / YDS         TFL QH         IN         PD         FF         FR         TKL         AST         FF         FR         BL         TKL         AST         FF         R         BL

Pay Papay       First Quarter       11/1/2020         MIN wins the coin toss and elects to defer. GB elects to Receive, and MIN elects to defend the south goal.       11/1/2020         Dialley kicks 65 yards from MIN 35 to end zone, Touchback.       11/1/2020         Green Bay Packers I Store       15:000 J.Williams left tackle to GB 29 for 4 yards (E.Kendricks, J.Johnson).       11/1/2020         2-6-GB 29       (14:24) A.Rodgers pass short right to R.Tonyan to GB 37 for 8 yards (J.Gladney).       P1         1-10-GB 25       (13:41) (Shotgun) J.Williams right tackle to GB 43 for 6 yards (E.Kendricks).       11/1/2020         2-6-GB 29       (14:24) A.Rodgers pass short left to CB 43 for 6 yards (E.Kendricks).       12/2         2-6-GB 29       (14:24) A.Rodgers pass short left to CB 43 for 6 yards (E.Kendricks).       11/1/2020         2-6-GB 29       (14:24) A.Rodgers pass short left to CB 43 for 6 yards (E.Kendricks).       11/1/2020         2-6-GB 29       (14:24) A.Rodgers pass short left to CB 43 for 6 yards (E.Kendricks).       11/1/2020         2-1-MIN 34       (13:00) (Shotgun) J.Williams right tackle to GB 43 for 6 yards (E.Kendricks).       11/1/2020         2-1-MIN 35       (11:14) (Shotgun) A.Rodgers pass short left to D.Adams pushed ob at MIN 33 for 5 yards (C.Dantzler).       11/1/2020         2-0-MIN 20       (10:51) (Shotgun) J.Williams left tackle to MIN 25 for 4 yards (E.Kendricks).       11/1/2020         3-2-MIN 25 </th
Min wins the coin toss and elects to defer. GB elects to Receive, and MIN elects to defen the south goal. Dialley kicks 65 yards from MIN 35 to end zone, Touchback. <b>Free Bay Packers at 15:00</b> <b>1</b> -10-GB 25 (15:00 J.Williams left tackle to GB 29 for 4 yards (E.Kendricks, J.Johnson). <b>1</b> -10-GB 25 (13:41) (Shotgun) J.Williams right tackle to GB 37 for 8 yards (J.Gladney). <b>1</b> -10-GB 37 (13:41) (Shotgun) J.Williams right tackle to GB 43 for 6 yards (E.Kendricks). <b>1</b> -4-GB 43 (13:00) (Shotgun) J.Williams right tackle to B43 for 6 yards (E.Kendricks). <b>1</b> -10-MIN 37 (12:22) J.Williams left end to MIN 38 for 9 yards (A.Harris). <b>1</b> -10-MIN 38 (11:41) (Shotgun) A.Rodgers pass short left to D.Adams pushed ob at MIN 33 for 5 yards (C.Dantzler). <b>1</b> -10-MIN 31 (11:16) (Shotgun) A.Rodgers pass short left to R.Tonyan to MIN 29 for 4 yards (E.Kendricks). <b>1</b> -10-MIN 32 (11:16) (Shotgun) J.Williams left end to MIN 25 for 4 yards (J.Holmes, H.Smith). <b>3</b> -2-MIN 29 (10:35) (Shotgun) J.Williams left tackle to MIN 25 for 4 yards (J.Holmes, H.Smith). <b>3</b> -2-MIN 29 (10:35) (Shotgun) J.Williams left tackle to MIN 24 for 1 yards (E.Kendricks). <b>4</b> -10-MIN 31 (11:16) (Shotgun) A.Rodgers pass short left to J.Williams to MIN 24 for 1 yards (E.Kendricks, J.Gladney). <b>4</b> -10-MIN 14 (8:28) (Shotgun) J.Williams up the middle to MIN 8 for 3 yards (E.Kendricks, J.Gladney). <b>4</b> -10-MIN 14 (8:28) (Shotgun) J.Williams up the middle to MIN 8 for 3 yards (E.Kendricks, J.Holmes). <b>4</b> -7-MIN 8 (7-45) J.Williams up the middle to MIN 8 for 3 yards (E.Kendricks, J.Holmes). <b>4</b> -7-MIN 8 (7-45) J.Williams up the middle to MIN 8 for 3 yards (J.Cladneijbo; E.Kendricks). <b>5</b> -7-MIN 8 (7-45) J.Williams up the middle to MIN 8 for 3 yards, T.CucHDOWN. <b>5</b> -7-MIN 8 (7-45) J.Williams up the middle to MIN 8 for 3 yards, T.CucHDOWN. <b>5</b> -7-MIN 9 (B <b>5</b> 3 to MIN 10. M.Boone to MIN 27 for 17 yards (H.Black).
I-10-GB 25       (15:00) J.Williams left tackle to GB 29 for 4 yards (E.Kendricks, J.Johnson).       P1         2-6-GB 29       (14:24) A.Rodgers pass short right to R.Tonyan to GB 37 for 8 yards (J.Gladney).       P1 <u>1-10-GB 37</u> (13:41) (Shotgun) J.Williams right tackle to GB 43 for 6 yards (E.Kendricks).       P1 <u>1-10-GB 37</u> (13:41) (Shotgun) J.Williams right tackle to GB 43 for 6 yards (E.Kendricks).       R2 <u>1-10-MIN 47</u> (12:22) J.Williams left end to MIN 38 for 9 yards (A.Harris).       R2 <u>1-10-MIN 47</u> (12:22) J.Williams left end to MIN 38 for 9 yards (A.Harris).       P3 <i>Penalty on MIN-LOdenigbo, Defensive Offside, declined.</i> P1 <u>1-10-MIN 33</u> (11:16) (Shotgun) A.Rodgers pass short left to D.Adams pushed ob at MIN 33 for 5 yards (C.Dantzler).       P3 <i>Penalty on MIN-LOdenigbo, Defensive Offside, declined.</i> P1       P1 <u>1-10-MIN 33</u> (11:16) (Shotgun) A.Rodgers pass short left to R.Tonyan to MIN 29 for 4 yards (E.Kendricks).       P4 <u>1-10-MIN 34</u> (9:09) A.Rodgers pass short right to J.Williams to MIN 24 for 1 yard (E.Kendricks, J.Gladney).       P4 <u>1-10-MIN 14</u> (9:09) A.Rodgers pass short right to J.Sternberger to MIN 11 for 13 yards (C.Dantzler).       P4 <u>1-10-MIN 14</u> (9:09) A.Rodgers pass short right to D.Adams for 5 yards, TOUCHDOWN.       P5 <u>2-7-MIN 8</u> <
1-10-GB 25       (15:00) J.Williams left tackle to GB 29 for 4 yards (E.Kendricks, J.Johnson).       P1         2-6-GB 29       (14:24) A.Rodgers pass short right to R.Tonyan to GB 37 for 8 yards (I.Gladney).       P1         1-10-GB 37       (13:41) (Shotgun) J.Williams right tackle to GB 43 for 6 yards (E.Kendricks).       R2         2-4-GB 43       (13:00) (Shotgun) J.Williams right tackle to MIN 47 for 10 yards (K.Boyd, H.Smith).       R2         1-10-MIN 47       (12:22) J.Williams left end to MIN 38 for 9 yards (A.Harris).       R2         2-1-MIN 38       (11:41) (Shotgun) A.Rodgers pass short left to D.Adams pushed ob at MIN 33 for 5 yards (C.Dantzler).       P3         Penalty on MIN-L/Odenigbo, Defensive Offside, declined.         1-10-MIN 33       (11:16) (Shotgun) A.Rodgers pass short left to R.Tonyan to MIN 29 for 4 yards (E.Kendricks).       P4         2-6-MIN 29       (10:35) (Shotgun) J.Williams left tackle to MIN 25 for 4 yards (I.Ednenes, H.Smith).       P4         3-2-MIN 25       (9:51) (Shotgun) A.Rodgers pass short right to J.Williams to MIN 24 for 1 yard (E.Kendricks, J.Gladney).       P4         1-10-MIN11       (8:28) (Shotgun) J.Williams up the middle to MIN 8 for 3 yards (I.Cdenrigbo; E.Kendricks, J.Holmes).       P4         2-7-MIN 8       (7:45) J.Williams up the middle to MIN 8 for 3 yards (I.Cdenrigbo; E.Kendricks, J.Holmes).       P4         1-10-MIN11       (8:28) (Shotgun) J.Williams up the middle to MIN 8 for 3 yards, TOUCHDO
2-6-GB 29       (14:24) A.Rodgers pass short right to R.Tonyan to GB 37 for 8 yards (I.Gladney).       P1         1-10-GE 37       (13:41) (Shotgun) J.Williams right tackle to GB 43 for 6 yards (E.Kendricks).       R2         2-4-GB 43       (13:00) (Shotgun) J.Williams right tackle to MIN 47 for 10 yards (K.Boyd, H.Smith).       R2         1-10-MIN 47       (12:22) J.Williams left end to MIN 38 for 9 yards (A.Harris).       R2         2-1-MIN 38       (11:41) (Shotgun) A.Rodgers pass short left to D.Adams pushed ob at MIN 33 for 5 yards (C.Dantzler).       P3         Penalty on MIN-LOdenigbo, Defensive Offside, declined.       P1       P1         1-10-MIN 33       (11:16) (Shotgun) A.Rodgers pass short left to R.Tonyan to MIN 29 for 4 yards (E.Kendricks).       P3         2-6-MIN 29       (10:35) (Shotgun) J.Williams left tackle to MIN 25 for 4 yards (J.Holmes, H.Smith).       P4         1-10-MIN 13       (11:16) (Shotgun) A.Rodgers pass short right to J.Williams to MIN 24 for 1 yards (E.Kendricks, J.Gladney).       P4         1-10-MIN 11       (8:28) (Shotgun) J.Williams up the middle to MIN 8 for 3 yards (I.Colantzler).       P4         1-10-MIN 11       (8:28) (Shotgun) J.Williams up the middle to MIN 8 for 3 yards, I.Odenigbo; E.Kendricks, J.Holmes).       P4         1-10-MIN 11       (8:28) (Shotgun) J.Williams up the middle to MIN 8 for 3 yards, I.Odenigbo; E.Kendricks, J.Holmes).       P5         2-7-MIN 8       (7:45) J.Williams up the middle to
1-10-GE 37       (13:41) (Shotgun) J.Williams right tackle to GB 43 for 6 yards (E.Kendricks).       R2         2-4-GB 43       (13:00) (Shotgun) J.Williams right tackle to MIN 47 for 10 yards (K.Boyd, H.Smith).       R2         1-10-MIN 47       (12:22) J.Williams left end to MIN 38 for 9 yards (A.Harris).       P3         2-1-MIN 38       (11:41) (Shotgun) A.Rodgers pass short left to D.Adams pushed ob at MIN 33 for 5 yards (C.Dantzler).       P3         Penalty on MIN-LOdenigbo, Defensive Offside, declined.       P1       P1         1-10-MIN 33       (11:16) (Shotgun) A.Rodgers pass short left to R.Tonyan to MIN 29 for 4 yards (E.Kendricks).       P4         2-6-MIN 29       (10:35) (Shotgun) J.Williams left tackle to MIN 25 for 4 yards (J.Holmes, H.Smith).       P4         3-2-MIN 25       (9:51) (Shotgun) A.Rodgers pass short right to J.Williams to MIN 24 for 1 yard (E.Kendricks, J.Gladney).       P4         4-1-MIN 24       (9:09) A.Rodgers pass short middle to J.Sternberger to MIN 11 for 13 yards (C.Dantzler).       P4         1-10-MIN 11       (8:28) (Shotgun) J.Williams up the middle to MIN 8 for 3 yards (E.Kendricks).       P4         1-10-MIN 14       (7:45) J.Williams up the middle to MIN 8 for 3 yards, TOUCHDOWN.       P5         A-7-MIN 8       (7:45) (Shotgun) A.Rodgers pass short right to D.Adams for 5 yards, TOUCHDOWN.       P5         MCrosby extra point is GOOD, Center-H.Bradley, Holder-J.Scott.       MIN 0 GB 7, 13 plays, 75 yards, 7:
2-4-GB 43       (13:00) (Shotgun) J.Williams right tackle to MIN 47 for 10 yards (K.Boyd, H.Smith).       R2         1-10-MIN 47       (12:22) J.Williams left end to MIN 38 for 9 yards (A.Harris).       R3         2-1-MIN 38       (11:41) (Shotgun) A.Rodgers pass short left to D.Adams pushed ob at MIN 33 for 5 yards (C.Dantzler).       P3         Penalty on MIN-LOdenigbo, Defensive Offside, declined.       P10-MIN 33       (11:16) (Shotgun) A.Rodgers pass short left to R.Tonyan to MIN 29 for 4 yards (E.Kendricks).       P3         2-6-MIN 29       (10:35) (Shotgun) J.Williams left tackle to MIN 25 for 4 yards (J.Holmes, H.Smith).       P4         3-2-MIN 25       (9:51) (Shotgun) A.Rodgers pass short right to J.Williams to MIN 24 for 1 yard (E.Kendricks, J.Gladney).       P4         4-1-MIN 24       (9:09) A.Rodgers pass short midle to J.Sternberger to MIN 11 for 13 yards (C.Dantzler).       P4 <u>1-10-MIN 11</u> (8:28) (Shotgun) J.Williams up the middle to MIN 8 for 3 yards (E.Kendricks, J.Holmes).       P4 <u>1-10-MIN 11</u> (8:28) (Shotgun) J.Williams up the middle to MIN 8 for 3 yards, TOUCHDOWN.       P5         A-4-MIN 5       (7:45) J.Williams up the middle to MIN 8 for 5 yards, TOUCHDOWN.       P5         M.Crosby extra point is GOOD, Center-H.Bradley, Holder-J.Scott.       P5         MLY 0 GB 7, 13 plays, 75 yards, 7:59 drive, 7:59 elapsed       J.Scott kicks 55 yards from GB 35 to MIN 10. M.Boone to MIN 27 for 17 yards (H.Black).
1-10-MIN 47       (12:22) J.Williams left end to MIN 38 for 9 yards (A.Harris).       P3         2-1-MIN 38       (11:41) (Shotgun) A.Rodgers pass short left to D.Adams pushed ob at MIN 33 for 5 yards (C.Dantzler).       P3         Penalty on MIN-LOdenigbo, Defensive Offside, declined.       P1         1-10-MIN 33       (11:16) (Shotgun) A.Rodgers pass short left to R.Tonyan to MIN 29 for 4 yards (E.Kendricks).       P3         2-6-MIN 29       (10:35) (Shotgun) J.Williams left tackle to MIN 25 for 4 yards (J.Holmes, H.Smith).       P4         3-2-MIN 25       (9:51) (Shotgun) A.Rodgers pass short right to J.Williams to MIN 24 for 1 yard (E.Kendricks, J.Gladney).       P4         1-10-MIN 11       (8:28) (Shotgun) J.Williams up the middle to J.Sternberger to MIN 11 for 13 yards (C.Dantzler).       P4         1-10-MIN 11       (8:28) (Shotgun) J.Williams up the middle to MIN 8 for 3 yards (E.Kendricks, J.Holmes).       P4         1-10-MIN 11       (8:28) (Shotgun) A.Rodgers pass short right to D.Adams for 5 yards, TOUCHDOWN.       P5         3-4-MIN 5       (7:45) J.Williams up the middle to MIN 8 for 5 yards, 7:59 drive, 7:59 elapsed       P5         ML o GB 7, 13 plays, 75 yards, 7:59 drive, 7:59 elapsed       J.Scott kicks 55 yards from GB 35 to MIN 10. M.Boone to MIN 27 for 17 yards (H.Black).       P5
2-1-MIN 38       (11:41) (Shotgun) A.Rodgers pass short left to D.Adams pushed ob at MIN 33 for 5 yards (C.Dantzler). Penalty on MIN-LOdenigbo, Defensive Offside, declined.       P3         1-10-MIN 33       (11:16) (Shotgun) A.Rodgers pass short left to R.Tonyan to MIN 29 for 4 yards (E.Kendricks).       P3         2-6-MIN 29       (10:35) (Shotgun) J.Williams left tackle to MIN 25 for 4 yards (J.Holmes, H.Smith).       P4         3-2-MIN 25       (9:51) (Shotgun) A.Rodgers pass short right to J.Williams to MIN 24 for 1 yard (E.Kendricks, J.Gladney).       P4         4-1-MIN 24       (9:09) A.Rodgers pass short middle to J.Sternberger to MIN 11 for 13 yards (C.Dantzler).       P4         1-10-MIN 11       (8:28) (Shotgun) J.Williams up the middle to MIN 8 for 3 yards (E.Kendricks, J.Holmes).       P4         2-7-MIN 8       (7:45) J.Williams up the middle to MIN 8 for 3 yards (I.Odenigbo; E.Kendricks).       P5         3-4-MIN 5       (7:65) (Shotgun) A.Rodgers pass short right to D.Adams for 5 yards, TOUCHDOWN.       P5         M.Crosby extra point is GOOD, Center-H.Bradley, Holder-J.Scott.       MIN 0 GB 7, 13 plays, 75 yards, 7:59 elapsed         J.Scott kicks 55 yards from GB 35 to MIN 10. M.Boone to MIN 27 for 17 yards (H.Black).
Penalty on MIN-LOdenigbo, Defensive Offside, declined.         1-10-MIN 33       (11:16) (Shotgun) A.Rodgers pass short left to R.Tonyan to MIN 29 for 4 yards (E.Kendricks).         2-6-MIN 29       (10:35) (Shotgun) J.Williams left tackle to MIN 25 for 4 yards (J.Holmes, H.Smith).         3-2-MIN 25       (9:51) (Shotgun) A.Rodgers pass short right to J.Williams to MIN 24 for 1 yard (E.Kendricks, J.Gladney).         4-1-MIN 24       (9:09) A.Rodgers pass short middle to J.Sternberger to MIN 11 for 13 yards (C.Dantzler).       P4         1-10-MIN 11       (8:28) (Shotgun) J.Williams up the middle to MIN 8 for 3 yards (E.Kendricks, J.Holmes).       P4         2-7-MIN 8       (7:45) J.Williams up the middle to MIN 5 for 3 yards (I.Odenigbo; E.Kendricks).       P5         3-4-MIN 5       (7:05) (Shotgun) A.Rodgers pass short right to D.Adams for 5 yards, TOUCHDOWN.       P5         M.Crosby extra point is GOOD, Center-H.Bradley, Holder-J.Scott.       P5         J.Scott kicks 55 yards from GB 35 to MIN 10. M.Boone to MIN 27 for 17 yards (H.Black).       P5
1-10-MIN 33       (11:16) (Shotgun) A.Rodgers pass short left to R.Tonyan to MIN 29 for 4 yards (E.Kendricks).         2-6-MIN 29       (10:35) (Shotgun) J.Williams left tackle to MIN 25 for 4 yards (J.Holmes, H.Smith).         3-2-MIN 25       (9:51) (Shotgun) A.Rodgers pass short right to J.Williams to MIN 24 for 1 yard (E.Kendricks, J.Gladney).         4-1-MIN 24       (9:09) A.Rodgers pass short middle to J.Sternberger to MIN 11 for 13 yards (C.Dantzler).       P4         1-10-MIN 11       (8:28) (Shotgun) J.Williams up the middle to MIN 8 for 3 yards (E.Kendricks, J.Holmes).       P4         2-7-MIN 8       (7:45) J.Williams up the middle to MIN 5 for 3 yards (I.Odenigbo; E.Kendricks).       P5         3-4-MIN 5       (7:05) (Shotgun) A.Rodgers pass short right to D.Adams for 5 yards, TOUCHDOWN.       P5         M.Crosby extra point is GOOD, Center-H.Bradley, Holder-J.Scott.       P5         J.Scott kicks 55 yards from GB 35 to MIN 10. M.Boone to MIN 27 for 17 yards (H.Black).       P5
2-6-MIN 29       (10:35) (Shotgun) J.Williams left tackle to MIN 25 for 4 yards (J.Holmes, H.Smith).         3-2-MIN 25       (9:51) (Shotgun) A.Rodgers pass short right to J.Williams to MIN 24 for 1 yard (E.Kendricks, J.Gladney).         4-1-MIN 24       (9:09) A.Rodgers pass short middle to J.Sternberger to MIN 11 for 13 yards (C.Dantzler).       P4         1-10-MIN 11       (8:28) (Shotgun) J.Williams up the middle to MIN 8 for 3 yards (E.Kendricks, J.Holmes).       P4         2-7-MIN 8       (7:45) J.Williams up the middle to MIN 5 for 3 yards (I.Odenigbo; E.Kendricks).       P5         3-4-MIN 5       (7:05) (Shotgun) A.Rodgers pass short right to D.Adams for 5 yards, TOUCHDOWN.       P5         M.Crosby extra point is GOOD, Center-H.Bradley, Holder-J.Scott.       P5         J.Scott kicks 55 yards from GB 35 to MIN 10. M.Boone to MIN 27 for 17 yards (H.Black).       P5
3-2-MIN 25       (9:51) (Shotgun) A.Rodgers pass short right to J.Williams to MIN 24 for 1 yard (E.Kendricks, J.Gladney).       P4         4-1-MIN 24       (9:09) A.Rodgers pass short middle to J.Sternberger to MIN 11 for 13 yards (C.Dantzler).       P4         1-10-MIN 11       (8:28) (Shotgun) J.Williams up the middle to MIN 8 for 3 yards (E.Kendricks, J.Holmes).       P4         2-7-MIN 8       (7:45) J.Williams up the middle to MIN 5 for 3 yards (I.Odenigbo; E.Kendricks).       P5         3-4-MIN 5       (7:05) (Shotgun) A.Rodgers pass short right to D.Adams for 5 yards, TOUCHDOWN.       P5         M.Crosby extra point is GOOD, Center-H.Bradley, Holder-J.Scott.       MIN 0 GB 7, 13 plays, 75 yards, 7:59 elapsed         J.Scott kicks 55 yards from GB 35 to MIN 10. M.Boone to MIN 27 for 17 yards (H.Black).       P3
4-1-MIN 24       (9:09) A.Rodgers pass short middle to J.Sternberger to MIN 11 for 13 yards (C.Dantzler).       P4         1-10-MIN 11       (8:28) (Shotgun) J.Williams up the middle to MIN 8 for 3 yards (E.Kendricks, J.Holmes).       P4         2-7-MIN 8       (7:45) J.Williams up the middle to MIN 5 for 3 yards (L.Odenigbo; E.Kendricks).       P5         3-4-MIN 5       (7:05) (Shotgun) A.Rodgers pass short right to D.Adams for 5 yards, TOUCHDOWN.       P5         M.Crosby extra point is GOOD, Center-H.Bradley, Holder-J.Scott.       MIN 0 GB 7, 13 plays, 75 yards, 7:59 elapsed         J.Scott kicks 55 yards from GB 35 to MIN 10. M.Boone to MIN 27 for 17 yards (H.Black).       P5
1-10-MIN 11       (8:28) (Shorgun) J.Williams up the middle to MIN 8 for 3 yards (E.Kendricks, J.Holmes).         2-7-MIN 8       (7:45) J.Williams up the middle to MIN 5 for 3 yards (I.Odenigbo; E.Kendricks).         3-4-MIN 5       (7:05) (Shorgun) A.Rodgers pass short right to D.Adams for 5 yards, TOUCHDOWN. M.Crosby extra point is GOOD, Center-H.Bradley, Holder-J.Scott.       P5         MIN 0 GB 7, 13 plays, 75 yards, 7:59 drive, 7:59 elapsed         J.Scott kicks 55 yards from GB 35 to MIN 10. M.Boone to MIN 27 for 17 yards (H.Black).
2-7-MIN 8       (7:45) J.Williams up the middle to MIN 5 for 3 yards (I.Odenigbo; E.Kendricks).         3-4-MIN 5       (7:05) (Shotgun) A.Rodgers pass short right to D.Adams for 5 yards, TOUCHDOWN. M.Crosby extra point is GOOD, Center-H.Bradley, Holder-J.Scott.       P5         J.Scott kicks 55 yards from GB 35 to MIN 10. M.Boone to MIN 27 for 17 yards (H.Black).
3-4-MIN 5       (7:05) (Shotgun) A.Rodgers pass short right to D.Adams for 5 yards, TOUCHDOWN.       P5         M.Crosby extra point is GOOD, Center-H.Bradley, Holder-J.Scott.       MIN 0 GB 7, 13 plays, 75 yards, 7:59 drive, 7:59 elapsed         J.Scott kicks 55 yards from GB 35 to MIN 10. M.Boone to MIN 27 for 17 yards (H.Black).       P5
M.Crosby extra point is GOOD, Center-H.Bradley, Holder-J.Scott. MIN 0 GB 7, 13 plays, 75 yards, 7:59 drive, 7:59 elapsed J.Scott kicks 55 yards from GB 35 to MIN 10. M.Boone to MIN 27 for 17 yards (H.Black).
MIN 0 GB 7, 13 plays, 75 yards, 7:59 drive, 7:59 elapsed J.Scott kicks 55 yards from GB 35 to MIN 10. M.Boone to MIN 27 for 17 yards (H.Black).
J.Scott kicks 55 yards from GB 35 to MIN 10. M.Boone to MIN 27 for 17 yards (H.Black).
· · · · ·
Minnesota Vikings at 7:01, (1st play from scrimmage 6:54)
1-10-MIN 27 (6:54) D.Cook left tackle to MIN 29 for 2 yards (Z.Smith).
2-8-MIN 29 (6:12) D.Cook right guard to MIN 41 for 12 yards (J.Jackson, K.Martin). R1
1-10-MIN 41 (5:35) D.Cook right tackle to MIN 41 for no gain (K.Clark).
2-10-MIN 41 (4:57) K.Cousins pass short middle to A.Thielen to 50 for 9 yards (J.Jackson).
3-1-50 (4:17) (Shotgun) D.Cook right tackle to GB 48 for 2 yards (T.Lancaster). R2
1-10-GB 48 (3:38) K.Cousins pass short left to K.Rudolph pushed ob at GB 36 for 12 yards (J.Jackson). P3
1-10-GB 36 (3:05) K.Cousins pass incomplete short left to A.Thielen.
2-10-GB 36 (2:58) (Shotgun) D.Cook right tackle to GB 29 for 7 yards (D.Savage).
3-3-GB 29 (1:49) (Shotgun) PENALTY on MIN, Delay of Game, 5 yards, enforced at GB 29 - No Play.
3-8-GB 34 (1:33) (Shotgun) K.Cousins pass short right to D.Cook to GB 21 for 13 yards (A.Amos). P4
1-10-GB 21 (:52) D.Cook up the middle for 21 yards, TOUCHDOWN. R5
D.Bailey extra point is GOOD, Center-A.Cutting, Holder-B.Colquitt.
MIN 7 GB 7, 10 plays, 73 yards, 6:14 drive, 14:13 elapsed

D.Bailey kicks 64 yards from MIN 35 to GB 1. D.Shepherd to GB 28 for 27 yards (J.Metellus).

#### Green Bay Packers at 0:47, (1st play from scrimmage 0:41)

1-10-GB 28 (:41) A.Dillon left tackle to GB 35 for 7 yards (T.Dye). MIN-C.Dantzler was injured during the play.

END OF QUARTER		Time	F	irst D	owns		Effici	encies
	Score	Poss	R	Р	х	Т	3 Down	4 Down
Minnesota Vikings	7	6:14	3	2	0	5	2/2	0/0
Green Bay Packers	7	8:46	1	4	0	5	1/2	1/1

Play By Play	Second Quarter	11/1/2020
Green Bay Packers	continued.	
2-3-GB 35	(15:00) A.Dillon left tackle to GB 37 for 2 yards (E.Kendricks).	
3-1-GB 37	(14:18) (Shotgun) A.Dillon right guard to GB 40 for 3 yards (S.Stephen, E.Kendricks).	R6
1-10-GB 40	(13:40) (Shotgun) A.Rodgers pass incomplete short right to A.Dillon.	
	PENALTY on GB-R.Tonyan, Offensive Holding, 10 yards, enforced at GB 40 - No Play.	
1-20-GB 30	(13:33) (Shotgun) A.Dillon left guard to GB 38 for 8 yards (E.Kendricks).	
2-12-GB 38	(12:55) (Shotgun) A.Rodgers pass short left to A.Dillon pushed ob at MIN 46 for 16 yards (H.Smith; E.Wilson).	P7
1-10-MIN 46	(12:19) (Shotgun) A.Dillon left guard to MIN 45 for 1 yard (J.Holmes; E.Wilson).	
2-9-MIN 45	(11:37) A.Rodgers pass short middle to D.Adams to MIN 31 for 14 yards (H.Smith).	P8
1-10-MIN 31	(10:56) J.Williams left guard to MIN 29 for 2 yards (H.Mata'afa).	
2-8-MIN 29	(10:18) A.Rodgers pass short left to D.Shepherd pushed ob at MIN 23 for 6 yards (H.Smith).	
3-2-MIN 23	(9:40) (Shotgun) J.Williams left guard to MIN 17 for 6 yards (H.Mata'afa).	R9
1-10-MIN 17	(9:00) (Shotgun) A.Rodgers pass incomplete deep right to D.Adams.	
2-10-MIN 17	(8:56) M.Valdes-Scantling left end pushed ob at MIN 13 for 4 yards (H.Smith).	
3-6-MIN 13	(8:19) (Shotgun) A.Rodgers pass short right to J.Williams pushed ob at MIN 8 for 5 yards (E.Kendricks, A.Harris).	
4-1-MIN 8	(7:38) (Shotgun) J.Williams up the middle to MIN 7 for 1 yard (I.Odenigbo; E.Kendricks).	R10
<u>1-7-MIN 7</u>	(7:01) A.Rodgers pass incomplete short right to M.Valdes-Scantling.	
	PENALTY on MIN-J.Gladney, Defensive Pass Interference, 6 yards, enforced at MIN 7 - No Play.	X11
<u>1-1-MIN 1</u>	(6:57) PENALTY on MIN, Defensive Too Many Men on Field, 0 yards, enforced at MIN 1 - No Play.	
1-1-MIN 1	(6:57) (Shotgun) A.Rodgers pass short left to D.Adams for 1 yard, TOUCHDOWN.	P12
	M.Crosby extra point is GOOD, Center-H.Bradley, Holder-J.Scott.	
	MIN 7 GB 14, 15 plays, 72 yards, 2 penalties, 8:54 drive, 8:07 elapsed	
J.Scott kicks 59 yar	ds from GB 35 to MIN 6. K.Osborn ran ob at MIN 33 for 27 yards (E.St. Brown).	
Minnesota Vikings	s at 6:53, (1st play from scrimmage 6:43)	
1-10-MIN 33	(6:43) D.Cook left tackle to MIN 36 for 3 yards (P.Smith).	
2-7-MIN 36	(6:00) PENALTY on MIN-B.O'Neill, False Start, 5 yards, enforced at MIN 36 - No Play.	
2-12-MIN 31	(5:47) PENALTY on GB-Z.Smith, Encroachment, 5 yards, enforced at MIN 31 - No Play.	
2-7-MIN 36	(5:28) K.Cousins pass short right to I.Smith to GB 48 for 16 yards (J.Alexander).	P6
1-10-GB 48	(4:40) (Shotgun) K.Cousins pass short middle to J.Jefferson to GB 41 for 7 yards (A.Amos).	
2-3-GB 41	(4:04) D.Cook left guard to GB 37 for 4 yards (K.Martin; K.Barnes).	R7
	PENALTY on GB-T.Lancaster, Defensive Holding, 5 yards, enforced at GB 37.	X8
1-10-GB 32	(3:36) K.Cousins sacked at GB 41 for -9 yards (D.Lowry).	
	Timeout #1 by GB at 02:56.	
2-19-GB 41	(2:56) (Shotgun) K.Cousins pass short left to J.Jefferson to GB 29 for 12 yards (J.Alexander).	
3-7-GB 29	(2:17) (Shotgun) K.Cousins pass short left to A.Thielen to GB 23 for 6 yards (J.Alexander).	
Two-Minute Warni		
4-1-GB 23	(2:00) R.Hill reported in as eligible. D.Cook left guard to GB 20 for 3 yards (A.Amos).	R9
	Timeout #2 by GB at 01:56.	
1-10-GB 20	(1:56) D.Cook left tackle to GB 11 for 9 yards (A.Amos; J.Jackson).	
2-1-GB 11	(1:22) D.Cook left guard to GB 4 for 7 yards (D.Savage; A.Amos).	R10
-	Timeout #3 by GB at 01:16.	
1-4-GB 4	(1:16) D.Cook right guard to GB 1 for 3 yards (T.Lancaster, Z.Smith).	
2-1-GB 1	(:34) D.Cook right guard for 1 yard, TOUCHDOWN.	R11
	····· 6	
	D.Bailey extra point is GOOD, Center-A.Cutting, Holder-B.Colquitt.	

Green Bay Packers at 0:31, (1st play from scrimmage 0:25)

1-10-GB 29 (:25) (Shotgun) J.Williams right guard to GB 37 for 8 yards (E.Wilson).

	Minnesota Vikings vs Green Bay Packers at Lambeau									
END OF QUARTER		Time	First Downs				Efficiencies			
	Score	Poss	R	Р	х	т	3 Down	4 Down		
Minnesota Vikings	14	6:22	4	1	1	6	0/1	1/1		
Green Bay Packers	14	8:38	3	3	1	7	2/3	1/1		

Minnesota Vikings vs Green Bay Packers at Lambeau Field									
Play By Play	Third Quarter	11/1/2020							
	ve, and GB elects to defend the North goal.	11/1/2020							
	s from GB 35 to MIN 2. K.Osborn to MIN 15 for 13 yards (T.Summers).								
Minnesota Vikings	at 15:00, (1st play from scrimmage 14:54)								
1-10-MIN 15	(14:54) D.Cook right guard pushed ob at GB 48 for 37 yards (J.Jackson).	R12							
1-10-GB 48	(14:24) A.Mattison up the middle to GB 46 for 2 yards (K.Clark).								
2-8-GB 46	(13:49) K.Cousins pass incomplete short left to J.Jefferson.								
3-8-GB 46	(13:46) (Shotgun) K.Cousins pass short middle to C.Beebe pushed ob at GB 30 for 16 yards (C.Sullivan).	P13							
1-10-GB 30	(13:14) D.Cook right guard to GB 26 for 4 yards (J.Alexander).								
2-6-GB 26	(12:34) K.Cousins pass incomplete short right to D.Cook.								
3-6-GB 26	(12:30) (Shotgun) K.Cousins pass incomplete deep right to J.Jefferson.								
	PENALTY on GB-J.Alexander, Defensive Pass Interference, 20 yards, enforced at GB 26 - No Play.	X14							
1-6-GB 6	(12:25) C.Ham up the middle to GB 4 for 2 yards (T.Lancaster; Z.Smith).								
2-4-GB 4	(11:49) PENALTY on MIN-D.Dozier, False Start, 5 yards, enforced at GB 4 - No Play.								
2-9-GB 9	(11:28) (Shotgun) D.Cook right end pushed ob at GB 6 for 3 yards (A.Amos).								
3-6-GB 6	(10:50) (Shotgun) K.Cousins pass incomplete short middle to A.Thielen.								
	PENALTY on GB-J.Jackson, Defensive Pass Interference, 5 yards, enforced at GB 6 - No Play.	X15							
1-1-GB 1	(10:45) D.Cook right guard to GB 1 for no gain (A.Amos).								
2-1-GB 1	(10:05) D.Cook up the middle for 1 yard, TOUCHDOWN.	R16							
	D.Bailey extra point is GOOD, Center-A.Cutting, Holder-B.Colquitt.								
	MIN 21 GB 14, 10 plays, 85 yards, 2 penalties, 5:00 drive, 5:00 elapsed								
D.Bailey kicks 65 ya	rds from MIN 35 to end zone, Touchback.								
Green Bay Packers	at 10:00								
1-10-GB 25	(10:00) (Shotgun) J.Williams right tackle to GB 28 for 3 yards (J.Johnson, J.Gladney).								
2-7-GB 28	(9:21) A.Rodgers scrambles left end ran ob at GB 36 for 8 yards (T.Dye).								
	PENALTY on GB-M.Lewis, Offensive Holding, 10 yards, enforced at GB 28 - No Play.								
2-17-GB 18	(9:04) (Shotgun) A.Rodgers pass deep right to R.Tonyan to MIN 37 for 45 yards (A.Harris).	P13							
1-10-MIN 37	(8:17) (Shotgun) A.Rodgers pass incomplete short middle to T.Ervin.								
2-10-MIN 37	(8:15) (Shotgun) A.Rodgers pass incomplete short left to T.Ervin.								
3-10-MIN 37	(8:12) (Shotgun) A.Rodgers pass incomplete short middle to E.St. Brown.								
4-10-MIN 37	(8:07) (Shotgun) A.Rodgers pass incomplete deep right to E.St. Brown (H.Smith).								
Minnesota Vikings	at 7:58								
1-10-MIN 37	(7:58) K.Cousins pass short right to A.Thielen to MIN 49 for 12 yards (K.Barnes; D.Savage).	P17							
1-10-MIN 49	(7:27) D.Cook right guard to MIN 49 for no gain (K.Martin).								
2-10-MIN 49	(6:42) D.Cook right tackle to 50 for 1 yard (K.Barnes).								
3-9-50	(6:05) (Shotgun) K.Cousins pass short left to D.Cook for 50 yards, TOUCHDOWN.	P18							
	D.Bailey extra point is GOOD, Center-A.Cutting, Holder-B.Colquitt.								
	MIN 28 GB 14, 4 plays, 63 yards, 2:06 drive, 9:08 elapsed								
D.Bailey kicks 65 ya	rds from MIN 35 to end zone, Touchback.								
Green Bay Packers	at 5:52								
1-10-GB 25	(5:52) A.Rodgers pass incomplete short right to R.Tonyan.								
2-10-GB 25	(5:48) J.Williams right end pushed ob at GB 30 for 5 yards (A.Harris).								
3-5-GB 30	(5:10) (Shotgun) A.Rodgers pass deep left to M.Valdes-Scantling to GB 49 for 19 yards (J.Gladney).	P14							
1-10-GB 49	(4:26) (Shotgun) J.Williams right end to 50 for 1 yard (J.Johnson).								
2-9-50	(3:49) (Shotgun) A.Rodgers pass incomplete deep right to J.Sternberger.								
3-9-50	(3:43) (Shotgun) A.Rodgers pass short left to D.Adams to MIN 44 for 6 yards (A.Harris, J.Holmes).								
4-3-MIN 44	(2:54) (Shotgun) A.Rodgers pass short middle to E.St. Brown to MIN 32 for 12 yards (M.Fields). MIN-M.Fields was injured during the play.	P15							
1-10-MIN 32	(2:20) (Shotgun) A.Dillon left guard to MIN 29 for 3 yards (A.Harris; D.Wonnum).								
	PENALTY on GB-E.Jenkins, Offensive Holding, 10 yards, enforced at MIN 32 - No Play.								
1-20-MIN 42	(1:54) A.Rodgers pass short right to A.Dillon to MIN 34 for 8 yards (H.Hand).								

PENALTY on GB-M.Lewis, Offensive Holding, 10 yards, enforced at MIN 42 - No Play.

#### Minnesota Vikings vs Green Bay Packers at Lambeau Field

1-30-GB 48	(1:28) (Shotgun) A.Rodgers pass incomplete deep middle to D.Adams.
2-30-GB 48	(1:22) (Shotgun) A.Rodgers scrambles right end to 50 for 2 yards (J.Gladney).

3-28-50 (:31) (Shotgun) A.Rodgers pass short left to J.Sternberger to MIN 44 for 6 yards (E.Wilson).

END OF QUARTER		Time	F	irst D	owns		Efficiencies		
	Score	Poss	R	Р	х	Т	3 Down	4 Down	
Minnesota Vikings	28	7:06	2	3	2	7	2/2	0/0	
Green Bay Packers	14	7:54	0	3	0	3	1/4	1/2	

Minnesota Vikings vs Green Bay Packers at Lambeau Field

	Minnesota Vikings vs Green Bay Packers at Lambeau Field	
Play By Play	Fourth Quarter	11/1/2020
Green Bay Packers	continued.	
4-22-MIN 44	(15:00) J.Scott punts 38 yards to MIN 6, Center-H.Bradley, out of bounds.	
Minnesota Vikings	at 14:49	
1-10-MIN 6	(14:49) D.Cook right guard to MIN 9 for 3 yards (D.Lowry).	
2-7-MIN 9	(14:11) D.Cook left guard to MIN 26 for 17 yards (P.Smith).	R19
1-10-MIN 26	(13:28) A.Mattison right tackle to MIN 29 for 3 yards (K.Clark).	
2-7-MIN 29	(12:47) (Shotgun) A.Mattison left tackle to MIN 32 for 3 yards (K.Barnes; Z.Smith).	
3-4-MIN 32	(12:04) K.Cousins pass short middle to I.Smith to MIN 37 for 5 yards (H.Black).	
	PENALTY on MIN-I.Smith, Offensive Pass Interference, 10 yards, enforced at MIN 32 - No Play.	
3-14-MIN 22	(11:38) (Shotgun) K.Cousins pass short right to J.Jefferson to MIN 29 for 7 yards (J.Alexander).	
	Penalty on MIN-I.Smith, Offensive Holding, declined.	
4-7-MIN 29	(11:16) B.Colquitt punts 35 yards to GB 36, Center-A.Cutting, downed by MIN-H.Nickerson.	
Green Bay Packers	s at 11:06	
1-10-GB 36	(11:06) J.Williams right tackle to GB 45 for 9 yards (E.Kendricks; I.Odenigbo).	
2-1-GB 45	(10:25) (Shotgun) A.Rodgers pass short left to T.Ervin pushed ob at MIN 48 for 7 yards (K.Boyd).	P16
1-10-MIN 48	(9:54) (Shotgun) A.Rodgers pass short right to D.Adams to MIN 33 for 15 yards (H.Hand).	P17
1-10-MIN 33	(9:09) A.Rodgers pass incomplete short middle.	
2-10-MIN 33	(9:06) (Shotgun) J.Williams left tackle to MIN 32 for 1 yard (A.Watts; I.Odenigbo).	
3-9-MIN 32	(8:25) (Shotgun) A.Rodgers pass incomplete deep left to D.Adams.	
4-9-MIN 32	(8:21) (Shotgun) A.Rodgers pass incomplete deep right to R.Tonyan (A.Harris).	
Minnesota Vikings	at 8:15	
1-10-MIN 32	(8:15) D.Cook right tackle to MIN 34 for 2 yards (T.Lancaster).	
2-8-MIN 34	(7:31) D.Cook left end to MIN 41 for 7 yards (D.Savage).	
	Timeout #1 by MIN at 06:42.	
3-1-MIN 41	(6:42) R.Hill reported in as eligible. D.Cook left guard to MIN 39 for -2 yards (A.Amos).	
4-3-MIN 39	(5:56) B.Colquitt punts 35 yards to GB 26, Center-A.Cutting, downed by MIN-H.Hand.	
Green Bay Packers	s at 5:47	
1-10-GB 26	(5:47) (Shotgun) A.Rodgers pass short right to R.Tonyan to GB 31 for 5 yards (H.Hand).	
2-5-GB 31	(5:31) (No Huddle, Shotgun) A.Rodgers scrambles right end ran ob at GB 38 for 7 yards (S.Stephen).	R18
1-10-GB 38	(4:55) (Shotgun) A.Rodgers pass short right to J.Williams to GB 43 for 5 yards (J.Johnson).	
2-5-GB 43	(4:24) (No Huddle, Shotgun) A.Rodgers pass short middle to J.Williams to GB 45 for 2 yards (H.Smith).	
3-3-GB 45	(3:53) (No Huddle) A.Rodgers sacked at GB 36 for -9 yards (I.Odenigbo). FUMBLES (I.Odenigbo) [I.Odenigbo], recovered by GB-R.Wagner	at
	GB 35. PENALTY on MIN, Defensive Too Many Men on Field, 5 yards, enforced at GB 45 - No Play.	X19
	Minnesota challenged the too many players on field ruling, and the play was Upheld. (Timeout #2.)	AI
<u>1-10-50</u>	(3:42) (Shotgun) A.Rodgers pass incomplete short right to D.Adams.	
2-10-50	(3:36) (Shotgun) A.Rodgers pass incomplete short middle to D.Adams [D.Wonnum].	
3-10-50	(3:29) (Shotgun) A.Rodgers pass deep middle to M.Taylor to MIN 24 for 26 yards (A.Harris). MIN-K.Boyd was injured during the play.	P20
<u>1-10-MIN 24</u>	(3:00) (Shotgun) A.Rodgers pass short left to J.Williams pushed ob at MIN 21 for 3 yards (J.Gladney).	120
<u>1-10-MIR(24</u>	PENALTY on GB-E.Jenkins, Offensive Holding, 10 yards, enforced at MIN 24 - No Play.	
1-20-MIN 34	(2:53) (Shotgun) A.Rodgers pass deep right to J.Sternberger pushed ob at MIN 7 for 27 yards (H.Smith).	P21
1-7-MIN 7	(2:47) (Shotgun) A.Rodgers pass short left to D.Adams for 7 yards, TOUCHDOWN.	P22
<u>. , /</u>	Penalty on MIN-J.Metellus, Defensive Holding, declined.	1 22
	TWO-POINT CONVERSION ATTEMPT. J.Williams rushes up the middle. ATTEMPT FAILS.	
	The Replay Official reviewed the short of the goal line ruling, and the play was REVERSED.	
	TWO-POINT CONVERSION ATTEMPT. J.Williams rushes up the middle. ATTEMPT SUCCEEDS. MIN 28 GB 22, 9 plays, 74 yards, 1 penalty, 3:05 drive, 12:18 elapsed	
J.Scott kicks 52 var	is from GB 35 to MIN 13. A.Abdullah to MIN 22 for 9 yards (J.Burgess).	I
	at 2:42, (1st play from scrimmage 2:39)	
1-10-MIN 22	(2:30) D Cook left guard to MIN 28 for 6 yards (K Clark)	

1-10-MIN 22 (2:39) D.Cook left guard to MIN 28 for 6 yards (K.Clark).

Two-Minute Warning

2-4-MIN 28 (2:00) D.Cook left tackle to MIN 32 for 4 yards (Z.Smith).

R20

#### Minnesota Vikings vs Green Bay Packers at Lambeau Field

	Timeout #1 by GB at 01:55.									
1-10-MIN 32	(1:54) D.Cook left tackle to M	IIN 31 for	1 yard	s (Z.Sı	mith).					
	Timeout #2 by GB at 01:50.									
2-11-MIN 31	(1:50) D.Cook left guard to M	IN 33 for 2	2 yards	(P.Sm	iith).					
	Timeout #3 by GB at 01:44.									
3-9-MIN 33	(1:44) (Shotgun) D.Cook right end to MIN 38 for 5 yards (D.Lowry).									
	Timeout #3 by MIN at 00:57.									
4-4-MIN 38	(:57) B.Colquitt punts 43 yard	ls to GB 19	, Cente	r-A.C	utting	T.Er	vin to GB 28 f	or 9 yards (K	.Osborn).	
Green Bay Packers	at 0:47									
1-10-GB 28	(:47) (Shotgun) A.Rodgers pa	ss short lef	t to J.W	Villiam	is ran	ob at (	GB 35 for 7 ya	rds (J.Gladne	ey).	
2-3-GB 35	(:42) (Shotgun) A.Rodgers pa	ss short lef	t to J.W	Villiam	is ran	ob at (	GB 42 for 7 ya	urds (J.Gladne	ey).	P23
1-10-GB 42	(:37) (No Huddle, Shotgun) A	Rodgers p	ass sho	ort left	to R.T	Fonya	n to MIN 41 fo	or 17 yards (J	.Gladney).	P24
1-10-MIN 41	(:13) (No Huddle) A.Rodgers	spiked the	ball to	stop tł	ne clo	ck.				
2-10-MIN 41						D.Woi	num). FUMB	LES (D.Won	num) [D.Wonnum], RECOVERED by MIN-E.Wilson	
	at MIN 24. E.Wilson to MIN The Replay Official reviewed					v was	Upheld. The r	uling on the	field stands.	
END OF QUARTER		Time		rst Do		,		encies		
	Score	Poss	R	Р	х	т	3 Down	4 Down		
Minnesota Vikings	28	8:06	2	0	0	2	0/3	0/0		
Green Bay Packers	22	6:54	1	7	1	9	1/2	0/1		

## **Miscellaneous Statistics Report**

#### Minnesota Vikings vs Green Bay Packers 11/1/2020 at Lambeau Field

#### Ten Longest Plays for Minnesota Vikings

Yards	Qtr	Play Start	Play Description
50	3	3-9-50	(6:05) (Shotgun) K.Cousins pass short left to D.Cook for 50 yards, TOUCHDOWN.
37	3	1-10-MIN 15	(14:54) D.Cook right guard pushed ob at GB 48 for 37 yards (J.Jackson).
21	1	1-10-GB 21	(:52) D.Cook up the middle for 21 yards, TOUCHDOWN.
17	4	2-7-MIN 9	(14:11) D.Cook left guard to MIN 26 for 17 yards (P.Smith).
16	2	2-7-MIN 36	(5:28) K.Cousins pass short right to I.Smith to GB 48 for 16 yards (J.Alexander).
16	3	3-8-GB 46	(13:46) (Shotgun) K.Cousins pass short middle to C.Beebe pushed ob at GB 30 for 16 yards (C.Sullivan).
13	1	3-8-GB 34	(1:33) (Shotgun) K.Cousins pass short right to D.Cook to GB 21 for 13 yards (A.Amos).
12	1	2-8-MIN 29	(6:12) D.Cook right guard to MIN 41 for 12 yards (J.Jackson, K.Martin).
12	1	1-10-GB 48	(3:38) K.Cousins pass short left to K.Rudolph pushed ob at GB 36 for 12 yards (J.Jackson).
12	2	2-19-GB 41	(2:56) (Shotgun) K.Cousins pass short left to J.Jefferson to GB 29 for 12 yards (J.Alexander).
<u>Ten Lo</u>	ngest	Plays for Gree	n Bay Packers
Yards	Qtr	Play Start	Play Description
45	3	2-17-GB 18	(9:04) (Shotaun) A Rodaers pass deep right to R Tonyan to MIN 37 for 45 yards (A Harris)

4	15	3	2-17-GB 18	(9:04) (Shotgun) A.Rodgers pass deep right to R.Tonyan to MIN 37 for 45 yards (A.Harris).
2	27	4	1-20-MIN 34	(2:53) (Shotgun) A.Rodgers pass deep right to J.Sternberger pushed ob at MIN 7 for 27 yards (H.Smith).
2	26	4	3-10-50	(3:29) (Shotgun) A.Rodgers pass deep middle to M.Taylor to MIN 24 for 26 yards (A.Harris). MIN-K.Boyd was injured during
-	19	3	3-5-GB 30	(5:10) (Shotgun) A.Rodgers pass deep left to M.Valdes-Scantling to GB 49 for 19 yards (J.Gladney).
	17	4	1-10-GB 42	(:37) (No Huddle, Shotgun) A.Rodgers pass short left to R.Tonyan to MIN 41 for 17 yards (J.Gladney).
-	16	2	2-12-GB 38	(12:55) (Shotgun) A.Rodgers pass short left to A.Dillon pushed ob at MIN 46 for 16 yards (H.Smith; E.Wilson).
-	15	4	1-10-MIN 48	(9:54) (Shotgun) A.Rodgers pass short right to D.Adams to MIN 33 for 15 yards (H.Hand).
	14	2	2-9-MIN 45	(11:37) A.Rodgers pass short middle to D.Adams to MIN 31 for 14 yards (H.Smith).
-	13	1	4-1-MIN 24	(9:09) A.Rodgers pass short middle to J.Sternberger to MIN 11 for 13 yards (C.Dantzler).
	12	3	4-3-MIN 44	(2:54) (Shotgun) A.Rodgers pass short middle to E.St. Brown to MIN 32 for 12 yards (M.Fields). MIN-M.Fields was injured

Touc	hdown Scorii	ng Information	0	ffense	Defe	ense	Special	Teams								
VISI	FOR 1	Vinnesota Vikings					4		0		0					
ном	<b>E</b> (	Green Bay Packers					3		0		0					
Playe	Player Scoring Information															
Club	Player		TD	Rush TD	Rec K TD	O TD	Punt In TD	t TD	Fum TD		FG	XP	2Pt Rush	2Pt Rec	Sfty	Points
MIN	D.Cook		0	3	1	0	0	0	0	0	0	0	0	0	0	24
MIN	D.Bailey		0	0	0	0	0	0	0	0	0	4	0	0	0	4
GB	D.Adams		0	0	3	0	0	0	0	0	0	0	0	0	0	18
GB	M.Crosby		0	0	0	0	0	0	0	0	0	2	0	0	0	2
GB	J.Williams		0	0	0	0	0	0	0	0	0	0	1	0	0	2

Possession Detail	First H	alf	Second I	Half	Game		
	Visitor	Home	Visitor	Home	Visitor	Home	
Largest Lead	0	7	14	0	14	7	
Drives Leading	0	0	4	0	4	0	
Time of Possession Leading	0:00	0:00	10:12	0:00	10:12	0:00	
Largest Deficit	-7	0	0	-14	-7	-14	
Drives Trailing	2	0	0	5	2	5	
Time of Possession Trailing	12:36	0:00	0:00	14:48	12:36	14:48	
Times Score Tied Up		2		0		2	
Lead Changes		2		1		3	

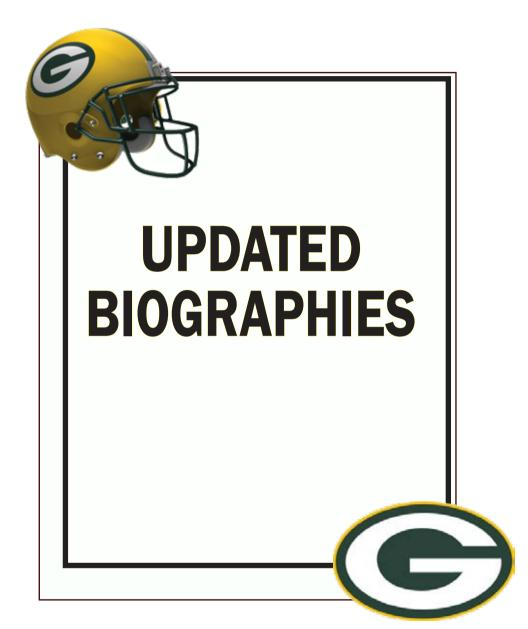
## **Playtime Percentage**

Percent of playtime per player on offense, defense and special teams

Minnesota Vikings Green Bay Packers

	Mir	nnesota Viki	ngs		Green Bay Packers						
		Offense	Defense	Special 1	Teams			Offense	Defense	Special	Teams
R Reiff	т	52 100%		4	21%	R Wagner	G	75 100%		2	11%
D Dozier	G	52 100%		4	21%	L Patrick	G	75 100%		2	11%
B O'Neill	Т	52 100%		4	21%	E Jenkins	G	75 100%		2	11%
E Cleveland	G	52 100%		4	21%	A Rodgers	QB	75 100%			
G Bradbury	С	52 100%				B Turner	т	75 100%			
K Cousins	QB	52 100%				C Linsley	С	75 100%			
A Thielen	WR	47 90%		1	5%	D Adams	WR	71 95%			
D Cook	RB	46 88%				J Williams	RB	64 85%		1	5%
I Smith	ΤE	41 79%		3	16%	M Valdes-Scantling	WR	62 83%			
K Rudolph	ΤE	39 75%		5	26%	R Tonyan	TE	46 61%			
J Jefferson	WR	34 65%				J Sternberger	TE	28 37%		7	37%
C Ham	FB	22 42%		13	68%	E St. Brown	WR	22 29%		8	42%
T Conklin	ΤE	11 21%		7	37%	T Ervin	RB	20 27%		1	5%
C Beebe	WR	11 21%				M Lewis	TE	20 27%			
A Mattison	RB	5 10%				D Shepherd	WR	19 25%		7	37%
O Johnson	WR	2 4%		10	53%	M Taylor	WR	13 17%		13	68%
R Hill	Т	2 4%		4	21%	A Dillon	RB	10 13%		7	37%
A Harris	FS		75 100%	3	16%	A Amos	FS		52 100%	1	5%
E Wilson	LB		75 100%	3	16%	D Savage	SS		52 100%		
E Kendricks	LB		75 100%	2	11%	K Barnes	LB		49 94%	4	21%
H Smith	SS		75 100%	2	11%	J Alexander	СВ		49 94%		
J Gladney	CB		75 100%	2	11%	Z Smith	LB		47 90%		
J Holmes	DE		62 83%	2	11%	K Clark	NT		46 88%		
I Odenigbo	DE		59 79%	-		J Jackson	СВ		45 87%	7	37%
K Boyd	CB		57 76%	7	37%	K Martin	LB		42 81%	3	16%
S Stephen	NT		43 57%	2	11%	P Smith	LB		41 79%		
J Johnson	DT		42 56%	2	11%	D Lowry	DE		37 71%	6	32%
D Wonnum	DE DT		37 49%	4	21%	R Gary	LB		28 54%	1	5%
H Mata'afa H Hand	CB		32 43% 29 39%	10	53%	T Lancaster	NT		27 52%	7	37%
T Dye	LB		29 39%	4	21%	K Keke	DE		16 31%	5	26%
M Fields	CB		21 28%	4	2170	C Sullivan	СВ		13 25%	8	42%
C Dantzler	CB		14 19%			O Burks	LB		9 17%	17	89%
A Watts	NT		13 17%	2	11%	M Adams	DE		6 12%	6	32%
J Lynch	DT		11 15%	2	11%	H Black	DB		5 10%	11	58%
J Metellus	DB		9 12%	13	68%	V Scott	FS		4 8%	8	42%
M Boone	RB			13	68%	W Redmond	SS		4 8%	4	21%
H Nickerson	LB			13	68%	T Summers	LB			17	89%
A Abdullah	RB			13	68%	K Hollman	СВ			11	58%
K Osborn	WR			12	63%	J Burgess	LB			11	58%
D Bailey	к			9	47%	J Lovett	QB			11	58%
R Connelly	LB			8	42%	J Scott	Р			7	37%
B Colquitt	Р			7		J Garvin	LB			5	26%
A Cutting	LS			7	37%	H Bradley	LS			3	16%
B Jones	С			4	21%	Y Nijman	Т			2	11%

D Samia	G	4 21% J Runyan G	2	11%
		M Crosby K	2	11%





 $\mathbf{C}$ 

Ht: 6-1 | Wt: 215 | Born: December 24, 1992 | NFL Games Played/Started: 91/84 | Acquired: D2-14

### AT A GLANCE ...

- » Leads the NFL in receiving TDs (47) and games with at least one TD catch (35) since 2016.
- » Was named to his third consecutive Pro Bowl last season, becoming the first Green Bay WR to be honored for three straight years since Sterling Sharpe (1992-94).
- Ranked No. 5 in the NFL in receiving yards per game (83.1) in '19, joining Falcons WR Julio Jones and Buccaneers WR Mike Evans as the only players in the league to finish in the top five in the category in both 2018 and 2019.
- » Led the team with a career-high 111 receptions in 2018, the second most in team history behind only Sharpe's 112 in 1993, for a career-hest 1 386 varis (12.5 avg.) and a career-high 13 TDs
- career-best 1,386 yards (12.5 avg.) and a career-high 13 TDs. \* Was the only player in the NFL with 70-plus receptions and 10-plus TD catches each season from 2016-18. Joined Sharpe (1982-94) as the only players in team history to accomplish the feat in three straight seasons.
- » Is one of only three players in team history (WR Don Hutson, 1941-43; Sharpe, 1992-94) to register 10-plus TD catches in three straight seasons (2016-18).
- » Has posted 11 games in his career with 10-plus catches, the most in franchise history (Sharpe and WR Donald Driver, seven each).
- » Registered 431 receptions from 2014-19, the second most in franchise history by a player in his first six NFL seasons behind only Sharpe (501).

**2020 SEASON:** Has started all five games he has played in and has posted a team-high 43 receptions for 502 yards (11.7 avg.) and seven TDS...Ranks No. 1 in the league in receptions per game (8.6), No. 2 in receiving yards per game (100.4) and tied for No. 1 in receiving TDS...Is the only player in the league to have three games with two-plus TD receptions...His seven TD receptions are tied for the second most in team history since the 1970 merger through the first seven games behind only WR Randall Cobb (eight in 2014)...Joins WR Sterling Sharpe (50-564-7 in 1993) as the only Packers since 1950 to have 40-plus catches, 500-plus receiving TDs catches, 150-plus receiving TDs (Weeks 1 and 7), tied for the most in NFL history (Anquan Boldin, 2007; Dwayne Bowe, 2010)...Ranks No. 9 in the NFL in third-down receiving yards with 181 yards on 14 catches (12.9 avg.) with three TDs (tied for No. 1 in the NFL)...**At Minnesota (Sept. 13**); Started and played 70 of 78 snaps, matching Don Hutson's single-game franchise record (Nov. 22, 1942) for receptions with 14 catches for 156

in the last 10 seasons (Will Fuller, Antonio Brown, Wes Welker) to post 14-plus receptions for 150-plus yards and two-plus TDs in a game. Had nine catches for 103 yards (11.4 avg.) and a TD in the first half alone, matching his career high for receptions in a half (nine in the first half at Minnesota in 2019). Further extended his franchise record with his 10th game of 10-plus catches and became the first player in team history to register three games with 13-plus catches (Hutson, two). Became the first player in franchise annals to record three consecutive 100-yard games against Minnesota. His first TD came on a 24-yard grab late in the first half, tapping his feet in bounds on the sideline in front of S Anthony Harris... Vs. Detroit (Sept. 20): Started, but was limited to just 38 snaps after departing the game in the third quarter due to a hamstring injury. Posted three receptions for 36 yards (12.0 avg.)...At How Orleans (Sept. 27): Inactive (hamstring)...Vs. Atlanta (Oct. 5): Inactive (hamstring)....At Tampa Bay (Oct. 18): Started and played 52 of 63 snaps, pacing the team with six receptions for 61 yards (10.2 avg.)...At Houston (Oct. 25): Started and played 57 of 62 snaps, finishing with a career-high 196 receiving yards and two TDs on 13 receptions (15.1 avg.), as he joined Hutson (Oct. 18, 1942) as the only players in franchise history to register 13-plus catches, 195-plus receiving yards and two-plus receiving TDs in a game. Accounted three streeying by a Packer on third down since WR Robert Brooks recorded 126 yards on four third-down catches at Chicago on Sept. 11, 1995. Matched his career ligh with three receptions of 25-plus yards (at Tennessee in 2016), posting a 45-yard TD started and played 71 of 75 snaps, posting a career-high three TD catch, a 36-yarder and a 28-yarder TD, spas came in the first half, just the second time in his career (2016 at Philadelphia) that he registered two TD catches is a first half. Became the first NFL player to have five TD catches gayains the Vikings in a season. A

#### REGULAR SEASON COMPARISON: RECEIVING - SAN FRANCISCO 49ERS

DATE OPP	W/L GP/GS	REC	YDS.	AVG.	TD	LG	TGTS	YAC
10/15/18 GB vs. SF	W S	10	132	13.2	2	38	16	32
11/24/19 GB @ SF	L S	7	43	6.1	1	14	12	44
TOTALS	1/1 2/2	17	175	10.3	3	38	28	76

### POSTSEASON COMPARISON: RECEIVING - SAN FRANCISCO 49ERS

DATE OPP	W/L GP/GS	REC	YDS.	AVG.	TD	LG	TGTS	YAC
1/19/20 GB @ SF	LS	9	138	15.3	0	65	11	53
TOTALS	0/1 1/1	9	138	15.3	0	65	11	53

### DAVANTE ADAMS' NFL REGULAR SEASON RECEIVING STATISTICS

						RECEIVING		
DATE	TEAM	GP	GS	NO.	YDS.	AVG.	LG	TD
2014	Packers	16	11	38	446	11.7	45	3
2015	Packers	13	12	50	483	9.7	40	1
2016	Packers	16	15	75	997	13.3	66t	12
2017	Packers	14	14	74	885	12.0	55t	10
2018	Packers	15	15	111	1,386	12.5	57	13
2019	Packers	12	12	83	997	12.0	58	5
2020	Packers	5	5	43	502	11.7	45t	7
NFL T	DTALS	91	84	474	5,696	12.0	66t	51

### DAVANTE ADAMS' NFL POSTSEASON RECEIVING STATISTICS

						RECEIVING		
DATE	TEAM	GP	GS	NO.	YDS.	AVG.	LG	TD
2014	Packers	2	2	8	124	15.5	46t	1
2015	Packers	1	0	4	48	12.0	20	1
2016	Packers	3	3	16	217	13.6	32	2
2019	Packers	2	2	17	298	17.5	65	2
NFL T	DTALS	8	7	45	687	15.3	65	6

### SINGLE-GAME HIGHS: RUSHING/RECEIVING

Receptions	14 at Minnesota Vikings, Sep 13, 2020	All-purpose yards	196 at Houston Texans, Oct 25, 2020
	13 at Houston Texans, Oct 25, 2020 2 more at 13.	Miscellaneous Tackles	180 vs. Philadelphia Eagles, Sep 26, 2019 1 vs. Minnesota Vikings, Sep 15, 2019
Receiving Yards	196 at Houston Texans, Oct 25, 2020	WISCENdieuus Tackies	1 vs. Buffalo Bills, Sep 30, 2018
necelving ratus	180 vs. Philadelphia Eagles, Sep 26, 2019		4 more at 1.
Longest Receptions	66t vs. Seattle Seahawks, Dec 11, 2016	Most TDs	3 vs. Minnesota Vikings, Nov 01, 2020
	58 vs. Philadelphia Eagles, Sep 26, 2019		2 at Houston Texans, Oct 25, 2020
Receiving TDs	3 vs. Minnesota Vikings, Nov 01, 2020		9 more at 2.
	2 at Houston Texans, Oct 25, 2020		
	9 more at 2.		

### **100-YARD RECEIVING GAMES (18): REGULAR SEASON**

DATE	TEAM	NO.	YDS.	AVG.	LG	TD
11/30/14	PATRIOTS	6	121	20.2	45	0
10/20/16	BEARS	13	132	10.2	24	2
11/13/16	at Titans	6	156	26.0	46	0
11/28/16	at Eagles	5	113	22.6	50	2
12/11/16	SEAHAWKS	4	104	26.0	66t	1
11/19/17	RAVENS	8	126	15.8	33	0
10/07/18	at Lions	9	140	15.6	30	1
10/15/18	49ERS	10	132	13.2	38	2
10/28/18	at Rams	5	133	26.6	48	0
11/15/18	at Seahawks	10	166	16.6	57	0
12/16/18	at Bears	8	119	14.9	28	0
09/15/19	VIKINGS	7	106	15.1	39	0
09/26/19	EAGLES	10	180	18.0	58	0
11/10/19	PANTHERS	7	118	16.9	38	0
12/15/19	BEARS	7	103	14.7	34	1
12/23/19	at Vikings	13	116	8.9	18	0
09/13/20	at Vikings	14	156	11.1	40	2
10/25/20	at Texans	13	196	15.1	45t	2
100-YAI	RD RECEIVING	GAMES (4): P	OSTSEASON			
DATE	TEAM	NO.	YDS.	AVG.	LG	TD
01/11/15	COWBOYS	7	117	16.7	46t	1
01/08/17	GIANTS	8	125	15.6	31	1
01/12/20	SEAHAWKS	8	160	20.0	40t	2
01/19/20	at 49ers	9	138	15.3	65	0

### 2020 GAME-BY-GAME REGULAR SEASON STATISTICS (PACKERS)

				REC	EIVING				RUS	SHING				
DATE	OPPONENT	P/S	NO.	YDS.	AVG.	LG	TD	NO.	YDS.	AVG.	LG	TD	W/L	SCORE
09/13	at Vikings	S	14	156	11.1	40	2	0	0	0.0	0	0	W	43-34
09/20	Lions	S	3	36	12.0	17	0	0	0	0.0	0	0	W	42-21
09/27	at Saints					GAME I	NACTI	VE/INJUR	Y				W	37-30
10/05	Falcons					GAME I	NACTI	VE/INJUR	Y				W	30-16
10/18	at Buccaneers	S	6	61	10.2	18	0	0	0	0.0	0	0	L	10-38
10/25	at Texans	S	13	196	15.1	45t	2	0	0	0.0	0	0	W	35-20
11/01	Vikings	S	7	53	7.6	15	3	0	0	0.0	0	0	L	22-28
2020 T	OTALS	5-5	43	502	11.7	45t	7	0	0	0.0	0	0	5-2	

### 2019 GAME-BY-GAME POSTSEASON STATISTICS (PACKERS)

			REC	EIVING				
DATE OPPONENT	P/S	NO.	YDS.	AVG.	LG	TD	W/L	SCORE
01/12 Seahawks	S	8	160	20.0	40t	2	W	28-23
01/19 at 49ers	S	9	138	15.3	65	0	L	20-37
2019 TOTALS	2-2	17	298	17.5	65	2	1-1	

				KICKOFF	RETURI	NS			P	UNT RET	URNS				
DATE	OPPONENT	P/S	RET	YDS	AVG	LG	TD	NO	FC	YDS	AVG	LG	TD	W/L	SCORE
09/13	at Vikings	S	0	0	0.0	0	0	0	0	0	0.0	0	0	W	43-34
09/20	Lions	S	0	0	0.0	0	0	0	0	0	0.0	0	0	W	42-21
09/27	at Saints					GAN	IE INAC	CTIVE/II	IJURY					W	37-30
10/05	Falcons					GAN	IE INAC	CTIVE/II	IJURY					W	30-16
10/18	at Buccaneers	S	0	0	0.0	0	0	0	0	0	0.0	0	0	L	10-38
10/25	at Texans	S	0	0	0.0	0	0	0	0	0	0.0	0	0	W	35-20
11/01	Vikings	S	0	0	0.0	0	0	0	0	0	0.0	0	0	L	22-28
2020 T	OTALS	5-5	0	0	0.0	0	0	0	0	0	0.0	0	0	5-2	





Ht: 6-4 | Wt: 304 | Born: July 24, 1995 | NFL Games Played/Started: 43/3 | Acquired: D3-17

### AT A GLANCE ...

- » Has played in 36 regular-season games with three starts over the past three seasons (2018-20) while appearing in both 2019 postseason contests.
- » Played in all 16 games with one start in 2018, posting 26 tackles (17 solo), 1½ sacks, six tackles for a loss, a forced fumble and three quarterback pressures.
- » Earned first-team Åll-Southeastern Conference honors from The Associated Press as a senior in 2016 after recording 44 tackles (26 solo), 8½ tackles for a loss, 4½ sacks, a forced fumble, two fumble recoveries (one for a TD) and an interception.
- » Was named second-team All-America by AP, the American Football Coaches Association and CBS Sports in 2016. Also was a semifinalist for the Rotary Lombardi Award.
- » Earned third-team All-SEC honors from AP as a junior in 2015 after posting 44 tackles (16 solo), three tackles for a loss, two sacks and two forced fumbles.
- » As a senior at Dooly County High (Vienna, Ga.), registered 127 tackles, 34 tackles for a loss and seven sacks as he helped lead his team to the Class A state title game.

2020 SEASON: Has played in six games, recording eight tackles (three solo) and one tackle for a loss...Was inactive (toe) for one contest...At Minnesota (Sept. 13): Inactive (toe)...Vs. Detroit (Sept. 20): Made his first game appearance of the season, recording one assisted tackle while playing 12 snaps on defense and eight snaps on special teams...At New Orleans (Sept. 27): Appeared on 11 defensive snaps and 13 special teams snaps, recording one assisted tackle on defense...Vs. Atlanta (Oct. 5): Played on 10 defensive snaps and eight special teams snaps, making one assisted tackle on defense...At Tampa Bay (Oct. 18): Recorded a season-high four tackles (three solo) and a tackle for a loss on 28 defensive snaps. Also played eight snaps on special teams. Late in the third quarter, blew past G Alex Cappa to meet RB LeSean McCoy in the backfield for a 3-yard loss...At Houston (Oct. 25): Appeared on 10 plays on special teams...Vs. Minnesota (Nov. 1): Played six snaps on defense and six snaps on special teams.

#### **REGULAR SEASON COMPARISON: DEFENSIVE - SAN FRANCISCO 49ERS**

									TAC	KLES		Ν	AISC	
DATE OPP	W/L	GP/GS	TOT	SOLO	ASST	SACK	YDS.	INT	TFL	PD	QBH	TD	FF	FR
11/24/19 GB @ SF	L	Р	1	0	1	0.0	0	0	0	0	0	0	0	0
TOTALS	0/1	1/0	1	0	1	0.0	0	0	0	0	0	0	0	0

#### MONTRAVIUS ADAMS' NFL REGULAR SEASON DEFENSIVE STATISTICS

							TA	CKLE	S			IN	TERC	EPT	ION	S	0.	FU	MB			ST			MI	SC
DATE	TEAM	GP	GS	TK	S	A	TFL	YDS	SK	YDS	QBH	NO	YDS	LG	TD	PD	FF	FR	YDS	ΤK	S	Α	FF	FR	S	Α
2017	Packers	7	0	5	1	4	0	0	0.0	0.0	1	0	0	0	0	0	0	0	0	0	0	0	0	0	0	0
2018	Packers	16	1	26	17	9	6	3	1.5	3.5	0	0	0	0	0	0	1	0	0	0	0	0	0	0	0	0
2019	Packers	14	2	19	14	5	0	0	0.0	0.0	2	0	0	0	0	3	0	1	0	0	0	0	0	0	0	0
2020	Packers	6	0	8	3	5	1	0	0.0	0.0	0	0	0	0	0	0	0	0	0	0	0	0	0	0	0	0
NFL T	DTALS	43	3	58	35	23	7	3	1.5	3.5	3	0	0	0	0	3	1	1	0	0	0	0	0	0	0	0

#### MONTRAVIUS ADAMS' NFL POSTSEASON DEFENSIVE STATISTICS

							ACKL					ITERC						MB			ST			MI	SC
DATE TEAM	GP	GS	ΤK	S	Α	TFL	YDS	SK	YDS	QBH	NO	YDS	LG	TD	PD	FF	FR	YDS	ΤK	S	Α	FF	FR	S	Α
2019 Packers	2	0	0	0	0	0	0	0.0	0.0	1	0	0	0	0	0	0	0	0	0	0	0	0	0	0	0
NFL TOTALS	2	0	0	0	0	0	0	0.0	0.0	1	0	0	0	0	0	0	0	0	0	0	0	0	0	0	0

#### SINGLE-GAME HIGHS: DEFENSIVE

Total Tackles	7 vs. Detroit Lions, Dec 30, 2018
	5 at Los Angeles Chargers, Nov 03, 2019
Sacks	1.0 vs. Miami Dolphins, Nov 11, 2018
	0.5 at Chicago Bears, Dec 16, 2018
Passes Defensed	1 vs. Carolina Panthers, Nov 10, 2019
	1 at Kansas City Chiefs, Oct 27, 2019
	1 more at 1.

Forced Fumbles Fumble Recoveries Tackles For Loss 1 at Chicago Bears, Dec 16, 2018 1 vs. Carolina Panthers, Nov 10, 2019 2 at New York Jets, Dec 23, 2018 2 at Chicago Bears, Dec 16, 2018

				T	ACKL	ES			INT	ERCI	PT	ION	S	0.	FUN	ЛB		<b>S</b> 1			MIS	C		
DATE	OPPONENT	P/S	TK S A	SK	YDS	TFL	YDS	QBH	NO \	(DS	LG	TD	PD	FF	FR \	(DS	TK	s a	FF I	FR	S	Α	W/L	SCORE
09/13	at Vikings							G/	AME	INAC	TIV	E/IN	IJÜ	RY									W	43-34
09/20	Lions	Ρ	101	0.0	0.0	0	0	0	0	0	0	0	0	0	0	0	0	0 0	0	0	0	0	W	42-21
09/27	at Saints	Ρ	101	0.0	0.0	0	0	0	0	0	0	0	0	0	0	0	0	0 0	0	0	0	0	W	37-30
10/05	Falcons	Р	101	0.0	0.0	0	0	0	0	0	0	0	0	0	0	0	0	0 0	0	0	0	0	W	30-16
10/18	at Buccaneers	Р	431	0.0	0.0	1	0	0	0	0	0	0	0	0	0	0	0	00	0	0	0	0	L	10-38
10/25	at Texans	Р	101	0.0	0.0	0	0	0	0	0	0	0	0	0	0	0	0	00	0	0	0	0	W	35-20
11/01	Vikings	Р	000	0.0	0.0	0	0	0	0	0	0	0	0	0	0	0	0	00	0	0	0	0	L	22-28
2020 T	OTALS	6-0	835	0.0	0.0	1	0	0	0	0	0	0	0	0	0	0	0	0 0	0	0	0	0	5-2	



Ht: 5-10 | Wt: 196 | Born: February 9, 1997 | NFL Games Played/Started: 36/34 | Acquired: D1-18

### AT A GLANCE ....

- » One of 10 cornerbacks in the NFL with a sack and an interception so far in the 2020 season (stathead.com)
- Registered a safety at Minnesota in Week 1 this season, becoming the first Packers DB with a safety since Doug Hart in the 1971 season opener at the New York Giants.
- » Named a Pro Bowl alternate after starting all 16 games and leading the team with a career-high 23 passes defensed in 2019. Also started both postseason contests and ranked No. 2 on the team with 13 tackles (10 solo)
- » Was named to the PFWA's All-Rookie team after leading Green Bay with 15 passes defensed in 2018. Became just the second Packers CB to be honored since 1974 (CB Casey Hayward, 2012). » Appeared in 13 games with 11 starts as a rookie and ranked No. 2
- on the team with 76 tackles (61 solo) while adding a half-sack.
- three tackles for a loss, an interception and a QB pressure. In Week 8 at the Los Angeles Rams, finished with five passes defensed, the most by a Green Bay defender during the 2018 season
- » Earned second-team All-Atlantic Coast Conference recognition as a sophomore in 2016 after posting a team-high five interceptions (tied for No. 11 in the country) along with a career-best 39 tackles (31 solo) and 14 passes defensed.
- » Posted a 9.9-yard average on 44 punt returns during his collegiate career, highlighted by a 10.5-yard average on 20 returns as a sophomore in 2016 that included a 69-yard touchdown return vs. Florida State (Sept. 17).

2020 SEASON: Started all seven games and is tied for the team lead in interceptions (one) and passes defensed (three), and is tied for No. 3 on the team in tackles for a loss (two)...At Minnesota (Sept. 13): Posted five tackles (four solo, tied for No. 2 on the team), a tackle for a loss, a OB hit, a pass defensed, an

interception and a sack for a safety. With Minnesota on their own 4-yard line early in the second quarter, blitzed off the left side and 4-yard line early in the second quarter, bittzed off the left side and went untouched to sack OB Kirk Cousins for a safety. Became the first Packers DB with a safety since Doug Hart in the 1971 season opener at the New York Giants. According to Sportradar, Alexander and Hart (1971) are the only Packers to register an interception and safety in the same game, dating back to 1948. With :34 seconds left in the first half, picked off Cousins on a deep pass down the right side intended for WR Adam Thielen, giving GB the ball at the MIN 41-yard line. Two plays later, the packers correct on a 45-ward pase from OB Aaron Bodgers to WB. Packers scored on a 45-yard pass from QB Aaron Rodgers to WR Marguez Valdes-Scantling to take a 22-7 lead. Became the fifth NFL player to record a sack, interception and a safety in a single game since 2000, joining Rocky Boiman (Week 4, 2003), Calais Campbell (Week 5, 2016), James Harrison (Week 11, 2008) and Adalius Thomas (Week 2, 2006)...**Vs. Detroit (Sept. 20)**: Finished tied for No. 2 on the team with four tackles (three solo) ... At New Orleans (Sept. 27): Played all 61 defensive snaps, recording three solo tackles, a tackle for a loss and a pass defensed. Early in the second quarter, tackled RB Alvin Kamara for a loss of a loss of 2 yards to force a third-and-10 the Saints didn't convert, forcing a punt. According to NFL Next Gen Stats, he played 38 coverage snaps Account to the the state, the place of the state of the s routes (7%)s and was only targeted once (0 receptions). Stopped RB Ronald Jones in the flat for a 2-yard reception to force a third-and-six in the second quarter...At Houston (Oct. 25): Played all 68 defensive snaps and registered a pass defensed, breaking up a pass intended for WR Will Fuller to force a third-and-six... Vs. Minnesota (Nov. 1): Saw action on 49 defensive snaps and was tied for No. 3 on the team with five tackles (all solo).

#### **REGULAR SEASON COMPARISON: DEFENSIVE - SAN FRANCISCO 49ERS**

									TAC	KLES		Ν	AISC	
DATE OPP	W/L	GP/GS	TOT	SOLO	ASST	SACK	YDS.	INT	TFL	PD	QBH	TD	FF	FR
11/24/19 GB @ SF	L	S	3	0	3	0.0	0	0	0	1	0	0	0	0
TOTALS	0/1	1/1	3	0	3	0.0	0	0	0	1	0	0	0	0

#### POSTSEASON COMPARISON: DEFENSIVE - SAN FRANCISCO 49ERS

									TAC	KLES		Ν	/IISC	
DATE OPP	W/L	GP/GS	TOT	SOLO	ASST	SACK	YDS.	INT	TFL	PD	QBH	TD	FF	FR
1/19/20 GB @ SF	L	S	4	3	1	0.0	0	0	0	0	0	0	0	0
TOTALS	0/1	1/1	4	3	1	0.0	0	0	0	0	0	0	0	0

### JAIRE ALEXANDER'S NFL REGULAR SEASON DEFENSIVE STATISTICS

							TAC	KLES	;			IN	TERC	EPT	'ION	S	0.	FU	MB			ST			MI	SC
DATE	TEAM	GP	GS	TK	S	Α	TFL	YDS	SK	YDS	QBH	NO	YDS	LG	TD	PD	FF	FR	YDS	TK	S	Α	FF	FR	S	Α
2018	Packers	13	11	76	61	15	3	27	0.5	3.0	1	1	27	27	0	15	0	0	0	2	2	0	0	2	0	0
2019	Packers	16	16	63	41	22	2	4	0.0	0.0	0	2	37	37	0	23	1	1	0	0	0	0	0	0	0	0
2020	Packers	7	7	25	21	4	2	6	1.0	4.0	1	1	-4	0	0	3	0	0	0	0	0	0	0	0	0	0
NFL T	OTALS	36	34	164	123	41	7	37	1.5	7.0	2	4	60	37	0	41	1	1	0	2	2	0	0	2	0	0

#### JAIRE ALEXANDER'S NFL POSTSEASON DEFENSIVE STATISTICS

								ACKLE					TERC			•			MB			ST	ī		MI	SC
DATE	TEAM	GP	GS T	K	S	A	TFL	YDS	SK	YDS	QBH	NO	YDS	LG	TD	PD	FF	FR	YDS	ΤK	S	Α	FF	FR	S	Α
2019	Packers	2	2 1	3 -	10	3	0	0	0.0	0.0	0	0	0	0	0	1	0	0	0	0	0	0	0	0	0	0
NFL T	OTALS	2	2 1	3 1	10	3	0	0	0.0	0.0	0	0	0	0	0	1	0	0	0	0	0	0	0	0	0	0

### SINGLE-GAME HIGHS: DEFENSIVE

Total Tackles	12 vs. Atlanta Falcons, Dec 09, 2018	Interceptions
0	10 vs. Minnesota Vikings, Sep 16, 2018	
Sacks	1.0 at Minnesota Vikings, Sep 13, 2020 0.5 vs. Minnesota Vikings, Sep 16, 2018	Interception Return Yards
Passes Defensed	5 at Los Angeles Rams, Oct 28, 2018	Interception Return Tarus
Fasses Deletised	4 vs. Minnesota Vikings, Sep 15, 2019	Safeties
Forced Fumbles	1 vs. Denver Broncos, Sep 22, 2019	Special Teams Tackles
Fumble Recoveries	1 vs. Denver Broncos, Sep 22, 2019	
Tackles For Loss	1 at New Orleans Saints, Sep 27, 2020	Special Teams Fumble Recove
	1 at Minnesota Vikings, Sep 13, 2020	
	5 more at 1.	

1 at Minnesota Vikings, Sep 13, 2020 1 vs. Chicago Bears, Dec 15, 2019 ...2 more at 1. 37 at Dallas Cowboys, Oct 06, 2019 27 vs. Buffalo Bills, Sep 30, 2018 1 at Minnesota Vikings, Sep 13, 2020 1 at Washington, Sep 23, 2018 1 vs. Minnesota Vikings, Sep 16, 2018 veries 2 vs. Atlanta Falcons, Dec 09, 2018

					T/	ACKL	ES			INT	TERC	EPT	ION	S	0.	FUMB		<b>S</b> 1	Γ		MIS	C		
DATE	OPPONENT	P/S	TK	S A	SK	YDS	TFL	YDS	QBH	NO	YDS	LG	TD	PD	FF	FR YDS	T	K S A	FF F	R	S	A	W/L	SCORE
09/13	at Vikings	S	5	41	1.0	4.0	1	4	1	1	-4	-4	0	1	0	0 0	)	000	0	0	0	0	W	43-34
09/20	Lions	S	4	31	0.0	0.0	0	0	0	0	0	0	0	0	0	0 0		000	0	0	0	0	W	42-21
09/27	at Saints	S	3	30	0.0	0.0	1	2	0	0	0	0	0	1	0	0 0		000	0	0	0	0	W	37-30
10/05	Falcons	S	6	42	0.0	0.0	0	0	0	0	0	0	0	0	0	0 0		000	0	0	0	0	W	30-16
10/18	at Buccaneers	S	2	20	0.0	0.0	0	0	0	0	0	0	0	0	0	0 0		000	0	0	0	0	L	10-38
10/25	at Texans	S	0	00	0.0	0.0	0	0	0	0	0	0	0	1	0	0 0		000	0	0	0	0	W	35-20
11/01	Vikings	S	5	50	0.0	0.0	0	0	0	0	0	0	0	0	0	0 0		000	0	0	0	0	L	22-28
2020 T	OTALS	7-7	25	21 4	1.0	4.0	2	6	1	1	-4	-4	0	3	0	0 0	)	000	0	0	0	0	5-2	





Ht: 6-0 | Wt: 214 | Born: April 29, 1993 | NFL Games Played/Started: 83/79 | Acquired: UFA-19 (CHI)

### AT A GLANCE ...

- » Named an alternate for the Pro Bowl after starting all 16 games and finishing No. 3 on the team with 87 tackles (64 solo) in his first season with the Packers. Also started both postseason contests.
- » Played in 60 games with 56 starts for the Chicago Bears over four seasons (2015-18), recording 305 tackles (244 solo), 17 passes defensed, three interceptions, three forced fumbles, three fumble recoveries, 13 tackles for a loss, two sacks and seven tackles on special teams.
- » Started all 16 games for a Chicago defense that finished No. 1 in the NFL in 2018 in points allowed per game (17.7), yards per play (4.78), takeaways (36) and interceptions (27). Set career highs in passes defensed (eight) and interceptions (two).
- » Appeared in one postseason contest for the Bears, recording six tackles (five solo), two passes defensed and an interception.
   » Named to PFWA's All-Rookie team in 2015 after he became the first
- » Named to PFWA's All-Rookie team in 2015 after he became the first Bears rookie to lead the team in tackles (based on coaches' review) since LB Brian Urlacher in 2000.
- » In 49 career games (38 starts) at Penn State, the three-time All-Big Ten honorable mention safety notched 149 tackles, seven interceptions, 19 pass breakups, three sacks and nine tackles for a loss.

2020 SEASON: Started all seven games and is tied for No. 2 on the team with 31 tackles (22 solo are the second most on the

team), two tackles for a loss, a sack, a fumble recovery, two QB hits and a pass defensed...At Minnesota (Sept. 13): Posted two tackles (one solo) and joined LB Christian Kirksey as the only Packers to play all 52 defensive snaps...Vs. Detroit (Sept. 20): Saw action on 54 of a possible 59 defensive snaps...Vs. Detroit (Sept. 20): Saw action on 54 of a possible 59 defensive snaps and recorded two tackles (one solo)...At New Orleans (Sept. 27): Played all 61 snaps and finished No. 4 on the team with five tackles (four solo)...Ws. Atlanta (Oct. 5): Registered four tackles (solo), a QB hit and a pass defensed while playing all 70 defensive snaps. With GB up 14 points with under four minutes to play in the game, broke up a pass in the end zone to WR Calvin Ridley on fourth and 10...At Tampa Bay (Oct. 18): Played every defensive snap (65), recording three tackles (all assisted)...At Houston (Oct. 25): Saw action on every defensive snap (68) for the fifth time tis season and tied for the team lead with five solo tackles as part of a six-tackle day while also recording a sack, a tackle for a loss, a QB hit and a fumble recovery. On the first play of the fourth quarter, sacked QB Deshaun Watson for a loss of 12 yards on third-and-three to force a field goal. With under two minutes to play, recovered a fumble at the GB 22-yard line that was forced by S Henry Black. Was the first Packers DB with a sack and a fumble recover 1. Seattle in Week 1 of the 2014 season...Vs. Minnesota (Nov. 1): Played all 52 defensive snaps and led the team in tackles (eight) and solo tackles (si), while also registering a tackle for a loss. Stopped RB Dalvin Cook for a loss of 2 yards on third-and-1 to force a put the team led tackles (solow 1. ): Played all 52 defensive snaps and led the team in tackles (eight) and solo tackles (si), while also registering a tackle for a loss. Stopped RB Dalvin Cook for a loss of 2 yards on third-and-1 to force a put with under seven minutes to play in the game. Green Bay scored on the ensuing possession to pu

#### **REGULAR SEASON COMPARISON: DEFENSIVE - SAN FRANCISCO 49ERS**

									TAC	KLES		Ν	AISC	
DATE OPP	W/L	GP/GS	TOT	SOLO	ASST	SACK	YDS.	INT	TFL	PD	QBH	TD	FF	FR
11/24/19 GB @ SF	L	S	4	3	1	0.0	0	0	0	0	0	0	0	0
TOTALS	0/1	1/1	4	3	1	0.0	0	0	0	0	0	0	0	0

#### **POSTSEASON COMPARISON: DEFENSIVE - SAN FRANCISCO 49ERS**

									TAC	KLES		Ν	AISC	
DATE OPP	W/L	GP/GS	TOT	SOLO	ASST	SACK	YDS.	INT	TFL	PD	QBH	TD	FF	FR
1/19/20 GB @ SF	L	S	4	2	2	0.0	0	0	0	0	0	0	0	0
TOTALS	0/1	1/1	4	2	2	0.0	0	0	0	0	0	0	0	0

#### ADRIAN AMOS' NFL REGULAR SEASON DEFENSIVE STATISTICS

							TAC	KLES	\$			IN	TFR	FPT	10N	s	0	FU	MR			ST			MIS	sc
DATE	TEAM	GP	GS	TK	S	A		YDS	SK	YDS	QBH	NO	YDS	LG	_	_	FF	FR	YDS	TK		_		FR	S	
2015	Bears	16	16	108	78	30	2	8	1.0	7.0	1	0	0	0	0	2	0	0	0	0	0	0	0	0	0	0
2016	Bears	15	14	60	50	10	3	8	0.0	0.0	0	0	0	0	0	5	1	1	21	3	3	0	0	0	0	0
2017	Bears	13	10	66	59	7	6	11	0.0	0.0	0	1	90	90t	1	3	2	1	4	2	2	0	0	0	0	0
2018	Bears	16	16	71	57	14	2	4	1.0	2.0	1	2	27	26	0	9	0	1	15	1	1	0	0	0	0	0
2019	Packers	16	16	87	64	23	6	8	1.0	4.0	1	2	12	9	0	8	0	0	0	3	3	0	0	0	0	0
2020	Packers	7	7	31	22	9	2	14	1.0	12.0	2	0	0	0	0	1	0	1	0	0	0	0	0	0	0	0
NFL T	DTALS	83	79	423	330	93	21	53	4.0	25.0	5	5	129	90t	1	28	3	4	40	9	9	0	0	0	0	0

#### ADRIAN AMOS' NFL POSTSEASON DEFENSIVE STATISTICS

							Т	ACKL	ES			IN	ITERC	EPT	ION	S	0.	. FU	MB			ST	i		MI	SC
DATE	TEAM	GP	GS	TK	S	A	TFL	YDS	SK	YDS	QBH	NO	YDS	LG	TD	PD	FF	FR	YDS	TK	S	Α	FF	FR	S	Α
2018	Bears	1	1	6	5	1	0	0	0.0	0.0	0	1	0	0	0	2	0	0	0	0	0	0	0	0	0	0
2019	Packers	2	2	6	3	3	0	0	0.0	0.0	0	0	0	0	0	1	0	0	0	0	0	0	0	0	0	0
NFL T	OTALS	3	3	12	8	4	0	0	0.0	0.0	0	1	0	0	0	3	0	0	0	0	0	0	0	0	0	0

### SINGLE-GAME HIGHS: DEFENSIVE

Total Tackles	11 at Minnesota Vikings, Dec 31, 2017 11 vs. Detroit Lions, Oct 02, 2016 1 more at 11.	Tackles For Loss	2 vs. Minnesota Vikings, Sep 15, 2019 2 at Minnesota Vikings, Dec 31, 2017 1 more at 2.
Sacks	1.0 at Houston Texans, Oct 25, 2020 1.0 vs. Washington, Dec 08, 2019 2 more at 1.0.	Interceptions	1 vs. Washington, Dec 08, 2019 1 at Chicago Bears, Sep 05, 2019 3 more at 1.
Passes Defensed	3 at Buffalo Bills, Nov 04, 2018 2 vs. Washington, Dec 08, 2019 2 more at 2.	Interception Return Yards Special Teams Tackles	90 at Baltimore Ravens, Oct 15, 2017 26 vs. Minnesota Vikings, Nov 18, 2018 2 at Chicago Bears, Sep 05, 2019
Forced Fumbles	1 at Philadelphia Eagles, Nov 26, 2017 1 at New Orleans Saints, Oct 29, 2017 1 more at 1.		1 vs. Minnesota Vikings, Sep 15, 2019 6 more at 1.
Fumble Recoveries	1 at Houston Texans, Oct 25, 2020 1 vs. Detroit Lions, Nov 11, 2018 2 more at 1.		

					T	ACKLE	S			INT	ERCI	PT	ION	S	0.	FUN	ИB		<b>S</b> 1	Γ		MIS	C		
DATE	OPPONENT	P/S	TK	S A	SK	YDS 1	FL	YDS	QBH	NO	YDS	LG	TD I	PD	FF	FR ۱	(DS	TK	S A	FF I	R	S	A	W/L	SCORE
09/13	at Vikings	S	3	21	0.0	0.0	0	0	0	0	0	0	0	0	0	0	0	0	0 0	0	0	0	0	W	43-34
09/20	Lions	S	2	11	0.0	0.0	0	0	0	0	0	0	0	0	0	0	0	0	0 0	0	0	0	0	W	42-21
09/27	at Saints	S	5	41	0.0	0.0	0	0	0	0	0	0	0	0	0	0	0	0	0 0	0	0	0	0	W	37-30
10/05	Falcons	S	4	40	0.0	0.0	0	0	1	0	0	0	0	1	0	0	0	0	0 0	0	0	0	0	W	30-16
10/18	at Buccaneers	S	3	03	0.0	0.0	0	0	0	0	0	0	0	0	0	0	0	0	0 0	0	0	0	0	L	10-38
10/25	at Texans	S	6	51	1.0	12.0	1	12	1	0	0	0	0	0	0	1	0	0	0 0	0	0	0	0	W	35-20
11/01	Vikings	S	8	62	0.0	0.0	1	2	0	0	0	0	0	0	0	0	0	0	0 0	0	0	0	0	L	22-28
2020 T	OTALS	7-7	31	22 9	1.0	12.0	2	14	2	0	0	0	0	1	0	1	0	0	0 0	0	0	0	0	5-2	



Ht: 6-4 | Wt: 310 | Born: September 30, 1991 | NFL Games Played/Started: 111/111 | Acquired: D4a-13

### AT A GLANCE ...

- » Last name is pronounced bock-tee-R-ee.
- » Earned second-team All-Pro honors from *The Associated Press* in 2019, joining Chiefs T Mitchell Schwartz as the only tackles in the league to earn *AP* All-Pro honors each of the last four seasons.
- » Became just the second Green Bay tackle in team history (Forrest Gregg, 1962-67) to earn AP All-Pro recognition in four-plus consecutive seasons.
- Was selected to his second career Pro Bowl last season (also 2016), his first as an original selection.
   Earned first-team AP All-Pro honors in 2018, the first Packers
- Earned first-team AP All-Pro honors in 2018, the first Packers offensive tackle to earn first-team recognition since Gregg in 1967.
   Has started all 112 regular-season games he has appeared in at LT
- " Has started at 112 regular-season games in e has appeared in at L1 since entering the league in 2013. Opened all 16 regular-season games in five of his first seven seasons in the NFL.
   » In 2013, became the first rookie to start every game at LT for Green
- In 2013, became the first rookie to start every game at L1 for Green Bay since the league went to a 16-game schedule in 1978.
   Earned second-team All-Pacific-12 honors from the conference's
- Earned second-team All-Pacific-12 nonors from the conterence's coaches each of his last two seasons (sophomore and junior) at Colorado.

2020 SEASON: Has started all five games he has played in at LT...Part of a line that has allowed one sack or zero sacks in six games, which is tied with Kansas City for the league lead...Has helped the Packers rank No. 1 in the NFL in giveaways (three) and time of possession (32:52), No. 4 in socoring (31.3 pcg), tied for No. 3 in sacks allowed (nine), No. 6 in yards per play (6.15) and No. 9 in total offense (394.6 ypg), rushing offense (128.9 ypg), passing offense (265.7 ypg) and yards per carry (4.72)...At

Minnesota (Sept. 13): Started at LT and played all 78 snaps, helping the Packers register their first zero-sack game against the Vikings since Oct. 24, 2010, and their first game in franchise history with 40-plus points, 500-plus yards, 30-plus first downs and no turnovers. Blocked for DB Aaron Rodgers as he connected on 32 of 44 passes for 364 yards and four TDs with no INTs for a 127.5 rating...Vs. Detroit (Sept. 20): Started at LT and played 68 vice of 73 snaps, resting the final series with the Packers leading, 42-21. Helped clear holes for RB Aaron Jones' career-high 168 rushing yards and two TDs on 18 carries (9,3 avg.) as Jones finished with a career-best 236 yards from scrimmage, the third most in a game in franchise history. Part of an offense that racked up 259 yards rushing on 35 attempts (7.4 avg.), the top yardage total by Green Bay since Dec. 28, 2003, vs. Denver (262 yards on 34 carries). Also was part of a line that allowed just one sack of Rodgers on the afternoon...At New Orleans (Sept. 27): Started at LT and played all 62 snaps as the line allowed just one sack on the evening and protected Rodgers as he connected on 21 of 32 passes for 283 yards and three TDs for a 124.9 rating...Vs. Atlanta (Oct. 5): Started at LT and played all 63 snaps, helping protect Rodgers as he was sacked just once on the evening and completed 27 of 33 passes for 527 yards and four TDs with no INTs for a 147.5 rating...At Tampa Bay (Oct. 18): Started at LT and played the first 40 of fiensive snaps before departing the game due to a chest injury he sustained on Green Bay's opening offensive play from scrimmage in the third quarter...At Houston (Oct. 25): Was inactive due to a chest injury, snapping a streak of 48 consecutive regular-season games played dating back to 2017....Vs. Minnesotal (Mov. 1): Inactive (chest).

#### DAVID BAKHTIARI'S NFL REGULAR SEASON STATISTICS DATE TEAM GP GS 2013 16 16 Packers 16 2014 Packers 16 2015 Packers 14 14 16 16 2016 Packers 2017 Packers 12 12 2018 Packers 16 16 2019 Packers 16 16 5 2020 Packers 5 NEL TOTALS 111 111

### DAVID BAKHTIARI'S NFL POSTSEASON STATISTICS

DATE	TEAM	GP	GS
2013	Packers	1	1
2014	Packers	2	2
2015	Packers	1	1
2016	Packers	3	3
2019	Packers	2	2
NFL TO	DTALS	9	9



Ht: 6-2 | Wt: 229 | Born: April 2, 1998 | NFL Games Played/Started: 7/6 | Acquired: FA-20

### AT A GLANCE ...

- Through Week 8, ranks No. 1 among NFL undrafted rookies with a team-high 45 total tackles (23 solo) and is tied for No. 1 with three tackles for a loss.
- » Became the first undrafted rookie LB to start a Week 1 contest for the Packers since the 1970 NFL/AFL merger, doing so at Minnesota (Sept. 13, 2020).
- » Played in 43 games with 31 starts in his four seasons at UCLA, recording 212 tackles (139 solo), 21 tackles for a loss, five sacks, a forced fumble, two interceptions and 15 passes defensed.
- » Started all 11 games he played in as a senior in 2019 and recorded 74 tackles (49 solo), 10 tackles for a loss (matched his career high), a career-best four sacks, a forced fumble, an INT and a career-high right passes defensed.
- » Was presented the Kenneth S. Washington Most Outstanding Senior Award at UCLA's team banguet following the 2019 season.
- Attended Liberty High School in Bakersfield, Calif., where he was a teammate of Packers OB Jordan Love. Was named to the PrepStar Dream Team and was selected to the Tacoma News-Tribune's Western 100 as a senior.

**2020 SEASON:** Has appeared in all seven games with six starts and currently ranks No. 1 among NFL undrafted rookies with 45 total tackles (23 solo) and is tied for No. 1 with three tackles for a

loss (league stats)...Also ranks No. 1 on the team in total tackles and No. 2 in tackles for a loss...Al Minnesota (Sept. 13): Started and appeared on 15 snaps on defense and eight snaps on special teams, becoming the first undrafted rookie LB to start a Week 1 contest for the Packers since the 1970 NFL/AFL merger. Finished the game with six tackles (four solo) and two tackles for a loss while also notching one special teams tackle. Midway through the third quarter, corralled RB Dalvin Cook for a 2-yard loss on a screen pass...Vs. Detroit (Sept. 20): Played on 15 snaps on defense, finishing with three tackles (one solo). Also played 11 snaps on special teams...Al New Orleans (Sept. 27): Started and finished with eight tackles (three solo) on 17 defensive snaps and one special teams tackle on 16 special teams snaps...Vs. Atlanta (Oct. 5): Started and appeared on 38 defensive snaps, smking six tackles (four solo). Also appeared on four snaps on special teams...At Tampa Bay (Oct. 18): Started and led the team with a career-high 10 tackles (seven solo) on 57 defensive snaps while also playing 14 snaps on special teams...At Houston (Oct. 25): Started and made a team-leading eight tackles (four solo), a sack, a tackle for a loss and a quarterback hit before exiting the game with a shoulder injury sustained on the first play of the second half. Late in the second quarter, tracked down a scrambling OB beshaun Watson for a 5-yard sack. He first of his NFL career, to force a third-and-long...V.S. Minnesota (Nov. 1): Started and played 49 defensive snaps, compiling four tackles (nor solo). Also played four snaps on special teams.

### KRYS BARNES' NFL REGULAR SEASON DEFENSIVE STATISTICS

							TA	CKLE	S			IN	TERC	EPT	ION	8	0.	FU	MB			ST			MI	SC
DATE	TEAM	GP	GS	ΤK	S	A	TFL	YDS	SK	YDS			YDS													
2020	Packers	7	6	45	24	21	3	8	1.0	5.0	1	0	0													
NFL TO	OTALS	7	6	45	24	21	3	8	1.0	5.0	1	0	0	0	0	0	0	0	0	2	2	0	0	0	0	0

#### SINGLE-GAME HIGHS: DEFENSIVE

Total Tackles	10 at Tampa Bay Buccaneers, Oct 18, 2020 8 at Houston Texans, Oct 25, 2020	Tackles For Loss	2 at Minnesota Vikings, Sep 13, 2020 1 at Houston Texans, Oct 25, 2020
	1 more at 8.	Special Teams Tackles	1 at New Orleans Saints, Sep 27, 2020
Sacks	1.0 at Houston Texans, Oct 25, 2020		1 at Minnesota Vikings, Sep 13, 2020

					1	ACKL	.ES			INT	ERC	EPT	ION	S	0.	FUMB		8	T		MIS	C		
DATE	OPPONENT	P/S	TK	S	A SI	YDS	TFL	YDS	QBH	NO	YDS	LG	TD F	סי	FF F	R YDS	T	(SA	FF	FR	S	A	W/L	SCORE
09/13	at Vikings	S	6	4	2 0.	0.0	2	3	0	0	0	0	0	0	0	0 0	-	11(	0	0	0	0	W	43-34
09/20	Lions	Р	3	1	2 0.	0.0	0	0	0	0	0	0	0	0	0	0 0	(	000	0	0	0	0	W	42-21
09/27	at Saints	S	8	3	5 0.0	0.0	0	0	0	0	0	0	0	0	0	0 0	-	11(	0	0	0	0	W	37-30
10/05	Falcons	S	6	4	2 0.	0.0	0	0	0	0	0	0	0	0	0	0 0	(	000	0	0	0	0	W	30-16
10/18	at Buccaneers	S	10	7	3 0.	0.0	0	0	0	0	0	0	0	0	0	0 0	(	000	0	0	0	0	L	10-38
10/25	at Texans	S	8	4	4 1.0	5.0	1	5	1	0	0	0	0	0	0	0 0	(	000	0	0	0	0	W	35-20
11/01	Vikings	S	4	1	3 0.	0.0	0	0	0	0	0	0	0	0	0	0 0	(	000	0	0	0	0	L	22-28
2020 T	OTALS	7-6	45	24	21 1.	5.0	3	8	1	0	0	0	0	0	0	0 0	1	220	0	0	0	0	5-2	



Ht: 6-4 | Wt: 232 | Born: October 3, 1994 | NFL Games Played/Started: 8/0 | Acquired: FA-18

### AT A GLANCE ...

- » Saw action in three games in 2019, completing 3 of 4 passing attempts (75.0 pct.) for 15 yards and an 80.2 passer rating. Was active but did not play in the other 13 contests.
- » Spent his rookie season in 2018 on the Packers' active roster. Was listed as a gameday inactive for every game with the exception of Week 2 vs. Minnesota (Sept. 16) when he was active but did not play.
- Signed by Green Bay as an undrafted free agent on May 4, 2018. Started 19 of 36 games played over four seasons at Eastern Kentucky (2017) and Connecticut (2013-15), finishing his career with 3,371 yards and 12 TDs on 334-of-602 passing (55.4 pct.) with 26 interceptions.

2020 SEASON: Has played in five games, taking over at QB for

the final series in Weeks 1, 2, 4, 6 and 7, but has not had any passing attempts...Al Minnesota (Sept. 13): Took over at QB for the final two snaps of the game (kneel-downs) as the Packers ran out the clock...Vs. Detroit (Sept. 20): Came in at QB for the final series with the Packers leading, 42-21. Handed the ball off to RB AJ Dillon three times and then had two kneel-downs to run out the clock...Al New Orleans (Sept. 27): Served as the No. 2 QB, but did not see any action...Vs. Altanta (Oct. 5): Came in for a kneel-down on the final snap of the game...Al Tampa Bay (Oct. 18): Took over for Green Bay's final series with the Packers trailing, 38-10, and handed the ball off twice...Al Houston (Oct. 25): Came in for kneel-downs on the final two snaps of the game...Vs. Minnesota (Nov. 1): Served as the No. 2 QB, but did not see any action.

#### **REGULAR SEASON COMPARISON: PASSING - SAN FRANCISCO 49ERS**

DATE OPP	W/L	GP/GS	C	ATT	YDS.	AVG.	TD	LG	INT	SK	SKYD	RTG
11/24/19 GB @ SF	L	Р	3	4	15	3.8	0	7	0	0	0	80.2
TOTALS	0/1	1/0	3	4	15	3.8	0	7	0	0	0	

ТІМ	BOYLE'S N	IFL REG	ULAR	R SEAS	ON PAS	SING S	STATIS	STICS						
DATE	TEAM	GP	GS	ATT.	CMP.	PCT.	YDS	AVG.	TD	INT.	LG	SK	LST	RATE
2019	Packers	3	0	4	3	75.0	15	3.8	0	0	7	0	0	80.2
2020	Packers	5	0	0	0	0.0	0	0.0	0	0	0	1	11	0.0
TOTAL	.S	8	0	4	3	75.0	15	3.8	0	0	7	1	11	80.2

тім і	BOYLE'S	NFL RE	GULAF	R SEASON RUSHING STAT	TISTICS	
DATE	TEAM	NO.	YDS.	AVG.	LG	TD
2019	Packers	5	-7	-1.4	0	0
2020	Packers	7	-5	-0.7	0	0
TOTAL	.S	12	-12	-1.0	0	0

#### TIM BOYLE'S NFL REGULAR SEASON PASSING/RUSHING STATISTICS

								PASS	ING							RUS	SHING		
DATE	TEAM	GP	GS	ATT.	CMP.	PCT.	YDS	AVG.	TD	INT.	LG	SK	LST	RATE	NO.	YDS.	AVG.	LG	TD
2019	Packers	3	0	4	3	75.0	15	3.8	0	0	7	0	0	80.2	5	-7	-1.4	0	0
2020	Packers	5	0	0	0	0.0	0	0.0	0	0	0	1	11	0.0	7	-5	-0.7	0	0
TOTAL	.S	8	0	4	3	75.0	15	3.8	0	0	7	1	11	80.2	12	-12	-1.0	0	0

### SINGLE-GAME HIGHS: QUARTERBACK

Pass Attempts	4 at San Francisco 49ers, Nov 24, 2019	Long Passes	7 at San Francisco 49ers, Nov 24, 2019
Pass Completions	3 at San Francisco 49ers, Nov 24, 2019		5 at San Francisco 49ers, Nov 24, 2019
Yards Passing	15 at San Francisco 49ers, Nov 24, 2019	Rush Attempts	3 vs. Oakland Raiders, Oct 20, 2019 2 at Houston Texans, Oct 25, 2020
			3 more at 2.

DATE         OPPONENT         P/S         ATT         CMP         YDS         PCT         Y/A         Y/C         TD         INT         LG         SK/Y           09/13         at Vikings         P         0         0         0.0         0.0         0.0         <			YDS	LG	TD	W/L	00005
09/13 at Vikings P 0 0 0 0 0 0 0 0 0 0	/0 0.0				10	VV/L	SCORE
	0 0.0	2	-2	-1	0	W	43-34
09/20 Lions P 0 0 0 0.0 0.0 0 0 0 0,	/0 0.0	2	-1	0	0	W	42-21
09/27 at Saints DID NOT PLAY (NON-INJUF	RY)					W	37-30
10/05 Falcons P 0 0 0 0.0 0.0 0.0 0 0 0/	/0 0.0	1	-1	-1	0	W	30-16
10/18 at Buccaneers P 0 0 0 0.0 0.0 0.0 0 0 1/1	1 0.0	0	0	0	0	L	10-38
10/25 at Texans P 0 0 0 0.0 0.0 0.0 0 0 0/	/0 0.0	2	-1	0	0	W	35-20
11/01 Vikings DID NOT PLAY (NON-INJUF	RY)					L	22-28
2020 TOTALS 5-0 0 0 0 0.0 0.0 0.0 0 0 1/1	1 0.0	7	-5	0	0	5-2	



AT A GLANCE ...

- » Has handled snapping duties in all 39 regular-season games in his first three seasons (2018-20) while also appearing in two 2019 playoff games.
- » Snapped for K Mason Crosby as he tied the single-season franchise record in 2019 for field-goal percentage (22 of 24, 91.67).
- » As a rookie in 2018, handled snapping duties in all 16 games and had one tackle on special teams.
- Played in 41 career games for Mississippi State, serving as the primary long snapper since Week 2 of the 2015 season. The Bulldogs went to a bowl game all six seasons he was at MSU.
- » Participated in the 2018 East-West Shrine Game
- » Entered college as a tight end, but suffered two knee injuries in his first two years and moved to long snapper.

2020 SEASON: Has handled snapping duties in all seven games...At Minnesota (Sept. 13): Handled snapping duties for K

Mason Crosby's two field goals (31, 43) and five extra points along with P JK Scott's lone punt (40 yards, gross and net)...Vs. Detroit (Sept. 20): Snapped for Scott as he placed all three of his punts inside the 20 (42.7-yard gross and net average). Also snapped for Crosby's two field goals/four extra points...At New Orleans (Sept. 27): Snapped as Crosby kicked three field goals and four extra points and Scott punted once...Vs. Atlanta (Oct. 5): Snapped for Crosby's 48-yard field goal and three extra points and for scott's two punts (40.5-yard gross average, 30.5-yard net average)...At Tampa Bay (Oct. 18): Handled all snapping duties as Crosby kicked a 39-yard field goal and an extra point and Scott punted seven times (46.4-yard gross average, 42.1-yard net average) with two punts inside the 20...At Houston (Oct. 25): Snapped for Crosby's live extra points and Scott's five punts attempts (41.4-yard gross average, 37.6-yard net average), including a season-long punt of 62 yards...Vs. Minnesota (Nov. 1): Handled snapping duties as Crosby kicked two extra points and Scott downed his lone punt of the day, a 38-yarder, on Minnesota's 6-yard line.

#### HUNTER BRADLEY'S NFL REGULAR SEASON STATISTICS

DATE	TEAM	GP
2018	Packers	16
2019	Packers	16
2020	Packers	7
NFL TO	DTALS	39

HUN	TER BRA	DLEY'S NFL P	OSTSEASON STA	TISTICS	
DATE	TEAM	GP			
2019	Packers	2			
NFL TO	DTALS	2			



Ht: 6-0 | Wt: 236 | Born: March 9, 1994 | NFL Games Played/Started: 28/21 | Acquired: FA-20

### AT A GLANCE ...

- » Prior to joining the Packers, played in 27 regular-season games (21 starts) with the New York Jets (2019) and Cleveland Browns (2017-18).
- » Started the final 10 games of the 2019 season for the Jets after spending the first seven weeks on the team's practice squad. Finished second on the team with a career-high 90 tackles while registering a half-sack, his first career interception, a career-high six passes defensed, a forced fumble and his first career fumble recovery.
- » Played in 14 games with nine starts in his first season on Cleveland's active roster in 2017, posting 70 tackles and a careerhigh four sacks.
- » As a rookie in 2016, spent time on the practice squad of five different teams – Miami, San Diego, Baltimore, Jacksonville and Cleveland – after originally signing with the Dolphins as an undrafted free agent on May 6.
- » Was a four-year starter (2012-15) at the University of Louisville, playing in 49 caret games with 43 starts, including 42 consecutive starts to finish his careter. Finished with 261 tackles (144 solo), four sacks, three fumble recoveries, seven interceptions and 13 pass breakups.
- » His father, James Sr., spent two seasons (1997-98) playing linebacker for the San Diego Chargers before spending time in the XFL and Canadian Football League. His mother, Lakeisha, was an all-state basketball player, while his uncle, Willie Middlebrooks, played six seasons (2001-05) as a cornerback for the Denver Broncos and San Francisco 49ers.

2020 SEASON: Has appeared in one game, making one special teams tackle...Signed with Green Bay on Oct. 24 after previously spending one week on Atlanta's practice squad...Spent training camp with the New York Jets before being waived on Sept. 9...Vs. Minnesota (Nov. 1): Made his Packers debut, appearing on 11 special teams snaps and making one tackle.

### JAMES BURGESS' NFL REGULAR SEASON DEFENSIVE STATISTICS

							TAC	KLE	3			IN	TERC	EPT	ION	S	0.	FU	MB			<b>ST</b>			MI	SC
DATE	TEAM	GP	GS	TK	S	Α	TFL	YDS	SK	YDS	QBH	NO	YDS	LG	TD	PD	FF	FR	YDS	ТΚ	S	Α	FF	FR	S	Α
2017	Browns	14	9	70	44	26	12	42	4.0	23.0	7	0	0	0	0	3	1	0	0	5	5	0	0	0	0	0
2018	Browns	3	2	7	5	2	1	2	0.0	0.0	0	0	0	0	0	0	0	0	0	1	1	0	0	0	0	0
2019	Jets	10	10	90	68	22	8	12	0.5	5.0	1	1	2	2	0	6	1	1	-4	0	0	0	0	0	0	0
2020	Packers	1	0	0	0	0	0	0	0.0	0.0	0	0	0	0	0	0	0	0	0	1	1	0	0	0	0	0
NFL TO	DTALS	28	21	167	117	50	21	56	4.5	28.0	8	1	2	2	0	9	2	1	-4	7	7	0	0	0	0	0

### SINGLE-GAME HIGHS: DEFENSIVE

15 vs. Jacksonville Jaguars, Nov 19, 2017
12 vs. Miami Dolphins, Dec 08, 2019
1.0 at Chicago Bears, Dec 24, 2017
1.0 vs. Jacksonville Jaguars, Nov 19, 2017
2 more at 1.0.
2 vs. Miami Dolphins, Dec 08, 2019
1 at Buffalo Bills, Dec 29, 2019
6 more at 1.
1 vs. Miami Dolphins, Dec 08, 2019
1 at Indianapolis Colts, Sep 24, 2017
1 vs. Oakland Raiders, Nov 24, 2019

Tackles For Loss

Interceptions Interception Return Yards Safeties Special Teams Tackles 3 at Chicago Bears, Dec 24, 2017 3 vs. Jacksonville Jaguars, Nov 19, 2017 1 at Burtalo Bills, Dec 29, 2019 2 at Burtalo Bills, Dec 29, 2019 1 at Miami Dolphins, Nov 03, 2019 2 vs. Cincinnati Bengals, Oct 01, 2017 1 vs. Minnesota Vikings, Nov 01, 2020 ...4 more at 1.

			T	ACKLES		INT	ERCE	PTIO	NS	0.	FUMB		<b>S</b> 1	Ī	I	MIS	C		
DATE	OPPONENT	P/S	TKSASK	YDS TFL	YDS QBH	I NO Y	(DS L	.G TI	) PD	FF I	FR YDS	TK	S A	FF F	R	S	A	W/L	SCORE
09/13	Seahawks					NO	t on	ROS	TER									L	25-38
09/20	at Cowboys					NO	t on	ROS	TER									L	39-40
09/27	Bears					NO	t on	ROS	TER									L	26-30
10/05	at Packers					NO	t on	ROS	TER									L	16-30
10/11	Panthers					PRA	ACTIC	E SC	UAD									L	16-23
10/25	at Texans					GA	ME II	NACT	IVE									W	35-20
11/01	Vikings	Р	0000.0	0.0 0	0 0	0 (	0	0 (	0 0	0	0 0	1	10	0	0	0	0	L	22-28
2020 T	OTALS	1-0	0000.0	0.0 0	0 0	0 (	0	0 (	0 0	0	0 0	1	1 0	0	0	0	0	1-6	



C

Ht: 6-3 | Wt: 233 | Born: March 21, 1995 | NFL Games Played/Started: 33/4 | Acquired: D3-18

### AT A GLANCE ...

- » Has played in 33 games with four stats in his first three seasons (2018-20) while also appearing in two 2019 playoff games. Has posted 15 tackles on special teams since entering the league, the most on the Packers over that span.
- » Was tied for the team lead for special teams tackles in both the 2019 regular season (nine) and postseason (three) and ranked No. 2 on the team with 10 tackles on special teams as a rookie in 2018.
- 2017 togata 3eadin (hin) and possibation (mark and possibation (mark and possibation) and trained 2018. \* Played in 45 games with 40 starts in four seasons with the Commodores and registered 237 tackles (136 solo), 15½ tackles for a loss, 4½ sacks, five interceptions, 27 passes defensed, two forced fumbles and three fumble recoveries. Played various positions throughout his collegiate career: inside linebacker in 2017, linebacker/safety hybrid in 2016, free safety in 2018 and safety in 2014.
- » Was named to the Butkus Award watch list in 2017 and went on to post career highs in tackles (82), solo tackles (45) and tackles for a loss (seven) in his first season at inside linebacker.
- » Was a candidate for the Senior CLASS Award in 2017, a finalist for the Wooden Citizenship Cup in 2017 and a member of the Allstate-AFCA Good Works Team in 2016, which honored 12 Division I-A football players from across the country for their commitment to community service. Also served as president of the Vanderbilt Student-Athlete Advisory Committee in 2016-17.
- » Attended South County High School (Lorton, Va.), where he earned first-team all-state honors and was named the district Defensive Player of the Year as a senior after posting 123 tackles, 17 tackles for a loss, 3½ sacks, six forced fumbles and three interceptions.

2020 SEASON: Has appeared in all seven games, totaling five tackles (four solo), a forced fumble on the special teams tackles and a forced fumble on special teams...Is tied for No. 1 on the team in special teams tackles...At Minnesota (Sept. 13): Appeared on three defensive snaps and 18 plays on special teams...Vs. Detroit (Sept. 20): Appeared on 25 plays on special teams...At New Orleans (Sept. 27): Played 13 snaps on defense and 24 snaps on special teams...At New Orleans (Sept. 27): Played 13 snaps on defense and 14 snaps on special teams, the worleans (Sept. 27): Played 13 snaps on defense and 24 snaps on special teams, recovered by New Orleans...Vs. Atlanta (Oct. 5): Played two snaps on defense and 18 snaps on special teams...At Tampa Bay (Oct. 18): Recorded one solo tackle on 14 defensive snaps and one special teams tackles (one solo) and forced a fumble while playing five defensive snaps. Also played 25 snaps on special teams. Late in the third quarter, jarred the ball loose while bringing down RB Duke Johnson, a fumble that Houston recovered...Vs. Minnesota (Nov. 1): Appeared on nine plays on defense and 15 playe 10 played 17 plays on special taams.

### **REGULAR SEASON COMPARISON: DEFENSIVE - SAN FRANCISCO 49ERS**

									TAC	KLES		I	AISC	
DATE OPP	W/L	GP/GS	TOT	SOLO	ASST	SACK	YDS.	INT	TFL	PD	QBH	TD	FF	FR
10/15/18 GB vs. SF	W	S	3	3	0	0.0	0	0	0	0	0	0	0	0
TOTALS	1/0	1/1	3	3	0	0.0	0	0	0	0	0	0	0	0

### **OREN BURKS' NFL REGULAR SEASON DEFENSIVE STATISTICS**

																										_
							T/	ACKLI	ES 🛛			IN	ITERC	EPT	ION	S	0	. FU	MB			ST			MI	SC
DATE	TEAM	GP	GS	TK	S	A	TFL	YDS	SK	YDS	QBH	NO	YDS	LG	TD	PD	FF	FR	YDS	ΤK	S	Α	FF	FR	S	Α
2018	Packers	14	4	16	13	3	0	0	0.0	0.0	0	0	0	0	0	0	0	0	0	8	6	2	0	0	0	0
2019	Packers	12	0	8	4	4	0	0	0.0	0.0	0	0	0	0	0	0	0	0	0	5	4	1	0	0	0	0
2020	Packers	7	0	5	4	1	0	0	0.0	0.0	0	0	0	0	0	0	1	0	0	3	3	0	1	0	0	0
NFL T	OTALS	33	4	29	21	8	0	0	0.0	0.0	0	0	0	0	0	0	1	0	0	16	13	3	1	0	0	0

### **OREN BURKS' NFL POSTSEASON DEFENSIVE STATISTICS**

							T	ACKL	ES.			IN	ITERC	EPT	10N	S	0.	. FU	MB			<b>S</b> 1			MI	SC
DATE	TEAM	GP	GS	TK	S	A	TFL	YDS	SK	YDS	QBH	NO	YDS	LG	TD	PD	FF	FR							S	Α
2019	Packers	2	0	3	0	3	0	0	0.0	0.0	0	0	0	0	0	0	0	0	0	3	2	1	0	0	0	0
NFL TO	DTALS	2	0	3	0	3	0	0	0.0	0.0	0	0	0	0	0	0	0	0	0	3	2	1	0	0	0	0

### SINGLE-GAME HIGHS: DEFENSIVE

Total Tackles	4 at Detroit Lions, Oct 07, 2018 3 vs. Oakland Raiders, Oct 20, 2019	Special Teams Tackles	2 at New Orleans Saints, Sep 27, 2020 2 at New York Giants, Dec 01, 2019
Forced Fumbles	2 more at 3. 1 at Houston Texans, Oct 25, 2020	Special Teams Forced Fumbles	2 more at 2. 1 at New Orleans Saints, Sep 27, 2020

DATE (					_ L	ACKL	.ES			INT	ERCI	PT	ION	S	0.	FUN	ИВ		<b>S</b> 1			MIS	C		
DATE	OPPONENT	P/S	TK	S A	SK	YDS	TFL	YDS	QBH	NO Y	YDS	LG	TD	PD	FF	FR \	rds	ТΚ	S A	FF I	FR	S	Α	W/L	SCORE
09/13 a	at Vikings	Р	0	00	0.0	0.0	0	0	0	0	0	0	0	0	0	0	0	0	00	0	0	0	0	W	43-34
09/20 l	Lions	Р	0	00	0.0	0.0	0	0	0	0	0	0	0	0	0	0	0	0	0 0	0	0	0	0	W	42-21
09/27 a	at Saints	Р	2	20	0.0	0.0	0	0	0	0	0	0	0	0	0	0	0	2	20	1	0	0	0	W	37-30
10/05 I	Falcons	Р	0	00	0.0	0.0	0	0	0	0	0	0	0	0	0	0	0	0	0 0	0	0	0	0	W	30-16
10/18 a	at Buccaneers	Р	1	10	0.0	0.0	0	0	0	0	0	0	0	0	0	0	0	1	10	0	0	0	0	L	10-38
10/25 a	at Texans	Р	2	11	0.0	0.0	0	0	0	0	0	0	0	0	1	0	0	0	0 0	0	0	0	0	W	35-20
11/01	Vikings	Р	0	00	0.0	0.0	0	0	0	0	0	0	0	0	0	0	0	0	0 0	0	0	0	0	L	22-28
2020 TO	TALS	7-0	5	41	0.0	0.0	0	0	0	0	0	0	0	0	1	0	0	3	30	1	0	0	0	5-2	



 $\bigcirc$ 

Ht: 6-3 | Wt: 314 | Born: October 4, 1995 | NFL Games Played/Started: 64/50 | Acquired: D1-16

### AT A GLANCE ...

- Earned his first trip to the Pro Bowl (injury replacement for Rams DT Aaron Donald) after a 2019 season where he started all 16 games, ranked No. 2 on the team with a career-high 89 tackles (52 solo) and tied his career high with six sacks.
- » Named a Pro Bowl alternate in 2018 after recording a career-high six sacks (No. 2 on the team) and finishing No. 3 on the team with 73 tackles (36 solo) despite missing three games.
- 73 tackles (36 solo) despite missing three games. » In 2017, started all 15 games he appeared in, leading the Green Bay defensive line in tackles (78) and ranking No. 2 in both sacks (4½) and solo tackles (39).
- » Played in all 16 games with two starts as a rookie (2016) and became the youngest player to appear in a season opener for the Packers since Arnie Herber (20 years old) in 1930.
- » Played in all 39 games in his three seasons at UCLA with 29 starts, opening the final 29 games of his career for the Bruins. Finished with 164 tackles (96 solo), seven sacks and 20½ tackles for a loss.
- » Earned third-team All-America honors from The Associated Press and first-team All-Pacific-12 recognition from the coaches and media as a junior in 2015.
- » Was named the CIF Eastern Division Defensive Player of the Year as a senior in 2012 at Wilmer Amina Carter High School in Rialto, Calif., where he posted 71 tackles, 11 sacks, five forced fumbles and a fumble recovery.

2020 SEASON: Has started all four games he has played in, recording 11 tackles (eight solo). Suffered a groin injury in the season opener and missed Weeks 2-4...At Minnesota (Sept. 13): Recorded two tackles (one solo) in 15 defensive snaps before suffering a groin injury that ended his day late in the second quarter...Vs. Detroit (Sept. 20): Inactive (groin)...At New Orleans (Sept. 27): Inactive (groin)...Vs. Atlanta (Oct. 5): Inactive (groin)...At Tampa Bay (Oct. 18): Returned from injury to start, and registered four tackles (two solo) while playing 41 defensive snaps and three plays on special teams...At Houston (Oct. 25): Led the defensive line with 43 defensive snaps, recording one solo tackle...Vs. Minnesota (Nov. 1): Saw action on 46 of 52 defensive plays and finished tied for No. 3 on the team with four solo tackles.

### **REGULAR SEASON COMPARISON: DEFENSIVE - SAN FRANCISCO 49ERS**

									TAC	KLES		Ν	<b>AISC</b>	
DATE OPP	W/L	GP/GS	TOT	SOLO	ASST	SACK	YDS.	INT	TFL	PD	QBH	TD	FF	FR
10/15/18 GB vs. SF	W	S	8	5	3	1.0	6	0	1	0	1	0	0	0
11/24/19 GB @ SF	L	S	3	3	0	0.0	0	0	1	0	1	0	0	0
TOTALS	1/1	2/2	11	8	3	1.0	6	0	2	0	2	0	0	0

### **POSTSEASON COMPARISON: DEFENSIVE - SAN FRANCISCO 49ERS**

									TAC	KLES		Ν	AISC	
DATE OPP	W/L	GP/GS	TOT	SOLO	ASST	SACK	YDS.	INT	TFL	PD	QBH	TD	FF	FR
1/19/20 GB @ SF	L	S	4	3	1	0.0	0	0	0	0	1	0	0	0
TOTALS	0/1	1/1	4	3	1	0.0	0	0	0	0	1	0	0	0

### KENNY CLARK'S NFL REGULAR SEASON DEFENSIVE STATISTICS

							ТА	CKLE	•			IN	TERC	сот	101	0	0.	EU.	MB			ST			MIS	20
DATE	TLAN	0.0	00	716	- 0					VDO	0.011	NIC.	VDO		101		_			714	_				_	
DATE	TEAM	GP	GS	TK	8	A	TFL	YDS	SK	YDS	ЦВН	NU	YDS	LG	TD	PD	FF	FR	YDS	IK	5	AL	F.	FR	S	A
2016	Packers	16	2	33	14	19	1	1	0.0	0.0	2	0	0	0	0	2	0	2	2	0	0	0	0	0	0	0
2017	Packers	15	15	78	39	39	6	24	4.5	26.5	6	0	0	0	0	1	2	0	0	0	0	0	0	0	0	0
2018	Packers	13	13	73	46	27	11	48	6.0	43.0	9	0	0	0	0	3	1	2	0	0	0	0	0	0	0	0
2019	Packers	16	16	89	52	37	11	34	6.0	36.5	28	0	0	0	0	0	1	0	0	0	0	0	0	0	0	0
2020	Packers	4	4	11	8	3	0	0	0.0	0.0	0	0	0	0	0	0	0	0	0	0	0	0	0	0	0	0
NFL TO	DTALS	64	50	284	159	125	29	107	16.5	106.0	45	0	0	0	0	6	4	4	2	0	0	0	0	0	0	0

#### KENNY CLARK'S NFL POSTSEASON DEFENSIVE STATISTICS

							T/	ACKLE	S			IN	TERC	EPT	ION	S	0.	FU	MB			ST	Ī		MI	SC
DATE	TEAM	GP	GS	TK	S	A	TFL	YDS	SK	YDS	QBH	NO	YDS	LG	TD	PD	FF	FR	YDS	ΤK	S	Α	FF	FR	S	Α
2016	Packers	3	0	9	5	4	1	2	0.0	0.0	0	0	0	0	0	0	0	0	0	0	0	0	0	0	0	0
2019	Packers	2	2	7	5	2	1	2	1.0	2.0	3	0	0	0	0	0	0	0	0	0	0	0	0	0	0	0
NFL T	OTALS	5	2	16	10	6	2	4	1.0	2.0	3	0	0	0	0	0	0	0	0	0	0	0	0	0	0	0

### SINGLE-GAME HIGHS: DEFENSIVE

Total Tackles	10 at Washington, Sep 23, 2018 10 at Minnesota Vikings, Oct 15, 2017	Forced Fumbles	1 vs. Minnesota Vikings, Sep 15, 2019 1 vs. Buffalo Bills, Sep 30, 2018
Sacks	2.0 vs. Chicago Bears, Dec 15, 2019		2 more at 1.
	2.0 at Los Angeles Rams, Oct 28, 2018 1 more at 2.0.	Fumble Recoveries	1 vs. Buffalo Bills, Sep 30, 2018 1 vs. Chicago Bears, Sep 09, 2018
Passes Defensed	1 vs. Arizona Cardinals, Dec 02, 2018		2 more at 1.
	1 at Washington, Sep 23, 2018 4 more at 1.	Tackles For Loss	4 at Los Angeles Rams, Oct 28, 2018 3 vs. Chicago Bears, Dec 15, 2019

					T	ACKI	LES			INT	FERCE	PT	ON	<u>s</u>	0.	FUN	1B	S	T		MIS	C		
DATE	OPPONENT	P/S	TK	S A	SK	YDS	TFL	YDS	QBH	NO	YDS	LG	rd f	PD	FF	FR Y	'DS	TK S A	FF	FR	S	A	W/L	SCORE
09/13	at Vikings	S	2	11	0.0	0.0	0	0	0	0	0	0	0	0	0	0	0	000	0	0	0	0	W	43-34
09/20	Lions								G	AME	INAC	TIV	E/IN	IJŪ	RY								W	42-21
09/27	at Saints								G/	AME	INAC	TIV	E/IN	IJU	RY								W	37-30
10/05	Falcons								G/	AME	INAC	TIV	E/IN	IJU	RY								W	30-16
10/18	at Buccaneers	S	4	22	0.0	0.0	0	0	0	0	0	0	0	0	0	0	0	000	0	0	0	0	L	10-38
10/25	at Texans	S	1	1 0	0.0	0.0	0	0	0	0	0	0	0	0	0	0	0	000	0	0	0	0	W	35-20
11/01	Vikings	S	4	4 0	0.0	0.0	0	0	0	0	0	0	0	0	0	0	0	000	0	0	0	0	L	22-28
2020 T	OTALS	4-4	11	83	0.0	0.0	0	0	0	0	0	0	0	0	0	0	0	000	0	0	0	0	5-2	

# MASON CROSBY 2 KICKER COLORADO Fourteenth NFL Season | Fourteenth Packers Structure



Ht: 6-1 | Wt: 207 | Born: September 3, 1984 | NFL Games Played/Started: 215/0 | Acquired: D6c-07

### AT A GLANCE ...

- » With 1,624 career points, ranks No. 1 on the all-time franchise scoring list, having surpassed K Ryan Longwell (1,054) in 2015. With 13 points in Week 3 at New Orleans, moved past Hall of Famer Lou Groza (1,608 career points) into No. 20 in NFL history in scoring.
- » Is the all-time franchise leader in field goals (338), 50-yard field goals (36) and extra points (610).
- » Has not missed a game in his career, playing in 214 straight contests in the regular season, the second-longest streak in franchise history (OB Brett Favre, 255). Currently ranks No. 2 among active NFL players in consecutive games played (Sam Koch, 230).
- » Has kicked the seven longest field goals in franchise history (58yarder in 2011, two 57-yarders in 2013, 56-yarders in 2010, 2011 and 2015, 55-yarder in 2014).
- » Tied a single-season franchise record for FG percentage when he connected on 22 of 24 field goals in 2019 (91.67 percent), matching K Jan Stenerud's mark set in 1981 (22 of 24).
- » Registered a franchise-record 10 straight 100-point seasons (2007-16), one of only three players in NFL history to register 100plus points in 10-plus consecutive seasons (Jason Elam, 16, 1993-2008; Adam Vinatieri, 13, 1996-2008).
- » Set a club record with 23 consecutive field goals made (2010-11), topping K Chris Jacke's mark of 17 straight in 1993.
- Is the only player in franchise history to record five FGs in a game three times in his career (Week 5 vs. Detroit in 2013, Week 11 at Minnesota in 2015, Week 2 vs. Minnesota in 2018).
- » Holds the NFL postseason record for most consecutive FGs made with 23 straight from 2010-16.
- » Has scored 143 points during his career in the postseason, No. 1 in team history and No. 5 in NFL playoff annals.

2020 SEASON: Has played in all seven games and has converted all nine field-goal attempts and 24 of 25 extra-point attempts...Has recorded touchbacks on 30 of 39 kickoffs (76.9 pct.)...At Minnesota (Sept. 13): Connected on both of his fieldgoal attempts (31, 43) and all five of his extra-point tries. His 11 points tied Detroit K Matt Prater for first among all NFL kickers in Week 1. Posted touchbacks on six of his eight kickoffs...Vs. Detroit (Sept. 20): Was true on two field-goal attempts (43, 35) and four extra points while recording touchbacks on seven of eight kickoffs...At New Orleans (Sept. 27): Converted all three field-goal attempts (52, 33, 49) and all four extra-point attempts to go along with five touchbacks on eight kickoffs. Became the first Packer since 1950 to score 10-plus points in each of the first three games of the season...Vs. Atlanta (Oct. 5): Made his lone field goal attempts. Also recorded four touchbacks on six kickoffs...At Tampa Bay (Oct. 18): Kicked a 39-yard field goal and an extra-point bile recording two touchbacks on three kickoffs...At Houston (Oct. 25): Was true on all five extra-point attempts while recording two touchbacks on three kickoffs...At Houston (Oct. 25): Was true on all five extra-point attempts while recording touchbacks on three kickoffs...At Houston (Oct. 25): Was true on all five extra-point attempts while recording touchbacks on three kickoffs...At Houston (Oct. 25): Was true on all five extra-point attempts while recording touchbacks on three kickoffs...At Houston (Oct. 25): Was true on all five extra-point attempts while recording touchbacks on three kickoffs...At Houston (Oct. 25): Was true on all five extra-point attempts while recording touchbacks on three kickoffs...At Houston (Oct. 25): Was true on all five extra-point attempts while recording touchbacks on three kickoffs...At Houston (Oct. 25): Was true on all five extra-point attempts but did not handle kickoff duties as he battled injuries to his calf and back.

### **REGULAR SEASON COMPARISON: KICKING - SAN FRANCISCO 49ERS**

DATE OPP	W/L	GP/GS	FGA	FGM	PCT	LONG	XPA	XPM	PTS	1-19	20-29	30-39	40-49	50+	KO	TB
11/22/09 GB vs. SF	W	Р	3	3	100%	27	3	3	12	0-0	1-1	0-0	0-0	0-0	6	2
12/5/10 GB vs. SF	W	Р	2	3	66.7%	43	4	4	10	0-0	1-1	0-0	0-0	0-0	7	0
10/4/15 GB @ SF	W	Р	1	2	50%	31	2	2	5	0-0	0-0	1-1	0-0	0-0	4	3
10/15/18 GB vs. SF	W	Р	4	4	100%	51	3	3	15	0-0	1-1	0-0	0-0	0-0	7	2
9/9/12 GB vs. SF	L	Р	0	0	0%	0	2	2	2	0-0	0-0	0-0	0-0	0-0	4	3
9/8/13 GB @ SF	L	Р	0	0	0%	0	4	4	4	0-0	0-0	0-0	0-0	0-0	0	0
11/24/19 GB @ SF	L	Р	0	0	0%	0	0	0	0	0-0	0-0	0-0	0-0	0-0	2	2
TOTALS	4/3	7/0	10	12	120%	51	18	18	48	0-0	3-3	1-1	0-0	0-0	30	12

#### **POSTSEASON COMPARISON: KICKING - SAN FRANCISCO 49ERS**

DATE OPP	W/L	GP/GS	FGA	FGM	PCT	LONG	XPA	XPM	PTS	1-19	20-29	30-39	40-49	50+	KO	TB
1/12/13 GB @ SF	L	Р	1	1	100%	31	4	4	7	0-0	0-0	1-1	0-0	0-0	6	4
1/5/14 GB vs. SF	L	Р	2	2	100%	34	2	2	8	0-0	1-1	0-0	0-0	0-0	4	1
1/19/20 GB @ SF	L	Р	0	0	0%	0	2	2	2	0-0	0-0	0-0	0-0	0-0	4	1
TOTALS	0/3	3/0	3	3	100%	34	8	8	17	0-0	1-1	1-1	0-0	0-0	14	6

## MASON CROSBY'S NFL REGULAR SEASON KICKING STATISTICS

DATE	TEAM	GP	FGM	FGA	PCT.	LG	XP	XPA	PCT.	BLK	PTS
2007	Packers	16	31	39	79.5	53	48	48	100.0	1	141
2008	Packers	16	27	34	79.4	53	46	46	100.0	2	127
2009	Packers	16	27	36	75.0	52	48	49	98.0	0	129
2010	Packers	16	22	28	78.6	56	46	46	100.0	2	112
2011	Packers	16	24	28	85.7	58	68	69	98.6	0	140
2012	Packers	16	21	33	63.6	54	50	50	100.0	0	113
2013	Packers	16	33	37	89.2	57	42	42	100.0	0	141
2014	Packers	16	27	33	81.8	55	53	55	96.4	3	134
2015	Packers	16	24	28	85.7	56	36	36	100.0	1	108
2016	Packers	16	26	30	86.7	53	44	47	93.6	1	122
2017	Packers	16	15	19	78.9	50	33	35	94.3	1	78
2018	Packers	16	30	37	81.1	53	34	36	94.4	0	124
2019	Packers	16	22	24	91.7	54	40	41	97.6	0	106
2020	Packers	7	9	9	100.0	52	24	25	96.0	0	51
NFL TO	DTALS	215	338	415	81.4	58	612	625	97.9	11	1,626

### MASON CROSBY'S NFL POSTSEASON KICKING STATISTICS

DATE	TEAM	GP	FGM	FGA	PCT.	LG	XP	XPA	PCT.	BLK	PTS
2007	Packers	2	2	2	100.0	37	8	8	100.0	0	14
2009	Packers	1	1	2	50.0	20	6	6	100.0	0	9
2010	Packers	4	3	4	75.0	43	16	16	100.0	0	25
2011	Packers	1	2	2	100.0	47	2	2	100.0	0	8
2012	Packers	2	2	2	100.0	31	7	7	100.0	0	13
2013	Packers	1	2	2	100.0	34	2	2	100.0	0	8
2014	Packers	2	7	7	100.0	48	3	3	100.0	0	24
2015	Packers	2	4	4	100.0	43	5	5	100.0	0	17
2016	Packers	3	3	4	75.0	56	10	10	100.0	0	19
2019	Packers	2	0	0	0.0	0	6	6	100.0	0	6
NFL TO	DTALS	20	26	29	89.7	56	65	65	100.0	0	143

MAS	ON CROS	BY'S NFL	REGUL	AR SEAS	SON FIE	LD-GOAL	ACCUR/	CY STAT	ISTICS		
DATE	TEAM	1-19	PCT.	20-29	PCT.	30-39	PCT.	40-49	PCT.	50+	PCT.
2007	Packers	1-1	100.0	8-8	100.0	10-11	90.9	9-14	64.3	3-5	60.0
2008	Packers	1-1	100.0	8-8	100.0	10-13	76.9	5-6	83.3	3-6	50.0
2009	Packers	1-1	100.0	13-13	100.0	7-9	77.8	4-7	57.1	2-6	33.3
2010	Packers	1-1	100.0	7-8	87.5	4-5	80.0	8-10	80.0	2-4	50.0
2011	Packers	1-1	100.0	4-5	80.0	14-14	100.0	3-5	60.0	2-3	66.7
2012	Packers	0-0	0.0	5-5	100.0	5-7	71.4	9-12	75.0	2-9	22.2
2013	Packers	1-1	100.0	13-13	100.0	8-8	100.0	6-8	75.0	5-7	71.4
2014	Packers	0-0	0.0	7-7	100.0	11-12	91.7	5-7	71.4	4-7	57.1
2015	Packers	1-1	100.0	7-7	100.0	4-4	100.0	8-11	72.7	4-5	80.0
2016	Packers	1-1	100.0	6-6	100.0	13-15	86.7	5-6	83.3	1-2	50.0
2017	Packers	0-0	0.0	8-8	100.0	2-4	50.0	4-4	100.0	1-3	33.3
2018	Packers	0-0	0.0	4-4	100.0	10-11	90.9	11-15	73.3	5-7	71.4
2019	Packers	1-1	100.0	2-2	100.0	11-11	100.0	7-8	87.5	1-2	50.0
2020	Packers	0-0	0.0	0-0	0.0	4-4	100.0	4-4	100.0	1-1	100.0
NFL T	DTALS	9-9	100.0	92-94	97.9	113-128	88.3	88-117	75.2	36-67	53.7

### MASON CROSBY'S NFL POSTSEASON FIELD-GOAL ACCURACY STATISTICS

DATE	TEAM	1-19	PCT.	20-29	PCT.	30-39	PCT.	40-49	PCT.	50+	PCT.
2007	Packers	0-0	0.0	0-0	0.0	2-2	100.0	0-0	0.0	0-0	0.0
2009	Packers	0-0	0.0	1-1	100.0	0-0	0.0	0-0	0.0	0-1	0.0
2010	Packers	0-0	0.0	1-1	100.0	1-1	100.0	1-1	100.0	0-1	0.0
2011	Packers	0-0	0.0	0-0	0.0	1-1	100.0	1-1	100.0	0-0	0.0
2012	Packers	0-0	0.0	1-1	100.0	1-1	100.0	0-0	0.0	0-0	0.0
2013	Packers	0-0	0.0	1-1	100.0	1-1	100.0	0-0	0.0	0-0	0.0
2014	Packers	2-2	100.0	0-0	0.0	1-1	100.0	4-4	100.0	0-0	0.0
2015	Packers	0-0	0.0	2-2	100.0	1-1	100.0	1-1	100.0	0-0	0.0
2016	Packers	0-0	0.0	0-0	0.0	1-1	100.0	0-1	0.0	2-2	100.0
2019	Packers	0-0	0.0	0-0	0.0	0-0	0.0	0-0	0.0	0-0	0.0
NFL TO	DTALS	2-2	100.0	6-6	100.0	9-9	100.0	7-8	87.5	2-4	50.0

#### SINGLE-GAME HIGHS: KICKER

Field Goals Made	5 vs. Minnesota Vikings, Sep 16, 2018 5 at Minnesota Vikings, Nov 22, 2015 1 more at 5.	PAT Attempts	7 vs. Chicago Bears, Nov 09, 2014 7 vs. Tennessee Titans, Dec 23, 2012 1 more at 7.
Field Goal Attempts	6 vs. Minnesota Vikings, Sep 16, 2018 5 at Detroit Lions, Oct 07, 2018 5 more at 5.	Points	17 vs. Minnesota Vikings, Sep 16, 2018 16 at Minnesota Vikings, Nov 22, 2015 2 more at 16.
Longest Field Goals Made	58 at Minnesota Vikings, Oct 23, 2011 57 at Dallas Cowboys, Dec 15, 2013 1 more at 57.	Special Teams Tackles	2 at Dallas Cowboys, Nov 29, 2007 1 at Dallas Cowboys, Oct 06, 2019 23 more at 1.
PATs Made	7 vs. Chicago Bears, Nov 09, 2014 7 vs. Tennessee Titans, Dec 23, 2012 1 more at 7.		

			FIELD GO	ALS			EXT	RA POINTS	;			
DATE OPPONENT		FGM	FGA	PCT	LG	ХР	XPA	PCT	BLK	PTS	W/L	SCORE
09/13 at Vikings	Р	2	2	100.0	43	5	5	100.0	0	11	W	43-34
09/20 Lions	Р	2	2	100.0	43	4	4	100.0	0	10	W	42-21
09/27 at Saints	Р	3	3	100.0	52	4	4	100.0	0	13	W	37-30
10/05 Falcons	Р	1	1	100.0	48	3	4	75.0	0	6	W	30-16
10/18 at Buccaneers	s P	1	1	100.0	39	1	1	100.0	0	4	L	10-38
10/25 at Texans	Р	0	0	0.0	0	5	5	100.0	0	5	W	35-20
11/01 Vikings	Р	0	0	0.0	0	2	2	100.0	0	2	L	22-28
2020 TOTALS	7	9	9	100.0	52	24	25	96.0	0	51	5-2	



Ht: 6-2 | Wt: 238 | Born: February 14, 1997 | NFL Games Played/Started: 2/1 | Acquired: D3-20

### AT A GLANCE ...

- » Last name is pronounced duh-gwa-rah.
- » Posted 1,117 receiving yards at the University of Cincinnati, joining Brent Celek (1,135 yards) as the only tight ends in school history to post 1,000-plus receiving yards.
- » Registered 92 career receptions, the most in school history by a tight end, with 77 of those catches coming in his final two seasons.
- » Earned first-team All-American Athletic Conference honors as a senior in 2019 after leading the Bearcats with 39 receptions for 504 yards (12.9 avg.) and seven TDs.
- >> His 504 receiving yards in 2019 were the second most in a season by a TE in school annals, trailing only Travis Kelce's 722 yards in 2012
- » Selected by the Packers in the third round (No. 94 overall) of the 2020 NFL Draft, the highest-drafted player out of the University of Cincinnati since Kelce was picked No. 61 overall by Kansas City in 2013.
- Posted 240 catches for 3,274 yards (13.6 avg.) and 42 TDs at Folsom (Calif.) High School, including 114 receptions for 1,671 yards (14.7 avg.) and 24 TDs as a senior as he earned all-state honors from MaxPreps.

2020 SEASON: Played in two games and had one reception for 12 yards...Placed on injured reserve on Oct. 13...At Minnesota (Sept. 13): Started and played 24 snaps in his NFL debut as the Packers opened the game with two tight ends. Became just the second rookie Green Bay TE since the 1970 AFL-NFL merger to start in the season opener (Richard Rodgers, 2014). Helped spring WR Allen Lazard for a 19-yard run late in the first quarter, taking out CB Mike Hughes and S Anthony Harris with a block. Posted his first career catch midway through the second Rodgers...Vs. Detroit (Sept. 20): Inactive (ankle/shin)...At New Orleans (Sept. 27): Inactive (ankle/shin)...At New Orleans (Sept. 27): Inactive (ankle)...Vs. Atlanta (Oct. 5): Played seven snaps on offense and one on special teams, but departed late in the fourth quarter with a significant knew injury.

### JOSIAH DEGUARA'S NFL REGULAR SEASON RUSHING/RECEIVING STATISTICS

					REC	EIVING				RUS	HING		
DATE	TEAM	GP	GS	NO.	YDS.	AVG.	LG	TD	NO.	YDS.	AVG.	LG	TD
2020	Packers	2	1	1	12	12.0	12	0	0	0	0.0	0	0
NFL T	OTALS	2	1	1	12	12.0	12	0	0	0	0.0	0	0

### JOSIAH DEGUARA'S NFL REGULAR SEASON RETURN STATISTICS

			KICKOFF	RETURNS					PUNT RETU	JRNS		
DATE	TEAM	RET.	YDS.	AVG.	LG	TD	NO.	FC	YDS.	AVG.	LG	TD
2020	Packers	0	0	0.0	0	0	0	0	0	0.0	0	0
NFL T	OTALS	0	0	0.0	0	0	0	0	0	0.0	0	0

#### SINGLE-GAME HIGHS: RUSHING/RECEIVING

Receptions Receiving Yards 1 at Minnesota Vikings, Sep 13, 2020 12 at Minnesota Vikings, Sep 13, 2020 Longest Receptions All-purpose yards 12 at Minnesota Vikings, Sep 13, 2020 12 at Minnesota Vikings, Sep 13, 2020

				REC	EIVING				RUS	SHING				
DATE	OPPONENT	P/S	NO.	YDS.	AVG.	LG	TD	NO.	YDS.	AVG.	LG	TD	W/L	SCORE
09/13	at Vikings	S	1	12	12.0	12	0	0	0	0.0	0	0	W	43-34
09/20	Lions					GAME	INACTI	VE/INJUR	ΙY				W	42-21
09/27	at Saints					GAME	INACTI	VE/INJUR	IY				W	37-30
10/05	Falcons	Р	0	0	0.0	0	0	0	0	0.0	0	0	W	30-16
10/18	at Buccaneers					INJU	JRED R	ESERVE					L	10-38
10/25	at Texans					INJU	JRED R	ESERVE					W	35-20
11/01	Vikings			INJURED RESERVE										22-28
2020 T	OTALS	2-1	1	12	12.0	12	0	0	0	0.0	0	0	5-2	

			l	KICKOFF	RETURI	NS .		,	Pl	UNT RET	URNS				
DATE	OPPONENT	P/S	RET	YDS	AVG	LG	TD	NO	FC	YDS	AVG	LG	TD	W/L	SCORE
09/13	at Vikings	S	0	0	0.0	0	0	0	0	0	0.0	0	0	W	43-34
09/20	Lions			GAME INACTIVE/INJURY GAME INACTIVE/INJURY											42-21
09/27	at Saints					GAN	IE INAC	TIVE/I	IJURY					W	37-30
10/05	Falcons	Р	0	0	0.0	0	0	0	0	0	0.0	0	0	W	30-16
10/18	at Buccaneers					11	JURED	RESE	RVE					L	10-38
10/25	at Texans					11	JURED	RESE	RVE					W	35-20
11/01	Vikings			INJURED RESERVE INJURED RESERVE										L	22-28
2020 T	OTALS	2-1	0	0	0.0	0	0	0	0	0	0.0	0	0	5-2	



Ht: 6-0 | Wt: 247 | Born: May 2, 1998 | NFL Games Played/Started: 7/0 | Acquired: D2-20

### AT A GLANCE ...

- » Was a three-time All-ACC first-team selection and finished his career as Boston College's all-time leader in rushing yards (4,238), rushing touchdowns (38) and all-purpose yards (4,618).
- » Registered 14 career 150-yard rushing games, the most by any ACC player over the last 20 seasons (Lamar Jackson, 13; Dalvin Cook, 12).
- » His four career 200-yard rushing games rank No. 4 in ACC history, while his 20 career 100-yard rushing games are tied for No. 7 in ACC annals and No. 2 in BC history.
   » Was one of only two FBS players (Wisconsin RB Jonathan Taylor)
- » Was one of only two FBS players (Wisconsin RB Jonathan Taylor) to finish in the top 15 in the country in rushing yards per game each of the last three seasons (2017-19).
- » Posted 1,000-plus yards rushing in each of his three seasons with the Eagles, becoming the first player in school history to register 1,000-plus yards in each of his first three seasons.
- Proceedings of the and the and the and the additional section of the Associated Press in 2019 after setting career highs in rushing attempts (318) and rushing yards (1,685), and tying his career best with 14 rushing Tbs.
- » Attended Lawrence Academy in Groton, Mass., where he was named the 2015 NEPSAC Class B co-Player of the Year after leading his team to the ISL and Wayne Sanborn titles.

2020 SEASON: Has appeared in all seven games and has 97 rushing yards on 23 carries (4.2 avg.)...At Minnesota (Sept. 13): Carried the ball two times for 14 yards (7.0 avg.) in his NFL debut, appearing on five plays. First NFL carry came in the second quarter as he picked up 6 yards...Vs. Detroit (Sept. 20): Had 17 rushing yards on five carries (3.4 avg.), including a career-long 12-yard run on Green Bay's final possession...At New Orleans (Sept. 27): Appeared on six plays on special teams...Vs. Atlanta (Oct. 5): Played three snaps on offense and six on special teams and posted a 3-yard carry...At Tampa Bay (Oct. 18): Posted a season-high 31 yards on five carries (6.2 avg.), highlighted by a career-long 20-yard run in the fourth quarter...At Houston (Oct. 25): Carried the ball five times for 11 yards (2.2 avg.) in 14 snaps of action on offense...Vs. Minnesota (Nov. 1): Rushed for 21 yards on five carries (2.2 avg.).

#### AJ DILLON'S NFL REGULAR SEASON RUSHING/RECEIVING STATISTICS

					RU	SHING				REC	EIVING		
DATE	TEAM	GP	GS	NO.	YDS.	AVG.	LG	TD	NO.	YDS.	AVG.	LG	TD
2020	Packers	7	0	23	97	4.2	20	0	1	16	16.0	16	0
NFL T	OTALS	7	0	23	97	4.2	20	0	1	16	16.0	16	0

### AJ DILLON'S NFL REGULAR SEASON RETURN STATISTICS

			KICKOFF	RETURNS					PUNT RETU	JRNS		
DATE	TEAM	RET.	YDS.	AVG.	LG	TD	NO.	FC	YDS.	AVG.	LG	TD
2020	Packers	0	0	0.0	0	0	0	0	0	0.0	0	0
NFL TO	OTALS	0	0	0.0	0	0	0	0	0	0.0	0	0

#### SINGLE-GAME HIGHS: RUSHING/RECEIVING

Rush Attempts	5 vs. Minnesota Vikings, Nov 01, 2020 5 at Houston Texans, Oct 25, 2020 2 more at 5.
Rushing Yards	31 at Tampa Bay Buccaneers, Oct 18, 2020 21 vs. Minnesota Vikings, Nov 01, 2020
Longest Runs	20 at Tampa Bay Buccaneers, Oct 18, 2020 12 vs. Detroit Lions, Sep 20, 2020
Receptions	1 vs. Minnesota Vikings, Nov 01, 2020

Receiving Yards Longest Receptions All-purpose yards 16 vs. Minnesota Vikings, Nov 01, 2020 16 vs. Minnesota Vikings, Nov 01, 2020 37 vs. Minnesota Vikings, Nov 01, 2020 31 at Tampa Bay Buccaneers, Oct 18, 2020

				RU	SHING				REC	EIVING				
DATE	OPPONENT	P/S	NO.	YDS.	AVG.	LG	TD	NO.	YDS.	AVG.	LG	TD	W/L	SCORE
09/13	at Vikings	Р	2	14	7.0	8	0	0	0	0.0	0	0	W	43-34
09/20	Lions	Р	5	17	3.4	12	0	0	0	0.0	0	0	W	42-21
09/27	at Saints	Р	0	0	0.0	0	0	0	0	0.0	0	0	W	37-30
10/05	Falcons	Р	1	3	3.0	3	0	0	0	0.0	0	0	W	30-16
10/18	at Buccaneers	Р	5	31	6.2	20	0	0	0	0.0	0	0	L	10-38
10/25	at Texans	Р	5	11	2.2	5	0	0	0	0.0	0	0	W	35-20
11/01	Vikings	Р	5	21	4.2	8	0	1	16	16.0	16	0	L	22-28
2020 T	OTALS	7-0	23	97	4.2	20	0	1	16	16.0	16	0	5-2	



Ht: 6-1 | Wt: 187 | Born: January 3, 1996 | Acquired: FA-19

Re-signed by Green Bay on Jan. 21, 2020...Spent his entire rookie season in 2019 on the Packers' practice squad...Was released by Green Bay on Aug. 31 and signed to the Packers' practice squad on Sept. 1...Originally signed with the team as an undrafted free agent on May 3, 2019...A wide receiver in college, he played in 26 games with two starts at Colorado from 2016-18 and totaled 20 receptions for 335 yards (16.8 avg.) and two touchdowns...Began his collegiate career at East Central (Miss.) Community College, where he played for two seasons (2014-15)...Appeared in all 12 games with one start as a redshirt senior in 2018 for the Buffalces, posting 12 receptions for 161 yards (13.4 avg.) and five special teams tackles...Earned the Derek Singleton Award, an accolade given by the Colorado coaching staft to the player who shows the most spirit, dedication and enthusiasm...Recistered season highs with five receptions and enthusiasm...Registered season highs with five receptions for 82 yards (16.4 avg.) at Arizona (Nov. 2)...Tallied two catches for 10 yards (5.0 avg.) vs. Utah (Nov. 17) in his lone start...Haled in a season-long 26-yard reception at California (Nov. 24) in the season finale...Redshirted in 2017 and was wurded by Erd Casetti Juned for the mert increase awarded the Fred Casotti Award for the most improved offensive awaroed the Fred Lasotti Award for the most improved offensive back during spring practices by the coaches... Played in all 14 games with one start as a junior in 2016, totaling eight receptions for 174 yards (21.8 avg.) and two TDs and a tackle on special teams...Scored on each of his first two receptions as a Buffalo, a career-long 69-yard TD in the second quarter and a 19-yard TD in the third quarter vs. Idaho State (Sept. 10)...Caught a 16-yard pass at Michigan (Sept. 17) that moved Colorado to the Wolverines' 6-yard line and set up a Buffalo TD...Posted two

Re-signed by Green Bay on Jan. 21, 2020...Spent his entire receptions for 38 yards (19.0 avg.) vs. Utah (Nov. 26) in his lone rookie season in 2019 on the Packers' practice squad...Was start...Totaled 59 receptions for 885 yards (15.0 avg.) and 10 released by Green Bay on Aug. 31 and signed to the Packers' TDs in two seasons playing at East Central (Miss.) Community practice squad on Sept. 1...Originally signed with the team as an College...Posted 38 receptions for 607 yards (16.0 avg.) and College...Posted 38 receptions for 607 yards (16.0 avg.) and eight TDs as a sophomore in 2015, earning him first-team South all-state honors from the Mississippi Association of Community and Junior Colleges and first-team honors on the National Junior College Athletic Association All-Region 23 Team...Hauled in five receptions for 132 yards (26.4 avg.) and a TD in a win vs. Coahoma (Sept. 3)...Tallide eight catches for 88 yards (11.0 avg.) and two TDs the following week at Mississippi Gulf Coast (Sept. and two LDs the following week at Mississippi Guil Coast (Sept. 10)...Recorded six receptions for 106 yards (17.7 avg.) and two TDs vs. Hinds (Oct. 1)...As a freshman in 2014, posted 21 receptions for 278 yards (13.2 avg.) and two TDs...Graduated from Colorado with a degree in sociology and a minor in ethnic studies...Earned an associate degree from East Central in Describer 2015. December 2015...Attended Dollarway High School in Pine Bluff, Ark., where he was an all-state performer in football, basketball and track...In football, was named the defensive player of the year in the Southeast Arkansas region in 2013 after posting eight INTs with two returned for TDs and 23 passes defensed as a CB...On offense as a WR, hauled in 30 receptions for 650 yards (21.7 avg.) and 12 TDs...Helped the team finish as a 4A state (21.7 avg.) and 12 105...nepber the team finish as 4 A state semifinalist with a 13-1 record...Also placed second in the state in the high jump as a senior...Twin brother, Kamaree, played linebacker at Arkansas-Pine Bluff...Has a daughter, A Kyre...Name pronounced kay-be-on N-toe...Lives in Pine Bluff. Ark. ... Given name Kabion Jaguell Ento; born in Pine Bluff, Ark.

2020 GAME-BY-GAME REGULAR SEASON STATISTICS (PACKERS)

					-				-			-	_	-,									
				T	ACKLI	ES			INTE	RCE	PTIO	NS	0.	FUM	B		<b>S</b> 1			MISC	;		
DATE	OPPONENT	P/S	TK S A	SK	YDS 1	FL	YDS	QBH	NO Y	DS L	.G TD	PD	FF	FR Y	DS	TK	S A	FF F	R	S /	١	W/L	SCORE
09/13	at Vikings								INJU	RED	RESE	RVE										W	43-34
09/20	Lions																	W	42-21				
09/27	at Saints			INJURED RESERVE														W	37-30				
10/05	Falcons			INJURED RESERVE INJURED RESERVE														W	30-16				
10/18	at Buccaneers								INJU	RED	RESE	RVE										L	10-38
10/25	at Texans								INJU	RED	RESE	RVE	Ξ.									W	35-20
11/01	Vikings								INJU	RED	RESE	RVE										L	22-28
2020 T	OTALS		000	0.0	0.0	0	0	0	0	0	0 0	0	0	0	0	0	0 0	0	0	0 (	D	5-2	



 $\mathbf{C}$ 

Ht: 5-10 | Wt: 192 | Born: October 7, 1993 | NFL Games Played/Started: 40/0 | Acquired: W (JAX)-19

### AT A GLANCE ...

- » Appeared in the final four regular-season games and both postseason contests for the Packers last season after being claimed off waivers from Jacksonville on Dec. 3.
- » Had four punt returns for 51 yards (12.8 avg.) vs. Washington (Dec. 8) in his Green Bay debut, the first time a Packer had four punt returns of 10-plus yards in a game since WR Derrick Mayes posted four at Minnesota on Dec. 1, 1997.
- Before joining the Packers, played in 31 regular-season games with the Houston Texans (2016-18) and the Jacksonville Jaguars (2019).
- » Appeared in 12 games as a rookie for Houston in 2016, finishing No. 3 in the AFC and No. 8 in the NFL with an average of 9.7 yards on punt returns (27 returns for 261 yards).
- » Finished his San Jose State career ranked No. 1 in school history in all-purpose yards (6,146), kickoff return yards (2,374) and kickoff return TDs (three) and No. 2 in rushing yards (2,803).
- » As a senior in 2015, ranked No. 11 in the country with a schoolrecord 1,601 rushing yards and No. 2 in the nation with a schoolrecord 2,637 all-purpose yards.

2020 SEASON: Has appeared in five games and has 43 rushing yards on four carries (10.8 avg.) and six receptions for 33 yards (5.5 avg.)...Has returned four punts for 20 yards (5.0 avg.) with seven fair catches and seven kickoffs for 136 yards (19.4 avg.)...Was inactive for two contests (wrist)...At Minnesota (Sept. 13): Posted a career-high 38 rushing yards on just three carries (12.7 avg.), highlighted by a career-long 21-yard run early the fourth quarter to the Minnesota 46. Also had a 6-yard reception, a kickoff return for 18 yards and a punt return for zero yards...VS. Detroit (Sept. 20): Recorded a 4-yard catch and two kickoff returns for 34 yards (17.0 avg.) before departing the game in the fourth quarter (concussion evaluation)...At More Oreans (Sept. 27): Had a 5-yard carry, two receptions for 8 yards (4.0 avg.) and two kickoff returns for 30 yards (15.0 avg.), ...ya Atlanta (Oct. 5): Posted an 8-yard reception, an 11-yard punt return and two kickoff returns for 54 yards (27.0 avg.), highlighted by a season-long 34-yard return in the third quarter...At Tampa Bay (Oct. 18): Inactive (wrist)...At Houston (Oct. 25): Inactive (wrist)...Ws. Minnesota (Nov. 1): Posted a 7-yard reception and returned one punt for 9 yards.

### TYLER ERVIN'S NFL REGULAR SEASON RUSHING/RECEIVING STATISTICS

					RU	SHING				REC	EIVING		
DATE	TEAM	GP	GS	NO.	YDS.	AVG.	LG	TD	NO.	YDS.	AVG.	LG	TD
2016	Texans	12	0	1	3	3.0	3	0	3	18	6.0	9	0
2017	Texans	4	0	4	12	3.0	6	0	8	38	4.8	7	0
2018	Texans	9	0	0	0	0.0	0	0	3	35	11.7	19	0
2019	Jaguars	6	0	0	0	0.0	0	0	0	0	0.0	0	0
2019	Packers	4	0	1	10	10.0	10	0	2	11	5.5	6	0
2019	TOTAL	10	0	1	10	10.0	10	0	2	11	5.5	6	0
2020	Packers	5	0	4	43	10.8	21	0	6	33	5.5	8	0
NFL TO	OTALS	40	0	10	68	6.8	21	0	22	135	6.1	19	0

### TYLER ERVIN'S NFL POSTSEASON RUSHING/RECEIVING STATISTICS

					RUS	SHING				REC	EIVING		
DATE	TEAM	GP	GS	NO.	YDS.	AVG.	LG	TD	NO.	YDS.	AVG.	LG	TD
2016	Texans	2	0	0	0	0.0	0	0	0	0	0.0	0	0
2019	Packers	2	0	2	25	12.5	18	0	1	7	7.0	7	0
NFL T	OTALS	4	0	2	25	12.5	18	0	1	7	7.0	7	0

### TYLER ERVIN'S NFL REGULAR SEASON RETURN STATISTICS

			KICKOFF	RETURNS					PUNT RET	URNS		
DATE	TEAM	RET.	YDS.	AVG.	LG	TD	NO.	FC	YDS.	AVG.	LG	TD
2016	Texans	14	263	18.8	33	0	27	23	261	9.7	57	0
2017	Texans	5	93	18.6	24	0	8	4	60	7.5	21	0
2018	Texans	10	253	25.3	36	0	21	7	175	8.3	27	0
2019	Jaguars	5	107	21.4	25	0	5	0	9	1.8	6	0
2019	Packers	6	160	26.7	45	0	11	10	106	9.6	18	0
2019	TOTAL	11	267	24.3	45	0	16	10	115	7.2	18	0
2020	Packers	7	136	19.4	34	0	4	7	20	5.0	11	0
NFL T	OTALS	47	1,012	21.5	45	0	76	51	631	8.3	57	0

			KICKOFI	F RETURNS	5				PUNT RETI	JRNS		
DATE	TEAM	RET.	YDS.	AVG.	LG	TD	NO.	FC	YDS.	AVG.	LG	TD
2016	Texans	1	14	14.0	14	0	4	2	23	5.8	16	0
2019	Packers	3	41	13.7	23	0	1	3	6	6.0	6	0
NFL T	DTALS	4	55	13.8	23	0	5	5	29	5.8	16	0

# SINGLE-GAME HIGHS: RUSHING/RECEIVING

Rush Attempts	2 at Minnasota Vikings, San 12, 2020	Kickoff Return Yards	156 at New England Patriots, Sep 09, 2018
Rusii Allempis	3 at Minnesota Vikings, Sep 13, 2020	KICKUII HELUFII TAFUS	
	3 vs. Jacksonville Jaguars, Sep 10, 2017		89 at Detroit Lions, Dec 29, 2019
Rushing Yards	38 at Minnesota Vikings, Sep 13, 2020	Longest Kickoff Return	45 vs. Chicago Bears, Dec 15, 2019
	10 at Detroit Lions, Dec 29, 2019		36 at New England Patriots, Sep 09, 2018
Longest Runs	21 at Minnesota Vikings, Sep 13, 2020	Fair Catches	5 at New England Patriots, Sep 22, 2016
	12 at Minnesota Vikings, Sep 13, 2020		4 at Minnesota Vikings, Dec 23, 2019
Receptions	4 vs. Jacksonville Jaguars, Sep 10, 2017		2 more at 4.
	3 at Cincinnati Bengals, Sep 14, 2017	Punt Return Yards	57 at Jacksonville Jaguars, Nov 13, 2016
Receiving Yards	19 at Jacksonville Jaguars, Oct 21, 2018		51 vs. Washington, Dec 08, 2019
	18 vs. Jacksonville Jaguars, Sep 10, 2017	Longest Punt Return	57 at Jacksonville Jaguars, Nov 13, 2016
Longest Receptions	19 at Jacksonville Jaguars, Oct 21, 2018		27 vs. New York Giants, Sep 23, 2018
	12 at New England Patriots, Sep 09, 2018	Punt Returns	4 at Minnesota Vikings, Dec 23, 2019
All-purpose yards	188 at New England Patriots, Sep 09, 2018		4 vs. Washington, Dec 08, 2019
	121 at Detroit Lions, Dec 29, 2019		4 more at 4.
Kickoff Returns	5 at New England Patriots, Sep 09, 2018	Special Teams Tackles	1 at New England Patriots, Sep 24, 2017
	4 at Detroit Lions, Dec 29, 2019		1 at Jacksonville Jaguars, Nov 13, 2016

...3 more at 1. Miscellaneous Tackles 1 at Minnesota Vikings, Dec 23, 2019

# 2020 GAME-BY-GAME REGULAR SEASON STATISTICS (PACKERS)

				RUS	SHING				REC	EIVING				
DATE	OPPONENT	P/S	NO.	YDS.	AVG.	LG	TD	NO.	YDS.	AVG.	LG	TD	W/L	SCORE
09/13	at Vikings	Р	3	38	12.7	21	0	1	6	6.0	6	0	W	43-34
09/20	Lions	Р	0	0	0.0	0	0	1	4	4.0	4	0	W	42-21
09/27	at Saints	Р	1	5	5.0	5	0	2	8	4.0	5	0	W	37-30
10/05	Falcons	Р	0	0	0.0	0	0	1	8	8.0	8	0	W	30-16
10/18	at Buccaneers					GAME	INACTIV	/E/INJUR	Y				L	10-38
10/25	at Texans					GAME	INACTI	/E/INJUR	Y				W	35-20
11/01	Vikings	Р	0	0	0.0	0	0	1	7	7.0	7	0	L	22-28
2020 T	OTALS	5-0	4	43	10.8	21	0	6	33	5.5	8	0	5-2	

				KICKOFF	RETURI	NS		-	P	UNT RET	URNS				
DATE	OPPONENT	P/S	RET	YDS	AVG	LG	TD	NO	FC	YDS	AVG	LG	TD	W/L	SCORE
09/13	at Vikings	Р	1	18	18.0	18	0	1	1	0	0.0	0	0	W	43-34
09/20	Lions	Р	2	34	17.0	19	0	1	2	0	0.0	0	0	W	42-21
09/27	at Saints	Р	2	30	15.0	17	0	0	3	0	0.0	0	0	W	37-30
10/05	Falcons	Ρ	2	54	27.0	34	0	1	1	11	11.0	11	0	W	30-16
10/18	at Buccaneers					GAN	IE INÁC	TIVE/IN	IJURY					L	10-38
10/25	at Texans					GAN	ie inac	TIVE/IN	IJURY					W	35-20
11/01	Vikings	Р	0	0	0.0	0	0	1	0	9	9.0	9	0	L	22-28
2020 T	OTALS	5-0	7	136	19.4	34	0	4	7	20	5.0	11	0	5-2	



Ht: 6-4 | Wt: 257 | Born: July 28, 1999 | NFL Games Played/Started: 7/0 | Acquired: D7b-20

# AT A GLANCE ...

- » Was drafted by the Packers with the second of two selections in the seventh round (No. 242 overall), a pick obtained from Baltimore in 2018 in exchange for RB Ty Montgomery.
- » Appeared in 38 games with 24 starts at defensive end during his three seasons at Miami, recording 106 tackles (46 solo), 29 tackles for a loss, 12½ sacks, four fumble recoveries, four forced fumbles and five passes defensed.
- Played in 12 games with 11 starts as a junior in 2019 and posted 37 tackles (21 solo), nine tackles for a loss, five sacks and two forced fumbles.
- » Started all 13 games as a sophomore in 2018 and registered a career-high 60 tackles (20 solo), a career-best 17 tackles for a loss and a career-high 5½ sacks.
- » Ranked No. 4 in the Atlantic Coast Conference and No. 2 on the team with the 17 tackles for a loss in 2018.
- » As a senior at Lake Worth (Fla.) Community High School, posted a school-record 18 sacks, 97 tackles and 59 tackles for a loss.
- » Became just the second defensive player from the University of Miami (Fla.) to be drafted by the Packers, joining LB Bob McDougal (ninth round, 1947).

2020 SEASON: Has played in all seven contests...At Minnesota (Sept. 13): Played in his first NFL game, seeing action on defense (six snaps) and special teams (two snaps)...Vs. Detroil (Sept. 20): Saw action for two snaps on defense...At New Orleans (Sept. 27): Due to injuries, saw increased action on defense, playing in 16 snaps while also seeing action on one play on special teams. Recorded first career solo tackle on defense...Ns. Atlanta (Oct. 5): Played on a season-high 24 defensive snaps...At Tampa Bay (Oct. 18): Saw action on 16 defensive plays, registering a career-best three tackles (two solo)...At Houston (Oct. 25): Played seven snaps on defense and eight on special teams...Vs. Minnesota (Nov. 1): Saw action on five special teams plays but din ot record a statistic.

#### JONATHAN GARVIN'S NFL REGULAR SEASON DEFENSIVE STATISTICS

							T	ACKL	ES			IN	ITERC	EPT	ION	S	0	. FU	MB			ST			MI	SC
DATE	TEAM	GP	GS	ТΚ	S	A	TFL	YDS	SK	YDS	QBH	NO	YDS	LG	TD	PD	FF	FR	YDS	ТΚ	S	Α	FF	FR	S	Α
2020	Packers	7	0	4	2	2	0	0	0.0	0.0	0	0	0	0	0	0	0	0	0	0	0	0	0	0	0	0
NFL T	OTALS	7	0	4	2	2	0	0	0.0	0.0	0	0	0	0	0	0	0	0	0	0	0	0	0	0	0	0

# SINGLE-GAME HIGHS: DEFENSIVE

Total Tackles

3 at Tampa Bay Buccaneers, Oct 18, 2020 1 at New Orleans Saints, Sep 27, 2020

					T.	ACK	LES			INT	ERC	EPT	ION	S	0.	FU	MB		8	Т		MIS	C		
DATE	OPPONENT	P/S	TK S	S A	SK	YDS	TFL	YDS	QBH	NO	YDS	LG	TD	PD	FF	FR	YDS	TK	S A	FF	FR	S	A	W/L	SCORE
09/13	at Vikings	Р	0 (	0 0	0.0	0.0	0	0	0	0	0	0	0	0	0	0	0	0	0 0	0	0	0	0	W	43-34
09/20	Lions	Р	0 (	0 0	0.0	0.0	0	0	0	0	0	0	0	0	0	0	0	0	0 0	0	0	0	0	W	42-21
09/27	at Saints	Р	1 .	10	0.0	0.0	0	0	0	0	0	0	0	0	0	0	0	0	0 0	0	0	0	0	W	37-30
10/05	Falcons	Р	0 (	0 0	0.0	0.0	0	0	0	0	0	0	0	0	0	0	0	0	0 0	0	0	0	0	W	30-16
10/18	at Buccaneers	Р	3 .	12	0.0	0.0	0	0	0	0	0	0	0	0	0	0	0	0	0 0	0	0	0	0	L	10-38
10/25	at Texans	Р	0 (	0 0	0.0	0.0	0	0	0	0	0	0	0	0	0	0	0	0	0 0	0	0	0	0	W	35-20
11/01	Vikings	Р	0 (	0 0	0.0	0.0	0	0	0	0	0	0	0	0	0	0	0	0	0 0	0	0	0	0	L	22-28
2020 T	2020 TOTALS		4 2	22	0.0	0.0	0	0	0	0	0	0	0	0	0	0	0	0	0 0	0	0	0	0	5-2	



 $\mathbf{C}$ 

Ht: 6-5 | Wt: 277 | Born: December 3, 1997 | NFL Games Played/Started: 22/1 | Acquired: D1a-19

# AT A GLANCE ...

- » Ranks No. 2 on the team with five QB hits in 2020 and ranks No. 3 on the team with 1.5 sacks.
- » Played in all 16 games as a rookie and finished No. 5 on the team with 19 OB pressures. Also registered 30 tackles (14 solo), two sacks, three tackles for a loss, a fumble recovery and seven QB hits.
- » Appeared in both 2019 playoff contests and registered two tackles (both assisted) and a QB pressure.
- Barned first-team All-Big Ten recognition from the league's coaches as a sophomore and as a junior at the University of Michigan, also earning second-team honors from *The Associated Press* in both of those seasons.
- » Was part of Michigan defenses that ranked in the top five in the country in total defense in all three of his seasons with the Wolverines (No. 2 in 2018, No. 3 in 2017, No. 1 in 2016).
- Was named the 2015 All-USA Defensive Player of the Year by USA Today following his senior season at Paramus Catholic (N.J.) High School and was rated as the top prospect in the nation by Rivals.com, Scout.com and ESPN.

2020 SEASON: Has seen action in six games with one start, registering nine tackles (four solo), five QB hits (No. 2 on the

team), 1.5 sacks (No. 3 on the team) and a tackle for a loss...Missed Week 4 with an ankle injury...At Minnesota (Sept. 13): Posted two tackles (one solo) and two QB hits while playing 32 snaps on defense and one on special teams. Hit QB Kirk Cousins late in the second quarter and with just under 10 minutes to go in the fourth quarter, with both plays resulting in incompletions...Vs. Detroit (Sept. 20): Played 33 snaps on defense and one on special teams, recording four tackles (two solo), a team-high 1.5 sacks, a tackle for a loss and was tied for the team lead with two UB hits. In the third quarter, pressured OB Matt Stafford on a play that resulted in an interception returned 7 yards for a TD. Sacked Stafford in the fourth quarter to force a third-and-30 the Lions did not convert and Detroit punted on fourth down. With just over three minutes to play in the game, split a sack of Stafford with LB Preston Smith to force a fourth-and-16 the Lions did not convert...At New Orleans (Sept. 27): Suffered an ankle injury during the game that limited him to 18 snaps on defense and two on special teams, recording non 44 defensive snaps and three special teams J. Staffords (Nov. 1): Played 28 of 52 defensive snaps as well as one play on special teams.

#### RASHAN GARY'S NFL REGULAR SEASON DEFENSIVE STATISTICS

						TA	CKLE	S			IN	TERC	EPT	ION	8	0.	FU	MB		_	ST			MI	SC
DATE	TEAM	GP	GS TK	S	Α	TFL	YDS	SK	YDS	QBH	NO	YDS	LG	TD	PD	FF	FR	YDS	TK	S	Α	FF	FR	S	Α
2019	Packers	16	0 30	14	16	3	16	2.0	13.0	7	0	0	0	0	0	0	1	0	0	0	0	0	0	0	0
2020	Packers	6	1 9	4	5	1	10	1.5	12.5	5	0	0	0	0	0	0	0	0	0	0	0	0	0	0	0
NFL T	OTALS	22	1 39	18	21	4	26	3.5	25.5	12	0	0	0	0	0	0	1	0	0	0	0	0	0	0	0

# **RASHAN GARY'S NFL POSTSEASON DEFENSIVE STATISTICS**

							т	ACKI	56			IN	ITERC	EDT	10 N	9	0	EU	MR			\$1			MI	90
DATE	TEAM	GP	GS	TK	S	A .				YDS	OBH										S	A	FF	FR	S	A
2019	Packers	2		2			0				0															
NFL TO	DTALS	2	0	2	0	2	0	0	0.0	0.0	0	0	0	0	0	0	0	0	0	0	0	0	0	0	0	0

#### SINGLE-GAME HIGHS: DEFENSIVE

Total Tackles	6 vs. Denver Broncos, Sep 22, 2019 4 vs. Detroit Lions, Sep 20, 2020 2 more at 4.
Sacks	1.5 vs. Detroit Lions, Sep 20, 2020 1.0 vs. Chicago Bears, Dec 15, 2019 1 more at 1.0.

Fumble Recoveries Tackles For Loss 1 vs. Denver Broncos, Sep 22, 2019 1 vs. Detroit Lions, Sep 20, 2020 1 vs. Chicago Bears, Dec 15, 2019 ...2 more at 1.

					1	ACKL	.ES			INT	FERCI	PT	ION	S	0.	FUI	VIB		S	Т		MIS	C		
DATE	OPPONENT	P/S	TK	S A	SK	YDS	TFL	YDS	QBH	NO	YDS	LG	TD	PD	FF	FR	YDS	ТΚ	S A	FF	FR	S	A	W/L	SCORE
09/13	at Vikings	Р	2	11	0.0	0.0	0	0	2	0	0	0	0	0	0	0	0	0	0 0	0	0	0	0	W	43-34
09/20	Lions	Р	4	22	1.5	12.5	1	10	2	0	0	0	0	0	0	0	0	0	0 0	0	0	0	0	W	42-21
09/27	at Saints	S	1	01	0.0	0.0	0	0	0	0	0	0	0	0	0	0	0	0	0 0	0	0	0	0	W	37-30
10/05	Falcons								G/	AME	INAC	TIV	E/IN	IJŪ	RY									W	30-16
10/18	at Buccaneers	Ρ	2	11	0.0	0.0	0	0	1	0	0	0	0	0	0	0	0	0	0 0	0	0	0	0	L	10-38
10/25	at Texans	Ρ	0	0 0	0.0	0.0	0	0	0	0	0	0	0	0	0	0	0	0	0 0	0	0	0	0	W	35-20
11/01	Vikings	Р	0	0 0	0.0	0.0	0	0	0	0	0	0	0	0	0	0	0	0	0 0	0	0	0	0	L	22-28
2020 T	OTALS	6-1	9	45	1.5	12.5	1	10	5	0	0	0	0	0	0	0	0	0	0 0	0	0	0	0	5-2	



Ht: 5-11 | Wt: 197 | Born: February 2, 1995 | NFL Games Played/Started: 15/1 | Acquired: FA-18

# AT A GLANCE ...

- » Played in two games with one start last season and posted seven tackles (four solo) and a pass defensed before being placed on injured reserve (ankle) on Sept. 16, 2019. Was activated from injured reserve on Jan. 18, 2020, but was inactive for the NFC Championship Game.
- » Played in eight games as a rookie before being placed on injured reserve (ankle) on Dec. 8, 2018. Registered three tackles (two solo), a sack and a pass defensed on defense as well as contributing on special teams with five tackles, a forced fumble and a 26-yard carry on a fake punt.
- » Started 39 of 58 games played in five years for James Madison, amassing 292 tackles (161 solo) and five tackles for a loss. Posted 34 passes defensed as well as 14 interceptions for 258 return yards, both school records.
- » Was a first-team All-Colonial Athletic Association honoree as a fifth-year senior in 2017 after posting 82 tackles (44 solo), five interceptions, 12 passes defensed, a forced fumble and a fumble recovery.
- » Attended First Colonial (Virginia Beach, Va.) High School, where he lettered at RB, WR, CB and S for one season. Intercepted five passes on defense and had 900 yards of total offense and five TDs as a WR in his lone varsity season, earning first-team AII-Beach District honors.

2020 SEASON: Has played in five games and has posted 19 tackles (13 solo), one sack, one tackle for a loss, one quarterback hit and two passes defensed...Also has two tackles on special teams...Was inactive in Week 1 (quadricep) and Week 8 (oblique)...At Minnesota (Sept. 13): Inactive (quadricep)...Vs. Detroit (Sept. 20): Played on 21 snaps on defense and four snaps on special teams in his season debut, making two tackles (obth solo) on defense...At New Orleans (Sept. 27): Saw action on six plays on defense and 12 plays on special teams, making one assisted tackle on defense...Vs. Atlanta (Oct. 5): Played 50 snaps and registered a career-high seven tackles (four solo), a sack, a tackle for a loss and a quarterback hit. Also played 12 snaps on defense. At Tampa Bay (Oct. 18): Recorded two solo tackles while playing 24 snaps on defense. Also played 17 snaps on special teams...At Houston (Oct. 25): Played 34 snaps on defense. Also played 17 snaps on special teams...At Houston (Oct. 25): Played 34 snaps on defense with an oblique injury. Also recorded one tackle on seven tackle on seven tackles (the solo) while setting a career high with two passes defensed before exiting the game with an oblique injury. Also recorded one tackle on seven

# RAVEN GREENE'S NFL REGULAR SEASON DEFENSIVE STATISTICS

							TA		S			IN	TERC	EPT	ION	S	0	. FU	MB			ST			MI	SC
DATE	TEAM	GP	GS 1	ΓK	S	A	TFL	YDS	SK	YDS	QBH	NO	YDS	LG	TD	PD	FF	FR	YDS	TK	S	Α	FF	FR	S	Α
2018	Packers	8	0	3	2	1	1	12	1.0	12.0	1	0	0	0	0	1	0	0	0	2	2	0	1	0	0	0
2019	Packers	2	1	7	4	3	0	0	0.0	0.0	0	0	0	0	0	1	0	0	0	0	0	0	0	0	0	0
2020	Packers	5	0 1	19	13	6	1	11	1.0	11.0	1	0	0	0	0	2	0	0	0	2	1	1	0	0	0	0
NFL T	DTALS	15	1 2	29	19	10	2	23	2.0	23.0	2	0	0	0	0	4	0	0	0	4	3	1	1	0	0	0

#### SINGLE-GAME HIGHS: DEFENSIVE

Total Tackles	7 at Houston Texans, Oct 25, 2020	Tackles For Loss	1 vs. Atlanta Falcons, Oct 05, 2020
	7 vs. Atlanta Falcons, Oct 05, 2020		1 vs. Miami Dolphins, Nov 11, 2018
Sacks	1.0 vs. Atlanta Falcons, Oct 05, 2020	Special Teams Tackles	1 at Houston Texans, Oct 25, 2020
	1.0 vs. Miami Dolphins, Nov 11, 2018		1 vs. Atlanta Falcons, Oct 05, 2020
Passes Defensed	2 at Houston Texans, Oct 25, 2020		2 more at 1.
	1 at Chicago Bears, Sep 05, 2019	Special Teams Forced Fumbles	1 vs. San Francisco 49ers, Oct 15, 2018
	1 more at 1.		

					T	ACKLE	S			INT	ERCE	PT	ION	S	0.	FUI	ИB	5	Т		MIS	C		
DATE	OPPONENT	P/S	TK	S A	SK	YDS T	FL \	YDS	QBH	NO	YDS	LG	TD	PD	FF	FR \	(DS	TK S /	\ FF	FR	S	Α	W/L	SCORE
09/13	at Vikings								GA	ME I	NACT	IVE	E/IN	JUF	RY								W	43-34
09/20	Lions	Р	2	20	0.0	0.0	0	0	0	0	0	0	0	0	0	0	0	00	0 (	0	0	0	W	42-21
09/27	at Saints	Р	1	01	0.0	0.0	0	0	0	0	0	0	0	0	0	0	0	00	0 (	0	0	0	W	37-30
10/05	Falcons	Р	7	43	1.0	11.0	1	11	1	0	0	0	0	0	0	0	0	110	) ()	0	0	0	W	30-16
10/18	at Buccaneers	Р	2	20	0.0	0.0	0	0	0	0	0	0	0	0	0	0	0	00	0 (	0	0	0	L	10-38
10/25	at Texans	Р	7	52	0.0	0.0	0	0	0	0	0	0	0	2	0	0	0	10	0	0	0	0	W	35-20
11/01	Vikings								GA	ME I	NACT	IVE	E/IN	JUF	RY								L	22-28
2020 T	OTALS	5-0	19	13 6	1.0	11.0	1	11	1	0	0	0	0	2	0	0	0	21	0	0	0	0	5-2	



Ht: 6-0 | Wt: 196 | Born: September 18, 1994 | NFL Games Played/Started: 11/0 | Acquired: D6a-19

# AT A GLANCE ...

- » Appeared in four games as a rookie in 2019, seeing time on special teams and defense.
- Played in 42 games with 35 starts at the University of Toledo, totaling 114 tackles (85 solo), two interceptions, 29 passes defensed, a forced fumble and a fumble recovery
- As a senior in 2018, started all 13 games and set career highs in tackles (43), solo tackles (33) and passes defensed (13, tied for No. 1 in the Mid-American Conference)
- » Began his collegiate career as a walk-on, earning a scholarship after the 2016 season. Was awarded the team's Binder Memorial Award as the team's top walk-on in 2016, and was UT's 2018 nominee for the Burlsworth Trophy, awarded annually to the best player in the nation who began his career as a walk-on.
- Earned all-county and all-conference honors in his junior and senior seasons at Burlington Township (N.J.) High School.

2020 SEASON: Has played in all seven games and has registered two solo tackles and two passes defensed... Has also made one special teams tackle...**At Minnesota (Sept. 13)**: Appeared on 10 plays on special teams, notching the first assisted special teams plays on special teams, notching the first assisted special teams, tackle of his NFL career on kickoff coverage at the end of the third quarter...Vs. Detroit (Sept. 20): Played on five plays on defense and 12 on special teams....N. New Orleans (Sept. 27): Saw action on nine snaps on special teams....Vs. Atlanta (Oct. 5): Played 12 snaps on defense, recording his first career tackle and two passes defensed. Late in the fourth quarter, hit WR Olamide Zaccheaus as the pass arrived to force an incompletion and record his first as the pass arrived to force an incompletion and record his first career pass defensed. On the game's final play, punched the ball out of WR Christian Blake's hands to force another incompletion...At Tampa Bay (Oct. 18): Saw action on five defensive plays, making a solo tackle. Also appeared on 13 plays on special teams....At Houston (Oct. 25): Appeared on 18 plays on special teams....Vs. Minnesota (Nov. 1): Appeared on 11 snaps on special teams.

# **KA'DAR HOLLMAN'S NFL REGULAR SEASON DEFENSIVE STATISTICS**

				-			Т	ACKL	ES			IN	ITERC	EPT	ION	8	0.	FU	MB			<b>S</b> T			MI	SC
DATE	TEAM	GP	GS	TK	S	A	TFL	YDS	SK	YDS	QBH	NO	YDS	LG	TD	PD	FF	FR	YDS	TK	S	Α	FF	FR	S	Α
2019	Packers	4	0	0	0	0	0	0	0.0	0.0	0	0	0	0	0	0	0	0	0	0	0	0	0	0	0	0
2020	Packers	7	0	2	2	0	0	0	0.0	0.0	0	0	0	0	0	2	0	0	0	1	0	1	0	0	0	0
NFL T	OTALS	11	0	2	2	0	0	0	0.0	0.0	0	0	0	0	0	2	0	0	0	1	0	1	0	0	0	0

#### SINGLE-GAME HIGHS: DEFENSIVE

Total Tackles 1 at Tampa Bay Buccaneers, Oct 18, 2020 1 vs. Atlanta Falcons, Oct 05, 2020 Passes Defensed

2 vs. Atlanta Falcons, Oct 05, 2020

Special Teams Tackles

1 at Minnesota Vikings, Sep 13, 2020

					T	ACKI	LES			INT	FERCI	EPT	ION	S	0.	FUI	MB		8	Т		MIS	C		
DATE	OPPONENT	P/S	TK S	S A	SK	YDS	TFL	YDS	QBH	NO	YDS	LG	TD	PD	FF	FR	YDS	TK	S A	\ FF	FR	S	A	W/L	SCORE
09/13	at Vikings	Р	0 (	00	0.0	0.0	0	0	0	0	0	0	0	0	0	0	0	1	01	0	0	0	0	W	43-34
09/20	Lions	Р	0 (	0 0	0.0	0.0	0	0	0	0	0	0	0	0	0	0	0	0	0 0	0 (	0	0	0	W	42-21
09/27	at Saints	Р	0 (	0 0	0.0	0.0	0	0	0	0	0	0	0	0	0	0	0	0	0 0	0 (	0	0	0	W	37-30
10/05	Falcons	Ρ	1 .	10	0.0	0.0	0	0	0	0	0	0	0	2	0	0	0	0	0 0	0 (	0	0	0	W	30-16
10/18	at Buccaneers	Р	1 .	10	0.0	0.0	0	0	0	0	0	0	0	0	0	0	0	0	0 0	0 (	0	0	0	L	10-38
10/25	at Texans	Р	0 (	0 0	0.0	0.0	0	0	0	0	0	0	0	0	0	0	0	0	0 0	0 (	0	0	0	W	35-20
11/01	Vikings	Р	0 (	00	0.0	0.0	0	0	0	0	0	0	0	0	0	0	0	0	0 0	0 (	0	0	0	L	22-28
2020 T	OTALS	7-0	2 2	20	0.0	0.0	0	0	0	0	0	0	0	2	0	0	0	1	0 1	0	0	0	0	5-2	





Ht: 6-0 | Wt: 196 | Born: April 3, 1996 | NFL Games Played/Started: 37/13 | Acquired: D2-18

# AT A GLANCE ...

- » Played in 14 regular-season games in 2019, posting four tackles (two solo) on defense and six tackles on special teams while also appearing in the NFC Championship Game and registering a tackle on special teams
- » Played in all 16 games with 10 starts as a rookie in 2018 and posted 59 tackles (37 solo), a tackle for a loss, a QB pressure and 13 passes defensed (No. 2 on the team). Added three tackles on special teams and a recovery of a blocked punt for a TD.
- » Named a permanent team captain on defense for lowa in 2017 and was a consensus first-team All-American as well as first-team All-Big Ten by the league's coaches and media.
- » Set career highs as a junior in 2017 in games started (13), tackles (48), solo tackles (34), passes defensed (26, No. 1 in the nation), interception return yards (168, No. 2 in the nation) and forced fumbles (one), while his career-best eight interceptions led the nation and tied the single-season school record. Along with football, lettered four times in basketball and three times
- in track and field at Lake Dallas High School in Corinth, Texas.

2020 SEASON: Played in all seven games (three starts), recording 17 tackles (15 solo), a tackle for a loss and a pass defensed. At Minnesota (Sept. 13): Saw action on two plays on defense and 14 plays on special teams, but did not record a statistic...Vs. Detroit (Sept. 20): Played five snaps on defense and 19 on Defroit (Sept. 20): Played five snaps on defense and 19 on special teams, recording one pass defensed and returning one punt for 6 yards. It was his third career punt return and first since 2018...Ait New Orleans (Sept. 27): Saw action on 16 snaps on special teams. Us. Atlanta (Oct. 5): Played in a season high 28 snaps on defense, recording two solo tackles, and saw action on 11 special teams plays...At Tampa Bay (Oct. 18): Was one of two players (Adrian Amos) to play all 65 defensive snaps, finishing ted for No. 2 on the team with six tackles (five solo). Also saw action on 10 plays on special teams. Slashed into the backfield and stopped RB LeSean McCoy for a gain of 1 yard on third-and-2 to force a punt in the first quarter...**At Houston (Oct. 25)**: Played on all 68 defensive snaps as well as nine special teams plays, finishing with four solo tackles and a tackle for a loss. In the first quarter, stopped RB David Johnson for a loss of 1-yard in third-and-1 to force a punt...Vs. Minnesota (Nov. 1): Started in place of injured CB Kevin King for the third straight week and finished tied for the third-most tackles on the team with five (four solo).

#### **REGULAR SEASON COMPARISON: DEFENSIVE - SAN FRANCISCO 49ERS**

								TAC	KLES		Ν	AISC	
DATE OPP	W/L GP/0	IS TOT	SOLO	ASST	SACK	YDS.	INT	TFL	PD	QBH	TD	FF	FR
10/15/18 GB vs. SF	W P	1	1	0	0.0	0	0	0	0	0	0	0	0
TOTALS	1/0 1/0	1	1	0	0.0	0	0	0	0	0	0	0	0

#### JOSH JACKSON'S NFL REGULAR SEASON DEFENSIVE STATISTICS

																				_						
							TA	CKLE	S			IN	ITERC	EPT	ION	S	0.	. FU	MB			ST			MI	SC
DATE	TEAM	GP	GS	TK	S	A	TFL	YDS	SK	YDS	QBH	NO	YDS	LG	TD	PD	FF	FR	YDS	ΤK	S	Α	FF	FR	S	Α
2018	Packers	16	10	59	37	22	1	1	0.0	0.0	0	0	0	0	0	13	0	0	0	4	4	0	0	1	0	0
2019	Packers	14	0	4	2	2	0	0	0.0	0.0	0	0	0	0	0	0	0	0	0	5	5	0	0	0	0	0
2020	Packers	7	3	17	15	2	1	1	0.0	0.0	0	0	0	0	0	1	0	0	0	0	0	0	0	0	0	0
NFL T	OTALS	37	13	80	54	26	2	2	0.0	0.0	0	0	0	0	0	14	0	0	0	9	9	0	0	1	0	0

#### JOSH JACKSON'S NFL POSTSEASON DEFENSIVE STATISTICS

					_	_	Т	ACKL	ES			IN	ITERC	EPT	ION	8	0	. FU	MB		_	ST			MI	SC
DATE T	ГЕАМ	GP	GS	TK	S	A	TFL	YDS	SK	YDS	QBH	NO	YDS	LG	TD	PD	FF	FR	YDS	ΤK	S	Α	FF	FR	S	Α
2019 F	Packers	1	0	0	0	0	0	0	0.0	0.0	0	0	0	0	0	0	0	0	0	1	1	0	0	0	0	0
NFL TOT	ALS	1	0	0	0	0	0	0	0.0	0.0	0	0	0	0	0	0	0	0	0	1	1	0	0	0	0	0

#### SINGLE-GAME HIGHS: DEFENSIVE

Total Tackles	9 at Minnesota Vikings, Nov 25, 2018 7 vs. Buffalo Bills, Sep 30, 2018
Passes Defensed	2 vs. Atlanta Falcons, Dec 09, 2018 2 at New England Patriots, Nov 04, 2018 2 more at 2.
Tackles For Loss	1 at Houston Texans, Oct 25, 2020 1 vs. Chicago Bears, Sep 09, 2018

Special Teams Tackles

2 at San Francisco 49ers, Nov 24, 2019 1 at Minnesota Vikings, Dec 23, 2019 .6 more at 1 Special Teams Fumble Recoveries 1 at Chicago Bears, Dec 16, 2018

					T/	CKL	ES			INT	TERC	EPT	ION	S	0.	FUN	ИB		S	Г		MIS	C		
DATE	OPPONENT	P/S	TK	S A	SK	YDS	TFL	YDS	QBH	NO	YDS	LG	TD	PD	FF	FR \	(DS	TK	S A	FF I	R	S	A	W/L	SCORE
09/13	at Vikings	Р	0	00	0.0	0.0	0	0	0	0	0	0	0	0	0	0	0	0	00	0	0	0	0	W	43-34
09/20	Lions	Р	0	00	0.0	0.0	0	0	0	0	0	0	0	1	0	0	0	0	0 0	0	0	0	0	W	42-21
09/27	at Saints	Р	0	00	0.0	0.0	0	0	0	0	0	0	0	0	0	0	0	0	0 0	0	0	0	0	W	37-30
10/05	Falcons	Р	2	20	0.0	0.0	0	0	0	0	0	0	0	0	0	0	0	0	00	0	0	0	0	W	30-16
10/18	at Buccaneers	S	6	51	0.0	0.0	0	0	0	0	0	0	0	0	0	0	0	0	0 0	0	0	0	0	L	10-38
10/25	at Texans	S	4	40	0.0	0.0	1	1	0	0	0	0	0	0	0	0	0	0	00	0	0	0	0	W	35-20
11/01	Vikings	S	5	41	0.0	0.0	0	0	0	0	0	0	0	0	0	0	0	0	00	0	0	0	0	L	22-28
2020 T	OTALS	7-3	17	15 2	0.0	0.0	1	1	0	0	0	0	0	1	0	0	0	0	0 0	0	0	0	0	5-2	



Ht: 6-5 | Wt: 311 | Born: December 26, 1995 | NFL Games Played/Started: 23/21 | Acquired: D2-19

# AT A GLANCE ...

- » Played in all 16 games and started the final 14 contests of the season at left guard as a rookie in 2019, taking over for injured G Lane Taylor in Week 3.
- » Was named to the PFWA All-Rookie team, only the second Packers guard to be selected since 1974 (Daryn Colledge, 2006).
- » Helped clear the way for RB Aaron. Jones, who posted a career-high 1,084 rushing yards and a career-best 16 rushing TDs, which was tied for the NFL lead in 2019 and was the second most in team history behind only FB Jim Taylor (19 in 1962).
- » Selected by the Packers in the second round (No. 44 overall) of the 2019 NFL Draft, becoming just the second Mississippi State offensive lineman since 2000 to be selected in the first two rounds of the draft (Packers T Derek Sherrod, first round, 2011).
- Played in 49 career contests with 34 starts at Mississippi State, opening games at four different positions on the offensive line (26)
- at C, five at LT, two at LG, one at RT).
   » Earned first-team All-America honors from The Athletic as a senior and was the recipient of the Kent Hull Trophy, awarded annually to the top offensive lineman in the state of Mississipoi.

**2020 SEASON:** Has started all seven games, opening six at LG and one at RT...Part of a line that has allowed one sack or zero sacks in six games, which is tied with Kansas City for the league lead...Has helped the Packers rank No. 1 in the NFL in giveaways (three) and time of possession (32:52), No. 4 in scoring (31.3 ppg), tied for No. 3 in sacks allowed (nine), No. 6 in yards per play (6.15) and No. 9 in total offense (394.6 ypg), rushing offense (14.72)...**At Minnesota (Sept. 13)**: Started at RT for the first time in his career, appearing on the first 32 snaps of the game three before moving back to LG after an injury to Lucas Patrick (shoulder). Played the final 46 snaps of the game at LG, helping

ELG1	FON JENI	KINS' NFI	L REG	GULAR SEASON STATISTICS
DATE	TEAM	GP	GS	
2019	Packers	16	14	
2020	Packers	7	7	
NFL T	OTALS	23	21	

ELG1	ON JENH	(INS' NFL	L POS	TSEASON STATISTICS
DATE	TEAM	GP	GS	
2019	Packers	2	2	
NFL TO	DTALS	2	2	



Ht: 5-9 | Wt: 208 | Born: December 2, 1994 | NFL Games Played/Started: 45/33 | Acquired: D5b-17

# AT A GLANCE ...

- » Has scored 26 total TDs since 2019, tied for No. 1 in the league over that span.
- Was tied for the NFL lead in rushing TDs (16) in 2019, the second most in team history behind only FB Jim Taylor (19 in 1962), and was tied for the league lead with 19 total TDs, which tied for the second most in franchise annals behind only RB Ahman Green (20 in 2003).
- » Including playoffs, posted a team-record 23 TDs last season,
- topping Green's single-season franchise high of 22 TDs in 2003. » Rushed for 28 TDs from 2017-19, the most ever by a Packer in his first three seasons in the NFL.
- Is one of only five RBs in league history to post 2,000-plus rushing yards and 25-plus rushing TDs with an average of 5-plus yards per carry in their first three seasons (Paul Lowe, Gale Sayers, Jim Brown, Larry Johnson).
- » Is one of only two active NFL running backs (Browns RB Nick Chubb) with 500-plus career rushing attempts and an average of 5plus yards per carry (5.05 average on 525 attempts).
  » Ranked No. 1 in the league in yards per carry (5.47) in 2018, the
- » Ranked No. 1 in the league in yards per carry (5.47) in 2018, the first Packer to lead the league in the category since the NFL went to a 16-game schedule in 1978.
- » His average of 5.47 yards per carry in 2018 was the second-best single-season mark in franchise history among Packers with 100plus carries behind only RB Gerry Ellis (5.49 in 1985).
- Single-Season marking in relations in a constraint of a season with root plus carries behind only RB Gerry Ellis (54) in 1985).
   Finished his career at Texas-El Paso ranked No. 1 in school history in rushing yards (4,114) and 100-yard rushing games (17), No. 2 in rushing touchdowns (33) and all-purpose yards (4,760), and No. 3 in rushing attempts (658) and points (240).

**2020 SEASON:** Has started all five games he has appeared in and has posted 389 rushing yards and five TDs on 75 carries (5.2 avg.)...Ranks No. 6 in the league in rushing yards per game (77.8 yog) and tied for No. 6 in rushing TDs...Among players with 75-plus rushing attempts, ranks No. 2 in the league in yards per carry...Also has 18 receptions for 161 yards (8.9 avg.) and two TDs, giving him seven total TDs on the season (tied for No. 4 in NFL)...Among RBs with 75-plus touches, ranks No. 2 in the NFL in yards per touch (5.9 avg.)...Was inactive for two games (calf)...At Minnesota (Sept. 13): Posted 66 rushing yards and a

TD on 16 carries (4.1 avg.) along with four receptions for 10 yards (2.5 avg.). Scored from 5 yards out with 3:19 remaining in the game, giving him at least one rushing TD in each of his last four games against Minnesota as he matched the longest streak against the Vikings in team history (Paul Hornung, Elijah Pitts, Eddie Lacy)...**Vs. Detroit (Sept. 20)**: Finished with a career-high 236 yards and two TDs on 18 carries (9.3 avg.) and added 68 yards and a TD on four catches (17.0 avg.), giving him a career-high 236 yards from scrimmage, the third most in a game in team history behind only Billy Howton (257 on Oct. 21, 1956) and Don Hutson (237 on Nov. 21, 1943). Became the first player in franchise history behave two games with 225-Duls yards from scrimmage (226 at Kansas City on Oct. 27, 2019). On the opening play from scrimmage in the second half, took it up the middle for a 75-yard TD run that was the longest by a Packer since Green's 90-yard TD run v. Dallas on Oct. 24, 2004. Became the first player in tam history to post 150-Pulus rushing yards, two-plus rushing TDs, 65-plus receiving yards and a receiving TD in am. Yas just the fifth NFL player since the 1970 AFL-NFL merger to hit those marks in a single game (Delvin Williams, 1976; Franco Haris, 1979; Priest Holmes, 2002; Chris Johnson, 2009)... At New Orleans (Sept. 27): Led the team with 69 rushing yards and a TD on 16 carries (4.3 avg.), giving him a rushing TD in each of the first three games, the first Geree Bay RB to do since Brent Fullwood in 1989. Added two receptions for 17 yards (8.5 avg.). ... **S. Altanat (2ct. 5)**: Posted a team-high 71 rushing Yards (8.0 avg.), and a TD. Scored on a 6-yard receptions in the middle to the Attanta 6 and then hauled in a 6-yard TD pass from C94 arom. Nodgers two plays later...**AI Tampa Bay (Oct. 18**); Sushed for 15 yards and a TD in each of the first four games of the season (Billy Howton, 1952; Donny Anderson, 1971; Bill Schroeder, 2001; Jordy Melson, 2016). On Green Bay's opening drive, had a 25-yard TD pass f

#### **REGULAR SEASON COMPARISON: RECEIVING - SAN FRANCISCO 49ERS**

DATE OPP	W/L GP/GS	REC	YDS.	AVG.	TD	LG	TGTS	YAC
10/15/18 GB vs. SF	W S	0	0	0	0	0	1	0
11/24/19 GB @ SF	L S	0	0	0	0	0	1	0
TOTALS	1/1 2/2	0	0	0	0	0	2	0

#### **POSTSEASON COMPARISON: RECEIVING - SAN FRANCISCO 49ERS**

DATE OPP	W/L GP/GS	REC	YDS.	AVG.	TD	LG	TGTS	YAC
1/19/20 GB @ SF	L S	5	27	5.4	1	9t	5	40
TOTALS	0/1 1/1	5	27	5.4	1	9T	5	40

#### **REGULAR SEASON COMPARISON: RUSHING - SAN FRANCISCO 49ERS**

DATE OPP	W/L GP/GS	CAR	YDS.	AVG.	TD	LG
10/15/18 GB vs. SF	W S	8	41	5.1	0	16
11/24/19 GB @ SF	L S	13	38	2.9	0	11
TOTALS	1/1 2/2	21	79	3.8	0	16

#### **POSTSEASON COMPARISON: RUSHING - SAN FRANCISCO 49ERS**

DATE OPP	W/L GP/GS	CAR	YDS.	AVG.	TD	LG
1/19/20 GB @ SF	L S	12	56	4.7	1	11
TOTALS	0/1 1/1	12	56	4.7	1	11

# AARON JONES' NFL REGULAR SEASON RUSHING/RECEIVING STATISTICS

				BEC	EIVING								
DATE	TEAM	GP	GS	NO.	YDS.	SHING AVG.	LG	TD	NO.	YDS.	AVG.	LG	TD
2017	Packers	12	4	81	448	5.5	46t	4	9	22	2.4	9	0
2018	Packers	12	8	133	728	5.5	67	8	26	206	7.9	24t	1
2019	Packers	16	16	236	1,084	4.6	56t	16	49	474	9.7	67t	3
2020	Packers	5	5	75	389	5.2	75t	5	18	161	8.9	30	2
NFL TO	OTALS	45	33	525	2,649	5.0	75t	33	102	863	8.5	67t	6

# AARON JONES' NFL POSTSEASON RUSHING/RECEIVING STATISTICS

					RUS	SHING				REC	EIVING		
DATE	TEAM	GP	GS	NO.	YDS.	AVG.	LG	TD	NO.	YDS.	AVG.	LG	TD
2019	Packers	2	2	33	118	3.6	23	3	6	31	5.2	9t	1
NFL T	OTALS	2	2	33	118	3.6	23	3	6	31	5.2	9t	1

# AARON JONES' NFL REGULAR SEASON RETURN STATISTICS

	KICKOFF RETURNS								PUNT RETURNS						
DATE	TEAM	RET.	YDS.	AVG.	LG	TD	NO.	FC	YDS.	AVG.	LG	TD			
2017	Packers	0	0	0.0	0	0	0	0	0	0.0	0	0			
2018	Packers	0	0	0.0	0	0	0	0	0	0.0	0	0			
2019	Packers	0	0	0.0	0	0	0	0	0	0.0	0	0			
2020	Packers	0	0	0.0	0	0	0	0	0	0.0	0	0			
NFL TO	OTALS	0	0	0.0	0	0	0	0	0	0.0	0	0			

# AARON JONES' NFL POSTSEASON RETURN STATISTICS

			KICKOFF	RETURNS					PUNT RETI	JRNS		
DATE	TEAM	RET.	YDS.	AVG.	LG	TD	NO.	FC	YDS.	AVG.	LG	TD
2019	Packers	0	0	0.0	0	0	0	0	0	0.0	0	0
NFL T	OTALS	0	0	0.0	0	0	0	0	0	0.0	0	0

# SINGLE-GAME HIGHS: RUSHING/RECEIVING

Rush Attempts	25 at Detroit Lions, Dec 29, 2019	Longest Receptions	67t at Kansas City Chiefs, Oct 27, 2019
	23 at Minnesota Vikings, Dec 23, 2019		50 at Kansas City Chiefs, Oct 27, 2019
	1 more at 23.	Receiving TDs	2 at Kansas City Chiefs, Oct 27, 2019
Rushing Yards	168 vs. Detroit Lions, Sep 20, 2020		1 vs. Atlanta Falcons, Oct 05, 2020
	154 at Minnesota Vikings, Dec 23, 2019		3 more at 1.
Longest Runs	75t vs. Detroit Lions, Sep 20, 2020	All-purpose yards	236 vs. Detroit Lions, Sep 20, 2020
	67 vs. Miami Dolphins, Nov 11, 2018		226 at Kansas City Chiefs, Oct 27, 2019
Rushing TDs	4 at Dallas Cowboys, Oct 06, 2019	Miscellaneous Tackles	1 at Minnesota Vikings, Dec 23, 2019
	3 vs. Carolina Panthers, Nov 10, 2019	Most TDs	4 at Dallas Cowboys, Oct 06, 2019
Receptions	7 at Kansas City Chiefs, Oct 27, 2019		3 vs. Detroit Lions, Sep 20, 2020
	7 at Dallas Cowboys, Oct 06, 2019		1 more at 3.
Receiving Yards	159 at Kansas City Chiefs, Oct 27, 2019		
	75 at Dallas Cowboys, Oct 06, 2019		

# **100-YARD RECEIVING GAMES (1): REGULAR SEASON**

DATE	TEAM	NO.	YDS.	AVG.	LG	TD
10/27/19	at Chiefs	7	159	22.7	67t	2
100-YA	RD RUSHING GA	MES (9): REGULA	R SEASON			
DATE	TEAM	ATT.	YDS.	AVG.	LG	TD
10/08/17	at Cowboys	19	125	6.6	22	1
10/22/17	SAINTS	17	131	7.7	46t	1
11/11/18	DOLPHINS	15	145	9.7	67	2
09/15/19	VIKINGS	23	116	5.0	15	1
10/06/19	at Cowboys	19	107	5.6	18t	4
12/08/19	WASHINGTON	16	134	8.4	42	1
12/23/19	at Vikings	23	154	6.7	56t	2
12/29/19	at Lions	25	100	4.0	14	0
09/20/20	LIONS	18	168	9.3	75t	2

				RU	SHING				REC	EIVING				
DATE	OPPONENT	P/S	NO.	YDS.	AVG.	LG	TD	NO.	YDS.	AVG.	LG	TD	W/L	SCORE
09/13	at Vikings	S	16	66	4.1	15	1	4	10	2.5	6	0	W	43-34
09/20	Lions	S	18	168	9.3	75t	2	4	68	17.0	30	1	W	42-21
09/27	at Saints	S	16	69	4.3	19	1	2	17	8.5	12	0	W	37-30
10/05	Falcons	S	15	71	4.7	23	0	5	40	8.0	23	1	W	30-16
10/18	at Buccaneers	S	10	15	1.5	7	1	3	26	8.7	20	0	L	10-38
10/25	at Texans					GAME	INACTI	VE/INJUF	RΥ				W	35-20
11/01	Vikings					GAME	INACTI	VE/INJUF	RΥ				L	22-28
2020 T	OTALS	5-5	75	389	5.2	75t	5	18	161	8.9	30	2	5-2	



Ht: 6-3 | Wt: 288 | Born: September 26, 1996 | NFL Games Played/Started: 21/5 | Acquired: D5-19

# AT A GLANCE ...

- » Last name is pronounced kee-kee.
- » Played in 14 games as a rookie and posted 11 tackles (seven solo) and a QB pressure. Also saw action in both playoff contests and recorded three tackles (all solo), including a tackle for a loss.
- » Moved into the starting lineup early in his sophomore campaign and went on to start the final 35 games of his career. Did not miss a game at Texas A&M, appearing in all 52 contests from 2015-18.
- » Started all 13 games for the Aggies as a senior in 2018 and led the team with a career-high seven sacks. Ranked No. 2 on the team with a career-best 11 tackles for a loss.
- » Earned all-state honors as a senior at George Ranch High School in Richmond, Texas, after recording 60 tackles, 10 tackles for a loss and five sacks.

2020 SEASON: Has played in all seven games with five starts, recording 14 tackles (seven solo), two sacks, one tackle for a loss, two quarterback hits, one forced fumble and one pass defensed...At Minnesota (Sept. 13): Made his first NFL start, appearing on 29 snaps on defense and three snaps on special teams...Vs. Detroit (Sept. 20): Started and played on 35

defensive snaps and three special teams snaps, making two tackles (both solo). Late in the first quarter, shed T Tyrell Crosby's block to drop RB Adrian Peterson for no gain. Stood up G Oday Aboushi early in the third quarter to again stop Peterson for no gain...**At New Orleans (Sept. 27)**: Played on 28 snaps on defense and seven on special teams, recording two tackles (both solo), one tackle for a loss, one pass defensed, one forced fumble and a team-leading two sacks. Early in the second quarter, ran a stunt with LB Rashan Gary to beat G Andrus Peat and strip-sack QB Drew Brees, the first sack and first forced fumble of his NFL career. Late in the second quarter, got past Peat for a second time to drop Brees for a 7-yard sack on first down. Four plays later, got a hand up to deflect a pass from Brees over the middle and record the first pass defensed of his career...**Vs. Atlanta (Oct. 5)**: Started and appeared on 35 defensive snaps, making three tackles (all solo). Also played three snaps on special teams...**At Tampa Bay (Oct. 18)**: Started and recorded a career-high six tackles (all assisted) while appearing on 30 defensive plays. Also appeared on eight plays on special teams...**Vs. Minnesota** (**Nov. 1**): Started and played 16 snaps on defense and five snaps on special teams...**Vs. Minnesota** 

#### **REGULAR SEASON COMPARISON: DEFENSIVE - SAN FRANCISCO 49ERS**

									TAC	KLES		Ν	AISC	
DATE OPP	W/L	GP/GS	TOT	SOLO	ASST	SACK	YDS.	INT	TFL	PD	QBH	TD	FF	FR
11/24/19 GB @ SF	L	Р	1	0	1	0.0	0	0	0	0	0	0	0	0
TOTALS	0/1	1/0	1	0	1	0.0	0	0	0	0	0	0	0	0

#### **POSTSEASON COMPARISON: DEFENSIVE - SAN FRANCISCO 49ERS**

									TAC	KLES		I	/IISC	
DATE OPP	W/L	GP/GS	TOT	SOLO	ASST	SACK	YDS.	INT	TFL	PD	QBH	TD	FF	FR
1/19/20 GB @ SF	L	Р	3	3	0	0.0	0	0	1	0	0	0	0	0
TOTALS	0/1	1/0	3	3	0	0.0	0	0	1	0	0	0	0	0

#### KINGSLEY KEKE'S NFL REGULAR SEASON DEFENSIVE STATISTICS

							T/	CKLE	S			IN	TERC	EPT	ION	S	0	. FU	MB			ST			MI	SC
DATE	TEAM	GP	GS	TK	S	Α	TFL	YDS	SK	YDS	QBH	NO	YDS	LG	TD	PD	FF	FR	YDS	TK	S	Α	FF	FR	S	Α
2019	Packers	14	0	11	7	4	0	0	0.0	0.0	1	0	0	0	0	0	0	0	0	0	0	0	0	0	0	0
2020	Packers	7	5	14	7	7	1	7	2.0	13.0	2	0	0	0	0	1	1	0	0	0	0	0	0	0	0	0
NFL T	OTALS	21	5	25	14	11	1	7	2.0	13.0	3	0	0	0	0	1	1	0	0	0	0	0	0	0	0	0

#### KINGSLEY KEKE'S NFL POSTSEASON DEFENSIVE STATISTICS

							T	ACKL	ES			IN	TERC	EPT	ION	S	0.	. FU	MB			ST			MI	SC
DATE	TEAM	GP	GS <sup>-</sup>	TK	S	A	TFL	YDS	SK	YDS	QBH	NO	YDS	LG	TD	PD	FF	FR	YDS	TK	S	Α	FF	FR	S	Α
2019	Packers	2	0	3	3	0	1	1	0.0	0.0	0	0	0	0	0	0	0	0	0	0	0	0	0	0	0	0
NFL TO	TALS	2	0	3	3	0	1	1	0.0	0.0	0	0	0	0	0	0	0	0	0	0	0	0	0	0	0	0

#### SINGLE-GAME HIGHS: DEFENSIVE

Total Tackles	6 at Tampa Bay Buccaneers, Oct 18, 2020
	4 at Los Angeles Chargers, Nov 03, 2019
Sacks	2.0 at New Orleans Saints, Sep 27, 2020
Passes Defensed	1 at New Orleans Saints, Sep 27, 2020

Forced Fumbles Tackles For Loss 1 at New Orleans Saints, Sep 27, 2020 1 at New Orleans Saints, Sep 27, 2020

					1	ACKI	.ES			INT	rerci	PT	ION	S	0.	FUI	MB		8	Т		MIS	C		
DATE	OPPONENT	P/S	TK	S A	SK	YDS	TFL	YDS	QBH	NO	YDS	LG	TD	PD	FF	FR	YDS	TK	S A	FF	FR	S	A	W/L	SCORE
09/13	at Vikings	S	0	00	0.0	0.0	0	0	0	0	0	0	0	0	0	0	0	0	0 0	) ()	0	0	0	W	43-34
09/20	Lions	S	2	20	0.0	0.0	0	0	0	0	0	0	0	0	0	0	0	0	0 0	0 (	0	0	0	W	42-21
09/27	at Saints	Р	2	20	2.0	13.0	1	7	2	0	0	0	0	1	1	0	0	0	0 0	0 (	0	0	0	W	37-30
10/05	Falcons	S	3	30	0.0	0.0	0	0	0	0	0	0	0	0	0	0	0	0	0 0	0 (	0	0	0	W	30-16
10/18	at Buccaneers	S	6	06	0.0	0.0	0	0	0	0	0	0	0	0	0	0	0	0	0 0	0 (	0	0	0	L	10-38
10/25	at Texans	Р	1	01	0.0	0.0	0	0	0	0	0	0	0	0	0	0	0	0	0 0	0 (	0	0	0	W	35-20
11/01	Vikings	S	0	00	0.0	0.0	0	0	0	0	0	0	0	0	0	0	0	0	0 0	0 (	0	0	0	L	22-28
2020 T	OTALS	7-5	14	77	2.0	13.0	1	7	2	0	0	0	0	1	1	0	0	0	0 0	0	0	0	0	5-2	



Ht: 6-3 | Wt: 200 | Born: May 5, 1995 | NFL Games Played/Started: 34/29 | Acquired: D2a-17

# AT A GLANCE ...

- » Appeared in 15 games with 14 starts in 2019 and posted career highs across the board with 59 tackles (45 solo), a sack, a teamleading five interceptions (tied for No. 4 in the NFL) and 18 passes defensed (No. 2 on the team).
- In 2018, started all six games he appeared in during a season shortened by groin and hamstring injuries. Recorded 22 tackles (16 solo), a tackle for a loss, an interception, a fumble recovery and a pass defensed.
- » Appeared in nine games with five starts as a rookie in 2017, registering 31 tackles (23 solo), a tackle for a loss and eight passes defensed before being placed on injured reserve (shoulder) on Dec. 6
- » Played in all 48 games with 35 starts in his four seasons at Washington and registered 165 tackles (107 solo), 8½ tackles for a loss, six interceptions, 28 passes defensed, two forced fumbles and two fumble recoveries. Earned honorable mention All-Pacific-12 recognition as a junior and senior.
- » Started all 14 games at cornerback as a senior in 2016 as he helped the Huskies to their first conference title since 2000 and their first College Football Playoff berth.
- » Won the Tyee Sports Council Community Service Award at the team's postseason banquet and was an honorable mention Academic All-Pac-12 selection in 2016.

2020 SEASON: Started four games and missed three due to injury (guadricep). Registered 16 tackles (12 solo)...At Minnesota (Sept. 13): Tied for No. 2 on the team with four solo tackles as part of a five-tackle performance and played in 51 of 52 defensive snaps, the third most on the defense and a game high for the secondary...Vs. Detroit (Sept. 20): Played 53 snaps and tied for No. 2 on the team with four tackles (three solo)...At New Orleans (Sept. 27): Saw action on all 61 defensive snaps, registering four tackles (three solo)...Vs. Atlanta (Oct. 5): Saw action on 30 plays and registered three tackles (two solo) before a quadricep injury ended his day after halftime...At Tampa Bay (Oct. 18): Inactive (guadricep)...Vs. Minnesota (Nov. 1): Inactive (guadricep)...Vs.

# **REGULAR SEASON COMPARISON: DEFENSIVE - SAN FRANCISCO 49ERS**

									TAC	KLES		Ν	IISC	
DATE OPP	W/L	GP/GS	TOT	SOLO	ASST	SACK	YDS.	INT	TFL	PD	QBH	TD	FF	FR
10/15/18 GB vs. SF	W	S	3	3	0	0.0	0	1	0	1	0	0	0	1
11/24/19 GB @ SF	L	S	4	3	1	0.0	0	0	0	0	0	0	0	0
TOTALS	1/1	2/2	7	6	1	0.0	0	1	0	1	0	0	0	1

# **POSTSEASON COMPARISON: DEFENSIVE - SAN FRANCISCO 49ERS**

									TACI	<b>KLES</b>		I	VISC	
DATE OPP	W/L	GP/GS	TOT	SOLO	ASST	SACK	YDS.	INT	TFL	PD	QBH	TD	FF	FR
1/19/20 GB @ SF	L	S	3	1	2	0.0	0	0	0	3	0	0	0	0
TOTALS	0/1	1/1	3	1	2	0.0	0	0	0	3	0	0	0	0

# KEVIN KING'S NFL REGULAR SEASON DEFENSIVE STATISTICS

_											_									_						
							TA	CKLE	<u>s</u>			IN	TERC	EPT	ION	S	0.	. FU	MB			ST			MI	SC
DATE	TEAM	GP	GS	TK	S	Α	TFL	YDS	SK	YDS	QBH	NO	YDS	LG	TD	PD	FF	FR	YDS	ТΚ	S	Α	FF	FR	S	Α
2017	Packers	9	5	31	23	8	1	4	0.0	0.0	0	0	0	0	0	8	0	0	0	1	1	0	0	0	0	0
2018	Packers	6	6	22	16	6	1	2	0.0	0.0	0	1	0	0	0	3	0	1	0	1	1	0	0	0	0	0
2019	Packers	15	14	59	45	14	4	4	1.0	2.0	0	5	54	39	0	17	1	0	0	0	0	0	0	0	0	0
2020	Packers	4	4	16	12	4	0	0	0.0	0.0	0	0	0	0	0	0	0	0	0	0	0	0	0	0	0	0
NFL T	OTALS	34	29	128	96	32	6	10	1.0	2.0	0	6	54	39	0	28	1	1	0	2	2	0	0	0	0	0

# KEVIN KING'S NFL POSTSEASON DEFENSIVE STATISTICS

							T	ACKL	ES			IN	ITERC	EPT	ION	S	0	. FU	MB			ST			MI	SC
DATE	TEAM	GP	GS	ТΚ	S	A	TFL	YDS	SK	YDS	QBH	NO	YDS	LG	TD	PD	FF	FR	YDS	TK	S	Α	FF	FR	S	Α
2019	Packers	2	2	7	5	2	0	0	0.0	0.0	0	0	0	0	0	3	0	0	0	0	0	0	0	0	0	0
NFL T	DTALS	2	2	7	5	2	0	0	0.0	0.0	0	0	0	0	0	3	0	0	0	0	0	0	0	0	0	0

# SINGLE-GAME HIGHS: DEFENSIVE

Total Tackles	8 vs. Denver Broncos, Sep 22, 2019 8 at Detroit Lions. Oct 07, 2018	Tackles For Loss	1 at Minnesota Vikings, Dec 23, 2019 1 vs. Carolina Panthers, Nov 10, 2019
Sacks	1.0 at Chicago Bears, Sep 05, 2019		4 more at 1.
Passes Defensed	4 vs. Philadelphia Eagles, Sep 26, 2019	Interceptions	1 at Minnesota Vikings, Dec 23, 2019
	3 vs. Carolina Panthers, Nov 10, 2019		1 at New York Giants, Dec 01, 2019
Forced Fumbles	1 at Dallas Cowboys, Oct 06, 2019		4 more at 1.
Fumble Recoveries	1 vs. San Francisco 49ers, Oct 15, 2018	Interception Return Yards	39 at Minnesota Vikings, Dec 23, 2019
			15 at Dallas Cowboys, Oct 06, 2019
		Special Teams Tackles	1 vs. San Francisco 49ers, Oct 15, 2018
			1 vs. Chicago Bears, Sep 28, 2017

					T/	ACKLI	ES			INT	ERCI	EPT	ION	S	0.	FUI	VIB		S	Г		MIS	C		
DATE	OPPONENT	P/S	TK	S A	SK	YDS '	TFL	YDS	QBH	NO	YDS	LG	TD	PD	FF	FR	YDS	TK	S A	FF I	FR	S	Α	W/L	SCORE
09/13	at Vikings	S	5	41	0.0	0.0	0	0	0	0	0	0	0	0	0	0	0	0	0 0	0	0	0	0	W	43-34
09/20	Lions	S	4	31	0.0	0.0	0	0	0	0	0	0	0	0	0	0	0	0	0 0	0	0	0	0	W	42-21
09/27	at Saints	S	4	31	0.0	0.0	0	0	0	0	0	0	0	0	0	0	0	0	0 0	0	0	0	0	W	37-30
10/05	Falcons	S	3	21	0.0	0.0	0	0	0	0	0	0	0	0	0	0	0	0	0 0	0	0	0	0	W	30-16
10/18	at Buccaneers								GA	ME	INAC	TIVI	E/IN	JUI	RY									L	10-38
10/25	at Texans								GA	ME	INAC	TIVI	E/IN	JUI	RY									W	35-20
11/01	Vikings								GA	ME	INAC	TIVI	E/IN	IJUI	RY									L	22-28
2020 T	OTALS	4-4	16	12 4	0.0	0.0	0	0	0	0	0	0	0	0	0	0	0	0	0 0	0	0	0	0	5-2	



Ht: 6-2 | Wt: 235 | Born: August 31, 1992 | NFL Games Played/Started: 76/57 | Acquired: FA-20

# AT A GLANCE ...

- Played in 73 games with 54 starts for the Cleveland Browns over six seasons (2014-19) and registered 463 tackles (288 solo), 11½ sacks, two interceptions, 17 passes defensed, four forced fumbles and three fumble recoveries.
- » Voted a Browns defensive captain by teammates for three consecutive seasons (2017-19).
- » Registered the most solo tackles (171) and the second-most tackles (281) in the NFL from 2016-17 (Seattle LB Bobby Wagner, 300), according to Sportradar.
- According to Sportradar, was the only player in the NFL to rank in the top five in the league in tackles in both 2016 and 2017.
   Started 38 consecutive games from the beginning of his
- Started 38 consecutive games from the beginning of his sophomore year to the end of his senior season at the University of Iowa and was named defensive captain for each of his final two seasons.

2020 SEASON: Has started three games, recording 27 tackles (19 solo)...Was placed on injured reserve on Oct. 3...At Minnesota (Sept. 13): Logged his first start in a Green Bay uniform, leading the Packers with 12 tackles (six solo) while appearing on all 52 defensive plays. Also appeared on three plays on special teams...Ws. Detroit (Sept. 20): Started and played all 59 defensive snaps and five snaps on special teams, finishing with a team-high 12 tackles (10 solo). Marked his third career game with at least 10 solo tackles and first since notching 10 solo tackles at Pittsburgh (Jan. 1, 2017)...At New Orleans (Sept. 27): Started and played on 17 defensive snaps, recording three tackles (all solo) before exiting with a shoulder injury sustained midway through the second quarter. Also played two snaps on special teams.

# **REGULAR SEASON COMPARISON: DEFENSIVE - SAN FRANCISCO 49ERS**

									TAC	KLES		Ν	AISC	
DATE OPP	W/L	GP/GS	TOT	SOLO	ASST	SACK	YDS.	INT	TFL	PD	QBH	TD	FF	FR
12/13/15 CLV vs. SF	W	Р	3	3	0	1.0	3	0	1	0	1	0	0	0
TOTALS	1/0	1/0	3	3	0	1.0	3	0	1	0	1	0	0	0

# CHRISTIAN KIRKSEY'S NFL REGULAR SEASON DEFENSIVE STATISTICS

							TAC	KLES	5			IN	TERC	EPT	ION	S	0.	FU	MB			ST			MIS	SC
DATE	TEAM	GP	GS	TK	S	Α	TFL	YDS	SK	YDS	QBH	NO	YDS	LG	TD	PD	FF	FR	YDS	TK	S	A	FF	FR	S	Α
2014	Browns	16	8	75	41	34	5	15	2.0	7.0	4	0	0	0	0	2	1	0	0	6	6	0	0	0	0	0
2015	Browns	16	5	53	34	19	5	20	3.5	13.0	5	0	0	0	0	1	1	1	0	10	6	4	0	0	0	0
2016	Browns	16	16	143	93	50	11	36	2.5	16.0	7	0	0	0	0	3	0	0	0	5	3	2	0	0	0	0
2017	Browns	16	16	138	86	52	6	19	3.5	13.5	6	0	0	0	0	5	2	1	0	0	0	0	0	0	0	0
2018	Browns	7	7	43	29	14	1	3	0.0	0.0	0	2	17	13	0	5	0	1	8	0	0	0	0	0	0	0
2019	Browns	2	2	11	6	5	2	3	0.0	0.0	0	0	0	0	0	0	0	0	0	0	0	0	0	0	0	0
2020	Packers	3	3	27	19	8	0	0	0.0	0.0	0	0	0	0	0	0	0	0	0	0	0	0	0	0	0	0
NFL TO	OTALS	76	57	490	308	182	30	96	11.5	49.5	22	2	17	13	0	16	4	3	8	21	15	6	0	0	0	0

#### SINGLE-GAME HIGHS: DEFENSIVE

...1 more at 1.

Total Tackles	17 vs. Tennessee Titans, Oct 22, 2017 16 vs. New England Patriots, Oct 09, 2016	Tackles For Loss	3 at Pittsburgh Steelers, Jan 01, 2017 2 vs. Tennessee Titans, Sep 08, 2019
Sacks	1.0 vs. Jacksonville Jaguars, Nov 19, 2017		1 more at 2.
	1.0 at Detroit Lions, Nov 12, 2017	Interceptions	1 at Tampa Bay Buccaneers, Oct 21, 2018
	8 more at 1.0.		1 vs. Los Angeles Chargers, Oct 14, 2018
Passes Defensed	2 vs. Los Angeles Chargers, Oct 14, 2018	Interception Return Yards	13 at Tampa Bay Buccaneers, Oct 21, 2018
	1 at Pittsburgh Steelers, Oct 28, 2018		4 vs. Los Angeles Chargers, Oct 14, 2018
	13 more at 1.	Special Teams Tackles	3 vs. Oakland Raiders, Sep 27, 2015
Forced Fumbles	1 vs. Jacksonville Jaguars, Nov 19, 2017		2 vs. Baltimore Ravens, Nov 30, 2015
	1 vs. Tennessee Titans, Oct 22, 2017		2 more at 2.
	2 more at 1.		
Fumble Recoveries	1 at Tampa Bay Buccaneers, Oct 21, 2018		
	1 at Indianapolis Colts, Sep 24, 2017		

					T	ACKL	ES			INT	TERC	EPT	ION	S	0.	FU	MB		S	Γ		MIS	SC		
DATE	OPPONENT	P/S	TK	S A	SK	YDS	TFL	YDS	QBH	NO	YDS	LG	TD	PD	FF	FR	YDS	TK	S A	FF	FR	S	Α	W/L	SCORE
09/13	at Vikings	S	12	66	6 0.0	0.0	0	0	0	0	0	0	0	0	0	0	0	0	00	0	0	0	0	W	43-34
09/20	Lions	S	12	10 2	2 0.0	0.0	0	0	0	0	0	0	0	0	0	0	0	0	00	0	0	0	0	W	42-21
09/27	at Saints	S	3	3 (	0.0	0.0	0	0	0	0	0	0	0	0	0	0	0	0	00	0	0	0	0	W	37-30
10/05	Falcons									INJU	JRED	RE	SER	VE										W	30-16
10/18	at Buccaneers									INJU	JRED	RE	SER	VE										L	10-38
10/25	at Texans									INJU	JRED	RE	SER	VE										W	35-20
11/01	Vikings									INJU	JRED	RE	SER	VE										L	22-28
2020 T	OTALS	3-3	27	19 8	8 0.0	0.0	0	0	0	0	0	0	0	0	0	0	0	0	0 0	0	0	0	0	5-2	



Ht: 6-3 | Wt: 313 | Born: November 4, 1994 | NFL Games Played/Started: 34/18 | Acquired: FA-18

# AT A GLANCE ...

- » Appeared in all 16 games with 10 starts in 2019 and registered 36 tackles (19 solo), 1½ sacks, a forced fumble, a fumble recovery, a QB hit and three QB pressures. Also started both postseason contests and led the defensive line with seven tackles (four solo).
- » Started his rookie season on Green Bay's practice squad before being signed to the active roster on Oct. 6. Played in the final 12 games in 2018 with his five starts coming in the final six weeks of the season, posting 33 tackles (21 solo), a tackle for a loss, four OB pressures and two QB hits.
- » Played in 40 games over four seasons at Northwestern, starting the final 39 contests for the Wildcats. Racked up 101 tackles (46 solo), 18½ tackles for a loss, 3½ sacks, three passes defensed and two forced fumbles.
- » Started all 13 games at DT as a senior, serving as a captain and earning honorable mention All-Big Ten recognition as he helped the Wildcats rank No. 9 in the NCAA in run defense (107.7 ypg).

2020 SEASON: Has played in six games with three starts, recording 10 tackles (three solo)...Was inactive for one contest (shoulder)...At Minnesota (Sept. 13): Played 23 snaps on defense and 10 snaps on special teams...Vs. Detroit (Sept. 20): Made his first start of the season, seeing action on 33 plays on defense and 11 plays on special teams...Vs. Detroit (Sept. 20): Started and recorded two tackles (both assisted) while appearing on 29 defensive snaps and 13 snaps on special teams...Vs. Atlanta (Oct. 5): Started and registered four tackles (one solo) while playing 35 defensive snaps. As payed seven snaps on special teams...At Tampa Bay (Oct. 18): Appeared on nine plays on defense and five plays on special teams before (shoulder)...Vs. Minnesota (Nov. 1): Posted four tackles (two solo) on 27 defensive snaps. Also played seven snaps on special teams.

#### **POSTSEASON COMPARISON: DEFENSIVE - SAN FRANCISCO 49ERS**

									TACI	<b>(LES</b>		Ν	MISC	
DATE OPP	W/L	GP/GS	TOT	SOLO	ASST	SACK	YDS.	INT	TFL	PD	QBH	TD	FF	FR
1/19/20 GB @ SF	L	S	3	2	1	0.0	0	0	0	0	0	0	0	0
TOTALS	0/1	1/1	3	2	1	0.0	0	0	0	0	0	0	0	0

#### TYLER LANCASTER'S NFL REGULAR SEASON DEFENSIVE STATISTICS

							_	0.00										_					_		_	
							<u> </u>	CKLE	<u>s</u>			IN	TERC	<u>EP I</u>	IUN	8	<u> </u>	<u>. FU</u>	<u>MR</u>		_	ST			MII:	SC
DATE	TEAM	GP	GS	TK	S	Α	TFL	YDS	SK	YDS	QBH	NO	YDS	LG	TD	PD	FF	FR	YDS	ΤK	S	Α	FF	FR	S	Α
2018	Packers	12	5	33	21	12	2	4	0.0	0.0	2	0	0	0	0	0	0	0	0	0	0	0	0	0	0	0
2019	Packers	16	10	36	19	17	4	9	1.5	9.0	1	0	0	0	0	0	1	1	0	0	0	0	0	0	0	0
2020	Packers	6	3	10	3	7	0	0	0.0	0.0	0	0	0	0	0	0	0	0	0	0	0	0	0	0	0	0
NFL T	OTALS	34	18	79	43	36	6	13	1.5	9.0	3	0	0	0	0	0	1	1	0	0	0	0	0	0	0	0

# TYLER LANCASTER'S NFL POSTSEASON DEFENSIVE STATISTICS

					_	_	Т	ACKL	ES			IN	ITERC	EPT	ION	S	0.	. FU	MB		_	ST			MI	SC
DATE 1	TEAM	GP	GS	TK	S	Α	TFL	YDS	SK	YDS	QBH	NO	YDS	LG	TD	PD	FF	FR								
2019 F	Packers	2	2	7	4	3	0	0	0.0	0.0	0	0	0	0	0	0	0	0	0	0	0	0	0	0	0	0
NFL TOT	ALS	2	2	7	4	3	0	0	0.0	0.0	0	0	0	0	0	0	0	0	0	0	0	0	0	0	0	0

#### SINGLE-GAME HIGHS: DEFENSIVE

Total Tackles	10 at Chicago Bears, Dec 16, 2018
	8 vs. Denver Broncos, Sep 22, 2019
Sacks	1.0 vs. Carolina Panthers, Nov 10, 2019
	0.5 at Los Angeles Chargers, Nov 03, 2019
Forced Fumbles	1 at Kansas City Chiefs, Oct 27, 2019

	Recoveries
Tackles	For Loss

1 at Kansas City Chiefs, Oct 27, 2019 1 vs. Washington, Dec 08, 2019 1 vs. Carolina Panthers, Nov 10, 2019 4 more at 1

					Т	ACK	LES			INT	FERCI	EPT	ION	8	0.	FU	MB		<b>S</b> 1	Г		MIS	C		
DATE	OPPONENT	P/S	ΤK	S /	A SK	YDS	TFL	YDS	QBH	NO	YDS	LG	TD	PD	FF	FR	YDS	TK	S A	FF	FR	S	A	W/L	SCORE
09/13	at Vikings	Р	0	0 0	0.0	0.0	0	0	0	0	0	0	0	0	0	0	0	0	00	0	0	0	0	W	43-34
09/20	Lions	S	0	0 0	0.0	0.0	0	0	0	0	0	0	0	0	0	0	0	0	0 0	0	0	0	0	W	42-21
09/27	at Saints	S	2	0 2	2 0.0	0.0	0	0	0	0	0	0	0	0	0	0	0	0	0 0	0	0	0	0	W	37-30
10/05	Falcons	S	4	13	3 0.0	0.0	0	0	0	0	0	0	0	0	0	0	0	0	0 0	0	0	0	0	W	30-16
10/18	at Buccaneers	Ρ	0	0 0	0.0	0.0	0	0	0	0	0	0	0	0	0	0	0	0	0 0	0	0	0	0	L	10-38
10/25	at Texans								G	AME	INAC	TIV	E/IN	IJŪ	RY									W	35-20
11/01	Vikings	Ρ	4	2 2	2 0.0	0.0	0	0	0	0	0	0	0	0	0	0	0	0	0 0	0	0	0	0	L	22-28
2020 T	OTALS	6-3	10	37	7 0.0	0.0	0	0	0	0	0	0	0	0	0	0	0	0	0 0	0	0	0	0	5-2	
10/25 11/01	at Texans Vikings	P	4	2 2	2 0.0	0.0	0	0	G/ O	AME 0	INAC 0	TIV 0	E/IN 0	0 IJU	RY 0	0	0	0	0 0	0	-	-	0	L	35-20



Ht: 6-5 | Wt: 227 | Born: December 11, 1995 | NFL Games Played/Started: 20/6 | Acquired: FA-18 (PS-Jax.)

# AT A GLANCE ...

- » Played in all 16 games with three starts in 2019 and caught 35 passes for 477 yards (13.6 avg.) and three TDs, with all of his receptions coming in the final 11 contests.
- » Ranked No. 2 on the team in receiving yards and was tied for No. 3 on the team with seven tackles on special teams last season.
- » Registered the first 100-yard receiving game of his career in a victory at the N.Y. Giants in Week 13, pacing the team with a career-high 103 yards and a TD on three receptions (34.3 avg.).
- » Entered the NFL as an undrafted free agent with the Jacksonville Jaguars in May 2018, spending the first 15 weeks of that season on Jacksonville's practice squad before being signed to Green Bay's active roster on Dec. 18, 2018.
- » Appeared in 48 games with 45 starts at Iowa State and finished his career as the school's all-time leader in receptions (241), receiving yards (3,360) and 100-yard receiving games (12).
- » Became the only player in school history to post 40-plus-receptions and 500-plus receiving yards in four consecutive seasons (2014-17).

**2020 SEASON:** Has started all three games he has appeared in and has registered 13 receptions for 254 yards (19.5 avg.) and two TDs...Among players with 10-plus catches so nthe season, ranks No. 3 in the league in yards per catch...Has 152 yards on five catches (30.4 avg.) on third down, with all five receptions picking up first downs...Also has two carries for 17 yards (8.5

avg.)...Was placed on injured reserve (core) on Oct. 3...At Minnesota (Sept. 13): Statted and played 68 of 78 snaps, hauling in four passes for 63 yards (15.8 avg.) and a TD. Early in the fourth quarter, caught a pass down the middle for 38 yards down to the Minnesota 5 on third-and-7. Two plays later, caught a 4yard TD pass from OB Aaron Rodgers with CB Mike Hughes in tight coverage. Added a 19-yard pickup on an end-around run late in the first quarter down to the Minnesota 25...Vs. Detroit (Sept. 20): Started and played 61 of 73 snaps, posting three receptions for 45 yards (15.0 avg.), highlighted by a 25-yard gain on a crossing route in the third quarter...At New Orleans (Sept. 27): Started and played 50 of 62 snaps, posting a career-high six receptions for a career-best 146 yards (24.3 avg.) and a TD. His 146 receiving yards were the most by a Packer that entered the league as an undrafted player in the Common Draft Era (since 1966). Early in the second quarter, got behind CB Marshon Lattimore to make a diving catch at the New Orleans 2 for a career-long 48-yard catch. Two plays later, scored on a 5-yard TD and-10, found an opening down the seam for a career-long 72yard catch to the New Orleans 3, getting past CB P.J. Williams to make the cath near the 30 before taking it down to the 3.

#### **REGULAR SEASON COMPARISON: RECEIVING - SAN FRANCISCO 49ERS**

DATE OPP	W/L GP/GS	REC	YDS.	AVG.	TD	LG	TGTS	YAC
11/24/19 GB @ SF	LP	1	7	7.0	0	7	2	9
TOTALS	0/1 1/0	1	7	7.0	0	7	2	9

#### POSTSEASON COMPARISON: RECEIVING - SAN FRANCISCO 49ERS

DATE OPP	W/L GP/GS	REC	YDS.	AVG.	TD	LG	TGTS	YAC
1/19/20 GB @ SF	L S	3	36	12.0	0	19	4	10
TOTALS	0/1 1/1	3	36	12.0	0	19	4	10

# ALLEN LAZARD'S NFL REGULAR SEASON RECEIVING STATISTICS

						RECEIVING		
DATE	TEAM	GP	GS	NO.	YDS.	AVG.	LG	TD
2018	Packers	1	0	1	7	7.0	7	0
2019	Packers	16	3	35	477	13.6	43	3
2020	Packers	3	3	13	254	19.5	72	2
NFL TO	DTALS	20	6	49	738	15.1	72	5

# ALLEN LAZARD'S NFL POSTSEASON RECEIVING STATISTICS

						RECEIVING		
DATE	TEAM	GP	GS	NO.	YDS.	AVG.	LG	TD
2019	Packers	2	2	3	36	12.0	19	0
NFL T	OTALS	2	2	3	36	12.0	19	0

# SINGLE-GAME HIGHS: RUSHING/RECEIVING

Rush Attempts	1 at New Orleans Saints, Sep 27, 2020	Longest Receptions	72 at New Orleans Saints, Sep 27, 2020
	1 at Minnesota Vikings, Sep 13, 2020 1 more at 1.	Receiving TDs	48 at New Orleans Saints, Sep 27, 2020 1 at New Orleans Saints, Sep 27, 2020
Rushing Yards	21 at San Francisco 49ers, Nov 24, 2019 19 at Minnesota Vikings, Sep 13, 2020		1 at Minnesota Vikings, Sep 13, 2020 3 more at 1.
Longest Runs	21 at San Francisco 49ers, Nov 24, 2019 19 at Minnesota Vikings, Sep 13, 2020	All-purpose yards	144 at New Orleans Saints, Sep 27, 2020 103 at New York Giants, Dec 01, 2019
Receptions	6 at New Orleans Saints, Sep 27, 2020 5 at Minnesota Vikings, Dec 23, 2019 1 more at 5.	Special Teams Tackles	2 at New York Giants, Dec 01, 2019 1 vs. Carolina Panthers, Nov 10, 2019 3 more at 1.
Receiving Yards	146 at New Orleans Saints, Sep 27, 2020 103 at New York Giants, Dec 01, 2019	Most TDs	1 at New Orleans Saints, Sep 27, 2020 1 at Minnesota Vikings, Sep 13, 2020 3 more at 1.

# **100-YARD RECEIVING GAMES (2): REGULAR SEASON**

DATE	TEAM	NO.	YDS.	AVG.	LG	TD
12/01/19	at Giants	3	103	34.3	43	1
09/27/20	at Saints	6	146	24.3	72	1

				REC	EIVING			RUSHING						
DATE	OPPONENT	P/S	NO.	YDS.	AVG.	LG	TD	NO.	YDS.	AVG.	LG	TD	W/L	SCORE
09/13	at Vikings	S	4	63	15.8	38	1	1	19	19.0	19	0	W	43-34
09/20	Lions	S	3	45	15.0	25	0	0	0	0.0	0	0	W	42-21
09/27	at Saints	S	6	146	24.3	72	1	1	-2	-2.0	-2	0	W	37-30
10/05	Falcons					INJU	JRED F	RESERVE					W	30-16
10/18	at Buccaneers					INJU	JRED F	RESERVE					L	10-38
10/25	at Texans					INJU	JRED F	RESERVE					W	35-20
11/01	Vikings					INJU	JRED F	RESERVE					L	22-28
2020 T	2020 TOTALS 3-3 13 254 19.5 72							2	17	8.5	19	0	5-2	



Ht: 6-6 | Wt: 267 | Born: May 19, 1984 | NFL Games Played/Started: 208/178 | Acquired: FA-18

# AT A GLANCE ...

- » Is one of only nine tight ends in NFL history to play in 200-plus regular-season games and post 350-plus receptions.
- » Has played in 208 games since entering the NFL in 2006, the second most among tight ends over that span behind only Raiders TE Jason Witten (215).
- » Appeared in 170 contests for the Jacksonville Jaguars during his 12 seasons with the team (2006-17), the third most in franchise history. Played in either 15 or 16 regular-season games in nine of his seasons in Jacksonville.
- » Finished his career with the Jaguars ranked No. 3 in team history in receiving yards (4,502) and receptions (375) and No. 2 in receiving TDs (33), tops among tight ends in all three categories.
- » Was named to the Pro Bowl in 2010, the first tight end in team history to be honored, after posting career highs in receptions (58), receiving yards (700) and receiving TDs (10).
- » Ranked No. 1 among NFL tight ends with an average of 16.2 yards per catch in 2009, the top mark by an NFL tight end (min. 32 rec.) since Jaguars TE Ernest Wilford registered a 16.6-yard average in 2005.
- » Helped block for the top four single-season rushing-yardage totals in franchise history (2006-07, 2010, 2017). In 2017, helped the Jaguars lead the league in rushing (141.4 ypg) for the first time in franchise history.
- Won the Mackey Award in 2005, given to the nation's top tight end, after catching 59 passes for 741 yards (12.6 avg.) and 10 TDs as a senior at UCLA. Is the only tight end in school history to be selected in the first round of the NFL Draft.

2020 SEASON: Has started all six games he has appeared in and has three catches for 31 yards (10.3 avg.) and a TD...Has helped clear holes for a rushing attack that ranks No. 91 nyards per game (128.9) and yards per carry (4.72)...At Minnesota (Sept. 13): Started and played 32 snaps, helping clear holes for the Packers to rush for 158 yards on 32 carries (4.9 avg.)...Vs. Detroit (Sept. 20): Started and played 33 snaps, helping the Packers rack up 259 rushing yards on 35 carries (7.4 avg.), the top yardage total for Green Bay since Dec. 28, 2003, vs. Denver (262 yards on 34 carries). Added a 4-yard reception...At New Orleans (Sept. 27): Started and played 20 snaps, hauling in an 18-yard TD pass late in the third quarter, his longest receiving TD since a 30-yarder vs. Baltimore on Sept. 24, 2017, when he was with the Jaguars. Scored on a wheel route, making a leaping grab over S Malcolin Jenkins for the TD...Vs. Atlanta (Oct. 5): Inactive (knee), snapping a streak of 51 consecutive regular-season games played...At Tampa Bay (Oct. 18): Started and played 21 snaps...At Houston (Oct. 25): Started and played 31 snaps, hauling in a 9-yard reception...Vs. Minnesota (Nov. 1): Started and appeared on 20 snaps.

#### **REGULAR SEASON COMPARISON: RECEIVING - SAN FRANCISCO 49ERS**

DATE OPP	W/L GP/G	S REC	YDS.	AVG.	TD	LG	TGTS	YAC
11/29/09 JAX @ SF	L S	3	40	13.3	0	22	5	0
10/27/13 JAX vs. SF	L S	1	6	6.0	0	6	3	0
12/24/17 JAX @ SF	L S	1	22	22.0	0	22	1	13
TOTALS	0/3 3/3	5	68	13.6	0	22	9	13

#### **POSTSEASON COMPARISON: RECEIVING - SAN FRANCISCO 49ERS**

DATE OPP	W/L GP/GS	REC	YDS.	AVG.	TD	LG	TGTS	YAC
1/19/20 GB @ SF	LS	2	14	7.0	0	11	2	16
TOTALS	0/1 1/1	2	14	7.0	0	11	2	16

#### MARCEDES LEWIS' NFL REGULAR SEASON RUSHING/RECEIVING STATISTICS

					REC	EIVING				BII	SHING		
DATE	TEAM	0.0	00				1.0	TD	NO			1.0	TD
DATE	TEAM	GP	GS	NO.	YDS.	AVG.	LG	TD	NO.	YDS.	AVG.	LG	TD
2006	Jaguars	15	3	13	126	9.7	31	1	0	0	0.0	0	0
2007	Jaguars	16	16	37	391	10.6	25	2	0	0	0.0	0	0
2008	Jaguars	16	16	41	489	11.9	30t	2	0	0	0.0	0	0
2009	Jaguars	15	15	32	518	16.2	47	2	0	0	0.0	0	0
2010	Jaguars	16	16	58	700	12.1	42t	10	0	0	0.0	0	0
2011	Jaguars	15	15	39	460	11.8	62	0	0	0	0.0	0	0
2012	Jaguars	16	15	52	540	10.4	26	4	0	0	0.0	0	0
2013	Jaguars	11	11	25	359	14.4	41	4	0	0	0.0	0	0
2014	Jaguars	8	8	18	206	11.4	63t	2	0	0	0.0	0	0
2015	Jaguars	16	16	16	226	14.1	45	0	0	0	0.0	0	0
2016	Jaguars	10	10	20	169	8.5	37	1	0	0	0.0	0	0
2017	Jaguars	16	16	24	318	13.3	37	5	0	0	0.0	0	0
2018	Packers	16	4	3	39	13.0	30	0	0	0	0.0	0	0
2019	Packers	16	11	15	156	10.4	25	1	0	0	0.0	0	0
2020	Packers	6	6	3	31	10.3	18t	1	0	0	0.0	0	0
NFL T	OTALS	208	178	396	4,728	11.9	63t	35	0	0	0.0	0	0

# MARCEDES LEWIS' NFL POSTSEASON RUSHING/RECEIVING STATISTICS

					DEO			DUI					
					REU	EIVING				RU	SHING		
DATE	TEAM	GP	GS	NO.	YDS.	AVG.	LG	TD	NO.	YDS.	AVG.	LG	TD
2007	Jaguars	2	2	6	90	15.0	34	0	0	0	0.0	0	0
2017	Jaguars	3	3	4	21	5.3	16	1	0	0	0.0	0	0
2019	Packers	2	2	2	14	7.0	11	0	0	0	0.0	0	0
NFL TO	L TOTALS 7 7 12 125 10.4 34								0	0	0.0	0	0

# MARCEDES LEWIS' NFL REGULAR SEASON RETURN STATISTICS

			KICKOF	F RETURN	S		PUNT RETURNS						
DATE	TEAM	RET.	YDS.	AVG.	LG	TD	NO.	FC	YDS.	AVG.	LG	TD	
2006	Jaguars	0	0	0.0	0	0	0	0	0	0.0	0	0	
2007	Jaguars	0	0	0.0	0	0	0	0	0	0.0	0	0	
2008	Jaguars	0	0	0.0	0	0	0	0	0	0.0	0	0	
2009	Jaguars	0	0	0.0	0	0	0	0	0	0.0	0	0	
2010	Jaguars	0	0	0.0	0	0	0	0	0	0.0	0	0	
2011	Jaguars	0	0	0.0	0	0	0	0	0	0.0	0	0	
2012	Jaguars	0	0	0.0	0	0	0	0	0	0.0	0	0	
2013	Jaguars	0	0	0.0	0	0	0	0	0	0.0	0	0	
2014	Jaguars	0	0	0.0	0	0	0	0	0	0.0	0	0	
2015	Jaguars	0	0	0.0	0	0	0	0	0	0.0	0	0	
2016	Jaguars	0	0	0.0	0	0	0	0	0	0.0	0	0	
2017	Jaguars	0	0	0.0	0	0	0	0	0	0.0	0	0	
2018	Packers	0	0	0.0	0	0	0	0	0	0.0	0	0	
2019	Packers	0	0	0.0	0	0	0	0	0	0.0	0	0	
2020	Packers	0	0	0.0	0	0	0	0	0	0.0	0	0	
NFL T	OTALS	0	0	0.0	0	0	0	0	0	0.0	0	0	

# MARCEDES LEWIS' NFL POSTSEASON RETURN STATISTICS

			PUNT RETURNS									
DATE	TEAM	RET.	YDS.	AVG.	LG	TD	NO.	FC	YDS.	AVG.	LG	TD
2007	Jaguars	0	0	0.0	0	0	0	0	0	0.0	0	0
2017	Jaguars	0	0	0.0	0	0	0	0	0	0.0	0	0
2019	Packers	0	0	0.0	0	0	0	0	0	0.0	0	0
NFL TO	IFL TOTALS 0 0.0 0							0	0	0.0	0	0

#### SINGLE-GAME HIGHS: RUSHING/RECEIVING

Receptions	7 at Tennessee Titans, Dec 30, 2012 7 at Cleveland Browns, Nov 20, 2011	All-purpose yards	103 at Tennessee Titans, Dec 30, 2012 77 vs. Tampa Bay Buccaneers, Dec 11, 2011
Receiving Yards	103 at Tennessee Titans, Dec 30, 2012	Miscellaneous Tackles	1 vs. Philadelphia Eagles, Sep 26, 2019
	77 vs. Tampa Bay Buccaneers, Dec 11, 2011		1 vs. Tennessee Titans, Dec 22, 2013
Longest Receptions	63t at Washington, Sep 14, 2014		10 more at 1.
	62 vs. Tampa Bay Buccaneers, Dec 11, 2011	Most TDs	3 vs. Baltimore Ravens, Sep 24, 2017
Receiving TDs	3 vs. Baltimore Ravens, Sep 24, 2017		2 at Houston Texans, Nov 18, 2012
	2 at Houston Texans, Nov 18, 2012		3 more at 2.
	3 more at 2.		

# **100-YARD RECEIVING GAMES (1): REGULAR SEASON**

DATE	TEAM	NO.	YDS.	AVG.	LG	TD
12/30/12	at Titans	7	103	14.7	25	0

				REC	EIVING		Ì	RUSHING						
DATE	OPPONENT	P/S	NO.	YDS.	AVG.	LG	TD	NO.	YDS.	AVG.	LG	TD	W/L	SCORE
09/13	at Vikings	S	0	0	0.0	0	0	0	0	0.0	0	0	W	43-34
09/20	Lions	S	1	4	4.0	4	0	0	0	0.0	0	0	W	42-21
09/27	at Saints	S	1	18	18.0	18t	1	0	0	0.0	0	0	W	37-30
10/05	Falcons					GAME I	NACTI	VE/INJUR	Y				W	30-16
10/18	at Buccaneers	S	0	0	0.0	0	0	0	0	0.0	0	0	L	10-38
10/25	at Texans	S	1	9	9.0	9	0	0	0	0.0	0	0	W	35-20
11/01	Vikings	S	0	0	0.0	0	0	0	0	0.0	0	0	L	22-28
2020 T	OTALS	6-6	3	31	10.3	18t	1	0	0	0.0	0	0	5-2	



Ht: 6-3 | Wt: 301 | Born: July 27, 1991 | NFL Games Played/Started: 92/92 | Acquired: D5a-14

# AT A GLANCE ...

- » Has started at center in all 92 contests he has played in since entering the league in 2014. Currently has a streak of 63 consecutive regular-season games started.
- » Has helped the offense average 4.50 yards per carry since entering the NFL in 2014, which ranks No. 5 in the league over that span.
- » Was the only player on offense to play every snap for the Packers in 2018, the third time in his career that he played 100 percent of the offensive snaps in a season (2014, 2017).
- Started all 16 games in 2018 and was named a Pro Bowl atternate for the first time in his career as he helped the Packers rank No. 2 in the NFL in yards per carry (5.01) and giveaways (15) and No. 1 in rushing first-down percentage (29.4).
- Started every game in 2014, becoming the first rookie center to open every game for the Packers since the league went to a 16game schedule in 1978.
- Was named to the PFWA's All-Rookie team in 2014, the first Green Bay center to be honored since its inception in 1974.
- » Became the first Green Bay rookie to start at center in the season opener since the 1970 AFL-NFL merger.
- » Was named first-team All-Big Ten by both the coaches and the media as a senior in 2013, helping Ohio State rank No. 5 in the nation in rushing (308.6 yards per game). Was part of a Buckeyes team that won 24 consecutive games from 2012-13.

**2020 SEASON:** Has started all six games at C and has helped the Packers rank No. 1 in the NFL in giveaways (two), No. 2 in scoring (32.8 ppg) and time of possession (32:58), tied for No. 2 in sacks allowed (eight), No. 4 in yards per play (6.17), No. 8 in total offense (393.7 ypg), No. 10 in rushing offense (132.2 ypg)

and No. 9 in yards per carry (4.75)...At Minnesota (Sept. 13): Started at C and played all 78 snaps, helping the Packers register their first zero-sack game against the Vikings since Oct. 24, 2010, and their first game in franchise history with 40-plus points, 500plus yards, 30-plus first downs and no turnovers. Blocked for OB Aaron Rodgers as he connected on 32 of 44 passes for 364 vards and four TDs with no INTs for a 127.5 rating...Vs. Detroit (Sept. 20): Started at C and played 56 of 73 snaps, missing the final eight plays due to injury (hand). Helped clear holes for RB Aaron Jones' career-high 168 rushing yards and two TDs on 18 carries (9.3 avg.) as Jones finished with a career-best 236 yards from scrimmage, the third most in a game in franchise history. Part of an offense that racked up 259 yards rushing on 35 attempts (7.4 avg.), the top yardage total by Green Bay since Dec. 28, 2003, vs. Denver (262 yards on 34 carries). Also was part of a line that allowed just one sack of Rodgers on the afternoon...At New **Vereans (Sept. 27): Started** at C and played all 62 snaps as the line allowed just one sack on the evening and protected Rodgers as he connected on 21 of 32 passes for 283 yards and three TDs for a 124.9 rating...Vs. Atlanta (Oct. 5): Started at C and played all 63 snaps, helping protect Rodgers as he was sacked just one on the evening and completed 27 of 33 passes for 327 yards and four TDs with no INTs for a 147.5 rating...At Tampa Bay (Oct. 18): Started at C and played all 63 snaps...At Houston (Oct. 25): Started at C and played all 62 snaps, part of a line that idid not allow a sack as Rodgers complexed are of 3 of 34 passes for 283 yards and four TDs with no INTs for a 147.2 rating).

# COREY LINSLEY'S NFL REGULAR SEASON STATISTICS

DATE	TEAM	GP	GS
2014	Packers	16	16
2015	Packers	13	13
2016	Packers	9	9
2017	Packers	16	16
2018	Packers	16	16
2019	Packers	16	16
2020	Packers	7	7
NFL TO	DTALS	93	93

# COREY LINSLEY'S NFL POSTSEASON STATISTICS

DATE	TEAM	GP	GS
2014	Packers	2	2
2015	Packers	2	2
2016	Packers	3	3
2019	Packers	2	2
NFL TO	TALS	9	9



Ht: 6-4 | Wt: 219 | Born: November 2, 1998 | Acquired: D1-20

2020 SEASON: Has been inactive (third QB) for all seven games.

# AT A GLANCE ...

- » Finished his career at Utah State ranked No. 2 in school history in passing yards (8,600), completions (689) and attempts (1,125), tied for No. 2 in TD passes (60), and No. 3 in completion percentage (61.2) despite playing just three seasons.
- » Set school career records for total offense (9,003 yards), 300-yard passing games (12) and completions of 80-plus yards (four).
- passing games (r.2) and completions of op-pus yards (roun). \* Earned honorable mention AIH-Mountain West recognition as a junior in 2019 after setting a single-season school record with 293 completions and posting 3,402 passing yards, the second most in a season in school history.
- » As a sophomore in 2018, set Utah State single-season records for TD passes (32), passing yards (3,567) and 300-yard passing games (seven).
- Became just the fifth Utah State player in school history to be selected in the first round of the NFL draft, joining Bill Munson (L.A. Rams, 1964, No. 7 overall) as the only QBs in school history to be picked in the first round.
- Became the ninth QB in franchise history and the fourth since the 1970 AFL-NFL merger to be selected in the first round by the Packers.
- » Was named the California Interscholastic Foundation (CIF) Division 1 Valley League Offensive Player of the Year by the Bakersfield Californian and earned all-area co-MVP honors as a senior in 2015 at Liberty High School in Bakersfield, Calif.

							PA	SSIN	G					l I	RUSHI	NG			
DATE	OPPONENT	P/S	ATT	CMP	YDS	PCT	Y/A	Y/C	TD I	NT	LG	SK/YD	RATE	ATT	YDS	LG	TD	W/L	SCORE
09/13	at Vikings								INA	CTIV	Έ							W	43-34
09/20	Lions								INA	CTIV	/Ε							W	42-21
09/27	at Saints								INA	CTIV	/Ε							W	37-30
10/05	Falcons								INA	CTIV	Έ							W	30-16
10/18	at Buccaneers								INA	CTIV	/Ε							L	10-38
10/25	at Texans								INA	CTIV	Έ							W	35-20
11/01	Vikings								INA	CTIV	Έ							L	22-28
2020 T	OTALS	0-0	0	0	0	0.0	0.0	0.0	0	0	0	0/0	0.0	0	0	0	0	5-2	



Ht: 6-2 | Wt: 234 | Born: April 25, 1996 | NFL Games Played/Started: 7/0 | Acquired: W (KC)-20

# AT A GLANCE ....

- » Was claimed off waivers from the Kansas City Chiefs on Aug. 5. 2020.
- Originally signed with the Chiefs as an undrafted free agent in May 2019 and spent his entire rookie season with Kansas City on injured reserve.
- » Played quarterback in college, completing 208 of 313 passes (66.5 pct.) for 2,509 yards and 31 touchdowns with just five interceptions. Added 1,589 rushing yards and 42 TDs on 282 attempts (5.6 avg.) and 42 TDs and also recorded 51 receptions for 553 yards (10.8 avg.) and two TDs.
- » In 2018, became Princeton's first two-time first-team All-American since Keith Elias (1992-93) after leading the Tigers to their first perfect season since 1964

2020 SEASON: Has played in all seven games, seeing time on

offense and special teams, and has registered two tackles on special teams...Was elevated from the practice squad the day before the Week 1-2 contests and then was signed to the 53-man roster on Sept. 26...At Minnesota (Sept. 13): Made his NFL roster on Sept. 26...At Minnesota (Sept. 13): Made his NFL debut, appearing on one play on offense and 14 on special teams...Vs. Detroit (Sept. 20): Appeared on 11 plays on offense and seven on special teams...At New Orleans (Sept. 27): Played two snaps on offense and 15 on special teams...Vs. Atlanta (Oct. 5): Played six snaps on offense and 15 on special teams...At Tampa Bay (Oct. 18): Played five snaps on offense and 20 on special teams, posting a tackle when he upended WR Cyril Grayson at the Tampa Bay 18 on a first-quarter kickoff returm...At Played appeare on on provide the start of the Houston (Oct. 25): Played nine snaps on offense and posted a tackle on special teams in 16 snaps of action...Vs. Minnesota (Nov. 1): Appeared on 11 plays on special teams.

#### JOHN LOVETT'S NFL REGULAR SEASON RUSHING/RECEIVING STATISTICS

					REC	EIVING				RUS	SHING		
DATE	TEAM	GP	GS	NO.	YDS.	AVG.	LG	TD	NO.	YDS.	AVG.	LG	TD
2020	Packers	7	0	0	0	0.0	0	0	0	0	0.0	0	0
NFL T	DTALS	7	0	0	0	0.0	0	0	0	0	0.0	0	0

#### SINGLE-GAME HIGHS: RUSHING/RECEIVING

Special Teams Tackles 1 at Houston Texans, Oct 25, 2020 1 at Tampa Bay Buccaneers, Oct 18, 2020

				REC	EIVING				RUS	SHING				
DATE	OPPONENT	P/S	NO.	YDS.	AVG.	LG	TD	NO.	YDS.	AVG.	LG	TD	W/L	SCORE
09/13	at Vikings	Р	0	0	0.0	0	0	0	0	0.0	0	0	W	43-34
09/20	Lions	Р	0	0	0.0	0	0	0	0	0.0	0	0	W	42-21
09/27	at Saints	Р	0	0	0.0	0	0	0	0	0.0	0	0	W	37-30
10/05	Falcons	Р	0	0	0.0	0	0	0	0	0.0	0	0	W	30-16
10/18	at Buccaneers	Р	0	0	0.0	0	0	0	0	0.0	0	0	L	10-38
10/25	at Texans	Р	0	0	0.0	0	0	0	0	0.0	0	0	W	35-20
11/01	Vikings	Р	0	0	0.0	0	0	0	0	0.0	0	0	L	22-28
2020 T(	DTALS	7-0	0	0	0.0	0	0	0	0	0.0	0	0	5-2	



Ht: 6-6 | Wt: 296 | Born: June 9, 1994 | NFL Games Played/Started: 70/42 | Acquired: D4b-16

# AT A GLANCE ...

- » Has only missed one game in his first five seasons.
- » Started all 16 games for the first time in his career in 2019 and recorded a career-high 62 tackles (33 solo), his first career interception, and also started both playoff games.
- » Saw action in all 16 contests and made eight starts in 2018, setting career highs in solo tackles (39), sacks (three) and passes defensed (four) while also registering the first forced fumble of his career.
- » Played in all 16 games with 11 starts in 2017 and registered 34 tackles (22 solo), two sacks, seven tackles for a loss, a fumble recovery for a touchdown, two passes defensed, eight quarterback hits and six OB pressures.
- » Saw action in 15 games as a rookie in 2016 and registered 14 tackles (eight solo), two sacks, three tackles for a loss, nine QB pressures and three QB hits. Also appeared in all three postseason contests and recorded two tackles (one solo) and a QB pressure.
- » Played in 48 games with 33 starts for Northwestern and registered 134 tackles (83 solo), 31½ tackles for a loss, 12½ sacks, three interceptions (one returned for a TD), 21 passes defensed, three fumble recoveries and three forced fumbles.

2020 SEASON: Started all seven contests, recording 13 tackles (five solo) and a sack...At Minnesota (Sept. 13): Saw action on 39 defensive snaps while also appearing on eight plays on special teams...Vs. Detroit (Sept. 20): Played 44 snaps and registered two tackles (one solo) while also playing 11 snaps on special teams...At New Orleans (Sept. 27): Saw action on 32 defensive snaps and recorded one solo tackle while also appearing on seven special teams...At Tampa Bay (Oct. 18): Saw action on 43 defensive plays...Vs. Atlanta (Oct. 5): Played 43 defensive snaps and registered a tackle. Also saw action on five plays on special teams...At Tampa Bay (Oct. 18): Saw action on 43 defensive plays, leading the defensive line for the fifth straight week, and tied for No. 4 on the team with five tackles (all assisted)...At Houston (Oct. 25): Played 29 defensive snaps. Midway through the second guarter, stuffed RB David (Nov. 1): Posted three solo tackles, a sack, a tackle for a loss and a QB hit on 37 defensive snaps. Took down QB Kurt Cousins in the second quarter for a loss of 9 yards.

# **REGULAR SEASON COMPARISON: DEFENSIVE - SAN FRANCISCO 49ERS**

									TAC	KLES		Ν	AISC	
DATE OPP	W/L	GP/GS	TOT	SOLO	ASST	SACK	YDS.	INT	TFL	PD	QBH	TD	FF	FR
10/15/18 GB vs. SF	W	S	2	1	1	0.0	0	0	0	0	0	0	0	0
11/24/19 GB @ SF	L	S	2	1	1	0.0	0	0	0	0	0	0	0	0
TOTALS	1/1	2/2	4	2	2	0.0	0	0	0	0	0	0	0	0

# **POSTSEASON COMPARISON: DEFENSIVE - SAN FRANCISCO 49ERS**

									TAC	KLES		I	/IISC	
DATE OPP	W/L	GP/GS	TOT	SOLO	ASST	SACK	YDS.	INT	TFL	PD	QBH	TD	FF	FR
1/19/20 GB @ SF	L	S	1	0	1	0.0	0	0	0	0	0	0	0	0
TOTALS	0/1	1/1	1	0	1	0.0	0	0	0	0	0	0	0	0

# DEAN LOWRY'S NFL REGULAR SEASON DEFENSIVE STATISTICS

							TEDO		101	•	•							-								
								KLE	5			IN	TERU	EPI	IUN	8	<u>U</u> .	<u>. FU</u>	MR		_	ST	_		IWI	56
DATE	TEAM	GP	GS	TK	S	Α	TFL	YDS	SK	YDS	QBH	NO	YDS	LG	TD	PD	FF	FR	YDS	TK	S	Α	FF	FR	S	Α
2016	Packers	15	0	14	8	6	3	20	2.0	19.0	2	0	0	0	0	1	0	0	0	0	0	0	0	0	0	0
2017	Packers	16	11	34	22	12	5	28	2.0	21.0	5	0	0	0	0	2	0	1	62	0	0	0	0	0	0	0
2018	Packers	16	8	57	39	18	6	27	3.0	23.0	4	0	0	0	0	4	1	1	0	0	0	0	0	0	0	0
2019	Packers	16	16	62	33	29	5	2	0.0	0.0	9	1	7	7	0	2	0	1	0	0	0	0	0	0	0	0
2020	Packers	7	7	13	5	8	1	9	1.0	9.0	1	0	0	0	0	0	0	0	0	0	0	0	0	0	0	0
NFL TO	DTALS	70	42	180	107	73	20	86	8.0	72.0	21	1	7	7	0	9	1	3	62	0	0	0	0	0	0	0

# DEAN LOWRY'S NFL POSTSEASON DEFENSIVE STATISTICS

							T	ACKL	ES			IN	TERC	EPT	ION	S	0.	FU	MB			<b>S</b> 1	1		MI	SC
DATE	TEAM	GP	GS	TK	S	A	TFL	YDS	SK	YDS	QBH	NO	YDS	LG	TD	PD	FF	FR	YDS	ΤK	S	А	FF	FR	S	Α
2016	Packers	3	0	2	1	1	0	0	0.0	0.0	0	0	0	0	0	0	0	0	0	0	0	0	0	0	0	0
2019	Packers	2	2	5	2	3	0	0	0.0	0.0	0	0	0	0	0	0	0	0	0	0	0	0	0	0	0	0
NFL T	DTALS	5	2	7	3	4	0	0	0.0	0.0	0	0	0	0	0	0	0	0	0	0	0	0	0	0	0	0

# SINGLE-GAME HIGHS: DEFENSIVE

Total Tackles	9 vs. Denver Broncos, Sep 22, 2019	Fumble Recoveries	1 vs. Minnesota Vikings, Sep 15, 2019
	7 at Minnesota Vikings, Dec 23, 2019		1 at Chicago Bears, Dec 16, 2018
Sacks	1.0 vs. Minnesota Vikings, Nov 01, 2020		1 more at 1.
	1.0 vs. Arizona Cardinals, Dec 02, 2018	Tackles For Loss	3 vs. Denver Broncos, Sep 22, 2019
	5 more at 1.0.		2 at Minnesota Vikings, Nov 25, 2018
Passes Defensed	2 vs. Detroit Lions, Dec 30, 2018		1 more at 2.
	1 at Minnesota Vikings, Dec 23, 2019	Interceptions	1 vs. Chicago Bears, Dec 15, 2019
	6 more at 1.	Interception Return Yards	7 vs. Chicago Bears, Dec 15, 2019
Forced Fumbles	1 at Chicago Bears, Dec 16, 2018		

					TACK	LES			INT	ERCI	EPT	ION	S	0.	FUI	MB		\$	T		MIS	C		
DATE	OPPONENT	P/S	TK S	S A SK	YDS	TFL	YDS	QBH	NO	YDS	LG	TD	PD	FF	FR	YDS	TK	S A	FF	FR	S	A	W/L	SCORE
09/13	at Vikings	S	0 0	0.0 0.0	0.0	0	0	0	0	0	0	0	0	0	0	0	0	0 0	0	0	0	0	W	43-34
09/20	Lions	S	2 1	1 1 0.0	0.0	0	0	0	0	0	0	0	0	0	0	0	0	0 0	0	0	0	0	W	42-21
09/27	at Saints	S	0 0	0.0 0.0	0.0	0	0	0	0	0	0	0	0	0	0	0	0	0 0	0	0	0	0	W	37-30
10/05	Falcons	S	1 (	0 1 0.0	0.0	0	0	0	0	0	0	0	0	0	0	0	0	0 0	0	0	0	0	W	30-16
10/18	at Buccaneers	S	5 0	050.0	0.0	0	0	0	0	0	0	0	0	0	0	0	0	0 0	0	0	0	0	L	10-38
10/25	at Texans	S	2 1	1 1 0.0	0.0	0	0	0	0	0	0	0	0	0	0	0	0	0 0	0	0	0	0	W	35-20
11/01	Vikings	S	33	301.0	9.0	1	9	1	0	0	0	0	0	0	0	0	0	0 0	0	0	0	0	L	22-28
2020 T	OTALS	7-7	13 5	581.0	9.0	1	9	1	0	0	0	0	0	0	0	0	0	0 0	0	0	0	0	5-2	



Ht: 6-3 | Wt: 240 | Born: June 17, 1998 | NFL Games Played/Started: 2/2 | Acquired: D5-20

# AT A GLANCE ...

- Dating back to 2000, is one of only of six Big Ten players to register at least three interceptions (four), three forced fumbles (four), three fumble recoveries (three) and three sacks (3½), according to sports-reference.com. He also recorded 177 tackles (106 solo), 13 tackles for a loss and nine passes defensed.
- » Missed five games due to an injury in 2019 but registered a careerbest 66 tackles (36 solo) in eight games to lead the team with an average of 8.25 tackles per game.
- » Named All-Big Ten honorable mention by the coaches and the media and won the Gary Tinsley Award as a senior, given to the player who best embraced Tinsley's underdog persona.
  » Saw action in 12 games with nine starts as a junior in 2018,
- » Saw action in 12 games with nine starts as a junior in 2018, finishing No. 4 on the Gophers with 59 tackles (34 solo).
- » Played in 25 games with one start over his first two seasons.
  » Played quarterback and safety for Burnsville (Minn.) High School, earning first-team all-state honors from *The Associated Press* as an all-purpose player while also being selected as a finalist for Mr. Football in the state of Minnesota.

2020 SEASON: Has started both games he has appeared in, recording nine tackles (seven solo) and one tackle for a loss...Spent the first six weeks of the season on injured reserve before returning to the 53-man roster on Oct. 24...At Houston (Oct. 25): Started and played 29 defensive snaps in his NFL debut, making six tackles (all solo) and a tackle for a loss. On Houston's first drive of the second half, pushed TE Darren Fells into the backfield and met RB David Johnson for a 1-yard loss, marking the first tackle of his NFL career. Also played nine snaps on special teams...Vs. Minnesota (Nov. 1): Started and recorded three tackles (one solo) while appearing on 42 defensive plays.

# KAMAL MARTIN'S NFL REGULAR SEASON DEFENSIVE STATISTICS

							T	ACKL	ES			IN	TERC	EPT	ION	S	0.	. FU	MB			ST			MI	SC
DATE	TEAM	GP	GS	ΤK	S	A	TFL	YDS	SK	YDS	QBH	NO	YDS	LG	TD	PD	FF	FR	YDS	TK	S	Α	FF	FR	S	Α
2020	Packers	2	2	9	7	2	1	0	0.0	0.0	0	0	0	0	0	0	0	0	0	0	0	0	0	0	0	0
NFL T	DTALS	2	2	9	7	2	1	0	0.0	0.0	0	0	0	0	0	0	0	0	0	0	0	0	0	0	0	0

#### SINGLE-GAME HIGHS: DEFENSIVE

Total Tackles 6 a

6 at Houston Texans, Oct 25, 2020 3 vs. Minnesota Vikings, Nov 01, 2020 Tackles For Loss

1 at Houston Texans, Oct 25, 2020

				T	ACKL	.ES			INT	ERCE	PTI	ONS	3	0.	FUMB		\$1			MIS	C		
DATE	OPPONENT	P/S	TK S A	SK	YDS	TFL	YDS	QBH	NO Y	(DS I	LG 1	rd f	D	FF I	F <mark>r yd</mark>	S	TK S A	FF F	R	S	A	W/L	SCORE
09/13	at Vikings								INJL	JRED	RE	SER	VÈ									W	43-34
09/20	Lions								INJL	JRED	RE	SER	VE									W	42-21
09/27	at Saints								INJL	JRED	RE	SER	VE									W	37-30
10/05	Falcons								INJL	JRED	RE	SER	VE									W	30-16
10/18	at Buccaneers								INJL	JRED	RE	SER	VE									L	10-38
10/25	at Texans	S	660	0.0	0.0	1	0	0	0	0	0	0	0	0	0	0	000	0	0	0	0	W	35-20
11/01	Vikings	S	312	0.0	0.0	0	0	0	0	0	0	0	0	0	0	0	000	0	0	0	0	L	22-28
2020 T	OTALS	2-2	972	0.0	0.0	1	0	0	0	0	0	0	0	0	0	0	000	0	0	0	0	5-2	



Ht: 5-10 | Wt: 182 | Born: October 11, 1994 | NFL Games Played/Started: 21/3 | Acquired: FA-20

# AT A GLANCE ...

- » A third-year player out of Tulane University, was originally drafted by the New York Jets in the sixth round (No. 179 overall) of the 2018 NFL Draft.
- » Was traded on Aug. 31, 2019, to the Seattle Seahawks.
- » Spent part of last season on the practice squads of the Seahawks and Jacksonville Jaguars before being promoted to the Jaguars' active roster, where he went on to play in four games with one start.
- » As a rookie, played in 16 games with two starts for the Jets, recording 19 tackles (16 solo) and a pass defensed.

2020 SEASON: Signed with Green Bay on Sept. 7 and was inactive for four of the first five games. Suffered a hamstring injury in his Packers debut and was placed on injured reserve on Oct. 20...At Minnesota (Sept. 13): Inactive (healthy scratch)...Vs. Detroit (Sept. 20): Inactive (healthy scratch)...Vs. Kept. 27): Inactive (healthy scratch)...Vs. Atlanta (Oct. 5): Inactive (healthy scratch)...Vs. Atlanta (Oct. 5): Inactive (healthy scratch)...Vs. Atlanta (Oct. 5): Inactive (healthy scratch)...Vs. action as a Packer, but his day was ended after two plays on special teams due to a hamstring injury.

# PARRY NICKERSON'S NFL REGULAR SEASON DEFENSIVE STATISTICS

						т	ACKLI				IN	TEDC	EDT	101	0	0	EU	MD			ST			MI	20
DATE	TEAM	0.0	0 74					_	VDO	0.011		VDO			0		ED	NDO	710	0	-	EE.	50		56
DATE	TEAM	GP G	S TK	3	A	TFL	<b>YDS</b>	SK	AD2	QBH	NU	YDS	LG	TD	PD	FF	FR	1D2	IK	5	A	FF	FK	S	A
2018	Jets	16	2 19	16	3	1	7	0.0	0.0	0	0	0	0	0	1	0	0	0	2	2	0	0	0	0	0
2019	Jaguars	4	1 3	2	1	0	0	0.0	0.0	0	0	0	0	0	0	0	0	0	3	2	1	0	0	0	0
2020	Packers	1	0 0	0	0	0	0	0.0	0.0	0	0	0	0	0	0	0	0	0	0	0	0	0	0	0	0
NFL T	DTALS	21	3 22	18	4	1	7	0.0	0.0	0	0	0	0	0	1	0	0	0	5	4	1	0	0	0	0

#### SINGLE-GAME HIGHS: DEFENSIVE

# Total Tackles 6 vs. Minnesota Vikings, Oct 21, 2018 6 vs. Denver Broncos, Oct 07, 2018 Passes Defensed 1 vs. Indianapolis Colts, Oct 14, 2018

Tackles For Loss Special Teams Tackles 1 vs. Minnesota Vikings, Oct 21, 2018 2 at Atlanta Falcons, Dec 22, 2019 1 at Oakland Raiders, Dec 15, 2019 ...2 more at 1.

				T	ACKL	ES			INTE	ERCE	PTION	IS	0. F	UMB		<b>S</b> 1	Г	M	ISC		
DATE	OPPONENT	P/S	TK S A	SK	YDS '	TFL	YDS	QBH	NO Y	'DS L	G TD	PD	FF F	R YDS	TK	(SA	FF F	RS	S A	W/L	SCORE
09/13	at Vikings									INAC	TIVE									W	43-34
09/20	Lions									INAC	TIVE									W	42-21
09/27	at Saints									INAC	TIVE									W	37-30
10/05	Falcons									INAC	TIVE									W	30-16
10/18	at Buccaneers	Р	000	0.0	0.0	0	0	0	0	0	0 0	0	0	0 0	0	000	0	0 0	) (	L	10-38
10/25	at Texans								INJU	RED	RESE	RVE								W	35-20
11/01	Vikings								INJU	RED	RESE	RVE								L	22-28
2020 T	OTALS	1-0	000	0.0	0.0	0	0	0	0	0	0 0	0	0	0 0		0 0 0	0	0 0	) ()	5-2	



Ht: 6-7 | Wt: 314 | Born: January 2, 1996 | NFL Games Played/Started: 7/0 | Acquired: FA-19

# AT A GLANCE ...

- » Was inactive for three games for the Packers in 2019 before being placed on injured reserve (elbow) on Dec. 21. Was signed to the active roster from the practice squad on Nov. 26, 2019 after spending the first 11 weeks of the season on the practice squad.
- Signed by Green Bay as an undrafted free agent on May 3, 2019.
   Played in 45 games with 32 starts over four seasons (2015-18) at Virginia Tech, lining up as a starter at left tackle for two seasons (2016-17) before moving to right tackle for his senior season.

action on offense and special teams...At Minnesota (Sept. 13): Made his NFL debut, appearing on seven plays on special teams (field goals and extra points)...Vs. Detroit (Sept. 20): Saw his first NFL action from scrimmage, taking over at LT for David Bakhtiar if or the final five plays of the game with the Packers leading. 42-21. Also appeared on six plays on special teams...At New Orleans (Sept. 27): Played seven snaps on special teams...Ns. Atlanta (Oct. 5): Appeared on five plays on special teams...At Tampa Bay (Oct. 18): Played two snaps on special teams...Vs. Minnesota (Nov. 1): Played two snaps on special teams...Vs. Minnesota (Nov. 1): Played two snaps on special teams...Vs. Minnesota (Nov. 1): Played two snaps on special

2020 SEASON: Has appeared in all seven games, seeing limited

YOS	H NIJMAN	N'S NFL R	EGUI	LAR SEASON STATISTICS
DATE	TEAM	GP	GS	
2020	Packers	7	0	
NFL TO	DTALS	7	0	



Ht: 6-3 | Wt: 313 | Born: July 30, 1993 | NFL Games Played/Started: 47/13 | Acquired: FA-16

# AT A GLANCE ...

- » Matched his career-high with 14 games played last season, seeing significant time at center in relief of an injured Corey Linsley in Week 5 at Dallas (55 snaps) and in Week 17 at Detroit (68 snaps).
- » Made a career-best four starts in 2018, opening two games at left guard and two at right guard.
- Played in 12 games with two starts in 2017, opening at LG in Week 4 vs. Chicago and at RG in Week 17 at Detroit.
   Spent the entire 2016 season on Green Bay's practice squad. Was
- » Spent the entire 2016 season on Green Bay's practice squad. Was originally signed by the Packers as an undrafted free agent on June 1, 2016, after participating in Green Bay's rookie orientation camp that May on a tryout basis.
- » Appeared in 44 career games with 26 starts at Duke, closing out his career with 21 consecutive starts at LG.
- » Earned honorable mention All-Atlantic Coast Conference recognition from the Atlantic Coast Sports Media Association and the conference's coaches as a senior in 2015 after helping pave the way for an offense that averaged 192.9 rushing yards per game.

2020 SEASON: Has started all seven games, opening six at RG and one at LG...Part of a line that has allowed one sack or zero sacks in six games, which is tied with Kansas City for the league lead...Has helped the Packers rank No. 1 in the NFL in giveaways (three) and time of possession (32:52), No. 4 in scoring (31.3 pog), tied for No. 3 in sacks allowed (nine), No. 6 in yards per play (6.15) and No. 9 in total offense (394.6 ypg), rushing offense (128.9 ypg), passing offense (265.7 ypg) and yards per carry (4.72)...At Minnesota (Sept. 13): Started at LG, appearing on the second quarter

due to a shoulder injury, and did not return. Helped the offense rack up 271 total yards in the first half...Vs. Detroit (Sept. 20): Started at RG and played all 73 snaps with the first 65 snaps at RG and the final eight at C in place of an injured Corey Linsley (hand). Helped clear holes for RB Aaron Jones' career-high 168 rushing yards and two TDs on 18 carries (9, 3 avg.) as Jones finished with a career-best 236 yards from scrimmage, the third most in a game in franchise history. Part of an offense that racked up 259 yards rushing on 35 attempts (7.4 avg.), the top yardage total by Green Bay since Dec. 28, 2003, vs. Denver (262 yards on 34 carries). Also was part of a line that allowed just one sack of Rodgers on the afternoon...At New Orleans (Sept. 27): Started at RG and played all 62 snaps as the line allowed just one sack on the evening as the Packers became the first team in NFL history to score 35-plus points with no turnovers in each of the first three games of the season. Protected Rodgers as he connected on 21 of 32 passes for 283 yards and three TDs for a 124.9 rating...Vs. Atlanta (Oct. 5): Started at RG and played all 62 snaps. At Houston (Cdt. 25): Started at RG and played all 62 snaps... At Houston (Cdt. 25): Started at RG and played all 62 snaps... At Houston (Cdt. 25): Started at RG and played all 62 snaps... At Houston (Cdt. 25): Started at RG and played all 62 snaps. part of a line that did not allow a sack as Rodgers connected on 23 of 34 passes for 283 yards and four TDs with no INTs (110, rating)... Vs. Minnesota (Nov. 1): Started at RG and played all 62 snaps, part of a line that dilowed just one sack as Rodgers connected on 21 of 34 passes for 283 yards and four TDs with no INTs (110, rating).... Vs. Minnesota (Nov. 1): Started at RG and played all 75 naps, part of a line that allowed just one sack as Rodgers completed 27 of 41 passes for 291 yards and three TDs with no INTs (110, rating).

#### LUCAS PATRICK'S NFL REGULAR SEASON STATISTICS GP DATE TEAM 2017 12 2 Packers 2018 Δ Packers 14 2019 Packers 14 0 7 7 Packers NFL TOTALS 47 13

# LUCAS PATRICK'S NFL POSTSEASON STATISTICS DATE TEAM GP GS 2019 Packers 2 0 NFL TOTALS 2 0



Ht: 6-3 | Wt: 238 | Born: September 7, 1995 | NFL Games Played/Started: 3/0 | Acquired: FA-19

# AT A GLANCE ...

- » Spent the entire 2019 season on the Packers' practice squad after originally signing with Green Bay as an undrafted free agent on May 3, 2019.
- » Piayed in 41 games with 22 starts over four seasons at Arkansas (2014, 2016-18), seeing action at linebacker and at defensive end. Totaled 105 tackles (54 solo), 18½ tackles for a loss, 7½ sacks, 16 QB hurries, four forced fumbles, two fumble recoveries and two passes defensed.
- Attended Dillard High School in Fort Lauderdale, Fla., where he registered 83 tackles, 34 tackles for a loss, 25 sacks and four forced fumbles as a senior in 2013. Saw time at cornerback, safety, LB and DE for the Panthers.
- » His cousin, Darius Butler, played defensive back in the NFL for nine seasons with the New England Patriots (2009-10), Carolina Panthers (2011) and Indianapolis Colts (2012-17).

2020 SEASON: Has played in three games, appearing on defense and special teams...Was inactive for Weeks 1-3 (groin)...Vs. Atlanta (Oct. 5): Made his NFL debut, playing eight defensive snaps and seven snaps on special teams...At Tampa Bay (Oct. 18): Appeared on 10 plays on defense and 15 plays on special teams...At Houston (Oct. 25): Played seven snaps on special teams...Vs. Minnesota (Nov. 1): Inactive (healthy scratch).

# RANDY RAMSEY'S NFL REGULAR SEASON DEFENSIVE STATISTICS

							T	ACKL	ES			IN	TERC	EPT	ION	S	0	. FU	MB			ST			MI	SC
DATE	TEAM	GP	GS	TK	S	A	TFL	YDS	SK	YDS	QBH	NO	YDS	LG	TD	PD	FF	FR	YDS	TK	S	Α	FF	FR	S	Α
2020	Packers	3	0	0	0	0	0	0	0.0	0.0	0	0	0	0	0	0	0	0	0	0	0	0	0	0	0	0
NFL T	OTALS	3	0	0	0	0	0	0	0.0	0.0	0	0	0	0	0	0	0	0	0	0	0	0	0	0	0	0

				T	ACKL	.ES			INT	ERCI	PTI	ON	S	0.	FUN	IB		ST		MIS	SC		
DATE	OPPONENT	P/S	TK S	A SK	YDS	TFL	YDS Q	BH	NO 1	YDS	LG 1	rd I	PD	FF	FR Y	DS	TK S	A FF	FR	S	Α	W/L	SCORE
09/13	at Vikings							GA	ME	INAC	TIV	E/IN	IJÜ	RY								W	43-34
09/20	Lions							GA	ME	INAC	TIVI	E/IN	IJU	RY								W	42-21
09/27	at Saints							GA	ME	INAC	TIVI	E/IN	IJU	RY								W	37-30
10/05	Falcons	Ρ	00	0.0	0.0	0	0	0	0	0	0	0	0	0	0	0	00	0 0	0	0	0	W	30-16
10/18	at Buccaneers	Ρ	00	0.0 0	0.0	0	0	0	0	0	0	0	0	0	0	0	00	0 0	0	0	0	L	10-38
10/25	at Texans	Р	00	0.0	0.0	0	0	0	0	0	0	0	0	0	0	0	00	0 0	0	0	0	W	35-20
11/01	Vikings									INA	CTIV	/Ε										L	22-28
2020 T	OTALS	3-0	0 0	0.0 0	0.0	0	0	0	0	0	0	0	0	0	0	0	0 0	0 0	0	0	0	5-2	



Ht: 5-11 | Wt: 186 | Born: December 28, 1993 | NFL Games Played/Started: 25/5 | Acquired: FA-18

# AT A GLANCE ...

- » Set career highs in 2019 in games played (13), starts (four), total tackles (30), solo tackles (23) and passes defensed (one). Also tied for the team lead with a career-best nine tackles on special teams.
- » After being released by the Kansas City Chiefs following the 2018 training camp, spent Weeks 2-9 on the Packers' practice squad before being elevated to Green Bay's active roster, where he would go on to play in five games before being placed on injured reserve (shoulder) on Dec. 22, 2018.
- » Spent his entire rookie season (knee) and the first eight games of his second season (ankle) on injured reserve. After being released by the San Francisco 49ers on Oct. 31, 2017, was signed to the Kanasa City Chiefs' practice squad on Nov. 9, 2017, where he would finish the season.
- » Was selected by the San Francisco 49ers in the third round of the 2016 NFL Draft with the No. 68 overall pick.
- Played in 27 games with seven starts in three seasons (2013-15) at Mississippi State, totaling 99 tackles (69 solo), 5½ tackles for a loss, five INTs and 13 passes defensed. Missed the second half of his senior season with a knee injury.

2020 SEASON: Has played in all seven games with one start, logging 17 tackles (11 solo), two quarterback hits, one pass defensed and two special teams tackles... At Minnesota (Sept. 13): Appeared on 24 plays on defense and 18 plays on special teams, logging two tackles (both solo) on defense. Also posted one assisted special teams tackle...Vs. Detroit (Sept. 20): Played on 12 snaps on defense and 23 snaps on special teams, finishing with one solo tackle, one quarterback hit and one pass defensed...At New Orleans (Sept. 27): Played on 32 snaps on defense and 24 snaps on special teams, logging three tackles (two solo) and one special teams tackle...Vs. Atlanta (Oct. 5): Appeared on 39 defensive plays, registering five tackles (three solo) before exiting the game in the fourth quarter with an injury. Also appeared on 17 plays on special teams...At Tampa Bay (Oct. 18): Recorded one quarterback hit while playing 22 defensive snaps. Also played 23 snaps on special teams...At Houston (Oct. 18): Made his first start of the season in place of an injured Darnell Savage and made a season-high six tackles (three solo) while playing all 68 defensive snaps. Also played nine snaps on special teams...Vs. Minnesota (Nov. 1): Appeared on

#### **POSTSEASON COMPARISON: DEFENSIVE - SAN FRANCISCO 49ERS**

									TACI	<b>(LES</b>		Ν	/ISC	
DATE OPP	W/L	GP/GS	TOT	SOLO	ASST	SACK	YDS.	INT	TFL	PD	QBH	TD	FF	FR
1/19/20 GB @ SF	L	Р	1	1	0	0.0	0	0	0	0	0	0	0	0
TOTALS	0/1	1/0	1	1	0	0.0	0	0	0	0	0	0	0	0

#### WILL REDMOND'S NFL REGULAR SEASON DEFENSIVE STATISTICS

			1				TA	CKLE	S			IN	TERC	EPT	ION	S	0.	FU	MB			ST			MI	SC
DATE	TEAM	GP	GS	ΤK	S	A	TFL	YDS	SK	YDS	QBH	NO	YDS	LG	TD	PD	FF	FR	YDS	ΤK	S	Α	FF	FR	S	Α
2018	Packers	5	0	0	0	0	0	0	0.0	0.0	0	0	0	0	0	0	0	0	0	1	1	0	0	0	0	0
2019	Packers	13	4	30	23	7	1	2	0.0	0.0	0	0	0	0	0	1	0	0	0	8	6	2	0	0	0	0
2020	Packers	7	1	17	11	6	0	0	0.0	0.0	2	0	0	0	0	1	0	0	0	2	1	1	0	0	0	0
NFL T	OTALS	25	5	47	34	13	1	2	0.0	0.0	2	0	0	0	0	2	0	0	0	11	8	3	0	0	0	0

# WILL REDMOND'S NFL POSTSEASON DEFENSIVE STATISTICS

							т	ACKI	FS			IN	TFRC	FPT	10N	s	0	FU	MB			ST			MI	SC
DATE	TEAM	GP	GS	TK	S	A	TFL	YDS	SK	YDS	QBH	NO	YDS	LG	TD	PD	FF	FR	YDS	TK	S	A	FF	FR	S	A
2019	Packers	2	0	1	1	0	0	0	0.0	0.0	0	0	0	0	0	0	0	0	0	1	1	0	0	0	0	0
NFL TO	DTALS	2	0	1	1	0	0	0	0.0	0.0	0	0	0	0	0	0	0	0	0	1	1	0	0	0	0	0

#### SINGLE-GAME HIGHS: DEFENSIVE

Total Tackles	8 vs. Oakland Raiders, Oct 20, 2019	Т
	8 vs. Philadelphia Eagles, Sep 26, 2019	S
Passes Defensed	1 vs. Detroit Lions, Sep 20, 2020	
	1 vs. Detroit Lions, Oct 14, 2019	

Tackles For Loss Special Teams Tackles 1 at Dallas Cowboys, Oct 06, 2019 3 at Los Angeles Chargers, Nov 03, 2019 3 at Dallas Cowboys, Oct 06, 2019

					T/	ACKL	ES			INT	TERC	EPT	ION	S	0.	FUI	MB		S	Г		MIS	C		
DATE	OPPONENT	P/S	TK	S A	SK	YDS	TFL	YDS	QBH	NO	YDS	LG	TD	PD	FF	FR \	YDS	ΤK	S A	FF I	FR	S	A	W/L	SCORE
09/13	at Vikings	Р	2	20	0.0	0.0	0	0	0	0	0	0	0	0	0	0	0	1	01	0	0	0	0	W	43-34
09/20	Lions	Р	1	10	0.0	0.0	0	0	1	0	0	0	0	1	0	0	0	0	0 0	0	0	0	0	W	42-21
09/27	at Saints	Р	3	21	0.0	0.0	0	0	0	0	0	0	0	0	0	0	0	1	10	0	0	0	0	W	37-30
10/05	Falcons	Р	5	32	0.0	0.0	0	0	0	0	0	0	0	0	0	0	0	0	00	0	0	0	0	W	30-16
10/18	at Buccaneers	Р	0	00	0.0	0.0	0	0	1	0	0	0	0	0	0	0	0	0	0 0	0	0	0	0	L	10-38
10/25	at Texans	S	6	33	0.0	0.0	0	0	0	0	0	0	0	0	0	0	0	0	00	0	0	0	0	W	35-20
11/01	Vikings	Р	0	00	0.0	0.0	0	0	0	0	0	0	0	0	0	0	0	0	00	0	0	0	0	L	22-28
2020 T	OTALS	7-1	17	11 6	0.0	0.0	0	0	2	0	0	0	0	1	0	0	0	2	11	0	0	0	0	5-2	



Ht: 6-2 | Wt: 225 | Born: December 2, 1983 | NFL Games Played/Started: 188/181 | Acquired: D1-05

# AT A GLANCE ...

- » Ranks No. 1 in NFL history (min. 1,500 attempts) in career passer rating (102.8), interception percentage (1.36) and TD/INT ratio (4.47, 384/86).
- » Has been selected to the Pro Bowl in eight of the last 11 seasons (2009, 2011-12, 2014-16, 2018-19).
- Set an NEL single-season record in 2018 with his interception percentage of 0.34 (two INTs on 597 attempts), besting the previous mark held by Chiefs QB Damon Huard (0.41 in 2006). Also set a league record in 2018 for consecutive passing attempts without an INT (402).
- » Has posted eight seasons (2009, 2011-12, 2014-16, 2018-19) with 500-plus passing attempts and fewer than 10 INTs, the most in NFL history ahead of Patriots QB Tom Brady (six) and Falcons QB Matt Ryan (three).
- Has been named the NFL's Most Valuable Player by *The Associated Press* twice in his career (2011, 2014), one of only eight players in league history to win the award multiple times.
- » Is one of only three QBs in NFL history with 40,000-plus passing yards and 3,000-plus rushing yards (Fran Tarkenton, John Elway)
- In 181 career regular-season starts (since 2008), has posted 62 games with 300-plus passing yards (No. 5 in the NFL over that span), 113 without an interception (No. 1, min. 15 attempts) and 96 with a 100-plus passer rating (No. 2).
- 30 wint a 100-pixel basis rating (no. 2). In the franchise record books, holds seven of the top eight singleseason marks for passer rating (2009-14, 2016), stor of the top six for passing TDs (2011-12, 2014, 2016) six of the top seven for completion percentage (2010-14, 2016) and five of the top seven for passing varids (2009, 2011), 2014, 2016), 2018).
- » In 2011, set an NFL single-season record with a 122.5 passer rating and set franchise records for TD passes (45), passing yards (4,643), completion percentage (68.3), yards per attempt (9.25) and 300-yard games (eight, matched in 2014).

2020 SEASON: Has started all seven games and has completed 164 of 249 passes (65.9 pct.) for 1.948 yards and 20 TDs with two INTs (113.0 rating)...Ranks No. 3 in the NFL in passer rating and passing TDs and No. 2 in TD/INT ratio (8.50) and interception percentage (0.80)...Joins Tom Brady (27/2 in 2007, 20/1 in 2015) as the only QBs in NFL history to throw 20-plus TD passes with two or fewer INTs in the first seven games of the season...His 20 TD passes are tied for his most through seven games (2011) and tied for the second most in team history (Brett Favre, 21 in 1996)...Ranks No. 2 in the league with a 119.7 passer rating on third down, completing 45 of 69 passes for a league-high 688 yards and seven TDs (tied for No. 3) with two INTS...Has completed a league-high seven passes of 40-plus yards on the season...**At Minnesota (Sept. 13**): Completed 32 of 44 passes (72.7 pct.) for 364 yards and four TDs with no INTs for a 127.5 rating, just the second time in his career that he posted 30-plus completions, 350-plus passing yards, four-plus TDs and no INTs in a game (vs. Washington; Sept. 15, 2013). Became only the second NFL quarterback to hit those marks in a season opener since the 1970 AFL-NFL merger (Andrew Luck, 2016). Connected on four passes of 35-plus yards (45, 40, 39, 38), matching his single-game career high (vs. San Francisco; Dec. 5,

2010). Completed 20 passes for 337 yards and four TDs to WRs Davante Adams, Allen Lazard and Marquez Valdes-Scantling, just the second time since the NFL merger that the Packers have had a the second time since the NFL merger that the Packers have had a WR corps register 20-plus catches for 300-plus yards and four-plus TDs in a single game (vs. Denver; Oct. 2, 2011)... Vs. Detroit (Sept. 20): Connected on 18 of 30 passes (60.0 pct.) for 240 yards and two TDs with no INTs for a 107.6 rating. Posted three completions of 25-plus yards on the afternoon (41-yarder to Valdes-Scantling, 30-yarder to RB Aaron Jones, 25-yarder to Lazard)... At New Orleans (Sept. 27): Posted a 124.9 passer rating, completing 21 of 32 passes (65.6 pct.) for 283 yards and three TDs with no INTs. Threw a pair of TD passes to tight ends, an 18-yarder to Marcedes Lewis late in the furd quarter and a 1 yarder to Robert Tonyan late in the fourth quarter, bis first name yarder to Robert Tonyan late in the fourth quarter, his first game with two TD passes to TEs since Nov. 15, 2015, vs. Detroit. Connected with Lazard for a season-long 72-yard completion on the opening drive of the second half down to the New Orleans 3 his league-best 21st completion of 70-plus yards since 2008. Added 12 rushing yards on two carries (6.0 avg.), highlighted by a season-long 13-yard pickup on a third-and-12 late in the first quarter...**vs. Atlanta (0ct. 5)**: Threw for 327 yards and four TDs with no INTs on 27-of-33 passing (81.8 pct.), just the third game is big career that he needed a completion percenduate of 0-plus. The series of th all-time behind Drew Brees (17) and Tom Brady (12)...At Tampa Bay (Oct. 18): Completed 16 of 35 passes (45.7 pct.) for 160 yards with two INTs for a 35.4 rating. Threw just his third career pick-six when he was intercepted for a TD by CB Jamel Dean in pick-six when he was intercepted for a TD by CB Jamel Dean in the second quarter on his 6,215th career passing attempt. .At Houston (Oct. 25): Connected on 23 of 34 passes (67.6 pct.) for 283 yards and four TDs with no INTs for a 132.4 rating, his 21st career game with four-plus TD passes and zero INTs, the third most in NFL history behind only Brees (25) and Brady (21). Posted a 142.0 passer rating on third down, connecting on 7 of 11 passes for 125 yards and two TDs, with all seven of those completions going to Adams...Vs. Minnesota (Nov. 1): Threw for 291 yards and three TDs on 27-of-41 passing (65.9 pct.) with no INTs, his 51st career game with three-plus TD passes and no INTs. tied with Pevton Manning for the third most in NFL bistory. INTs, tied with Peyton Manning for the third most in NFL history behind only Brady (60) and Brees (54). All three of his TD passes went to Adams, just the second time in his career (2012, James Jones and Jordy Nelson) that he threw three TD passes in a single game to two different players in the same season (Tonyan in Week 4).

#### **REGULAR SEASON COMPARISON: PASSING - SAN FRANCISCO 49ERS**

DATE OPP	W/L	GP/GS	C	ATT	YDS.	AVG.	TD	LG	INT	SK	SKYD	RTG
11/22/09 GB vs. SF	W	S	32	45	344	7.6	2	64	0	2	18	108.0
12/5/10 GB vs. SF	W	S	21	30	298	9.9	3	61	0	4	24	135.1
9/9/12 GB vs. SF	L	S	30	44	303	6.9	2	49	1	3	24	93.3
9/8/13 GB @ SF	L	S	21	37	333	9.0	3	38	1	2	11	102.6
10/4/15 GB @ SF	W	S	22	32	224	7.0	1	38	0	3	24	99.0
10/15/18 GB vs. SF	W	S	25	46	425	9.2	2	60	0	3	20	100.4
11/24/19 GB @ SF	L	S	20	33	104	3.2	1	15	0	5	38	75.8
TOTALS	4/3	7/7	171	267	2,031	7.6	14	64	2	22	159	

# **POSTSEASON COMPARISON: PASSING - SAN FRANCISCO 49ERS**

DATE OPP	W/L	GP/GS	C	ATT	YDS.	AVG.	TD	LG	INT	SK	SKYD	RTG
1/12/13 GB @ SF	L	S	26	39	257	6.6	2	44	1	1	9	91.5
1/5/14 GB vs. SF	L	S	17	26	177	6.8	1	26	0	4	20	97.8
1/19/20 GB @ SF	L	S	31	39	326	8.4	2	65	2	3	30	97.2
TOTALS	0/3	3/3	74	104	760	7.3	5	65	3	8	59	

AARON RODGERS' NFL REGULAR SEASON PASSING STATISTICS														
DATE	TEAM	GP	GS	ATT.	CMP.	PCT.	YDS	AVG.	TD	INT.	LG	SK	LST	RATE
2005	Packers	3	0	16	9	56.3	65	4.1	0	1	16	3	28	39.8
2006	Packers	2	0	15	6	40.0	46	3.1	0	0	16	3	18	48.2
2007	Packers	2	0	28	20	71.4	218	7.8	1	0	43	3	24	106.0
2008	Packers	16	16	536	341	63.6	4,038	7.5	28	13	71t	34	231	93.8
2009	Packers	16	16	541	350	64.7	4,434	8.2	30	7	83t	50	306	103.2
2010	Packers	15	15	475	312	65.7	3,922	8.3	28	11	86t	31	193	101.2
2011	Packers	15	15	502	343	68.3	4,643	9.2	45	6	93t	36	219	122.5
2012	Packers	16	16	552	371	67.2	4,295	7.8	39	8	73	51	293	108.0
2013	Packers	9	9	290	193	66.6	2,536	8.7	17	6	83t	21	117	104.9
2014	Packers	16	16	520	341	65.6	4,381	8.4	38	5	80t	28	174	112.2
2015	Packers	16	16	572	347	60.7	3,821	6.7	31	8	65t	46	314	92.7
2016	Packers	16	16	610	401	65.7	4,428	7.3	40	7	66t	35	246	104.2
2017	Packers	7	7	238	154	64.7	1,675	7.0	16	6	72	22	168	97.2
2018	Packers	16	16	597	372	62.3	4,442	7.4	25	2	75t	49	353	97.6
2019	Packers	16	16	569	353	62.0	4,002	7.0	26	4	74t	36	284	95.4
2020	Packers	7	7	249	164	65.9	1,948	7.8	20	2	72	8	77	113.0
TOTAL	.S	188	181	6,310	4,077	64.6	48,894	7.7	384	86	93t	456	3,045	102.8

AARON RODGERS' NFL POSTSEASON PASSING STATISTICS														
DATE	TEAM	GP	GS	ATT.	CMP.	PCT.	YDS	AVG.	TD	INT.	LG	SK	LST	RATE
2007	Packers	1	0	0	0	0.0	0	0.0	0	0	0	0	0	0.0
2009	Packers	1	1	42	28	66.7	423	10.1	4	1	44	5	19	121.4
2010	Packers	4	4	132	90	68.2	1,094	8.3	9	2	38	8	53	109.8
2011	Packers	1	1	46	26	56.5	264	5.7	2	1	21	4	23	78.5
2012	Packers	2	2	72	49	68.1	531	7.4	3	1	44	4	33	97.6
2013	Packers	1	1	26	17	65.4	177	6.8	1	0	26	4	20	97.8
2014	Packers	2	2	69	43	62.3	494	7.2	4	2	46t	3	26	91.1
2015	Packers	2	2	80	45	56.3	471	5.9	4	1	60	2	15	84.9
2016	Packers	3	3	128	80	62.5	1,004	7.8	9	2	42t	10	79	103.8
2019	Packers	2	2	66	47	71.2	569	8.6	4	2	65	5	38	104.9
TOTAL	.S	19	18	661	425	64.3	5,027	7.6	40	12	65	45	306	100.0

# AARON RODGERS' NFL REGULAR SEASON RUSHING STATISTICS

DATE	TEAM	NO.	YDS.	AVG.	LG	TD
2005	Packers	2	7	3.5	8	0
2006	Packers	2	11	5.5	6	0
2007	Packers	7	29	4.1	13	0
2008	Packers	56	207	3.7	21	4
2009	Packers	58	316	5.4	35	5
2010	Packers	64	356	5.6	27	4
2011	Packers	60	257	4.3	25	3
2012	Packers	54	259	4.8	27t	2
2013	Packers	30	120	4.0	18	0
2014	Packers	43	269	6.3	19	2
2015	Packers	58	344	5.9	18	1
2016	Packers	67	369	5.5	23	4
2017	Packers	24	126	5.3	18	0
2018	Packers	43	269	6.3	23	2
2019	Packers	46	183	4.0	17	1
2020	Packers	10	54	5.4	13	0
TOTAL	.S	624	3,176	5.1	35	28

## AARON RODGERS' NFL POSTSEASON RUSHING STATISTICS

DATE	TEAM	NO.	YDS.	AVG.	LG	TD
2007	Packers	0	0	0.0	0	0
2009	Packers	3	13	4.3	13	1
2010	Packers	14	54	3.9	25	2
2011	Packers	7	66	9.4	16	0
2012	Packers	5	40	8.0	17	0
2013	Packers	2	11	5.5	9	0
2014	Packers	4	8	2.0	12	0
2015	Packers	3	20	6.7	19	0
2016	Packers	8	62	7.8	28	0
2019	Packers	6	14	2.3	14	0
TOTAL	.S	52	288	5.5	28	3

#### SINGLE-GAME HIGHS: QUARTERBACK

Pass Attempts	61 vs. Detroit Lions, Nov 15, 2015 56 vs. Chicago Bears, Oct 20, 2016	Passer Rating	158.3 vs. Oakland Raiders, Oct 20, 2019 155.4 at Cleveland Browns, Oct 25, 2009
Pass Completions	39 vs. Chicago Bears, Oct 20, 2016 37 at New York Jets, Dec 23, 2018	Rush Attempts	12 at Atlanta Falcons, Nov 28, 2010 10 at Detroit Lions, Jan 01, 2017
Yards Passing	480 vs. Washington, Sep 15, 2013 442 at New York Jets, Dec 23, 2018	Rushing Yards	60 at Atlanta Falcons, Oct 30, 2016 57 at Indianapolis Colts, Oct 07, 2012
TD Passes	1 more at 442. 6 vs. Chicago Bears, Nov 09, 2014	Longest Runs	35 vs. Minnesota Vikings, Nov 01, 2009 27t vs. Detroit Lions, Dec 09, 2012
Long Passes	6 at Houston Texans, Oct 14, 2012 93t vs. St. Louis Rams, Oct 16, 2011 86t vs. Miami Dolphins, Oct 17, 2010	Rushing TDs	1 more at 27. 2 at New York Jets, Dec 23, 2018 2 vs. Denver Broncos. Oct 02, 2011
Completion Percentage	86.4 vs. Carolina Panthers, Oct 19, 2014 82.8 at Minnesota Vikings, Oct 27, 2013		· · · · · · · · · · · · · · · · · · ·

#### SINGLE-GAME HIGHS - POSTSEASON: QUARTERBACK

Pass Attempts	46 vs. New York Giants, Jan 15, 2012	Passer Rating	136.8 at Atlanta Falcons, Jan 15, 2011
	45 at Atlanta Falcons, Jan 22, 2017		125.4 vs. Dallas Cowboys, Jan 11, 2015
Pass Completions	31 at San Francisco 49ers, Jan 19, 2020	Rush Attempts	7 vs. New York Giants, Jan 15, 2012
	31 at Atlanta Falcons, Jan 15, 2011		7 at Chicago Bears, Jan 23, 2011
Yards Passing	423 at Arizona Cardinals, Jan 10, 2010	Rushing Yards	66 vs. New York Giants, Jan 15, 2012
	366 at Atlanta Falcons, Jan 15, 2011		46 at Atlanta Falcons, Jan 22, 2017
TD Passes	4 vs. New York Giants, Jan 08, 2017	Longest Runs	28 at Atlanta Falcons, Jan 22, 2017
	4 at Arizona Cardinals, Jan 10, 2010		25 at Chicago Bears, Jan 23, 2011
Long Passes	65 at San Francisco 49ers, Jan 19, 2020	Rushing TDs	1 at Chicago Bears, Jan 23, 2011
	60 at Arizona Cardinals, Jan 16, 2016		1 at Atlanta Falcons, Jan 15, 2011
Completion Percentage	86.1 at Atlanta Falcons, Jan 15, 2011		1 more at 1.
	79.5 at San Francisco 49ers, Jan 19, 2020		

### **300-YARD PASSING GAMES (62): REGULAR SEASON**

300-TAI	RD PASSING C	SAMES (62): REGULA	SEASUN			
DATE	TEAM	NO.	YDS.	AVG.	LG	TD
09/14/08	at Lions	24	328	13.7	62	3
10/05/08	FALCONS	25	313	12.5	44t	3
11/02/08	at Titans	22	314	14.3	52	1
12/28/08	LIONS	21	308	14.7	71t	3
10/05/09	at Vikings	26	384	14.8	62t	2
10/18/09	LIONS	29	358	12.3	47t	2
11/22/09	49ERS	32	344	10.8	64t	2
11/26/09	at Lions	28	348	12.4	68	3
12/20/09	at Steelers	26	383	14.7	83t	3
09/27/10	at Bears	34	316	9.3	28	1
10/17/10	DOLPHINS	18	313	17.4	86t	1
11/21/10	at Vikings	22	301	13.7	47	4
11/28/10	at Falcons	26	344	13.2	35	1
12/26/10	GIANTS	25	404	16.2	80t	4
09/08/11	SAINTS	27	312	11.6	36	3
09/18/11	at Panthers	19	308	16.2	84t	2
10/02/11	BRONCOS	29	408	14.1	61	4
10/09/11	at Falcons	26	396	15.2	70t	2
10/16/11	RAMS	18	316	17.6	93t	3
10/23/11	at Vikings	24	335	14.0	79t	3
11/24/11	at Lions	22	307	14.0	65t	2
12/04/11	at Giants	28	369	13.2	33	4
09/09/12	49ERS	30	303	10.1	49	2
		30				4
09/30/12	SAINTS		319	10.3	20	
10/14/12	at Texans	24	338	14.1	48t	6
10/21/12	at Rams TITANS	30 27	342	11.4	52	3
12/23/12			342	12.7	34	3
12/30/12	at Vikings	28	365	13.0	73	4
09/08/13	at 49ers	21	333	15.9	38	3
09/15/13	WASHINGTON	34	480	14.1	57	4
10/13/13	at Ravens	17	315	18.5	64t	1
12/29/13	at Bears	25	318	12.7	48t	2
09/14/14	JETS	25	346	13.8	80t	3
09/28/14	at Bears	22	302	13.7	46	4
10/26/14	at Saints	28	418	14.9	70t	1
11/09/14	BEARS	18	315	17.5	73t	6
11/16/14	EAGLES	22	341	15.5	64	3
11/30/14	PATRIOTS	24	368	15.3	45t	2
12/08/14	FALCONS	24	327	13.6	60t	3
12/21/14	at Buccaneers	31	318	10.3	30	1
09/28/15	CHIEFS	24	333	13.9	52	5
11/08/15	at Panthers	25	369	14.8	53t	4
11/15/15	LIONS	35	333	9.5	32	2
10/20/16	BEARS	39	326	8.4	25	3
11/13/16	at Titans	31	371	12.0	46	2
11/20/16	at Washington	26	351	13.5	47	3
11/28/16	at Eagles	30	313	10.4	50	2
12/24/16	VIKINGS	28	347	12.4	48	4
01/01/17	at Lions	27	300	11.1	39	4
09/10/17	SEAHAWKS	28	311	11.1	32t	1
09/17/17	at Falcons	33	343	10.4	33t	2
09/24/17	BENGALS	28	313	11.2	72	3
10/07/18	at Lions	32	442	13.8	54	3
10/15/18	49ERS	25	425	17.0	60	2

11/15/18	at Seahawks	21	332	15.8	57	2
12/23/18	at Jets	37	442	11.9	49t	2
09/26/19	EAGLES	34	422	12.4	58	2
10/20/19	RAIDERS	25	429	17.2	74t	5
10/27/19	at Chiefs	23	305	13.3	67t	3
12/29/19	at Lions	27	323	12.0	33	2
09/13/20	at Vikings	32	364	11.4	45t	4
10/05/20	FALCONS	27	327	12.1	29	4

### 300-YARD PASSING GAMES (7): POSTSEASON

DATE	TEAM	NO.	YDS.	AVG.	LG	TD
01/10/10	at Cardinals	28	423	15.1	44	4
01/15/11	at Falcons	31	366	11.8	34	3
02/06/11	STEELERS	24	304	12.7	38	3
01/11/15	COWBOYS	24	316	13.2	46t	3
01/08/17	GIANTS	25	362	14.5	42t	4
01/15/17	at Cowboys	28	355	12.7	35	2
01/19/20	at 49ers	31	326	10.5	65	2

					SSING		F	RUSHI	NG										
DATE	OPPONENT	P/S	ATT	CMP	YDS	PCT	Y/A	Y/C	TD	INT	LG	SK/YD	RATE	ATT	YDS	LG	TD	W/L	SCORE
09/13	at Vikings	S	44	32	364	72.7	8.3	11.4	4	0	45t	0/0	127.5	1	2	2	0	W	43-34
09/20	Lions	S	30	18	240	60.0	8.0	13.3	2	0	41	1/11	107.6	2	12	8	0	W	42-21
09/27	at Saints	S	32	21	283	65.6	8.8	13.5	3	0	72	1/12	124.9	2	12	13	0	W	37-30
10/05	Falcons	S	33	27	327	81.8	9.9	12.1	4	0	29	1/12	147.5	1	5	5	0	W	30-16
10/18	at Buccaneers	S	35	16	160	45.7	4.6	10.0	0	2	20	4/42	35.4	2	14	8	0	L	10-38
10/25	at Texans	S	34	23	283	67.6	8.3	12.3	4	0	45t	0/0	132.4	0	0	0	0	W	35-20
11/01	Vikings	S	41	27	291	65.9	7.1	10.8	3	0	45	1/0	110.9	2	9	7	0	L	22-28
2020 T	OTALS	7-7	249	164	1,948	65.9	7.8	11.9	20	2	72	8/77	113.0	10	54	13	0	5-2	



Ht: 6-4 | Wt: 307 | Born: August 8, 1997 | NFL Games Played/Started: 7/0 | Acguired: D6a-20

### AT A GLANCE ...

- » Earned first-team All-Big Ten honors from the conference's coaches as both a junior and a senior, also taking home first-team recognition from the media as a senior in 2019.
- Was a two-time recipient (2018-19) of the Hugh R. Radar Award as the University of Michigan's top offensive lineman and was named to the watch list for the Outland Trophy in 2019.
- Appeared in 32 career games with 25 starts for the Wolverines, opening 24 contests at left tackle and one at right tackle. Was drafted by the Packers with the first of three choices in the sixth round (No. 192 overall), the first offensive lineman selected by the team out of the University of Michigan since G Joe O'Donnell in 1963 (third round, No. 40 overall).
- Attended St. Joseph's Preparatory School in Philadelphia, Pa. where he helped the Hawks win two straight PIAA Class AAAA state titles
- » Father, Jon, was an All-Big Ten selection at Michigan in 1995 and went on to play 14 seasons in the NFL as an offensive tackle with the Houston Oilers/Tennessee Titans (1996-99), Philadelphia Eagles (2000-08) and San Diego Chargers (2009).

2020 SEASON: Has played in all seven games, seeing time on offense and special teams...At Minnesota (Sept. 13): Made his offense and special teams... At Minnesota (Sept. 13): Made his NFL debut, entering the game at RG early in the fourth quarter in place of an injured Lane Taylor (knee) and appearing on the final 15 snaps of the game. Also played seven snaps on special teams...Vs. Detroit (Sept. 20): Played the final eight snaps of the game at RG with starter Lucas Patrick moving to C in place of an injured Corey Linsley (hand). Also appeared on six plays on special teams...Vs. Atlanta (Oct. 5): Appeared on six plays on special teams...Vs. Atlanta (Oct. 5): Appeared on five plays on special teams...At New Orleans (Sept. 27): Played two snaps on special teams...Vs. Atlanta (Oct. 5): Appeared on five plays at LG for the final two snaps of the ame (kneel-downs). Also at LG for the final two snaps of the game (kneel-downs). Also played five snaps on special teams...Vs. Minnesota (Nov. 1): Appeared on two plays on special teams.

### JON RUNYAN'S NFL REGULAR SEASON STATISTICS

DATE	TEAM	GP	GS
2020	Packers	7	0
NFL TO	TALS	7	0



 $\bigcirc$ 

Ht: 5-11 | Wt: 198 | Born: July 30, 1997 | NFL Games Played/Started: 20/20 | Acquired: D1b-19

### AT A GLANCE ...

- » Earned PFWA All-Rookie team honors in 2019 after starting all 14 games he appeared in and recording 61 tackles (41 solo), a tackle for a loss, a team-high two forced fumbles, two interceptions (tied for Mo. 2 on the team), seven passes defensed, a QB hit and two QB pressures.
- » Was the only NFL rookie to register multiple INTs and multiple forced fumbles in 2019 (according to Sportradar).
- » Became the first rookie safety to start for the Packers in Week 1 since Morgan Burnett in 2010.
- » Earned All-Big Ten honors from media and coaches in each of his final two seasons at Maryland, being named honorable mention in 2017 and second team in 2018.
- » Started all 36 games over his final three seasons with the Terrapins.
- Became the first defensive player from Maryland to be chosen in the first round since LB Shawne Merriman was picked No. 12 overall by the San Diego Chargers in 2005.

2020 SEASON: Started six contests and is tied for No. 2 on the team with 31 tackles and ranks No. 4 on the team with 20 solo tackles. Suffered a quadricep injury in Week 6 that forced him to miss Week 7...At Minnesota (Sept. 13): Started the season opener for the second straight year and played in 46 defensive snaps and five on special teams, finishing tied for No. 3 on the team with five tackles (three solo)...Vs. Detroit (Sept. 20): Played in 54 of the 59 defensive snaps, posting four tackles (two solo)...At New Orleans (Sept. 27): Saw action on all 61 snaps and finished with seven tackles, including ranking No. 2 on the team with five solo tackles...Vs. Atlanta (Dct. 5): Finished third on the team with five solo tackles as part of a six-tackle performance, recorded a pass defensed and brought down RB Todd Gurley three yards behind the line of scrimmage in the second quarter for a tackle for a loss...At Tampa Bay (Oct. 18): Saw action on 43 snaps and tied for No. 4 on the team with five tackles (three solo) but his day was limited due to a quadricep injury suffered in the third quarter...At Houston (Oct. 25): Inactive (quadricep)...Vs. Minnesota (Nov. 1): Returned to action and was one of two Packers (Adrian Amos) to play all 52 defensive snaps, poly.

#### **REGULAR SEASON COMPARISON: DEFENSIVE - SAN FRANCISCO 49ERS**

									TAC	KLES		Ν		
DATE OPP	W/L	GP/GS	TOT	SOLO	ASST	SACK	YDS.	INT	TFL	PD	QBH	TD	FF	FR
11/24/19 GB @ SF	L	S	6	4	2	0.0	0	0	0	0	0	0	0	0
TOTALS	0/1	1/1	6	4	2	0.0	0	0	0	0	0	0	0	0

#### **POSTSEASON COMPARISON: DEFENSIVE - SAN FRANCISCO 49ERS**

									TAC	<b>KLES</b>		MISC					
DATE OPP	W/L	GP/GS	TOT	SOLO	ASST	SACK	YDS.	INT	TFL	PD	QBH	TD	FF	FR			
1/19/20 GB @ SF	L	S	9	6	3	0.0	0	0	1	0	0	0	0	0			
TOTALS	0/1	1/1	9	6	3	0.0	0	0	1	0	0	0	0	0			

#### DARNELL SAVAGE'S NFL REGULAR SEASON DEFENSIVE STATISTICS

					TACKLES S A TFL YDS SK YDS QBH I								TERC	EPT	ION	S	0.	FU	MB			ST			MI	SC
DATE	TEAM	GP	GS	TK	S	Α	TFL	YDS	SK	YDS	QBH	NO	YDS	LG	TD	PD	FF	FR	YDS	TK	S	A	FF	FR	S	Α
2019	Packers	14	14	61	41	20	1	2	0.0	0.0	1	2	37	28	0	7	2	0	0	0	0	0	0	0	0	0
2020	Packers	6	6	31	20	11	1	3	0.0	0.0	0	0	0	0	0	1	0	0	0	0	0	0	0	0	0	0
NFL T	OTALS	20	20	92	61	31	2	5	0.0	0.0	1	2	37	28	0	8	2	0	0	0	0	0	0	0	0	0

#### DARNELL SAVAGE'S NFL POSTSEASON DEFENSIVE STATISTICS

								ACKL					TERC					. FU				ST			MI	SC
DATE	TEAM	GP	GS	ΤK	S	A	TFL	YDS	SK	YDS	QBH	NO	YDS	LG	TD	PD	FF	FR								
2019	Packers	2	2	12	9	3	1	4	0.0	0.0	0	0	0	0	0	0	0	0								
NFL TO	DTALS	2	2	12	9	3	1	4	0.0	0.0	0	0	0	0	0	0	0	0	0	0	0	0	0	0	0	0

#### SINGLE-GAME HIGHS: DEFENSIVE

Total Tackles	7 at New Orleans Saints, Sep 27, 2020
	7 vs. Carolina Panthers, Nov 10, 2019
	2 more at 7.
Passes Defensed	2 vs. Minnesota Vikings, Sep 15, 2019
	1 vs. Atlanta Falcons, Oct 05, 2020
	5 more at 1.
Forced Fumbles	1 vs. Washington, Dec 08, 2019
	1 vs. Minnesota Vikings, Sep 15, 2019

Tackles For Loss Interceptions Interception Return Yards 1 vs. Atlanta Falcons, Oct 05, 2020 1 at Detroit Lions, Dec 29, 2019 1 at New York Giants, Dec 01, 2019 1 vs. Denver Broncos, Sep 22, 2019 28 at New York Giants, Dec 01, 2019 9 vs. Chicago Bears, Dec 15, 2019

					TA	CKLI	ES			INT	TERCI	EPT	ION	S	0.	FUMB			<b>S</b> 1	ſ		MIS	C		
DATE	OPPONENT	P/S	TK	S	A SK	YDS	TFL	YDS	QBH	NO	YDS	LG	TD I	PD	FF I	FR YD	S	TK S	S A	FF F	R	S	A	W/L	SCORE
09/13	at Vikings	S	5	3	2 0.0	0.0	0	0	0	0	0	0	0	0	0	0	0	0 (	0 (	0	0	0	0	W	43-34
09/20	Lions	S	4	2	2 0.0	0.0	0	0	0	0	0	0	0	0	0	0	0	0 (	0 (	0	0	0	0	W	42-21
09/27	at Saints	S	7	5	2 0.0	0.0	0	0	0	0	0	0	0	0	0	0	0	0 (	0 (	0	0	0	0	W	37-30
10/05	Falcons	S	6	5	1 0.0	0.0	1	3	0	0	0	0	0	1	0	0	0	0 (	0 (	0	0	0	0	W	30-16
10/18	at Buccaneers	S	5	3	2 0.0	0.0	0	0	0	0	0	0	0	0	0	0	0	0 (	0 (	0	0	0	0	L	10-38
10/25	at Texans								GAI	NE I	NACT	IVE	/IN.	JUF	ł۲									W	35-20
11/01	Vikings	S	4	2	2 0.0	0.0	0	0	0	0	0	0	0	0	0	0	0	0 (	0 (	0	0	0	0	L	22-28
2020 T	OTALS	6-6	31	20	11 0.0	0.0	1	3	0	0	0	0	0	1	0	0	0	0 (	) ()	0	0	0	0	5-2	





Ht: 6-6 | Wt: 208 | Born: October 30, 1995 | NFL Games Played/Started: 39/0 | Acquired: D5b-18

### AT A GLANCE ...

- » Was tied for No. 9 in the NFL last season with 29 punts placed inside the 20, the most by a Packer since P Tim Masthay posted 30 in 2012.
- » Averaged 44.7 yards per punt as a rookie in 2018, the third-best single-season mark (min. 35 punts) in team history behind only Masthay (45.6 in 2011) and Craig Hentrich (45.0 in 1997).
- » Became the first punter in team history to register a punt of 58-plus yards in each of his first three NFL games and was the first NFL punter to do so since Redskins P Tress Way in 2014.
- » Holds University of Alabama records for career punting yards (11,074), attempts (243) and average yards per punt (45.6).
- (11,0/4), attempts (243) and average yards per purt (45.5).
  » Selected to an All-America team in three of his four seasons at Alabama, earning first-team honors in 2014 and second-team recognition in 2016 and 2017.
- » Ranked No. 3 in the nation and No. 2 in the SEC with an average of 47.2 yards per punt as a junior in 2016.
- » Was one of four punters chosen in the 2018 NFL Draft, marking the most selected in one draft since four were picked in 1999. Became the first punter drafted out of Alabama since the N.Y. Giants selected Bryne Diehl in 1995 in the seventh round (No. 225 overall).

2020 SEASON: Has appeared in all seven games and has posted a 45.1-yard gross average and a 38.7-yard net average on 19 punts, with eight punts inside the 20...At Minnesotal (Sept. 13): Punted one time for 40 yards, a third-quarter kick that was downed at the Minnesot 19...Vs. Detroit (Sept. 20): Placed all three of his punts inside the 20 while posting a 42.7-yard gross and net average...At New Orlemas (Sept. 27): Recorded one punt late in the second quarter, a kick that traveled 38 yards and was returned 14 yards...Vs. Atlanta (Oct. 5): Posted a 40.5-yard gross average and a 30.6-yard net average on two punts...At Tampa Bay (Oct. 18): Punted a season-high seven times while posting a 46.4-yard gross average and a 37.6-yard net average on four punts, with one blocked punt. Notched a season-long 62-yard punt midway through the first quarter, and downed a 47-yard punt at the 2-yard line in the second quarter...Vs. Minnesota (Nov. 1): Downed his lone punt of the day, a 38-yarder, on Minnesota's 6-yard net weils lone function for the day, a 38-yarder, on Minnesota's 6-yard line while also kicking off four times as Nicking off four times as Nicking

#### **REGULAR SEASON COMPARISON: PUNTING - SAN FRANCISCO 49ERS**

DATE OPP	W/L GP/GS	NO.	YDS.	AVG.	TB	120	LG
10/15/18 GB vs. SF	W P	4	155	38.8	1	1	41
11/24/19 GB @ SF	L P	6	223	37.2	0	0	41
TOTALS	1/1 2/0	10	378	37.8	1	1	41

#### **POSTSEASON COMPARISON: PUNTING - SAN FRANCISCO 49ERS**

DATE OPP	W/L GP/GS	NO.	YDS.	AVG.	TB	120	LG
1/19/20 GB @ SF	L P	4	172	43.0	0	2	62
TOTALS	0/1 1/0	4	172	43.0	0	2	62

#### JK SCOTT'S NFL REGULAR SEASON PUNTING STATISTICS

DATE	TEAM	GP	NO.	YDS.	AVG.	OPP. Ret.	YDS.	NET Yds.	AVG.	ТВ	IN20	LG	BK
2018	Packers	16	71	3,176	44.7	20	206	2,790	38.8	9	19	67	1
2019	Packers	16	77	3,386	44.0	26	233	3,073	39.9	4	29	66	0
2020	Packers	7	19	857	45.1	7	63	774	38.7	1	8	62	1
NFL T	DTALS	39	167	7,419	44.4	53	502	6,637	39.3	14	56	67	2

### JK SCOTT'S NFL POSTSEASON PUNTING STATISTICS

						OPP.		NET					
DATE	TEAM	GP	NO.	YDS.	AVG.	RET.	YDS.	YDS.	AVG.	TB	IN20	LG	BK
2019	Packers	2	8	345	43.1	2	36	309	38.6	0	2	62	0
NFL T	OTALS	2	8	345	43.1	2	36	309	38.6	0	2	62	0

#### SINGLE-GAME HIGHS: PUNTER

Punts	9 at Chicago Bears, Sep 05, 2019	Longest Punts	67 at Seattle Seahawks, Nov 15, 2018
Gross Punting Yards	8 vs. Minnesota Vikings, Sep 15, 2019	Inside the 20	66 vs. Denver Broncos, Sep 22, 2019
Gross Punning Tarus	428 at Chicago Bears, Sep 05, 2019 381 vs. Minnesota Vikings, Sep 15, 2019	Inside the 20	5 at Chicago Bears, Sep 05, 2019 3 vs. Detroit Lions, Sep 20, 2020
Gross Punting Avg	55.3 vs. Oakland Raiders, Oct 20, 2019		2 more at 3.
	53.0 vs. Denver Broncos, Sep 22, 2019	Pass Attempts	1 at Washington, Sep 23, 2018
Net Punting Yards	392 at Chicago Bears, Sep 05, 2019	Special Teams Tackles	1 at New York Jets, Dec 23, 2018
	336 vs. Minnesota Vikings, Sep 15, 2019		1 at Chicago Bears, Dec 16, 2018
Net Punting Avg	51.7 vs. Detroit Lions, Oct 14, 2019		
	47.3 vs. Denver Broncos, Sep 22, 2019		

						OPP.		NET						W/L/	
DATE	OPPONENT		NO.	YDS.	AVG.	RET.	YDS.	YDS.	AVG	TB	IN20	LG	BK	Т	SCORE
09/13	at Vikings	Р	1	40	40.0	0	0	40	40.0	0	1	40	0	W	43-34
09/20	Lions	Ρ	3	128	42.7	0	0	128	42.7	0	3	54	0	W	42-21
09/27	at Saints	Ρ	1	38	38.0	1	14	24	24.0	0	0	38	0	W	37-30
10/05	Falcons	Ρ	2	81	40.5	0	0	61	30.5	1	0	44	0	W	30-16
10/18	at Buccaneers	Р	7	325	46.4	4	30	295	42.1	0	2	55	0	L	10-38
10/25	at Texans	Ρ	4	207	51.8	2	19	188	37.6	0	1	62	1	W	35-20
11/01	Vikings	Ρ	1	38	38.0	0	0	38	38.0	0	1	38	0	L	22-28
2020 T	OTALS	7	19	857	45.1	7	63	774	38.7	1	8	62	1	5-2	



Ht: 6-2 | Wt: 202 | Born: September 11, 1997 | NFL Games Played/Started: 9/0 | Acquired: D7a-20

### AT A GLANCE ...

- » Saw action in 46 games with 12 starts in four seasons at TCU and posted 88 tackles (58 solo), two tackles for a loss, a sack, two interceptions, a fumble recovery, two forced fumbles and 12 passes defensed.
- » As a senior in 2019, started all 10 games he played in and ranked No. 4 on the team with 44 tackles (29 solo) and No. 3 with eight passes defensed.
- » Registered a 98-yard interception return for a touchdown at Oklahoma in 2019, 1 yard shy of the school record.
- » Played in 11 games with two starts as a junior and totaled 38 tackles (25 solo), an INT and four passes defensed as part of a defense that led the Big 12 in total defense (338.2 ypg) for the second consecutive season.
- » Appeared in 25 games as a freshman and sophomore, contributing primarily on special teams.
- billiainy on spoon cause. Selected by the Packers in the seventh round (No. 236 overall) of the 2020 NFL Draft, marking the 19th player from TCU drafted by Green Bay and the second consecutive year that the Packers drafted a Homed Frogs player in the seventh round (LB Ty Summers, No. 226 overall).

**2020 SEASON: at Minnesota (Sept. 13):** Played in first NFL game, seeing action on defense (three snaps) and special teams (six snaps).

### VERNON SCOTT'S NFL REGULAR SEASON DEFENSIVE STATISTICS

							T	ACKL	ES			IN	ITERC	EPT	ION	S	0	. FU	MB			ST	ī		MI	SC
DATE	TEAM	GP	GS	ΤK	S	Α	TFL	YDS	SK	YDS	QBH	NO	YDS	LG	TD	PD	FF	FR	YDS	ТΚ	S	Α	FF	FR	S	Α
2020	Packers	10	0	3	3	0	2	4	1.0	1.0	1	0	0	0	0	0	0	0	0	3	3	0	0	0	0	0
NFL TO	OTALS	10	0	3	3	0	2	4	1.0	1.0	1	0	0	0	0	0	0	0	0	3	3	0	0	0	0	0

#### SINGLE-GAME HIGHS: DEFENSIVE

Total Tackles	2 vs. Detroit Lions, Sep 20, 2020	Tackles For Loss	1 at Houston Texans, Oct 25, 2020
	1 at Houston Texans, Oct 25, 2020		1 vs. Detroit Lions, Sep 20, 2020
Sacks	1.0 vs. Detroit Lions, Sep 20, 2020	Special Teams Tackles	1 vs. Atlanta Falcons, Oct 05, 2020
			1 at New Orleans Saints, Sep 27, 2020
			1 more at 1.

					T	ACK	LES			INT	ERCI	PT	ION	S	0.	FUI	MB		5	ST		MI	SC		
DATE	OPPONENT	P/S	TK	S A	SK	YDS	TFL	YDS	QBH	NO Y	YDS	LG	TD	PD	FF	FR	YDS	TK	S	A FI	F FR	S	A	W/L	SCORE
09/13	at Vikings	Р	0	0 0	0.0	0.0	0	0	0	0	0	0	0	0	0	0	0	0	0	0 (	) (	0	0	W	43-34
09/20	Lions	Ρ	2	2 0	1.0	1.0	1	1	1	0	0	0	0	0	0	0	0	1	1 (	0 (	0 0	0	0	W	42-21
09/27	at Saints	Ρ	0	0 0	0.0	0.0	0	0	0	0	0	0	0	0	0	0	0	1	1 (	0 (	0 0	0	0	W	37-30
10/05	Falcons									D	ID NO	DT F	'Al	Y										W	30-16
10/18	at Buccaneers									D	ID NO	DT F	'AJ	Y										L	10-38
10/25	at Texans									D	ID NO	DT F	'Al	Y										W	35-20
11/01	Vikings									D	ID NO	DT F	PLA	Y										L	22-28
2020 T	OTALS	3-0	2	2 0	1.0	1.0	1	1	1	0	0	0	0	0	0	0	0	2	2	0 (	0 0	0	0	5-2	



Ht: 5-11 | Wt: 186 | Born: November 1, 1995 | NFL Games Played/Started: 11/0 | Acquired: FA-19

### AT A GLANCE ...

- Saw action in six games as a rookie in 2019, primarily on special teams. Had nine kickoff returns for 147 yards (16.3 avg.). Originally signed by Green Bay as an undrafted free agent in May 2019.
- Played in 57 games with 36 starts over four seasons at North Dakota State, helping the Bison compile a 54-4 record (.915) from 2015-18 and capture three NCAA Division I national titles (2015, 2017-18). Finished his career ranked No. 2 in NDSU annals with 188 receptions and 2,841 receiving yards (15.1 avg.) and was No. 6 with 20 receiving Tbs.

**2020 SEASON:** Has appeared in five games and has four catches for 43 yards (10.8 avg.)...Has one punt return for 6 yards with four fair catches and four kickoff returns for 89 yards (22.3

avg.)...Was signed to the active roster from the practice squad on Sept. 26...At New Orleans (Sept. 27): Made his season debut, appearing on 23 plays on offense...Vs. Atlanta (Oct. 5): Played 36 snaps and posted a career-high 21 yards on two receptions (10.5 avg.), highlighted by a career-long 19-yard catch over the middle down to the Atlanta 6 on a third-and-7 in the first quarter...At Tampa Bay (Oct. 18): Posted a 16-yard reception in six snaps of work on offense and also handled punt returns and kickoff returns with WR Tyler Ervin sidelined (wrist). Did not have any returns, posting two fair catches on punts...At Houston (Oct. 25): Played 29 snaps on offense and nine on special teams, returning one punt for 6 yards with two fair catches and two kickoffs for 36 yards (18.0 avg.)...Vs. Minnesota (Nov. 1): Appeared on 19 plays on offense and had a 6-yard reception. Also returned two kickoffs for 53 yards (26.5 avg.), including a season-long 27-yarder.

#### DARRIUS SHEPHERD'S NFL REGULAR SEASON RUSHING/RECEIVING STATISTICS

					REC	EIVING				RUS	SHING		
DATE	TEAM	GP	GS	NO.	YDS.	AVG.	LG	TD	NO.	YDS.	AVG.	LG	TD
2019	Packers	6	0	1	1	1.0	1	0	0	0	0.0	0	0
2020	Packers	5	0	4	43	10.8	19	0	0	0	0.0	0	0
NFL T	OTALS	11	0	5	44	8.8	19	0	0	0	0.0	0	0

#### DARRIUS SHEPHERD'S NFL REGULAR SEASON RETURN STATISTICS

			KICKOFI	RETURNS					PUNT RETI	JRNS		
DATE	TEAM	RET.	YDS.	AVG.	LG	TD	NO.	FC	YDS.	AVG.	LG	TD
2019	Packers	9	147	16.3	21	0	2	11	-9	-4.5	0	0
2020	Packers	4	89	22.3	27	0	1	4	6	6.0	6	0
NFL T	OTALS	13	236	18.2	27	0	3	15	-3	-1.0	6	0

#### SINGLE-GAME HIGHS: RUSHING/RECEIVING

Receptions	2 vs. Atlanta Falcons, Oct 05, 2020 1 vs. Minnesota Vikings, Nov 01, 2020	Longest Kickoff Return	27 vs. Minnesota Vikings, Nov 01, 2020 26 vs. Minnesota Vikings, Nov 01, 2020
	2 more at 1.	Fair Catches	3 vs. Philadelphia Eagles, Sep 26, 2019
Receiving Yards	21 vs. Atlanta Falcons, Oct 05, 2020		2 at Houston Texans, Oct 25, 2020
	16 at Tampa Bay Buccaneers, Oct 18, 2020		4 more at 2.
Longest Receptions	19 vs. Atlanta Falcons, Oct 05, 2020	Punt Return Yards	6 at Houston Texans, Oct 25, 2020
	16 at Tampa Bay Buccaneers, Oct 18, 2020	Longest Punt Return	6 at Houston Texans, Oct 25, 2020
All-purpose yards	79 vs. Detroit Lions, Oct 14, 2019	Punt Returns	1 at Houston Texans, Oct 25, 2020
	60 vs. Oakland Raiders, Oct 20, 2019		1 vs. Detroit Lions, Oct 14, 2019
Kickoff Returns	5 vs. Detroit Lions, Oct 14, 2019		1 more at 1.
	4 vs. Oakland Raiders, Oct 20, 2019	Miscellaneous Tackles	1 vs. Philadelphia Eagles, Sep 26, 2019
Kickoff Return Yards	87 vs. Detroit Lions, Oct 14, 2019		
	60 vs. Oakland Raiders, Oct 20, 2019		

				REC	EIVING				RUS	SHING				
DATE O	PPONENT	P/S	NO.	YDS.	AVG.	LG	TD	NO.	YDS.	AVG.	LG	TD	W/L	SCORE
09/13 at	t Vikings					PRA	CTICE	E SQUAD					W	43-34
09/20 Li	ions					PRA	CTICE	E SQUAD					W	42-21
09/27 at	t Saints	Р	0	0	0.0	0	0	0	0	0.0	0	0	W	37-30
10/05 Fa	alcons	Р	2	21	10.5	19	0	0	0	0.0	0	0	W	30-16
10/18 at	t Buccaneers	Р	1	16	16.0	16	0	0	0	0.0	0	0	L	10-38
10/25 at	t Texans	Р	0	0	0.0	0	0	0	0	0.0	0	0	W	35-20
11/01 Vi	ikings	Р	1	6	6.0	6	0	0	0	0.0	0	0	L	22-28
2020 TOT	ALS	5-0	4	43	10.8	19	0	0	0	0.0	0	0	5-2	





Ht: 6-5 | Wt: 265 | Born: November 17, 1992 | NFL Games Played/Started: 87/73 | Acquired: UFA-19 (WAS)

### AT A GLANCE ...

- » Was named a Pro Bowl alternate in 2019 in his first season with the Packers after ranking No. 8 in the NFL with a career-best 12 sacks and finishing No. 2 on the team with 29 QB hits and 43 QB pressures.
- » In 2019, he joined LB Za'Darius Smith (13½) as the only duo in NFL history with 12-plus sacks each in their first season as teammates.
- Was the only player in the NFL with 25-plus sacks (36.5), five-plus INTs (five) and five-plus forced fumbles (five) from 2015-19.
- » Has never missed a game in his NFL career, appearing in all 81 regular-season contests since 2015.
- Played in 64 games with 50 starts for the Washington Redskins (2015-18), including starts in all 48 games over his final three seasons with the team.
- Played collegiately at Mississippi State from 2011-14. As a senior, earned first-team All-SEC honors from the league's coaches and became the first player in conference history to be named SEC Defensive Lineman of the Week for three consecutive weeks.

2020 SEASON: Started all seven games, recording 15 tackles (1.1 solo), a half-sack, two QB hits and a tackle for a loss...At Minnesota (Sept. 13): Played on 43 defensive snaps but did not record a statistic. Extended streak of never missing an NFL game in his career with his 81 regular-season games played since 2015, tied with Kansas City LB Damien Wilson and New Orleans LB Damario Davis for the most among NFL linebackers...Vs. Detroit (Sept. 20): Played 55 of the possible 59 defensive snaps and recorded three tackles (two solo), a half-sack and a QB hit. With just over three minutes to play in the game, split a sack of QB Matt Stafford with LB Rashan Cary to force a fourth-and-16 the Lions did not convert...At New Orleans (Sept. 27): Saw action on 58 defensive snaps (most for a Green Bay DL or LB) and two special teams plays and tallied three tackles (two solo)...w. A titanta (Oct. 5): Posted two assite tackles and played on 67 defensive snaps...At Houston (Oct. 25): Finished second among LBs with 49 snaps played, recording three tackles (two solo) and a tackle for a loss...At Houston (Nor. 1): Saw action on 41 defensive snaps and play on for a loss of a yard on a run play on fourth-and-1, giving GB

#### **REGULAR SEASON COMPARISON: DEFENSIVE - SAN FRANCISCO 49ERS**

									TAC	KLES		Ν	AISC	
DATE OPP	W/L	GP/GS	TOT	SOLO	ASST	SACK	YDS.	INT	TFL	PD	QBH	TD	FF	FR
10/15/17 WAS vs. SF	W	S	2	1	1	0.5	5	0	1	0	4	0	0	0
11/24/19 GB @ SF	L	S	4	2	2	0.5	5	0	0	0	0	0	0	0
TOTALS	1/1	2/2	6	3	3	1.0	10	0	1	0	4	0	0	0

#### **POSTSEASON COMPARISON: DEFENSIVE - SAN FRANCISCO 49ERS**

					TACKLES D ASST SACK YDS. INT TFL PD QBH 2 1 0.0 0 0 0 0 0		I	/IISC						
DATE OPP	W/L	GP/GS	TOT	SOLO	ASST	SACK	YDS.	INT	TFL	PD	QBH	TD	FF	FR
1/19/20 GB @ SF	L	S	3	2	1	0.0	0	0	0	0	0	0	0	0
TOTALS	0/1	1/1	3	2	1	0.0	0	0	0	0	0	0	0	0

### PRESTON SMITH'S NFL REGULAR SEASON DEFENSIVE STATISTICS

			_								_			_								_		-	
							<u> </u>	CKL	ES				TERC	EPT	101	S	0.		MB		_ \$		<u> </u>	MI	
DATE	TEAM	GP	GS	TK	S	Α	TFL	YDS	SK	YDS	QBH	NO	YDS	LG	TD	PD	FF	FR	YDS	TK	SA	FF	FR	S	Α
2015	Washington	16	2	30	20	10	6	39	8.0	77.0	10	0	0	0	0	4	2	1	0	5	4 1	1	0	0	0
2016	Washington	16	16	38	22	16	8	37	4.5	31.5	12	1	22	22	0	3	0	0	0	0	0 0		0 0	0	0
2017	Washington	16	16	42	31	11	10	48	8.0	40.5	21	2	26	18	0	3	1	1	12	0	0 0		0 0	0	0
2018	Washington	16	16	53	30	23	5	26	4.0	32.5	16	1	3	3	0	3	0	1	1	0	0 0		0 0	0	0
2019	Packers	16	16	75	42	33	11	69	12.0	88.0	29	1	5	5	0	3	1	0	0	0	0 0		0 0	0	0
2020	Packers	7	7	15	11	4	1	1	0.5	2.5	2	0	0	0	0	0	0	0	0	0	0 0		0 0	0	0
NFL T	DTALS	87	73	253	156	97	41	220	37.0	272.0	90	5	56	22	0	16	4	3	13	5	4 1	1	0	0	0

### PRESTON SMITH'S NFL POSTSEASON DEFENSIVE STATISTICS

							1	ACKL	ES			IN	TERC	EPT	'ION	S	0.	FU	MB			ST	ī		MI	SC
DATE	TEAM	GP	GS	ΤK	S	A	TFL	YDS	SK	YDS	QBH	NO	YDS	LG	TD	PD	FF	FR	YDS	ΤK	S	Α	FF	FR	S	Α
2015	Washington	1	0	3	2	1	1	5	1.0	5.0	1	0	0	0	0	0	0	0	0	0	0	0	0	0	0	0
2019	Packers	2	2	7	4	3	1	6	2.0	6.0	3	0	0	0	0	0	0	0	0	0	0	0	0	0	0	0
NFL T	DTALS	3	2	10	6	4	2	11	3.0	11.0	4	0	0	0	0	0	0	0	0	0	0	0	0	0	0	0

### SINGLE-GAME HIGHS: DEFENSIVE

Total Tackles Sacks	9 vs. Carolina Panthers, Nov 10, 2019 9 at Los Angeles Chargers, Nov 03, 2019 3.0 vs. Denver Broncos, Sep 22, 2019	Tackles For Loss	2 vs. Carolina Panthers, Nov 10, 2019 2 vs. Detroit Lions, Oct 14, 2019 7 more at 2.
OUTRO	3.0 at Philadelphia Eagles, Dec 26, 2015	Interceptions	1 vs. Minnesota Vikings, Sep 15, 2019
Passes Defensed	1 at Detroit Lions, Dec 29, 2019 1 vs. Minnesota Vikings, Sep 15, 2019		1 vs. Houston Texans, Nov 18, 2018 3 more at 1.
	14 more at 1.	Interception Return Yards	22 vs. Minnesota Vikings, Nov 13, 2016
Forced Fumbles	1 vs. Denver Broncos, Sep 22, 2019		18 vs. Arizona Cardinals, Dec 17, 2017
	1 vs. Denver Broncos, Dec 24, 2017 2 more at 1.	Special Teams Tackles	1 at Dallas Cowboys, Jan 03, 2016 1 vs. New York Giants, Nov 29, 2015
Fumble Recoveries	1 vs. Dallas Cowboys, Oct 21, 2018 1 vs. Arizona Cardinals, Dec 17, 2017	Special Teams Fareed Fumbles	3 more at 1. 1 vs. Miami Dolphins. Sep 13, 2015
	1 more at 1.	opecial leams forced fumbles	r vs. mianii Doiphins, Sep 13, 2015

					T/	ACKLI	ES .			INT	ERCE	PT	ION	S	0.	FUMB		S	T		MIS	C		
DATE C	OPPONENT	P/S	TK	S A	SK	YDS 1	FFL	YDS	QBH	NO	YDS	LG	TD	PD	FF I	FR YD	S	TK S A	FF	FR	S	A	W/L	SCORE
09/13 a	at Vikings	S	0	00	0.0	0.0	0	0	0	0	0	0	0	0	0	0	0	000	0	0	0	0	W	43-34
09/20 L	lions	S	3	21	0.5	2.5	0	0	1	0	0	0	0	0	0	0	0	000	0	0	0	0	W	42-21
09/27 a	t Saints	S	3	12	0.0	0.0	0	0	0	0	0	0	0	0	0	0	0	000	0	0	0	0	W	37-30
10/05 F	alcons	S	2	20	0.0	0.0	0	0	0	0	0	0	0	0	0	0	0	000	0	0	0	0	W	30-16
10/18 a	at Buccaneers	S	1	10	0.0	0.0	0	0	1	0	0	0	0	0	0	0	0	000	0	0	0	0	L	10-38
10/25 a	it Texans	S	3	21	0.0	0.0	1	1	0	0	0	0	0	0	0	0	0	000	0	0	0	0	W	35-20
11/01 V	/ikings	S	3	30	0.0	0.0	0	0	0	0	0	0	0	0	0	0	0	000	0	0	0	0	L	22-28
2020 TO	TALS	7-7	15 ·	114	0.5	2.5	1	1	2	0	0	0	0	0	0	0	0	000	0	0	0	0	5-2	



Ht: 6-4 | Wt: 272 | Born: September 8, 1992 | NFL Games Played/Started: 81/39 | Acquired: UFA-19 [BAL]

### AT A GLANCE ...

- » First name is pronounced zuh-DAIR-ee-us.
- Tied for No. 6 in the NFL with six sacks this season.
- Ranks No. 5 in the NFL with 19.5 sacks since 2019. He became the first Packer to have five sacks in the first four
- games of the season since Clay Matthews (seven in 2012). » Named NFC Defensive Player of the Week for the second time in his career (2018) after the Week 4 win over Atlanta where he registered three sacks. He is the only player in the league to have a three-sack game in each of the last three seasons.
- Registered a sack in each of the first two games of the 2020 season for the first time in his career
- » Made his first career Pro Bowl in his first season with the Packers, an injury replacement for Chicago Bears LB Khalil Mack
- » Posted the most sacks in franchise history by a player in his first season with the Packers, with his 131/2 sacks ranking No. 6 in the
- Section with the section of the sect defense (No. 3, 319.4 ypg), run defense (No. 2, 96.8 ypg) and scoring defense (No. 5, 20.5 ppg) over that span.
- » Of his 18½ sacks during his time in Baltimore, 12½ of them came on third down, the most on the Ravens from 2015-18
- » Appeared in all 16 games with eight starts in 2018 and posted 45 tackles (26 solo) and a team-leading 81/2 sacks for a Baltimore defines that finished No. 1 in the NFL in overall defense that dominion defines that finished No. 1 in the NFL in overall defense (292.9 ypg) and No. 2 in scoring defense (17.9 ppg). According to Sportradar, ranked No. 3 among NFL linebackers with 25 OB hits and was tied for No. 6 in total pressures
- (sacks/hurries/knockdowns) with 35 in 2018
- Started all 24 games in his two seasons at Kentucky, recording 120 tackles (50 solo), 14 tackles for a loss, 101/2 sacks, three passes defensed and two fumble recoveries.

2020 SEASON: Started all seven contests and is tied for No. 6 in

the NFL with six sacks...Leads the team with 11 QB hits and eight tackles for a loss ... For the first time in his career, he registered a sack in each of the first two games of the season ... At Minnesota (Sept. 13): Started and saw action on 43 snaps on defense. (sept. 13): Started and saw action on 43 snaps on oterense, recording two tackles (both solo), a sack, a tackle for a loss and a OB hit. It marked the fourth year in a row he recorded a sack in the season opener. Is one of three players (CHI DT Akiem Hicks and ARI LB Chandler Jones) to register a sack in Week 1 in each of the last four seasons (2017-20). Midway through the first quarter, sacked QB Kirk Cousins on third-and-eight for a loss of 7 yards, forcing a punt. The Packers ensuing drive started on the GB 40-yard line and resulted in a TD to take an eight-point lead ... Vs. Detroit (Sept. 20): Played the second-most snaps (56) for a loss and two QB hits. Took down QB Matt Stafford on second-and-six in the second guarter to force a third-and-16 from the Detroit 1-yard line, and then on third down, tackled RB Adrian Peterson after a 4-yard gain to force a punt. The Packers' ensuing drive resulted in a TD and put Green Bay up, 17-14...At New Orleans (Sept. 27): Played on 56 defensive snaps and seven on Uncars (Sept. 27), Played on 36 defensive shaps all developed special teams, recording two tackles (one solo) and forcing and recovering a fumble of QB Taysom Hill at the GB 43-yard line early in the fourth quarter. The ensuing drive finished off with a field goal to give the Packers a 30-27 lead with just under nine minutes to play...Vs. Atlanta (Oct. 5): Named NFC Defensive Player of the Week for the second time in his career (2018) after leading the team with eight tackles (six solo), three sacks, four tackles for a loss and five QB hits. It was the third three-plus sack game of his career (3,5 at MIN in 2019 and 3,0 at TEN in 2018)...At Tampa Bay (Oct. 25): In 49 defensive plays, recorded a tackle and a QB hit...At Houston (Oct. 25): Posted three tackles (two solo), a sack, a tackle for a loss and two QB hits on 50 defensive plays. Took down QB Deshaun Watson for a loss of 6 yards in the second quarter, forcing a third-and-15 that Houston did not convert...Vs. Minnesota (Nov. 1): Played 47 snaps on defense and registered a tackle for a loss and finished No. 2 on the team with six tackles (three solo).

#### **REGULAR SEASON COMPARISON: DEFENSIVE - SAN FRANCISCO 49ERS**

									TAC	KLES		1	<b>AISC</b>	
DATE OPP	W/L	GP/GS	TOT	SOLO	ASST	SACK	YDS.	INT	TFL	PD	QBH	TD	FF	FR
10/18/15 BLT @ SF	L	Р	2	2	0	0.0	0	0	0	0	1	0	0	0
11/24/19 GB @ SF	L	S	7	5	2	1.5	15	0	2	0	1	0	0	0
TOTALS	0/2	2/1	9	7	2	1.5	15	0	2	0	2	0	0	0

#### POSTSFASON COMPARISON: DEFENSIVE - SAN FRANCISCO 49ERS

									TACI	KLES		I	/ISC	
DATE OPP	W/L	GP/GS	TOT	SOLO	ASST	SACK	YDS.	INT	TFL	PD	QBH	TD	FF	FR
1/19/20 GB @ SF	L	S	6	3	3	0.0	0	0	0	0	0	0	0	0
TOTALS	0/1	1/1	6	3	3	0.0	0	0	0	0	0	0	0	0

#### ZA'DARIUS SMITH'S NFL REGULAR SEASON DEFENSIVE STATISTICS

_					TACKLES													_				_		_	
						_	TA	CKL	ES			IN	TERC	EPI	ION	S	0.	FU	MB		S	Τ		MI	SC
DATE	TEAM	GP	GS	TK	S	Α	TFL	YDS	SK	YDS	QBH	NO	YDS	LG	TD	PD	FF	FR	YDS	TK	S A	FF	FR	S	Α
2015	Ravens	15	0	30	20	10	7	28	5.5	24.5	7	0	0	0	0	1	0	0	0	0	00	0	0	0	0
2016	Ravens	13	4	20	10	10	4	16	1.0	9.0	4	0	0	0	0	1	1	0	0	0	0 0	0	0	0	0
2017	Ravens	14	4	24	15	9	3	16	3.5	22.0	16	0	0	0	0	1	1	0	0	0	0 0	0	0	0	0
2018	Ravens	16	8	45	26	19	10	56	8.5	61.0	25	0	0	0	0	2	1	0	0	0	0 0	0	0	0	0
2019	Packers	16	16	78	44	34	19	126	13.5	112.5	51	0	0	0	0	0	1	0	0	0	o o	0	0	0	0
2020	Packers	7	7	26	17	9	8	51	6.0	48.0	11	0	0	0	0	0	1	1	0	0	plo	0	0	0	0
NFL T	DTALS	81	39	223	132	91	51	293	38.0	277.0	114	0	0	0	0	5	5	1	0	0	0 0	0	0	0	0

### ZA'DARIUS SMITH'S NFL POSTSEASON DEFENSIVE STATISTICS

			-													_						_				_
							T	ACKL	ES				ITERC	EPT	10N	S	0.	. FU	MB			ST			MI	SC
DATE	TEAM	GP	GS	ТΚ	S	Α	TFL	YDS	SK	YDS	QBH	NO	YDS	LG	TD	PD	FF	FR	YDS	TK	S	Α	FF	FR	S	Α
2018	Ravens	1	1	1	1	0	0	0	0.0	0.0	0	0	0	0	0	0	0	0	0	0	0	0	0	0	0	0
2019	Packers	2	2	9	5	4	1	4	2.0	4.0	3	0	0	0	0	0	0	0	0	-		0		0	0	0
NFL T	DTALS	3	3	10	6	4	1	4	2.0	4.0	3	0	0	0	0	0	0	0	0	0	0	0	0	0	0	0

### SINGLE-GAME HIGHS: DEFENSIVE

Total Tackles	10 at Los Angeles Chargers, Nov 03, 2019 8 vs. Atlanta Falcons, Oct 05, 2020 1 more at 8.
Sacks	3.5 at Minnesota Vikings, Dec 23, 2019 3.0 vs. Atlanta Falcons, Oct 05, 2020 1 more at 3.0.
Passes Defensed	1 vs. Cincinnati Bengals, Nov 18, 2018 1 vs. Pittsburgh Steelers, Nov 04, 2018 3 more at 1.

Forced Fumbles

Fumble Recoveries Tackles For Loss

1 at New Orleans Saints, Sep 27, 2020 1 vs. Washington, Dec 08, 2019 ...3 more at 1. 1 at New Orleans Saints, Sep 27, 2020 5 at Minnesota Vikings, Dec 23, 2019 4 vs. Atlanta Falcons, Oct 05, 2020

					T	ACKL	ES			INT	FERC	EPT	ION	S	0.	FUME	}		ST		MIS	C		
DATE	OPPONENT	P/S	TK	S A	SK	YDS	TFL	YDS	QBH	NO	YDS	LG	TD I	PD	FF I	F <b>r y</b> d	S	TK S	A FF	FR	S	Α	W/L	SCORE
09/13	at Vikings	S	2	2 0	1.0	7.0	1	7	1	0	0	0	0	0	0	0	0	00	0 0	0	0	0	W	43-34
09/20	Lions	S	4	31	1.0	10.0	1	10	2	0	0	0	0	0	0	0	0	00	0 0	0	0	0	W	42-21
09/27	at Saints	S	2	11	0.0	0.0	0	0	0	0	0	0	0	0	1	1	0	00	0 0	0	0	0	W	37-30
10/05	Falcons	S	8	62	3.0	25.0	4	27	5	0	0	0	0	0	0	0	0	00	0 0	0	0	0	W	30-16
10/18	at Buccaneers	S	1	01	0.0	0.0	0	0	1	0	0	0	0	0	0	0	0	00	0 0	0	0	0	L	10-38
10/25	at Texans	S	3	21	1.0	6.0	1	6	2	0	0	0	0	0	0	0	0	00	0 0	0	0	0	W	35-20
11/01	Vikings	S	6	33	0.0	0.0	1	1	0	0	0	0	0	0	0	0	0	00	0 0	0	0	0	L	22-28
2020 T	OTALS	7-7	26	17 9	6.0	48.0	8	51	11	0	0	0	0	0	1	1	0	00	0 0	0	0	0	5-2	



 $\bigcirc$ 

Ht: 6-5 | Wt: 214 | Born: September 30, 1996 | NFL Games Played/Started: 15/7 | Acquired: D6-18

### AT A GLANCE ...

- » First name is pronounced eck-wah-nihm-ee-ous.
- » Spent the entire 2019 season on injured reserve due to an ankle injury sustained in the preseason.
- » Played in 12 games with seven starts in 2018 and posted 21 receptions for 328 yards (15.6 avg.). Ranked No. 5 in the league among rookies (min. 15 rec.) in yards per catch.
- Of his 21 receptions on the season, 13 picked up first downs (58.3 percent) and 12 were for 15-plus yards (52.2 percent).
   Teamed with WR Marquez Valdes-Scantling to become the first
- » Teamed with WR Marquez Valdes-Scantling to become the first rookie duo in team history to both register 20-plus receptions with an average of 15.0-plus yards per catch.
- Started 25 of the 32 games he played in over three seasons at Notre Dame, catching 92 passes for 1,484 yards (16.1 avg.) and 13 TDs
- » Named Notre Dame's Offensive Player of the Year as a sophomore in 2016 after leading the Irish with 58 receptions for 961 yards (16.5 avg.) and nine TDs. Ranked No. 6 in receiving yards, tied for No. 6 in TD receptions and No. 7 in receiving yards per game (80.1) among FBS treshmen and sophomores.

2020 SEASON: Has played in three games and has been inactive for one contest...Has posted one reception for 12 yards and a tackie on special teams...Was placed on injured reserve (knee) on Sept. 19 and then was activated from injured reserve on Oct. 17...At Minnesota (Sept. 13): Inactive (healthy scratch)...At Tampa Bay (Oct. 18): Played 11 snaps on offense and six on special teams...At Houston (Oct. 25): Appeared on three plays on offense and nine on special teams, downing a JK Scott punt at the Houston 2-yard line in the second quarter...Vs. Minnesota (Nov. 1): Played 2z snaps on offense and posted a 12-yard reception. Also appeared on eight plays on special teams and recorded a tackle.

### **REGULAR SEASON COMPARISON: RECEIVING - SAN FRANCISCO 49ERS**

DATE OPP	W/L GP/GS	REC	YDS.	AVG.	TD	LG	TGTS	YAC
10/15/18 GB vs. SF	W S	1	19	19.0	0	19	1	0
TOTALS	1/0 1/1	1	19	19.0	0	19	1	0

#### EQUANIMEOUS ST. BROWN'S NFL REGULAR SEASON RUSHING/RECEIVING STATISTICS

					REC	EIVING				RUS	SHING		
DATE	TEAM	GP	GS	NO.	YDS.	AVG.	LG	TD	NO.	YDS.	AVG.	LG	TD
2018	Packers	12	7	21	328	15.6	54	0	1	5	5.0	5	0
2020	Packers	3	0	1	12	12.0	12	0	0	0	0.0	0	0
NFL T	OTALS	15	7	22	340	15.5	54	0	1	5	5.0	5	0

#### EQUANIMEOUS ST. BROWN'S NFL REGULAR SEASON RETURN STATISTICS

			KICKOFF	RETURNS					PUNT RETI	JRNS		
DATE	TEAM	RET.	YDS.	AVG.	LG	TD	NO.	FC	YDS.	AVG.	LG	TD
2018	Packers	0	0	0.0	0	0	0	0	0	0.0	0	0
2020	Packers	0	0	0.0	0	0	0	0	0	0.0	0	0
NFL TO	DTALS	0	0	0.0	0	0	0	0	0	0.0	0	0

#### SINGLE-GAME HIGHS: RUSHING/RECEIVING

Rush Attempts	1 at Minnesota Vikings, Nov 25, 2018	Receiving Yards	94 at New York Jets, Dec 23, 2018
Rushing Yards	5 at Minnesota Vikings, Nov 25, 2018		89 at Detroit Lions, Oct 07, 2018
Longest Runs	5 at Minnesota Vikings, Nov 25, 2018	Longest Receptions	54 at Detroit Lions, Oct 07, 2018
Receptions	5 at New York Jets, Dec 23, 2018		34 at New York Jets, Dec 23, 2018
	3 at Minnesota Vikings, Nov 25, 2018	All-purpose yards	94 at New York Jets, Dec 23, 2018
	1 more at 3.		89 at Detroit Lions, Oct 07, 2018
		Special Teams Tackles	1 vs. Minnesota Vikings, Nov 01, 2020

### 2020 GAME-BY-GAME REGULAR SEASON STATISTICS (PACKERS)

				REC	EIVING				RUS	SHING				
DATE	OPPONENT	P/S	NO.	YDS.	AVG.	LG	TD	NO.	YDS.	AVG.	LG	TD	W/L	SCORE
09/13	at Vikings					GAME	INACT	IVE/INJUF	ΙY				W	43-34
09/20	Lions					INJU	JRED	RESERVE					W	42-21
09/27	at Saints					INJU	JRED	RESERVE					W	37-30
10/05	Falcons						W	30-16						
10/18	at Buccaneers	Р	0	0	0.0	0	0	0	0	0.0	0	0	L	10-38
10/25	at Texans	Р	0	0	0.0	0	0	0	0	0.0	0	0	W	35-20
11/01	Vikings	Р	1	12	12.0	12	0	0	0	0.0	0	0	L	22-28
2020 T	OTALS	3-0	1	12	12.0	12	0	0	0	0.0	0	0	5-2	

				KICKOFF	RETURI	NS			Pl	JNT RET	URNS				
DATE	OPPONENT	P/S	RET	YDS	AVG	LG	TD	NO	FC	YDS	AVG	LG	TD	W/L	SCORE
09/13	at Vikings					GAN	ie inac	TIVE/IN	IJURY					W	43-34
09/20	Lions			INJURED RESERVE INJURED RESERVE											
09/27	at Saints					IN	IJURED	) RESER	RVE					W	37-30
10/05	Falcons						W	30-16							
10/18	at Buccaneers	Р	0	0	0.0	0	0	0	0	0	0.0	0	0	L	10-38
10/25	at Texans	Р	0	0	0.0	0	0	0	0	0	0.0	0	0	W	35-20
11/01	Vikings	Р	0	0	0.0	0	0	0	0	0	0.0	0	0	L	22-28
2020 T	OTALS	3-0	0	0	0.0	0	0	0	0	0	0.0	0	0	5-2	



 $\bigcirc$ 

Ht: 6-4 | Wt: 251 | Born: June 26, 1996 | NFL Games Played/Started: 13/1 | Acquired: D3-19

### AT A GLANCE ...

- » Appeared in six games with one start during the regular season in 2019 after spending the first eight games of the season on injured reserve (ankle).
- » Played in both playoff contests with one start and caught a 9-yard TD pass in the NFC Championship Game at San Francisco, becoming just the second rookie tight end in team history (Richard Rodgers) to catch a TD pass in the postseason.
- Selected by the Packers in the third round (No. 75 overall) of the 2019 NFL Draft, becoming the highest-drafted tight end by Green Bay since Bubba Franks in 2000 (No. 14 overall).
- » Earned first-team All-America honors from *The Associated Press* in 2018 after setting Texas A&M records for a tight end with 10 receiving TDs and 832 receiving yards.
- » Finished No. 1 in the country among tight ends in receiving TDs and ranked No. 2 in receiving yards (832) and yards per catch (17.3 avg.) in 2018.

2020 SEASON: Has played in all seven games, seeing action on offense and special teams, and has seven receptions for 85 yards (12.1 avg.) and a TD...At Minnesota (Sept. 13): Appeared on 12

snaps on offense and 13 on special teams...Vs. Detroit (Sept. 20): Played 16 snaps on offense and 16 on special teams...At New Orleams (Sept. 27): Played 20 snaps and posted the first catches of his career in the regular season, hauling in three passes for 36 yards (12.0 avg.). His first grab came early in the fourth quarter as he made a catch in the flat and took it took the sideline for a 12-yard pickup. Later in the quarter, made a backshoulder catch for a career-long 23-yard gain to the New Orleans 31 on a scoring drive that would put Green Bay ahead, 57-27...Vs. Atlanta (Oct. 5): Played 14 snaps on offense and four on special teams...At Tampa Bay (Oct. 18): Appeared on 20 plays on offense and two on special teams...At Houston (Oct. 25): Played 20 snaps on offense and posted his first career regular-season TD catch, coming across the field to make a left anded grab for a 3-yard score early in the second quarter...Vs. Minnesota (Nov. 1): Appeared on 28 plays on offense and posted a career-ling 4 de receiving yards on three catches (15.3 avg.), including a career-long 27-yarder down to the Minnesota 7 with just under three minutes remaining in the game that set up a WR Davante Adams TD catch on the next play.

#### **POSTSEASON COMPARISON: RECEIVING - SAN FRANCISCO 49ERS**

DATE OPP	W/L GP/GS	REC	YDS.	AVG.	TD	LG	TGTS	YAC
1/19/20 GB @ SF	L S	2	13	6.5	1	8t	2	3
TOTALS	0/1 1/1	2	13	6.5	1	8T	2	3

# JACE STERNBERGER'S NFL REGULAR SEASON RUSHING/RECEIVING STATISTICS

					REC	EIVING				RUS	SHING		
DATE	TEAM	GP	GS	NO.	YDS.	AVG.	LG	TD	NO.	YDS.	AVG.	LG	TD
2019	Packers	6	1	0	0	0.0	0	0	0	0	0.0	0	0
2020	Packers	7	0	7	85	12.1	27	1	0	0	0.0	0	0
NFL T	OTALS	13	1	7	85	12.1	27	1	0	0	0.0	0	0

### JACE STERNBERGER'S NFL POSTSEASON RUSHING/RECEIVING STATISTICS

					REC	EIVING				RUS	SHING		
DATE	TEAM	GP	GS	NO.	YDS.	AVG.	LG	TD	NO.	YDS.	AVG.	LG	TD
2019	Packers	2	1	3	15	5.0	8t	1	0	0	0.0	0	0
NFL T	OTALS	2	1	3	15	5.0	8t	1	0	0	0.0	0	0

#### SINGLE-GAME HIGHS: RUSHING/RECEIVING

Receptions	3 vs. Minnesota Vikings, Nov 01, 2020 3 at New Orleans Saints, Sep 27, 2020
Receiving Yards	46 vs. Minnesota Vikings, Nov 01, 2020
	36 at New Orleans Saints, Sep 27, 2020
Longest Receptions	27 vs. Minnesota Vikings, Nov 01, 2020
	23 at New Orleans Saints, Sep 27, 2020
Receiving TDs	1 at Houston Texans, Oct 25, 2020

All-purpose yards

Special Teams Tackles Most TDs 46 vs. Minnesota Vikings, Nov 01, 2020 36 at New Orleans Saints, Sep 27, 2020 1 vs. Carolina Panthers, Nov 10, 2019 1 at Houston Texans, Oct 25, 2020

							<u>`</u>	-	- /					
				REC	EIVING				RUS	SHING				
DATE	OPPONENT	P/S	NO.	YDS.	AVG.	LG	TD	NO.	YDS.	AVG.	LG	TD	W/L	SCORE
09/13	at Vikings	Р	0	0	0.0	0	0	0	0	0.0	0	0	W	43-34
09/20	Lions	Р	0	0	0.0	0	0	0	0	0.0	0	0	W	42-21
09/27	at Saints	Р	3	36	12.0	23	0	0	0	0.0	0	0	W	37-30
10/05	Falcons	Р	0	0	0.0	0	0	0	0	0.0	0	0	W	30-16
10/18	at Buccaneers	Р	0	0	0.0	0	0	0	0	0.0	0	0	L	10-38
10/25	at Texans	Р	1	3	3.0	3t	1	0	0	0.0	0	0	W	35-20
11/01	Vikings	Р	3	46	15.3	27	0	0	0	0.0	0	0	L	22-28
2020 T	OTALS	7-0	7	85	12.1	27	1	0	0	0.0	0	0	5-2	



Ht: 5-11 | Wt: 189 | Born: August 7, 1996 | NFL Games Played/Started: 28/4 | Acquired: FA-19

### AT A GLANCE ...

- » Played in all 16 regular-season games for the Packers in 2019, seeing time on defense and special teams, and started one of two playoff games he appeared in.
- In his first season with Green Bay, posted 26 tackles (17 solo), an interception, a forced fumble, a QB hit and eight passes defensed on defense while returning three kickoffs for 48 yards (16.0 avg.) and adding two tackles on special teams.
- » Originally entered the NFL as an undrafted free agent with Philadelphia in 2018 and spent the first seven weeks of the 2018 season on the Eagles' practice squad before being promoted to the active roster on Oct. 26, where he would appear in five games with one start.
- » Played in every game for Georgia State from 2014-17, a schoolrecord 49 games, with 44 starts, and earned All-Sun Belt recognition in each of his last three seasons.

2020 SEASON: Has appeared in all seven games with three starts and has recorded 13 tackles (nine solo), three passes defensed and one interception, which he returned 7 yards for a score...At Minnesota (Sept. 13): Played 36 snaps on defense and 11 snaps

on special teams...Posted three tackles (two solo) on defense...Vs. Detroit (Sept. 20): Made the second start of his career and first in a Packer uniform, appearing on 43 defensive snaps and 13 snaps on special teams. Registered one solo tackle, two passes defensed and returned an interception for his first career touchdown, intercepting QB Matthew Stafford's pass intended for WR Danny Amendola at the Detroit 7 and returning if for the score. Became the first Packer with a pick-six since CB Bashaud Breeland vs. Atlanta on Dec. 9, 2018...At New Orleans (Sept. 27): Recorded two tackles (both solo) while playing on 44 snaps on defense and 12 snaps on special teams. On a thirdand-4 play midway through the fourth quarter, sniffed out a screen pass to drop RB Alvin Kamara for no gain and force a punt...Vs. Atlanta (Oct. 5): Played three defensive snaps, registering one assisted tackle before exiting the game with a concussion. Also played two snaps on special teams...At Tampa Bay (Oct. 18): Started and recorded three tackles (one solo) while tackles (all solo) and one pass defensed on a season-high 63 defensive snaps. Also played one snap on special teams...Vs. Minnesota (Nov. 1): Made one solo tackle while appearing on 13 defensive plays. Also played one snap on special teams...Vs. Minnesota (Nov. 1): Made one solo tackle while appearing on 13

#### **REGULAR SEASON COMPARISON: DEFENSIVE - SAN FRANCISCO 49ERS**

									TAC	KLES		Ν	AISC	
DATE OPP	W/L	GP/GS	TOT	SOLO	ASST	SACK	YDS.	INT	TFL	PD	QBH	TD	FF	FR
11/24/19 GB @ SF	L	Р	4	2	2	0.0	0	0	0	0	0	0	0	0
TOTALS	0/1	1/0	4	2	2	0.0	0	0	0	0	0	0	0	0

#### CHANDON SULLIVAN'S NFL REGULAR SEASON DEFENSIVE STATISTICS

						TA	CKLE	S			IN	TERC	EPT	ION	S	0.	FU	MB			ST			MI	SC
DATE	TEAM	GP	GS TK	S	A	TFL	YDS	SK	YDS	QBH	NO	YDS	LG	TD	PD	FF	FR	YDS	TK	S	Α	FF	FR	S	Α
2018	Eagles	5	1 11	7	4	0	0	0.0	0.0	0	0	0	0	0	1	0	0	0	0	0	0	0	0	0	0
2019	Packers	16	0 26	17	9	0	0	0.0	0.0	1	1	7	7	0	8	1	0	0	2	1	1	0	0	0	0
2020	Packers	7	3 13	9	4	0	0	0.0	0.0	0	1	7	7t	1	3	0	0	0	0	0	0	0	0	0	0
NFL T	OTALS	28	4 50	33	17	0	0	0.0	0.0	1	2	14	7t	1	12	1	0	0	2	1	1	0	0	0	0

#### CHANDON SULLIVAN'S NFL POSTSEASON DEFENSIVE STATISTICS

								ACKL					ITERC						MB			<b>S</b> 1	ī		MI	SC
DATE	TEAM	GP	GS	ΤK	S	A	TFL	YDS	SK	YDS	QBH	NO	YDS	LG	TD	PD	FF	FR	YDS	ΤK	S	A	FF	FR	S	Α
2019	Packers	2	1	1	1	0	0	0	0.0	0.0	0	0	0	0	0	0	0	0								
NFL TO	DTALS	2	1	1	1	0	0	0	0.0	0.0	0	0	0	0	0	0	0	0	0	0	0	0	0	0	0	0

#### SINGLE-GAME HIGHS: DEFENSIVE

Total Tackles	6 at New Orleans Saints, Nov 18, 2018
	4 at San Francisco 49ers, Nov 24, 2019
	2 more at 4.
Passes Defensed	2 vs. Detroit Lions, Sep 20, 2020
	2 at Detroit Lions, Dec 29, 2019
Forced Fumbles	1 vs. Chicago Bears, Dec 15, 2019

Interceptions

Interception Return Yards

.

Special Teams Tackles

1 vs. Detroit Lions, Sep 20, 2020 1 at Dallas Cowboys, Oct 06, 2019 7 vs. Detroit Lions, Sep 20, 2020 7 at Dallas Cowboys, Oct 06, 2019 1 at New York Giants, Dec 01, 2019 1 vs. Carolina Panthers, Nov 10, 2019

					T	ACKI	.ES			INT	FERC	EPT	ION	S	0.	FUI	MB		S	Т		MIS	C		
DATE	OPPONENT	P/S	ΤK	S A	SK	YDS	TFL	YDS	QBH	NO	YDS	LG	TD	PD	FF	FR	YDS	ΤK	S A	FF	FR	S	Α	W/L	SCORE
09/13	at Vikings	Р	2	11	0.0	0.0	0	0	0	0	0	0	0	0	0	0	0	0	00	0	0	0	0	W	43-34
09/20	Lions	S	1	1 (	0.0	0.0	0	0	0	1	7	7	1	2	0	0	0	0	00	0	0	0	0	W	42-21
09/27	at Saints	Ρ	2	2 (	0.0	0.0	0	0	0	0	0	0	0	0	0	0	0	0	0 0	0	0	0	0	W	37-30
10/05	Falcons	Р	1	01	0.0	0.0	0	0	0	0	0	0	0	0	0	0	0	0	00	0	0	0	0	W	30-16
10/18	at Buccaneers	S	3	12	0.0	0.0	0	0	0	0	0	0	0	0	0	0	0	0	0 0	0	0	0	0	L	10-38
10/25	at Texans	S	3	3 (	0.0	0.0	0	0	0	0	0	0	0	1	0	0	0	0	00	0	0	0	0	W	35-20
11/01	Vikings	Ρ	1	1 (	0.0	0.0	0	0	0	0	0	0	0	0	0	0	0	0	00	0	0	0	0	L	22-28
2020 T	OTALS	7-3	13	94	0.0	0.0	0	0	0	1	7	7t	1	3	0	0	0	0	0 0	0	0	0	0	5-2	



Ht: 6-1 | Wt: 241 | Born: December 31, 1995 | NFL Games Played/Started: 23/1 | Acquired: D7-19

### AT A GLANCE ...

- » Played in all 16 regular-season games on special teams as a rookie and registered seven tackles (tied for No. 3 on the team). Also appeared in both playoff contests on special teams and posted two tackles.
- » Joined LB Rashan Gary and G Elgton Jenkins as the only Green Bay rookies to play all 16 games and both postseason contests in 2019.
   » Played in 51 games with 32 starts for TCU (2014-18) and recorded
- Table of the second most by a Horned Frog in the first 18 seasons of the tenure of head coach Gary Patterson.
   Tallied 14 games with 10-plus tackles from 2015-18, ranking No. 3
- Tallied 14 games with 10-plus tackles from 2015-18, ranking No. 3 in the Big 12 over that time span (Kansas LB Joe Dineen, 22 and TCU LB Travin Howard, 17), according to sports-reference.com.
- » Was a dual-threat quarterback and a safety at Reagan High School in San Antonio, Texas, earning unanimous All-District 26-5A honors as a senior.

2020 SEASON: Has played in all seven games with one start, recording 22 tackles (16 solo). Is tied for No. 1 on the team with

three tackles on special teams...At Minnesota (Sept. 13): Appeared on a team-high 19 snaps on special teams...Vs. Detroit (Sept. 21): Appeared on 23 snaps on special teams...At New Orleans (Sept. 27): Stepped in for injured LB Christian Kirksey to record a team-leading nine tackles (six solo) while playing 44 defensive snaps, the first defensive action of his career. With 6:30 remaining in the second quarter, combined with LB Krys Barnes to bring down RB Latavius Murray, the first tackle of his NFL career. Midway through the fourth quarter, made a shoestring tackle of WR Deonte Harris on a crossing route to negate a big gain. Also played 19 snaps on special teams...Vs. Atlanta (Oct. 5): Made his first career start, registering seven tackles (six solo) n 52 defensive snaps. Also played 18 snaps on special teams ...At Tampa Bay (Oct. 18): Recorded four tackles (two solo) while playing 22 defensive snaps. Also recorded one special teams tackle while playing 25 special teams snaps....At Houston (Oct. 25): Posted two tackles (both solo) on 18 defensive snaps dter filling in for an injured Barnes early in the second half. Also made one tackle on 24 special teams snaps...Vs. Minnesota (Nov. 1): Saw action on 17 special teams snaps, making one tackle.

#### TY SUMMERS' NFL REGULAR SEASON DEFENSIVE STATISTICS

							T/	ACKLE	S			IN	TERC	EPT	ION	S	0.	FU	MB			ST			MI	SC
DATE	TEAM	GP	GS	TK	S	Α	TFL	YDS	SK	YDS	QBH	NO	YDS	LG	TD	PD	FF	FR	YDS	ΤK	S	Α	FF	FR	S	Α
2019	Packers	16	0	0	0	0	0	0	0.0	0.0	0	0	0	0	0	0	0	0	0	4	2	2	0	0	0	0
2020	Packers	7	1	22	16	6	0	0	0.0	0.0	0	0	0	0	0	0	0	0	0	3	2	1	0	0	0	0
NFL T	OTALS	23	1	22	16	6	0	0	0.0	0.0	0	0	0	0	0	0	0	0	0	7	4	3	0	0	0	0

#### TY SUMMERS' NFL POSTSEASON DEFENSIVE STATISTICS

						_	Т	ACKL	ES			IN	ITERC	EPT	ION	S	0	. FU	MB			ST	ī		MI	SC
DATE	TEAM	GP	GS	ΤK	S	A	TFL	YDS	SK	YDS	QBH	NO	YDS	LG	TD	PD	FF	FR	YDS	ΤK	S	Α	FF	FR	S	Α
2019	Packers	2	0	0	0	0	0	0	0.0	0.0	0	0	0	0	0	0	0	0	0	2	0	2	0	0	0	0
NFL TO	TALS	2	0	0	0	0	0	0	0.0	0.0	0	0	0	0	0	0	0	0	0	2	0	2	0	0	0	0

#### SINGLE-GAME HIGHS: DEFENSIVE

Total Tackles 9 at New Orlean 7 vs. Atlanta Fa

9 at New Orleans Saints, Sep 27, 2020 7 vs. Atlanta Falcons, Oct 05, 2020 Special Teams Tackles

1 vs. Minnesota Vikings, Nov 01, 2020 1 at Houston Texans, Oct 25, 2020 ...5 more at 1.

					T	ACKLI	ES			INT	ERC	EPT	ION	S	0.	FUM	IB		ST			MIS	C		
DATE	OPPONENT	P/S	TK	S A	SK	YDS	TFL	YDS	QBH	NO	YDS	LG	TD	PD	FF	FR Y	DS	TK S	А	FF F	R	S	A	W/L	SCORE
09/13	at Vikings	Р	0	00	0.0	0.0	0	0	0	0	0	0	0	0	0	0	0	00	0	0	0	0	0	W	43-34
09/20	Lions	Р	0	00	0.0	0.0	0	0	0	0	0	0	0	0	0	0	0	00	0	0	0	0	0	W	42-21
09/27	at Saints	Р	9	63	0.0	0.0	0	0	0	0	0	0	0	0	0	0	0	00	0	0	0	0	0	W	37-30
10/05	Falcons	S	7	61	0.0	0.0	0	0	0	0	0	0	0	0	0	0	0	00	0	0	0	0	0	W	30-16
10/18	at Buccaneers	Р	4	22	0.0	0.0	0	0	0	0	0	0	0	0	0	0	0	11	0	0	0	0	0	L	10-38
10/25	at Texans	Р	2	20	0.0	0.0	0	0	0	0	0	0	0	0	0	0	0	10	1	0	0	0	0	W	35-20
11/01	Vikings	Р	0	00	0.0	0.0	0	0	0	0	0	0	0	0	0	0	0	11	0	0	0	0	0	L	22-28
2020 T	OTALS	7-1	22	16 6	0.0	0.0	0	0	0	0	0	0	0	0	0	0	0	32	1	0	0	0	0	5-2	



Ht: 6-3 | Wt: 324 | Born: November 22, 1989 | NFL Games Played/Started: 79/50 | Acquired: FA-13

### AT A GLANCE ...

- » Has opened games at three different spots on the offensive line during his seven-year career (46 at left guard, two at left tackle, two at right guard). Started all 45 games he played in during the 2016-18 seasons, the most by a Green Bay player over that span.
- » In three seasons as a full-time starter (2016-18), helped the Packers rank No. 1 in the NFL over that span with an average of 4.66 yards per carry, the best three-year mark by the team since 1961-63 (4.72 avg.)
- » Started all 15 games he appeared in during the 2017 season, opening 13 at LG and two at LT, the first starts of his career at LT.
- » Started a career-high 16 games at LG in 2016, one of three Green Bay linemen (David Bakhtiari, Bryan Bulaga) to open every game on the season.
- » Made his first career starts in 2015, opening at RG at Detroit in Week 13 in place of an injured T.J. Lang and at LG in Week 17 vs. Minnesota with Josh Sitton sliding to LT in place of an injured Bakhtiari.
- » A four-year letterman at Oklahoma State, he was a unanimous firstteam All-Big 12 selection at R6 by the conference's coaches as a senior in 2012 and also earned first-team all-conference recognition from The Associated Press.

2020 SEASON: Started one game before sustaining a significant knee injury...Was placed on injured reserve on Sept. 22...At Minnesota (Sept. 13): Started at R6 and played 65 snaps before sustaining a significant knee injury midway through the fourth quarter. Helped the Packers register their first zero-sack game gaginst the Vikings since Oct. 24, 2010, and their first game in franchise history with 40-plus points, 500-plus yards, 30-plus ifrst downs and no turnovers. Blocked for OB Aaron Rodgers as he connected on 32 of 44 passes for 364 yards and four TDs with no INTs for a 127.5 rating...Vs. Detroit (Sept. 20): Inactive (knee).

### LANE TAYLOR'S NFL REGULAR SEASON STATISTICS

DATE	TEAM	GP	GS
2013	Packers	10	0
2014	Packers	16	0
2015	Packers	4	2
2016	Packers	16	16
2017	Packers	15	15
2018	Packers	15	14
2019	Packers	2	2
2020	Packers	1	1
NFL T	DTALS	79	50

### LANE TAYLOR'S NFL POSTSEASON STATISTICS

DATE	TEAM	GP	GS
2014	Packers	2	0
2015	Packers	2	0
2016	Packers	3	3
NFL TO	DTALS	7	3

DATE	OPPONENT	P/S		W/L	SCORE
09/13	at Vikings	S		W	43-34
09/20	Lions		GAME INACTIVE/INJURY	W	42-21
09/27	at Saints		INJURED RESERVE	W	37-30
10/05	Falcons		INJURED RESERVE	W	30-16
10/18	at Buccaneers		INJURED RESERVE	L	10-38
10/25	at Texans		INJURED RESERVE	W	35-20
11/01	Vikings		INJURED RESERVE	L	22-28
2020 T	OTALS	1-1		5-2	



Ht: 6-1 | Wt: 220 | Born: December 21, 1995 | NFL Games Played/Started: 7/1 | Acquired: FA-19

### AT A GLANCE ...

- » Spent the entire 2019 season on the Packers' practice squad. Originally signed by Green Bay on July 7, 2019. Entered the NFL as an undrafted free agent with the Tampa Bay
- Buccaneers on May 10, 2019.
- Played in 45 games with 30 starts at Ferris State (2015-18) and posted 121 receptions for 2,091 yards (17.3 avg.) and 12 TDs, finishing his career ranked No. 7 in school history in receiving vards

2020 SEASON: Has appeared in all seven games with one start. 2020 SEASUN: Has appeared in all seven games with one start, seeing time on offense and special teams, and has posted four receptions for 52 yards (13.0 avg.) and a TD...At Minnesota (Sept. 13): Made his NFL debut, appearing on one play on offense and 14 on special teams...Vs. Detroit (Sept. 20): Appeared on 15 plays on offense and 15 on special teams...At

New Orleans (Sept. 27): Played four snaps on offense and 15 on special teams...Vs. Atlanta (Oct. 5): With injuries to WRs Davante Adams and Allen Lazard, made his first career start, appearing on 45 snaps on offense. Posted his first career appearing on 45 snaps on offense. Posted his first career reception with just under a minute remaining in the first half, hauling in a short pass from OB Aaron Rodgers on fourth-and-2 and then taking it down the left sideline for a 20-yard gain to the Atlanta 8, setting up a TE Robert Tonyan TD catch on the next play to give Green Bay a 20-3 lead at the half...At Tampa Bay (Oct. 18): Played 32 snaps on offense and nine on special teams...At Houston (Oct. 25): Played 10 snaps on offense caught two passes for 6 yards (3.0 avg.). highlighted by his first career TD catch, a 1-yarder from OB Aaron Rodgers with 14 seconds remaining in the first half...Vs. Minnesota (Nov. 1): Appeared on 13 plays on offense and posted a career-long 26vard reception over the middle in the fourth quarter to the Minnesota 24.

### MALIK TAYLOR'S NFL REGULAR SEASON RUSHING/RECEIVING STATISTICS

					REC	EIVING			RUS	SHING			
DATE	TEAM	GP	GS	NO.	YDS.	AVG.	LG	TD	NO.	YDS.	AVG.	LG	TD
2020	Packers	7	1	4	52	13.0	26	1	0	0	0.0	0	0
NFL T	OTALS	7	1	4	52	13.0	26	1	0	0	0.0	0	0

#### SINGLE-GAME HIGHS: RUSHING/RECEIVING

Receptions	2 at Houston Texans, Oct 25, 2020 1 vs. Minnesota Vikings, Nov 01, 2020 1 more at 1.
Receiving Yards	26 vs. Minnesota Vikings, Nov 01, 2020
	20 vs. Atlanta Falcons, Oct 05, 2020
Longest Receptions	26 vs. Minnesota Vikings, Nov 01, 2020
	20 vs. Atlanta Falcons, Oct 05, 2020
Receiving TDs	1 at Houston Texans, Oct 25, 2020

All-purpose vards Miscellaneous Tackles Most TDs

26 vs. Minnesota Vikings, Nov 01, 2020 20 vs. Atlanta Falcons, Oct 05, 2020 1 vs. Minnesota Vikings, Nov 01, 2020 1 at Houston Texans, Oct 25, 2020

#### 2020 GAME-BY-GAME REGULAR SEASON STATISTICS (PACKERS)

			REC	EIVING			RUSHING						
DATE OPPONENT	P/S	NO.	YDS.	AVG.	LG	TD	NO.	YDS.	AVG.	LG	TD	W/L	SCORE
09/13 at Vikings	Р	0	0	0.0	0	0	0	0	0.0	0	0	W	43-34
09/20 Lions	Р	0	0	0.0	0	0	0	0	0.0	0	0	W	42-21
09/27 at Saints	Р	0	0	0.0	0	0	0	0	0.0	0	0	W	37-30
10/05 Falcons	S	1	20	20.0	20	0	0	0	0.0	0	0	W	30-16
10/18 at Buccaneers	s P	0	0	0.0	0	0	0	0	0.0	0	0	L	10-38
10/25 at Texans	Р	2	6	3.0	5	1	0	0	0.0	0	0	W	35-20
11/01 Vikings	Р	1	26	26.0	26	0	0	0	0.0	0	0	L	22-28
2020 TOTALS	7-1	4	52	13.0	26	1	0	0	0.0	0	0	5-2	

			l	KICKOFF RETURNS					PUNT RETURNS						
DATE	OPPONENT	P/S	RET	YDS	AVG	LG	TD	NO	FC	YDS	AVG	LG	TD	W/L	SCORE
09/13	at Vikings	Р	0	0	0.0	0	0	0	0	0	0.0	0	0	W	43-34
09/20	Lions	Р	0	0	0.0	0	0	0	0	0	0.0	0	0	W	42-21
09/27	at Saints	Р	0	0	0.0	0	0	0	0	0	0.0	0	0	W	37-30
10/05	Falcons	S	0	0	0.0	0	0	0	0	0	0.0	0	0	W	30-16
10/18	at Buccaneers	Р	0	0	0.0	0	0	0	0	0	0.0	0	0	L	10-38
10/25	at Texans	Р	0	0	0.0	0	0	0	0	0	0.0	0	0	W	35-20
11/01	Vikings	Р	0	0	0.0	0	0	0	0	0	0.0	0	0	L	22-28
2020 T	OTALS	7-1	0	0	0.0	0	0	0	0	0	0.0	0	0	5-2	



 $\mathbf{C}$ 

Ht: 6-5 | Wt: 237 | Born: April 30, 1994 | NFL Games Played/Started: 34/8 | Acquired: FA-17

### AT A GLANCE ...

- » Appeared in 11 games with one start in 2019 and posted 10 receptions for 100 yards (10.0 avg.) and a TD.
- Caught a 54-yard TD pass from QB Aaron Rodgers at Seattle in 2018, becoming the first Packer to post a TD catch of 50-plus yards on his first career reception since WR Jessie Clark (75-yard TD catch) vs. Tampa Bay on Oct. 2, 1983.
- » Joined the Packers in Décember 2017 and spent the final four weeks that season on Green Bay's practice squad. Originally entered the NFL with the Detroit Lions in May 2017 as an undrafted free agent.
- » Played WR for his final three seasons at Indiana State, where he finished as the school's leader in career TD receptions (20), singleseason TD receptions (10, 2016) and most consecutive games with a reception (21, 2015-16).
- » Earned second-team All-Missouri Valley Football Conference honors as a senior in 2016 after leading the team in receptions (56), receiving yards (699) and receiving TDs (10).

2020 SEASON: Has played in all seven games with six starts and is tied for No. 2 on the team with 23 receptions for 309 yards (13.4 avg.) and five TDs...Is tied for No. 9 in the league and tied for No. 2 among tight ends in TD catches...Became the first Green Bay TE in the Super Bowl era (since 1966) to have five receiving TDs in the first four games of the season...At Minnesota (Sept. 13): Played 48 snaps on offense and 10 on special teams, helping clear holes for the Packers to rush for 158 yards on 32 carries (4.9 avg.)...Vs. Detroit (Sept. 20): Started and played 44 snaps, posting two receptions for 25 yards (12.5 avg.), highlighted by an 11-yard TD reception with 14 seconds

remaining in the first half. Also helped the Packers rack up 259 rushing yards on 35 carries (7.4 avg.), the top yardage total for Green Bay since Dec. 28, 2003, v. Denver (262 yards on 34 carries)...At New Orleans (Sept. 27): Started and played 39 snaps, posting a career-high five receptions for 50 yards (10.0 avg.) and a TD, his second straight game with a TD catch. His TD catch came with just over two minutes remaining in the game, a 1-yard grab in the flat that put Green Bay up, 37-27. Registered a career-best four receiving first downs, including catches of 10, 14 and 16 yards...Ws. Atlanta (Oct. 5): Led the team with a career-high 98 receiving yards on six catches (16.3 avg.) as he became just the third TE in franchise history to post three receiving TDs in a game (Keith Jackson in 1996, Jernichael Finley in 2011). Registered 1D catches of 19, 8 and 21 yards, giving him a TD catch in three straight games as he became the first Green Bay TE to do so since Finley in 2011-12. Became the first undrafted Rodgers had three at Detroit on Dec. 3, 2015...At Tampa Bay (Oct. 18): Started and played 37 snaps, hauling in three passes for 25 yards (8.3 avg.)...At Houston (Oct. 25): Started and appeared on 31 snaps, catching two passes for 32 yards (16.0 avg.). Made a diving grab for 31 yards to the Green Bay 48 early in the second quarter...Vs. Minnesota (Nov. 1): Started and played 46 snaps, pacing the team with 79 yards receiving on five taches (15.8 avg.), including a season-long 45-yarder to the Minnesota 37 early in the third quarter.

### **REGULAR SEASON COMPARISON: RECEIVING - SAN FRANCISCO 49ERS**

DATE OPP	W/L GP/GS	REC	YDS.	AVG.	TD	LG	TGTS	YAC
11/24/19 GB @ SF	L P	2	8	4.0	0	5	2	5
TOTALS	0/1 1/0	2	8	4.0	0	5	2	5

#### ROBERT TONYAN'S NFL REGULAR SEASON RUSHING/RECEIVING STATISTICS

				RUSHING									
DATE	TEAM	GP	GS	NO.	YDS.	AVG.	LG	TD	NO.	YDS.	AVG.	LG	TD
2018	Packers	16	1	4	77	19.3	54t	1	0	0	0.0	0	0
2019	Packers	11	1	10	100	10.0	28	1	0	0	0.0	0	0
2020	Packers	7	6	23	309	13.4	45	5	0	0	0.0	0	0
NFL TOTALS 34 8					486	13.1	54t	7	0	0	0.0	0	0

### ROBERT TONYAN'S NFL POSTSEASON RUSHING/RECEIVING STATISTICS

					RUS	SHING							
DATE	TEAM	GP	GS	NO.	YDS.	AVG.	LG	TD	NO.	YDS.	AVG.	LG	TD
2019	Packers	2	0	0	0	0.0	0	0	0	0	0.0	0	0
NFL T	OTALS	2	0	0	0	0.0	0	0	0	0	0.0	0	0

### SINGLE-GAME HIGHS: RUSHING/RECEIVING

Receptions	6 vs. Atlanta Falcons, Oct 05, 2020 5 vs. Minnesota Vikings, Nov 01, 2020 1 more at 5.
Receiving Yards	98 vs. Atlanta Falcons, Oct 05, 2020
	79 vs. Minnesota Vikings, Nov 01, 2020
Longest Receptions	54t at Seattle Seahawks, Nov 15, 2018
	45 vs. Minnesota Vikings, Nov 01, 2020
Receiving TDs	3 vs. Atlanta Falcons, Oct 05, 2020
	1 at New Orleans Saints, Sep 27, 2020
	3 more at 1.

All-purpose yards

Special Teams Tackles Most TDs 98 vs. Atlanta Falcons, Oct 05, 2020 79 vs. Minnesota Vikings, Nov 01, 2020 1 at Chicago Bears, Dec 16, 2018 3 vs. Atlanta Falcons, Oct 05, 2020 1 at New Orleans Saints, Sep 27, 2020 ...3 more at 1.

									- /					
				REC	EIVING			RUSHING						
DATE	OPPONENT	P/S	NO.	YDS.	AVG.	LG	TD	NO.	YDS.	AVG.	LG	TD	W/L	SCORE
09/13	at Vikings	Р	0	0	0.0	0	0	0	0	0.0	0	0	W	43-34
09/20	Lions	S	2	25	12.5	14	1	0	0	0.0	0	0	W	42-21
09/27	at Saints	S	5	50	10.0	16	1	0	0	0.0	0	0	W	37-30
10/05	Falcons	S	6	98	16.3	27	3	0	0	0.0	0	0	W	30-16
10/18	at Buccaneers	S	3	25	8.3	11	0	0	0	0.0	0	0	L	10-38
10/25	at Texans	S	2	32	16.0	31	0	0	0	0.0	0	0	W	35-20
11/01	Vikings	S	5	79	15.8	45	0	0	0	0.0	0	0	L	22-28
2020 T	OTALS	7-6	23	309	13.4	45	5	0	0	0.0	0	0	5-2	



Ht: 6-5 | Wt: 310 | Born: October 17, 1991 | NFL Games Played/Started: 61/46 | Acquired: UFA-19 (DEN)

### AT A GLANCE ....

- » Has played in 61 games with 46 starts during his career and has started games at four different positions (28 at right guard, eight at left guard, seven at right tackle, three at left tackle).
- » Started a career-high 16 games for Green Bay last season, opening every game at RG in his first season with the Packers. Appeared on 99.8 percent of the offensive snaps, the highest percentage on the team in 2019.
- Appeared in 20 games with 11 starts for Denver from 2016-18, including 16 games played with 11 starts for the Broncos in 2018. Helped block for RB Phillip Lindsay in 2018, who ranked No. 3 in the league in yards per carry (5.40), the third-best average among running backs in franchise history behind only Clinton Portis (5.52 in 2002, 5.49 in 2003).
- Played in 20 games with 14 starts for the Miami Dolphins from 2014-16, including a 2015 campaign that saw him start 12 games (all at RG)
- Was selected by the Dolphins in the third round (No. 67 overall) of the 2014 NFL Draft, the highest-drafted offensive lineman out of North Dakota State

**2020 SEASON:** Has started five games, opening three at RT and two at LT...Dressed but did not play in one game and was inactive for another...Part of a line that has allowed one sack or zero sacks in six games, tied with Kansas City for the league lead...Has helped the Packers rank No. 1 in the NFL in giveaways (three) and time of possession (32:52), No. 4 in scoring (31.3

ppg), tied for No. 3 in sacks allowed (nine), No. 6 in yards per pg), idea ion and No. 9 in total offense (394.6 ypg), rushing offense (128.9 ypg), passing offense (265.7 ypg) and yards per carry (4.72)...At Minnesota (Sept. 13): Inactive (knee), snapping a (4.7.2)...At minnesota (Sept. 13): Inactive (knee), Snapping a streak of 32 consecutive games played...Vs. Detroit (Sept. 20): Was active, but did not see any action (knee)...At New Orleans (Sept. 27): Made his season debut, opening at RT and playing all 62 snaps. Was part of a line that allowed just one sack on the evening as the Packers became the first team in NFL history to score 35-plus points with no turnovers in each of the first three many and the packers. Became the first team in Character becames a first became and the packers became the first team in Character became and the first team of the first three many and the packers became the first became and the packers. games of the season. Protected QB Aaron Rodgers as he connected on 21 of 32 passes for 283 yards and three TDs for a 124.9 rating...Vs. Atlanta (Oct. 5): Started at RT and played all 124.9 rating...vs. Anama (uct. s): Started at H1 and played all 63 snaps, helping protect Rodgers as he was sacked just once on the evening and completed 27 of 33 passes for 327 yards and four TDs with no INTs for a 147.5 rating...Al Tampa Bay (Oct. 18): Started at RT and played all 63 snaps...Al Houston (Oct. 25): Started at RT and played all 63 snaps...Al Houston (Oct. 25): Started at RT and played all 60 snaps...Al Houston (Oct. 26): Started at RT and played all 60 snaps...Al Houston (Oct. 26): Started at RT and played all 60 snaps...Al Houston (Oct. 26): Started at RT and played all 60 snaps...Al Houston (Oct. 26): Started at RT and played all 60 snaps...Al Houston (Oct. 26): None History (Note: Note: None History (Note: None History (Note: Note: No just his second career start in the NFL at LT (Oct. 9, 2016). Was Just mis second career start in the NFL at L1 (UCC. 9, 2016). Was part of a line that did not allow a sack as Rodgers connected on 23 of 34 passes for 283 yards and four TDs with no INTs (132.4 rating)...Vs. Minnesota (Nov. 1): Started at LT in place of an injured Bakhtiari for the second straight week, appearing on all 75 snaps. Part of a line that allowed just one sack as Rodgers completed 27 of 41 passes for 291 yards and three TDs with no INTs (110 rating). INTs (110.9 rating).

#### **BILLY TURNER'S NFL REGULAR SEASON STATISTICS**

DATE	TEAM	GP	GS
2014	Dolphins	2	0
2015	Dolphins	13	12
	•		12
2016	Dolphins	5	2
2016	Broncos	3	0
2016	TOTAL	8	2
2017	Broncos	1	0
2018	Broncos	16	11
2019	Packers	16	16
2020	Packers	5	5
NFL TO	OTALS	61	46

BILL	BILLY TURNER'S NFL POSTSEASON STATISTICS											
DATE	TEAM	GP	GS									
2019	Packers	2	2									
NFL T	DTALS	2	2									



Ht: 6-4 | Wt: 206 | Born: October 10, 1994 | NFL Games Played/Started: 39/25 | Acquired: D5c-18

### AT A GLANCE ...

- » First name is pronounced mar-KWEZ.
- » Has averaged 16.1 yards per catch since entering the league in 2018, No. 7 in the NFL over that span among players with 75-plus receptions.
- Has 11 receptions of 40-plus yards since 2018, which ranks tied for No. 4 in the NFL over that span.
- » Is one of only four players in franchise history (WRs Billy Howton, Boyd Dowler and James Lofton) to register 25-plus receptions and an average of 15-plus yards per catch in both of his first two NFL seasons.
- » Caught 26 passes for 452 yards and two TDs last season, an average of 17.4 yards per catch that ranked No. 8 in the NFL (min. 25 rec.).
- » Posted 38 catches for 581 yards and two TDs in 2018, an average of 15.3 yards per catch that was the top mark posted by a Green Bay rookie (min. 25 rec.) since Lofton (17.8 in 1978).
- Registered two 100-yard receiving games in 2018, tied for No. 2 in franchise history among rookies behind only Howton (six in 1952).
   Posted an average of 17.3 yards per catch on his 75 career
- Posted an average of 17.3 yards per catch on his 75 career receptions at South Florida, the top mark in school history (min. 70 receptions).

2020 SEASON: Has played in all seven games with five starts and

has posted 261 receiving yards and a TD on 16 catches (16.3 arg.)...Among players with 15-plus receptions, ranks No. 10 in the NFL in yards per catch...Has three receptions of 35-plus yards on the season, tied for No. 7 in the league...Has 117 yards receiving on five catches (23.4 arg.) on third down...At **Minnesota (Sept. 13)**: Played 42 snaps and hauled in four passes for 96 yards (24.0 arg.) and a TD, his fourth career game with 95-plus yards receiving on four or fewer catches, the most in the NFL since 2018. Scored on a 45-yard TD catch with 14 seconds remaining in the first half, beating CB Cameron Dantzler down the right sideline before hauling in the pass inside the 5 and taking it in for the score. On a third-and-5 late in the third quarter, got behind CB Mike Hughes to make a 39-yard grab to the Minnesota 2...**Vs. Detroit (Sept. 20)**: Appeared on 46 plays and caught three passes for 45 yards (11.3 arg.), highlighted by a 41-yard grab down the right sideline early in the fourth quarter with CB Jeff Okudah in coverage...**At New Orleans (Sept. 27)**: Started and played 57 snaps, posting a 5-yard reception...**Vs. Atlanta (Oct. 5)**: Started and played 61 of 63 snaps, hauling in four passes for 32 yards (11.3 arg.), with all four of the receptions jicking up first downs...**At Tampa Bay (Oct. 18)**: Started and played 62 of 75 snaps, posting a 19-yard reception in the thourd quarter.

#### **REGULAR SEASON COMPARISON: RECEIVING - SAN FRANCISCO 49ERS**

DATE OPP	W/L GP/GS	REC	YDS.	AVG.	TD	LG	TGTS	YAC
10/15/18 GB vs. SF	W S	3	103	34.3	0	60	6	52
11/24/19 GB @ SF	L P	1	7	7.0	0	7	3	2
TOTALS	1/1 2/1	4	110	27.5	0	60	9	54

#### MARQUEZ VALDES-SCANTLING'S NFL REGULAR SEASON RUSHING/RECEIVING STATISTICS

					REC	RUSHING							
DATE	TEAM	GP	GS	NO.	YDS.	AVG.	LG	TD	NO.	YDS.	AVG.	LG	TD
2018	Packers	16	10	38	581	15.3	60	2	2	29	14.5	21	0
2019	Packers	16	10	26	452	17.4	74t	2	2	9	4.5	9	0
2020	Packers	7	5	16	261	16.3	45t	1	2	13	6.5	9	0
NFL T	DTALS	39	25	80	1,294	16.2	74t	5	6	51	8.5	21	0

#### MARQUEZ VALDES-SCANTLING'S NFL POSTSEASON RUSHING/RECEIVING STATISTICS

					RUS	SHING							
DATE	TEAM	GP	GS	NO.	YDS.	AVG.	LG	TD	NO.	YDS.	AVG.	LG	TD
2019	Packers	2	0	1	8	8.0	8	0	0	0	0.0	0	0
NFL T	OTALS	2	0	1	8	8.0	8	0	0	0	0.0	0	0

#### SINGLE-GAME HIGHS: RUSHING/RECEIVING

Rush Attempts	2 vs. Arizona Cardinals, Dec 02, 2018 1 vs. Minnesota Vikings, Nov 01, 2020 3 more at 1.
Rushing Yards	29 vs. Arizona Cardinals, Dec 02, 2018 9 at Houston Texans, Oct 25, 2020 1 more at 9.
Longest Runs	21 vs. Arizona Cardinals, Dec 02, 2018 9 at Houston Texans, Oct 25, 2020 1 more at 9.
Receptions	7 at Detroit Lions, Oct 07, 2018 6 vs. Denver Broncos, Sep 22, 2019 1 more at 6.
Receiving Yards	133 vs. Oakland Raiders, Oct 20, 2019 103 vs. San Francisco 49ers, Oct 15, 2018
Longest Receptions	74t vs. Oakland Raiders, Oct 20, 2019 60 vs. San Francisco 49ers, Oct 15, 2018
Receiving TDs	1 at Minnesota Vikings, Sep 13, 2020 1 vs. Oakland Raiders, Oct 20, 2019 3 more at 1.

Kickoff	Returns
Kickoff	Return Yards
Lonaes	t Kickoff Return
	Teams Tackles
	aneous Tackles
Most TI	ls

133 vs. Oakland Raiders, Oct 20, 2019 103 vs. San Francisco 49ers, Oct 15, 2018 1 vs. Chicago Bears, Sep 09, 2018 21 vs. Chicago Bears, Sep 09, 2018 21 vs. Chicago Bears, Sep 09, 2018 2 at Washington, Sep 23, 2018 1 vs. Detroit Lions, Oct 14, 2019 1 at Minnesot Vikings, Sep 13, 2020 1 vs. Oakland Raiders, Oct 20, 2019 ...3 more at 1.

### 100-YARD RECEIVING GAMES (3): REGULAR SEASON

DATE	TEAM	NO.	YDS.	AVG.	LG	TD
10/15/18	49ERS	3	103	34.3	60	0
11/04/18	at Patriots	3	101	33.7	51	0
10/20/19	RAIDERS	2	133	66.5	74t	1

#### 2020 GAME-BY-GAME REGULAR SEASON STATISTICS (PACKERS)

			RECEIVING						RUS	SHING				
DATE	OPPONENT	P/S	NO.	YDS.	AVG.	LG	TD	NO.	YDS.	AVG.	LG	TD	W/L	SCORE
09/13	at Vikings	Р	4	96	24.0	45t	1	0	0	0.0	0	0	W	43-34
09/20	Lions	Р	3	64	21.3	41	0	0	0	0.0	0	0	W	42-21
09/27	at Saints	S	1	5	5.0	5	0	0	0	0.0	0	0	W	37-30
10/05	Falcons	S	4	45	11.3	17	0	0	0	0.0	0	0	W	30-16
10/18	at Buccaneers	S	3	32	10.7	15	0	0	0	0.0	0	0	L	10-38
10/25	at Texans	S	0	0	0.0	0	0	1	9	9.0	9	0	W	35-20
11/01	Vikings	S	1	19	19.0	19	0	1	4	4.0	4	0	L	22-28
2020 T	OTALS	7-5	16	261	16.3	45t	1	2	13	6.5	9	0	5-2	

			l	KICKOFF RETURNS				-	P	UNT RET	URNS					
DATE	OPPONENT	P/S	RET	YDS	AVG	LG	TD	NO	FC	YDS	AVG	LG	TD	W/L	SCORE	
09/13	at Vikings	Р	0	0	0.0	0	0	0	0	0	0.0	0	0	W	43-34	
09/20	Lions	Р	0	0	0.0	0	0	0	0	0	0.0	0	0	W	42-21	
09/27	at Saints	S	0	0	0.0	0	0	0	0	0	0.0	0	0	W	37-30	
10/05	Falcons	S	0	0	0.0	0	0	0	0	0	0.0	0	0	W	30-16	
10/18	at Buccaneers	S	0	0	0.0	0	0	0	0	0	0.0	0	0	L	10-38	
10/25	at Texans	S	0	0	0.0	0	0	0	0	0	0.0	0	0	W	35-20	
11/01	Vikings	S	0	0	0.0	0	0	0	0	0	0.0	0	0	L	22-28	
2020 T	OTALS	7-5	0	0	0.0	0	0	0	0	0	0.0	0	0	5-2		



C

Ht: 6-6 | Wt: 315 | Born: October 21, 1989 | NFL Games Played/Started: 109/90 | Acquired: FA-20

### AT A GLANCE ...

- » Was signed by the Green Bay Packers as a free agent on March 17, 2020.
- » Appeared in 102 games with 87 starts during his first seven years in the NFL, playing for the Baltimore Ravens for four seasons (2013-16) and the Detroit Lions for three seasons (2017-19).
- » Started all 40 games he appeared in at right tackle for the Lions over the last three seasons.
- » During his three seasons (2014-16) as a starter with the Ravens, helped Baltimore rank No. 3 in the league over that span in sacks allowed (76).
- » Entered the league as a fifth-round pick (No. 168 overall) with the Ravens in 2013.
- A native of West Allis, Wis., he appeared in 51 games with 37 starts at the University of Wisconsin, where he earned first-team All-Big Ten recognition and second-team All-America honors as a senior in 2012.
- In his three seasons as a starter for the Badgers (2010-12), was a part of offenses that ranked in the top 15 in the nation in rushing all three years and in the top 10 in scoring in two of three seasons (2010-11).

2020 SEASON: Has appeared in all seven games with three starts at RT...At Minnesota (Sept. 13): Played the final 46 snaps of the game at RT, taking over for Elgton Jenkins in the second quarter after Jenkins moved back to LG in place of an injured Lucas Patrick (shoulder). Helped the Packers register their first zero-

sack game against the Vikings since Oct. 24, 2010, and their first game in franchise history with 40-plus points, 500-plus yards, 30-plus first downs and no turnovers. Blocked for OB Aaron Rodgers as he connected on 32 of 44 passes for 364 yards and four TDs with no INTs for a 127.5 rating...Vs. Detroit (Sept. 20): Made his first start in a Green Bay uniform, opening at RT and appearing on all 73 snaps. Helped clear holes for RB Aaron Jones career-high 168 rushing yards and two TDs on 18 carries (9.3 avg.) as Jones finished with a career-best 236 yards from scrimmage, the third most in a game in franchise history. Part of an offense that racked up 259 yards rushing on 35 attempts (7.4 avg.), the top yardage total by Green Bay since Dec. 28, 2003, vs. Denver (262 yards on 34 carries). Also was part of a line that allowed just one sack of Rodgers on the afternoon...At New Vrleans (Sept. 27): Appeared on five plays on special teams... Vs. Atlanta (Oct. 5): Played seven snaps on offense as an extra lineman and appeared on five plays on special teams... Ms and played the final 23 maps 50 ft agem...Af Houston (Oct. 25): Started at RT with Billy Turner moving to LT in place of an injured Bakhtiari (chest). Was part of a line that did not allow sack as Rodgers connected on 23 of 34 passes for 283 yards and four TDs with no INTs (132.4 rating)... Vs. Minnesota (Nov. 1): Started at RT for the second straigfing tame and appeared on all 75 snaps. Part of a line that allowed just one sack as Rodgers completed 27 of 41 passes for 291 yards and three TDs with no INTs (132.4 rating)... Vs. Minnesota (Nov. 1): Snaps. Part of a line that allowed just one sack as Rodgers completed 27 of 41 passes for 291 yards and three TDs with no INTs (110.9 rating).

#### **RICK WAGNER'S NFL REGULAR SEASON STATISTICS** DATE TFAM GP 2013 16 2 Ravens 2014 15 15 Ravens 2015 16 16 Ravens

2010	navens	15	14
2017	Lions	13	13
2018	Lions	15	15
2019	Lions	12	12
2020	Packers	7	3
NFL TO	DTALS	109	90



Ht: 6-0 | Wt: 213 | Born: April 3, 1995 | NFL Games Played/Started: 53/20 | Acquired: D4b-17

### AT A GLANCE ...

- » Is the only player in team history to register 400-plus rushing yards and 200-plus receiving yards in each of his first three seasons in the NFL (2017-19).
- » Was tied for No. 2 in the NFL among running backs with five receiving TDs last season, tied for the second most in team history in a season among RBs behind only Johnny (Blood) McNally (10 in 1931).
- » Posted a TD reception in four consecutive games in 2019 (Weeks 6-9), tying Ahman Green for the longest single-season streak by a Green Bay RB in team history.
- » Rushed for a team-high 556 yards in 2017, the fourth most by a Green Bay rookie in team history, and four TDs on 153 carries (3.6 avg.).
- » After moving into the starting lineup in Week 11 as a rookie, posted 672 yards from scrimmage over that span (No. 11 in the NFL) and 455 rushing yards (No. 10), Registered 100-plus yards from scrimmage in four of the final six games.
- » Finished his career at Brigham Young as the school's all-time leader in rushing yards (3,901), rushing attempts (726) and 100yard rushing games (16).

2020 SEASON: Has played in all seven games with three starts and has rushed for 294 yards and a TD on 68 carries (4.3 avg.) with 23 receptions for 183 yards (8.0 avg.)...Has posted two tackles on special teams...At Minnesota (Sept. 13): Rushed for 21 yards on seven carries (3.0 avg.) and added four receptions for 21 yards (5.3 avg.). Caught a swing pass from OB Aaron Rodgers early in the first quarter, making LB Eric Wilson miss in

the flat before taking it for a 15-yard gain...Vs. Detroit (Sept. 20): Posted 63 rushing yards on just eight carries (7.9 avg.), the most rushing yards by a Green Bay RB on eight or fewer carries since DeShawn Wynn (7-106, vs. Detroit in 2008). Had a season-long 18-yard run early in the third quarter...At New Orleans (Sept. 27): Rushed for 14 yards on six carries (2.3 avg.) and had a 3-yard reception...Vs. Atlanta (Oct. 5): Started as the Packers opened up with two RBs and led the team with a career-high eight receptions for a career-best 95 yards (11.9 avg.). Registered 77 receiving yards in the first half alone, the most in a half by a Green Bay RB since Eddie Lacy posted 85 yards at New Orleans on Oct. 26, 2014. Became the first Packers RB to post eight-plus catches and 95-plus receiving yards in a game since Dorsey Levens (10-99) vs. Detroit on Nov. 21, 1999. Had a season-long 29-yard grab down the right sideline midway through the first quarter...At Tampa Bay (Oct. 18): Led the team with 34 rushing yards on four carries (A.1 avg.). Added four receptions for 37 yards (9.3 avg.) for a season-high 114 yards from scrimmage. Scored his first D of the season on a 1-yard run up the middle with 3:40 remaining to extend Green Bay's rushing on 16 attempts (4.7 avg.) as he posted 75-plus rushing yards in back-or the first thread for the second straight week with o-back games for the first the first place of a straight or the first rushing yards on 40 remaining the team with 75 yards rushing on 16 attempts (4.7 avg.) as he posted 75-plus rushing yards in back-ords.

#### **REGULAR SEASON COMPARISON: RECEIVING - SAN FRANCISCO 49ERS**

DATE OPP	W/L GP/GS	REC	YDS.	AVG.	TD	LG	TGTS	YAC
10/15/18 GB vs. SF	W P	1	10	10.0	0	10	3	16
11/24/19 GB @ SF	L P	7	35	5.0	0	15	8	46
TOTALS	1/1 2/0	8	45	5.6	0	15	11	62

#### **POSTSEASON COMPARISON: RECEIVING - SAN FRANCISCO 49ERS**

		-	-		-			
DATE OPP	W/L GP/GS	REC	YDS.	AVG.	TD	LG	TGTS	YAC
1/19/20 GB @ SF	LP	2	1	0.5	0	2	3	5
TOTALS	0/1 1/0	2	1	0.5	0	2	3	5

#### JAMAAL WILLIAMS' NFL REGULAR SEASON RUSHING/RECEIVING STATISTICS

					RECEIVING								
DATE	TEAM	GP	GS	NO.	YDS.	AVG.	LG	TD	NO.	YDS.	AVG.	LG	TD
2017	Packers	16	7	153	556	3.6	25	4	25	262	10.5	54t	2
2018	Packers	16	8	121	464	3.8	20	3	27	210	7.8	26	0
2019	Packers	14	2	107	460	4.3	45	1	39	253	6.5	17	5
2020	Packers	7	3	68	294	4.3	25	1	23	183	8.0	29	0
NFL T	DTALS	53	20	449	1,774	4.0	45	9	114	908	8.0	54t	7

#### JAMAAL WILLIAMS' NFL POSTSEASON RUSHING/RECEIVING STATISTICS

				RECEIVING											
DATE	TEAM	GP	GP GS NO. YDS. AVG. LG TD NO							YDS.	AVG.	LG	TD		
2019	Packers 2 0 4		9	2.3	4	0	3	10	3.3	9	0				
NFL T	OTALS	2	0	4	9	2.3	4	0	3	10	3.3	9	0		

### SINGLE-GAME HIGHS: RUSHING/RECEIVING

Rush Attempts	22 at Detroit Lions, Dec 31, 2017	All-purpose yards	156 at New York Jets, Dec 23, 2018
	21 vs. Tampa Bay Buccaneers, Dec 03, 2017 1 more at 21.	Kickoff Returns	145 vs. Detroit Lions, Oct 14, 2019 3 vs. Arizona Cardinals, Dec 02, 2018
Rushing Yards	113 vs. Tampa Bay Buccaneers, Dec 03, 2017		1 vs. Detroit Lions, Oct 14, 2019
	104 vs. Detroit Lions, Oct 14, 2019		1 more at 1.
Longest Runs	45 vs. Detroit Lions, Oct 14, 2019	Kickoff Return Yards	72 vs. Arizona Cardinals, Dec 02, 2018
	25 at Tampa Bay Buccaneers, Oct 18, 2020		23 at Minnesota Vikings, Nov 25, 2018
	1 more at 25.	Longest Kickoff Return	30 vs. Arizona Cardinals, Dec 02, 2018
Rushing TDs	1 at Houston Texans, Oct 25, 2020		23 at Minnesota Vikings, Nov 25, 2018
	1 at Kansas City Chiefs, Oct 27, 2019	Special Teams Tackles	2 at Tampa Bay Buccaneers, Oct 18, 2020
	7 more at 1.		1 vs. Chicago Bears, Dec 15, 2019
Receptions	8 vs. Atlanta Falcons, Oct 05, 2020		6 more at 1.
	7 at San Francisco 49ers, Nov 24, 2019	Miscellaneous Tackles	1 at Carolina Panthers, Dec 17, 2017
	1 more at 7.	Most TDs	2 at Kansas City Chiefs, Oct 27, 2019
Receiving Yards	95 vs. Atlanta Falcons, Oct 05, 2020		2 at Cleveland Browns, Dec 10, 2017
	69 at Cleveland Browns, Dec 10, 2017		1 more at 2.
	1 more at 69.		
Longest Receptions	54t at Pittsburgh Steelers, Nov 26, 2017		
	30t at Cleveland Browns, Dec 10, 2017		
Receiving TDs	1 at Los Angeles Chargers, Nov 03, 2019		
	1 at Kansas City Chiefs, Oct 27, 2019		
	5 more at 1.		

### 100-YARD RUSHING GAMES (2): REGULAR SEASON

DATE	TEAM	ATT.	YDS.	AVG.	LG	TD
12/03/17	BUCCANEERS	21	113	5.4	25	1
10/14/19	LIONS	14	104	7.4	45	0

### 2020 GAME-BY-GAME REGULAR SEASON STATISTICS (PACKERS)

				RU	SHING				REC	EIVING				
DATE	OPPONENT	P/S	NO.	YDS.	AVG.	LG	TD	NO.	YDS.	AVG.	LG	TD	W/L	SCORE
09/13	at Vikings	Р	7	21	3.0	5	0	4	21	5.3	15	0	W	43-34
09/20	Lions	Р	8	63	7.9	18	0	0	0	0.0	0	0	W	42-21
09/27	at Saints	Р	6	14	2.3	6	0	1	3	3.0	3	0	W	37-30
10/05	Falcons	S	8	10	1.3	5	0	8	95	11.9	29	0	W	30-16
10/18	at Buccaneers	Ρ	4	34	8.5	25	0	0	0	0.0	0	0	L	10-38
10/25	at Texans	S	19	77	4.1	13	1	4	37	9.3	17	0	W	35-20
11/01	Vikings	S	16	75	4.7	10	0	6	27	4.5	7	0	L	22-28
2020 TOTALS		7-3	68	294	4.3	25	1	23	183	8.0	29	0	5-2	

			l	KICKOFF	RETURI	<b>IS</b>		-	P						
DATE	OPPONENT	P/S	RET	YDS	AVG	LG	TD	NO	FC	YDS	AVG	LG	TD	W/L	SCORE
09/13	at Vikings	Р	0	0	0.0	0	0	0	0	0	0.0	0	0	W	43-34
09/20	Lions	Р	0	0	0.0	0	0	0	0	0	0.0	0	0	W	42-21
09/27	at Saints	Р	0	0	0.0	0	0	0	0	0	0.0	0	0	W	37-30
10/05	Falcons	S	0	0	0.0	0	0	0	0	0	0.0	0	0	W	30-16
10/18	at Buccaneers	Р	0	0	0.0	0	0	0	0	0	0.0	0	0	L	10-38
10/25	at Texans	S	0	0	0.0	0	0	0	0	0	0.0	0	0	W	35-20
11/01	Vikings	S	0	0	0.0	0	0	0	0	0	0.0	0	0	L	22-28
2020 T	2020 TOTALS		0	0	0.0	0	0	0	0	0	0.0	0	0	5-2	



 $(\mathbf{C})$ 

Ht: 6-4 | Wt: 305 | Born: April 15, 1989 | NFL Games Played/Started: 71/23 | Acquired: FA-20

### AT A GLANCE ...

- » Prior to joining the Packers, played in 68 regular-season games (23 starts) with the Denver Broncos (2016), Indianapolis Colts (2015) and Cleveland Browns (2012-14), recording 111 tackles (66 solo), three sacks, two interceptions, five passes defensed, two forced fumbles and five fumble recoveries.
- » Did not see regular-season game action during the 2017-19 seasons after suffering a knee injury in Denver's 2017 preseason opener and a biceps injury prior to the 2019 season.
- » Appeared in all 16 games (two starts) for Derver in 2016, finishing with 19 tackles (eight solo) and one fumble recovery.
- » Played in 12 games (three starts) for Indianapolis in 2015, registering 14 tackles (six solo) and two fumble recoveries before being placed on injured reserve.
- » Spent the first three seasons of his career and the 2015 preseason with Cleveland before being traded to Indianapolis on Sept. 11, 2015. Originally selected by the Browns in the sixth round (No. 205 overall) of the 2012 INFL Draft.
- Appeared in 53 career games (41 starts) in four seasons (2008-11) at Boise State, totaling 131 tackles, 15 1/2 sacks, four fumble recoveries and one forced fumble.

2020 SEASON: Has played in three games, recording three tackles (one solo) and a pass defensed...Was elevated from the practice squad the day before the Week 3-4 contests and then was signed to the 53-man roster on Oct. 24...Originally signed to the Packers practice squad on Sept. 16...At New Orleans (Sept. 27): Saw his first regular-season action since Jan. 1, 2017, appearing on six defensive snaps and recording one pass defensed when he tipped a pass from OB Drew Brees late in the second quarter...Vs. Atlanta (Oct. 5): Played 11 snaps on defense and one snap on special teams, making one assisted tackle on defense...At Houston (Oct. 25): Made two tackles (one solo) while appearing on six defensive plays. Also appeared on eight plays on special teams...Vs. Minnesota (Nov. 1): Inactive (healthy scratch).

### BILLY WINN'S NFL REGULAR SEASON DEFENSIVE STATISTICS

_			_				_		_							_					_	_				
				TACKLES II						IN	INTERCEPTIONS			-	O. FUMB			ST					MI	SC .		
DATE	TEAM	GP	GS	TK	S	Α	TFL	YDS	SK	YDS	QBH	NO	YDS	LG	TD	PD	FF	FR	YDS	TK	S	A	FF	FR	S	Α
2012	Browns	16	10	26	19	7	5	0	1.0	6.0	5	1	0	0	0	3	0	2	35	0	0	0	0	0	0	0
2013	Browns	11	3	21	18	3	6	21	2.0	13.0	4	0	0	0	0	0	1	0	0	0	0	0	0	0	0	0
2014	Browns	13	5	31	17	14	4	12	0.0	0.0	2	1	0	0	0	2	1	0	0	0	0	0	0	0	0	0
2015	Colts	12	3	14	6	8	1	1	0.0	0.0	1	0	0	0	0	0	0	2	2	0	0	0	0	0	0	0
2016	Broncos	16	2	19	8	11	1	4	0.0	0.0	0	0	0	0	0	0	0	1	4	0	0	0	0	0	0	0
2020	Packers	3	0	3	1	2	0	0	0.0	0.0	0	0	0	0	0	1	0	0	0	0	0	0	0	0	0	0
NFL TOTALS 71 23		114	69	45	17	38	3.0	19.0	12	2	0	0	0	6	2	5	41	0	0	0	0	0	0	0		

### SINGLE-GAME HIGHS: DEFENSIVE

Total Tackles	5 vs. New Orleans Saints, Oct 25, 2015 5 at Buffalo Bills, Nov 30, 2014 2 more at 5.
Sacks	1.0 at Pittsburgh Steelers, Dec 29, 2013 1.0 at Minnesota Vikings, Sep 22, 2013 1.1 more at 1.0.
Passes Defensed	2 vs. Buffalo Bills, Sep 23, 2012 1 at New Orleans Saints, Sep 27, 2020 3 more at 1.
Forced Fumbles	1 vs. Cincinnati Bengals, Dec 14, 2014 1 vs. Chicago Bears, Dec 15, 2013

Fumble Recoveries	1
	1
Tackles For Loss	2

Intercentions

1 at Tampa Bay Buccaneers, Oct 02, 2016 1 at Pittsburgh Steelers, Dec 06, 2015 ...3 more at 1. 2 at Baltimore Ravens, Dec 28, 2014 2 at Baltimore Ravens, Sep 27, 2012 1 at Carolina Panthers, Dec 21, 2014 1 w. Ditchburgh Steelers, May 25, 2012

1 vs. Pittsburgh Steelers, Nov 25, 2012

			TACKLES							INTE	RCE	PTI	ON:	S	0.	FUM	B		S	ST MISC					
DATE O	PPONENT	P/S	TK	S A	SK	YDS 1	FL Y	DS QB	Н	NO Y	DS I	LG	rd f	PD	FF I	FR Y	DS	ΤK	S A	FF	FR	S	Α	W/L	SCORE
09/13 at	Vikings									NOT	ON	RO	STE	R										W	43-34
09/20 Li	ons			PRACTICE SQUAD										W	42-21										
09/27 at	Saints	Р	0	0 0	0.0	0.0	0	0	0	0	0	0	0	1	0	0	0	0	0 0	0	0	0	0	W	37-30
10/05 Fa	lcons	Р	1	01	0.0	0.0	0	0	0	0	0	0	0	0	0	0	0	0	0 0	0	0	0	0	W	30-16
10/18 at	Buccaneers									PRA	CTIC	CE S	QU	٩D										L	10-38
10/25 at	Texans	Р	2	11	0.0	0.0	0	0	0	0	0	0	0	0	0	0	0	0	0 0	0	0	0	0	W	35-20
11/01 Vi	kings			ON INACTIVE LIST										L	22-28										
2020 TOT	2020 TOTALS 3-0				0.0	0.0	0	0	0	0	0	0	0	1	0	0	0	0	0 0	0	0	0	0	5-2	