

WEEKLY MEDIA INFORMATION PACKET

GREEN BAY PACKERS AT DETROIT LIONS
3:25 PM CT | SUNDAY, DECEMBER 13, 2020 | FORD FIELD



Packers Communications • Lambeau Field Atrium • 1265 Lombardi Avenue • Green Bay, WI 54304 920/569-7500 • 920/569-7201 fax

Jason Wahlers, Sarah Quick, Tom Fanning, Nathan LoCascio

VOL. XXII; NO. 16



GREEN BAY (9-3)

DETROIT (5-7) Sunday, Dec. 13, 3:25 p.m. CST Ford Field

REGULAR-SEASON WEEK 14

- ▶ Green Bay and New Orleans (10-2, 10-2) are the only teams in the NFL to win at least nine of their first 12 games in both 2019 and 2020.
- The Packers have won 14 of their last 17 regular-season games.

PACKERS HEAD OVER TO TAKE ON THE LIONS

The Packers go back on the road after two straight home games to face the Detroit Lions, Green Bay's first road division game since Week 1.

- ▶ The Packers lead the regular-season series, 101-72-7 .581), and have won both postseason contests the two clubs have played.
- This marks the fifth time in the last six years that Green Bay will visit Ford Field in December/January.
- Green Bay's 101 regular-season wins over the Lions are the most it has against any team.
- ▶ The Packers swept the season series in 2019 for the ninth time in the last 16 years.
- Green Bay has a 30-11 overall mark against Detroit since 2000, a .732 winning percentage that is tied for No. 1 among NFL clubs (Minnesota) with 10-plus meetings against the Lions.

AGAINST THE LIONS

- ▶ In the 42-21 Week 2 victory over Detroit, RB Aaron Jones rushed for a career-best 168 yards and two TDs on 18 carries (9.3 avg.) and hauled in four receptions for 68 yards (17.0 avg.) and a TD. Jones became the first player in team history (per Elias) to post 150-plus rushing yards, two-plus rushing TDs, 65-plus receiving yards and a receiving TD in a game.
- ▶ Jones' career-high 236 vards from scrimmage in Week 2 were the third most in a game in team history behind only Billy Howton (257 on Oct. 21, 1956) and Don Hutson (237 on Nov. 21, 1943).
- ▶ Jones has recorded 100-plus rushing yards in two of the last three games versus the Lions.
- QB Aaron Rodgers has started 21 games against Detroit and has helped guide the Packers to a 16-5 record in those contests
- ► Rodgers has thrown 43 TDs compared to just eight INTs against Detroit (104.8 passer rating).
- Rodgers has posted a 100-plus passer rating in 13 games against the Lions in his career.
- ▶ WR Davante Adams has six receiving TDs in the last seven games played against the Lions. Adams' six TD receptions versus Detroit since 2015 are the second most in the NFL (Vikings TE Kyle Rudolph, eight).

STACKING WINS

- With a win on Sunday, Green Bay became the first team in NFL history to reach 800 wins (including playoffs).
- It is the second straight season that the Packers have gotten off to a 9-3 start, just the third time since the merger that Green Bay has won at least nine of its first 12 games in back-to-back seasons (1996-97, 2001-02).

WITH THE CALL

FOX will broadcast the game to a portion of the country. Play-by-play man Adam Amin joins analyst Mark Schlereth with Lindsay Czarniak reporting from the sidelines.



- Milwaukee's WTMJ (620 AM), airing Green Bay games since November 1929, heads up the Packers Radio Network that is made up of 50 stations in four states. Wayne Larrivee (play-by-play), two-time Packers Pro Bowler Larry McCarren (analyst) and three-time Packers Pro Bowler and two-time All-Pro John Kuhn (sideline) will call the action. McCarren first joined the team's broadcasts in 1995 and enters his 25th season calling Packers games. After originally being paired together in 1999, McCarren and Larrivee enter their 22nd season of broadcasts together. They surpassed Jim Irwin and Max McGee for the most regular-season and postseason games broadcast for the Packers with 313 at the 2018 season opener against Chicago.
- The broadcast is also available on Sirius Satellite Radio (WTMJ feed), WTMJ.com via desktop computer and on numerous devices through NFL Game Pass.
- DIRECTV subscribers can watch the game on Channel 710.

REGULAR SEASON

Date	Opponent	Time (CT)	TV/Att.
Sun., Sept. 13	at Minnesota Vikings	W, 43-34	0
Sun., Sept. 20	DETROIT LIONS	W, 42-21	0
Sun., Sept. 27	at New Orleans Saints	W, 37-30	748
Mon., Oct. 5	ATLANTA FALCONS	W, 30-16	0
Sun., Oct. 11	BYE		
Sun., Oct. 18	at Tampa Bay Buccaneers	L, 10-38	15,540
Sun., Oct. 25	at Houston Texans	W, 35-20	12,618
Sun., Nov. 1	MINNESOTA VIKINGS	L, 22-28	0
Thu., Nov. 5	at San Francisco 49ers	W, 34-17	0
Sun., Nov. 15	JACKSONVILLE JAGUARS	W, 24-20	0
Sun., Nov. 22	at Indianapolis Colts	L, 31-34 (OT)	12,495
Sun., Nov. 29	CHICAGO BEARS	W, 41-25	0
Sun., Dec. 6	PHILADELPHIA EAGLES	W, 30-16	0
Sun., Dec. 13	at Detroit Lions	3:25 p.m.	FOX
Sat., Dec. 19	CAROLINA PANTHERS	7:15 p.m.	NFLN
Sun., Dec. 27	TENNESSEE TITANS	*7:15 p.m.	NBC
Sun., Jan. 3	at Chicago Bears	*12 p.m.	FOX

-Start time and broadcast may shift due to NFL flexible scheduling

NFL POSTSEASON DATES

Jan. 9-10	AFC and NFC Wild Card Playoffs
Jan. 16-17	AFC and NFC Divisional Playoffs
Jan. 24	AFC and NFC Championship Games
Feb. 7	Super Bowl LV, Raymond James Stadium, Tampa Bay



THE DOPE SHEET

HEAD COACH MATT LAFLEUR

LAFLEUR LEADS THE PACK

Green Bay Packers Head Coach **Matt LaFleur** (la-flew-er) is in his second season and building off the success he quided the team to in Year 1.

- A win over Philadelphia in Week 13 was the 22nd for LaFleur (22-6), the most regular-season wins by a Packer head coach in his first two seasons (Mike Sherman and Mike McCarthy, 21 each).
- ▶ Dating back to 2019, the Packers have the third-best regular-season record in the NFL:

4. Baltimore 20-7 (.741) 5. Pittsburgh 19-8 (.704)	Team 1t. Kansas City 1t. New Orleans 3. Green Bay 4. Baltimore 5. Pittsburgh	Regular-Season Record (Since 2019) 23-5 (.821) 23-5 (.821) 22-6 (.786) 20-7 (.741) 19-8 (.704)
---	--	--

► LaFleur led Green Bay to a 20-5 record in his first 25 regular-season games, which **tied for No. 4 in NFL history** for the most wins by a head coach in his first 25 regular-season games (Elias Sports Bureau):

	Vins in First 25
1. George Seifert, 1989-90	23
2t. Paul Brown, 1946-47	22
2t. Guy Chamberlin, 1922-	
4t. Matt LaFleur. 2019-	
4t. Seven others	20

- ▶ Dating back to 2019 (including playoffs), LaFleur has led the Packers to a 12-3 record in games decided by single digits, an .800 winning percentage that ranks No. 1 in the NFL over that span (Sportradar).
- ► LaFleur became the first Packer head coach to start both of his first two seasons 3-0.
- ► LaFleur joined Phil Bengston (1968-69) as the only head coaches in franchise history to win the season opener in their first two seasons.
- ► LaFleur led the biggest one-year win improvement in franchise history last season:

<u>Seasons</u>	Win Improvement
1. 2018 (6) to 2019 (13) +7
2t. 1928 (6) to 1929 (12)	+6
2t. 1958 (1) to 1959 (7)	+6
2t. 1971 (4) to 1972 (10)	+6
2t. 1988 (4) to 1989 (10)	+6

► LaFleur (13-3) finished with the most NFL wins by a Packer head coach in their first season:

Head Coach, 1st Season	Regular-Season Record
1. Matt LaFleur, 2019	13-3
2t. Mike Holmgren, 1992	9-7
2t. Mike Sherman, 2000	9-7
4t. Forrest Gregg, 1984	8-8
4t. Mike McCarthy, 2006	8-8
4t. Ray Rhodes, 1999	8-8
7. Vince Lombardi, 1959	7-5

► LaFleur led Green Bay to seven home wins, the most by a Packers head coach in his first season:

Head Coach,	First Season	Home Record
1. Matt LaFle	ur, 2019	7-1
2t. Mike Holmg	ren, 1992	6-2
2t. Mike Sherm	an, 2000	6-2

- ▶ LaFleur joined Jim Caldwell and Steve Mariucci as the only head coaches with 13-plus wins to go undefeated in their division in their first season.
- ► LaFleur **tied for the third-most wins** by an NFL head coach in their first season:

Re	gular-Season
Head Coach, First Season	Record
1t. Jim Caldwell, IND, 2009	14-2
1t. George Seifert, SF, 1989	14-2
3t. Matt LaFleur, GB, 2019	13-3
3t. Jim Harbaugh, SF, 2011	13-3
3t. Steve Mariucci, SF, 1997	13-3

- ► LaFleur became the first coach in franchise history to lead his team to a division title in his first season.
- ► LaFleur guided Green Bay to a 6-0 record in the NFC North. Dating back to 1967, it was just the second time (6-0 in 2011) that Green Bay had gone undefeated in division games.
- ▶ Dating back to 2002 when the NFC North was formed, the Packers are the only team to go undefeated in the division in a single regular season (2019, 2011).
- ▶ While LaFleur was the first Packer head coach to lead his team to the postseason in his first year, he was the fourth consecutive head coach to win his first postseason game. The other three head coaches to win their first playoff game led Green Bay to the postseason in their second seasons (McCarthy, Sherman and Mike Holmgren).
- Dating back to 1970, LaFleur joined McCarthy as the only head coaches in franchise history to lead their teams to the NFC Championship Game in their first appearance in the postseason.
- ► LaFleur became the first head coach to reach a conference championship in his first season since Jim Harbaugh led San Francisco to the NFC Championship Game in 2011.
- ► LaFleur is the first head coach in franchise history to win seven of his first eight NFL games and the first to win his first three road NFL contests.
- ► LaFleur is the 19th NFL head coach and the first since Jim Harbaugh in 2011 to win at least seven of his first eight games (Elias Sports Bureau).
- ▶ He joined Vince Lombardi (3-0) as the only head coaches in franchise history to win their first three NFL games.
- ▶ It was the first time since 2015 and just the third time (2011) in the last 12 seasons that Green Bay has started 3-0.
- According to the Elias Sports
 Bureau, LaFleur joined John
 Harbaugh (2008) and Don
 Coryell (1973) as the only
 head coaches since the
 merger (1970) to win each
 of their first two games, both
 against divisional opponents.



HE DOPE SHE

HISTORY FOR RODGERS IN 2020

QB Aaron Rodgers became the seventh quarterback in NFL history to throw 400 TD passes, the fastest to reach that mark in league history by doing so on his 6,462nd attempt (Peyton Manning,

▶ Rodgers also became the fastest to reach 400 TDs in terms of games, doing so in his 193rd career game

Drew Brees, 205)

▶ Rodgers also set the mark for the fewest INTs at the time of his 400th career TD pass at 88, besting the previous

mark held by Tom Brady (143).

Rodgers is the first QB in NFL history with 50,000plus passing yards, 400-plus passing TDs and 3,000-

plus rushing yards.

Rodgers became the first QB in NFL history to have five seasons with 35-plus TD passes (2011-12, 2014, 2016, 2020)

Rodgers' 36 TD passes are the **second most in team history** through 12 games behind only his 37 TD passes in 2011.

▶ Rodgers has nine games this season with three-plus TD passes, the second most in a season in franchise annals behind his 10 in 2011

Rodgers (36/4) has posted 35-plus TD passes and five or fewer INTs in the first 12 games for the second time in his career (37/5 in 2011). Brady is the only other QB to ever accomplish that feat (41/5 in 2007)

► Rodgers became the 11th player in NFL history to hit the 50,000-yard passing mark, doing so on his 6,436th career attempt (39-yard TD to Robert Tonyan), the second fastest to 50,000 passing yards in NFL history behind only Ben Roethlisberger (6,361

► Rodgers joined John Elway as the only QBs in NFL history with 50,000-plus passing yards and 3,000-plus

rushing yards.

► Rodgers has thrown three TD passes in the first half five times this season, tying Manning's mark (2004) for the most games in a season (Elias Sports Bureau)

Rodgers now has seven seasons with 30-plus TD passes, tied for the fourth most in NFL history.

- Rodgers has thrown for four-plus TDs in five games this season (No. 1 in the NFL in 2020), tying the most by a Packer in a single season (Rodgers in 2011 and Brett Favre in 1996) and the fifth most by an NFL player over that span (Manning, nine in 2013; Patrick Mahomes, seven in 2018; Manning six in 2004; Dan Marino, six in
- Rodgers' 5-yard TD run against the Jaguars was his 29th career rushing TD, which matched Tobin Rote's franchise mark among quarterbacks.

HISTORY FOR ADAMS IN 2020

WR Davante Adams has posted a receiving TD in seven straight games, tying the franchise record held by Don Hutson (1941-42, 1943-44). Adams also tied Hutson, Paul Hornung (1960) and Ahman Green (2003) for the most consecutive games with a TD (seven) in team annals.

Adams is on a streak of seven straight games with sixplus catches and a receiving TD, tying WR Terrell Owens (2007) for the longest streak in league history.

- Adams is the first NFL player to have 80-plus receptions (84), 1,000-plus receiving yards (1,029) and 12-plus receiving TDs (13) in his first 10 games of a
- ► Adams became the fifth player in team history with 500plus catches, and reached that mark in his 95th career game, topping WR Sterling Sharpe's franchise mark (96 games) for the fastest to 500 career receptions.

Adams' became the second Packer (Sharpe) and the 17th player in NFL history to register 500-plus receptions/50plus TD catches in his first seven seasons.

► Adams has four games with at least 10 receptions, 100 receiving yards and a touchdown catch this season, tied with Odell Beckham Jr. (four games in 2014) and Torry Holt (four in 2003) for the second-most such games in a single season in NFL history. Only Michael Thomas (six games in 2019) has more.

Adams has three games this season with 10-plus receptions and two-plus receiving TDs, the most by a Packer in a season (Hutson, two in 1942). It is the most in a season by an NFL player since Vikings WR Cris Carter (four in 1995).

► Adams has six career games with 10-plus receptions/ two-plus TDs, the most in team history ahead of

Hutson (three)

MORE INDIVIDUAL HISTORY IN 2020

TE Marcedes Lewis became just the seventh TE in NFL history to play in 200-plus games and register 400-plus receptions (Tony Gonzalez, Antonio Gates, Jason Witten, Shannon Sharpe, Jackie Smith, Ben Watson)

▶ Dating back to 1970, G Elgton Jenkins is the first Packer to start games at guard, center and tackle in the

same season (Elias Sports Bureau).

► RB Aaron Jones is the first player in franchise history to have two TD runs of 75-plus yards in a season (career-long 77-yard TD vs. Philadelphia in Week 13 and a 75-yard TD vs. Detroit in Week 2).

TE Robert Tonvan is the first TE in team history to have a TD catch of 25-plus yards in three straight games (Weeks 11-13). He is the first NFL tight end to do so since Bengals TE Rodney Holman (three straight in 1986-87). Tonyan is only the third Packer (Greg Jennings, 2008; James Lofton, 1984) to post a TD catch of 25-plus yards in three consecutive games since the 1970 merger.

Tonyan has eight TD catches on the season, tied for the fifth most in a season by a tight end in team history. His eight TD catches are the most by a Green Bay TE through 12 games since Paul Coffman had eight

in 1984.

► LB Za'Darius Smith has posted the most sacks by a player in his first two seasons with the Packers (24.0) as he moved past Clay Matthews (23.5 in 2009-10). Smith is also the first Packer with a doubledigit sack total in back-to-back seasons since Matthews (2009-10).

For the first time in franchise history, Green Bay has had three different players (Jones in Week 2, Adams in Week 8, Tonyan in Week 4) register three TDs in a game in the

same season.

WR Marquez Valdes-Scantling registered a reception of 45-plus yards in three straight games (Weeks 9-11), tying Max McGee (1958-59) and Lofton (1984) for third-longest streak by a Packer since 1950 (Elias Sports Bureau).

Valdes-Scantling has 14 catches of 40-plus yards in his career, marking the second-most 40-yard receptions by a Packer in their first three seasons (WR Greg Jennings, 17) over the last 40 seasons (Elias).

SOME TEAM HISTORY THIS SEASON

The Packers have set some all-time marks with their performance so far this season.

Green Bay's 379 points this season are the third most through 12 games in team history (420 in 2011, 380 in 2014)

▶ The Packers have nine games this season with 30-plus points, tied for the second most in a season (11 in 2011).

The Packers scored four first-half touchdowns in Weeks 12-13, just the third time Green Bay has scored four first-half TDs in back-to-back weeks in franchise history (Nov. 12-Nov. 19, 1961; Nov. 9-Nov. 16, 2014).

Dating back to 1940, Green Bay is tied for the fifthmost 40-plus point games it has recorded in a single season (three). In 2011, the Packers registered the most

with six (stathead.com).

THE DOPE SHEET

DIVISION DOMINANCE

- ▶ Green Bay started off the 2020 season with continued success in the NFC North, winning three of its first four games against division foes, including the franchise's 100th all-time win against the Bears (including playoffs) in Week 12.
- ► The Packers scored 43 points at Minnesota in Week 1 and 42 points versus Detroit in Week 2 this season. It was only the third time Green Bay has scored 40-plus points in back-to-back divisional games (1984, 2014).
- Green Bay leads the NFL this season in points per game (37.0) in division games.
- ▶ Green Bay has posted 40-plus points three times this season against an NFC North foe (41 vs. Chicago in Week 12). It is the first time in team history that the Packers have posted three 40-point games in a season against divisional opponents since the league went to a divisional format in 1967.
- ➤ So far this season, Green Bay has scored the sixth-most, tied for the seventh-most and the ninth-most points in a division game dating back to 2002:

Point Scored In A		
	h Game (Since 2002)	
1. 2014 vs. Chicago	55	
2. 2008 at Detroit	48	
3t. 2011 vs. Detroit	45	
3t. 2011 vs. Minnesota	45	
5. 2013 at Minnesota	44	
6. 2020 at Minnesota	43	
7t. 2020 vs. Detroit	42	
7t. 2014 vs. Minnesota	42	
9. 2020 vs. Chicago	41	

Green Bay's eight-game divisional winning streak ended in Week 8 this year, but it tied the second longest for the franchise since the league went to a divisional format in 1967:

Seasons 1. 2010-12 2t. 2019-20 2t. 1996-97 2t. 2001-02 5. 1997-98	Divisional Winning Streak 12 8 8 8 8 7
--	--

 QB Aaron Rodgers ranks in the top five in the league in both passing TDs and passer rating (min. 50 pass att.) in division games this season (Sportradar):

Player Divi	sing TDs Against sion Opp. (2020)
1. Aaron Rodgers, GE	3 13
2. Ryan Tannehill, TEN	10
3. Four players	9

F	Passer Rating Against
Player	Division Opp. (2020)
1. Kirk Cousins, MIN	121.9
2. Aaron Rodgers	s, GB 120.9
3. Drew Brees, NO	119.8

- ▶ Rodgers threw four-plus TD passes for the fifth time against the Bears in Week 12, the most in NFL history (Fran Tarkenton, four).
- Rodgers posted his sixth career game with a 130-plus rating against Chicago in Week 12, three more than any other NFL quarterback (John Brodie, three).

► WR Davante Adams leads the NFL this season in receiving TDs against division opponents:

3 1 131	
	Receiving TDs Against
<u>Player</u>	Division Opp. (2020)
1. Davante Ad	lams, GB 6
2t. Five players	4

▶ RB Aaron Jones registered five rushing TDs against division opponents last year, the most by a Packer since Ahman Green in 2003 (six) and tied for No. 4 in the NFL in 2019. Jones has three rushing TDs in four NFC North games this season (tied for No. 8 in the NFL) and his eight since the start of last season are tied for No. 4 in the NFL:

	Rushing TDs Against		
Player	Division	Opp. (2	(019-20)
 Derrick Henry, 	TEN	13	
Dalvin Cook, N	IIN	12	
3. Josh Jacobs, L	.V	9	
4t. Aaron Jone	s, GB	8	
4t. Todd Gurley, I	_AR/ATL	8	

- ► LB Za'Darius Smith has 6.5 sacks in his last five NFC North games. Smith is tied for No. 5 in sacks against division opponents since 2019.
- ► In 2019, the Packers clinched their 24th division title and first since 2016
- ► The Packers finished with a 6-0 division record in 2019 for just the second time (2011) since 1967. Green Bay joined Kansas City (6-0) as the only teams to be undefeated in division games during the 2019 regular season.
- ► From 2011-19, the Packers were **one of four NFL teams** (Denver, Indianapolis, Kansas City) to go undefeated in division games in two seasons.
- ▶ Matt LaFleur was the first head coach in team history to lead the Packers to a division title in his first season.
- ► It was the sixth division title Green Bay has won with Rodgers as the starting quarterback.
- ▶ LaFleur is one of four head coaches to debut in the Super Bowl era to win his first eight divisional games with a team. All coaches listed below were in their first career head-coaching positions (via the Elias Sports Bureau):

	Divisi In a Ro	onal V ow To	
Head Coach	Head-Coa	aching	Career
 Steve Mariucci, SF, 	1997-98	12	
2. Chan Gailey, DAL,	1998-99	10	
3. Raymond Berry, NE	, 1984-85	9	
4. Matt LaFleur, G	B, 2019-20	8	
5t. Jim Haslett, NO, 2	000	7	
5t. Barry Switzer, DAL	., 1994	7	

Dating back to 1995, the Packers have the secondmost division titles in the NFL:

Division Titles (Since 1995)
19*
13*
12
10
9*
9
8
8
8*
Champion

THE DOPE SHEET (Y

ON THE ROAD

Green Bay has performed well on the road over the years and this season has been no different.

- ▶ The Packers opened with two road wins and had a regular-season road winning streak of five, the team's longest since 2011 and tied for the third-longest since the NFL/AFL merger. It ended in Week 6 at Tampa Bay as Green Bay suffered its first loss of the season. The Packers responded with wins in each their next two road games by a combined score of 69-37, before falling in overtime at Indianapolis.
- ▶ Green Bay has a 4-2 record on the road this season, a .667 winning percentage that is tied for No. 6 in the NFL. Its four road wins are tied for the fourth most in the league.
- ► The Packers have scored 190 points on the road this season. With two away games to play, they are 52 points behind the most Green Bay has scored on the road in a single regular season (242 in 2009) dating back to 1940 (stathead.com).
- ► The Packers rank No. 1 in the NFL in points per game on the road in 2020:

Team	Points Per Away Game
1. Green Bay	31.7
2. Kansas City	31.3
3. Tampa Bay	31.0

Green Bay leads the league in away games with 30-plus points this season:

Road Games With
30-Plus Points
5
4
4
4

- ► The Packers rank **No. 3 in the NFL** with a touchdowndrive efficiency of 33.8% (percentage of drives that result in a TD) on the road in 2020 (Sportradar).
- ▶ QB Aaron Rodgers ranks No. 2 in the league in passer rating (113.6) and leads the the NFL in passing TDs (18) on the road this season (min. 50 pass att.).
- ► Dating back to 2019, the Packers are **tied for No. 5 in the NFL** in road winning percentage:

<u>Team</u>	Road W-L Record	Pct.
 Kansas City 	13-1	.917
2. New Orleans	12-2	.857
3t. Baltimore	11-3	.786
3t. San Francisc	0 11-3	.786
5t. Green Bay	10-4	.714
5t. Seattle	10-4	.714

- ▶ Green Bay was 6-2 (.750) on the road during the 2019 regular season, marking just the fourth time since 1978 (7-1 in 2011 / 6-2 in 2007 and 2004), when the NFL went to a 16-game schedule, that Green Bay won six-plus road games in the regular season (pro-football-reference.com).
- ► Since 2000, Green Bay is **one of only six NFL teams** to have a regular-season road record above .500:

<u>Team</u>	W-L Record	Pct.
1. New England	109-57-0	.657
2. Pittsburgh	97-67-1	.591
3. New Orleans	95-71-0	.572
4. Philadelphia	94-71-1	.569
Indianapolis	92-74-0	.554
6. Green Bay	87-79-0	.524

THE BALL

▶ Green Bay was No. 2 in the NFL in 2019 in giveaways with a franchise-record-tying 13. So far this season, the Packers rank No. 3 in the NFL in fewest giveaways:

<u>Team</u>	<u>Giveaways</u>
1t. Kansas City	8
1t. Tennessee	8
3. Green Bay	9
4. Pittsburgh	11
5t. Four teams	12

- Green Bay finished 2019 tied for No. 3 in the NFL in turnover differential (+12) and is tied for No. 9 in the league this season (+4).
- ► The Packers have won the TO margin in seven games this season, all victories. Green Bay is tied for No. 4 in the NFL in most games winning the turnover margin this season (stathead.com).

	·
	Games Winning The
<u>Team</u>	Turnover Margin
Pittsburgh	8
2t. Green Bay	7
2t. Kansas City	7
2t. Miami	7
2t. Tennessee	7

- ► The Packers won the turnover margin in nine games during the 2019 regular season (9-0 record), the first time the Packers posted a perfect record when winning the TO margin since 2012 (8-0 record).
- ► The Packers are No. 1 in the NFL with eight zeroturnover games in 2020. Dating back to 2019, Green Bay is No. 1 in the NFL in zero-turnover games with 17 (Tennessee is No. 2 with 12).
- ▶ Green Bay is one zero-turnover game away from tying the franchise record for the most in a season, which the Packers set last year (according to the Elias Sports Bureau):

	Games with
<u>Season</u>	Zero Turnovers
1. 2019	9
2t. 2020 , 2016, 2015, 2009	8

► The Packers' interception rate is near the lowest in the NFL this season:

Team	Interception Rate
1. Kansas City	0.42%
2. Green Bay	0.96%
3. New Orleans	1.03%
4. Las Vegas	1.25%
5. Tennessee	1.31%

- In 2019, QB Aaron Rodgers did not throw an interception in eight straight games (Games 7-14) and 277 attempts, the second-longest streak of his career (402 in 2018).
- Rodgers' eight straight games without an INT was the second-longest streak in team history behind his nine-game streak in 2018 and was the longest streak in the NFL last season (min. 15 pass att.); pro-football-reference.com.
- Since 1932, Rodgers ranks No. 2 in the NFL in touch-down/interception ratio, according to Sportradar (min. 1,500 att.):

Quarterback TD/IN	T Ratio (Since 1932)
 Patrick Mahomes, KC 	5.35 (107/20)
2. Aaron Rodgers, GB	4.55 (400/88)
3. Russell Wilson, SEA	3.28 (259/79)

THE DOPE SHEET

OFFENSE AMONG THE BEST

The Packers rank at the top or near the top of the league in numerous offensive categories. They are one of two teams to average 30-plus points per game this season:

Team	Points Per Game
1. Green Bay	31.6
2. Kansas City	30.8
3. Tennessee	29.9
4. Seattle	29.4
5. New Orleans	28.9

<u>Team</u>	40-Point Games
1t. Green Bay	3
1t. Tennessee	3
3t. Three teams	2

- ▶ Green Bay is the only team in the NFL to rank in the top 10 in the NFL in all six of the following categories: total yards per game (396.6, No. 2), yards per play (6.28, No. 2), passing yards per game (272.4, No. 5), passing yards per play (7.88, No. 4), rushing yards per game (124.2, T-No. 8) and rushing yards per play (4.53, No. 10).
- ► The Packers also rank at the top or near the top of the league in:

Team	Avg. Time of Possession
1. Green Bay	32:49
2. New Orleans	32:35
Pittsburgh	32:05
4. L.A. Rams	32:01
5. L.A. Chargers	31:26

<u>Team</u>	30-Point Games
1. Green Bay	9
2t. Kansas City	7
2t. Las Vegas	7
2t. Seattle	7
2t. Tennessee	7

<u>Team</u>	3rd-Down Pct.
1. Buffalo	49.28%
2. Kansas City	48.95%
3. Las Vegas	48.67%
4. Green Bay	47.89%
5. New Orleans	46.91%

- ► The Packers have given up one sack/zero sacks in 10 games this year, tied for the fifth most in a season in team annals (13 in 2004; 12 in 1971, 2003 and 2007).
- ► Green Bay ranks in the **top five** in both sacks allowed and sacks/pass attempt this season:

<u>Team</u> 1. Pittsburgh	Sacks Allowed 10
2. Green Bay	14
3. Indianapolis	15
4t. Three teams	16

<u>Team</u>	Sacks Per Pass Attempt
1. Pittsburgh	2.05%
2. Tampa Bay	3.36%
3. Green Bay	3.37%
4. Kansas City	3.39%
5. Indianapolis	3.46%

- ▶ Green Bay, Seattle and Tennessee are the only teams to have three different players (WR Davante Adams-13, RB Aaron Jones-nine, TE Robert Tonvan-eight) with eight-plus TDs this season.
- ► The Packers lead the NFL this season in 40-plus-yard plays (14) and are tied for No. 1 in the NFL with six 40-plus-yard TDs. WR Marquez Valdes-Scantling is tied for No. 2 in the NFL in 2020 with three TDs of 40-plus yards (45, 52, 78) and is tied for the league-lead with five plays of 40-plus yards. Among players with 10-plus receptions, Valdes-Scantling ranks No. 1 in the NFL in yards per catch (20.7 avg.) this season.
- ▶ Green Bay has scored 34 touchdowns on 45 red-zone drives, the third-most TDs on red-zone drives in the NFL, and its red-zone drive-TD percentage of 75.6 ranks No. 2 in the league this season.
- ► The Packers rank No. 2 in the NFL in offensive points scored on drives started in the final two minutes of the half and game (62), and are No. 1 in the league with eight passing TDs, according to Sportradar.
- ► The Packers have scored points on their first drive in a league-best nine games this season (four field goals, five TDs), leading the NFL with 46 points scored on opening drives this year (Sportradar).
- ► The Packers are one of nine NFL teams to have a positive points-per-game differential of more than a field goal, and their plus-6.7 point differential per game ranks No. 5 in the league.
- ► The Packers' average field position after kickoffs is 27.0 this season, ranking No. 5 in the NFL.

DEVELOPING DEFENSE

Green Bay's defense has developed as the season has progressed, moving up to **No. 11 in the NFL** in total yards allowed per game (339.3).

- Over the last five weeks (Weeks 9-13), the Packers rank in the top 10 in the NFL in a few defensive categories (Sportradar):
 - Sacks: 15 No. 3
 - Interceptions: six Tied for No. 4
 - Opp. Passer Rating: 79.3 No. 6
 - Takeaways: nine Tied for No. 8
 - Third-down percentage: 33.9% No. 9
 - *Def. knockdowns: 16 Tied for No. 9
 *does not include sacks
- ➤ The Packers have limited the big plays all season, ranking in the top five in the NFL in plays allowed of 20-plus yards (Sportradar):

	20-Plus-Yard
<u>Team</u> <u>P</u>	lays Allowed
1. L.A. Rams	28
2. N.Y. Giants	35
3. Baltimore	37
4t. Green Bay, three othe	rs 39

- ▶ Green Bay is tied for No. 5 in the NFL in games holding opponents to 21 points or less (six) this season (stathead.com).
- ► The Packers have given up an average of 10.5 points in the first half of games this season, ranking No. 5 in the league (Sportradar).
- ► LB Za'Darius Smith has led the way for the Packers, ranking in the top 10 in the NFL in sacks (10.5, t-No. 3), QB hits (21, t-No. 6) and tackles for a loss (11, t-No. 6).

THE DOPE SHEET (1941)

THE DOPE ON THIS WEEK'S OPPONENT:

Packers vs. Lions:

Regular season, all-time: 101-72-7 All-time. Postseason: 2-0

All-time, at Detroit: 41-45-3 (11-7 at Ford Field)
Streaks: The Packers have won five of the last seven regular-

season meetings

Last meeting, regular season: Sept. 20, 2020, Lambeau Field, Packers won, 42-21

COACHES CAPSULES

Matt LaFleur: 22-6-0, .786; (1-1 postseason); 2nd NFL season Darrell Bevell: 1-0, 1.000 (0-0 postseason); 1st NFL season

Head to Head: LaFleur 0-0 vs. Bevell

vs. Opponent: LaFleur 3-0 vs. Lions; Bevell 0-0 vs. Packers

MATT LaFLEUR...In his second season as the Packers' 15th head coach.

- In his 12th season in the NFL, having previously served as an offensive coordinator for two seasons (Los Angeles Rams, 2017; Tennessee Titans, 2018), a quarterbacks coach for six seasons (Washinoton Redskins, 2010-13: Atlanta Falcons, 2015-16), and
- an offensive assistant for two seasons (Houston Texans, 2008-09).
 In his first season leading the Packers in 2019, because the first coach in club history to lead the team to the playoffs in his debut season. Also led the largest one-year win improvement in team history (plus-seven wins).
- Became only the fifth coach in NFL history to win 13-plus regularseason games in his first season as a head coach (Jim Caldwell, George Seifert, Jim Harbaugh, Steve Mariucci).
- Guided the Titans' offense in 2018 to a No. 7 league ranking in rushing (126.4 ypg) as Tennessee registered 11 games with 100plus rushing yards, tied for No. 2 in the NFL.
- Helped the Rams lead the league in scoring with an average of 29.9 points per game in 2017, more than doubling their average from 2016 (14.0 ppg).
- Tutored QB Matt Ryan, who led the league in passer rating (117.1) in 2016 on his way to being named NFL Most Valuable Player by The Associated Press, and QB Robert Griffin III, who became the first QB in Washington franchise history to win AP Offensive Rookie of the Year in 2012.

DARRELL BEVELL...Named Detroit's interim head coach on Nov. 28.

- Began his 20th NFL season as Detroit's offensive coordinator, his second year serving in that role.
- ► Helped guide a Lions offense that ranked 10th in passing yards per game (243.8) and offensive TDS (28) during the 2019 season.
- Served as Seattle's offensive coordinator from 2011-17, helping guide the team to five playoff appearances, three NFC West Championships, two NFC titles and one Super Bowl victory (XLVIII).
- ▶ Held multiple coaching roles for the Packers from 2000-2005 before serving as the Vikings' offensive coordinator from 2006-2010.

THE PACKERS-LIONS SERIES

- The Week 17 victory in 2019 gave the Packers their 100th regularseason win against the Lions franchise. Green Bay's 100 regularseason victories against Detroit are the club's most against any one opponent.
- Green Bay won 29 of the first 38 matchups in the series before the Lions reeled off 11 straight wins over a six-year span (1949-54).
- ➤ The teams have met twice in the postseason, with the first playoff matchup in the Wild Card round of the 1993 season. That game saw QB Brett Favre find WR Sterling Sharpe for a game-winning 40-yard score with less than a minute to go, marking the first playoff win for the Packers in more than 10 years.

NOTABLE CONNECTIONS

Packers head coach Matt LaFleur is from Mount Pleasant, Mich., and played quarterback at Saginaw Valley State (2000-02). LaFleur later became an offensive assistant at his alma mater (2003), and then a graduate assistant at Central Michigan (2004-05) and guarterbacks/ wide receivers coach at Northern Michigan (2006)...LaFleur and Lions linebackers coach Ty McKenzie served on the same coaching staffs in 2017 (Los Angeles Rams) and 2018 (Tennessee Titans)...Packers LB Rashan Gary played three years at Michigan (2016-18)... Packers G Jon. Runyan played at Michigan (2016-19)...Packers offensive line coach Adam Stenavich played collegiately at Michigan (2002-05) and later was a strength and conditioning intern (2011) and a graduate assistant (2012-13) for the Wolverines...Packers guarterbacks coach Luke Getsy was the wide receivers coach at Western Michigan in 2013... Packers offensive quality control coach Kevin Koger played at Michigan (2008-11) and later became a graduate assistant for the Wolverines (2013-14)...Packers chief of staff Darryl Franklin spent three years as a graduate assistant at Central Michigan University, Additionally, Franklin was a player personnel intern with the Lions in 2008...Green Bay TE Robert Tonyan signed with Detroit as an undrafted free agent in 2017 and spent his first offseason with the Lions...Packers T Rick Wagner played for Detroit during the 2017-19 seasons, starting 40 total games...Packers WR Malik Taylor played collegiately at Ferris State and attended Hill-McCloy High School in Montrose, Mich. ... Lions interim head coach Darrell Bevell spent six seasons on the Green Bay coaching staff, serving as offensive assistant/quality control coach (2000-01), offensive assistant (2002) and guarterbacks coach (2003-05)...Bevell played quarterback at Wisconsin, where he set 19 school records, and helped lead the Badgers to their first Rose Bowl victory...Lions WR Quintez Cephus played for Wisconsin from 2016-19...Packers assistant offensive line coach Luke Butkus served as a quality control assistant for the Seahawks in 2011 when Bevell served as the Seahawks' offensive coordinator... Packers CB Chandon Sullivan played for the Eagles in 2018 when Lions defensive coordinator Cory Undlin served as the team's defensive backs coach...Lions head equipment manager Tim O'Neil spent six seasons as an equipment assistant in Green Bay (1995-2000)...Lions national scout Mark Olson is from Hudson, Wis., and attended the University of Wisconsin-River Falls...Packers defensive line coach Jerry Montgomery served in the same role at Michigan from 2011-12...Green Bay running backs coach Ben Sirmans coached at Michigan State for two seasons (2005-06)... Packers assistant defensive backs coach Ryan Downard played safety at Eastern Michigan from 2006-10...Packers senior analyst Butch Barry played five seasons (1996-2000) for the Central Michigan football program and later coached a total of seven seasons (2002-03, 2010-14) for the program. Barry also coached at Michigan Tech for three season (2006-08)...Packers defensive backs coach Jerry Gray coached on the same staff as Lions offensive line coach Hank Fraley for the Minnesota Vikings from 2014-16...Fraley coached the offensive line at San Jose State in 2013 when Packers RB Tyler Ervin was on the roster... Packers coaching assistant Ruvell Martin played collegiately with LaFleur at Saginaw Valley State (2000-03) and attended high school in Muskegon, Mich. ...Lions WR Mohamed Sanu played for the Falcons from 2016-19 when LaFleur (2016) and Packers tight ends coach Justin Outten (2016-18) were on the coaching staff...Lions DE Everson Griffen (2010-19), S Jayron Kearse (2016-19), RB Adrian Peterson (2007-16) and Jerry Gray (2014-19) all spent time together with the Vikings organization...Detroit wide receivers coach Robert Prince and head strength and conditioning coach Josh Schuler worked on the Colorado coaching staff while Packers T David Bakhtiari was playing for the Buffaloes...Packers offensive coordinator Nathaniel Hackett and Lions head coach assistant/research and analysis Evan Rothstein worked together on the Syracuse staff for two seasons (2010-11)...Packers S Adrian Amos played with Lions LB Christian Jones (2015-18) in Chicago...Former college teammates include: Packers P JK Scott, Lions DL Da'Shawn Hand and LB Reggie Ragland (Alabama); Packers LB Randy Ramsey, Lions OL Frank Ragnow and RB Jonathan Williams (Arkansas): Packers CB Josh Jackson, Lions TE T.J. Hockenson and T Matt Nelson (Iowa); Packers S Adrian Amos, Lions LB Jason Cabinda, TE Jesse James and CB Amani Oruwariye (Penn State).

THE DOPE SHEET (1971)

2020 SCHEDULE NOTES

NE	- Boaulor (Season Rank
NFI	Offense	<u>Defense</u>
at Minnesota Vikings (6-6)	4	24
Detroit Lions (5-7)	19	28
at New Orleans Saints (10-2)	12	1
Atlanta Falcons (4-8)	11	27
at Tampa Bay Buccaneers (7-5)) 18	7
at Houston Texans (4-8)	16t	30
at San Francisco 49ers (5-7)	14	6
Jacksonville Jaguars (1-11)	23	32
at Indianapolis Colts (8-4)	13	5
Chicago Bears (5-7)	30	15
Philadelphia Eagles (3-8-1)	29	13
Carolina Panthers (4-8)	20	20
Tennessee Titans (8-4)	5	25

A LOOK AT THE SCHEDULE

The Green Bay Packers' 2020 NFL regular-season schedule was highlighted by five prime-time contests (subject to flexible scheduling) on the original schedule for the seventh straight year (2014-20).

- ► The Packers opened the season at the Minnesota Vikings for the first time in team history, marking the third straight year that Green Bay faced a divisional foe in Week 1, which last happened in 1996-98 when the Packers were in the NFC Central. The previous time the two teams met in Week 1 was in 2008 on Monday Night Football at Lambeau Field.
- ► For the third consecutive year, Green Bay opened the season with two NFC North games as they hosted the Detroit Lions in Week 2. It was the earliest the Lions had visited Green Bay since 2003 (Week 2).
- ▶ In Week 3, Green Bay traveled to New Orleans to face the Saints in a Sunday night contest, marking the third straight prime-time meeting at the Saints (2008 on MNF, 2014 on SNF). The winning team had scored 34-plus points in seven of the previous nine matchups and that continued this season as Green Bay won, 37-30.
- ➤ The Packers had another night game in Week 4, this time against the Atlanta Falcons, marking the second time in three years (2018) that Green Bay had a MNF contest going into its bye.
- ► After the third Week 5 bye (1995, 2009) for the Packers, they will play their only set of back-to-back road games, the fewest in a season for Green Bay since 2013 (zero).
- ► The Packers made their first trip to Tampa since a 20-3 win in 2014 to take on the Buccaneers in Week 6 and

- then headed to Houston to face the Texans in Week 7. It was the fifth matchup between the Packers and Texans, with Green Bay improving to 4-1 in the series, including a 3-0 mark in Houston.
- ► Green Bay returned home and to an NFC North opponent in Week 8 when it hosted the Vikings, marking the first time since 2009 that Minnesota and Green Bay squared off twice by Week 8.
- ► The Packers faced a long trip on a short turnaround, traveling west to take on the San Francisco 49ers on a Thursday night in Week 9. It was the first-ever Thursday meeting between the teams.
- ► The Packers next took on the first of two straight AFC South teams, hosting the Jacksonville Jaguars in Week 10 before visiting the Indianapolis Colts in Week 11. The Packers improved to 5-2 all-time against the Jaguars, winning for the third straight time (2012 in Green Bay and 2016 in Jacksonville).
- Green Bay returned to Lambeau Field, finishing the regular season with four of its last six games at home for the first time since 1977.
- ► The matchup against Chicago in Week 12 at Lambeau Field marked the 15th consecutive regular season that the Packers and Bears have squared off in primetime. It also was the third and final home game in November, the most for Green Bay in the month of November since 2014.
- ► The Packers stayed at home to face the Philadelphia Eagles in Week 13. It was the Eagles' first visit to Lambeau Field in the month of December.
- ► In Week 14, Green Bay goes to Detroit to face the Lions. The Packers swept the season series last season for the ninth time in the last 16 years.
- ▶ Week 15 brings a game against the Carolina Panthers that will take place on Saturday night. Five of the last six matchups between the teams have been decided by eight points or less, including a 24-16 victory by Green Bay last season at Lambeau Field. The Packers have a 5-2 mark at home vs. Carolina, scoring 30-plus points in five of those games.
- ▶ Green Bay's last regular-season home game is slated for a Sunday night versus the Tennessee Titans in Week 16, the second-ever prime-time game against the Titans (MNF in 2004). It is one of two prime-time contests in 2020 for Green Bay against teams that played in the conference championship games last season (San Francisco).
- ► For the fourth time in the last five years, Green Bay will end the regular season on the road, traveling to Chicago to take on the Bears. It is the first time since 2013 that the Packers will close out the regular season at Chicago and marks only the second regular-season meeting between the teams at Soldier Field in the month of January (2004 season).

CONSECUTIVE-SELLOUT STREAK ON PAUSE

Due to health-and-safety concerns, the Packers made the decision to not sell tickets to the first six games of the 2020 season, which puts a pause to the franchise's sellout streak at 350 regular-season games (not including replacement names)

- The league's longest-tenured stadium, Lambeau Field is hosting its 64th season of football in 2020. For the victory over Seattle in the Divisional round of the 2019 playoffs, 78,998 Packers fans filled Lambeau Field for the second-highest paid attendance in stadium history (79,704 in the Divisional round of the 2014 playoffs versus Dallas).
- ► Across American professional sports, only Boston's Fenway Park (1912) and Chicago's Wrigley Field (1914) have longer tenures.

BREAKING DOWN THE ROSTER

The Packers enter Week 14 of the 2020 season with a 51-man active roster that is composed of 22 offensive players, 26 defensive players and three specialists.

- ▶ Of the 51 players on Green Bay's active roster, 28 of them (54.9 percent) were draft picks of the Packers. Green Bay has eight players that were drafted in the first round, including six that were selected by the Packers.
- Green Bay has 12 players on the active roster that began their careers as undrafted free agents.
- Over 40 percent of the players (21 of 51, 41.2 percent) on Green Bay's active roster entered the league as a sixth-round or seventh-round pick or as an undrafted player.
- ▶ Of the 51 players on the active roster, 43 of them (84.3 percent) are 28 years old or younger (as of December 6, 2020) and 19 players (37.3 percent) are 24 years old or younger.
- Of the 51 players on the active roster, 16 of them (31.4 percent) played collegiately outside of the "Power Five" conferences (ACC, Big 10, Big 12, Pac-12 and SEC).

GREEN BAY'S ROSTER ...

BY AGE (as of December 13, 2020)		
21-24	19 players	
25-28	24 players	
29-32	5 players	
33-plus	3 players	

BY EXPERIENCE

DI EXILITOR	
R-1	8 players
2-3	22 players
4-5	8 players
6-9	10 players
10-plus	3 players

BY DRAFT ROUND

8 players
10 players
12 players
9 players
12 players

BY COLLEGIATE CONFERENCE

Big 10	10 players
SEC	10 players
Pac-12	7 players
NCAA Division I FCS	4 players
ACC	4 players
Big 12	4 players
Mountain West	4 players
FBS Independents	2 player
Conference USA	2 player
American	1 players
MAC	1 player
NCAA Division II	1 player
Sun Belt	1 player

PRONUNCIATION GUIDE

PLAYERS	
Montravius Adams	mon-TRAY-vee-us
Jaire Alexander	ji-air
Adrian Amos	AY-miss
David Bakhtiari	bock-tee-R-ee
Reggie Begelton	BEG-ul-tin
	duh-gwa-rah
Kabion Ento	kay-be-on N-toe
Devin Funchess	FUN-chess
Tipa Galeai	tee-puh nah-lee-eye
Ka'dar Hollman	kuh-DARR HOLE-man
Elgton Jenkins	EL-ton
Kingsley Keke	KEE-KEE
Allen Lazard	luh-ZARD
John Lovett	love-it
Kamal Martin	kuh-MALL
Yosh Nijman	(rhymes with Josh) NY-man
Willington Previlon	PREV-ih-lahn
KeiVarae Russell	kee-VAR-ay
Za'Darius Smith	zuh-DARE-ee-us
Equanimeous St. Brown	eck-wah-nihm-ee-ous
Simon Stepaniak	step-uh-nack
Jace Sternberger	JAYCE
Chandon Sullivan	CHAN-din
Robert Tonyan	TUN-yin
Marquez Valdes-Scantling	mar-KWEZ

COACHES

Wendel DavisWEN-del
Ryan Downard DOWN-erd
Kevin KogerKO-ger
Matt LaFleurla-flew-er
Mark Lovatluh-VOTT
Ruvell Martin ROO-vell
Shawn Mennenga MEN-in-guh
Kirk Olivadottiah-luh-vuh-DOT-ee
Justin Outten OW-ten
Mike PettinePETT-in
Adam Stenavich STEN-uh-vitch
Rayna Stewartruh-NAY

THE DOPE SHEET (Y)

BRIAN GUTEKUNST INTERVIEWS

One-on-one interviews with Gutekunst should be arranged through Jason Wahlers.

MATT LaFLEUR PRESS CONFERENCES

- During the regular season, LaFleur generally will be available via Zoom on Monday, Wednesday, Thursday, Friday and after games.
- One-on-one interviews with LaFleur should be arranged through Jason Wahlers.

PLAYER INTERVIEWS

- ▶ During the regular season, players will be available via Zoom generally on Monday, Wednesday, Thursday, Friday and following games.
- ▶ All interviews with players on the practice squad or injured reserve need to be requested and approved through the communications department.
- At the conclusion of all games, players will be made available via following the NFL's standard "cooling-off" period.
- Any requests to interview players other than on the aforementioned days should be directed to a member of the Packers' communications department.

ASSISTANT COACH AVAILABILITY

- Coordinators Nathaniel Hackett (offense), Mike Pettine (defense) and Shawn Mennenga (special teams) – will continue to serve as primary spokesmen in their respective areas.
- During the regular season, coordinators will be available via Zoom once a week. Position coaches generally will be available via Zoom every week with offensive and defensive assistant alternating weeks. Specific availability will be included in our weekly advisory.
- Following games, LaFleur will be the only coach available to the media.
- Position coaches are available for questions on specific players and their position group only. Broader interview topics need to be directed to the respective coordinators.
- No assistant coach should be contacted directly by telephone (at his desk, home or on his cell phone), or by email. All interviews must be arranged through the communications department.
- Sarah Quick serves as the primary contact for assistant coaches. In her absence, feel free to contact another member of the communications staff.

PRACTICE ACCESS, PHOTOGRAPHY AND SOCIAL-MEDIA GUIDELINES

- ▶ During the regular season, practices will be open to 2M and 3-0A media who regularly cover the team for designated periods during the beginning of each session, similar to previous seasons. Also as in prior years, photo/video opportunities will be limited to the beginning portions of practice.
- The team reserves the right to limit photography/video to certain periods for competitive reasons. This restriction applies to both training-camp and regular-season practices.
- During practice periods in which B-roll and still photography are NOT permitted, the media may not utilize camera phones, either. The communications staff will alert the media of the permissible "shooting" periods before and during each practice.
- Video of practice or Zoom press conferences by an individual or media outlet can be posted on social-media sites in compliance with the NFL online-content policy.
- No live-streaming or live broadcast of practice or Zoom press conferences is permitted by an individual or media outlet at any time on any platform.

- NO entries about specific schemes, personnel groupings or anything that might be related in any way to game planning. If you have ANY questions about this, please ask a member of the Packers' communications staff before posting.
- NO entries regarding "football communications," including specific exchanges between coaches and players that might be overheard. Acknowledgement that the conversation occurred is acceptable, but we ask that the details of the conversation be withheld.
- ▶ NO detailed speculation as to the potential nature or severity of an injury until LaFleur has addressed it following practice. Once again, acknowledging that an injury occurred and providing general details (i.e., "right leg ..." or "left wrist ...") is permitted, but anything beyond that would be purely speculative and possibly inaccurate.
- ▶ Photographers (video and still) are asked to avoid filming, photographing, printing and/or airing any shots of any injury situation, while the injury occurs, while trainers attend to/treat the injured player, and while the player is leaving the field, either on his own or with aid. This includes minor injuries. The team will allow shots of players after they've been treated. For instance, cameras are allowed to shoot a player on the sideline with ice on his knee, after trainers have left. However, cameras are not allowed to film a player on crutches, either on the field or in the locker room. If outlets choose not to respect this policy or any other policy the team will have no choice but to consider limiting access to the field and/or locker room.

ONLINE-CONTENT POLICY

- ► According to the 2020 NFL non-game online-content policy, accredited organizations may distribute online non-game audio and video content, including press conferences, training camp, practice and/or interviews at NFL venues or events, acquired as a result of credentialed access ("Game Information") to games or club/ league facilities provided that such distribution: is 90 seconds maximum per day (180 seconds in two-team markets – 90 seconds per team) which includes postings on the accredited organization's or credential bearer's social-media accounts: is not posted or streamed live or in real time in any form or media; may not be "archived" (i.e., made available for on-demand public access) for more than 24 hours after posting; appears in an editorial context only (no sponsorship, merchandising or advertising integrated with or around the content including digital advertising); and is accompanied by links back to NFL.com and to the club website.
- ► The 90-second limit does not include video/audio material that is composed entirely of a credentialed media employee providing commentary or analysis ("talking head" reporting), including pregame or postgame standup material shot on the field or at another facility location.
- While a game is in progress, any forms of accounts of the game must be sufficiently time-delayed and limited in amount (e.g., score updates with detail given only in quarterly game updates, fewer than 10 photographs during the game) so that the accredited organization's game coverage cannot be used as a substitute for, or otherwise approximate, authorized play-by-play accounts.
- ► The Packers have their own social-media and online-content policies for practice reporting, which will be communicated by the communications staff for both training camp and the regular season. Members of the media are encouraged to contact the communications staff with any questions.

INJURY INFORMATION

All injury information will be issued by Head Coach Matt LaFleur. Please do not address injury questions to another coach or staff member.

CELL PHONES

► The team does not tolerate cell-phone distractions at practice. Please set all phones to off or vibrate. Phone conversations are strongly discouraged, but if necessary, should be conducted well away from the field.

POOL REPORTER

►As assigned by the Professional Football Writers of America (PFWA), the Green Bay pool reporter for the 2020 season is Rob Demovsky of ESPN.com. Pete Dougherty of the *Green Bay Press-Gazette* is the alternate.

MISCELLANEOUS

- ► All items brought to practice (cameras, bags, tripods, equipment, etc.) should be stored against the wall, away from the field, for safety reasons.
- ► Food is not allowed during practice.
- Any equipment not stored should be held at all times; when avoiding oncoming action, it is important that anything in your possession moves as you move.
- ► No players or coaches may be actively engaged in conversation or interviewed while practice is in progress.

CREDENTIALS

- ► All credential requests may be requested through Sarah Quick, assistant director of communications, via email. Credentials will not be mailed, unless the requesting outlet provides a Federal Express or UPS number, and if scheduled in advance, should be picked up in person at the Packers' corporate offices, located in the Lambeau Field Atrium. Credentials not obtained prior to gameday will be left at Media Will Call on the south side of the stadium near the South Gate. Media Will Call opens three hours prior to kickoff.
- Due to a reduced-capacity press box, 2020 credentials will be issued on a per-game basis and no season credentials will be distributed.

PHOTO CREDENTIALS

▶ Photo credentials will not be issued to freelance photographers unless on a specific assignment from an accredited organization. Credentials are not provided to "grips" due to operational zone space limitations.

PACKERS IN WEEKLY 2020 TEAM RANKINGS

2020	TEAW RAINKINGS								
After	NFL	. Offe	nse	NFI	L Defe	ense			
Week Opp.	Total	Rush	Pass	Total	Rush	Pass			
1 @MIN	1	4	2	23	21	22			
2 DET	1	1	5	10	13	13			
3 @NO	2	2	6	14	14	18			
4 ATL	2	4	4	12t	9	18			
5 BYE	2	5	3	12	9	19			
6 @TB	7	7	14	14	15	14			
7 @HOU	8	10	14	11	12	18			
8 MIN	9	9	9	11	15	13			
9 @SF	7	10	8	11	12	13			
10 JAC	6	11	6	9	12	13			
11 @IND	7	14	6	12	13	13			
12 CHI	4	10	6	13t	13	15			
13 PHI	2	8t	5	11	14	11			
GB in 2019	18	15	17	18	23	14			
GB in 2018	12	22	9	18	22	12			
GB in 2017	26	17	25	22	17	23			
GB in 2016	8	20	7	22	8	31			
GB in 2015	23	12	25t	15	21	6			
GB in 2014	6	11	8	15	23	10			
GB in 2013	3	7	6	25	25	24			
GB in 2012	13	20	9	11	17	11			
GB in 2011	3	27	3	32	14	32			
GB in 2010	9	24	5	5	18	5			
GB in 2009	6	14	7	2	1	5			
GB in 2008	8	17	8	20	26	12			
GB in 2007	2	21	2	11	14	12			
GB in 2006	9	23	8	12	13	17			
GB in 2005	18	30	7	7	23	1			
GB in 2004	3	10	3	25	14	25			
GB in 2003	4	3	16	17	10	23			
GB in 2002	12	12	10	12	21	3			
GB in 2001	6	21	3	12	16	15			
GB in 2000	15	23	8	15	8	19			
GB in 1999	9	21	7	19	22	18			
GB in 1998	5	25	3	4	4	10			
GB in 1997	4	12	3	7	20	8			
GB in 1996	5	11	5	1	4	1			
GB in 1995	7	26	3	14	7	21			
GB in 1994	9	19	9	6	3	15			
GB in 1993	19	22	18	2	8	7			
GB in 1992	15	21	9	23	16	23			

	NAME						COLLEGE	HOMETOWN	
17	Adams, Davante	WR	6-1		27	7	Fresno State	Palo Alto, Calif.	D2-1
23 31	Alexander, Jaire Amos, Adrian	CB S	5-10	196 214	23 27	3	Louisville	Charlotte, N.C. Baltimore, Md.	D1-1 UFA-19 (CH
16	Austin, Tavon	WR		180	30	6 8	Penn State West Virginia	Baltimore, Md.	UFA-19 (UF FA-2
59	Bakhtiari, David	Т		310	29	8	Colorado	San Mateo, Calif.	D4a-1
51	Barnes, Krys	LB	6-2	229	22	R	UCLA	Bakersfield, Calif.	FA-2
3	Boyle, Tim	QB		232	26	3	Eastern Kentucky	Middletown, Conn.	FA-1
43	Bradley, Hunter	LS	6-3		26	3	Mississippi State	Collierville, Tenn.	D7b-1
42 97	Burks, Oren Clark, Kenny	LB DL	6-3 6-3		25 25	3 5	Vanderbilt UCLA	Lorton, Va. Rialto, Calif.	D3-1 D1-1
2	Crosby, Mason	K	6-1		36	14	Colorado	Georgetown, Texas	D1-
32	Ervin, Tyler		5-10		27	5	San Jose State	Colton, Calif.	W (JAX)-1
53	Garvin, Jonathan	LB	6-4	257	21	R	Miami	Lake Worth, Fla.	D7b-2
52	Gary, Rashan	LB	6-5		23	2	Michigan	Paramus, N.J.	D1a-1
24	Greene, Raven	S	5-11		25	3	James Madison	Virginia Beach, Va.	FA-1
29	Hollman, Ka'dar	CB	6-0		26	2	Toledo	Burlington, N.J.	D6a-1
37 74	Jackson, Josh Jenkins, Elgton	CB G	6-0 6-5	196 311	24 24	3 2	lowa Mississippi State	Corinth, Texas Clarksdale, Miss.	D2-1 D2-1
33	Jones, Aaron	RB	5-9	208	26	4	Texas-El Paso	El Paso, Texas	D5b-1
16	Keke, Kinaslev	DL	6-3		24	2	Texas A&M	Richmond, Texas	D5-
20	King, Kevin	CB	6-3		25	4	Washington	Oakland, Calif.	D2a-1
8	Kirksey, Christian	LB	6-2		28	7	Iowa	St. Louis, Mo.	FA-2
95	Lancaster, Tyler	DL	6-3	313	26	3	Northwestern	Plainfield, III.	FA-1
13	Lazard, Allen	WR	6-5		24	2	Iowa State	Urbandale, Iowa	FA-18 (PS-Ja)
39	Lewis, Marcedes	TE	6-6		36	15	UCLA Utob State	Long Beach, Calif.	FA-1
10 94	Love, Jordan Lowry, Dean	QB DL	6-4	219	22 26	R 5	Utah State Northwestern	Bakersfield, Calif. Rockford, III.	D1-2 D4b-1
54 54	Martin, Kamal	LB		240	22	R	Minnesota	Burnsville, Minn.	D5-1
3	Nijman, Yosh	T	6-7		24	1	Virginia Tech	Maplewood, N.J.	FA-
52	Patrick, Lucas	Ġ		313	27	4	Duke	Brentwood, Tenn.	FA-
6	Ramsey, Randy	LB	6-3	238	25	1	Arkansas	Fort Lauderdale, Fla.	FA-
25	Redmond, Will	S	5-11		26	5	Mississippi State	Memphis, Tenn.	FA-
2	Rodgers, Aaron	QB	6-2		37	16	California	Chico, Calif.	D1-
6	Runyan, Jon	G	6-4 6-4		23	R	Michigan	Philadelphia, Pa.	D6a-1
'9 26	Rush, Anthony Savage, Darnell	DT S	5-11		24 23	2	Alabama-Birmingham Marvland	Cary, N.C. Bear, Del.	W (CHI)-2 D1b-1
.0	Scott, JK	P		208	25	3	Alabama	Denver, Colo.	D5b-1
36	Scott, Vernon	S		202	23	Ř	TCU	Arlington, Texas	D7a-2
11	Smith, Preston	LB		265	28	6	Mississippi State	Stone Mountain, Ga.	UFA-19 (WA
5	Smith, Za'Darius	LB		272	28	6	Kentucky	Greenville, Ala.	UFA-19 (BA
9	St. Brown, Equanimeous	WR	6-5		24	3	Notre Dame	Anaheim, Calif.	D6-1
37	Sternberger, Jace	TE	6-4		24	2	Texas A&M	Kingfisher, Okla.	D3-1
39 14	Sullivan, Chandon	CB LB	5-11 6-1		24 24	3 2	Georgia State TCU	Winder, Ga.	FA-1 D7-1
36	Summers, Ty Taylor, Malik	WR		220	24	1	Ferris State	San Antonio, Texas Montrose, Mich.	FA-1
35	Tonyan, Robert	TE	6-5		26	3	Indiana State	McHenry, III.	FA-1
77	Turner, Billy	G/T		310	29	7	North Dakota State	Arden Hills, Minn.	UFA-19 (DEI
83	Valdes-Scantling, Marquez			206	26	3	South Florida	St. Petersburg, Fla.	D5c-1
71	Wagner, Rick	T		315	31	8	Wisconsin	West Allis, Wis.	FA-2
30	Williams, Jamaal	RB		213	25 31	4 8	Brigham Young Boise State	Fontana, Calif. Las Vegas, Nev.	D4b-1 FA-2
93	Winn, Billy	DL	6-4	305	٠.	U			
93 Practice		DL	6-4	305					
	Winn, Billy Squad (16) Begelton, Reggie	DL WR		200	27	1	Lamar	Beaumont, Texas	FA-2
Practice 34 11	Squad (16) Begelton, Reggie Black, Henry	WR S	6-0 6-0	200 204	27 23	1 R	Lamar Baylor	Shreveport, La.	FA-2 FA-2
Practice 34 11 34	Squad (16) Begelton, Reggie Black, Henry Braden, Ben	WR S G	6-0 6-0 6-6	200 204 329	27 23 26	1 R 2	Lamar Baylor Michigan	Shreveport, La. Rockford, Mich.	FA-2 FA-2 FA-2
Practice 34 11 34 19	Squad (16) Begelton, Reggie Black, Henry Braden, Ben Dafney, Dominique	WR S G TE	6-0 6-0 6-6 6-2	200 204 329 243	27 23 26 23	1 R 2 R	Lamar Baylor Michigan Indiana State	Shreveport, La. Rockford, Mich. West Des Moines, Iowa	FA-2 FA-2 FA-2 FA-2
Practice 34 11 64 19	Squad (16) Begelton, Reggie Black, Henry Braden, Ben Dafney, Dominique Galeai, Tipa	WR S G TE LB	6-0 6-0 6-6 6-2 6-5	200 204 329 243 229	27 23 26 23 23	1 R 2 R R	Lamar Baylor Michigan Indiana State Utah State	Shreveport, La. Rockford, Mich. West Des Moines, Iowa Euless, Texas	FA-2 FA-2 FA-2 FA-2
Practice 34 11 54 19 50	Squad (16) Begelton, Reggie Black, Henry Braden, Ben Dafney, Dominique Galeai, Tipa Harris, De'Jon	WR S G TE LB	6-0 6-0 6-6 6-2 6-5 6-0	200 204 329 243 229 231	27 23 26 23 23 23	1 R 2 R R R	Lamar Baylor Michigan Indiana State Utah State Arkansas	Shreveport, La. Rockford, Mich. West Des Moines, Iowa Euless, Texas Marrero, La.	FA-2 FA-2 FA-2 FA-2 FA-2
Practice 34 11 34 19 50 59	Squad (16) Begelton, Reggie Black, Henry Braden, Ben Dafney, Dominique Galeai, Tipa Harris, De'Jon Johnson, Zack	WR S G TE LB LB	6-0 6-0 6-6 6-2 6-5 6-0 6-6	200 204 329 243 229 231 301	27 23 26 23 23 23 23	1 R 2 R R R	Lamar Baylor Michigan Indiana State Utah State Arkansas North Dakota State	Shreveport, La. Rockford, Mich. West Des Moines, Iowa Euless, Texas Marrero, La. Spring Lake Park, Minn.	FA-: FA-: FA-: FA-: FA-: FA-:
Practice 34 11 64 19 60 69 68 88	Squad (16) Begelton, Reggie Black, Henry Braden, Ben Dafney, Dominique Galeai, Tipa Harris, De'Jon	WR S G TE LB	6-0 6-0 6-6 6-2 6-5 6-0 6-6 6-7	200 204 329 243 229 231	27 23 26 23 23 23	1 R 2 R R R	Lamar Baylor Michigan Indiana State Utah State Arkansas	Shreveport, La. Rockford, Mich. West Des Moines, Iowa Euless, Texas Marrero, La.	FA-: FA-: FA-: FA-: FA-: FA-:
Practice 4 1 1 1 1 1 1 1 1 1 1 1 1 1 1 1 1 1 1	Squad (16) Begelton, Reggie Black, Henry Braden, Ben Dafney, Dominique Galeai, Tipa Harris, De'Jon Johnson, Zack Pope, Ryan	WR S G TE LB C T	6-0 6-0 6-6 6-2 6-5 6-0 6-6 6-7 6-5	200 204 329 243 229 231 301 320	27 23 26 23 23 23 23 24	1 R 2 R R R R	Lamar Baylor Michigan Indiana State Utah State Arkansas North Dakota State San Diego State	Shreveport, La. Rockford, Mich. West Des Moines, Iowa Euless, Texas Marrero, La. Spring Lake Park, Minn. Lakewood, Calif.	FA-: FA-: FA-: FA-: FA-: FA-: FA-:
Practice 44 11 44 99 60 98 88 89 90 11	Squad (16) Begelton, Reggie Black, Henry Braden, Ben Dafney, Dominique Galeai, Tipa Harris, De Jon Johnson, Zack Pope, Ryan Previlon, Willington Raymond, Dax Roberts, Seth	WR S G TE LB LB G T DL TE WR	6-0 6-6 6-2 6-5 6-0 6-6 6-7 6-5 6-5 6-2	200 204 329 243 229 231 301 320 287 246 195	27 23 26 23 23 23 23 24 23 26 29	1 R 2 R R R R R 1 R	Lamar Baylor Michigan Indiana State Utah State Arkansas North Dakota State San Diego State Rutgers Utah State West Alabama	Shreveport, La. Rockford, Mich. West Des Moines, Iowa Euless, Texas Marrero, La. Spring Lake Park, Minn. Lakewood, Calif. Orange, N.J. Provo, Utah Tallahassee, Fla.	FA- FA- FA- FA- FA- FA- FA- FA- FA- FA-
Practice 34 11 54 19 50 59 58 87 88 99 11 14	Squad (16) Begelton, Reggie Black, Henry Braden, Ben Dafney, Dominique Galeai, Tipa Harris, De'Jon Johnson, Zack Pope, Ryan Previlon, Willington Raymond, Dax Roberts, Seth Russell, KeiVarae	WR S G TE LB G T DL TE WR CB	6-0 6-6 6-2 6-5 6-0 6-6 6-7 6-5 6-5 6-2 5-11	200 204 329 243 229 231 301 320 287 246 195 194	27 23 26 23 23 23 23 24 23 26 29 27	1 R 2 R R R R 1 R	Lamar Baylor Michigan Indiana State Utah State Arkansas North Dakota State San Diego State Rutgers Utah State West Alabama Notre Dame	Shreveport, La. Rockford, Mich. West Des Moines, Iowa Euless, Texas Marrero, La. Spring Lake Park, Minn. Lakewood, Galif. Orange, N.J. Provo, Utah Tallahassee, Fla. Everett, Wash.	FA-5 FA-6 FA-7 FA-7 FA-7 FA-6 FA-6 FA-6 FA-6 FA-6 FA-6
Practice 44 11 64 69 69 68 68 68 61 11 64	Squad (16) Begelton, Reggie Black, Henry Braden, Ben Dafney, Dominique Galeai, Tipa Harris, De Jon Johnson, Zack Pope, Ryan Previlon, Willington Raymond, Dax Roberts, Seth Russell, KeiVarae Samuels, Stanford	WR S G TE LB LB G T DL TE WR CB CB	6-0 6-0 6-6 6-2 6-5 6-0 6-6 6-7 6-5 6-5 6-2 5-11 6-1	200 204 329 243 229 231 301 320 287 246 195 194 187	27 23 26 23 23 23 23 24 23 26 29 27 21	1 R 2 R R R R 1 R 1 6 4	Lamar Baylor Michigan Indiana State Utah State Arkansas North Dakota State San Diego State Rutgers Utah State West Alabama Notre Dame Florida State	Shreveport, La. Rockford, Mich. West Des Moines, Iowa Euless, Texas Marrero, La. Spring Lake Park, Minn. Lakewood, Galif. Orange, N.J. Provo, Utah Tallahassee, Fla. Everett, Wash. Pembroke Pines, Fla.	FA- FA- FA- FA- FA- FA- FA- FA- FA- FA-
Practice 44 11 64 19 60 69 68 68 68 60 11 64	Squad (16) Begelton, Reggie Black, Henry Braden, Ben Dafney, Dominique Galeai, Tipa Harris, De' Jon Johnson, Zack Pope, Ryan Previlon, Willington Raymond, Dax Roberts, Seth Russell, Kel'Varae Samuels, Stanford Scott, Delontae	WR S G TE LB LB G T DL TE WR CB CB DL	6-0 6-0 6-6 6-2 6-5 6-6 6-7 6-5 6-5 6-2 5-11 6-1 6-5	200 204 329 243 229 231 301 320 287 246 195 194 187 246	27 23 26 23 23 23 24 23 26 29 27 21 23	1 R 2 R R R R 1 R 1 6 4 R R	Lamar Baylor Michigan Indiana State Utah State Arkansas North Dakota State San Diego State Rutgers Utah State West Alabama Notre Dame Florida State SMU	Shreveport, La. Rockford, Mich. West Des Moines, Iowa Euless, Texas Marrero, La. Spring Lake Park, Minn. Lakewood, Calif. Orange, N. J. Provo, Utah Tallahassee, Fla. Everett, Wash. Pembroke Pines, Fla. Irving, Texas	FA: FA: FA: FA: FA: FA: FA: FA: FA: FA:
Practice 34 11 64 19 9 9 9 9 9 1 1 1 1 1 1 1 1 1 1 1 1 1	Squad (16) Begelton, Reggie Black, Henry Braden, Ben Dafney, Dominique Galeai, Tipa Harris, De Jon Johnson, Zack Pope, Ryan Previlon, Willington Raymond, Dax Roberts, Seth Russell, KeiVarae Samuels, Stanford	WR S G TE LB G T DL TE WR CB CB DL RB	6-0 6-0 6-6 6-2 6-5 6-0 6-6 6-7 6-5 6-5 6-2 5-11 6-1	200 204 329 243 229 231 301 320 287 246 195 194 187 246 211	27 23 26 23 23 23 23 24 23 26 29 27 21 23 23 23	1 R 2 R R R R 1 R 1 6 4	Lamar Baylor Michigan Indiana State Utah State Arkansas North Dakota State San Diego State Rutgers Utah State West Alabama Notre Dame Florida State	Shreveport, La. Rockford, Mich. West Des Moines, Iowa Euless, Texas Marrero, La. Spring Lake Park, Minn. Lakewood, Galif. Orange, N.J. Provo, Utah Tallahassee, Fla. Everett, Wash. Pembroke Pines, Fla.	FA-2 FA-2
Practice 34 11 64 19 60 69 68 88 89 60 11 64 68 88 88 88 88 88 88 88 88 88 88 88 88	Squad (16) Begelton, Reggie Black, Henry Braden, Ben Dafney, Dominique Galeai, Tipa Harris, De'Jon Johnson, Zack Pope, Ryan Previlon, Willington Raymond, Dax Roberts, Seth Russell, KeiVarae Samuels, Stanford Scott, Delontae Weber, Mike Winfree, Juwann	WR S G TE LB G T DL TE WR CB CB DL RB	6-0 6-0 6-6 6-2 6-5 6-6 6-7 6-5 6-5 6-2 5-11 6-1 6-5 5-10	200 204 329 243 229 231 301 320 287 246 195 194 187 246 211	27 23 26 23 23 23 23 24 23 26 29 27 21 23 23 23	1 R 2 R R R 1 R 1 6 4 R R	Lamar Baylor Michigan Indiana State Utah State Arkansas North Dakota State San Diego State Rutgers Utah State West Alabama Notre Dame Florida State SMU	Shreveport, La. Rockford, Mich. West Des Moines, Iowa Euless, Texas Marrero, La. Spring Lake Park, Minn. Lakewood, Calif. Orange, N.J. Provo, Utah Tallahassee, Fla. Everett, Wash. Pembroke Pines, Fla. Irving, Texas Detroit, Mich.	FA- FA- FA- FA- FA- FA- FA- FA- FA- FA-
Practice 34 11 64 19 60 69 68 88 89 60 11 64 68 88 88 88 88 88 88 88 88 88 88 88 88	Squad (16) Begelton, Reggie Black, Henry Braden, Ben Dafney, Dominique Galeai, Tipa Harris, De' Jon Johnson, Zack Pope, Ryan Previlon, Willington Raymond, Dax Roberts, Seth Russell, KeiVarae Samuels, Stanford Scott, Delontae Weber, Mike Winfree, Juwann	WR S G TE LB G T DL TE WR CB CB DL RB	6-0 6-0 6-6 6-2 6-5 6-6 6-7 6-5 6-5 6-2 5-11 6-1 6-5 5-10	200 204 329 243 229 231 301 320 287 246 195 194 187 246 211 210	27 23 26 23 23 23 23 24 23 26 29 27 21 23 23 23	1 R 2 R R R 1 R 1 6 4 R R	Lamar Baylor Michigan Indiana State Utah State Arkansas North Dakota State San Diego State Rutgers Utah State West Alabama Notre Dame Florida State SMU	Shreveport, La. Rockford, Mich. West Des Moines, Iowa Euless, Texas Marrero, La. Spring Lake Park, Minn. Lakewood, Calif. Orange, N.J. Provo, Utah Tallahassee, Fla. Everett, Wash. Pembroke Pines, Fla. Irving, Texas Detroit, Mich.	FA- FA- FA- FA- FA- FA- FA- FA- FA- FA-
Practice 34 11 64 19 60 69 68 8 8 8 8 8 8 8 8 8 8 8 8 8 8 8 8 8	Squad (16) Begelton, Reggie Black, Henry Braden, Ben Dafney, Dominique Galeai, Tipa Harris, De'Jon Johnson, Zack Pope, Ryan Previlon, Willington Raymond, Dax Roberts, Seth Russell, KeiVarae Samuels, Stanford Scott, Delontae Weber, Mike Winfree, Juwann	WR S G TE LB G T DL TE WR CB DL RB WR	6-0 6-6 6-2 6-5 6-0 6-6 6-7 6-5 6-2 5-11 6-1 6-5 5-10 6-4	200 204 329 243 229 231 301 320 287 246 195 194 187 246 211 210	27 23 26 23 23 23 24 23 26 29 27 21 23 23 23 24 24 25 27 21 23 23 24 24 25 26 27 27 27 27 27 27 27 27 27 27 27 27 27	1 R 2 R R R R 1 R 1 6 4 R R 1 2	Lamar Baylor Michigan Indiana State Utah State Arkansas North Dakota State San Diego State Rutgers Utah State West Alabama Notre Dame Florida State SMU	Shreveport, La. Rockford, Mich. West Des Moines, Iowa Euless, Texas Marrero, La. Spring Lake Park, Minn. Lakewood, Calif. Orange, N.J. Provo, Utah Tallahassee, Fla. Everett, Wash. Pembroke Pines, Fla. Irving, Texas Detroit, Mich. Englewood, N.J.	FA-: FA-: FA-: FA-: FA-: FA-: FA-: FA-:
Practice 44 41 44 99 00 99 88 88 99 00 11 14 46 68 88 88	Squad (16) Begelton, Reggie Black, Henry Braden, Ben Dafney, Dominique Galeai, Tipa Harris, De' Jon Johnson, Zack Pope, Ryan Previlon, Willington Raymond, Dax Roberts, Seth Russell, KeiVarae Saneuels, Stanford Scott, Delontae Weber, Mike Winfree, Juwann //NFIN (2) Stepaniak, Simon Taylor, Patrick Reserve (8)	WR S G TE LB G T DL TE WR CB DL RB WR	6-0 6-6 6-6 6-2 6-5 6-5 6-5 6-5 5-11 6-1 6-1 6-2	200 204 329 243 229 231 320 287 246 195 194 187 246 211 210	27 23 26 23 23 23 23 24 23 26 29 27 21 23 23 23 24 27 21 23 23 24 25 27 27 27 27 27 27 27 27 27 27 27 27 27	1 R 2 R R R R R 1 6 4 4 R R R 1 2	Lamar Baylor Michigan Indiana State Utah State Utah State Arkansas North Dakota State San Diego State Rutgers Utah State West Alabama Notre Dame Florida State SMU Ohio State Colorado Indiana Memphis	Shreveport, La. Rockford, Mich. West Des Moines, Iowa Euless, Texas Marrero, La. Spring Lake Park, Minn. Lakewood, Calif. Orange, N.J. Provo, Utah Tallahassee, Fla. Everett, Wash. Pembroke Pines, Fla. Irving, Texas Detroit, Mich. Englewood, N.J. Hamilton, Ohio Humble, Texas	FA: FA: FA: FA: FA: FA: FA: FA: FA: FA:
Practice 144 144 149 190 100 100 11 144 166 188 188 188 188 188 188 189 190 100 11 11 11 11 11 11 11 11 11 11 11 1	Squad (16) Begelton, Reggie Black, Henry Braden, Ben Dafney, Dominique Galeai, Tipa Harris, De Jon Johnson, Zack Pope, Ryan Previlon, Willington Raymond, Dax Roberts, Seth Russell, KeiVarae Samuels, Stanford Scott, Delontae Weber, Mike Winfree, Juwann //NFIN (2) Stepaniak, Simon Taylor, Patrick Reserve (8) Adams, Montravius	WR S G TE LB LB G T DL TE WR CB DL RB WR	6-0 6-0 6-6 6-2 6-5 6-0 6-5 6-5 5-11 6-1 6-4	200 204 329 243 320 231 301 320 287 246 195 246 211 210	27 23 26 23 23 23 23 24 29 27 21 23 23 24 23 22 24 25	1 R 2 R R R R R 1 R R R 1 2 R R R R 1 4	Lamar Baylor Michigan Indiana State Utah State Arkansas North Dakota State San Diego State Rutgers Utah State West Alabama Notre Dame Florida State SMU Indiana Memphis Auburn	Shreveport, La. Rockford, Mich. West Des Moines, Iowa Euless, Texas Marrero, La. Spring Lake Park, Minn. Lakewood, Calif. Orange, N.J. Provo, Utah Tallahassee, Fla. Everett, Wash. Pembroke Pines, Fla. Irving, Texas Detroit, Mich. Englewood, N.J. Hamilton, Ohio Humble, Texas	FA-FA-FA-FA-FA-FA-FA-FA-FA-FA-FA-FA-FA-F
Practice 414 644 699 699 688 88 99 90 11 144 66 688 88 88 Reserve 22 7	s Squad (16) Begelton, Reggie Black, Henry Braden, Ben Dafney, Dominique Galeai, Tipa Harris, De' Jon Johnson, Zack Pope, Ryan Previlon, Willington Raymond, Dax Roberts, Seth Russell, KelVarae Samuels, Stanford Scott, Delontae Weber, Mike Winfree, Juwann //NFIN (2) Stepaniak, Simon Taylor, Patrick Reserve (8) Adams, Montravius Burgess, James	WR S G TE LB LB G T DL TE WR CB CB DL RB WR	6-0 6-0 6-6 6-2 6-5 6-5 6-5 6-5 5-10 6-1 6-4 6-2 6-4 6-2	200 204 329 243 320 231 301 320 287 246 195 194 11 210 316 217	27 23 26 23 23 23 24 23 26 29 27 21 23 23 24 23 24 25 25 27 21 22 23 23 24 25 25 27 27 27 27 27 27 27 27 27 27 27 27 27	1 R 2 R R R R 1 R R 1 2 R R R 4 4	Lamar Baylor Michigan Indiana State Utah State Utah State Arkansas North Dakota State San Diego State Rutgers Utah State West Alabama Notre Dame Florida State SMU Ohio State Colorado Indiana Memphis Auburn Louisville	Shreveport, La. Rockford, Mich. West Des Moines, Iowa Euless, Texas Marrero, La. Spring Lake Park, Minn. Lakewood, Calif. Orange, N.J. Provo, Utah Tallahassee, Fla. Everett, Wash. Pembroke Pines, Fla. Irving, Texas Detroit, Mich. Englewood, N.J. Hamilton, Ohlo Humble, Texas Vienna, Ga. Homestead, Fla.	FA:
Practice 114 141 154 199 190 190 191 181 181 181 181 181 181 181 181 181	Squad (16) Begelton, Reggie Black, Henry Braden, Ben Dafney, Dominique Galeal, Tipa Harris, De'Jon Johnson, Zack Pope, Ryan Previlon, Willington Raymond, Dax Roberts, Seth Russell, KeiVarae Samuels, Stanford Scott, Delontae Weber, Mike Winfree, Juwann //NFIN (2) Stepaniak, Simon Taylor, Patrick Reserve (8) Adams, Montravius Burgess, James Buggars, Jossiah	WR S G TE LB LB G T DL TE WR CB DL RB WR	6-0 6-6 6-2 6-5 6-0 6-6 6-7 6-5 5-11 6-1 6-1 6-4 6-2	200 204 329 243 229 231 301 320 287 246 195 194 187 246 211 210 316 217	27 23 26 23 23 23 24 23 26 29 27 21 23 23 24 23 24 25 26 29 27 21 23 23 23 23 24 25 27 27 27 27 27 27 27 27 27 27 27 27 27	1 R 2 R R R R R 1 R R 1 2 R R R R 1 R R 1 2 R R R R	Lamar Baylor Michigan Indiana State Utah State Arkansas North Dakota State San Diego State Rutgers Utah State West Alabama Notre Dame Florida State SMU Ohio State Colorado Indiana Memphis Auburn Louisville Cinicinnati	Shreveport, La. Rockford, Mich. West Des Moines, Iowa Euless, Texas Marrero, La. Spring Lake Park, Minn. Lakewood, Galif. Orange, N.J. Provo, Utah Tallahassee, Fla. Everett, Wash. Pembroke Pines, Fla. Irving, Texas Detroit, Mich. Englewood, N.J. Hamilton, Ohio Humble, Texas Vienna, Ga. Homestead, Fla. Folsom, Galif.	FA:
Practice 111 154 159 159 159 158 159 159 159 159 159 159 159 159 159 159	Squad (16) Begelton, Reggie Black, Henry Braden, Ben Dafney, Dominique Galeai, Tipa Harris, De'Jon Johnson, Zack Pope, Ryan Previlon, Willington Raymond, Dax Roberts, Seth Russell, KeiVarae Samuels, Stanford Scott, Delontae Weber, Mike Winfree, Juwann //NFIN (2) Stepaniak, Simon Taylor, Patrick Reserve (8) Adams, Montravius Burgess, James Deguara, Josiah Ento, Kabion	WR S G TE LB LB G T DL TE WR CB CB DL RB WR DL LB TE CB	6-0 6-0 6-6 6-2 6-5 6-0 6-6 6-7 6-5 5-11 6-1 6-2 6-4 6-2 6-4 6-2	200 204 329 243 229 231 301 320 287 246 211 210 316 217	27 23 26 23 23 23 24 23 26 29 27 21 23 23 24 23 24 25 25 27 21 22 23 23 24 25 25 27 27 27 27 27 27 27 27 27 27 27 27 27	1 R 2 R R R R 1 R R 1 2 R R R 4 4	Lamar Baylor Michigan Indiana State Utah State Utah State Arkansas North Dakota State San Diego State Rutgers Utah State West Alabama Notre Dame Florida State SMU Ohio State Colorado Indiana Memphis Auburn Louisville	Shreveport, La. Rockford, Mich. West Des Moines, Iowa Euless, Texas Marrero, La. Spring Lake Park, Minn. Lakewood, Calif. Orange, N.J. Provo, Utah Tallahassee, Fla. Everett, Wash. Pembroke Pines, Fla. Irving, Texas Detroit, Mich. Englewood, N.J. Hamilton, Ohio Humble, Texas Vienna, Ga. Homestead, Fla. Folsom, Calif. Pine Bluff, Ark.	FA- FA- FA- FA- FA- FA- FA- FA- FA- FA-
Practice 4 14 14 14 14 14 14 14 14 14 14 14 14 1	Squad (16) Begelton, Reggie Black, Henry Braden, Ben Dafney, Dominique Galeai, Tipa Harris, De'Jon Johnson, Zack Pope, Ryan Previlon, Willington Raymond, Dax Roberts, Seth Russell, KeiVarae Samuels, Stanford Scott, Delontae Weber, Mike Winfree, Juwann //NFIN (2) Stepaniak, Simon Taylor, Patrick Reserve (8) Adams, Montravius Burgess, James Deguara, Josiah Ento, Kabion Linsley, Corey Lovett, John	WR S G TE LB LB G T DL TE WR CB DL RB WR	6-0 6-6 6-6 6-2 6-5 6-0 6-6 6-7 6-5 5-10 6-1 6-2 6-4 6-2 6-2 6-4 6-2 6-3	200 204 329 243 229 231 301 320 287 246 211 210 316 217	27 23 26 23 23 23 23 24 23 26 29 27 21 23 23 24 23 24 25 26 29 27 21 23 23 24 24 25 26 27 27 27 27 27 27 27 27 27 27 27 27 27	1 R 2 R R R R R 1 G 4 R R R 1 2 R R R R R R R R R R R R R R R	Lamar Baylor Michigan Indiana State Utah State Arkansas North Dakota State San Diego State Rutgers Utah State West Alabama Notre Dame Florida State SMU Indiana Memphis Auburn Louisville Colorado Ohio State Colorado Ohio State Colorado	Shreveport, La. Rockford, Mich. West Des Moines, Iowa Euless, Texas Marrero, La. Spring Lake Park, Minn. Lakewood, Galif. Orange, N.J. Provo, Utah Tallahassee, Fla. Everett, Wash. Pembroke Pines, Fla. Irving, Texas Detroit, Mich. Englewood, N.J. Hamilton, Ohio Humble, Texas Vienna, Ga. Homestead, Fla. Folsom, Galif.	FA:
Practice 344 441 441 449 650 650 650 650 650 650 650 650 650 650	s Squad (16) Begelton, Reggie Black, Henry Braden, Ben Dafney, Dominique Galeai, Tipa Harris, De' Jon Johnson, Zack Pope, Ryan Previlon, Willington Raymond, Dax Roberts, Seth Russell, KeiVarae Samuels, Stanford Scott, Delontae Weber, Mike Winfree, Juwann //NFIN (2) Stepaniak, Simon Taylor, Patrick Reserve (8) Adams, Montravius Burgess, James Deguara, Josiah Ento, Kabion Linsley, Corey Lovett, John Nickerson, Parry	WR S G TE LB LB G T DL TE WR CB DL RB WR G RB DL LB TE CB C TE CB	6-0 6-6 6-6 6-2 6-5 6-0 6-7 6-5 6-1 6-1 6-4 6-2 6-1 6-2 6-1 6-2 6-1 6-2 6-2 6-2 6-1 6-2 6-2	200 204 329 243 229 231 301 320 287 246 195 246 211 210 316 217 304 236 238 187 301 234 482	27 23 26 23 23 23 24 23 26 29 27 21 23 23 24 23 24 29 27 21 23 24 24 22 24 24 24 24 24 24 24 24 24 24	1 R 2 R R R R R R R R R R R R R R R R R	Lamar Baylor Michigan Indiana State Utah State Utah State Arkansas North Dakota State San Diego State Rutgers Utah State West Alabama Notre Dame Florida State SMU Ohio State SMU Indiana Memphis Auburn Louisville Cincinnati Colorado Ohio State Princeton Tulane	Shreveport, La. Rockford, Mich. West Des Moines, Iowa Euless, Texas Marrero, La. Spring Lake Park, Minn. Lakewood, Calif. Orange, N.J. Provo, Utah Tallahassee, Fla. Everett, Wash. Pembroke Pines, Fla. Irving, Texas Detroit, Mich. Englewood, N.J. Hamilton, Ohio Humble, Texas Vienna, Ga. Homestead, Fla. Folsom, Calif. Pine Bluff, Ark. Boardman, Ohio Hyattsville, Md. Harvey, La.	FA-: FA-: FA-: FA-: FA-: FA-: FA-: FA-:
Practice 34 41 41 63 64 69 69 69 68 68 68 68 68 68 68 68 68 68 68 68 68	Squad (16) Begelton, Reggie Black, Henry Braden, Ben Dafney, Dominique Galeai, Tipa Harris, De'Jon Johnson, Zack Pope, Ryan Previlon, Willington Raymond, Dax Roberts, Seth Russell, KeiVarae Samuels, Stanford Scott, Delontae Weber, Mike Winfree, Juwann //NFIN (2) Stepaniak, Simon Taylor, Patrick Reserve (8) Adams, Montravius Burgess, James Deguara, Josiah Ento, Kabion Linsley, Corey Lovett, John	WR S G TE LB LB G T DL TE WR CB DL RB WR CB DL B TE CB	6-0 6-6 6-6 6-2 6-5 6-0 6-7 6-5 6-1 6-1 6-4 6-2 6-1 6-2 6-1 6-2 6-1 6-2 6-2 6-2 6-1 6-2 6-2	200 204 329 243 229 231 301 320 287 246 211 210 316 217 304 238 187 304 238 187 304 238 318 301 238 301 301 301 301 301 301 301 301 301 301	27 23 26 23 23 23 24 26 29 27 21 23 22 23 24 22 25 26 29 27 21 23 24 24 22 24 24 25 26 26 27 27 27 27 27 27 27 27 27 27 27 27 27	1 R 2 R R R R R 1 R R R 1 2 R R R R 1 2 R R R R	Lamar Baylor Michigan Indiana State Utah State Arkansas North Dakota State San Diego State Rutgers Utah State West Alabama Notre Dame Florida State SMU Indiana Memphis Auburn Louisville Colorado Ohio State Colorado Ohio State Colorado	Shreveport, La. Rockford, Mich. West Des Moines, Iowa Euless, Texas Marrero, La. Spring Lake Park, Minn. Lakewood, Calif. Orange, N.J. Provo, Utah Tallahassee, Fla. Everett, Wash. Pembroke Pines, Fla. Irving, Texas Detroit, Mich. Englewood, N.J. Hamilton, Ohio Humble, Texas Vienna, Ga. Homestead, Fla. Folsom, Calif. Pine Bluff, Ark. Boardman, Ohio Hyattsville, Md.	FA FA FA FA FA FA FA FA
Practice 34 41 41 41 41 41 41 41 41 41 41 41 41 41	Squad (16) Begelton, Reggie Black, Henry Braden, Ben Dafney, Dominique Galeal, Tipa Harris, De'Jon Johnson, Zack Pope, Ryan Previlon, Williington Raymond, Dax Roberts, Seth Russell, KeiVarae Samuels, Stanford Scott, Delontae Weber, Mike Winfree, Juwann //NFIN (2) Stepaniak, Simon Taylor, Patrick Reserve (8) Adams, Montravius Burgess, James Deguara, Josiah Ento, Kabion Linsley, Corey Lovett, John Nickerson, Parry Taylor, Lane	WR S G TELBLE G T DLE WR CB CB LB WR CB CB LB TECB G C TECB G	6-0 6-6 6-2 6-5 6-0 6-6 6-7 6-5 6-2 5-11 6-1 6-5 5-10 6-2 6-2 6-3 6-2 6-3 6-3 6-3 6-3	200 204 329 243 229 231 301 320 287 7246 195 194 187 246 211 210 316 217 304 238 187 301 238 187 301 329 329 329 329 329 329 329 329 329 329	27 23 26 23 23 23 24 23 26 29 27 21 23 23 24 23 24 23 24 27 21 23 24 24 25 26 27 27 21 21 21 21 21 21 21 21 21 21 21 21 21	1 R 2 R R R R R R R R R R R R R R R R R	Lamar Baylor Michigan Indiana State Utah State Arkansas North Dakota State San Diego State Rutgers Utah State West Alabama Notre Dame Florida State SMU Ohio State Colorado Indiana Memphis Auburn Louisville Cincinnati Colorado Ohio State Princeton Tulane Oklahoma State	Shreveport, La. Rockford, Mich. West Des Moines, Iowa Euless, Texas Marrero, La. Spring Lake Park, Minn. Lakewood, Calif. Orange, N.J. Provo, Utah Tallahassee, Fla. Everett, Wash. Pembroke Pines, Fla. Irving, Texas Detroit, Mich. Englewood, N.J. Hamilton, Ohio Humble, Texas Vienna, Ga. Homestead, Fla. Folsom, Calif. Pine Bluff, Ark. Boardman, Ohio Hyattsville, Md. Harvey, La. Arlington, Texas	FA-FA-FA-FA-FA-FA-FA-FA-FA-FA-FA-FA-FA-F
Practice 244 141 144 149 169 169 169 188 189 199 100 11 144 166 188 188 188 189 190 100 177 111 181 183 185 185 185 185 186 188 188 188 188 188 188 188 188 188	Squad (16) Begelton, Reggie Black, Henry Braden, Ben Dafney, Dominique Galeai, Tipa Harris, De'Jon Johnson, Zack Pope, Ryan Previlon, Willington Raymond, Dax Roberts, Seth Russell, KeiVarae Samuels, Stanford Scott, Delontae Weber, Mike Winfree, Juwann VNFIN (2) Stepaniak, Simon Taylor, Patrick Reserve (8) Adams, Montravius Burgess, James Deguara, Josiah Ento, Kabion Linsley, Corey Lovett, John Nickerson, Parry Taylor, Lane	WR S G TE LB LB G T DL TE WR CB DL RB WR G RB DL LB TE CB C TE CB	6-0 6-6 6-2 6-5 6-0 6-6 6-7 6-5 6-2 5-11 6-1 6-5 5-10 6-2 6-2 6-3 6-2 6-3 6-3 6-3 6-3	200 204 329 243 229 231 301 320 287 246 195 246 211 210 316 217 304 236 238 187 301 234 482	27 23 26 23 23 23 24 23 26 29 27 21 23 23 24 23 24 29 27 21 23 24 24 22 24 24 24 24 24 24 24 24 24 24	1 R 2 R R R R R R R R R R R R R R R R R	Lamar Baylor Michigan Indiana State Utah State Utah State Arkansas North Dakota State San Diego State Rutgers Utah State West Alabama Notre Dame Florida State SMU Ohio State SMU Indiana Memphis Auburn Louisville Cincinnati Colorado Ohio State Princeton Tulane	Shreveport, La. Rockford, Mich. West Des Moines, Iowa Euless, Texas Marrero, La. Spring Lake Park, Minn. Lakewood, Calif. Orange, N.J. Provo, Utah Tallahassee, Fla. Everett, Wash. Pembroke Pines, Fla. Irving, Texas Detroit, Mich. Englewood, N.J. Hamilton, Ohio Humble, Texas Vienna, Ga. Homestead, Fla. Folsom, Calif. Pine Bluff, Ark. Boardman, Ohio Hyattsville, Md. Harvey, La.	FA- FA- FA- FA- FA- FA- FA- FA- FA- FA-

ROSTER/NUMERICAL

NO.	NAME	POS	HT.	WT.	AGE	EXP	COLLEGE	HOMETOWN	HOW ACQ.
2	Mason Crosby	K	6-1	207	36	14	Colorado	Georgetown, Texas	D6c-07
6	JK Scott	Р			25	3	Alabama	Denver, Colo.	D5b-18
8 10	Tim Boyle Jordan Love	QB QB		232 219	26 22	3 R	Eastern Kentucky Utah State	Middletown, Conn. Bakersfield, Calif.	FA-18 D1-20
12	Aaron Rodgers	QB			37	16	California	Chico, Calif.	D1-05
13	Allen Lazard	WR		227	24	2	Iowa State	Urbandale, Iowa	FA-18 (PS-Jax.)
16 17	Tavon Austin Davante Adams	WR WR	5-8 6-1	180 215	30 27	8 7	West Virginia Fresno State	Baltimore, Md. Palo Alto, Calif.	FA-20 D2-14
19	Equanimeous St. Brown	WR		214	24	3	Notre Dame	Anaheim, Calif.	D6-18
20	Kevin King	CB			25	4	Washington	Oakland, Calif.	D2a-17
23 24	Jaire Alexander Raven Greene	CB S	5-10 5-11		23 25	3	Louisville James Madison	Charlotte, N.C. Virginia Beach, Va.	D1-18 FA-18
25	Will Redmond	S	5-11		26	5	Mississippi State	Memphis, Tenn.	FA-18
26	Darnell Savage	S	5-11		23	2	Maryland	Bear, Del.	D1b-19
29	Ka'dar Hollman	CB	6-0		26	2	Toledo	Burlington, N.J.	D6a-19 D4b-17
30 31	Jamaal Williams Adrian Amos	RB S	6-0 6-0		25 27	4 6	Brigham Young Penn State	Fontana, Calif. Baltimore, Md.	UFA-19 (CHI)
32	Tyler Ervin	RB	5-10		27	5	San Jose State	Colton, Calif.	W (JAX)-19
33	Aaron Jones	RB	5-9		26	4	Texas-El Paso	El Paso, Texas	D5b-17
36 37	Vernon Scott Josh Jackson	S CB		202 196	23 24	R 3	TCU Iowa	Arlington, Texas Corinth, Texas	D7a-20 D2-18
39	Chandon Sullivan	CB	5-11		24	3	Georgia State	Winder, Ga.	FA-19
42	Oren Burks	LB			25	3	Vanderbilt	Lorton, Va.	D3-18
43	Hunter Bradley	LS			26	3 2	Mississippi State	Collierville, Tenn.	D7b-18
44 51	Ty Summers Krys Barnes	LB LB	6-1 6-2	241 229	24 22	R	TCU UCLA	San Antonio, Texas Bakersfield, Calif.	D7-19 FA-20
52	Rashan Gary	LB		277	23	2	Michigan	Paramus, N.J.	D1a-19
53	Jonathan Garvin	LB	6-4	257	21	R	Miami	Lake Worth, Fla.	D7b-20
54 55	Kamal Martin 7a'Darius Smith	LB LB	6-3 6-4	240 272	22 28	R 6	Minnesota Kentucky	Burnsville, Minn. Greenville, Ala.	D5-20 UFA-19 (BAL)
56	Randy Ramsey	LB			25	1	Arkansas	Fort Lauderdale, Fla.	FA-19
58	Christian Kirksey	LB	6-2	235	28	7	Iowa	St. Louis, Mo.	FA-20
62	Lucas Patrick	G	6-3	313	27	4	Duke	Brentwood, Tenn.	FA-16
69 71	David Bakhtiari Rick Wagner	T	6-4 6-6	310 315	29 31	8	Colorado Wisconsin	San Mateo, Calif. West Allis, Wis.	D4a-13 FA-20
73	Yosh Nijman	Ť	6-7	314	24	1	Virginia Tech	Maplewood, N.J.	FA-19
74	Elgton Jenkins	G	6-5	311	24	2	Mississippi State	Clarksdale, Miss.	D2-19
76 77	Jon Runyan Billy Turner	G G/T	6-4 6-5	307 310	23 29	R 7	Michigan North Dakota State	Philadelphia, Pa. Arden Hills, Minn.	D6a-20 UFA-19 (DEN)
79	Anthony Rush	DT	6-4	361	24	2	Alabama-Birmingham	Cary, N.C.	W (CHI)-20
83	Marquez Valdes-Scantling		6-4	206	26	3	South Florida	St. Petersburg, Fla.	D5c-18
85	Robert Tonyan	TE	6-5	237	26	3	Indiana State	McHenry, III.	FA-17
86 87	Malik Taylor Jace Sternberger	WR TE	6-1 6-4	220 251	24 24	1 2	Ferris State Texas A&M	Montrose, Mich. Kingfisher, Okla.	FA-19 D3-19
89	Marcedes Lewis	TE		267	36	15	UCLA	Long Beach, Calif.	FA-18
91	Preston Smith	LB	6-5	265	28	6	Mississippi State	Stone Mountain, Ga.	UFA-19 (WAS)
93 94	Billy Winn Dean Lowry	DL DL	6-4 6-6	305 296	31 26	8 5	Boise State Northwestern	Las Vegas, Nev. Rockford, III.	FA-20 D4b-16
95	Tyler Lancaster	DL	6-3	313	26	3	Northwestern	Plainfield, III.	FA-18
96	Kingsley Keke	DL		288	24	2	Texas A&M	Richmond, Texas	D5-19
97	Kenny Clark	DL	6-3	314	25	5	UCLA	Rialto, Calif.	D1-16
Practice 11	e Squad (16) Seth Roberts	WR	6-2	195	29	6	West Alabama	Tallahassee, Fla.	FA-20
34	KeiVarae Russell	CB	5-11	194	27	4	Notre Dame	Everett, Wash.	FA-20
38	Mike Weber	RB	5-10		23	1	Ohio State	Detroit, Mich.	FA-20
41 46	Henry Black Stanford Samuels	S CB	6-0 6-1		23 21	R R	Baylor Florida State	Shreveport, La. Pembroke Pines, Fla.	FA-20 FA-20
49	Dominique Dafney	TE	6-2		23	R	Indiana State	West Des Moines, Iowa	FA-20
50	Tipa Galeai	LB	6-5	229	23	R	Utah State	Euless, Texas	FA-20
59	De'Jon Harris	LB	6-0		23	R	Arkansas	Marrero, La.	FA-20
64 68	Ben Braden Zack Johnson	G G	6-6 6-6		26 23	2 R	Michigan North Dakota State	Rockford, Mich. Spring Lake Park, Minn.	FA-20 FA-20
78	Ryan Pope	Ť			24	1	San Diego State	Lakewood, Calif.	FA-20
80	Dax Raymond	TE	6-5		26	1	Utah State	Provo, Utah	FA-20
84 88	Reggie Begelton Juwann Winfree	WR WR	6-0 6-1		27 24	1 2	Lamar Colorado	Beaumont, Texas Englewood, N.J.	FA-20 FA-20
98	Delontae Scott	DL	6-5		23	R	SMU	Irving, Texas	FA-20
99	Willington Previlon	DL	6-5		23	R	Rutgers	Orange, N.J.	FA-20
Reserve	e/NFIN (2)								
27	Patrick Taylor Simon Stepaniak	RB		217		R	Memphis	Humble, Texas Hamilton, Ohio	FA-20 D6c-20
72		G	0-4	316	23	R	Indiana	Hallilloll, Ollio	D6C-20
Injured 35	Reserve (8) Parry Nickerson	CR	5-10	182	26	3	Tulane	Harvey, La.	FA-20
45	John Lovett	TE	6-2		24	2	Princeton	Hyattsville, Md.	W (KC)-20
48	Kabion Ento	CB	6-1		24	1	Colorado	Pine Bluff, Ark.	FÁ-19
57 63	James Burgess Corey Linsley	LB C	6-0 6-3		26 29	4 7	Louisville Ohio State	Homestead, Fla. Boardman, Ohio	FA-20 D5a-14
65	Lane Taylor	G	6-3		31	8	Oklahoma State	Arlington, Texas	FA-13
81	Josiah Deguara	TE	6-2	238	23	R	Cincinnati	Folsom, Calif.	D3-20
90	Montravius Adams	DL	6-4	304	25	4	Auburn	Vienna, Ga.	D3-17
Reserve 28	e/COVID-19 (1) AJ Dillon	RB	6-0	247	22	R	Boston College	Groton, Mass.	D2-20
Reserve	e/Opt-Out (1)								
11	Devin Funchess	WR	6-4	225	26	6	Michigan	Farmington Hills, Mich.	UFA-20 (IND)
							-		

ROSTER/POSITIONAL

QUARTERBACKS (3)	
8 Boyle, Tim	10 Love, Jordan QB
12 Rodgers, AaronQB	το 2010, 001 αμπ
DUMANNO DAGGO (O)	
RUNNING BACKS (3) 30 Williams, JamaalRB	32 Ervin, Tyler RB
33 Jones, Aaron	32 EIVIII, Tylei ND
00 00100,7 (0.101)	
WIDE RECEIVERS (6)	
13 Lazard, Allen WR	16 Austin, Tavon WR
17 Adams, Davante WR 83 Valdes-Scantling, Marquez WR	19 St. Brown, Equanimeous WR 86 Taylor, Malik WR
Values obtaining, Marquez	oo raylor, Maiik
TIGHT ENDS (3)	
85 Tonyan, Robert TE	87 Sternberger, Jace TE
89 Lewis, Marcedes TE	
OFFENSIVE LINE (7)	
62 Patrick, Lucas	69 Bakhtiari, David T
71 Wagner, Rick T	73 Nijman, Ýosh T
74 Jenkins, Elgton G 77 Turner, Billy G/T	76 Runyan, Jon G
77 Turrier, Billy	
LINEBACKERS (10)	
42 Burks, Oren LB	44 Summers, TyLB
51 Barnes, Krys LB 53 Garvin, Jonathan LB	52 Gary, Rashan LB 54 Martin, Kamal LB
55 Smith, Za'Darius LB	56 Ramsey, Randy LB
58 Kirksey, Christian LB	91 Smith, Preston LB
DEFENSIVE DARWO (40)	
DEFENSIVE BACKS (10)	22 Alayandar Jaira CD
20 King, Kevin CB 24 Greene, Raven S	23 Alexander, Jaire
26 Savage, Darnell S	29 Hollman, Ka'dar CB
31 Amos, Adrian S	36 Scott, Vernon
37 Jackson, JoshCB	39 Sullivan, Chandon CB
DEFENSIVE LINE (6)	
79 Rush, Anthony DT	93 Winn, Billy DL
94 Lowry, Dean DL	95 Lancaster, Tyler DL
96 Keke, Kingsley DL	97 Clark, Kenny DL
SPECIALISTS (3)	
2 Crosby, Mason K 43 Bradley, Hunter LS	6 Scott, JK P

ROSTER/HOW BUILT

		IVOO I E	MIN DO	161	
YEAR	DRAFTEES (28)	FREE AGENTS (13)	COLLEGE FREE AGENTS (7)	TRADES/WAIVERS (2)	PRACTICE SQUAD (1)
2005	QB A. Rodgers (1)				
2007	K M. Crosby (6c)				
2013	T D. Bakhtiari (4a)				
2014	WR D. Adams (2)				
2016	DL K. Clark (1) DL D. Lowry (4b)		G L. Patrick (FA-16)		
2017	CB K. King (2a) RB J. Williams (4b) RB A. Jones (5b)	TE R. Tonyan (FA-17)			
2018	CB J. Alexander (1) CB J. Jackson (2) LB O. Burks (3) P J. Scott (5b) WR M. Valdes-Scantling (5c) WR E. St. Brown (6) LS H. Bradley (7b)	TE M. Lewis (FA-18) S W. Redmond (FA-18)	QB T. Boyle (FA-18) S R. Greene (FA-18) DL T. Lancaster (FA-18)		WR A. Lazard (FA-18 PS- Jax.)
2019	LB R. Gary (1a) S D. Savage (1b) G E. Jenkins (2) TE J. Sternberger (3) DL K. Keke (5) CB K. Hollman (6a) LB T. Summers (7)	S A. Amos (UFA-19 CHI) LB P. Smith (UFA-19 WAS) LB Z. Smith (UFA-19 BAL) CB C. Sullivan (FA-19) WR M. Taylor (FA-19) G/T B. Turner (UFA-19 DEN)	T Y. Nijman (FA-19) LB R. Ramsey (FA-19)	RB T. Ervin (W JAX -19)	
2020	QB J. Love (1) LB K. Martin (5) G J. Runyan (6a) S V. Scott (7a) LB J. Garvin (7b)	WR T. Austin (FA-20) LB C. Kirksey (FA-20) T R. Wagner (FA-20) DL B. Winn (FA-20)	LB K. Barnes (FA-20)	DT A. Rush (W CHI -20)	

DEPTH CHART

Unofficial. Dec. 8, 2020

			,	SELENSE		
WR:	17	Davante Adams	19	Equanimeous St. Brown	86	Malik Taylor
LT:	69	David Bakhtiari	73	Yosh Nijman		
LG:	62	Lucas Patrick	<u>76</u>	Jon Runyan		
C:	74	Elgton Jenkins	62	Lucas Patrick		
RG:	77	Billy Turner	<u>76</u>	Jon Runyan		
RT:	71	Rick Wagner	77	Billy Turner		
TE:	89	Marcedes Lewis	87	Jace Sternberger		
TE:	85	Robert Tonyan				
WR:	13	Allen Lazard	83	Marquez Valdes-Scantling	16	Tavon Austin
QB:	12	Aaron Rodgers	8	Tim Boyle	<u>10</u>	Jordan Love
RB:	33	Aaron Jones	30	Jamaal Williams	32	Tyler Ervin
			I	DEFENSE		
DE:	94	Dean Lowry	95	Tyler Lancaster		
NT:	97	Kenny Clark	79	Anthony Rush		
DE:	96	Kingsley Keke	93	Billy Winn		
OLB:	91	Preston Smith	52	Rashan Gary	<u>53</u>	Jonathan Garvin
ILB:	58	Christian Kirksey	<u>51</u>	Krys Barnes	42	Oren Burks
ILB:	<u>54</u>	Kamal Martin	44	Ty Summers		
OLB:	55	Za'Darius Smith	56	Randy Ramsey		
CB:						
OD.	23	Jaire Alexander	39	Chandon Sullivan	29	Ka'dar Hollman
CB:	23 20	Jaire Alexander Kevin King	39 37	Chandon Sullivan Josh Jackson	29	Ka'dar Hollman
					29 <u>36</u>	Ka'dar Hollman Vernon Scott

SPECIAL TEAMS

P:	6	JK Scott		
H:	6	JK Scott		
PR:	32	Tyler Ervin	16	Tavon Austin
KR:	32	Tyler Ervin	16	Tavon Austin

43 Hunter Bradley ## Rookies are underlined ##

2 Mason Crosby

K:

COACH LOCATIONS AT LAMBEAU FIELD

- ▶ Coaches' Box: Butch Barry (senior analyst), Luke Butkus (assistant offensive line), Wendel Davis (defensive quality control), Ryan Downard (assistant defensive backs), Nathaniel Hackett (offensive coordinator), Kevin Koger (offensive quality control), Connor Lewis (offensive quality control), Christian Parker (defensive quality control) and Rayna Stewart (special teams quality control).
- ► Sideline: Maurice Drayton (assistant special teams), Luke Getsy (quarterbacks/passing game coordinator), Jerry Gray (defensive backs), Ruvell Martin (coaching assistant - minority fellowship), Shawn Mennenga (special teams coordinator), Jerry Montgomery (defensive line), Kirk Olivadotti (inside linebackers), Justin Outten (tight ends), Mike Pettine (defensive coordinator), Ben Sirmans (running backs), Mike Smith (outside linebackers), Adam Stenavich (offensive line) and Jason Vrable (wide receivers).

*Locations may vary in away stadiums

GAME-BY-GAME STARTERS

						2020 REG	ULAR SEASO	IN						
						OF	FENSE							
DATE	OPPONENT	WR	TE	LT	LG	С	RG	RT	TE	WR	WR	QB	RB	RB
9/13	at Minnesota	D. Adams	M. Lewis	D. Bakhtiari	L. Patrick	C. Linsley	L. Taylor	E. Jenkins	J. Deguara	A. Lazard		A. Rodgers	A. Jones	
9/20	Detroit	D. Adams	M. Lewis	D. Bakhtiari	E. Jenkins	C. Linsley	L. Patrick	R. Wagner	R. Tonyan	A. Lazard		A. Rodgers	A. Jones	
9/27	at New Orleans	M. Valdes-Scantling	M. Lewis	D. Bakhtiari	E. Jenkins	C. Linsley	L. Patrick	B. Turner	R. Tonyan	A. Lazard		A. Rodgers	A. Jones	
10/5	Atlanta	M. Taylor		D. Bakhtiari	E. Jenkins	C. Linsley	L. Patrick	B. Turner	R. Tonyan	M. Valdes-Scantling		A. Rodgers	A. Jones	J. Williams
10/18	at Tampa Bay	D. Adams	M. Lewis	D. Bakhtiari	E. Jenkins	C. Linsley	L. Patrick	B. Turner	R. Tonyan	M. Valdes-Scantling		A. Rodgers	A. Jones	
10/25	at Houston	D. Adams	M. Lewis	B. Turner	E. Jenkins	C. Linsley	L. Patrick	R. Wagner	R. Tonyan	M. Valdes-Scantling		A. Rodgers	J. Williams	
11/1	Minnesota	D. Adams	M. Lewis	B. Turner	E. Jenkins	C. Linsley	L. Patrick	R. Wagner	R. Tonyan	M. Valdes-Scantling		A. Rodgers	J. Williams	
11/5	at San Francisco	D. Adams	M. Lewis	B. Turner	E. Jenkins	C. Linsley	L. Patrick	R. Wagner	R. Tonyan	M. Valdes-Scantling		A. Rodgers	A. Jones	
11/15	Jacksonville	D. Adams	M. Lewis	D. Bakhtiari	E. Jenkins	C. Linsley	L. Patrick	B. Turner	R. Tonyan	M. Valdes-Scantling		A. Rodgers	A. Jones	
11/22	at Indianapolis	D. Adams	M. Lewis	D. Bakhtiari	E. Jenkins	C. Linsley	L. Patrick	B. Turner		M. Valdes-Scantling	E. St. Brown	A. Rodgers	A. Jones	
11/29	Chicago	D. Adams	M. Lewis	D. Bakhtiari	E. Jenkins	C. Linsley	L. Patrick	B. Turner		M. Valdes-Scantling	A. Lazard	A. Rodgers	A. Jones	
12/6	Philadelphia	D. Adams	M. Lewis	D. Bakhtiari	L. Patrick	E. Jenkins	B. Turner	R. Wagner		M. Valdes-Scantling	A. Lazard	A. Rodgers	A. Jones	
12/13	at Detroit													
12/19	Carolina		-	-								-	-	
12/27	Tennessee		-	-						-		-	-	
1/3	at Chicago												-	

							GULAR SEASO	JN						
	,						EFENSE							
DATE	OPPONENT	DE	NT	DE	OLB	OLB	ILB	ILB	OLB	СВ	СВ	СВ	S	s
9/13	at Minnesota	D. Lowry	K. Clark	K. Keke	-	P. Smith	C. Kirksey	K. Barnes	Z. Smith	J. Alexander	K. King		A. Amos	D. Savage
9/20	Detroit	D. Lowry	T. Lancaster	K. Keke	-	P. Smith	C. Kirksey	-	Z. Smith	J. Alexander	K. King	C. Sullivan	A. Amos	D. Savage
9/27	at New Orleans	D. Lowry	T. Lancaster		R. Gary	P. Smith	C. Kirksey	K. Barnes	Z. Smith	J. Alexander	K. King		A. Amos	D. Savage
10/5	Atlanta	D. Lowry	T. Lancaster	K. Keke	-	P. Smith	K. Barnes	T. Summers	Z. Smith	J. Alexander	K. King		A. Amos	D. Savage
10/18	at Tampa Bay	D. Lowry	K. Clark	K. Keke	-	P. Smith	K. Barnes		Z. Smith	J. Alexander	J. Jackson	C. Sullivan	A. Amos	D. Savage
10/25	at Houston	D. Lowry	K. Clark		-	P. Smith	K. Barnes	K. Martin	Z. Smith	J. Alexander	J. Jackson	C. Sullivan	A. Amos	W. Redmond
11/1	Minnesota	D. Lowry	K. Clark	K. Keke		P. Smith	K. Barnes	K. Martin	Z. Smith	J. Alexander	J. Jackson		A. Amos	D. Savage
11/5	at San Francisco	D. Lowry	K. Clark	K. Keke	-	P. Smith	K. Barnes	-	Z. Smith	J. Alexander	J. Jackson	C. Sullivan	A. Amos	D. Savage
11/15	Jacksonville	D. Lowry	K. Clark	K. Keke		P. Smith	C. Kirksey		Z. Smith	C. Sullivan	J. Jackson	K. Hollman	A. Amos	D. Savage
11/22	at Indianapolis	D. Lowry	K. Clark			P. Smith	C. Kirksey	K. Martin	Z. Smith	J. Alexander	K. King	C. Sullivan	A. Amos	D. Savage
11/29	Chicago	D. Lowry	K. Clark		-	R. Gary	C. Kirksey	K. Martin	Z. Smith	J. Alexander	K. King	C. Sullivan	A. Amos	D. Savage
12/6	Philadelphia	D. Lowry	K. Clark		-	R. Gary	C. Kirksey	K. Martin	Z. Smith	J. Alexander	K. King	C. Sullivan	A. Amos	D. Savage
12/13	at Detroit	-												-
12/19	Carolina	-			-									-
12/27	Tennessee	-												-
1/3	at Chicago	-	-		-			-		-	-			-

Rookies underlined.

Part		lor:					SON G										0.50				
D. Alleanes Will. Will. Will. Store P.	PLAYERS	@ MIN 9/13	DET 9/20	@ NO 9/27	ATL 10/5	@ TB 10/18	@ HOU 10/25	MIN 11/1	@ SF 11/5	JAX 11/15	@ IND 11/22	CHI 11/29	PHI 12/6	@ DET 12/13				GP	GS	DNP	IN
Alexander Call Ca	D. Adams													-	-	-	-	10		0	2
A. Ames	M. Adams	GXGI	Р	Р	Р	P	Р	Р	Р	Р	GXGI	IR	IR	-	-	-	-	8	0	0	2
Material	J. Alexander	CB	СВ	CB	CB	СВ	CB	CB	CB	GXGI	CB	СВ	СВ	-	-	-	-		11	0	1
Deathwith	A. Amos	S	S	S	S	S	S	S	S	S	S	S	S	-	-	-	-			0	0
D. Babeland CT CT CT CT CT CT CT C	T. Austin	Λ	Λ	Λ	Λ	Λ	٨	NOT	NOT	NOT	NOT	NOT	N	-	-	-	-	0	0	0	1
September PS PS PS PS PS PS PS P	D. Bakhtiari	LT		LT	LT	LT	GXGI	GXGI	GXGI	LT	LT	LT	LT	-	-	-	-	9	9	0	3
R. Begelston SS PS PS PS PS PS PS P		ILB	P	ILB	ILB				ILB			R/C19	P	-	-	-	-	9		0	0
Healest		PS	PS	PS	Р	PS	PS	PS	PS	PS	PS	PS	PS	-	-		-	1	0	0	0
	H. Black	PS	PS	PS	PS	PS	Р	Р	P	Р	PS	PS	PS	-	-	-	-	4		0	0
Bender NOT N	T. Boyle	Р	P	X	Р	Р	Р	Х	Р	X	Х	Р	Х	-	-		-	7	0	5	0
Bradeley		NOT	NOT		NOT	NOT	Х		P			PS		-	-		-		0		0
Burges		P	P	P		P	P	P	P	P	P	P	P	-	-		-	12	0	0	0
Depty P P P P P P P P P																					0
Clark			P	P													-		-		1 -
M. Decady																	-				
D. Daffely MOT MOT MOT MOT MOT PS														-			-	_	-	-	
Degularia TE DRG GRG P P R R R R R R R R														-			-				
A. Dilloch P P P P P P P P RC19		,,,,,				, ,	, .				, ,	, ,		-	-		-		_		
Entering P P P P P Color Gall F F F F F F F F F														-	-		-				
F. From P P P P P F. GAG GAG P P P P P F. GAG GAG P P P P P D D D D D														-	-		-				
Tables														-	-	-	-			_	0
	T. Ervin													-	-	-	-				4
R. Gays P P P OLS GXGI P P P P P P P P P P P P P P P P P P P	T. Galeai													-	-	-	-				0
R. Clarger	J. Garvin													-	-	-	-	_			4
R. Greene CAZG P	R. Gary	P	Р	OLB	GXGI	Р	Р	Р	Р	Р		OLB	OLB	-	-	-	-	11	3	0	1
	R. Greene	GXGI	P	Р		P		GXGI	Р	Р	Р	P		-	-	-	-	10			2
D. Harris			PS	PS	PS	PSIR	PSIR		PSIR	PSIR	PSIR	PSIR	PSIR	-	-		-			0	0
K. Hollman																	-				0
								P					P				-				1
Elesting RT LG C C C C	N. HUIIIIIdii													-		-					
72 Johnson														-							
Magnes M														-	-	-	-				
Methods De De De De De De De D														-	-	-	-				
Compage Comp														-							
C. Giffsey ILB ILB <t< td=""><td>K. Keke</td><td></td><td></td><td></td><td></td><td></td><td></td><td></td><td></td><td></td><td></td><td></td><td></td><td>-</td><td>-</td><td></td><td>-</td><td></td><td></td><td></td><td>0</td></t<>	K. Keke													-	-		-				0
I. Lancaster P NT NT NT NT P CXGI P P P P P P P P P 11 3 0 0 1	K. King	CB	CB	CB		GXGI	GXGI	GXGI	GXGI	GXGI	CB		CB	-	-		-				5
A. Lazard	C. Kirksey	ILB	ILB	ILB						ILB	ILB	ILB	ILB	-	-		-	7		0	0
A. Lazard WR WR WR WR WR WR WR W	T. Lancaster	Р	NT	NT	NT	P	GXGI	Р	P	P	Р	P	P	-	-	-	-	11	3	0	1
M. Lewis	A. Lazard	WR	WR	WR	IR	IR	IR	IR	IR	IR	Р	WR	WR	-	-	-	-	6	5	0	0
C. C			TE	TE	GXGI		TE	TE	TE		TE			-	-	-	-	11		0	1
J.Love		С	С	С	С	С	С	С	С	С	С	С	IR	-	-		-	11	11	0	0
Description P														-			-				12
D. Lowry DE DE DE DE DE DE DE D														-	-		-				
K. Martin R. M. R. M. R. M. R. M. M. R. M. M. R. M. M. B. M. B. M. C. D. P. M. B. M. B. M. B. M. N. N. N. N. N. P. M. R. M. M. R. M. M. N. N. P. M. R. M. M. M. P. M. M. R. M. M. M. P. M. M. R. M. M. M. P.			DE.	DE.				ne .									-				0
P. Mickerson N. N. N. N. N. N. P. P. R.														-	-	-	-			_	
Y. Nijinan														-	-	-	-			_	
L Patrick LG RG RG RG RG RG RG RG														-	-		-				
R. Pope A PS														-	-	-	-				
M. Previlion		LG												-	-		-			"	
R. Ramsey GXGI GXGI GXGI P P P N P P P P P P P P P P P P P P P		, A												-	-	-	-				
D. Raymond NOT NOT NOT NOT NOT NOT NOT NOT NOT PS PS PS PS PS PS PS P														-	-		-				0
M. Redmond	R. Ramsey													-	-		-				
S. Roberts A A A A A A A A A A A A A A A A A A A	D. Raymond													-	-		-		0	_	0
Note	W. Redmond			P				P	GXGI	GXGI	P		P	-	-	-	-	10	1	0	2
Runyan	S. Roberts	٨	Λ	Λ.	Λ	Λ	Λ	٨	Λ	Λ	Λ	٨	PS	-	-	-	-	0	0	0	0
J. Runyana P.	A. Rodgers	QB	QB	QB	QB	QB	QB	QB	QB	QB	QB	QB	QB	-	-	-	-	12	12	0	0
A. Russell		Р	P	Р	Р	Р	Р	Р	P	Р	Р	Р	Р	-	-		-	12	0	0	0
X. Russell NOT NOT NOT NOT NOT NOT NOT PS PS PS P P PS PS PS 1 0 0 0 0 0 0 S. Samuels PS		٨	Λ	Λ	Λ	Λ	Λ	Λ	Λ	Λ	Λ	#	N	-	-	-	-	0	0	0	1
S. Samuels PS		NOT	NOT	NOT	NOT	NOT	NOT	PS	PS	Р	PS	PS	PS	-	-	-	-			0	0
D. Savage S S S S S S S S S S S S S S S S S S S	S. Samuels									P					-		-				0
D. Scott																					1
J. Scott																					0
N. Scott P P P P P P P P P P P P P P P P P P														-	-	-	-				
P. Smith OLB														-			-				
E. Smith OLB OL																	-				
E. St. Brown G/GI / R														-	-	-	-				
S. Stepaniak RAMFIN RAM	Z. Smith													-	-		-				
J. Sternberger P P P P P P P P P P P P P P P P P P P	E. St. Brown													-	-	-	-				1
C. Sullivan P CB P P CB CB CB P CB	S. Stepaniak													-	-	-	-				0
C. Sullivan P CB P P CB CB CB CB P CB CB CB CB C C C C C C CB C CB C	J. Sternberger														-		-				0
T. Summers	C. Sullivan													-	-	-	-		8		0
LTaylor RG GXGI NB	T. Summers	P	P	P	ILB	P	Р	Р	Р	P	Р	Р	P	-	-	-	-	12	1		0
M. Taylor P P P WR P P P P P P P P P P P P P P P		RG	GXGI	IR		IR		IR	IR	IR	IR		IR	-	-		-		1		1
P. Taylor RAWEN RA		P	P	P	WR	Р	Р	Р	P	P	Р	Р	Р	-	-	-	-	12	1		0
R. Torryan P TE P P P P		R/NFIN	R/NFIN	R/NFIN		R/NFIN	R/NFIN	R/NFIN	R/NFIN	R/NFIN	R/NFIN	R/NFIN	R/NFIN		-		-				0
B. Turner														-							0
M. Valdes-Scantling P P WR														-							1
R. Wagner P RT P P P RT RT RT P P P P RT		41.141.												_	-	_	-				
M. Weber NOT														-	-						
D. Williams PS															-		-			_	
J. Williams P P RB P RB RB RB R/C19 P P P - - - - 11 3 0 0 J. Winfree NOT NOT NOT PS PS PS PS PS PS - - - - - 1 0 0 0			-												-		-				0
J. Winfree NOT NOT NOT PS PS PS PS PS P PS PS 1 0 0 0	D. Williams	, ,	, ,	, , ,	, ,			, ,		, 0,,,,	, 0,,,,	, 0,,,,	, 0,,,,	-	-	-	-	ı -			0
	J. Williams													-	-	-	-				0
B. Winn NOT PS P P PS P N N N P P P - - - - 6 0 0 3	J. Winfree													-	-	-	-		-	-	0
	B. Winn	NOT	PS	Р	Р	PS	Р	N	N	N	Р	Р	P	-	-		-	6	0	0	3

CAPS=Starter, GXGI=Game Inactive/Injury, P=Player was a substitution, N=On Inactive List, X=Did Not Play (Non-injury), IR=Injured Reserve, RC19=Reserve/COVID-19, NOT=Not on Roster, PS=Practice Squad, PSIR=Practice Squad/Injured Reserve, R/NFIN=Reserve/NFIN, #=Roster Exemption, ^=With Other Team

WEEKLY INACTIVES

9/13	at	Minnesota:	M. Adams, R. Greene, J. Love, P. Nickerson, R. Ramsey, E. St. Brown, B. Turner
9/20	aı	Detroit:	K. Clark, J. Deguara, J. Love, P. Nickerson, R. Ramsey, L. Taylor
9/27	at	New Orleans:	D. Adams, K. Clark, J. Deguara, J. Love, P. Nickerson, R. Ramsey
10/5		Atlanta:	D. Adams, K. Clark, R. Gary, J. Love, M. Lewis, P. Nickerson
10/18	at	Tampa Bay:	T. Ervin, K. King, J. Love
10/25	at	Houston:	D. Bakhtiari, T. Ervin, A. Jones, K. King, T. Lancaster, J. Love, D. Savage
11/1		Minnesota:	D. Bakhtiari, R. Greene, A. Jones, K. King, J. Love, R. Ramsey, B. Winn
11/5	at	San Francisco:	D. Bakhtiari, K. King, J. Love, W. Redmond, V. Scott, B. Winn
11/15		Jacksonville:	J. Alexander, J. Garvin, K. King, J. Love, W. Redmond, D. Shepherd, B. Winn
11/22	at	Indianapolis:	M. Adams, T. Ervin, J. Garvin, K. Hollman, D. Kaser, J. Love
11/29		Chicago:	T. Ervin, J. Garvin, J. Jackson, J. Love
12/6		Philadelphia:	T. Austin, J. Garvin, J. Jackson, J. Love, A. Rush
12/13	at	Detroit:	
12/19 or 12/20		Carolina:	
12/27		Tennessee:	
1/3/21	at	Chicago:	


SEASON TOTALS: D. Adams, (2), M. Adams (2), J. Alexander (1), T. Austin (1), D. Bakhtiari (3), K. Clark (3),

J. Deguara (2), T. Ervin (4), J. Garvin (4), R. Gary (1), R. Greene (2), K. Hollman (1), J. Jackson (2),

A. Jones (2), D. Kaser (1), K. King (5), T. Lancaster (1), M. Lewis (1), J. Love (12), P. Nickerson (4),

R. Ramsey (4), W. Redmond (2), A. Rush (1), D. Savage (1), V. Scott (1), D. Shepherd (1),

E. St. Brown (1), L. Taylor (1), B. Turner (1), B. Winn (3)



Supplemental Stats



GREEN BAY PACKERS / REGULAR SEASON WEEK 13 / THROUGH SUNDAY, DECEMBER 6, 2020

				_														
WON 9,	LOST 3						MATT LA	FLEUR	(12 (GAMES)	RUSHING	NO.	YI		AVG	LONG		TD
09/13	W 43-34		at Min	nesot	а						A. Jones	145	75		5.2	77t		7
09/20	W 42-21		Detroi								J. Williams	103	43		4.2	25		2
09/27	W 37-30		at Nev	/ Orle	ans						A. Dillon	23	9		4.2	20		0
10/05	W 30-16	1	Atlanta	a							A. Rodgers	23 13	8		3.8 5.2	13 21		1
10/18	L 10-38		at Tan		ау	15,54					T. Ervin A. Lazard	2	1		8.5	19		0
10/25	W 35-20		at Hou	ıston		12,61	8				M. Valdes-Scantling	3		9	3.0	9		0
11/01	L 22-28		Minne								M. Taylor	1			9.0	9		0
11/05	W 34-17		at San								D. Williams	2		ŝ	4.0	5		0
11/15	W 24-20		Jacks				_				E. St. Brown	1	-		7.0	7		Ö
11/22	L 31-34 (0 W 41-25		at Indi		olis	12,49	5				J. Lovett	3			2.0	4		Ö
11/29	** 41 20		Chicaç								T. Boyle	10	-	6	-0.6	0		0
12/06	W 30-16		Philad	elphia	l						TEAM	329	1,4	190	4.5	77t		10
			202	O TEA	M ST	ATISTICS					OPPONENTS	297	1,3		4.6	57		11
								GB		OPP.								
FIRST D	OWNS							268		249	RECEIVING	TAR	NO.	YDS	AVG	LON	G	TD
	Rushing)						80		89	D. Adams	110 47	84 41	1,029 497	12.3 12.1	49 45		13
	Passing							166		138	R. Tonyan	47	36	279	7.8	45 30		8
	Penalty							22		22	A. Jones J. Williams	33	29	279	7.7	29		2
	Third D							68/142		3/137	M. Valdes-Scantling	53	25	518	20.7			4
	Third D							47.9%	3	8.7%	A. Lazard	31	22	345	15.7	701		3
	Fourth I							12/19	_	8/15	J. Sternberger	15	12	114	9.5	27		1
	Fourth I	Jown	Efficie	ency				63.2%		3.3%	T. Ervin	15	11	84	7.6	24		Ö
TOTAL	IET YARDS							4,759		4,071	M. Lewis	15	8	92	11.5	36		3
	Avg. Pe		ie					396.6		339.3	D. Shepherd	8	5	46	9.2	19		0
	Total Pl Avg. Pe							758 6.3		721 5.6	E. St. Brown	10	5	81	16.2	24		ō
NET VAL	AVG. PE RDS RUSHING	r Play						1,490		5.6 1,375	M. Taylor	6	5	66	13.2	26		1
NEI IAI	Avg. Pe	r Com						124.2		114.6	J. Deguara	2	1	12	12.0	12		0
	Total Ri		le					329		297	A. Dillon	1	1	16	16.0	16		0
	Avg. Pe		h					4.5		4.6	A. Rodgers	1	1	-6	-6.0	-6		0
NET YAR	RDS PASSING							3,269		2,696	TEAM	395	286	3,395	11.9	78t		36
	Ava. Pe	r Gam	ie					272.4		224.7	OPPONENTS	379	254	2,889	11.4	52t		21
	Sacked/							14/126	3	1/193	INTERCEPTIONS	NO.	YE	10	AVG	LONG		TD
	Gross Y							3,395		2,889	D. Savage	3	4		1.3	4		0
	Attempt	s/Con	npletio	ons			4	15/286	39	3/254	A. Amos	1	2	3	23.0	23		Ö
	Pct. of (Compl	letion					68.9%	6	4.6%	R. Greene	1	- 1		17.0	17		0
	Had Inte	ercept	ed					4		8	C. Kirksev	1	8	3	8.0	8		ō
PUNTS/	AVERAGE						3	86/45.3	44	/44.6	C. Sullivan	1	7	,	7.0	7t		1
	Net Pun	iting A	iverag	e				35.6		41.9	J. Alexander	1	-4	4	-4.0	-4		0
	ETURN/AVG.							8/4.9		/19.4	TEAM	8	5	5	6.9	23		1
	F RETURN/AVO						2	26/18.8		/22.3	OPPONENTS	4	7	0	17.5	37		1
	EPTION RETUR	RN/AV	G.					8/6.9		/17.5	FUMBLES	FUN		LST	FF	REC		TD
	IES/YARDS							63/536	6	4/607	A. Rodgers	3		2	0	0		0
TOUCHE	S/BALL LOST							9/5 48		11/5 35	D. Adams	1		1	0	0		0
TOUCHL	Rushing	,						10		11	D. Shepherd	1		i	0	0		Ö
	Passino							36		21	M. Valdes-Scantling	1		1	ō	ō		0
	Returns							2		3	T. Boyle	1		0	0	1		0
FXTRA F	POINTS/ATTEN							43/46		28/30	A. Jones	2		0	0	1		0
	INT CONVERS		TT.					2/2		5/5	TEAM	9		5	0	2		0
FIELD G	OALS/ATTEMF	rs						14/14		17/20	OPPONENTS	12		5	0	4		0
	ME OF POSSES		1					32:51		27:09	PUNTING	NO.	VDO	AVG	NET T	B IN	10	В
CODE	BY PERIODS		Q1		Q2	Q3	Q4		TO	PTS	J. Scott	36	YDS 1,629	45.3	35.6 2		LG 62	1
TEAM	DI FENIUDO		60		164	82	73		0	379	TEAM	36	1,629	45.3	35.6		62	1
OPPONE	MTG		54		72	65	105		3	299	OPPONENTS	44	1,962	44.6	41.9		67	0
SCORIN	-	TD	RU	PA	RT	K-PAT	FG	2PT	S	PTS	PUNT RETURNS	RET	FC	YDS	AVG	LONG	3	TD
M. Crosl		0	0	0	0	43/46	14/14	0	0	85	T. Ervin	5	7	20	4.0	11		0
D. Adam		13	0	13	0	0/0	0/0	0	0	78	J. Jackson	2	0	13	6.5	7		0
A. Jones		9	7	2	0	0/0	0/0	0	0	54	D. Shepherd	1 0	8	6 0	6.0	6		0
R. Tonya		4	0	4	0	0/0	0/0	0	0	48 24	C. Sullivan	8	1	39	0.0 4.9	0 11		0
J. Willia	es-Scantling	3	2	1	0	0/0	0/0	2	0	24	TEAM	14	7	271	19.4	91t		0
A. Lazar		3	0	3	0	0/0	0/0	0	0	18	OPPONENTS	14	,	2/1	19.4	911		2
M. Lazar		3	0	3	0	0/0	0/0	0	0	18	KICKOFF RETURNS	NO.	YE	S	AVG	LONG		TD
A. Rodg		1	1	0	0	0/0	0/0	0	0	6	D. Shepherd	11	22	27	20.6	30		0
P. Smith		1	0	0	1	0/0	0/0	0	0	6	T. Ervin	10	19		19.6	34		0
J. Sterni		i	0	1	ò	0/0	0/0	Ö	0	6	M. Taylor	3	5		17.7	23		0
C. Sulliv		1	0	ò	1	0/0	0/0	Ö	0	6	J. Sternberger	1	8		8.0	8		0
M. Taylo		1	0	1	0	0/0	0/0	0	0	6	J. Lovett	1	5		5.0	5		0
J. Alexar		Ö	0	0	0	0/0	0/0	Ö	1	2	TEAM	26	48		18.8	34		0
TEAM		48	10	36	2	43/46	14/14	2	1	379	OPPONENTS	32	71	2	22.3	46		0
OPPONE	NTS	35	11	21	3	28/30	17/20	5	0	299	FIELD GOALS	1-19	20-	29	30-39	40-49		50+
						.,	,				M. Crosby	1/1	1/		5/5	5/5		2/2
Z-Pt Cor	ıv: J. Williams	∠, IM	12-2,	UPP	0-5						TEAM	1/1	1,		5/5	5/5		2/2
											OPPONENTS	0/0	4,		8/8	2/3		3/5
											M. Crosby: (31G, 43G (39G) (26G) (-) (40G)				i) (48G) (3			53G)

(396) (296) (-) (406) **OPP**: (356) (57WR) (456, 356, 346) (236) (50G) (41WL, 38G, 29G) (22G) (52G, 31G) (50CR, 37G, 32G, 43G, 39G) (27G) (52G)

PASSING	ATT	CMP	YDS	CMP%	YDS/ATT	TD	TD%	INT	INT%	LONG	SACK/	LOST	RATING
A. Rodgers	415	286	3,395	68.9	8.2	36	8.7	4	1.0	78t	13/	115	118.5
T. Boyle	0	0	0			0		0			1/	11	
TEAM	415	286	3,395	68.9	8.2	36	8.7	4	1.0	78t	14/	126	118.5
OPPONENTS	393	254	2.889	64.6	7.4	21	5.3	8	2.0	52t	31/	193	95.9

DEFENSIVE STATS

	2020 R	EGULAR S	SEASON GI	REEN B	AY PACKERS DEFENSIV	E STATS				
			(THE	ROUGH	WEEK 13)					
PLAYER	SOLO	ASST.	TOTAL	TFL	SACKS/YDS.	QBH	FR	FF	INT./YDS.	PD
C. Kirksey	36	21	57	0	0.0/0.0	0	0	0	1/8	2
A. Amos	43	12	55	3	1.0/12.0	2	1	0	1/23	3
K. Barnes	25	23	48	3	1.0/5.0	1	0	0	0/0	0
D. Savage	32	14	46	1	0.0/0.0	1	1	0	3/4	8
Z. Smith	31	13	44	11	10.5/66.5	21	2	3	0/0	1
R. Greene	28	12	40	1	1.5/13.5	3	0	1	1/17	5
J. Alexander	31	7	38	2	1.0/4.0	1	0	0	1/-4	7
P. Smith	24	10	34	6	3.0/20.0	8	1	0	0/0	2
K. King	25	7	32	0	0.0/0.0	0	0	0	0/0	3
T. Summers	19	8	27	0	0.0/0.0	0	0	0	0/0	0
C. Sullivan	20	6	26	0	0.0/0.0	0	0	0	1/7	4
K. Clark	18	8	26	1	1.0/8.0	3	0	0	0/0	0
J. Jackson	21	3	24	1	0.0/0.0	0	0	0	0/0	2
D. Lowry	10	13	23	1	2.0/9.0	3	0	0	0/0	1
K. Keke	12	9	21	3	4.0/27.0	5	0	1	0/0	1
W. Redmond	14	6	20	0	0.0/0.0	2	0	0	0/0	1
R. Gary	11	9	20	3	4.0/24.0	9	0	0	0/0	1
K. Martin	14	3	17	3	1.0/3.0	0	0	0	0/0	0
T. Lancaster	6	11	17	0	0.0/0.0	0	0	0	0/0	1
O. Burks	8	3	11	1	0.0/0.0	0	0	1	0/0	0
M. Adams	6	5	11	2	0.0/0.0	0	0	0	0/0	0
K. Hollman	7	1	8	0	0.0/0.0	0	0	0	0/0	3
B. Winn	2	4	6	0	0.0/0.0	0	0	0	0/0	2
J. Garvin	2	3	5	0	0.0/0.0	0	0	0	0/0	0
H. Black	3	0	3	0	0.0/0.0	0	0	1	0/0	0
V. Scott	3	0	3	2	1.0/1.0	1	0	0	0/0	0
S. Samuels	2	0	2	0	0.0/0.0	0	0	0	0/0	0
TOTALS	453	211	664	44	31.0/193.0	60	5	7	8/55	47

DEFENSIVE SCORES

- INT (1) (8:37) M.Stafford pass short left intended for D.Amendola INTERCEPTED by C.Sullivan at DET 7. C.Sullivan for 7 yards. vs. DET (09/20/20)
- FR (1) (3:20) (Shotgun) M.Trubisky sacked at CHI 11 for -7 yards (Z.Smith). FUMBLES (Z.Smith) [Z.Smith], RECOVERED by GB-P.Smith at CHI 14. P.Smith for 14 yards. vs. CHI (11/29/20)

Safety (1) (11:43) K.Cousins sacked in End Zone for -4 yards, SAFETY (J.Alexander). @ MIN (09/13/20)

SPECIAL TEAMS BIG PLAYS

FR (0)

Regular Season defensive and special teams statistics are based on press box statistics.

SPECIAL TEAMS STATS

	2020	REGUI	AR SEASO	N SPECIAL TEA	VIS STATS			
PLAYER	TACKLES	SOLO	ASSISTS	FOR FUMBLES	FUMBLE REC	BLKD FG	BLKD PAT	BLKD PUNT
Oren Burks	8	6	2	1	0	0	0	0
Ty Summers	7	4	3	0	0	0	0	0
Randy Ramsey	5	2	3	0	0	0	0	0
Vernon Scott	5	4	1	0	0	0	0	0
Henry Black	4	2	2	0	0	0	0	0
John Lovett	4	3	1	0	0	0	0	0
Will Redmond	4	3	1	0	0	0	0	0
James Burgess	3	3	0	0	0	0	0	0
Raven Greene	3	1	2	0	0	0	0	0
Krys Barnes	2	2	0	0	0	0	0	0
Ka'dar Hollman	2	0	2	0	0	0	0	0
Malik Taylor	2	1	1	0	0	0	0	0
Jamaal Williams	2	2	0	0	0	0	0	0
Hunter Bradley	1	0	1	0	0	0	0	0
Equanimeous St. Brown	1	1	0	0	0	0	0	0
Josh Jackson	1	0	1	0	0	0	0	0
Kamal Martin	1	0	1	0	0	0	0	0
Stanford Samuels	1	1	0	0	0	0	0	0
Dexter Williams	1	1	0	0	0	0	0	0
2020 TOTALS	57	36	21	1	0	0	0	0
OPPONENTS	43	26	17	1	3	0	0	1

OPPONENT STATS

DETROIT LIONS / REGULAR SEASON WEEK 13 / THROUGH SUNDAY, DECEMBER 6, 2020

						DUCUINO						TD
WON 5, LO	OST 7		MATT	PATRICIA	(12 GAMES)	RUSHING	NO. 135	YDS 501	AV 3.7		LONG 27	TD
09/13	L	23-27	Chicago			A. Peterson	70	331	4.7		54	6
09/20	L	21-42	at Green Bay			D. Swift	50	178	3.6		14	4
09/27	W	26-23	at Arizona			K. Johnson						1
10/04	L	29-35	New Orleans			M. Stafford	24 4	85 15	3.5		17 11	0
10/18	W	34-16	at Jacksonville	14,51	3	J. Agnew						0
10/25	W	23-22	at Atlanta	7.79	16	C. Daniel	1	5	5.0		5	0
11/01	L	21-41	Indianapolis			J. Williams	1	5	5.0		5	0
11/08	L	20-34	at Minnesota			D. Amendola	1	2	2.0		2	0
11/15	W	30-27	Washington			M. Hall	1	1	1.0		1	0
11/22	Ë	0-20	at Carolina	5.54	16	J. Cabinda	1	0	0.0		0	0
11/26	Ĺ	25-41	Houston	0,04		TEAM	288	1,123			54	11
12/06	W	34-30	at Chicago			OPPONENTS	361	1,607	4.	5	75t	20
		2020 TEAN	STATISTICS			RECEIVING	TAR	NO.	YDS	AVG	LONG	TD
				DET	OPP.	M. Jones Jr.	81	51	619	12.1	27t	6
FIRST DOW	/NS			263	300	T. Hockenson	77	52	614	11.8	51	5
	Rushing			67	94	D. Amendola	49	31	473	15.3	50	0
	Passing			168	179	K. Golladay	32	20	338	16.9	48	2
	Penalty			28	27	M. Hall	30	17	290	17.1	73	2
	Third Down-N	Ando/Att		61/150	66/148	D. Swift	39	31	275	8.9	26	2
	Third Down E			40.7%	44.6%	Q. Cephus	25	14	237	16.9	49t	1
				9/17	8/14	K. Johnson	22	16	160	10.0	20	1
	Fourth Down- Fourth Down			52.9%	57.1%	J. James	19	12	116	9.7	31	2
		Efficiency				A. Peterson	17	11	78	7.1	18	0
TOTAL NET				4,277	4,747	J. Agnew	18	11	72	6.5	20	ō
	Avg. Per Gam	ie		356.4	395.6	M. Sanu	6	6	68	11.3	21	1
	Total Plays			763	794	J. Williams	4	4	21	5.3	10	0
	Avg. Per Play			5.6	6.0	J. Cabinda	3	2	8	4.0	4	0
NET YARDS				1,123	1,607	I. Nauta	2	1	3	3.0	3	0
	Avg. Per Gam	ie		93.6	133.9	T. Johnson	1	ò	Ö	0.0	0	0
	Total Rushes			288	361	M. Stafford	i	0	0	0.0	Ö	0
	Avg. Per Rus	h		3.9	4.5		426	279		12.1	73	22
NET YARDS	S PASSING			3,154	3,140	TEAM	420	277	3,372	11.9	73 52	
	Avg. Per Gam			262.8	261.7	OPPONENTS	400	211	3,294	11.9	52	23
	Sacked/Yards	Lost		33/218	18/154	INTERCEPTIONS	NO.	YDS	AVO		LONG	TD
	Gross Yards			3,372	3,294	D. Harmon	2	22	11.0		21	0
	Attempts/Con			442/279	415/277	J. Okudah	1	36	36.0		36	0
	Pct. of Compl			63.1%	66.7%	D. Roberts	1	6	6.0		6	0
	Had Intercept	ed		10	7	J. Collins Sr.	1	1	1.0		1	0
PUNTS/AVE				45/49.9	38/43.4	A. Oruwariye	1	0	0.0		0	0
	Net Punting A	verage		45.6	36.9	D. Trufant	1	0	0.0		0	0
PUNT RETU				12/9.8	13/5.7	TEAM	7	65	9.3		36	0
KICKOFF RE	ETURN/AVG.			23/20.8	40/20.9	OPPONENTS	10	85	8.5		29t	3
INTERCEPT	TON RETURN/AV	G.		7/9.3	10/8.5							
PENALTIES,	/YARDS			70/629	76/617	FUMBLES	FUM	LS			REC	TD
FUMBLES/B	BALL LOST			8/4	14/5	M. Stafford	3	1	(0	0
TOUCHDOW	WNS			33	46	J. Williams	1	1	(0	0
	Rushing			11	20	K. Johnson	1	1	(0	0
						F Dognous	- 1	- 1		1	2	0

23

22

30/31 35/41

0 Ō

ō

8

6

286

358

0/0

F. Ragnow

J. Agnew D. Muhlbach

OPPONENTS

PUNTING

J. Fox

TEAM

0

14

45

45 2,244 49.9 45.6

YDS 2,244

J. Fox

D. Swift

TEAM

FIELD GOALS/A AVG. TIME OF P	TTEMP	rs	١.				18/25 28:27	i	4/5 13/15 31:33
SCORE BY PERI	ODS		Q1	Q2	Q3	Q4		OT	PTS
TEAM			75	71	54	86		0	286
OPPONENTS			68	109	68	113		0	358
SCORING	TD	RU	PA	RT	K-PAT	FG	2PT	S	PTS
M. Prater	0	0	0	0	30/31	18/25	0	0	84
M. Jones Jr.	6	0	6	0	0/0	0/0	0	0	36
A. Peterson	6	6	0	0	0/0	0/0	0	0	36
D. Swift	6	4	2	0	0/0	0/0	0	0	36
T. Hockenson	5	0	5	0	0/0	0/0	1	0	32
K. Golladay	2	0	2	0	0/0	0/0	0	0	12
M. Hall	2	0	2	0	0/0	0/0	0	0	12
J. James	2	0	2	0	0/0	0/0	0	0	12
K. Johnson	2	1	1	0	0/0	0/0	0	0	12

0

0 0/0

0 30/31 18/25

0/0 0/0

35/41 13/15

11 20 2-Pt Conv: T. Hockenson 1, M. Sanu 1, TM 2-2, OPP 4-5

23 3

0

Ō

33

46

Passing Returns

EXTRA POINTS/ATTEMPTS

K. Johnson M. Sanu

Q. Cephus

OPPONENTS

TEAM

OPPONENTS	38	1,649	43.4	36.9	1	15	55	3
PUNT RETURNS	RET	FC	YDS	AV	G	LONG	ì	TD
J. Agnew	9	12	79	8.8	3	19		0
D. Amendola	3	3	39	13.	0	21		0
TEAM	12	15	118	9.8	3	21		0
OPPONENTS	13	14	74	5.7	7	22		0
KICKOFF RETURNS	NO.	YDS	3	AVG	L	ONG		TD
J. Agnew	18	432	!	24.0		35		0
J. Cabinda	2	24		12.0		13		0
M. Hall	2	13		6.5		11		0
J. Williams	1	10		10.0		10		0
TEAM	23	479	1	20.8		35		0
OPPONENTS	40	834		20.9		46		0
FIELD GOALS	1-19	20-2	9	30-39	4	0-49		50+
M. Prater	0/0	4/4		6/6		4/7		4/8
TEAM	0/0	4/4		6/6		4/7		4/8
OPPONENTS	0/0	2/2		5/6		4/5		2/2

0

0

0

5

49 9 45.6

0

0

Λ

0

0

0

2

0

0

2

20 67 0

20 67 0

M. Prater: (27G, 32G, 44G, 55WR) (57WR) (37G, 24G, 35G, 39G) (-) (57WL, 31G, 41G) (50G, 51G, 46WR, 49G) (48WL) (46WL, 23G, 45G) (53G, 37G, 59G) (51WL) (29G) (-) (0PP; (35G, 28G) (43G, 35G) (54G) (31G, 32RU) (38G, 43WR, 41G) (56G, 37G) (42G, 26G) (45G)

PASSING	ATT	CMP	YDS	CMP%	YDS/ATT	TD	TD%	INT	INT%	LONG	SACK/	LOST	RATING
M. Stafford	428	271	3,278	63.3	7.7	21	4.9	9	2.1	73	33/	218	94.4
C. Daniel	13	8	94	61.5	7.2	1	7.7	1	7.7	28	0/	0	77.1
J. Agnew	1	0	0	0.0	0.0	0	0.0	0	0.0	0	0/	0	39.6
TEAM	442	279	3,372	63.1	7.6	22	5.0	10	2.3	73	33/	218	93.6
OPPONENTS	415	277	3,294	66.7	7.9	23	5.5	7	1.7	52	18/	154	102.2

0

0

0

0

0

В

OFFENSE - TEAM STATS - GAME-BY-GAME

FOLITH IOWNS Attempts 2										N								
Min							_				_		_					
Purple P			09/20		10/05			11/01		11/15		11/29	12/06		12/19	12/27		
First DOWNS 1			DET		A T1		-	B # I B I		LAV	-	0111	DIII	-	040	TEN	-	Takala
Total To	FIDOT DOUBLO	IVIIIV	DET	NU	AIL	IB	HUU	IVIIIV	51	JAX	טאו	CHI	PHI	DET	UAR	IEN	CHI	Totals
Rushing 11 9 9 6 4 4 5 5 5 6 3 7 7 14 6 6 80 Passing 17 13 4 17 9 15 17 13 11 13 11 13 13 14 1466 Panalty 3 4 4 17 9 15 17 13 11 13 11 13 13 14 14 156 Panalty 3 4 4 1 1 0 2 2 2 2 2 1 1 1 0 0 22 2 THIND OWNS Attempts 11 12 11 11 17 12 11 12 12 13 11 12 13 11 13 11 13 13 14 14 156 Panalty 3 4 4 1 1 17 12 11 12 12 13 14 12 13 9 11 1 12 14 14 14 14 15 15 6 8 8 Parcentage 54.5% 50.0% 45.5% 54.5% 41.2% 58.3% 45.5% 50.0% 38.5% 44.4% 54.5% 41.7% 47.9% 47.9% FOURTH OWNS Attempts 2 1 2 2 0 0 5 5 1 1 1 3 3 11 13 13 14 14 15 15 15 15 15 15 15 15 15 15 15 15 15		21	26	24	22	12	22	24	21	16	21	28	20					268
Passing 17 13 14 17 9 15 17 13 11 13 13 14 166 Penalty 3 4 4 1 0 2 2 2 2 1 1 0 0 22 FINED DOWNS 3 4 4 7 0 2 2 2 2 1 1 0 0 22 FINED DOWNS 4 5 5 5 6 5 6 5 6 6 5 6 6																		
Penalty 3																		
THIND DOWNS																		
Attempts				-			_					-	_					
Converted		11	12	11	11	17	12	11	12	13	9	11	12					142
Percentage																		
Attempts	Percentage	54.5%	50.0%	45.5%	54.5%	41.2%	58.3%	45.5%	50.0%	38.5%	44.4%	54.5%	41.7%					47.9%
Attempts	FOURTH DOWNS																	
Percentage 50.0% 100.0% 50.0% 50.0% 50.0% 50.0% 50.0% 100	Attempts	2	1	2	2	0		5	1	1	1	3	1					
TOTO OFFENSE Net Yards S22	Converted																	
Net Yards	Percentage	50.0%	100.0%	50.0%	50.0%	0	0	60.0%	100.0%	0.0%	0.0%	100.0%	100.0%					63.2%
Plays	TOT. OFFENSE																	
Avg.	Net Yards																	
RUSHING Net Yards 158 259 98 88 94 96 109 111 80 66 182 149 1,490 1,	Plays																	
Net Yards	Avg./Play	6.9	7.4	6.3	6.7	3.3	6.2	6.1	6.4	6.6	6.4	5.8	1.2					6.3
Rush. Att.	RUSHING	4-0	050					400	400	0.0		400	٠					4
Avg_/Att. 4.9 7.4 3.8 3.4 4.5 3.6 4.5 3.6 3.2 3.7 4.7 6.0 4.5 PASSING Net Yards 364 229 271 315 107 283 291 294 315 301 211 288 3,269 Attempts 44 30 32 38 35 34 41 31 34 38 29 34 415 Completions 32 18 21 27 16 23 27 25 24 27 21 25 286 Intercepted 0 0 0 2 0 0 0 1 0 0 4 415 286 Gross Yards 364 240 283 327 160 283 291 305 325 311 211 295 3,395 Sacked 0.0 11 12 12 22 32																		
PASSING Net Yards 364 229 271 315 107 283 291 294 315 301 211 288 3,269 34 415 Completions 32 18 21 27 16 23 27 25 24 27 21 25 286 Corporations 32 33 35 34 411 31 34 38 29 34 415 Completions 32 18 21 27 16 23 27 25 24 27 21 25 286 Corporations 364 240 283 327 160 283 291 305 325 311 211 295 3,395 Sacked 0.0 1.0 1.0 1.0 1.0 1.0 1.0 1.0 1.0 0.0 2.0 14.0 Ardres Lost 0 11 12 12 53 0 0 11 10 10 0 7 126 ADVANCES Rushes 32 35 26 26 21 27 24 31 25 18 39 25 25 286 Completions 32 18 21 27 16 23 27 25 24 27 21 25 25 286 Completions 32 18 21 27 16 23 27 25 24 27 21 25 25 286 Cotals 64 53 47 53 37 50 51 56 49 45 60 50 50 615 Cotal Drives 10 10 11 9 12 11 8 11 31 31 9 10 127 PENALTIES Number 6 8 2 3 6 5 9 5 4 7 3 5 53 63 Cotal Drives 63 60 10 30 76 40 85 45 35 45 17 30 536 FUMBLES Number 1 0 0 0 0 0 0 1 0 1 3 5 37 37 30 536 FUMBLES Number 1 0 0 0 0 0 0 0 0 1 3 3 0 0 5 5 5 50 50																		
Net Yards		4.9	7.4	3.0	3.4	4.5	3.0	4.5	3.0	3.2	3.1	4.7	0.0					4.0
Attempts		264	220	271	215	107	202	201	204	215	201	211	200					2 260
Completions 32 18 21 27 16 23 27 25 24 27 21 25 286 Intercepted 0 0 0 2 0 0 1 1 0 0 4 4 4 4 4 283 327 1 1 1 1 2 3,395 2 3291 305 325 311 211 295 3,395 2 14.0 1 <td></td>																		
Intercepted 364 240 283 327 160 283 291 305 325 311 211 205 3,395 325 34																		
Gross Yards 364 240 283 327 160 283 291 305 325 311 211 295 3,395 3acked 0 0.0 1.0 1.0 1.0 1.0 5.0 0.0 1.0 1.0 1.0 1.0 1.0 0.0 2.0 14.0 Yards Lost 0 111 12 12 53 0 0 111 10 10 0 7 126 ADVANCES Rushes 32 35 26 26 21 27 24 31 25 18 39 25 329 Completions 32 18 21 27 16 23 27 25 24 27 21 25 286 Totals 64 53 47 53 37 50 51 56 49 45 60 50 615 Total Drives 10 10 10 11 9 12 11 8 11 13 13 9 10 127 PENALTIES Number 6 8 2 3 8 6 5 5 9 5 4 7 3 3 5 63 48 7 3 3 5 63 63 48 7 8 63 60 10 30 76 40 85 45 35 45 17 30 536 PUNTING Rumber 1 0 0 0 0 1 1 0 1 1 0 1 0 1 3 3 5 56 9 5 5 4 7 7 3 3 5 63 63 63 60 10 30 76 40 85 45 35 45 17 30 536 PUNTING PUNTING Yards 40 128 38 81 325 207 38 154 215 117 92 194 1,629 Punts 1 3 1 2 7 5 1 3 5 3 2 4 37 60 33 34.7 60 58 Ayg. 40.0 42.7 24.0 30.5 42.1 31.3 38.0 40.3 20.4 36.0 46.0 30.3 34.7 60 58 Ayg. 40.0 42.7 24.0 30.5 42.1 31.3 38.0 40.3 20.4 36.0 46.0 30.3 34.7 60 58 Ayg. 40.0 42.7 38.0 40.5 46.4 41.4 38.0 51.3 43.0 30.0 48.5 44.0 30.3 37 Politics 40 40.0 42.7 38.0 40.5 46.4 41.4 38.0 51.3 43.0 30.0 10 70 10 70 70 70 70 70 70 70 70 70 70 70 70 70																		
Sacked										325								3.395
ADVANCES Rushes 32 35 26 26 21 27 24 31 25 18 39 25 Completions 32 18 21 27 16 23 27 25 24 27 21 25 286 Totals 64 53 47 53 37 50 51 56 49 45 60 50 Total Drives 10 10 11 9 12 11 8 11 13 13 9 10 127 PENALTIES Number 6 8 2 3 6 5 9 5 4 7 3 5 5 ASSET Mushes 8 2 3 6 5 9 5 4 7 3 5 5 ASSET Mushes 8 32 35 63 FUMBLES Number 1 0 0 0 0 1 0 1 0 1 0 1 0 1 0 1 0 1 0 1	Sacked		1.0															
Rushes 32 35 26 26 26 21 27 24 31 25 18 39 25 286 Completions 32 18 21 27 16 23 27 25 24 27 21 25 286 Totals 64 53 47 53 37 50 51 56 49 45 60 50 615 Total Drives 10 10 11 9 12 11 8 11 13 13 9 10 12 127 PENALTIES Number 6 8 2 2 3 6 5 9 5 4 7 3 5 5 63 Yards 63 60 10 30 76 40 85 45 35 45 17 30 536 FUMBLES Number 1 0 0 0 0 1 0 1 0 1 0 1 3 0 0 5 36 FUMBLES Number 1 1 0 0 0 0 1 0 1 0 1 0 1 3 0 0 5 5 PUNTING Yards 40 128 38 81 325 207 38 154 215 117 92 194 1,629 Punts 1 3 1 2 7 5 1 3 5 3 2 4 37 Net Avg. 40.0 42.7 24.0 30.5 42.1 31.3 38.0 40.3 20.4 36.0 46.0 30.3 34.7 Gross Avg. 40.0 42.7 38.0 40.5 46.4 41.4 38.0 51.3 43.0 39.0 46.0 48.5 44.0 SCORING POINTING 3 3 3 3 7 10 7 7 7 7 0 7 6 0 60 60 60 60 60 60 60 60 60 60 60 60	Yards Lost	0	11	12	12	53	0	0	11	10	10	0	7					126
Rushes 32 35 26 26 26 21 27 24 31 25 18 39 25 286 Completions 32 18 21 27 16 23 27 25 24 27 21 25 286 Totals 64 53 47 53 37 50 51 56 49 45 60 50 615 Total Drives 10 10 11 9 12 11 8 11 13 13 9 10 12 127 PENALTIES Number 6 8 2 2 3 6 5 9 5 4 7 3 5 5 63 Yards 63 60 10 30 76 40 85 45 35 45 17 30 536 FUMBLES Number 1 0 0 0 0 1 0 1 0 1 0 1 3 0 0 5 36 FUMBLES Number 1 1 0 0 0 0 1 0 1 0 1 0 1 3 0 0 5 5 PUNTING Yards 40 128 38 81 325 207 38 154 215 117 92 194 1,629 Punts 1 3 1 2 7 5 1 3 5 3 2 4 37 Net Avg. 40.0 42.7 24.0 30.5 42.1 31.3 38.0 40.3 20.4 36.0 46.0 30.3 34.7 Gross Avg. 40.0 42.7 38.0 40.5 46.4 41.4 38.0 51.3 43.0 39.0 46.0 48.5 44.0 SCORING POINTING 3 3 3 3 7 10 7 7 7 7 0 7 6 0 60 60 60 60 60 60 60 60 60 60 60 60	ADVANCES																	
Totals	Rushes					21												
Total Drives 10 10 11 9 12 11 8 11 13 13 9 10 12 12 12	Completions																	
PENALTIES Number 66	Totals																	
Number	Total Drives	10	10	11	9	12	11	8	11	13	13	9	10					127
Yards 63 60 10 30 76 40 85 45 35 45 17 30 536 FUMBLES Number 1 0 0 0 1 0 1 0 2 3 0 1 9 Lost 0 0 0 0 1 0 1 3 0 0 5 PUNTS Yards 40 128 38 81 325 207 38 154 215 117 92 194 1,629 Punts 1 3 1 2 7 5 1 3 5 3 2 4 37 Net Avg. 40.0 42.7 24.0 30.5 42.1 31.3 38.0 40.3 36.0 46.0 36.0 46.0 30.3 34.7 Gross Avg. 40.0 42 37 30 10 <td>PENALTIES PENALTIES</td> <td></td>	PENALTIES PENALTIES																	
FUMBLES Number																		
Number		63	60	10	30	76	40	85	45	35	45	1/	30					536
Lost			_		_		_			•	_	•						
PUNTING Yards 40 128 38 81 325 207 38 154 215 117 92 194 1,629 1,629 194 1,629 194 1,629 194 1,629 194 1,629 1																		
Yards 40 128 38 81 325 207 38 154 215 117 92 194 1,629 Punts 1 3 1 2 7 5 1 3 5 3 2 4 37 Net Avg. 40.0 42.7 24.0 30.5 42.1 31.3 38.0 40.3 20.4 36.0 46.0 30.3 34.0 40.0 20.4 36.0 46.0 30.3 34.0 40.0 20.4 36.0 46.0 30.3 34.0 40.0 42.7 38.0 40.5 46.4 41.4 38.0 51.3 43.0 39.0 46.0 48.5 44.0 SEORING 7 7 7 7 7 7 6 0 60 2011 3 3 3 7 10 7 7 7 7 7 6 0 60 60 02		U	U	U	U	U	U	- 1	U	- 1	3	U	U					Ð
Punts 1 3 1 2 7 5 1 3 3 5 3 2 4 37 Net Avg. 40.0 42.7 24.0 30.5 42.1 31.3 38.0 40.3 20.4 36.0 46.0 30.3 34.7 Gross Avg. 40.0 42.7 38.0 40.5 46.4 41.4 38.0 51.3 43.0 39.0 46.0 48.5 44.0 SCORING Points 43 42 37 30 10 35 22 34 24 31 41 30 379 01 3 3 3 3 7 10 7 7 7 7 0 7 6 0 60 02 19 14 10 13 0 14 7 7 14 17 21 21 14 164 03 7 17 14 7 0 7 0 10 0 0 14 6 82 04 14 8 10 3 0 7 8 3 3 7 3 0 10 73 0T 0 0 0 0 0 0 0 0 0 0 0 0 0 0 0 0 0 0		40	100	20	01	205	207	20	154	215	117	00	104					1 600
Net Avg. 40.0 42.7 24.0 30.5 42.1 31.3 38.0 40.3 20.4 36.0 46.0 30.3 34.7 Gross Avg. 40.0 42.7 38.0 40.5 46.4 41.4 38.0 51.3 43.0 39.0 46.0 48.5 44.0 SCORING Points 43 42 37 30 10 35 22 34 24 31 41 30 379 01 3 3 3 3 7 10 7 7 7 7 0 7 6 0 0 60 02 11 4 7 14 17 21 21 14 164 03 7 7 17 14 7 0 7 0 10 0 0 14 6 82 04 14 8 10 3 0 7 8 8 3 7 3 0 10 73 0 10 0 0 0 0 0 0 0 0 0 0 0 0 0 0 0 0 0																		,
Gross Ävg: 40.0 42.7 38.0 40.5 46.4 41.4 38.0 51.3 43.0 39.0 46.0 48.5 44.0 SEORING Points 43 42 37 30 10 35 22 34 24 31 41 30 379 O1 3 3 3 7 10 7 7 7 0 7 6 0 60 Q2 19 14 10 13 0 14 7 14 17 21 21 21 14 164 Q3 7 17 14 7 0 0 0 14 6 82 Q4 14 8 10 3 0 7 8 3 7 3 0 10 73 OT 0 0 0 0 0 0 0 0 0 0 0 0 0																		
SCORING Points 43 42 37 30 10 35 22 34 24 31 41 30 379 01 3 3 3 7 10 7 7 7 0 7 6 0 60 02 19 14 10 13 0 14 7 14 17 21 21 14 164 03 7 17 14 7 0 7 0 10 0 0 14 6 82 04 14 8 10 3 0 7 8 3 7 3 0 10 73 0T 0																		
Points																		
Q1 3 3 3 7 10 7 7 7 0 7 6 0 60 Q2 19 14 10 13 0 14 7 14 17 21 21 14 164 Q3 7 17 14 7 0 0 0 14 6 82 Q4 14 8 10 3 0 7 8 3 7 3 0 10 0 DT Rushing 1 2 1 0	Points	43	42	37	30	10	35	22	34	24	31	41	30					379
Q2 19 14 10 13 0 14 7 14 17 21 21 14 164 82 Q3 7 17 14 7 0 7 0 10 0 0 14 6 82 Q4 14 8 10 3 0 7 8 3 7 3 0 10 73 OT 0<	Q1																	
O3	Q2		14		13													
OT	Q3																	
TD Rushing 1 2 1 0 1 1 0 0 0 1 1 1 1 1 1 1 1 1 1	Q4																	
TD Passing 4 2 3 4 0 4 3 4 2 3 4 3 36 TD KOR Returns 0 0 0 0 0 0 0 0 0 0 0 0 0 0 0 0 D FOR Returns 0 0 0 0 0 0 0 0 0 0 0 0 0 0 0 0 TD Sp. Teams 0 0 0 0 0 0 0 0 0 0 0 0 0 0 0 TD Sp. Teams 0 1 0 0 0 0 0 0 0 0 0 0 0 0 0 TD TD Ent. Returns 0 1 0 0 0 0 0 0 0 0 0 0 1 0 TD GA Attempts 2 2 3 1 1 0 0 2 1 1 0 1 14 GA Made 2 2 3 1 1 0 0 2 1 1 0 1 14 Safety 1 0 0 0 0 0 0 0 0 0 0 0 0 0 1 1 2-Pt Attempts 0 1 0 0 0 0 1 0 0 0 0 0 0 0 0 0 0 0 0	OT _																	
TD KO Returns 0 0 0 0 0 0 0 0 0 0 0 0 0 0 0 0 0 0 0																		
TD Punt Returns 0 0 0 0 0 0 0 0 0 0 0 0 0 0 0 0 0 0 0																		
TD Sp. Teams 0 0 0 0 0 0 0 0 0 0 0 0 0 0 0 0 0 0 0																		
TD Def. Returns 0 1 0 0 0 0 0 0 0 0 0 1 0 2 FG Attempts 2 2 3 1 1 0 0 2 1 1 0 1 14 FG Made 2 2 3 1 1 0 0 2 1 1 0 1 14 Safety 1 0 0 0 0 0 0 0 0 0 0 0 0 1 2-Pt Attempts 0 1 0 0 0 0 1 0 0 0 0 2 2-Pt Made 0 1 0 0 0 0 1 0 0 0 0 0 2 2								-	-	-			-					
FG Attempts 2 2 3 1 1 0 0 2 1 1 0 1 14 FG Made 2 2 3 1 1 0 0 2 1 1 0 1 14 Safety 1 0 0 0 0 0 0 0 0 0 0 0 0 1 2-Pt Attempts 0 1 0 0 0 0 1 0 0 0 0 0 0 2 2-Pt Made 0 1 0 0 0 0 1 0 0 0 0 2																		
FG Made 2 2 3 1 1 0 0 2 1 1 0 1 14 Safety 1 0 0 0 0 0 0 0 0 0 0 0 1 1 2-Pt Attempts 0 1 0 0 0 0 1 1 0 0 0 0 0 2 2 2 2-Pt Made 0 1 0 0 0 0 1 0 0 0 0 0 2 2																		
Safety 1 0 0 0 0 0 0 0 0 0 2-Pt Attempts 0 1 0 0 0 1 0 0 0 0 2-Pt Made 0 1 0 0 0 0 0 0 0																		
2-Pt Attempts	Safety				0	0	0	0		0	0		0					
2-Pt Made 0 1 0 0 0 0 1 0 0 0 0 0 2	2-Pt Attempts		1	-	-	-		1		-	-	-	-					
TOP 41:16 34:46 31:40 29:38 31:37 28:54 32:12 36:30 31:41 27:49 37:44 31:39 32:57.17	2-Pt Made	-																_
	TOP	41:16	34:46	31:40	29:38	31:37	28:54	32:12	36:30	31:41	27:49	37:44	31:39					32:57.17

DEFENSE - TEAM STATS - GAME-BY-GAME

_																
	00/40	00.00								AME D		40/00	40/40	4040	40.07	04.000
	09/13 @	09/20	09/27 @	10/05	10/18	10/25 @	11/01	11/05 @	11/15	11/22 @	11/29	12/06	12/13 @	12/19	12/27	01/03 @
	MIN	DET	NO	ATL	TB	HOU	MIN	SF	JAX	IND	CHI	PHI	-	CAR	TEN	CHI Totals
FIRST DOWNS	IVIIIV	DLI	IVO	AIL	10	1100	IVIIIV	UI	UAA	IIID	OIII		DLI	UAIT	ILIV	OIII Iotais
Total	25	19	21	24	21	20	20	17	16	23	26	17				249
Rushing	10	8	5	8	9	4	11	6	5	10	6	7				89
Passing	12	10	14	15	9	15	6	8	10	12	19	8				138
Penalty	3	1	2	1	3	1	3	3	1	1	1	2				22
THIRD DOWNS																
Attempts	6	12	11	12	12	14	8	10	13	16	10	13				137
Converted	3	6	5	3	5	6	4	3	4	6	4	4				53
Percentage	50.0%	50.0%	45.5%	25.0%	41.7%	42.9%	50.0%	30.0%	30.8%	37.5%	40.0%	30.8%				38.7%
FOURTH DOWNS										_						
Attempts	1	1	1	4 2	0	1	1	1	1	2	1	1				15
Converted	0.0%	0.0%	100.0%		0	0	100.0%	0	0		1 100.0%	100.09/				8 53.3%
Percentage	0.0 /6	0.0 /0	100.0 /6	30.0 /0	U	0.0 /0	100.0 /6	0.0 /6	0.0 /0	100.0 /6	100.0 /6	100.076				JJ.J /0
TOT. OFFENSE	382	307	397	327	324	365	324	337	260	420	350	278				4,071
Net Yards Plays	49	58	58	68	63	64	49	53	61	74	65	59				721
Avg./Play	7.8	5.3	6.8	4.8	5.1	5.7	6.6	6.4	4.3	5.7	5.4	4.7				5.6
RUSHING																5.5
Net Yards	134	89	122	78	158	79	173	55	109	140	121	117				1,375
Rush. Att.	22	21	20	25	35	22	34	17	23	37	16	25				297
Avg./Att.	6.1	4.2	6.1	3.1	4.5	3.6	5.1	3.2	4.7	3.8	7.6	4.7				4.6
PASSING																
Net Yards	248	218	275	249	166	286	151	282	151	280	229	161				2,696
Attempts	25	33	36	39	28	39	14	35	35	36	46	27				393
Completions	19	20	29	28	17	29	11	22	18	24	26	11				254
Intercepted	1	1 244	0	0	0	0	0	1	1	1	2	1				8
Gross Yards	259	4.0	288 2.0	285 4.0	166 0.0	309	160 1.0	291 1.0	169 3.0	288 1.0	242 3.0	188 7.0				2,889
Sacked Yards Lost	11	26	13	36	0.0	23	9	9	18	8	13	27				31.0 193
ADVANCES	- 11	20	10	- 00	0	20	- 3		10	- 0	10					130
Rushes	22	21	20	25	35	22	34	17	23	37	16	25				297
Completions	19	20	29	28	17	29	11	22	18	24	26	11				254
Totals	41	41	49	53	52	51	45	39	41	61	42	36				551
Total Drives	10	11	11	9	11	12	7	10	12	14	9	9				125
PENALTIES																
Number	5	7	8	3	0	6	7	4	7	8	5	4				64
Yards	20	70	83	23	0	55	36	33	86	116	45	40				607
FUMBLES																
Number	0	0	3	0	0	2	0	1	0	1	3	1				11
Lost	0	0	1	0	0	1	0	1	0	1	1	0				5
PUNTING	00	074	445	100	100	005	440	040	075	7,	00	044				4 000
Yards	80	271	115	122	192	205 4	113	219 4	275	71	88	211				1,962
Punts Not Avg	2 40.0	5 53.0	3 38.3	3 37.0	5 38.4	44.8	3 34.7	44.8	6 41.3	2 35.5	2 44.0	5 42.2				44 41.9
Net Avg. Gross Avg.	40.0	54.2	38.3	40.7	38.4	51.3	37.7	54.8	45.8	35.5	44.0	42.2				41.9
SCORING	.5.5	U 1.L	55.0	,	55.7	07.0	J,	5 1.0	.5.0	55.0						
Points	34	21	30	16	38	20	28	17	20	34	25	16				299
Q1	7	14	7	0	0	0	7	3	3	7	3	3				54
Q2	3	0	10	3	28	0	7	0	7	7	7	0				72
Q3	0	0	10	6	10	7	14	0	7	11	0	0				65
Q4	24	7	3	7	0	13	0	14	3	6	15	13				105
OT	0	0	0	0	0	0	0	0	0	3	0	0				3
TD Rushing	2	1 2	0	2	2	0 2	3 1	1	0 1	0 3	0	0				11
TD Passing	0	0	0	0	0	0	0	1	0	0	0	1				21 0
TD KO Returns TD Punt Returns	0	0	0	0	0	0	0	0	1	0	0	1				2
TD Sp. Teams	0	0	0	0	0	0	0	0	Ó	0	0	Ó				Ó
TD Def. Returns	0	Ö	0	0	1	0	0	0	0	0	0	0				1
FG Attempts	1	1	3	1	1	3	Ō	1	2	5	1	1				20
FG Made	1	0	3	1	1	2	0	1	2	4	1	1				17
Safety	0	0	0	0	0	0	0	0	0	0	0	0				0
2-Pt Attempts	3	0	0	0	0	0	0	0	0	1	1	0				5
2-Pt Made	3	0	0	0	0	21:06	0	0	0	25:01	22:16	0				5 27:17
TOP	10.44	25:14	20:20	JU:22	20:23	31:00	27:48	23:30	20:19	35:01	22:16	28:21				27:17

SACKS / QB HITS / PASSES DEFENSED

				2020 REGULAR SEASON
				QUARTERBACK SACKS
DATE	OPPONENT	SACKS	YARDS	PLAYERS
09/13	at Minnesota	2.0	11	Jaire Alexander 1.0-4.0, Za'Darius Smith 1.0-7.0
09/20	Detroit	4.0	26	Rashan Gary 1.5-12.5, Vernon Scott 1.0-1.0, Za'Darius Smith 1.0-10.0, Preston Smith 0.5-2.5
09/27	at New Orleans	2.0	13	Kingsley Keke 2.0-13.0
10/05	Atlanta	4.0	36	Za'Darius Smith 3.0-25.0, Raven Greene 1.0-11.0
10/18	at Tampa Bay	0.0	0	
10/25	at Houston	3.0	23	Adrian Amos 1.0-12.0, Krys Barnes 1.0-5.0, Za'Darius Smith 1.0-6.0
11/01	Minnesota	1.0	9	Dean Lowry 1.0-9.0
11/05	at San Francisco	1.0	9	Za'Darius Smith 1.0-9.0
11/15	Jacksonville	3.0	18	Rashan Gary 1.0-6.0, Preston Smith 1.0-10.0, Za'Darius Smith 1.0-2.0
11/22	at Indianapolis	1.0	8	Kenny Clark 1.0-8.0
11/29	Chicago	3.0	13	Kamal Martin 1.0-3.0, Preston Smith 1.0-6.0, Za'Darius Smith 1.0-4.0
12/06	Philadelphia	6.0	27	Kingsley Keke 2.0-14.0, Rashan Gary 1.5-5.5, Za'Darius Smith 1.5-3.5, Raven Greene 0.5-2.5, Preston Smith 0.5-1.5
12/13	at Detroit			
12/19	Carolina			
12/27	Tennessee			
01/03	at Chicago			
TOTAL	S	30.0	193	ZA'DARIUS SMITH 10.5-66.5, RASHAN GARY 4.0-24.0, KINGSLEY KEKE 4.0-27.0, PRESTON SMITH 3.0-20.0, RAVEN GREENE 1.5-13.5, VERNON SCOTT 1.0-1.0, KAMAL MARTIN 1.0-3.0, JAIRE ALEXANDER 1.0-4.0, KRYS BARNES 1.0-5.0, KENNY CLARK 1.0-8.0, DEAN LOWRY 1.0-9.0, ADRIAN AMOS 1.0-12.0

			QUARTERBACK HITS
DATE	OPPONENT	QBH	PLAYERS
09/13	at Minnesota	4	Rashan Gary 2, Jaire Alexander 1, Za'Darius Smith 1
09/20	Detroit	7	Rashan Gary 2, Za'Darius Smith 2, Will Redmond 1, Vernon Scott 1, Preston Smith 1
09/27	at New Orleans	2	Kingsley Keke 2
10/05	Atlanta	7	Za'Darius Smith 5, Adrian Amos 1, Raven Greene 1
10/18	at Tampa Bay	4	Rashan Gary 1, Will Redmond 1, Preston Smith 1, Za'Darius Smith 1
10/25	at Houston	4	Za'Darius Smith 2, Adrian Amos 1, Krys Barnes 1
11/01	Minnesota	1	Dean Lowry 1
11/05	at San Francisco	5	Preston Smith 2, Za'Darius Smith 2, Kingsley Keke 1
11/15	Jacksonville	4	Za'Darius Smith 2, Rashan Gary 1, Preston Smith 1
11/22	at Indianapolis	5	Kenny Clark 2, Za'Darius Smith 2, Rashan Gary 1
11/29	Chicago	5	Za'Darius Smith 3, Preston Smith 2
12/06	Philadelphia	10	Rashan Gary 2, Raven Greene 2, Kingsley Keke 2, Dean Lowry 1, Darnell Savage 1, Preston Smith 1, Za'Darius Smith 1
12/13	at Detroit		
12/19	Carolina		
12/27	Tennessee		
01/03	at Chicago		
TOTAL	S	58	ZA'DARIUS SMITH 21, RASHAN GARY 9, PRESTON SMITH 8, KINGSLEY KEKE 5, RAVEN GREENE 3, DEAN LOWRY 2, KENNY CLARK 2, WILL REDMOND 2, ADRIAN AMOS 2, JAIRE ALEXANDER 1, DARNELL SAVAGE 1, KRYS BARNES 1, VERNON SCOTT 1

			PASSES DEFENSED
DATE	OPPONENT	PD	PLAYERS
09/13	at Minnesota	1	Jaire Alexander 1
09/20	Detroit	4	Chandon Sullivan 2, Josh Jackson 1, Will Redmond 1
09/27	at New Orleans	3	Jaire Alexander 1, Kingsley Keke 1, Billy Winn 1
10/05	Atlanta	4	Ka'dar Hollman 2, Adrian Amos 1, Darnell Savage 1
10/18	at Tampa Bay	0	
10/25	at Houston	4	Raven Greene 2, Jaire Alexander 1, Chandon Sullivan 1
11/01	Minnesota	0	
11/05	at San Francisco	3	Raven Greene 1, Josh Jackson 1, Darnell Savage 1
11/15	Jacksonville	5	Darnell Savage 2, Adrian Amos 1, Ka'dar Hollman 1, Dean Lowry 1
11/22	at Indianapolis	8	Adrian Amos 1, Rashan Gary 1, Christian Kirksey 1, Tyler Lancaster 1, Darnell Savage 1, Za'Darius Smith 1, Chandon Sullivan 1, Billy Winn 1
11/29	Chicago	3	Raven Greene 1, Christian Kirksey 1, Darnell Savage 1
12/06	Philadelphia	4	Jaire Alexander 2, Darnell Savage 1, Preston Smith 1
12/13	at Detroit		
12/19	Carolina		
12/27	Tennessee		
01/03	at Chicago		-
TOTAL	S	39	DARNELL SAVAGE 7, JAIRE ALEXANDER 5, RAVEN GREENE 4, CHANDON SULLIVAN 4, ADRIAN AMOS 3, KA'DAR HOLLMAN 3, JOSH JACKSON 2, CHRISTIAN KIRKSEY 2, BILLY WINN 2, DEAN LOWRY 1, TYLER LANCASTER 1, WILL REDMOND 1, PRESTON SMITH 1, ZA'DARIUS SMITH 1, RASHAN GARY 1, KINGSLEY KEKE 1

INTERCEPTIONS - FUMBLES

INTERCEPTIONS		(AS OF DEC 8, 2020, 1:25 PM PST)	2020 : REGULAR SEASON
PACKERS INTERCEPTIONS			
PLAYERS	TIMES	WHERE/WHEN	
Darnell Savage	3	2 Chicago - (11/29); 1 Philadelphia - (12/6)	
Jaire Alexander	1	1 at Minnesota - (9/13)	
Adrian Amos	1	1 Jacksonville - (11/15)	
Raven Greene	1	1 at San Francisco - (11/5)	
Christian Kirksey	1	1 at Indianapolis - (11/22)	
Chandon Sullivan	1	1 Detroit - (9/20)	
2020 TOTALS	8		

Fumbles

		(AS	OF DEC 8, 202	20, 1:25 PM P	ST) 2020 : REGULAR SEASON
PLAYER	FUMBLES	LOST	OWN RECOVERED	OWN REC YARDS	FUMBLED GAMES
Aaron Jones	2	0	1	0	0 - at Minnesota (9/13); 0 - vs Jacksonville (11/15); 0 - vs Philadelphia (12/6);
Tim Boyle	1	0	1	0	0 - at Tampa Bay (10/18);
Davante Adams	1	1	0	0	1 - vs Jacksonville (11/15);
Marquez Valdes-Scantling	1	1	0	0	1 - at Indianapolis (11/22);
Darrius Shepherd	1	1	0	0	1 - at Indianapolis (11/22);
2020 TOTALS	6	3	2	0	-

INDIVIDUAL GXG STATS: PASSING

			2020	REGUL	AR SEAS	ON INDI	VIDUAL (GAME-E	Y-GAME	STATS				
PASS	ING:						TI	M BOY	LE					
DATE	OPP.	ATT	CMP	YDS	CMP%	Y/A	Y/C	TD	TD%	INT	INT%	LG	SK/YD	RATE
09/13	at Minnesota	0	0	0	0.0%	0.0	0.0	0	0.0%	0	0.0%		0/0	0.0
09/20	Detroit	0	0	0	0.0%	0.0	0.0	0	0.0%	0	0.0%		0/0	0.0
09/27	at New Orleans						DID NOT	PLAY (NOI	V-INJURY)					
10/05	Atlanta	0	0	0	0.0%	0.0	0.0	0	0.0%	0	0.0%		0/0	0.0
10/18	at Tampa Bay	0	0	0	0.0%	0.0	0.0	0	0.0%	0	0.0%		1/11	0.0
10/25	at Houston	0	0	0	0.0%	0.0	0.0	0	0.0%	0	0.0%		0/0	0.0
11/01	Minnesota						DID NOT	PLAY (NOI	V-INJURY)					
11/05	at San Francisco	0	0	0	0.0%	0.0	0.0	0	0.0%	0	0.0%		0/0	0.0
11/15	Jacksonville						DID NOT	PLAY (NOI	V-INJURY)					
11/22	at Indianapolis						DID NOT	PLAY (NOI	V-INJURY)					
11/29	Chicago	0	0	0	0.0%	0.0	0.0	0	0.0%	0	0.0%		0/0	0.0
12/06	Philadelphia						DID NOT	PLAY (NOI	V-INJURY)					
12/13	at Detroit													
12/19	Carolina													
12/27	Tennessee													
01/03	at Chicago													
	TOTALS	0	0	0	0.0%	0.0	0.0	0	0.0%	0	0.0%	0	1/11	0.0
CA	REER TOTALS	4	3	15	75.0%	3.8	0.0	0	0.0%	0	0.0%	7	1/11	80.2

PASS	ING:						J0	RDAN LO	OVE					
DATE	OPP.	ATT	CMP	YDS	CMP%	Y/A	Y/C	TD	TD%	INT	INT%	LG	SK/YD	RATE
09/13	at Minnesota							INACTIVE						
09/20	Detroit							INACTIVE						
09/27	at New Orleans							INACTIVE						
10/05	Atlanta							INACTIVE						
10/18	at Tampa Bay							INACTIVE						
10/25	at Houston							INACTIVE						
11/01	Minnesota							INACTIVE						
11/05	at San Francisco							INACTIVE						
11/15	Jacksonville							INACTIVE						
11/22	at Indianapolis							INACTIVE						
11/29	Chicago							INACTIVE						
12/06	Philadelphia							INACTIVE						
12/13	at Detroit													
12/19	Carolina													
12/27	Tennessee													
01/03	at Chicago													
	TOTALS	0	0	0	0.0%	0.0	0.0	0	0.0%	0	0.0%		0/0	0.0
CA	REER TOTALS	0	0	0	0.0%	0.0	0.0	0	0.0%	0	0.0%	0	0/0	0.0

PASSING:						AAR	ON RO	DGERS					
DATE OPP.	ATT	CMP	YDS	CMP%	Y/A	Y/C	TD	TD%	INT	INT%	LG	SK/YD	RATE
09/13 at Minnesota	44	32	364	72.7%	8.3	11.4	4	9.1%	0	0.0%	45t	0/0	127.5
09/20 Detroit	30	18	240	60.0%	8.0	13.3	2	6.7%	0	0.0%	41	1/11	107.6
09/27 at New Orleans	32	21	283	65.6%	8.8	13.5	3	9.4%	0	0.0%	72	1/12	124.9
10/05 Atlanta	33	27	327	81.8%	9.9	12.1	4	12.1%	0	0.0%	29	1/12	147.5
10/18 at Tampa Bay	35	16	160	45.7%	4.6	10.0	0	0.0%	2	5.7%	20	4/42	35.4
10/25 at Houston	34	23	283	67.6%	8.3	12.3	4	11.8%	0	0.0%	45t	0/0	132.4
11/01 Minnesota	41	27	291	65.9%	7.1	10.8	3	7.3%	0	0.0%	45	1/0	110.9
11/05 at San Francisco	31	25	305	80.6%	9.8	12.2	4	12.9%	0	0.0%	52t	1/11	147.2
11/15 Jacksonville	34	24	325	70.6%	9.6	13.5	2	5.9%	1	2.9%	78t	1/10	108.1
11/22 at Indianapolis	38	27	311	71.1%	8.2	11.5	3	7.9%	1	2.6%	47	1/10	110.7
11/29 Chicago	29	21	211	72.4%	7.3	10.0	4	13.8%	0	0.0%	39t	0/0	132.3
12/06 Philadelphia	34	25	295	73.5%	8.7	11.8	3	8.8%	0	0.0%	42	2/7	128.9
12/13 at Detroit													
12/19 Carolina													
12/27 Tennessee													
01/03 at Chicago													
TOTALS	415	286	3,395	68.9%	8.2	11.9	36	8.7%	4	1.0%	78t	13/115	118.5
CAREER TOTALS	6.476	4,199	50.341	64.8%	7.8	0.0	400	6.2%	88	1.4%	93t	461/3.083	103.4

INDIVIDUAL GXG STATS: RUSHING

			2020	REGUI	LAR SE	ASON	INDIV	DUAL	GAME-	BY-GA	ME ST	ATS				
RUSH	HNG:		TI	M BOY	LE			A.	J DILL(N			TY	LER ER	VIN	
DATE	OPP.	NO.	YDS	AVG	LG	TD	NO.	YDS	AVG	LG	TD	NO.	YDS	AVG	LG	TD
09/13	at Minnesota	2	-2	-1.0	-1	0	2	14	7.0	8	0	3	38	12.7	21	0
09/20	Detroit	2	-1	-0.5		0	5	17	3.4	12	0	0	0	0.0		0
09/27	at New Orleans		DID NOT	PLAY (NON	-INJURY)		0	0	0.0		0	1	5	5.0	5	0
10/05	Atlanta	1	-1	-1.0	-1	0	1	3	3.0	3	0	0	0	0.0		0
10/18	at Tampa Bay	0	0	0.0		0	5	31	6.2	20	0		GAME	INACTIVE/I	NJURY	
10/25	at Houston	2	-1	-0.5		0	5	11	2.2	5	0		GAME	INACTIVE/I	NJURY	
11/01	Minnesota		DID NOT	PLAY (NON	-INJURY)		5	21	4.2	8	0	0	0	0.0		0
11/05	at San Francisco	1	-1	-1.0	-1	0		RES	ERVE/COVI	D-19		8	24	3.0	8	0
11/15	Jacksonville		DID NOT	PLAY (NON	-INJURY)			RES	ERVE/COVI	D-19		1	0	0.0		0
11/22	at Indianapolis		DID NOT	PLAY (NON	-INJURY)			RES	ERVE/COVI	D-19			GAME	INACTIVE/I	NJURY	
11/29	Chicago	2	0	0.0		0		RES	ERVE/COVI	D-19			GAME	INACTIVE/I	NJURY	
12/06	Philadelphia		DID NOT	PLAY (NON	-INJURY)			RES	ERVE/COVI	D-19		0	0	0.0		0
12/13	at Detroit															
12/19	Carolina															
12/27	Tennessee															
01/03	at Chicago															
TOTA	LS	10	-6	-0.6	0	0	23	97	4.2	20	0	13	67	5.2	21	0
CARE	ER TOTALS	15	-13	-0.9	0	0	23	97	4.2	20	0	19	92	4.8	21	0

RUSHING:		AAR	ON JO	NES			ALL	EN LAZ	ARD			JOH	IN LOV	ETT			
DATE OPP.	NO.	YDS	AVG	LG	TD	NO.	YDS	AVG	LG	TD	NO.	YDS	AVG	LG	TD		
09/13 at Minnesota	16	66	4.1	15	1	1	19	19.0	19	0	0	0	0.0		0		
09/20 Detroit	18	168	9.3	75t	2	0	0	0.0		0	0	0	0.0		0		
09/27 at New Orleans	16	69	4.3	19	1	1	-2	-2.0	-2	0	0	0	0.0		0		
10/05 Atlanta	15	71	4.7	23	0		IN	URED RESE	RVE		0	0	0.0		0		
10/18 at Tampa Bay	10	15	1.5	7	1		IN	URED RESE	RVE		0	0	0.0		0		
10/25 at Houston		GAME	NACTIVE/	INJURY			IN	URED RESE	RVE		0	0	0.0		0		
11/01 Minnesota		GAME I	NACTIVE/	INJURY			INJ	URED RESE	RVE		0	0	0.0		0		
11/05 at San Francisco	15	58	3.9	11	0		INJ	URED RESE	RVE		3	6	2.0	4	0		
11/15 Jacksonville	13	46	3.5	20	0		INJ	URED RESE	RVE			INJURED RESERVE					
11/22 at Indianapolis	10	41	4.1	15	1	0	0	0.0		0	INJURED RESERVE						
11/29 Chicago	17	90	5.3	16	0	0	0	0.0		0		INJ	URED RESE	RVE			
12/06 Philadelphia	15	130	8.7	77t	1	0	0	0.0		0		INJ	URED RESE	RVE			
12/13 at Detroit																	
12/19 Carolina																	
12/27 Tennessee																	
01/03 at Chicago																	
TOTALS	145	754	5.2	77t	7	2	17	8.5	19	0	3	6	2.0	4	0		
CAREER TOTALS	595	3,014	5.1	77t	35	3	38	12.7	21	0	3	6	2.0	4	0		

RUSHING	i:		AARO	N ROD	GERS		EQU	JANIME	OUS S	T. BRO	OWN		MAL	IK TAY	LOR	
DATE OP	Р.	NO.	YDS	AVG	LG	TD	NO.	YDS	AVG	LG	TD	NO.	YDS	AVG	LG	TD
09/13 at M	innesota	1	2	2.0	2	0		GAME	INACTIVE/I	NJURY		0	0	0.0		0
09/20 Detr	oit	2	12	6.0	8	0		INJ	URED RESE	RVE		0	0	0.0		0
09/27 at No	ew Orleans	2	12	6.0	13	0		INJ	URED RESE	RVE		0	0	0.0		0
10/05 Atlar	nta	1	5	5.0	5	0		INJ	URED RESE	RVE		0	0	0.0		0
10/18 at Ta	ampa Bay	2	14	7.0	8	0	0	0	0.0		0	0	0	0.0		0
10/25 at H	ouston	0	0	0.0		0	0	0	0.0		0	0	0	0.0		0
11/01 Minr	nesota	2	9	4.5	7	0	0	0	0.0		0	0	0	0.0		0
11/05 at Sa	an Francisco	1	7	7.0	7	0	0	0	0.0		0	1	9	9.0	9	0
11/15 Jack	sonville	3	4	1.3	5t	1	0	0	0.0		0	0	0	0.0		0
11/22 at In	dianapolis	3	13	4.3	9	0	0	0	0.0		0	0	0	0.0		0
11/29 Chic	ago	2	12	6.0	10	0	1	7	7.0	7	0	0	0	0.0		0
12/06 Phila	adelphia	4	-3	-0.8		0	0	0	0.0		0	0	0	0.0		0
12/13 at D	etroit															
12/19 Card	olina															
12/27 Tenr	nessee															
01/03 at CI	hicago															
TOTALS		23	87	3.8	13	1	1	7	7.0	7	0	1	9	9.0	9	0
CAREER 1	TOTALS	637	3,209	5.0	35	29	2	12	6.0	7	0	1	9	9.0	9	0

INDIVIDUAL GXG STATS: RUSHING

RUSH	IING:	MARC	UEZ V	ALDES-	SCAN	TLING		JAMAA	L WIL	LIAMS			DEXT	ER WIL	LIAMS	
DATE	OPP.	NO.	YDS	AVG	LG	TD	NO.	YDS	AVG	LG	TD	NO.	YDS	AVG	LG	TD
09/13	at Minnesota	0	0	0.0		0	7	21	3.0	5	0		PR	ACTICE SQL	IAD	
09/20	Detroit	0	0	0.0		0	8	63	7.9	18	0		PF	ACTICE SQL	IAD	
09/27	at New Orleans	0	0	0.0		0	6	14	2.3	6	0		PF	ACTICE SQL	IAD	
10/05	Atlanta	0	0	0.0		0	8	10	1.3	5	0		PF	ACTICE SQL	IAD	
10/18	at Tampa Bay	0	0	0.0		0	4	34	8.5	25	0		PF	ACTICE SQL	IAD	
10/25	at Houston	1	9	9.0	9	0	19	77	4.1	13	1	0	0	0.0		0
11/01	Minnesota	1	4	4.0	4	0	16	75	4.7	10	0		PF	ACTICE SQL	IAD	
11/05	at San Francisco	0	0	0.0		0		RESE	RVE/COV	D-19		2	8	4.0	5	0
11/15	Jacksonville	0	0	0.0		0	8	30	3.8	7	0	PI	RACTICE S	QUAD/INJUI	RED RESER	îVE
11/22	at Indianapolis	0	0	0.0		0	5	12	2.4	4	0	PI	RACTICE S	QUAD/INJUI	RED RESER	îVE .
11/29	Chicago	0	0	0.0		0	17	73	4.3	17	1	PI	RACTICE S	QUAD/INJUI	RED RESER	îVE .
12/06	Philadelphia	1	-4	-4.0	-4	0	5	26	5.2	18	0	PI	RACTICE S	QUAD/INJUI	RED RESER	îVE
12/13	at Detroit															
12/19	Carolina															
12/27	Tennessee															
01/03	at Chicago															
TOTA	LS	3	9	3.0	9	0	103	435	4.2	25	2	2	8	4.0	5	0
CARE	ER TOTALS	7	47	6.7	21	0	484	1,915	4.0	45	10	7	19	2.7	5	0

INDIVIDUAL GXG STATS: RECEIVING

		20	20 REG	ULAR S	SEASON	INDIV	IDUAL	<u>GAME-B</u>	Y-GAN	IE STAT	S				
RECEIVING:		DAVA	NTE AD	DAMS			JOSI	AH DEG	UARA			Α	J DILLO	N	
DATE OPP.	NO.	YDS	AVG	LG	TD	NO.	YDS	AVG	LG	TD	NO.	YDS	AVG	LG	TD
09/13 at Minnesota	14	156	11.1	40	2	1	12	12.0	12	0	0	0	0.0		0
09/20 Detroit	3	36	12.0	17	0		GAME	INACTIVE/I	NJURY		0	0	0.0		0
09/27 at New Orleans		GAME	INACTIVE/I	NJURY			GAME	INACTIVE/I	NJURY		0	0	0.0		0
10/05 Atlanta		GAME	INACTIVE/I	NJURY		0	0	0.0		0	0	0	0.0		0
10/18 at Tampa Bay	6	61	10.2	18	0		INU	URED RESE	RVE		0	0	0.0		0
10/25 at Houston	13	196	15.1	45t	2		INU	URED RESE	RVE		0	0	0.0		0
11/01 Minnesota	7	53	7.6	15	3		INU	URED RESE	RVE		1	16	16.0	16	0
11/05 at San Francisco	10	173	17.3	49	1		INU	URED RESE	RVE			RES	ERVE/COVI	D-19	
11/15 Jacksonville	8	66	8.3	22	1		INU	URED RESE	RVE			RES	ERVE/COVI	D-19	
11/22 at Indianapolis	7	106	15.1	33	1		INJ	URED RESE	RVE			RES	ERVE/COVI	D-19	
11/29 Chicago	6	61	10.2	15	1		INU	URED RESE	RVE			RES	ERVE/COVI	D-19	
12/06 Philadelphia	10	121	12.1	42	2		INJ	URED RESE	RVE			RES	ERVE/COVI	D-19	
12/13 at Detroit															
12/19 Carolina															
12/27 Tennessee															
01/03 at Chicago															
TOTALS	84	1,029	12.3	49	13	1	12	12.0	12	0	1	16	16.0	16	0
CAREER TOTALS	515	6,223	12.1	66t	57	1	12	12.0	12	0	1	16	16.0	16	0

RECEIVING:		TY	LER ER	/IN			AAF	RON JOI	NES			ALL	EN LAZ	ARD	
DATE OPP.	NO.	YDS	AVG	LG	TD	NO.	YDS	AVG	LG	TD	NO.	YDS	AVG	LG	TD
09/13 at Minnesota	1	6	6.0	6	0	4	10	2.5	6	0	4	63	15.8	38	1
09/20 Detroit	1	4	4.0	4	0	4	68	17.0	30	1	3	45	15.0	25	0
09/27 at New Orleans	2	8	4.0	5	0	2	17	8.5	12	0	6	146	24.3	72	1
10/05 Atlanta	1	8	8.0	8	0	5	40	8.0	23	1		INU	URED RESE	RVE	
10/18 at Tampa Bay		GAME	INACTIVE/I	NJURY		3	26	8.7	20	0		INJ	URED RESE	RVE	
10/25 at Houston		GAME	INACTIVE/I	NJURY			GAME	INACTIVE/I	NJURY			INJ	URED RESE	RVE	
11/01 Minnesota	1	7	7.0	7	0		GAME	INACTIVE/I	NJURY			INU	URED RESE	RVE	
11/05 at San Francisco	4	48	12.0	24	0	5	21	4.2	15	0		INJ	URED RESE	RVE	
11/15 Jacksonville	1	3	3.0	3	0	5	49	9.8	14	0		INJ	URED RESE	RVE	
11/22 at Indianapolis		GAME	INACTIVE/I	NJURY		4	30	7.5	14	0	2	18	9.0	10	0
11/29 Chicago		GAME	INACTIVE/I	NJURY		1	0	0.0		0	4	23	5.8	8	1
12/06 Philadelphia	0	0	0.0		0	3	18	6.0	9	0	3	50	16.7	31	0
12/13 at Detroit															
12/19 Carolina															
12/27 Tennessee															
01/03 at Chicago															
TOTALS	11	84	7.6	24	0	36	279	7.8	30	2	22	345	15.7	72	3
CAREER TOTALS	27	186	6.9	24	0	120	981	8.2	67t	6	58	829	14.3	72	6

RECEIVING:		MARC	EDES L	EWIS			AARO	N ROD	GERS			DARRI	US SHE	PHERD	
DATE OPP.	NO.	YDS	AVG	LG	TD	NO.	YDS	AVG	LG	TD	NO.	YDS	AVG	LG	TD
09/13 at Minnesota	0	0	0.0		0	0	0	0.0		0		PF	ACTICE SQL	JAD	
09/20 Detroit	1	4	4.0	4	0	1	-6	-6.0	-6	0		PF	ACTICE SQL	JAD	
09/27 at New Orleans	1	18	18.0	18t	1	0	0	0.0		0	0	0	0.0		0
10/05 Atlanta		GAME	INACTIVE/I	NJURY		0	0	0.0		0	2	21	10.5	19	0
10/18 at Tampa Bay	0	0	0.0		0	0	0	0.0		0	1	16	16.0	16	0
10/25 at Houston	1	9	9.0	9	0	0	0	0.0		0	0	0	0.0		0
11/01 Minnesota	0	0	0.0		0	0	0	0.0		0	1	6	6.0	6	0
11/05 at San Francisco	1	1	1.0	1t	1	0	0	0.0		0	1	3	3.0	3	0
11/15 Jacksonville	0	0	0.0		0	0	0	0.0		0		GAME	INACTIVE/I	NJURY	
11/22 at Indianapolis	1	8	8.0	8	0	0	0	0.0		0	0	0	0.0		0
11/29 Chicago	2	16	8.0	11	1	0	0	0.0		0	0	0	0.0		0
12/06 Philadelphia	1	36	36.0	36	0	0	0	0.0		0		N	OT ON ROST	ER	
12/13 at Detroit															
12/19 Carolina															
12/27 Tennessee															
01/03 at Chicago															
TOTALS	8	92	11.5	36	3	1	-6	-6.0	-6	0	5	46	9.2	19	0
CAREER TOTALS	401	4,789	11.9	63t	37	2	-7	-3.5	0	0	6	47	7.8	19	0

INDIVIDUAL GXG STATS: RECEIVING

RECE	IVING:	EQ	UANIM	EOUS S	r. BRO	WN		JACE S	TERNB	ERGER			MAI	LIK TAY	LOR	
DATE	OPP.	NO.	YDS	AVG	LG	TD	NO.	YDS	AVG	LG	TD	NO.	YDS	AVG	LG	TD
09/13	at Minnesota		GAME	INACTIVE/I	NJURY		0	0	0.0		0	0	0	0.0		0
09/20	Detroit		INJ	URED RESE	RVE		0	0	0.0		0	0	0	0.0		0
09/27	at New Orleans		INJ	URED RESE	RVE		3	36	12.0	23	0	0	0	0.0		0
10/05	Atlanta		INJ	URED RESE	RVE		0	0	0.0		0	1	20	20.0	20	0
10/18	at Tampa Bay	0	0	0.0		0	0	0	0.0		0	0	0	0.0		0
10/25	at Houston	0	0	0.0		0	1	3	3.0	3t	1	2	6	3.0	5	1
11/01	Minnesota	1	12	12.0	12	0	3	46	15.3	27	0	1	26	26.0	26	0
11/05	at San Francisco	0	0	0.0		0	1	1	1.0	1	0	0	0	0.0		0
11/15	Jacksonville	0	0	0.0		0	0	0	0.0		0	0	0	0.0		0
11/22	at Indianapolis	1	23	23.0	23	0	3	23	7.7	12	0	0	0	0.0		0
11/29	Chicago	2	39	19.5	24	0	1	5	5.0	5	0	0	0	0.0		0
12/06	Philadelphia	1	7	7.0	7	0	0	0	0.0		0	1	14	14.0	14	0
12/13	at Detroit															
12/19	Carolina															
12/27	Tennessee															
01/03	at Chicago															
TOTA	LS	5	81	16.2	24	0	12	114	9.5	27	1	5	66	13.2	26	1
CARE	ER TOTALS	26	409	15.7	54	0	12	114	9.5	27	1	5	66	13.2	26	1

RECEIVING:		ROBI	ERT TON	NYAN		MAF	RQUEZ V	ALDES-	SCANT	LING		JAMA	AL WILI	LIAMS	
DATE OPP.	NO.	YDS	AVG	LG	TD	NO.	YDS	AVG	LG	TD	NO.	YDS	AVG	LG	TD
09/13 at Minnesota	0	0	0.0		0	4	96	24.0	45t	1	4	21	5.3	15	0
09/20 Detroit	2	25	12.5	14	1	3	64	21.3	41	0	0	0	0.0		0
09/27 at New Orleans	5	50	10.0	16	1	1	5	5.0	5	0	1	3	3.0	3	0
10/05 Atlanta	6	98	16.3	27	3	4	45	11.3	17	0	8	95	11.9	29	0
10/18 at Tampa Bay	3	25	8.3	11	0	3	32	10.7	15	0	0	0	0.0		0
10/25 at Houston	2	32	16.0	31	0	0	0	0.0		0	4	37	9.3	17	0
11/01 Minnesota	5	79	15.8	45	0	1	19	19.0	19	0	6	27	4.5	7	0
11/05 at San Francisco	1	5	5.0	5	0	2	53	26.5	52t	2		RES	ERVE/COVI	D-19	
11/15 Jacksonville	3	33	11.0	23	0	4	149	37.3	78t	1	3	25	8.3	12	0
11/22 at Indianapolis	5	44	8.8	25t	1	3	55	18.3	47	0	1	4	4.0	4t	1
11/29 Chicago	5	67	13.4	39t	1	0	0	0.0		0	0	0	0.0		0
12/06 Philadelphia	4	39	9.8	25t	1	0	0	0.0		0	2	10	5.0	5	0
12/13 at Detroit															
12/19 Carolina															
12/27 Tennessee															
01/03 at Chicago															
TOTALS	41	497	12.1	45	8	25	518	20.7	78t	4	29	222	7.7	29	1
CAREER TOTALS	55	674	12.3	54t	10	89	1,551	17.4	78t	8	120	947	7.9	54t	8

INDIVIDUAL GXG STATS: DEFENSIVE

						20	020	R	EG	UL	AR	SE	AS	ON	IN	DIV	'ID	UAI	L D	EFE	NS	SIV	E G	ΑN	IE-I	BY-	GA	ME	STA	TS											
				Ν	10	NTF	٩A١	νIU	SI	۱D/	AΜ	S			Т				JA	RE	Αl	EX	AN	DE	R								ADI	RI/	٩N.	AM	วร				\neg
DATE	OPP.	s		TK	TFL	TFL	Y S	K :	SKY	INT	FR	FF	PI	R PE	1 8		A	TK	TFI	TFL	Y S	K	SKY	INT	FR	FF	PR	PD	S		TK	TFI	LTFL	ΥS	SK	SKY	IN	T FR	FF	PR	PD
09/13	at Minnesota				G	AME	INA	CTI	VE/II	IJUF	RY				4		1	5	1	4	1	۰ 0.	4.0	1	0	0	1	1	2	1	3	0	0	0	.0	0.0	0	0	0	0	0
09/20	Detroit	0	1	1	0	0	0.	.0 (0.0	0	0	0	C	0	3	3	1	4	0	0	0	.0	0.0	0	0	0	0	0	1	1	2	0	0	0	.0	0.0	0	0	0	0	0
09/27	at New Orleans	0	1	1	0	0	0.	.0 (0.0	0	0	0	C	0	3	3	0	3	1	2	0	.0	0.0	0	0	0	0	1	4	1	5	0	0	0	.0	0.0	0	0	0	0	0
10/05	Atlanta	0	1	1	0	0	0.	0 (0.0	0	0	0	C	0	14		2	6	0	0	0	.0	0.0	0	0	0	0	0	4	0	4	0	0	0	.0	0.0	0	0	0	1	1
10/18	at Tampa Bay	3	1	4	1	0	0.	.0 (0.0	0	0	0	C	0	2	2	0	2	0	0	0	.0	0.0	0	0	0	0	0	0	3	3	0	0	0	.0	0.0	0	0	0	0	0
10/25	at Houston	0	1	1	0	0	0.	.0 (0.0	0	0	0	C	0	()	0	0	0	0	0	.0	0.0	0	0	0	0	1	5	1	6	1	12	1	.0	12.0	0	1	0	1	0
11/01	Minnesota	0	0	0	0	0	0.	.0 (0.0	0	0	0	C	0	- 5	5	0	5	0	0	0	.0	0.0	0	0	0	0	0	6	1	7	1	2	0	.0	0.0	0	0	0	0	0
11/05	at San Francisco	2	0	2	1	1	0.	0 (0.0	0	0	0	C	0	1		0	1	0	0	0	.0	0.0	0	0	0	0	0	5	0	5	0	0	0	.0	0.0	0	0	0	0	0
11/15	Jacksonville	1	0	1	0	0	0.	.0 (0.0	0	0	0	C	0	Т				GA	ME.	INA	CTIV	E/IN.	IUR	_				2	0	2	0	0	0	.0	0.0	1	0	0	0	1
11/22	at Indianapolis	Г			G	AME	INA	CTI	VE/II	IJUF	?Y				3	3 :	2	5	0	0	0	.0	0.0	0	0	0	0	2	4	3	7	1	2	0	.0	0.0	0	0	0	0	1
11/29	Chicago					INJ	URE	ED R	ESEI	RVE					- 5	5	1	6	0	0	0	.0	0.0	0	0	0	0	0	6	1	7	0	0	0	.0	0.0	0	0	0	0	0
12/06	Philadelphia					INJ	URE	ED R	ESEI	RVE					1		0	1	0	0	0	.0	0.0	0	0	0	0	2	4	0	4	0	0	0	.0	0.0	0	0	0	0	0
12/13	at Detroit														Т																										П
12/19	Carolina														Т																										\neg
12/27	Tennessee																																								
01/03	at Chicago														Т																										
TOTA	LS	6	5	11	2	1	0.	.0 0	0.0	0	0	0	0	0	31	7	7 3	38	2	6	1	.04	1.0	1	0	0	1	7	43	12	55	3	16	1	.0	12.0	1	1	0	2	3
CARE	ER TOTALS	38	23	61	8	4	1.	.53	3.5	0	1	1	3	3	13	33 4	14	177	7	37	1	.5	7.0	4	1	1	2	45	351	96	447	22	55	4	.02	25.0	6	4	3	5	30

		_				L/D	/O F		150					_					ME	V P		01/	_	_							0.0	FNI	BII	DI	_			
						KK	181	BARN	IΕ9	_								HE	NH	ΥB	LA	υĸ		_		_				_	UH	REN	RU	KK	5		_	
DATE	OPP.	S	A	TK	TFL	TFLY	SK						PD	8	A	TK	TFL	TFL	Y S	K S	KY	INT	FR	FF	PR	PD	S	A	TK		TFL							R PD
09/13	at Minnesota	4	2	6	2	3	0.0	0.0	0	0	0	0	0					Pi	RAC	TICE :	SQUA	1D					0	0	0	0	0	0.0	0.	0	0	0 (0 0	0 (
09/20	Detroit	1	2	3	0	0	0.0	0.0	0	0	0	0	0					PI	RAC	TICE :	SQUA	1D					0	0	0	0	0	0.0	0.	0	0	0 (0 0	0 (
09/27	at New Orleans	3	5	8	0	0	0.0	0.0	0	0	0	0	0	Г				Pi	RAC	TICE :	SQUA	1D					2	0	2	0	0	0.0	0.	0	0	0 (0 0	0 (
10/05	Atlanta	4	2	6	0	0	0.0	0.0	0	0	0	0	0	Г				Pi	RAC	TICE :	SQUA	1D					0	0	0	0	0	0.0	0.	0	0	0 (0 0	0 (
10/18	at Tampa Bay	7	3	10	0	0	0.0	0.0	0	0	0	0	0	Т				Pi	RAC	TICE :	SQUA	1D					1	0	1	0	0	0.0	0.	0	0	0 (0 0	0 (
10/25	at Houston	4	4	8	1	5	1.0	5.0	0	0	0	1	0	2	0	2	0	0	0.	0 0	0.0	0	0	1	0	0	1	1	2	0	0	0.0	0.	0	0	0 1	1 (0 (
11/01	Minnesota	1	3	4	0	0	0.0	0.0	0	0	0	0	0	0	0	0	0	0	0.	0 0	0.0	0	0	0	0	0	0	0	0	0	0	0.0	0.	0	0	0 (0 0	0 (
11/05	at San Francisco	1	2	3	0	0	0.0	0.0	0	0	0	0	0	1	0	1	0	0	0.	0 0	0.0	0	0	0	0	0	3	2	5	1	1	0.0	0.	0	0	0 (0 0	0 (
11/15	Jacksonville					RES	ERVE	COVIL)-19					0	0	0	0	0	0.	0 0	0.0	0	0	0	0	0	0	0	0	0	0	0.0	0.	0	0	0 (0 0	0 (
11/22	at Indianapolis					RES	ERVE	/COVIL)-19					Т				Pi	RAC	TICE :	sau	1D					0	0	0	0	0	0.0	0.	0	0	0 (0 0	0 (
11/29	Chicago					RES	ERVE	/COVIL)-19					Т				Pi	RAC	TICE :	SQUA	1D					1	0	1	0	0	0.0	0.	0	0	0 (0 0	0 (
12/06	Philadelphia	0	0	0	0	0	0.0	0.0	0	0	0	0	0	Г				Pi	RAC	TICE :	SQUA	1D					0	0	0	0	0	0.0	0.	0	0	0 (0 0	0 (
12/13	at Detroit													Т																								
12/19	Carolina																																					
12/27	Tennessee													T																				_		_		
01/03	at Chicago																																	_				
TOTA	LS	25	23	48	3	8	1.0	5.0	0	0	0	1	0	3	0	3	0	0	0.	0 0	.0	0	0	1	0	0	8	3	11	1	1	0.0	0.	0 0	0	1	0	0
CARE	ER TOTALS	25	23	48	3	8	1.0	5.0	0	0	0	1	0	3	0	3	0	0	0	0 0	.0	0	0	1	0	0	25	10	35	1	1	0.0	0.	0 0	0	1	0	0

						KEN	NY C	ΙΔRΚ					Т		_	J	ΠN	ΙΔΤ	НΔΝ	I GA	RV	IN	_		Т			_	RΔ	SHA	N G	۵R۱	,		_	
DATE	OPP.	S	Α	TK		TFLY	SK	SKY	INT	FR	FF	PR I	PD	S I	A T	IK TI	LII			SKY			FF	PR P	s	Α	TK	TFL	TFL	SK	SKY			FF	PR	PD
09/13	at Minnesota	1	1	2	0	0	0.0	0.0	0	0	0	0	0	0 () (0 0)	0	0.0	0.0	0	0	0	0 (1	1	2	0	0	0.0	0.0	C	0 (0	2	0
09/20	Detroit				6	SAME I	NACTIV	E/INJURY	-				T	0 () (0 0)	0	0.0	0.0	0	0	0	0 (2	2	4	1	10	1.5	12.	5 C	0 (0	2	0
09/27	at New Orleans				е	SAME I	INACTIV	E/INJURY					T	1 () .	1 ()	0	0.0	0.0	0	0	0	0 0	0	1	1	0	0	0.0	0.0	C	0 (0	0	0
10/05	Atlanta				6	SAME I	INACTIV	E/INJURY					T	0 () (0 0)	0	0.0	0.0	0	0	0	0 (_	GAM	INAC	TIVE/I	NJUF	?Y			П
10/18	at Tampa Bay	2	2	4	0	0	0.0	0.0	0	0	0	0	0	1 2	2 ;	3 ()	0	0.0	0.0	0	0	0	0 (1	1	2	0	0	0.0	0.0	0	0 (0	1	0
10/25	at Houston	1	0	1	0	0	0.0	0.0	0	0	0	0	0	0 () (0 0)	0	0.0	0.0	0	0	0	0 (0	0	0	0	0	0.0	0.0	C	0	0	0	0
11/01	Minnesota	4	0	4	0	0	0.0	0.0	0	0	0	0	0	0 () (0 0)	0	0.0	0.0	0	0	0	0 (0	0	0	0	0	0.0	0.0	C	0 (0	0	0
11/05	at San Francisco	0	0	0	0	0	0.0	0.0	0	0	0	0	0	0 .	1 '	1 ()	0	0.0	0.0	0	0	0	0 (1	1	2	0	0	0.0	0.0	C	0 (0	0	0
11/15	Jacksonville	3	2	5	0	0	0.0	0.0	0	0	0	0	0						INACT	TIVE			_		2	0	2	1	6	1.0	6.0	C	0	0	1	0
11/22	at Indianapolis	5	1	6	1	8	1.0	8.0	0	0	0	2	0						INACT	TIVE					2	1	3	0	0	0.0	0.0	C	0 (0	1	1
11/29	Chicago	0	1	1	0	0	0.0	0.0	0	0	0	1	0						INACT	TIVE					0	0	0	0	0	0.0	0.0	C	0 (0	0	0
12/06	Philadelphia	2	1	3	0	0	0.0	0.0	0	0	0	0	0						INACT	TIVE					2	2	4	1	3	1.5	5.5	C	0	0	2	0
12/13	at Detroit																								Т			_								
12/19	Carolina												T												Т											Т
12/27	Tennessee																																			
01/03	at Chicago												T												Т											П
TOTA	LS	18	8	26	1	8	1.0	8.0	0	0	0	3 () 2	2 3	5	5 0	0	1	0.0	0.0	0	0 ()	0 0	11	9	20	3	19	4.0	24.0	0 0	0	0	9	1
CARE	ER TOTALS	169	130	299	30	115	17.5	114.0	0	4	4	48 6	6 2	2 3	5	5 0	0	1	0.0	0.0	0	0 ()	0 0	25	25	50	6	35	6.0	37.0	0 0	1	0	16	1

						RA	VEN	GRE	NE					Π			K	A'D	AR I	но	LLI	MA	N							٠,	IOS	H J	IACI	KS	ON				٦
DATE	OPP.	S		TK	TFL	LTFLY	r sk	SKY	INT	FR		PR	PD			TK	TFL	TFL	SK	SH	ΥI	NT	FR	FF	PR	PD			TK	TFL	TFLY	SK	SK	ΥI	NT F	R	F P	R P	D
09/13	at Minnesota					GAM	E INAC	TIVE/IN	JUR	Υ				0	0	0	0	0	0.0	0.	0	0	0	0	0	0	0	0	0	0	0	0.0	0.	0	0	0	0 0) (ונ
09/20	Detroit	2	0	2	0	0	0.0	0.0	0	0	0	0	0	0	0	0	0	0	0.0	0.	0	0	0	0	0	0	0	0	0	0	0	0.0	0.	0	0	0	0 0	ο.	П
09/27	at New Orleans	0	1	1	0	0	0.0	0.0	0	0	0	0	0	0	0	0	0	0	0.0	0.	0	0	0	0	0	0	0	0	0	0	0	0.0	٥. ا	0	0	0	0 0) (ונ
10/05	Atlanta	4	3	7	1	11	1.0	11.0	0	0	0	1	0	1	0	1	0	0	0.0	0.	0	0	0	0	0	2	2	0	2	0	0	0.0	0.	0	0	0	0 0) ()
10/18	at Tampa Bay	2	0	2	0	0	0.0	0.0	0	0	0	0	0	1	0	1	0	0	0.0	0.	0	0	0	0	0	0	5	1	6	0	0	0.0	٥. ا	0	0	0	0 0	0 (ונ
10/25	at Houston	5	2	7	0	0	0.0	0.0	0	0	0	0	2	0	0	0	0	0	0.0	0.	0	0	0	0	0	0	4	0	4	1	1	0.0	٥. ا	0	0	0	0 0) (J
11/01	Minnesota					GAM	E INAC	TIVE/IN	JUR	Υ				0	0	0	0	0	0.0	0.	0	0	0	0	0	0	4	1	5	0	0	0.0	0.	0	0	0	0 0) (ו
11/05	at San Francisco	1	0	1	0	0	0.0	0.0	1	0	0	0	1	1	1	2	0	0	0.0	0.	0	0	0	0	0	0	4	0	4	0	0	0.0	0.	0	0	0	0 0	ο.	П
11/15	Jacksonville	3	0	3	0	0	0.0	0.0	0	0	0	0	1	4	0	4	0	0	0.0	0.	0	0	0	0	0	1	2	1	3	0	0	0.0	0.	0	0	0	0 0) ()
11/22	at Indianapolis	7	1	8	0	0	0.0	0.0	0	0	1	0	0				- (GAME	INAC	TIVE	/INJ	IUR	Υ				0	0	0	0	0	0.0	0.	0	0	0	0 0	0 (ו
11/29	Chicago	3	4	7	0	0	0.0	0.0	0	0	0	0	1	0	0	0	0	0	0.0	0.	0	0	0	0	0	0				G	АМЕ	INA	CTIVE	/INJ	URY				٦
12/06	Philadelphia	1	1	2	0	0	0.5	2.5	0	0	0	2	0	0	0	0	0	0	0.0	0.	0	0	0	0	0	0				G	АМЕ	INA	CTIVE	/INJ	URY				٦
12/13	at Detroit				_							_		П																									٦
12/19	Carolina																																						٦
12/27	Tennessee													П																									٦
01/03	at Chicago																																						٦
TOTA	LS	28	12	40	1	11	1.5	13.5	1	0	1	3	5	7	1	8	0	0	0.0	0.	0 (0	0 ()	0	3	21	3	24	1	1	0.0	00.	0 () () (0	2	٦
CARE	ER TOTALS	34	16	50	2	23	2.5	25.5	1	0	1	4	7	7	1	8	0	0	0.0	0.	0 (0	0 ()	0	3	60	27	87	2	2	0.0	00.	0 0) () (0	1	5

INDIVIDUAL GXG STATS: DEFENSIVE

	KINGSLEY KEKE	KEVIN KING	CHRISTIAN KIRKSEY
DATE OPP.	S A TK TFLTFLY SK SKY INT FR FF PR PD	S A TK TFLTFLY SK SKY INT FR FF PR PD	S A TK TFLTFLY SK SKY INT FR FF PR PD
09/13 at Minnesota	0 0 0 0 0 0.0 0.0 0 0 0 0 0	4 1 5 0 0 0.0 0.0 0 0 0 0 0	6 6 12 0 0 0.0 0.0 0 0 0 0 0
09/20 Detroit	2 0 2 0 0 0.0 0.0 0 0 0 0 0	3 1 4 0 0 0.0 0.0 0 0 0 0 0	10 2 12 0 0 0.0 0.0 0 0 0 0 0
09/27 at New Orleans	2 0 2 1 7 2.0 13.0 0 0 1 2 1	3 1 4 0 0 0.0 0.0 0 0 0 0 0	3 0 3 0 0 0.0 0.0 0 0 0 0 0
10/05 Atlanta	3 0 3 0 0 0.0 0.0 0 0 0 0 0	2 1 3 0 0 0.0 0.0 0 0 0 0 0	INJURED RESERVE
10/18 at Tampa Bay	0 6 6 0 0 0.0 0.0 0 0 0 0 0	GAME INACTIVE/INJURY	INJURED RESERVE
10/25 at Houston	0 1 1 0 0 0.0 0.0 0 0 0 0 0	GAME INACTIVE/INJURY	INJURED RESERVE
11/01 Minnesota	0 0 0 0 0 0.0 0.0 0 0 0 0 0	GAME INACTIVE/INJURY	INJURED RESERVE
11/05 at San Francisco	0 1 1 0 0 0.0 0.0 0 0 0 1 0	GAME INACTIVE/INJURY	INJURED RESERVE
11/15 Jacksonville	0 0 0 0 0 0.0 0.0 0 0 0 0 0	GAME INACTIVE/INJURY	4 3 7 0 0 0.0 0.0 0 0 0 0 0
11/22 at Indianapolis	2 0 2 0 0 0.0 0.0 0 0 0 0 0	5 2 7 0 0 0.0 0.0 0 0 0 0 0	6 5 11 0 0 0.0 0.0 1 0 0 0 1
11/29 Chicago	0 0 0 0 0 0.0 0.0 0 0 0 0 0	3 1 4 0 0 0.0 0.0 0 0 0 0 3	2 3 5 0 0 0.0 0.0 0 0 0 0 1
12/06 Philadelphia	3 1 4 2 14 2.0 14.0 0 0 0 2 0	5 0 5 0 0 0.0 0.0 0 0 0 0	5 2 7 0 0 0.0 0.0 0 0 0 0 0
12/13 at Detroit			
12/19 Carolina			
12/27 Tennessee			
01/03 at Chicago			
TOTALS	12 9 21 3 21 4.0 27.0 0 0 1 5 1	25 7 32 0 0 0.00.0 0 0 0 3	36 21 57 0 0 0.0 0.0 1 0 0 0 2
CAREER TOTALS	19 13 32 3 21 4.0 27.0 0 0 1 6 1	109 35 144 6 10 1.0 2.0 6 1 1 0 31	325 195 520 30 96 11.5 49.5 3 3 4 22 18

		_												_												_									_	_			
		TYLER LANCASTER														DEAN LOWRY													KAMAL MARTIN										
DATE 0	IPP.				TFL	TFLY	SK	SK	Y II	(T F	R F	F P	R PD						r sk	SKY		T FR		PR						TFLY	SK	SKY	INT	T FR			PE		
09/13 at	Minnesota	0	0	0	0	0	0.0	0.	0 0	0 0) () (0 (0	0	0	0	0	0.0	0.0	0	0	0	0	0					INJ	URED	RESE	RVE						
09/20 De	etroit	0	0	0	0	0	0.0	0.	0 (0 0) () (0 (1	1	2	0	0	0.0	0.0	0	0	0	0	0					INJ	URED	RESE	RVE						
09/27 at	New Orleans	0 2 2 0 0 0.0 0.0 0 0 0 0 0													0	0	0	0	0.0	0.0	0	0	0	0	0					INJ	URED	RESE	RVE						
10/05 At	tlanta	1 3 4 0 0 0.0 0.0 0 0 0 0 0													1	1	0	0	0.0	0.0	0	0	0	0	0	INJURED RESERVE													
10/18 at	Tampa Bay	0 0 0 0 0 0.0 0.0 0 0 0 0 0													5	5	0	0	0.0	0.0	0	0	0	0	0					INJ	URED	RESE	RVE				_		
10/25 at	: Houston	GAME INACTIVE/INJURY												1	1	2	0	0	0.0	0.0	0	0	0	0	0	6	0	6	1	0	0.0	0.0	0	0	0	0	0		
11/01 M	linnesota	2	2	4	0	0	0.0	0.	0 0	0 0) () (0 (3	0	3	1	9	1.0	9.0	0	0	0	1	0	1	2	3	0	0	0.0	0.0	0	0	0	0	0		
11/05 at	San Francisco	1	1	2	0	0	0.0	0.	0 (0 0) () (0 (2	0	2	0	0	0.0	0.0	0	0	0	0	0	Г				RES	ERVE	covi	D-19				_		
11/15 Ja	acksonville	0	2	2	0	0	0.0	0.	0 (0 0) () (0 (0	0	0	0	0	0.0	0.0	0	0	0	0	1	0	0	0	0	0	0.0	0.0	0	0	0	0	0		
11/22 at	! Indianapolis	1	1	2	0	0	0.0	0.	0 (0 0) () (1	1	0	1	0	0	0.0	0.0	0	0	0	0	0	3	1	4	0	0	0.0	0.0	0	0	0	0	0		
11/29 Ch	hicago	0	0	0	0	0	0.0	0.	0 (0 0) () (0 (0	1	1	0	0	0.0	0.0	0	0	0	0	0	2	0	2	1	3	1.0	3.0	0	0	0	0	0		
12/06 Ph	hiladelphia	1	0	1	0	0	0.0	0.	0 (0 0) () (0 (2	4	6	0	0	1.0	0.0	0	0	0	2	0	2	0	2	1	2	0.0	0.0	0	0	0	0	0		
12/13 at	Detroit						_																	_		П									_		_		
12/19 Ca	arolina																																				_		
12/27 Te	ennessee																																				_		
01/03 at	: Chicago																																				_		
TOTALS	3	6	11	17	0	0	0.0	0.0	0 0	0	0	0	1	10	13	23	1	9	2.0	9.0	0	0	0	3	1	14	3	17	3	5	1.0	3.0	0	0	0	0	0		
CAREER	R TOTALS	46	40	86	6	13	1.5	9.	0 0	1	1	3	1	112	78	190	20	86	9.0	72.	1	3	1	23	10	14	3	17	3	5	1.0	3.0	0	0	0	0	0		

			WILL REDMOND																										DADWELL GAMAGE												
		ш				WIL	L F	EDI	VIO	ND		_			_	STANFORD SAMUELS A TK TFLTFLY SK SKY INT FR FF PR PD											DARNELL SAVAGE														
DATE	OPP.														A	TK	TFL						₹ FF	PF	PD		A	TK	-	TFL			SKY					PD			
09/13	at Minnesota	2	0	2	0	0	0.	0 0.	0	0	0	0	0	0					PF	ACT	CE S	2UAL	1				3	2	5	0	0	0.	.0 (0.0	0	0	0	0	0		
09/20	Detroit	1	0	1	0	0	0.	0 0.	0	0	0	0	1	1					PF	ACT	CE S	QUAL	,				2	2	4	0	0	0.	١ 0.	0.0	0	0	0	0	0		
09/27	at New Orleans	2 1 3 0 0 0.0 0.0 0 0 0 0 0 PRACTICE SQUAD															5	2	7	0	0	0.	.0 (0.0	0	0	0	0	0												
10/05	Atlanta	3 2 5 0 0 0.0 0.0 0 0 0 0 0																PF	ACT	CE S	2UAL	,				5	1	6	1	3	0.	.0 (0.0	0	0	0	0	1			
10/18	at Tampa Bay	0 0 0 0 0 0.0 0.0 0 0 0 1 0												PRACTICE SQUAD											3	2	5	0	0	0.	.0 (0.0	0	0	0	0	0				
10/25	at Houston	3 3 6 0 0 0.0 0.0 0 0 0 0 0												PRACTICE SQUAD															G	AME	INA	CTIV	/E/IN	JUR	/			\neg			
11/01	Minnesota	0 0 0 0 0 0.0 0.0 0 0 0 0 0											PRACTICE SQUAD												3	1	4	0	0	0.	.0 (0.0	0	0	0	0	0				
11/05	at San Francisco												2	0	2	0	0	0.0	0.	0 0) (0	0	0	1	0	1	0	0	0.	.0 (0.0	0	0	0	0	1				
11/15	Jacksonville					GAME	INA	CTIVE	/INJ	URY					0	0	0	0	0	0.0	0.	0 0) (0 (0	0	4	1	5	0	0	0.	.0 (0.0	0	0	0	0	2		
11/22	at Indianapolis	0	0	0	0	0	0.	0 0.	0	0	0	0	0	0					PF	ACT	CE S	QUAL	,				4	2	6	0	0	0.	.0 (0.0	0	1	0	0	1		
11/29	Chicago	3	0	3	0	0	0.	0 0.	0	0	0	0	0	0					PF	ACT	CE S	2UAL	1				0	1	1	0	0	0.	.0 (0.0	2	0	0	0	2		
12/06	Philadelphia	0	0	0	0	0	0.	0 0.	0	0	0	0	0	0					PF	ACT	CE S	2UAL	,				2	0	2	0	0	0.	.0 (0.0	1	0	0	1	1		
12/13	at Detroit	Т																									Т			_			_	_				_			
12/19	Carolina																																						\neg		
12/27	Tennessee																																						\neg		
01/03	at Chicago	Т																									T						_	_				_	\neg		
TOTA	ILS	14	6	20	0	0	0.	00.	0 0	((0	2	1	2	0	2	0	0	0.	0.0	0 0	0	0	0	0	32	14	46	1	3	0.	.00	0.0	3	1	0	1	8		
CARE	ER TOTALS	37	13	50	1	2	0.	00.	0 0	1	1	0	2	2	2	0	2	0	0	0.	0.0	0 0	0	0	0	0	73	34	107	2	5	0.	.00	0.0	5	1	2	2	15		

		VERNON SCOTT											PRESTON SMITH													ZA'DARIUS SMITH																		
DATE	OPP.				K T	FL1		rs	K	SKY	r III	ŒΙ										TFLY	SI			INT								TFL			SK	SK		NT I	R F		PR P	b
09/13	at Minnesota	0	0	() [0	0	0	.0	0.0) ()	0	0	0	0	0	-	0	0	0	0	0.	0	0.0	0	0	0	0	0	2	0	2	1	7	1	.0	7.0)	0	0 ()	1 (Ĭ
09/20	Detroit	2	0	2	2	1	1	1	.0	1.0) ()	0	0	1	0	2		1	3	0	0	0.	5	2.5	0	0	0	1	0	3	1	4	1	10	1	.0	10.	0	0	0 () [2 (ĭ
09/27	at New Orleans	0	0	(T	0	0	0	.0	0.0) ()	0	0	0	0	1		2	3	0	0	0.	0	0.0	0	0	0	0	0	1	1	2	0	0	0	.0	0.0)	0	1 '	1	0 (וכ
10/05	Atlanta	0	0	()	0	0	0	.0	0.0) ()	0	0	0	0	2		0	2	0	0	0.	0	0.0	0	0	0	0	0	6	2	8	4	27	3	.0	25.	0	0	0 ()	5 ()
10/18	at Tampa Bay	0	0	C)	0	0	0	.0	0.0) ()	0	0	0	0	1		0	1	0	0	0.	0	0.0	0	0	0	1	0	0	1	1	0	0	0	.0	0.0)	0	0 (וו	1 ()
10/25	at Houston	1	0	1	П	1	3	0	.0	0.0) ()	0	0	0	0	2		1	3	1	1	0.	0	0.0	0	0	0	0	0	2	1	3	1	6	1	.0	6.0)	0	0 () [2 (Л
11/01	Minnesota	0	0	C)	0	0	0	.0	0.0) ()	0	0	0	0	3		0	3	0	0	0.	0	0.0	0	0	0	0	0	3	3	6	1	1	0	.0	0.0	ו	0	0 (ו	0 (ĭ
11/05	at San Francisco	INACTIVE											1		1	2	0	0	0.	0	0.0	0	0	0	2	1	2	0	2	0	0	1	.0	9.0)	0	1 '	1	2 (ĭ				
11/15	Jacksonville	0	0	(T	0	0	0	.0	0.0) ()	0	0	0	0	4		1	5	2	10	1.	0	10.0	0	0	0	1	0	4	1	5	1	2	1	.0	2.0)	0	0 () [2 (ī
11/22	at Indianapolis	0	0	C)	0	0	0	.0	0.0) ()	0	0	0	0	3		1	4	1	0	0.	0	0.0	0	0	0	0	0	5	1	6	1	0	0	.0	0.0)	0	0 () [2 .	П
11/29	Chicago	0	0	(T	0	0	0	.0	0.0) ()	0	0	0	0	2		1	3	1	6	1.0	0	6.0	0	1	0	2	0	1	1	2	0	0	1	.0	4.0)	0	0 .	1	3 (Л
12/06	Philadelphia	0	0	()	0	0	0	.0	0.0) ()	0	0	0	0	3		2	5	1	4	0.	5	1.5	0	0	0	1	1	2	1	3	1	2	1	.5	3.5	5	0	0 (וו	1 (ĭ
12/13	at Detroit	Г																																										٦
12/19	Carolina	Г																																										٦
12/27	Tennessee	Г																																										٦
01/03	at Chicago	Г																																										٦
TOTA	LS	3	0	3	2		4	1	.0	1.0	0	()	0	1	0	24	1	0	34	6	21	3.0	2	0.0	0	1	0	8	2	31	13	44	11	55	10	0.5	66.5	5	0 2	2 3	2	1 1	٦
CARE	ER TOTALS	3	0	3	2		4	1	.0	1.0	0	()	0	1	0	16	9 1	03	272	46	240	39.	5 2	89.5	5	4	4	96	18	14	95	241	1 54	297	42	2.5	295	.5	0 2	? 7	1	246	٦

INDIVIDUAL GXG STATS: DEFENSIVE

					СН	ANI	DO	N S	UL	LI۱	/AN	ı							TY	S	UM	ME	RS									В	ILL	ΥV	VINI	N	_	_		
DATE	OPP.	s	Α	TK	TFL	TFL	Y SI	K S	KY	INT	FR	FF	PR	PD	s	A	TK	TF	LTFL	Υ 8	K	SKY	INT	FR	FF	PR	PD	s	Α	TK	TFL	TFL	Y SI	(SKY	INT	FR	FF	PR	PD
09/13	at Minnesota	1	1	2	0	0	0.	0 0	1.0	0	0	0	0	0	0	0	0	0	0	0	.0	0.0	0	0	0	0	0					N	от о	N R	OSTE	R				\neg
09/20	Detroit	1	0	1	0	0	0.	0 0	1.0	1	0	0	0	2	0	0	0	0	0	0	.0	0.0	0	0	0	0	0					PF	RACT	ICE .	SQUA	D				
09/27	at New Orleans	2	0	2	0	0	0.	0 0	1.0	0	0	0	0	0	6	3	9	0	0	0	.0	0.0	0	0	0	0	0	0	0	0	0	0	0.	0	0.0	0	0	0	0	1
10/05	Atlanta	0	1	1	0	0	0.	0 0	1.0	0	0	0	0	0	6	1	7	0	0	0	.0	0.0	0	0	0	0	0	0	1	1	0	0	0.	0	0.0	0	0	0	0	0
10/18	at Tampa Bay	1	2	3	0	0	0.	0 0	1.0	0	0	0	0	0	2	2	4	0	0	0	.0	0.0	0	0	0	0	0					PF	RACT	ICE .	SQUA	Ď				
10/25	at Houston	3	0	3	0	0	0.	0 0	1.0	0	0	0	0	1	2	0	2	0	0	0	.0	0.0	0	0	0	0	0	1	1	2	0	0	0.	0	0.0	0	0	0	0	0
11/01	Minnesota	1	0	1	0	0	0.	0 0	1.0	0	0	0	0	0	0	0	0	0	0	0	.0	0.0	0	0	0	0	0				_		INA	4CTI	IVE	_				
11/05	at San Francisco	0	1	1	0	0	0.	0 0	1.0	0	0	0	0	0	3	1	4	0	0	0	.0	0.0	0	0	0	0	0						INA	4CTI	IVE					
11/15	Jacksonville	6	0	6	0	0	0.	0 0	1.0	0	0	0	0	0	0	0	0	0	0	0	.0	0.0	0	0	0	0	0					01	I INA	CTI	VE LIS	ST.				
11/22	at Indianapolis	4	1	5	0	0	0.	0 0	1.0	0	0	0	0	1	0	1	1	0	0	0	.0	0.0	0	0	0	0	0	0	0	0	0	0	0.	0	0.0	0	0	0	0	1
11/29	Chicago	1	0	1	0	0	0.	0 0	1.0	0	0	0	0	0	0	0	0	0	0	0	.0	0.0	0	0	0	0	0	1	2	3	0	0	0.	0	0.0	0	0	0	0	0
12/06	Philadelphia	0	0	0	0	0	0.	0 0	1.0	0	0	0	0	0	0	0	0	0	0	0	.0	0.0	0	0	0	0	0	0	0	0	0	0	0.	0	0.0	0	0	0	0	0
12/13	at Detroit															_		_		_													_							
12/19	Carolina																																							
12/27	Tennessee																																							
01/03	at Chicago																																							
TOTA	LS	20	6	26	0	0	0.	0 0	.0	1	0	0	0	4	19	8	27	0	0	0	.0	0.0	0	0	0	0	0	2	4	6	0	0	0.	0 0	0.0	0	0	0	0	2
CARE	ER TOTALS	44	19	63	0	0	0.	0 0	.0	2	0	1	1	13	19	8	27	0	0	0	.0	0.0	0	0	0	0	0	70	47	117	17	38	3.	0 1	9.0	2	5	2	12	27

INDIVIDUAL GXG STATS: FIELD GOALS

			2020	REGULAR SE	ASON INDIVI	DUAL GAME	-BY-GAME ST	ATS			
FIELD	GOALS:					MASON	CROSBY				
DATE	OPP.	0-19	20-29	30-39	40-49	50+	TOTAL	FGM	FGA	PCT	LG
09/13	at Minnesota	0/0	0/0	1/1	1/1	0/0	2/2	2	2	100.0%	43
09/20	Detroit	0/0	0/0	1/1	1/1	0/0	2/2	2	2	100.0%	43
09/27	at New Orleans	0/0	0/0	1/1	1/1	1/1	3/3	3	3	100.0%	52
10/05	Atlanta	0/0	0/0	0/0	1/1	0/0	1/1	1	1	100.0%	48
10/18	at Tampa Bay	0/0	0/0	1/1	0/0	0/0	1/1	1	1	100.0%	39
10/25	at Houston	0/0	0/0	0/0	0/0	0/0	0/0	0	0	0.0%	0
11/01	Minnesota	0/0	0/0	0/0	0/0	0/0	0/0	0	0	0.0%	0
11/05	at San Francisco	1/1	0/0	0/0	0/0	1/1	2/2	2	2	100.0%	53
11/15	Jacksonville	0/0	0/0	1/1	0/0	0/0	1/1	1	1	100.0%	39
11/22	at Indianapolis	0/0	1/1	0/0	0/0	0/0	1/1	1	1	100.0%	26
11/29	Chicago	0/0	0/0	0/0	0/0	0/0	0/0	0	0	0.0%	0
12/06	Philadelphia	0/0	0/0	0/0	1/1	0/0	1/1	1	1	100.0%	40
12/13	at Detroit										
12/19	Carolina										
12/27	Tennessee										
01/03	at Chicago										
TOTAL	S	1/1	1/1	5/5	5/5	2/2	14/14	14	14	100.0%	53

INDIVIDUAL GXG STATS: PUNTING

			2020 REGUL	AR SEASON IND	IVIDUAL GAME	BY-GAME STATS	1		
PASSI	NG:				JK S	COTT			
DATE	OPP.	NO.	YDS	AVG	ТВ	IN 20	LG	NET	BLK
09/13	at Minnesota	1	40	40.0	0	1	40	40.0	0
09/20	Detroit	3	128	42.7	0	3	54	42.7	0
09/27	at New Orleans	1	38	38.0	0	0	38	24.0	0
10/05	Atlanta	2	81	40.5	1	0	44	30.5	0
10/18	at Tampa Bay	7	325	46.4	0	2	55	42.1	0
10/25	at Houston	4	207	51.8	0	1	62	37.6	1
11/01	Minnesota	1	38	38.0	0	1	38	38.0	0
11/05	at San Francisco	3	154	51.3	1	0	57	40.3	0
11/15	Jacksonville	5	215	43.0	0	1	59	20.4	0
11/22	at Indianapolis	3	117	39.0	0	0	40	36.0	0
11/29	Chicago	2	92	46.0	0	1	50	46.0	0
12/06	Philadelphia	4	194	48.5	0	1	54	30.3	0
12/13	at Detroit								
12/19	Carolina								
12/27	Tennessee								
01/03	at Chicago								
TOTAL	S	36	1,629	45.3	2	11	62	35.6	1

INDIVIDUAL GXG STATS: KICKOFF RETURNS

				2	020 RE	GULAR	SEASO	N INDI	VIDUAL	GAME-	BY-GAI	ME STA	TS						
KICKO	FF RETURNS:			TYLER	ERVIN					JOHN L	OVETT.				DA	RRIUS S	SHEPHE	RD	
DATE	OPP.	NO.	YDS	AVG	LG	FC	TD	NO.	YDS	AVG	LG	FC	TD	NO.	YDS	AVG	LG	FC	TD
09/13	at Minnesota	1	18	18.0	18	0	0	0	0	0.0		0	0			PRACTIC	E SQUAD		
09/20	Detroit	2	34	17.0	19	0	0	0	0	0.0		0	0			PRACTIC	E SQUAD	1	
09/27	at New Orleans	2	30	15.0	17	0	0	0	0	0.0		0	0	0	0	0.0		0	0
10/05	Atlanta	2	54	27.0	34	0	0	0	0	0.0		0	0	0	0	0.0		0	0
10/18	at Tampa Bay		GA	ME INAC	TIVE/INJU	JRY		0	0	0.0		0	0	0	0	0.0		0	0
10/25	at Houston		GA	ME INAC	TIVE/INJU	JRY		0	0	0.0		0	0	2	36 18.0 19 0 53 26.5 27 0				0
11/01	Minnesota	0	0	0.0		0	0	0	0	0.0		0	0	2	53	26.5	27	0	0
11/05	at San Francisco	0	0	0.0		0	0	1	5	5.0	5	0	0	0	0	0.0		0	0
11/15	Jacksonville	1	5	5.0	5	0	0			INJURED	RESERVE				GA	ME INAC	TIVE/INJL	IRY	
11/22	at Indianapolis		GA	ME INAC	TIVE/INJU	JRY				INJURED	RESERVE			7	138	19.7	30	0	0
11/29	Chicago		GA	ME INAC	TIVE/INJU	JRY				INJURED	RESERVE			0	0	0.0		0	0
12/06	Philadelphia	2	55	27.5	33	0	0			INJURED	RESERVE					NOT ON	ROSTER		
12/13	at Detroit																		
12/19	Carolina																		
12/27	Tennessee																		
01/03 at Chicago																			
TOTAL	S	10	196	19.6	34	0	0	1	5	5.0	5	0	0	11	227	20.6	30	0	0

KICKO	FF RETURNS:		JA	CE STER	NBER	GER			ļ	MALIK 1	TAYLOF	R	
DATE	OPP.	NO.	YDS	AVG	LG	FC	TD	NO.	YDS	AVG	LG	FC	TD
09/13	at Minnesota	0	0	0.0		0	0	0	0	0.0		0	0
09/20	Detroit	0	0	0.0		0	0	0	0	0.0		0	0
09/27	at New Orleans	0	0	0.0		0	0	0	0	0.0		0	0
10/05	Atlanta	0	0	0.0		0	0	0	0	0.0		0	0
10/18	at Tampa Bay	0	0	0.0		0	0	0	0	0.0		0	0
10/25	at Houston	0	0	0.0		0	0	0	0	0.0		0	0
11/01	Minnesota	0	0	0.0		0	0	0	0	0.0		0	0
11/05	at San Francisco	0	0	0.0		0	0	0	0	0.0		0	0
11/15	Jacksonville	0	0	0.0		0	0	1	8	8.0	8	0	0
11/22	at Indianapolis	0	0	0.0		0	0	0	0	0.0		0	0
11/29	Chicago	1	8	8.0	8	0	0	0	0	0.0		0	0
12/06	Philadelphia	0	0	0.0		0	0	2	45	22.5	23	0	0
12/13	at Detroit												
12/19	Carolina												
12/27	Tennessee												
01/03	at Chicago												
TOTAL	S	1	8	8.0	8	0	0	3	53	17.7	23	0	0

INDIVIDUAL GXG STATS: PUNT RETURNS

			2	020 RE	GULAR	SEASO	N INDI	VIDUAL	GAME-	BY-GA	ME STA	TS						
PUNT RETURNS:			TYLER	ERVIN				,	JOSH JA	CKSO	V			DA	RRIUS S	SHEPHE	RD	
DATE OPP.	NO.	YDS	AVG	LG	FC	TD	NO.	YDS	AVG	LG	FC	TD	NO.	YDS	AVG	LG	FC	TD
09/13 at Minnesota	1	0	0.0		1	0	0	0	0.0		0	0			PRACTIC	E SQUAD		
09/20 Detroit	1	0	0.0		2	0	1	6	6.0	6	0	0			PRACTIC	E SQUAD		
09/27 at New Orleans	0	0	0.0		3	0	0	0	0.0		0	0	0	0	0.0		0	0
10/05 Atlanta	1	11	11.0	11	1	0	0	0	0.0		0	0	0	0	0.0		0	0
10/18 at Tampa Bay		GA	ME INAC	TIVE/INJU	JRY		0	0	0.0		0	0	0	0	0.0		2	0
10/25 at Houston		GA	ME INAC	TIVE/INJU	JRY		0	0	0.0		0	0	1	6	6.0	6	2	0
11/01 Minnesota	1	9	9.0	9	0	0	0	0	0.0		0	0	0	0	0.0		0	0
11/05 at San Francisco	0	0	0.0		0	0	0	0	0.0		0	0	0	0	0.0		2	0
11/15 Jacksonville	0	0	0.0		0	0	1	7	7.0	7	0	0		GA	ME INAC	TIVE/INJL	IRY	
11/22 at Indianapolis		GA	ME INAC	TIVE/INJU	JRY		0	0	0.0		0	0	0	0	0.0		0	0
11/29 Chicago		GA	ME INAC	TIVE/INJU	JRY			GA	ME INAC	TIVE/INJU	JRY		0	0	0.0		2	0
12/06 Philadelphia	1	0	0.0		0	0		GA	ME INAC	TIVE/INJU	JRY				NOT ON	ROSTER		
12/13 at Detroit																		
12/19 Carolina																		
12/27 Tennessee																		
01/03 at Chicago																		
TOTALS	5	20	4.0	11	7	0	2	13	6.5	7	0	0	1	6	6.0	6	8	0

INDIVIDUAL SINGLE-GAME HIGHS

2020 REGULAR SEASON PACKERS INDIVID	JAL SINGLE-GAN			
Touchdowns	3	Davante Adams	vs. Vikings	11/
		Robert Tonyan	vs. Falcons	10/
		Aaron Jones	vs. Lions	09/
asses Attempted	44	Aaron Rodgers	at Vikings	09/
asses Completed	32	Aaron Rodgers	at Vikings	09/
ompletion Percentage	81.8	Aaron Rodgers	vs. Falcons	10/
assing Yards	364	Aaron Rodgers	at Vikings	09/
ards Per Attempt	9.9	Aaron Rodgers	vs. Falcons	10/
ouchdown Passes	4	Aaron Rodgers	vs. Bears	11/
		Aaron Rodgers	at 49ers	11/
		Aaron Rodgers	at Texans	10,
		Aaron Rodgers	vs. Falcons	10
		Aaron Rodgers	at Vikings	09
ass Receptions	14	Davante Adams	at Vikings	09
eceiving Yards	196	Davante Adams	at Texans	10
ouchdown Receptions	3	Davante Adams	vs. Vikings	11
ouding in Hoodphone		Robert Tonyan	vs. Falcons	10
ushing Yards	168	Aaron Jones	vs. Lions	09.
ushing Attempts	19	Jamaal Williams	at Texans	10
ushing Average	9.3	Aaron Jones	vs. Lions	09
usning Average ushing Touchdowns	9.3	Aaron Jones	vs. Lions	09
ards From Scrimmage	236	Aaron Jones	vs. Lions	09
ombined Net Yards	236	Aaron Jones Aaron Jones	vs. Lions	09
ombined Net Yards Iterceptions Made	236	Darnell Savage	vs. Lions vs. Bears	11
terceptions Made	2			
		Aaron Rodgers	at Buccaneers	10
IT Return Yards	23	Adrian Amos	vs. Jaguars	11
ackles	12	Christian Kirksey	vs. Lions	09
		Christian Kirksey	at Vikings	09
acks	3.0	Za'Darius Smith	vs. Falcons	10
unts	7	JK Scott	at Buccaneers	10
unts Inside the 20	3	JK Scott	vs. Lions	09
unting Average	51.8	JK Scott	at Texans	10
unt Returns	1	Tyler Ervin	vs. Eagles	12
		Josh Jackson	vs. Jaguars	11
		Tyler Ervin	vs. Vikings	11
		Darrius Shepherd	at Texans	10
		Tyler Ervin	vs. Falcons	10
		Tyler Ervin	vs. Lions	09
		Josh Jackson	vs. Lions	09
		Tyler Ervin	at Vikings	09
unt Return Yards	11	Tyler Ervin	vs. Falcons	10
ckoff Returns	7	Darrius Shepherd	at Colts	11
ckoff Return Yards	138	Darrius Shepherd	at Colts	11
eld Goals Attempted	3	Mason Crosby	at Saints	09
eld Goals Made	3	Mason Crosby	at Saints	09
020 REGULAR SEASON GREEN BAY PACKE	DO LONGTOT DI	AVC		
JZU REGULAK SEASUN GREEN BAY PACKE un From Scrimmage	RS LUNGEST PL 77	Aaron Jones	vs. Eagles	12
un From Scrimmage ouchdown Run	77	Aaron Jones Aaron Jones	vs. Eagles vs. Eagles	12
	78	Aaron Jones Aaron Rodgers		11
assing Long Duchdown Pass Long	78		vs. Jaguars vs. Jaguars	11
		Aaron Rodgers		11
ss Reception	78	Marquez Valdes-Scantling	vs. Jaguars	
ouchdown Reception	78	Marquez Valdes-Scantling	vs. Jaguars	11
terception Return	23	Adrian Amos	vs. Jaguars	11
ongest INT Return for TD	7	Chandon Sullivan	vs. Lions	09
ongest Opponent's Fumble Return	14	Preston Smith	vs. Bears	11
unt Return	11	Tyler Ervin	vs. Falcons	10
ickoff Return	34	Tyler Ervin	vs. Falcons	10
unt	62	JK Scott	at Texans	10
ield Goal	53	Mason Crosby	at 49ers	11
ield Goal Attempt	53	Mason Crosby	at 49ers	11

SCORING DRIVES

		PACK	ERS 20	20 F	REGL	LAR S	SEAS	ON SCORING DRIVES	
DATE	ODDONENT	**********	DRIVE	DI AVO	VADD	OUTURE	FIRST	account of the	
	OPPONENT at Minnesota	ACQUIRED Kickoff	GB 25	13	63	QITIME	DUWNS 5		GB OPP 3 0
09/13	at willinesota	Kickoff	GB 23	8	31	Q1 7:33 Q2 3:31	3	M. Crosby: 31-yard FG M. Crosby: 43-yard FG	8 7
		Punt	GB 40	11	60	Q2 5:25	4	D. Adams: 24-yard pass from A. Rodgers	15 7
		Interception	MIN 45	2	45	Q2 0:11	1	M. Valdes-Scantling: 45-yard pass from A. Rodgers	22 7
		Downs	GB 39	8	61	Q3 4:11	3	D. Adams: 1-yard pass from A. Rodgers	29 10
		Kickoff	GB 25	7	75	Q4 3:51	3 5	A. Lazard: 4-yard pass from A. Rodgers	36 18 43 26
00/00	Detroit	Kickoff Kickoff	GB 25 GB 25	12	75 50	Q4 4:36 Q1 4:51	3	A. Jones: 5-yard run	3 7
09/20	Detroit	Kickoff	GB 25	9	75	Q1 4:55	5	M. Crosby: 43-yard FG Q2: A. Jones: 7-yard pass from A. Rodgers	10 14
		Punt	GB 38	4	62	Q2 0:46	4	R. Tonyan: 11-yard pass from A. Rodgers	17 14
		Kickoff	GB 25	1	75	Q3 0:12	1	A. Jones: 75-yard run	24 14
		Punt	GB 14	12	69	Q3 6:01	4	M. Crosby: 35-yard FG	34 14
		Kickoff	GB 26	7	74	Q4 5:01	3	A. Jones: 14-yard run	42 21
09/27	at New Orleans	Punt "	GB 31	10	35	Q1 5:38	3	M. Crosby: 52-yard FG	3 0 6 7
		Kickoff Punt	GB 25 50 yard line	12 3	60 50	Q1 5:55 Q2 1:27	4 2	Q2: M. Crosby: 33-yard FG A. Lazard: 5-yard pass from A. Rodgers	6 7 13 7
		Kickoff	GB 25	7	75	Q3 2:02	2	A. Jones: 1-yard run	20 17
		Kickoff	GB 25	6	75	Q3 3:38	4	M. Lewis: 18-yard pass from A. Rodgers	27 20
		Fumble	GB 43	7	26	Q4 3:32	2	M. Crosby: 49-yard FG	30 27
		Punt	GB 36	7	64	Q4 4:36	5	R. Tonyan: 1-yard pass from A. Rodgers	37 27
10/05	Atlanta	Punt	GB 27	7	73	Q1 3:32	4	A. Jones: 6-yard pass from A. Rodgers	7 0
		Kickoff	GB 25	11	75	Q2 5:10	5 3	R. Tonyan: 19-yard pass from A. Rodgers	13 3 20 3
		Punt Kickoff	50 yard line GB 49	7 4	50 51	Q2 0:51 Q3 2:02	2	R. Tonyan: 8-yard pass from A. Rodgers R. Tonyan: 21-yard pass from A. Rodgers	20 3
		Kickoff	GB 25	10	45	Q4 6:57	4	M. Crosby: 48-yard FG	30 16
10/18	at Tampa Bay	Kickoff	GB 25	10	54	Q1 4:33	3	M. Crosby: 39-yard FG	3 0
		Punt	GB 20	11	80	Q1 7:32	6	A. Jones: 1-yard run	10 0
10/25	at Houston	Kickoff	GB 25	10	75	Q1 5:39	5	D. Adams: 3-yard pass from A. Rodgers	7 0
		Punt	GB 12	9	88	Q1 4:37	4	Q2: J. Sternberger: 3-yard pass from A. Rodgers	14 0
		Missed FG	GB 31	9	69	Q2 2:24	5	M. Taylor: 1-yard pass from A. Rodgers	21 0
		Kickoff Downs	GB 25 HOU 46	8 7	75 46	Q3 4:11	3 4	D. Adams: 45-yard pass from A. Rodgers	28 7 35 13
11/01	Minnesota	Kickoff	GB 25	13	75	Q4 3:18 Q1 7:59	5	J. Williams: 1-yard run D. Adams: 5-yard pass from A. Rodgers	7 0
11/01	WIIIIIIGSULA	Kickoff	GB 28	15	72	Q1 8:54	7	Q2: D. Adams: 1-yard pass from A. Rodgers	14 7
		Punt	GB 26	9	74	Q4 3:05	5	D. Adams: 7-yard pass from A. Rodgers	22 28
11/05	at San Francisco	Kickoff	GB 25	6	75	Q1 3:18	3	D. Adams: 36-yard pass from A. Rodgers	7 0
		Interception		9	38	Q2 4:41	4	M. Lewis: 1-yard pass from A. Rodgers	14 3
		Punt	GB 13	8	87	Q2 3:33	4	M. Valdes-Scantling: 52-yard pass from A. Rodgers	21 3
		Punt	GB 20	9 7	80	Q3 6:00	3 2	M. Valdes-Scantling: 1-yard pass from A. Rodgers	28 3 31 3
		Fumble Downs	SF 47 GB 5	12	46 60	Q3 3:26 Q4 8:14	3	M. Crosby: 19-yard FG M. Crosby: 53-yard FG	34 3
11/15	Jacksonville	Punt	GB 9	4	91	Q1 2:00	2	Q2: M. Valdes-Scantling: 78-yard pass from A. Rodger	
11,10	Ouoksonvino	Kickoff	GB 19	13	81	Q2 7:51	5	A. Rodgers: 5-yard run	14 10
		Interception	JAX 26	6	5	Q2 1:26	1	M. Crosby: 39-yard FG	17 10
		Kickoff	GB 25	7	75	Q4 3:37	4	D. Adams: 6-yard pass from A. Rodgers	24 20
11/22	at Indianapolis	Fumble	GB 49	7	51	Q1 4:06	3	R. Tonyan: 25-yard pass from A. Rodgers	7 0
		Missed FG	GB 40	6	60	Q2 4:14	4	A. Jones: 2-yard run	14 7 21 7
		Interception Kickoff	IND 29 GB 25	4 6	29 75	Q2 1:53 Q2 1:36	3	D. Adams: 5-yard pass from A. Rodgers J. Williams: 4-yard pass from A. Rodgers	21 /
		Punt	GB 6	10	86	Q4 1:22	3	M. Crosby: 26-yard FG	31 31
11/29	Chicago	Kickoff	GB 25	14	75	Q1 7:38	6	D. Adams: 12-yard pass from A. Rodgers	6 0
,_3		Kickoff	GB 25	9	75	Q1 5:19	6	Q2: M. Lewis: 5-yard pass from A. Rodgers	13 3
		Interception	GB 20	13	80	Q2 7:50	6	A. Lazard: 2-yard pass from A. Rodgers	20 3
		Interception		4	53	Q3 2:15	2	R. Tonyan: 39-yard pass from A. Rodgers	34 10
		Punt	GB 34	9	66	Q3 4:57	4	J. Williams: 13-yard run	41 10
12/06	Philadelphia	Punt	GB 12	14	88	Q1 7:42	6	Q2: D. Adams: 1-yard pass from A. Rodgers	7 3 14 3
		Punt Punt	GB 18 GB 1	7 7	82 99	Q2 3:46 Q3 4:21	4	R. Tonyan: 25-yard pass from A. Rodgers D. Adams: 9-yard pass from A. Rodgers	20 3
		Punt	GB 6	14	72	Q3 7:16	5	Q4: M. Crosby: 40-yard FG	23 3
		Punt	GB 20	2	80	Q4 0:21	1	A. Jones: 77-yard run	30 16
12/13	at Detroit			-					
-	Carolina								
12/27	Tennessee	-							
-									
T	AVG			8.4	65.2	4:17.30	3.7		
	TOTALS			501	3,911	257:18	221		
					.,			+	

DRIVE CHARTS - OPENING DRIVES

						202	O RE	GULAF	R SEAS	ON							
					PACK	ERS							OPPO	NENT			
			FIRS	T HALF		;	SECO	ND HAL	.F		FIRS	T HALF			SECO	ND HAL	F
DATE	OPPONENT	PLAYS	YDS	TIME	RESULT												
09/13	at Minnesota	13	63	7:33	FG	7	32	4:32	Punt	8	75	4:03	TD	6	26	3:03	Punt
09/20	Detroit	12	50	4:51	FG	1	75	0:12	TD	8	75	4:27	TD	3	4	1:39	Punt
09/27	at New Orleans	10	35	5:38	FG	7	75	2:02	TD	3	9	1:52	Punt	12	58	7:03	FG
10/05	Atlanta	7	73	3:32	TD	6	9	3:18	Punt	3	4	1:27	Punt	8	67	4:22	TD
10/18	at Tampa Bay	10	54	4:33	FG	3	5	1:37	Punt	3	9	2:07	Punt	6	43	2:46	FG
10/25	at Houston	10	75	5:39	TD	8	75	4:11	TD	3	8	2:06	Punt	11	75	6:05	TD
11/01	Minnesota	13	75	7:59	TD	6	38	2:02	Downs	10	73	6:14	TD	10	85	5:00	TD
11/05	at San Francisco	6	75	3:18	TD	9	80	6:00	TD	3	9	1:34	Punt	4	10	1:43	Punt
11/15	Jacksonville	3	7	1:38	Punt	1	22	0:14	FUM	7	29	2:46	FG	5	14	2:50	Punt
11/22	at Indianapolis	3	40	1:17	FUM	3	6	1:47	Punt	3	12	1:16	FUM	14	56	7:17	FG
11/29	Chicago	14	75	7:38	TD	5	6	2:54	Punt	6	59	2:08	FG	4	10	2:31	Punt
12/06	Philadelphia	3	-4	2:12	Punt	3	3	1:11	Punt	15	41	7:07	FG	4	37	1:49	Punt
12/13	at Detroit																
12/19	Carolina																
12/27	Tennessee																
01/03	at Chicago																

DRIVE EFFICIENCY - GAME-BY-GAME

			2020	REGULA		GREEN B			S ENDED	ВҮ				
DATE	TEAMS	DRIVES	3/0UT	TD	FGA	FGM	PNT	DWN	TRN	SAF	CLK	POINTS	PTS/DRV	EFF
9/13	Green Bay	10	1	5	2	2	1	1	0	1	1	41	4.10	0.700
3/10	at Minnesota	10	2	4	1	1	2	1	1	Ö	0	34	3.40	0.600
9/20	Green Bay	10	1	4	2	2	3	0	0	0	1	35	3.50	0.600
0,20	Detroit	11	5	3	1	0	5	1	1	0	0	21	1.91	0.273
9/27	Green Bay	11	1	4	3	3	1	1	0	0	1	37	3.36	0.636
	at New Orleans	11	4	3	3	3	3	0	1	0	0	30	2.73	0.545
10/5	Green Bay	9	1	4	1	1	2	1	0	0	1	30	3.33	0.556
	Atlanta	9	3	2	1	1	3	2	0	0	1	16	1.78	0.333
10/18	Green Bay	12	7	1	1	1	7	0	2	0	1	10	0.83	0.167
	at Tampa Bay	11	3	4	1	1	5	0	0	0	1	31	2.82	0.455
10/25	Green Bay	11	5	5	0	0	5	0	0	0	1	35	3.18	0.455
	at Houston	12	5	2	3	2	4	1	1	0	1	20	1.67	0.333
11/1	Green Bay	8	1	3	0	0	1	2	1	0	1	22	2.75	0.375
	Minnesota	7	1	4	0	0	3	0	0	0	0	28	4.00	0.571
11/5	Green Bay	11	4	4	2	2	3	0	0	0	2	34	3.09	0.545
	at San Francisco	10	3	2	1	1	4	1	2	0	0	17	1.70	0.300
11/15	Green Bay	13	6	3	1	1	5	1	2	0	1	24	1.85	0.308
	Jacksonville	12	1	1	2	2	6	1	1	0	0	13	1.08	0.250
11/22	Green Bay	13	4	4	1	1	3	1	3	0	0	31	2.38	0.385
	at Indianapolis	14	4	3	5	4	2	0	2	0	1	34	2.43	0.500
11/29	Green Bay	9	1	5	0	0	2	0	0	0	2	34	3.78	0.556
	Chicago	9	3	3	1	1	2	0	3	0	0	25	2.78	0.444
12/6	Green Bay	10	4	4	1	1	4	0	0	0	1	30	3.00	0.500
	Philadelphia	9	0	1	1	1	5	0	1	0	1	10	1.11	0.222
12/13	Green Bay													
	at Detroit													
12/19	Green Bay													
	Carolina													
12/27	Green Bay													
	Tennessee													
1/3	Green Bay													
	at Chicago													
TOTALS	PACKERS	127	36	46	14	14	37	7	8	1	13	363	2.86	0.472
	OPPONENTS	125	34	32	20	17	44	7	13	0	5	279	2.23	0.400

YARDS GAINED BY DOWN

																								_	
					PACK	ERS 2	020 I	REGU	ILAR S	EASO	ΝY	ARD	S GAI	NED E	BY DOV	VN									
						- 1	PACK	ERS										OP	PONE	NT					
		18	ST DOV			D DO			RD DO				OWN		ST DOV			ID DO		٠	D DC	,			OWN
Date	Opponent	Att	Yds	Avg	Att	Yds	Avg	Att	Yds	Avg	Att	Yds	Avg	Att	Yds	Avg	Att	Yds	Avg	Att	Yds	Avg	Att	Yds	Avg
09/13	at Minnesota	35	215	6.1	28	189	6.8	11	116	10.5	2	2	1.0	28	314	11.2	14	44	3.1	6	24	4.0	1	0	0.0
09/20	Detroit	31	235	7.6	22	151	6.9	12	92	7.7	1	10	10.0	26	158	6.1	19	105	5.5	12	44	3.7	1	0	0.0
09/27	at New Orleans	29	211	7.3	17	31	1.8	11	126	11.5	2	1	0.5	26	211	8.1	20	101	5.1	11	66	6.0	1	19	19.0
10/05	Atlanta	27	145	5.4	20	109	5.5	11	129	11.7	2	20	10.0	31	189	6.1	21	74	3.5	12	39	3.3	4	25	6.3
10/18	at Tampa Bay	24	84	3.5	20	58	2.9	17	59	3.5	0	0	0.0	27	104	3.9	24	161	6.7	12	59	4.9	0	0	0.0
10/25	at Houston	27	138	5.1	22	119	5.4	12	122	10.2	0	0	0.0	29	187	6.4	20	113	5.7	14	66	4.7	1	-1	-1.0
11/01	Minnesota	28	149	5.3	22	148	6.7	11	77	7.0	5	26	5.2	22	118	5.4	18	106	5.9	8	97	12.1	1	3	3.0
11/05	at San Francisco	28	142	5.1	22	140	6.4	12	119	9.9	1	4	4.0	24	121	5.0	18	156	8.7	10	60	6.0	1	0	0.0
11/15	Jacksonville	26	194	7.5	20	119	6.0	13	82	6.3	1	0	0.0	26	117	4.5	21	116	5.5	13	27	2.1	1	0	0.0
11/22	at Indianapolis	29	210	7.2	18	106	5.9	9	51	5.7	1	0	0.0	32	199	6.2	24	106	4.4	16	98	6.1	2	17	8.5
11/29	Chicago	31	142	4.6	23	150	6.5	11	76	6.9	3	25	8.3	33	181	5.5	21	139	6.6	10	21	2.1	1	12	12.0
12/06	Philadelphia	26	140	5.4	22	208	9.5	12	88	7.3	1	1	1.0	26	137	5.3	19	54	2.8	13	57	4.4	1	32	32.0
12/13	at Detroit																								
12/19	Carolina																								
12/27	Tennessee																								
01/03	/03 at Chicago																								
	TOTALS	341	2.005	5.9	256	1.528	6.0	142	1.137	8.0	19	89	4.7	330	2.036	6.2	239	1.275	5.3	137	658	4.8	15	107	7.1

THIRD-DOWN EFFICIENCY

			PACK	FRS 2020 F	EGULAR SE	ASON THIR	D DOWN FE	FICIENCY				
			1 71011	2110 2020 1		CKERS	D D 0 11 11 E.					
Date	Opponent	3rd & 1	3rd & 2	3rd & 3	3rd & 4	3rd & 5	3rd & 6	3rd & 7	3rd & 8	3rd & 9	3rd & 10+	Total
09/13	at Minnesota	1/2	0/0	0/0	0/1	2/2	1/2	2/2	0/0	0/0	0/2	6 / 11
09/20	Detroit	0/0	1/1	1/2	1/2	0/0	1/2	0/1	1/1	0/0	1/3	6 / 12
09/27	at New Orleans	1/2	2/2	0/0	0/0	0/2	0/0	0/1	0/1	0/0	2/3	5/11
10/05	Atlanta	1/1	0/0	1/2	0/0	0/0	1/1	1/1	0/0	0/1	2/5	6/11
10/18	at Tampa Bay	2/2	0/0	1/3	1/1	0/1	0/2	1/1	0/2	0/0	2/5	7 / 17
10/25	at Houston	1/2	0/1	1/1	1/1	1/1	0/0	1/1	0/0	1/1	1/4	7 / 12
11/01	Minnesota	1/1	1/2	0/0	1/1	1/1	0/1	0/0	0/0	0/2	1/3	5 / 11
11/05	at San Francisco	1/2	0/0	2/2	1/2	1/2	0/0	1/1	0/2	0/0	0/1	6 / 12
11/15	Jacksonville	1/2	0/1	1/4	0/0	0/0	1/1	1/1	0/1	1/1	0/2	5 / 13
11/22	at Indianapolis	3/4	0/0	0/1	0/1	0/0	0/0	0/0	0/1	0/1	1/1	4/9
11/29	Chicago	1/1	1/2	0/0	1/2	0/0	0/0	1/1	0/0	0/1	2/4	6/11
12/06	Philadelphia	0/1	0/0	2/2	2/2	1/1	0/1	0/1	0/0	0/0	0/4	5 / 12
12/31	at Detroit											
12/31	Carolina											
12/31	Tennessee											
12/31	at Chicago											
	TOTALS	13 / 20	4/10	8 / 11	1/8	2/7	12 / 37	68 / 142				
		65.0%	55.6%	52.9%	61.5%	60.0%	40.0%	72.7%	12.5%	28.6%	32.4%	47.9%
		3RD & 1	-3: 27 / 46	= 58.7%	3RD & 4	-6: 18 / 33	= 54.5%	3RI) & 7-10+: 2	23 / 63 = 36	.5%	

OPPONENT 2020 REGULAR SEASON THIRD DOWN EFFICIENCY												
						PONENT						
Date	Opponent	3rd & 1	3rd & 2	3rd & 3	3rd & 4	3rd & 5	3rd & 6	3rd & 7	3rd & 8	3rd & 9	3rd & 10+	Total
09/13	at Minnesota	2/2	0/0	0/0	0/0	0/0	0/0	0/0	1/3	0/0	0/1	3/6
09/20	Detroit	3/4	1/1	0/0	1/1	0/0	0/1	0/0	0/0	0/0	1/5	6/12
09/27	at New Orleans	1/1	1/1	0/1	0/1	1/2	1/1	0/0	0/0	0/1	1/3	5/11
10/05	Atlanta	0/0	0/0	0/0	0/2	3/4	0/3	0/0	0/0	0/0	0/3	3 / 12
10/18	at Tampa Bay	0/0	1/3	0/1	0/0	0/1	2/2	2/3	0/1	0/0	0/1	5 / 12
10/25	at Houston	1/2	1/1	1/2	0/1	1/1	2/2	0/1	0/1	0/0	0/3	6 / 14
11/01	Minnesota	1/2	0/0	0/0	0/0	0/0	0/0	0/1	2/2	1/2	0/1	4/8
11/05	at San Francisco	1/1	1/1	0/0	0/2	0/2	0/1	1/1	0/0	0/0	0/2	3 / 10
11/15	Jacksonville	0/0	2/2	0/1	0/2	1/1	1/1	0/0	0/1	0/2	0/3	4 / 13
11/22	at Indianapolis	1/1	1/2	1/1	1/1	0/1	0/1	0/2	0/0	1/1	1/6	6 / 16
11/29	Chicago	2/2	0/0	0/0	0/0	0/0	2/2	0/1	0/0	0/1	0/4	4 / 10
12/06	Philadelphia	1/1	0/0	0/0	2/2	0/0	1/1	0/1	0/1	0/0	0/7	4 / 13
12/31	at Detroit											
12/31	Carolina											
12/31	Tennessee											
12/31	at Chicago											
	TOTALS	13 / 16	8 / 11	2/6	4 / 12	6 / 12	9 / 15	3 / 10	3/9	2/7	3 / 39	53 / 137
		81.3%	72.7%	33.3%	33.3%	50.0%	60.0%	30.0%	33.3%	28.6%	7.7%	38.7%
		3RD & 1	-3: 23 / 33 :	= 69.7%	3RD & 4	-6: 19 / 39	= 48.7%	3RI				

FOURTH-DOWN EFFICIENCY

				2020 RE	GULAR SE	ASON FOU	RTH DOWN	I EFFICIEN	CY				
				PACE	(ERS					OPPO	NENT		
Date	Opponent	4th & 1	4th & 2	4th & 3	4th & 4	4th & 5+	Total	4th & 1	4th & 2	4th & 3	4th & 4	4th & 5+	Total
09/13	at Minnesota	1/2	0/0	0/0	0/0	0/0	1/2	0/0	0/0	0/1	0/0	0/0	0/1
09/20	Detroit	0/0	0/0	0/0	0/0	1/1	1/1	0/0	0/0	0/0	0/0	0/1	0/1
09/27	at New Orleans	1/2	0/0	0/0	0/0	0/0	1/2	1/1	0/0	0/0	0/0	0/0	1/1
10/05	Atlanta	0/1	1/1	0/0	0/0	0/0	1/2	0/0	1/1	1/1	0/0	0/2	2/4
10/18	at Tampa Bay	0/0	0/0	0/0	0/0	0/0	0/0	0/0	0/0	0/0	0/0	0/0	0/0
10/25	at Houston	0/0	0/0	0/0	0/0	0/0	0/0	0/1	0/0	0/0	0/0	0/0	0/1
11/01	Minnesota	2/2	0/0	1/1	0/0	0/2	3/5	1/1	0/0	0/0	0/0	0/0	1/1
11/05	at San Francisco	1/1	0/0	0/0	0/0	0/0	1/1	0/1	0/0	0/0	0/0	0/0	0/1
11/15	Jacksonville	0/0	0/0	0/1	0/0	0/0	0/1	0/0	0/0	0/0	0/0	0/1	0/1
11/22	at Indianapolis	0/1	0/0	0/0	0/0	0/0	0/1	1/1	0/0	0/0	1/1	0/0	2/2
11/29	Chicago	1/1	2/2	0/0	0/0	0/0	3/3	0/0	0/0	0/0	0/0	1/1	1/1
12/06	Philadelphia	1/1	0/0	0/0	0/0	0/0	1/1	0/0	0/0	0/0	0/0	1/1	1/1
12/13	at Detroit												
12/19	Carolina												
12/27	Tennessee												
01/03	at Chicago												
	TOTALS	7 / 11	3/3	1/2	0/0	1/3	12 / 19	3/5	1/1	1/2	1/1	2/6	8 / 15
		63.6%	100.0%	50.0%	0.0%	33.3%	63.2%	60.0%	100.0%	50.0%	100.0%	33.3%	53.3%

INSIDE THE 20

DATE	OPPONENT	OFFENSE	DEFENSE
09/13	at Minnesota	FG - 31 yards Downs FG - 43 yards TD - Pass TD - Pass TD - Run	TD - Run FG - 35 yards TD - Run TD - Pass
09/20	Detroit	TD - Pass TD - Pass Punt FG - 35 yards TD - Run	TD - Run TD - Pass
09/27	at New Orleans	FG - 33 yards TD - Pass TD - Run TD - Pass TD - Pass	TD - Pass TD - Pass FG - 35 yards FG - 34 yards
10/05	Atlanta	TD - Pass Downs TD - Pass TD - Pass	FG - 23 yards TD - Run TD - Run
10/18	at Tampa Bay	TD - Run	TD - Run TD - Pass TD - Pass TD - Run
10/25	at Houston	TD - Pass TD - Pass TD - Pass TD - Run	TD - Pass FG - 38 yards FG - 29 yards TD - Pass
11/01	Minnesota	TD - Pass TD - Pass TD - Pass	TD - Run TD - Run
11/05	at San Francisco	TD - Pass TD - Pass FG - 19 yards	FG - 22 yards Downs TD - Run
11/15	Jacksonville	TD - Run FG - 39 yards TD - Pass	TD - Pass FG - 31 yards
11/22	at Indianapolis	TD - Run TD - Pass TD - Pass FG - 26 yards	TD - Pass FG - 37 yards TD - Pass FG - 32 yards
11/29	Chicago	TD - Pass TD - Pass TD - Pass TD - Run End of Game	FG - 27 yards TD - Pass TD - Pass TD - Pass
12/06	Philadelphia	TD - Pass TD - Pass	NONE
12/13	at Detroit		
12/19	Carolina		
12/27	Tennessee		
01/03	at Chicago		

0===110=	
OFFENSE	DEFENSE
45	36
41	35
34	24
7	11
258	204
0	0
0	0
0	0
2	1
1	0
12	8
100	0
	41 34 7 258 0 0 0 2 1

GOAL-TO-GO SITUATIONS

DATE	OPPONENT	OFFENSE	DEFENSE
09/13	at Minnesota	Field Goal - 31 yards	TD - Run
		Lost on Downs	TD - Run
		TD - Pass	
		TD - Pass	
		TD - Run	
09/20	Detroit	NONE	TD - Run
			TD - Pass
09/27	at New Orleans	TD - Pass	NONE
		TD - Run	
		TD - Pass	
10/05	Atlanta	TD - Pass	Field Goal - 23 yards
		Lost on Downs	TD - Run
		TD - Pass	TD - Run
10/18	at Tampa Bay	TD - Run	TD - Run
			TD - Pass
			TD - Run
10/25	at Houston	TD - Pass	TD - Pass
		TD - Pass	Field Goal - 29 yards
		TD - Pass	TD - Pass
		TD - Run	
11/01	Minnesota	TD - Pass	TD - Run
		TD - Pass	TD - Run
11/05	at San Francisco	TD - Pass	Field Goal - 22 yards
		TD - Pass	TD - Run
		Field Goal - 19 yards	
11/15	Jacksonville	TD - Run	NONE
		TD - Pass	
11/22	at Indianapolis	TD - Run	Field Goal - 37 yards
		TD - Pass	TD - Pass
		TD - Pass	
11/29	Chicago	TD - Pass	Field Goal - 27 yards
	-	TD - Pass	TD - Pass
			TD - Pass
			TD - Pass
12/06	Philadelphia	TD - Pass	NONE
		TD - Pass	
12/13	at Detroit		
12/19	Carolina		
12/27	Tennessee		
01/03	at Chicago		

	OFFENSE	DEFENSE
Goal-To-Go Situations	30	23
Scores	28	23
Touchdowns	26	18
Field Goals	2	5
Total Points	188	143
Fumbles	0	0
Interceptions	0	0
Missed Field Goals	0	0
Lost on Downs	2	0
End of Half/Game	0	0
Goal to Go Percentage	100	0

BIG PLAYS OF 20+ YARDS

	RESULT		OPP, PLAYER	RUN			
		-		HON	PASS	DOWN	RESU
9-MIN 24	TD	1	Kirk Cousins -> Adam Thielen		25	2-3-MIN 32	TD
10-MIN 45	TD TD	2	Alexander Mattison run	21	22	1-10-MIN 25	FG FG
5-MIN 41		-	Kirk Cousins -> Kyle Rudolph			1-10-MIN 46	TI
-2-GB 33	TD	3	Kirk Cousins -> Bisi Johnson		29 37T	1-10-MIN 23	
7-MIN 43	TD		Kirk Cousins -> Adam Thielen			1-10-GB 37	TE
20-GB 37	TD	4	Kirk Cousins -> Bisi Johnson		22	1-10-GB 25	TI
-5-GB 39	TD	1	Matthew Stafford -> T.J. Hockenson		29	2-5-DET 30	TI
10-GB 25	TD	1	Adrian Peterson run	25		2-9-GB 34	TI
15-GB 34	Punt	4	Matthew Stafford -> Marvin Hall		24T	1-10-GB 24	TI
-2-GB 33	FG	4	Matthew Stafford -> Quintez Cephus		36	1-10-DET 10	Dov
-4-GB 32	TD						
1-10- 50	TD	1	Alvin Kamara run	49		1-10-NO 33	TI
10-GB 25	TD	2	Drew Brees -> Alvin Kamara		21	3-15-NO 20	F
10-GB 36	TD	3	Drew Brees -> Alvin Kamara		52T	1-10-NO 48	TI
10-GB 27	TD	4	Matt Ryan -> Christian Blake		21	1-10-ATL 34	Dov
10-ATL 29	TD		materiyan > omotan biano			1 10 1112 04	501
	Downs						
-1-05 43 -2-ATL 28	TD						
10-GB 49	TD						
3-ATI 21	TD						
-1-GB 35	Punt						
		-			25		TI
10-GB 25	FG TD	2	Tom Brady -> Chris Godwin			2-8-GB 41	
10-GB 34		3	Tom Brady -> Rob Gronkowski		31	2-6-TB 29	FI
-1-GB 21	Punt	3	Ronald Jones II run	25		1-10-TB 35	TI
-9-GB 23	TD	2	Deshaun Watson -> Will Fuller V		24	2-2-HOU 22	Miss
2-HOU 41	TD	2	Deshaun Watson -> Randall Cobb		28	1-5-GB 49	Miss
10-GB 17	Punt	3	Deshaun Watson -> Duke Johnson		30	2-1-GB 45	F
4-H0U 45	TD						
17-GB 18	Downs	1	Dalvin Cook run	21T		1-10-GB 21	TI
3-10-50	TD	3	Dalvin Cook run	37		1-10-MIN 15	TI
20-MIN 34	TD	3	Kirk Cousins -> Dalvin Cook		50T	3-9-50	TI
-8-SF 36	TD	1	Nick Mullens -> Richie James		43	2-7-SF 23	FO
10-GB 48	TD	3	Nick Mullens -> Richie James		47	2-10-SF 39	Dov
-7-GB 23	TD	4	Nick Mullens -> Ross Dwelley		36	1-10-SF 20	TI
-10-SF 47	FG	4	Nick Mullens -> Richie James		41T	3-7-GB 41	TI
-4-GB 11	FG	"	Not marious 7 monte cames		***	0 7 00 41	
10-GB 22	TD	1	James Robinson run	20		2-4-JAX 11	Pu
-6-GB 23		3		20	21		
	TD FIIM	3	Jake Luton -> DJ Chark Jr.		21	1-10-JAX 44	F
-10-GB 2							
10-GB 20	INT						
-9-GB 26	TD						
-3-JAX 44	TD						
10-GB 21	FUM	1	Philip Rivers -> Michael Pittman Jr.		45T	1-10-GB 45	TI
9-IND 25	TD	2	Philip Rivers -> Zach Pascal		20	3-9-IND 46	TI
10-GB 40	TD	3	Philip Rivers -> T.Y. Hilton		23	1-10-GB 29	T
-5-IND 25	TD	4	Philip Rivers -> Zach Pascal		20	1-10-50	F
-10-GB 6	FG						
-8-CHI 39	TD	1	David Montgomery run	57		2-7-CHI 35	FC
10-GB 34	TD	2	Mitchell Trubisky -> Allen Robinson II		20	2-2-CHI 29	IN
-9-GB 13	TD	3	Carson Wentz -> Dallas Goedert		41	1-10-PHI 10	Pu
-9-GB 19	TD	3	Jalen Hurts -> Jalen Reagor		34	3-4-PHI 31	Pı
-9-68 19 -4-PHI 25	TD	4	Jalen Hurts -> Jalen Heagor Jalen Hurts -> Zach Ertz		20	3-4-PHI 31 3-4-GB 44	T
-4-PHI 25 -10-GB 1	TD	4			20 32T	4-18-GB 32	T
-10-GB 1 3-3-50	TD	4	Jalen Hurts -> Greg Ward		321	4-18-UB 32	- 1
-7-GB 23	TD						
							_
		-					
-		-					-
-		-					_
							_

BIG PLAYS: RUSH 10+, RECEPTIONS 20+, RETURNS 30+

	GAIN	PLAYER	_	RESULT	GAIN	PLAYER			GAIN	PLAYER	QTR	RESULT	
09/13 at Minnesota	19	Allen Lazard	1	Downs	24t	Davante Adams	2	TD					
	15	Aaron Jones	3	Punt	45t	Marquez Valdes-Scantling	2	TD					
	21	Tyler Ervin	4	TD	39	Marquez Valdes-Scantling	3	TD					
	12	Tyler Ervin	4	TD	38	Allen Lazard	4	TD					
					40	Davante Adams	4	TD					
09/20 Detroit	12	Aaron Jones	1	FG	22	Aaron Jones	2	TD					
	11	Jamaal Williams	2	Punt	30	Aaron Jones	3	Punt					
	13	Jamaal Williams	2	TD	25	Allen Lazard	3	FG					
	75t	Aaron Jones	3	TD	41	Marquez Valdes-Scantling	4	TD					
	18	Jamaal Williams	3	Punt	71	Ivial quez values-ocalitility	7	10					
	11	Aaron Jones	3	FG									
	14t		4	TD									
		Aaron Jones											
	12	AJ Dillon	4	Game			_				_		
09/27 at New Orleans	13	Aaron Rodgers	1	FG	48	Allen Lazard	2	TD					
	13	Aaron Jones	2	Punt	72	Allen Lazard	3	TD					
	19	Aaron Jones	4	TD	23	Jace Sternberger	4	TD					
10/05 Atlanta	23	Aaron Jones	1	TD	27	Robert Tonyan	1	TD	34	Tyler Ervin (KR)	3	TD	
	11	Aaron Jones	4'	FG	29	Jamaal Williams	1	Downs					
	12	Aaron Jones	4	FG	20	Malik Taylor	2	TD					
		1			23	Aaron Jones	3'	TD					
					21t	Robert Tonyan	3'	TD					
					20	Robert Tonyan	4	Punt					
4040 LT B	25		1	TD	20		1	FG			-		
10/18 at Tampa Bay		Jamaal Williams			20	Aaron Jones	,	ru					
	20	AJ Dillon	4	Punt							_		
10/25 at Houston	13	Jamaal Williams	4	TD	28	Davante Adams	1'	TD					
					36	Davante Adams	2'	TD					
					31	Robert Tonyan	2	Punt					
					45t	Davante Adams	3	TD					
11/01 Minnesota	10	Jamaal Williams	1	TD	45	Robert Tonyan	3	Downs					
					26	Malik Taylor	4'	TD					
					27	Jace Sternberger	4	TD					
11/05 at San Francisco	11	Aaron Jones	1	TD	36t	Davante Adams	1	TD					
11/05 at Gail Haildisco	11	Aaron Jones	2	TD	52t	Marquez Valdes-Scantling	2	TD					
		Maruii Julies	-	10	49		3	TD					
					24	Davante Adams	3	FG					
						Tyler Ervin	4	FG					
			_		34	Davante Adams					_		
11/15 Jacksonville	20	Aaron Jones	4	TD	78t	Marquez Valdes-Scantling	2	TD					
					22	Marquez Valdes-Scantling	2	TD					
					22	Davante Adams	3	Fumble					
					31	Marquez Valdes-Scantling	3	INT					
					23	Robert Tonyan	4	TD					
11/22 at Indianapolis	15	Aaron Jones	1	INT	33	Davante Adams	1	Fumble	30	Darrius Shepherd (KR)	1	Punt	
·					25t	Robert Tonyan	1	TD					
					20	Davante Adams	2'	TD					
					23	Equanimeous St. Brown	2'	TD					
					47		4	FG					
11/00 Chicago	14	Aaran lar	1	TD	39t	Marquez Valdes-Scantling	3	TD			-		
11/29 Chicago	14	Aaron Jones				Robert Tonyan							
	10	Aaron Rodgers	1	TD	24	Equanimeous St. Brown	3	TD					
	11	Aaron Jones	3	Punt									
	17	Jamaal Williams	3'	TD									
	13t	Jamaal Williams	3'	TD									
	16	Aaron Jones	4	Punt									
	10	Jamaal Williams	4	Game									
12/06 Philadelphia	18	Jamaal Williams	3	FG	24	Davante Adams	1	TD	33	Tyler Ervin (KR)	3	Punt	
	77t	Aaron Jones	4	TD	36	Marcedes Lewis	2'	TD		l ' '			
			ļ .		25t	Robert Tonyan	2'	TD					
					42	Davante Adams	3'	TD					
					31		3	TD					
				1	01	Allen Lazard	o	טו		I	1		
			-										
12/13 at Detroit													
12/19 Carolina													

^{&#}x27; - result within the same drive

				1			
		2020 REGULAR SEASON BIG YARDAGE 100-YARD PASS RECEIVERS	GAMES				
DATE	OPPONENT	PLAYER	REC.	YDS.	AVG.	LG	TD
9/13	at Minnesota	Davante Adams	14	156	11.1	40	2
9/27	at New Orleans	Allen I azard	6	146	24.3	72	1
10/25	at Houston	Davante Adams	13	196	15.1	45T	2
11/5	at San Francisco	Davante Adams	10	173	17.3	49	1
11/15	vs. Jacksonville	Marquez Valdes-Scantling	4	149	37.3	78T	1
11/22	at Indianapolis	Davante Adams	7	106	15.1	33	1
12/6	vs. Philadelphia	Davante Adams	10	121	12.1	42	2
		100-YARD RUSHERS					
DATE	OPPONENT	PLAYER	ATT.	YDS.	AVG.	LG	TD
9/20	vs. Detroit	Aaron Jones	18	168	9.3	75T	2
12/6	vs. Philadelphia	Aaron Jones	15	130	8.7	77T	1
		300-YARD PASSERS					
DATE	OPPONENT	PLAYER	ATT.	YDS.	COMP.	LG	TD
9/13	at Minnesota	Aaron Rodgers	44	364	32	45T	4
10/5	vs. Atlanta	Aaron Rodgers	33	327	27	29	4
11/5	at San Francisco	Aaron Rodgers	31	305	25	52T	4
11/15	vs. Jacksonville	Aaron Rodgers	34	325	24	78T	2
11/22	at Indianapolis	Aaron Rodgers	38	311	27	47	3
		2020 OPPONENTS BIG YARDAGE GA 100-YARD PASS RECEIVERS	AMES				
DATE	OPPONENT	PLAYER	REC.	YDS.	AVG.	LG	TD
9/13	at Minnesota	Adam Thielen	6	110	18.3	37T	2
9/27	at New Orleans	Alvin Kamara	13	139	10.7	52T	2
11/5	at San Francisco	Richie James	9	184	20.4	47	1
		100-YARD RUSHERS					
DATE	OPPONENT	PLAYER	ATT.	YDS.	AVG.	LG	TD
10/18	at Tampa Bay	Ronald Jones II	23	113	4.9	25	2
11/1	vs. Minnesota	Dalvin Cook	30	163	5.4	37	3
11/15	vs. Jacksonville	James Robinson	23	109	4.7	20	0
11/29	vs. Chicago	David Montgomery	11	103	9.4	57	0
		300-YARD PASSERS					
DATE	OPPONENT	PLAYER	ATT.	YDS.	COMP.	LG	TD
10/25	at Houston	Deshaun Watson	39	309	29	30	2

COMPLETIONS BY DISTANCE

				2020 REG	ULAR SEA	ASON			
Date	Opponent	Quarterback	Loss	0-9	10-19	20-29	30-39	40-49	50+
09/13	at Minnesota	Rodgers	2	18 (2)	7	1 (1)	2	2 (1)	
09/20	Detroit	Rodgers	1	5 (1)	7 (1)	3	1	1	
09/27	at New Orleans	Rodgers		12 (2)	6 (1)	1		1	1
10/05	Atlanta	Rodgers	1	13 (2)	7 (1)	6 (1)			
10/18	at Tampa Bay	Rodgers	1	7	7	1			
10/25	at Houston	Rodgers	1	13 (3)	4	1	3	1 (1)	
11/01	Minnesota	Rodgers		17 (3)	7	2		1	
11/05	at San Francisco	Rodgers	1	15 (2)	4	1	2 (1)	1	1 (1)
11/15	Jacksonville	Rodgers	1	10 (1)	8	3	1		1 (1)
11/22	at Indianapolis	Rodgers	1	15 (2)	6	3 (1)	1	1	
11/29	Chicago	Rodgers		13 (2)	6 (1)	1	1 (1)		
12/06	Philadelphia	Rodgers	1	14 (2)	5	2 (1)	2	1	
12/13	at Detroit								
12/19	Carolina								
12/27	Tennessee								
01/03	at Chicago								
	PLAYER TOTALS	Rodgers	10	152 (22)	74 (4)	25 (4)	13 (2)	9 (2)	3 (2)
		TEAM TOTALS	10	152 (22)	74 (4)	25 (4)	13 (2)	9 (2)	3 (2)

WEEKLY INDIVIDUAL STATISTICAL LEADERS

		2020	REGULAR SEASO	N GREEN BAY			BY-WEEK LEA	DE	RS (THROUGH WEEK 1	3)				
		SCORING	PASSING YARDS	CARRIES	RUSHIN		RECEPTION		RECEIVING YARDS	TACKLES	SOLO TAC	VI FO	SACKS	
DATE	OPPONENT							_		PLAYER N		_	PLAYER	NO.
					A. Jones			-			2 C. Kirksev	6	J.	1.0
00,10	at minicoota	D. Nourio	7t. Hougard	71. 001100	7. 001100		D. Addino		D. Adding	o. runday	- O. Harrisoy		Alexander Z. Smith	
09/20	Detroit	A. Jones 18	A. Rodgers 240	A. Jones 18	A. Jones	168	A. Jones	4	A. Jones 68	C. Kirksey 1	2 C. Kirksey	10	R. Gary	1.5
09/27	at New Orleans	M. Crosby 13	A. Rodgers 283	A. Jones 1	A. Jones	69	A. Lazard	6	A. Lazard 146	T. Summers	T. Summers	6	K. Keke	2.0
10/05	Atlanta	R. Tonyan 18	A. Rodgers 327	A. Jones 1	A. Jones	71	J. Williams	8	R. Tonyan 98	Z. Smith	Z. Smith T. Summers	6	Z. Smith	3.0
10/18	at Tampa Bay	A. Jones 6	A. Rodgers 160	A. Jones 10	J. Williams	34	D. Adams	6	D. Adams 61	K. Barnes 1	0 K. Barnes	7		
10/25	at Houston	D. Adams 12	A. Rodgers 283	J. 1! Williams	J. Williams	77	D. Adams 1	13	D. Adams 196	K. Barnes	K. Martin	6	K. Barnes A. Amos Z. Smith	1.0
11/01	Minnesota	D. Adams 18	A. Rodgers 291	J. 10 Williams	J. Williams	75	D. Adams	7	R. Tonyan 79	A. Amos	A. Amos	6	D. Lowry	1.0
11/05	at San Francisco	M. Valdes- 12 Scantling	A. Rodgers 305	A. Jones 1	A. Jones	58	D. Adams 1	10	D. Adams 173	A. Amos O. Burks	A. Amos	5	Z. Smith	1.0
11/15		A. Rodgers 6 D. Adams M. Valdes- Scantling M. Crosby	A. Rodgers 325	A. Jones 13	A. Jones	46	D. Adams		M. Valdes- 149 Scantling	C. Kirksey	C. Sullivan	6	P. Smith Z. Smith R. Gary	1.0
11/22		-	A. Rodgers 311	A. Jones 10	A. Jones	41	D. Adams	7	D. Adams 106	C. Kirksey 1	1 R. Greene	7	K. Clark	1.0
	Chicago	-	A. Rodgers 211		A. Jones			_		,	A. Amos	6	P. Smith K. Martin Z. Smith	1.0
12/06	Philadelphia	D. Adams 12	A. Rodgers 295	A. Jones 1	A. Jones	130	D. Adams 1	10	D. Adams 121	C. Kirksey	C. Kirksey K. King	5	K. Keke	2.0
12/13	at Detroit	-	-		-						-			
12/19	Carolina	-			-						-			
12/27	Tennessee	-		-	-		-				-			
01/03	at Chicago	-			-						-			
	TIMES LED Uding ties)	D. ADAMS 6	A. 12 RODGERS	A. JONES 1	A. JONES	9	D. ADAMS	9	D. ADAMS 6	C. KIRKSEY	C. KIRKSEY	3	Z. SMITH	6

								OPPON	ENTS										
		SCORING		PASSIN YARDS	_	CARRIES		RUSHING YA	RDS	RECEPTION	s	RECEIVING YA	RDS	TACKLES		SOLO TACK	LES	SACKS	
DATE	OPPONENT	PLAYER	NO.	PLAYER	NO.	PLAYER	NO.	PLAYER	NO.	PLAYER	NO.	PLAYER	NO.	PLAYER	NO.	PLAYER		PLAYER	NO.
09/13	at Minnesota	D. Cook	16	K. Cousins	259	D. Cook	12	D. Cook A. Mattison	50	A. Thielen	6	A. Thielen	110	E. Kendricks	11	E. Kendricks H. Hill	7	-	
09/20	Detroit	K. Johnson M. Jones Jr. M. Hall	6	M. Stafford	244	K. Johnson	8	A. Peterson	41	D. Swift	5	T. Hockenson	62	J. Okudah	7	J. Okudah	7	J. Collins Sr.	1.0
09/27	at New Orleans	A. Kamara W. Lutz	12	D. Brees	288	L. Murray		L. Murray A. Kamara	58	A. Kamara	13	A. Kamara	139	M. Jenkins	9	M. Jenkins	7	D. Davis	1.0
10/05	Atlanta	T. Gurley II	12	M. Ryan	285	T. Gurley II	16	T. Gurley II	57	O. Zaccheaus	8	O. Zaccheaus	86	D. Jones F. Oluokun	8	D. Jones K. Sheffield	6	C. Harris	1.0
10/18	at Tampa Bay	R. Jones II	12	T. Brady	166	R. Jones II	23	R. Jones II	113	C. Godwin R. Gronkowski	5	R. Gronkowski	78	D. White	10	D. White	9	L. David J. Pierre- Paul	1.5
10/25	at Houston	K. Fairbairn	8	D. Watson	309	D. Johnson	14	D. Johnson	42	R. Cobb	8	R. Cobb	95	Z. Cunningham	11	T. Adams	5		
11/01	Minnesota	D. Cook	24	K. Cousins	160	D. Cook	30	D. Cook	163	A. Thielen J. Jefferson	3	D. Cook	63	E. Kendricks	12	E. Kendricks	8	D. Wonnum	1.0
11/05	at San Francisco	R. James J. McKinnon	6	N. Mullens	291	J. McKinnon	12	J. McKinnon	52	R. James	9	R. James	184	F. Warner	13	F. Warner	8	J. Willis	1.0
11/15	Jacksonville	K. Cole	12	J. Luton	169	J. Robinson	23	J. Robinson	109	K. Cole	5	D. Chark Jr.	56	S. Jones J. Schobert	9	S. Jones	6	D. Hamilton	1.0
11/22	at Indianapolis	R. Blankenship	14	P. Rivers	288	J. Taylor	22	J. Taylor	90	J. Taylor	4	M. Pittman Jr.	66	K. Moore II	10	K. Moore II	10	J. Houston	1.0
11/29	Chicago	A. Robinson II	12	M. Trubisky	242	D. Montgomery	11	D. Montgomery	103	A. Robinson II	8	A. Robinson II	74	B. Skrine	13	B. Skrine	10		
12/06	Philadelphia	G. Ward J. Reagor	6	J. Hurts	109	M. Sanders	10	M. Sanders	31	D. Goedert	5	D. Goedert	66	A. Singleton	12	A. Singleton	8	T. Edwards J. Hargrave	1.0
12/13	at Detroit									-				-		-			
12/19	Carolina									-				-					
12/27	Tennessee									-				-		-			
01/03	at Chicago					-								-					

TURNOVER CHART

		2020 REGULAR SEASON - DEFENSIVE TAKEAWAYS				
DATE	OPPONENT	TAKEAWAY	QTR.	SCORE	YD-LINE	RESULT
09/13	at Minnesota	J. Alexander INT (K. Cousins)	2	15-7	MIN-41	TD
09/20	Detroit	C. Sullivan INT (M. Stafford)	3	42-21	DET-7	TD
09/27	at New Orleans	Z. Smith FR (Z. Smith FF)	4	27-27	GB-43	FG
10/05	Atlanta	None				
10/18	at Tampa Bay	None				
10/25	at Houston	A. Amos FR (H. Black FF)	4	35-20	GB-32	EOG
11/01	Minnesota	None				
11/05	at San Francisco	R. Greene INT (N. Mullens)	2	7-3	GB-45	TD
		Z. Smith FR (Z. Smith FF)	3	28-3	SF-47	FG
11/15	Jacksonville	A. Amos INT (J. Luton)	2	14-10	JAX-49	FG
11/22	at Indianapolis	D. Savage FR (R. Greene FF)	1	0-0	GB-49	TD
		C. Kirksey INT (P. Rivers)	2	14-7	IND-37	TD
11/29	Chicago	D. Savage INT (M. Trubisky: touchback)	2	13-3	GB-(-7)	TD
		P. Smith FR (Z. Smith FF)	2	27-10	CHI-14	TD
		D. Savage INT (M. Trubisky)	3	41-25	GB-47	TD
12/06	Philadelphia	D. Savage INT (J. Hurts)	4	30-16	GB-30	EOG
12/13	at Detroit	-				
12/19	Carolina	••				
12/27	Tennessee					
01/03	at Chicago					

		2020 REGULAR SEASON - OFFENSIVE GIVEAWAYS				
DATE	OPPONENT	GIVEAWAY	QTR.	SCORE	YD-LINE	RESULT
9/13	at Minnesota	None				
9/20	Detroit	None				
9/27	at New Orleans	None				
10/5	Atlanta	None				
10/18	at Tampa Bay	A. Rodgers INT (J. Dean) A. Rodgers INT (M. Edwards)	2	10-7 10-31	GB-32 GB-39	TD TD
10/25	at Houston	None				
11/1	Minnesota	A. Rodgers fumble (D. Wonnum FF; E. Wilson FR)	4	22-28	MIN-24	EOG
11/5	at San Francisco	None				
11/15	Jacksonville	D. Adams fumble (C. Henderson FF; M. Jack FR) A. Rodgers INT (S. Jones)	3	17-10 17-17	GB-32 JAX-43	TD FG
11/22	at Indianapolis	A. Rodgers fumble (D. Leonard FR) A. Rodgers INT (R. Ya-Sin) M. Valdes-Scantling fumble (J. Blackmon FF; D. Buckner FR)	1 1 5	0-0 7-7 31-31	IND-39 GB-35 GB-29	Fumble Missed FG FG
11/29	Chicago	None				
12/6	Philadelphia	None				
12/13	at Detroit	**				
12/19	Carolina	-				
12/27	Tennessee	-				
01/03	at Chicago	•				

		2020 REGULAR SEASON - SPECIAL TEAMS/MISC GIVEAWAYS				
DATE	OPPONENT	GIVEAWAY	QTR.	SCORE	YD-LINE	RESULT
11/22	at Indianapolis	D. Shepherd fumble (C. Marsh FF: T. Wilson FR)	4	28-28	GB-28	FG

2020 REGULAR SEASON - TURNOVERS						
Offense:	8 Giveaways 27 Points (3 TD, 2 FG)	Ratio				
Defense:	13 Takeaways 65 Points (8 TD, 3 FG)	+4 (13 takes, 9 gives)				
Special Teams:	1 Giveaway 3 Points (0 TD, 1 FG) 0 Takeaways 0 Points (0 TD, 0 FG)	Points Off Turnovers Ratio +35 (65 scored, 30 allowed)				

TAKEAWAY/GIVEAWAY CHART

		GB +/-	GB	POINTS OFF	GB	POINTS OFF	POINTS OFF
DATE	OPPONENT	RATIO	TAKES	TAKES	GIVES	GIVES	TO RATIO
09/13	at Minnesota	+1	1 (0 FUM, 1 INT)	7	0 (0 FUM, 0 INT)	0	+7
09/20	Detroit	+1	1 (0 FUM, 1 INT)	7	0 (0 FUM, 0 INT)	0	+7
09/27	at New Orleans	+1	1 (1 FUM, 0 INT)	3	0 (0 FUM, 0 INT)	0	+3
10/05	Atlanta	0	0 (0 FUM, 0 INT)	0	0 (0 FUM, 0 INT)	0	0
10/18	at Tampa Bay	-2	0 (0 FUM, 0 INT)	0	2 (0 FUM, 2 INT)	14	-14
10/25	at Houston	+1	1 (1 FUM, 0 INT)	0	0 (0 FUM, 0 INT)	0	0
11/01	Minnesota	-1	0 (0 FUM, 0 INT)	0	1 (1 FUM, 0 INT)	0	0
11/05	at San Francisco	+2	2 (1 FUM, 1 INT)	10	0 (0 FUM, 0 INT)	0	+10
11/15	Jacksonville	-1	1 (0 FUM, 1 INT)	3	2 (1 FUM, 1 INT)	10	-7
11/22	at Indianapolis	-2	2 (1 FUM, 1 INT)	14	4 (3 FUM, 1 INT)	6	+8
11/29	Chicago	+3	3 (1 FUM, 2 INT)	21	0 (0 FUM, 0 INT)	0	+21
12/06	Philadelphia	+1	1 (0 FUM, 1 INT)	0	0 (0 FUM, 0 INT)	0	0
12/13	at Detroit						
12/19	Carolina						
12/27	Tennessee						
01/03	at Chicago						
	TOTALS	+4	13 (5 FUM, 8 INT)	65	9 (5 FUM, 4 INT)	30	+35

TEAM HIGHS AND LOWS

		2020 RI	GULAR SEASON GREEN BAY PACKERS OFFENSIVE HIGHS AN (THROUGH WEEK 13)	D LOWS		
HIGH	DATE	OPPONENT	(THRUUGH WEEK 13) CATEGORY	OPPONENT	DATE	LOW
43	9/13	at Minnesota	Points	at Tampa Bay	10/18	10
21	11/22	at Indianapolis	Points in a Quarter	at Tampa Bay	10/18	0
				vs. Minnesota vs. Jacksonville	11/1	
				l at Indiananolis	11/15 11/22 11/29	
				vs. Chicago vs. Philadelphia at Tampa Bay	11/29	
	44/00			vs. Philadelphia	12/6	
28	11/22 11/29	at Indianapolis vs. Chicago	Points in a Half Total Touchdowns	at Tampa Bay	10/18 10/18	0
6 76 522	9/13	at Minnesota	Total Plays	at Indianapolis	11/22	57
522	l 9/13	at Minnesota	Total Plays Total Plays Total Net Yards Total Net Yards Total First Downs First Downs Rist Downs	at Tampa Bay	11/22 10/18	201
31	1 9/13	at Minnesota	Total First Downs	I at Tampa Bay	1 10/18	l 13
14 17	11/29 9/13	vs. Chicago	First Downs Rushing	vs. Jacksonville at Tampa Bay	11/15	3 9
4	9/13	at Minnesota vs. Detroit	First Downs Passing First Down Penalties	at Tampa Bay at Tampa Bay	10/18 10/18	0
-+	3/20	vs. Detroit	First Down Felialities	vs. Philadelphia	12/6	"
58.3%	10/25	at Houston	Third Down Efficiency	vs. Jacksonville	11/15	38.5%
7.4	9/20	vs. Detroit	Average Yards Per Play	at Tampa Bay	1 10/18	3.3
259	9/20 11/29	vs. Detroit	Total Net Yards Rushing	at Indianapolis	11/22 11/22	66
39 7.4	9/20	vs. Chicago vs. Detroit	Rushing Attempts Rushing Average Yards	at Indianapolis vs. Jacksonville	11/22	18 3.2
2	9/20	vs. Detroit	Rushing Touchdowns	vs. Jacksonville vs. Atlanta	10/5	0
2	3/20	V3. Deli Uli	riusining rouciluowiis	vs. Minnesota	11/1	"
				at San Francisco	11/5	
364	9/13	at Minnesota	Total Net Yards Passing	at Tampa Bay	10/18	107
44 32	9/13 9/13	at Minnesota	Passing Attempts Passing Completions	vs. Chicago at Tampa Bay	10/18 11/29	29 16
32	9/13	at Minnesota	Passing Completions	at Tampa Bay	1 10/18	16
4 9.3	9/13 10/5	at Minnesota vs. Atlanta	Passing Touchdowns Passing Yards Average Passes Thrown for Interception	at Tampa Bay at Tampa Bay	10/18 10/18	0 2.7
2	10/3	at Tampa Bay	Passes Thrown for Interception	at Minnesota	9/13	0
		, , , , , , , , , , , , , , , , , , , ,		vs. Detroit	9/20 9/27	
				at New Orleans	9/27	
				vs. Atlanta	10/5	
				at Houston	10/25 11/1	
				vs. Minnesota 3 more at 0.	11/1	
5	10/18	at Tampa Bay	Times Sacked	at Minnesota	9/13	0
	,			at Houston	10/25	
				vs. Chicago	11/29	
5	10/18	at Tampa Bay	QB Sacks	at Minnesota	9/13	0
				at Houston	10/25 11/29 9/13	
53	10/18	at Tampa Bay	Sack Yards Lost	vs. Chicago at Minnesota	9/13	0
				at Houston	10/25	•
				vs. Minnesota	11/1	
				vs. Chicago	11/29	
7	10/18	at Tampa Bay	Total Punts	at Minnesota	9/13	1
				at New Orleans vs. Minnesota	9/27 11/1	
325	10/18	at Tampa Bay	Total Punt Yards	at New Orleans	9/27	38
				vs. Minnesota	9/27 11/1	
51.3	11/5	at San Francisco	Punt Gross Average Yards	at New Orleans	9/27	38
40	44/00	Ohlassa	Don't Not Assess Venda	vs. Minnesota	11/1	00.4
46	11/29 9/20	vs. Chicago vs. Detroit	Punt Net Average Yards Punt Returns	vs. Jacksonville at New Orleans	11/15 9/27	20.4
2	3/20	V3. Deli Uli	i unit ricturns	at Tampa Bay	10/18	"
				at San Francisco	11/5	
				at Indianapolis	11/5 11/22	
				vs. Chicago	11/29	
11	10/5	vs. Atlanta	Punt Return Yards	at Minnesota at New Orleans	9/13 9/27	0
				at Tampa Bay	10/18	
				at San Francisco	11/5	
				at Indianapolis	11/22	
				vs. Chicago	11/29	
14.0	10/5	No Attente	Dunt Datum V	11 more at 0.		0.0
11.0	10/5	vs. Atlanta	Punt Return Yards Average	at Minnesota at New Orleans	9/13 9/27	0.0
				at New Orleans at Tampa Bay	10/18	
				at San Francisco	11/5	
				at Indianapolis	11/22	
				vs. Chicago	11/29	
7	11/22	at Indianapolis	Kickoff Returns	1 more at 0.0. at Tampa Bay	10/18	0
138	11/22	at Indianapolis	Kickoff Return Yards	at Tampa Bay	10/18	0
9	11/22 11/1	vs. Minnesota	Total Penalties	at Tampa Bay at New Orleans	9/27	0 2
85	11/1	vs. Minnesota	Penalty Yards	at New Orleans	9/27 9/27	10
3	11/22	at Indianapolis	Total Fumbles	vs. Detroit	9/20 9/27	0
		1		at New Orleans	9/27	
				vs. Atlanta at Houston	10/5 10/25	
				at San Francisco	11/5	
				vs. Chicago	11/29	
3	11/22	at Indianapolis	Fumbles Lost	at Minnesota	9/13 9/20 9/27	0
				vs. Detroit	9/20	
				at New Orleans vs. Atlanta	10/5	
				at Tampa Bay	10/5 10/18	
				at Houston	10/10	
				3 more at 0.		
41:16	9/13	at Minnesota	Time of Possession	at Indianapolis	11/22	27:49
4	11/22	at Indianapolis	Turnovers	at Minnesota	9/13	0
				vs. Detroit at New Orleans	9/20 9/27	
				vs. Atlanta	10/5	
				at Houston	10/25	
				at San Francisco	11/5	
				2 more at 0.		

		2020 RI	EGULAR SEASON GREEN BAY PACKERS DEFENSIVE HIGHS AN (THROUGH WEEK 13)	D LOWS		
HIGH	DATE	OPPONENT	CATEGORY	OPPONENT	DATE	LOW
38	10/18	at Tampa Bay	Points	vs. Atlanta	10/5	16

TEAM HIGHS AND LOWS

			I EAM HIGHS AND LUWS	20		
28	10/18	at Tampa Bay	Points in a Quarter	at Minnesota vs. Detroit vs. Atlanta at Tampa Bay at Houston vs. Minnesota	9/13 9/20 10/5 10/18 10/25 11/1	0
28	10/18	at Tampa Bay	Points in a Half	3 more at 0. at Houston	10/25	0
28 5	10/18	at Tampa Bay	Total Touchdowns	vs. Atlanta at Houston at San Francisco vs. Jacksonville vs. Philadelphia	10/5 10/25 11/5 11/15 12/6	0 2
74	11/22	at Indianapolis	Total Plays	at Minnesota vs. Minnesota	9/13 11/1	49
420	11/22	at Indianapolis	Total Net Yards	vs. Jacksonville	11/15	260
26	11/29	vs Chicago	Total First Downs	vs. Jacksonville	11/15	16
11 19	11/29 11/1 11/29	vs. Minnesota vs. Chicago	First Downs Rushing First Downs Passing	at Houston vs. Minnesota	10/25	6
3	9/13	at Minnesota	First Down Penalties	vs. Detroit vs. Atlanta at Houston vs. Jacksonville at Indianapolis vs. Chicago	9/20 10/5 10/25 11/15 11/22 11/29	1
50.0%	9/13	at Minnesota	Third Down Efficiency	vs. Atlanta	10/5	25.0%
7.8 173	9/13 11/1	at Minnesota vs. Minnesota	Average Yards Per Play Total Net Yards Rushing	vs. Jacksonville at San Francisco	11/15 11/5	4.3 55
37 7.6	11/22	at Indianapolis	Rushing Attempts	vs. Chicago	11/29	16
	11/29	vs. Chicago	Rushing Average Yards	vs. Atlanta	10/5	3.1
3	11/1	vs. Minnesota	Rushing Touchdowns	at New Orleans at Houston vs. Jacksonville at Indianapolis vs. Chicago vs. Philadelphia	9/27 10/25 11/15 11/22 11/29 12/6 11/1	0
286	10/25	at Houston	Total Net Yards Passing	vs. Minnesota		151
46	11/29	vs. Chicago	Passing Attempts	vs. Jacksonville vs. Minnesota	11/15	14
29	9/27	at New Orleans	Passing Attempts Passing Completions	vs. Minnesota	11/1	11
				vs. Philadelphia	12/6	
3 10.1	9/27 11/1	at New Orleans vs. Minnesota	Passing Touchdowns Passing Yards Average	vs. Atlanta vs. Jacksonville	10/5 11/15	0
2	11/29	vs. Chicago	Passes Thrown for Interception	at New Orleans vs. Atlanta at Tampa Bay at Houston vs. Minnesota	9/27 10/5 10/18 10/25 11/1	ő
7 7	12/6 12/6	vs. Philadelphia vs. Philadelphia	Times Sacked QB Sacks	at Tampa Bay at Tampa Bay	10/18 10/18	0
36	10/5	vs. Atlanta	Sack Yards Lost	at Tampa Bay	10/18	ŏ
6	11/15	vs. Jacksonville	Total Punts	at Minnesota at Indianapolis vs. Chicago	9/13 11/22 11/29	2
275 54.8	11/15 11/5	vs. Jacksonville at San Francisco	Total Punt Yards Punt Gross Average Yards	at Indianapolis at Indianapolis	11/22 11/22	71 35.5
53	9/20	vs. Detroit	Punt Net Average Yards	vs. Minnesota	11/1	34.7 0
53 4	10/18	at Tampa Bay	Punt Returns	at Minnesota vs. Detroit vs. Atlanta vs. Minnesota vs. Chicago	9/13 9/20 10/5 11/1 11/29	
113	11/15	vs. Jacksonville	Punt Return Yards	at Minnesota vs. Detroit vs. Atlanta vs. Minnesota vs. Chicago at Minnesota	9/13 9/20 10/5 11/1 11/29 9/13	0
73.0	12/6	vs. Philadelphia	Punt Return Yards Average	vs. Detroit vs. Atlanta vs. Minnesota vs. Chicago	9/20 10/5 11/1 11/29	0.0
6 135	11/5	at San Francisco	Kickoff Returns	at Houston	10/25	0
135	11/5 9/27	at San Francisco at New Orleans	Kickoff Return Yards Total Penalties	at Houston at Tampa Bay	10/25 10/18	0
116	11/22 9/27	at Indianapolis	Penalty Yards	at Tampa Bay	10/18	ő
3		at New Orleans	Total Fumbles	at Minnesotá vs. Detroit vs. Atlanta at Tampa Bay vs. Minnesota vs. Jacksonville	9/13 9/20 10/5 10/18 11/1 11/15	0
1	9/27	at New Orleans	Fumbles Lost	at Minnesota vs. Detroit vs. Atlanta at Tampa Bay vs. Minnesota vs. Jacksonville1 more at 0.	9/13 9/20 10/5 10/18 11/1 11/15	0
35:01	11/22	at Indianapolis	Time of Possession	at Minnesota	9/13	18:44
3	11/29	vs. Chicago	Turnovers	vs. Atlanta at Tampa Bay vs. Minnesota	10/5 10/18 11/1	0

INDIVIDUAL SINGLE-GAME HIGHS

2020 REGULAR SEASON PACKER Touchdowns	3	Davante Adams	vs. Vikings	11/01	4	Dalvin Cook	vs. Vikings	11/
i oudinu/Wills	J	Robert Tonyan	vs. Vikings vs. Falcons	10/05	1	Dairill GUUK	va. viniliya	1.17
		Aaron Jones	vs. Lions	09/20	-			
Passes Attempted	44	Aaron Rodgers	at Vikings	09/13	46	Mitchell Trubisky	vs. Bears	11/
Passes Completed	32	Aaron Rodgers	at Vikings	09/13	29	Deshaun Watson	at Texans	10
						Drew Brees	at Saints	09/
Completion Percentage	81.8	Aaron Rodgers	vs. Falcons	10/05	80.5	Drew Brees	at Saints	09/
Passing Yards	364	Aaron Rodgers	at Vikings	09/13	309	Deshaun Watson	at Texans	10
Yards Per Attempt	9.9	Aaron Rodgers	vs. Falcons	10/05	11.4	Kirk Cousins	vs. Vikings	11/
Touchdown Passes	4	Aaron Rodgers	vs. Bears	11/29	3	Mitchell Trubisky	vs. Bears	11/
		Aaron Rodgers	at 49ers	11/05		Philip Rivers	at Colts	11/
		Aaron Rodgers	at Texans	10/25		Drew Brees	at Saints	09
		Aaron Rodgers	vs. Falcons	10/05				
		Aaron Rodgers	at Vikings	09/13				
Pass Receptions	14	Davante Adams	at Vikings	09/13	13	Alvin Kamara	at Saints	09/
Receiving Yards	196	Davante Adams	at Texans	10/25	184	Richie James	at 49ers	11/
Fouchdown Receptions	3	Davante Adams Robert Tonyan	vs. Vikings vs. Falcons	11/01	2	Allen Robinson II Alvin Kamara	vs. Bears at Saints	09
		Robert Tollyali	VS. FAICOIIS	10/05		Adam Thielen		09/
Rushing Yards	168	Aaron Jones	vs. Lions	09/20	163	Dalvin Cook	at Vikings vs. Vikings	11/
Rushing Attempts	19	Jamaal Williams	at Texans	10/25	30	Dalvin Cook	vs. Vikings	11/
Rushing Average	9.3	Aaron Jones	vs. Lions	09/20	9.4	David Montgomery	vs. Vikiliys vs. Bears	11/
Rushing Touchdowns	2	Aaron Jones	vs. Lions	09/20	3	Dalvin Cook	vs. Vikings	11
Yards From Scrimmage	236	Aaron Jones	vs. Lions	09/20	226	Dalvin Cook	vs. Vikings	11/
Combined Net Yards	236	Aaron Jones	vs. Lions	09/20	226	Dalvin Cook	vs. Vikings	11/
Interceptions Made	2	Darnell Savage	vs. Bears	11/29	1	Rock Ya-Sin	at Colts	11/
•						Sidney Jones	vs. Jaguars	11/
						Jamel Dean	at Buccaneers	10
						Mike Edwards	at Buccaneers	10
nterceptions Thrown	2	Aaron Rodgers	at Buccaneers	10/18	2	Mitchell Trubisky	vs. Bears	11/
NT Return Yards	23	Adrian Amos	vs. Jaguars	11/15	37	Mike Edwards	at Buccaneers	10
Tackles	12	Christian Kirksey	vs. Lions	09/20	13	Buster Skrine	vs. Bears	11/
		Christian Kirksey	at Vikings	09/13		Fred Warner	at 49ers	11/
Sacks	3.0	Za'Darius Smith	vs. Falcons	10/05	1.5	Lavonte David	at Buccaneers	10
	-	11/0		10/10		Jason Pierre-Paul	at Buccaneers	10,
Punts	7	JK Scott	at Buccaneers	10/18	6	Logan Cooke	vs. Jaguars	11/
Punts Inside the 20 Punting Average	3 51.8	JK Scott JK Scott	vs. Lions at Texans	09/20 10/25	54.8	Logan Cooke Mitch Wishnowsky	vs. Jaguars at 49ers	11/
Punt Returns	1	Tyler Ervin	vs. Eagles	12/06	4	Jaydon Mickens	at Buccaneers	10/
ruiit neturiis		Josh Jackson	vs. Jaguars	11/15	4	Jayuuti Micketts	at Duccatieers	10/
		Tyler Ervin	vs. Vikinas	11/01				
		Darrius Shepherd	at Texans	10/25				
		Tyler Ervin	vs. Falcons	10/25				
		Tyler Ervin	vs. Lions	09/20				
		Josh Jackson	vs. Lions	09/20				
		Tyler Ervin	at Vikings	09/13				
Punt Return Yards	11	Tyler Ervin	vs. Falcons	10/05	113	Keelan Cole	vs. Jaguars	11/
Kickoff Returns	7	Darrius Shepherd	at Colts	11/22	4	Boston Scott	vs. Eagles	12
Kickoff Return Yards	138	Darrius Shepherd	at Colts	11/22	116	Boston Scott	vs. Eagles	12
Field Goals Attempted	3	Mason Crosby	at Saints	09/27	5	Rodrigo Blankenship	at Colts	11/
Field Goals Made	3	Mason Crosby	at Saints	09/27	4	Rodrigo Blankenship	at Colts	11/
2000 DECILIAD CEACON OFFE	DAY DAG	/FDC I ONOFOT DLAVO						
2020 REGULAR SEASON GREEN			un Familia	10/00	F7	David Mantagana	Deens	4.
Run From Scrimmage Touchdown Run	77 77	Aaron Jones	vs. Eagles	12/06	57	David Montgomery	vs. Bears	11/
Passing Long	78	Aaron Jones Aaron Rodgers	vs. Eagles vs. Jaguars	12/06 11/15	21 52	Dalvin Cook Drew Brees	vs. Vikings at Saints	09.
rassing Long Fouchdown Pass Long	78	Aaron Rodgers Aaron Rodgers	vs. Jaguars vs. Jaguars	11/15	52	Drew Brees	at Saints at Saints	09
Pass Reception	78 78	Marquez Valdes-Scantling	vs. Jaguars vs. Jaguars	11/15	52	Alvin Kamara	at Saints at Saints	09
rass Reception Fouchdown Reception	78	Marquez Valdes-Scantling	vs. Jaguars	11/15	52	Alvin Kamara	at Saints	09
nterception Return	23	Adrian Amos	vs. Jaguars vs. Jaguars	11/15	37	Mike Edwards	at Buccaneers	10
ongest INT Return for TD	7	Chandon Sullivan	vs. Lions	09/20	32	Jamel Dean	at Buccaneers	10
Longest Opponent's Fumble Ret		Preston Smith	vs. Bears	11/29	16	Myles Jack	vs. Jaguars	11
Punt Return	11	Tyler Ervin	vs. Falcons	10/05	91	Keelan Cole	vs. Jaguars	11
Kickoff Return	34	Tyler Ervin	vs. Falcons	10/05	46	Boston Scott	vs. Eagles	12
Punt	62	JK Scott	at Texans	10/05	67	Bryan Anger	at Texans	10
					· ·	Jack Fox	vs. Lions	09
Field Goal	53	Mason Crosby	at 49ers	11/05	52	Jake Elliott	vs. Eagles	12
				,				
1010 0001						Chase McLaughlin	vs. Jaguars	11

TEAM RECORD WHEN...

	PACK	ERS REGILIAR S	EASON RECORD WHEN		
	2020 SEASON	FROM 1992	EROON ILLOOID WILK	2020 SEASON	FROM 1992
CATEGORY	W-L-T	W-L-T	CATEGORY	W-L-T	W-L-T
PACKERS AT LAMBEAU FIELD	5-1	173-55-2	ON SUNDAY NIGHT	2-0	29-15
PACKERS ON THE ROAD	4-2	116-114	ON THURSDAY NIGHT	1-0	13-10
PACKERS ON GRASS	6-2	236-101-2	ON MONDAY NIGHT	1-0	28-22
PACKERS ON ARTIFICIAL TURF	3-1	53-68	ON SATURDAY	0-0	4-1
PACKERS IN DOMES	0-0	40-42			
PACKERS OUTDOORS	0-0	240-124-2	KICKOFF AT 12:00 CST	4-1	156-84-2
			KICKOFF AT 3:00/3:05/3:15/3:35 CST	1-2	58-37
PACKERS SCORE FIRST	6-3	191-65-2			
OPPONENT SCORES FIRST	3-0	96-104	VS. NFC	7-2	220-123-2
			VS. NFC NORTH OVERALL	3-1	127-63-2
PACKERS LEAD AFTER 1ST QUARTER	4-1	164-44-1	VS. NFC NORTH AT HOME	2-1	74-21-2
PACKERS TRAIL AFTER 1ST QUARTER	5-0	56-80	VS. NFC NORTH ON THE ROAD	1-0	53-42
PACKERS LEAD AT HALFTIME	8-1	223-42-2	VS. AFC	2-1	69-46
PACKERS TRAIL AT HALFTIME	1-1	53-108-1			
SCORE TIED AT HALFTIME	0-1	13-18	OPPONENTS HAVE 100-YARD RUSHER	2-2	52-56-1
PACKERS LEAD AFTER 3RD QUARTER	7-1	242-29-2	WITH A 300-YARD PASSER	4-1	82-40
PACKERS TRAIL AFTER 3RD QUARTER	0-2	31-132-1	VERSUS A 100-YARD RECEIVER	3-0	90-64-2
GAME GOES TO OVERTIME	0-1	10-9-2	VERSUS A 300-YARD PASSER	1-0	47-32-2
			WITH A 100-YARD RECEIVER	6-1	54-40
PACKERS HAVE 100-YARD RUSHER	2-0	80-20-1	OPPONENTS HAVE 1 100-YARD RECEIVER	3-0	35-45
PACKERS HAVE 300 NET PASSING YARDS	3-1	81-40			
PACKERS HAVE 1 100-YARD RECEIVER	6-1	136-58			

BY PACKERS	BUOLINA	BY OPPONENT
t Navay Haa Hannanad t	RUSHING	* Never Hee Henned *
* Never Has Happened * 218 yards, Ahman Green vs. Denver, 12/28/03	300 YARDS RUSHING 200 Yards Rushing	* Never Has Happened * 210 yards, Adrian Peterson vs. Minnesota, 12/02/12
130 yards, Aaron Jones vs. Philadelphia, 12/06/20	100 YARDS RUSHING	103 yards, David Montgomery vs. Chicago, 11/29/20
, ,		* Never Has Happened *
106 yards/106 yards, DeShawn Wynn/Ryan Grant vs. Detroit, 12/28/08	TWO 100-YARD RUSHERS	
* Never Has Happened *	FIVE TOUCHDOWNS RUSHING	* Never Has Happened *
4 tds, Aaron Jones: (3, 5, 1, 18) @ Dallas, 10/06/19	FOUR TOUCHDOWNS RUSHING	4 tds, DeAngelo Williams: (1, 1, 1, 1) vs. Carolina, 11/30/08
3 tds, Aaron Jones: (5, 1, 13) vs. Carolina, 11/10/19	THREE TOUCHDOWNS RUSHING	3 tds, Dalvin Cook: (21, 1, 1) vs. Minnesota, 11/01/20
2 tds, Aaron Jones: (75, 14) vs. Detroit, 09/20/20	TWO TOUCHDOWNS RUSHING	2 tds, Ronald Jones II: (2, 1) @ Tampa Bay, 10/18/20
Brandon Jackson: (6, 4)/Ryan Grant: (3, 56) vs. Seattle, 12/27/09	TWO PLAYERS WITH TWO TD RUSHING	* Never Has Happened *
* Never Has Happened *	THREE PLAYERS WITH ONE TD RUSHING	* Never Has Happened *
73 yards, Jamaal Williams vs. Chicago, 11/29/20	50-74 YARD RUSHING	52 yards, Jerick McKinnon @ San Francisco, 11/05/20
130 yards, Aaron Jones vs. Philadelphia, 12/06/20	75+ YARD RUSHING	103 yards, David Montgomery vs. Chicago, 11/29/20
259 yards, Green Bay 42, Detroit 21 vs. Detroit, 09/20/20	200-299 YARDS RUSHING (TEAM)	235 yards, Green Bay 38, Chicago 17 @ Chicago, 09/28/14
259 yards, Green Bay 42, Detroit 21 vs. Detroit, 09/20/20	200+ YARDS RUSHING (TEAM)	235 yards, Green Bay 38, Chicago 17 @ Chicago, 09/28/14
* Never Has Happened *	300+ YARDS RUSHING (TEAM) RECEIVING	* Never Has Happened *
132 yards/104/103 yards, Davante Adams/Jimmy Graham/Marquez Valdes-Scantling vs. San Francisco, 10/15/18	TWO 100-YARD RECEIVERS	125 yards/118 yards, Allen Robinson II/Anthony Miller vs. Chicago, 12/15/19
209 yards, Jordy Nelson vs. N.Y. Jets, 09/14/14	200 YARDS RECEIVING	226 yards, Amari Cooper @ Dallas, 10/06/19
121 yards, Davante Adams vs. Philadelphia, 12/06/20	100 YARDS RECEIVING	184 yards, Richie James @ San Francisco, 11/05/20
* Never Has Happened *	FIVE TOUCHDOWN RECEPTIONS	* Never Has Happened *
* Never Has Happened *	FOUR TOUCHDOWN RECEPTIONS	* Never Has Happened *
3 tds, Davante Adams: (5, 1, 7) vs. Minnesota, 11/01/20	THREE TOUCHDOWN RECEPTIONS	3 tds, Vincent Jackson: (23, 5, 29) @ San Diego, 11/06/11
2 tds, Davante Adams: (9, 1) vs. Philadelphia, 12/06/20	TWO TOUCHDOWN RECEPTIONS	2 tds, Allen Robinson II: (1, 6) vs. Chicago, 11/29/20
Jordy Nelson: (3, 11)/Randall Cobb: (22, 3) @ Chicago, 09/28/14	TWO PLAYERS WITH TWO TD RECEPTIONS	* Never Has Happened *
	PASSING	
* Never Has Happened *	500 YARDS PASSING	503 yards, Philip Rivers vs. San Diego, 10/18/15
41 att., Aaron Rodgers vs. Minnesota, 11/01/20	40+ PASS ATTEMPTS	46 att., Mitchell Trubisky vs. Chicago, 11/29/20
55 att., Aaron Rodgers @ Detroit, 12/29/19	50+ PASS ATTEMPTS	53 att., Mitchell Trubisky vs. Chicago, 12/15/19
429 yards, Aaron Rodgers vs. Oakland, 10/20/19	400 YARDS PASSING	463 yards, Dak Prescott @ Dallas, 10/06/19
311 yards, Aaron Rodgers @ Indianapolis, 11/22/20	300 YARDS PASSING	309 yards, Deshaun Watson @ Houston, 10/25/20
* Never Has Happened *	SEVEN TOUCHDOWN PASSES	* Never Has Happened *
6 tds, Aaron Rodgers: (1, 4, 73, 40, 56, 18) vs. Chicago, 11/09/14	SIX TOUCHDOWN PASSES	* Never Has Happened *
5 tds, Aaron Rodgers: (21, 2, 37, 3, 74) vs. Oakland, 10/20/19	FIVE TOUCHDOWN PASSES	5 tds, Matthew Stafford: (8, 13, 2, 5, 12) vs. Detroit, 01/01/12
4 tds, Aaron Rodgers: (2, 5, 39, 12) vs. Chicago, 11/29/20	FOUR TOUCHDOWN PASSES	4 tds, Kirk Cousins: (14, 3, 75, 22) vs. Minnesota, 09/16/18
* Never Has Happened *	FOUR OR MORE INTERCEPTION GAME	* Never Has Happened *
3 tds, Aaron Rodgers: (9, 1, 25) vs. Philadelphia, 12/06/20	THREE TOUCHDOWN PASSES	3 tds, Mitchell Trubisky: (1, 6, 3) vs. Chicago, 11/29/20
* Never Has Happened *	THREE INTERCEPTION GAME	* Never Has Happened *
2 int, Darnell Savage vs. Chicago, 11/29/20	TWO INTERCEPTION GAME	2 int, Harrison Smith vs. Minnesota, 12/23/17
4 ints, Brett Favre vs. Chicago, 12/25/05	FOUR INTERCEPTIONS THROWN	4 ints, Nick Foles vs. St. Louis, 10/11/15
3 ints, Aaron Rodgers @ Carolina, 12/17/17	THREE INTERCEPTIONS THROWN	3 ints, Daniel Jones @ N.Y. Giants, 12/01/19
2 ints, Aaron Rodgers @ Tampa Bay, 10/18/20	TWO INTERCEPTIONS THROWN	2 ints, Mitchell Trubisky vs. Chicago, 11/29/20

THE LAST TIME

	THE LAST TIME	
	COMBINED YARDS	
100 yards/323 yards, Aaron Jones/Aaron Rodgers @ Detroit, 12/29/19	100-YARD RUSHER AND 300-YARD PASSER	108 yards/307 yards, Christian McCaffrey/Kyle Allen vs. Carolina, 11/10/19
106 yards/311 yards, Davante Adams/Aaron Rodgers @ Indianapolis, 11/22/20	100-YARD RECEIVER AND 300-YARD PASSER	125/118 yards/334 yards, Allen Robinson II/Anthony Miller/Mitchell Trubisky vs. Chicago, 12/15/19
130 yards/121 yards, Aaron Jones/Davante Adams vs. Philadelphia, 12/06/20	100-YARD RUSHER AND 100-YARD RECEIVER	108 yards/120 yards, Christian McCaffrey/DJ Moore vs. Carolina, 11/10/19
120 yards/315 yards/113 yards, Eddie Lacy/Aaron Rodgers Jordy Nelson @ Baltimore, 10/13/13	100-YARD RUSHER, 300-YARD PASSER, 100-YARD RECEIVER	108 yards/307 yards/120 yards, Christian McCaffrey/Kyle Allen DJ Moore vs. Carolina, 11/10/19
	DEFENSE	
7 yards, Chandon Sullivan: (8:37) 9-M.Stafford pass short left intended for 80-D.Amendola INTERCEPTED by 39-C.Sullivan at DET 7. 39-C.Sullivan for 7 yards, TOUCHDOWN. vs. Detroit, 09/20/20	INTERCEPTED PASS RETURNED FOR A Touchdown	32 yards, Jamel Dean: (12:50) (Shotgun) 12-A Rodgers pass short left intended for 17-D Adams INTERCEPTED by 35-J.Dean at GB 32. 35-J.Dean for 32 yards, TOUCHDOWN. @ Tampa Bay, 10/18/20
14 yards, Preston Smith: (3-20) (Shotgun) 10-M.Trubisky sacked at CHI 11 for -7 yards (55-Z5mith), FUMBLES (55-Z5mith), FEGVENENIB, RECOVERBU by 68-91-P Smith at CHI 14. 91-P.Smith for 14 yards, TOUCHDOWN. VS. Chicago, 11/29/20	FUMBLE RETURNED FOR A TOUCHDOWN	15 yards, Desmond Trufant: (14:17) (Shotgun) 12- A.Rodgers sacked at 68 21 for -9 yards (44-V.Beasley), FUMBLES: (44-V.Beasley), FL4-V.Beasley, RECOVIFED by AT.2-10. Trufant at 68 15. 21-D. Trufant for 15 yards, T0UDHDOWN. The Repsiy Official reviewed the backward pass ruling, and the play was Upheld. The ruling on the field stands. @ Atlanta, 09/17/17
Jaire Alexander: (11:43) 8-K.Cousins sacked in End Zone for -4 yards, SAFETY (23-J.Alexander). @ Minnesota, 09/13/20	SAFETY SCORED	Mark Barron: (2:54) 33-A.Jones up the middle tackled in End Zone for -1 yards, SAFETY (26-M.Barron). @ L.A. Rams, 10/28/18
Green Bay 22, Buffalo 0 Vs. Buffalo, 09/30/18	SHUTOUT	Detroit 31, Green Bay 0 vs. Detroit, 12/30/18
4.0 sk, Kabeer Gbaja-Biamila @ Chicago, 01/02/05	FOUR SACK GAME	4.0 sk, Chris Clemons @ Seattle, 09/24/12
3.0 sk, Za'Darius Smith vs. Atlanta, 10/05/20	THREE SACK GAME	3.0 sk, Ezekiel Ansah @ Detroit, 12/31/17
2.0 sk, Kingsley Keke vs. Philadelphia, 12/06/20	TWO SACK GAME	2.0 sk, Arik Armstead @ San Francisco, 11/24/19
66 yards, Indianapolis 34, Green Bay 31 @ Indianapolis, 11/22/20	LESS THAN 100 RUSHING YARDS	55 yards, Green Bay 34, San Francisco 17 @ San Francisco, 11/05/20
134 yards, Green Bay 23, Detroit 20 @ Detroit, 12/29/19	LESS THAN 150 NET PASSING YARDS	107 yards, Tampa Bay 38, Green Bay 10 @ Tampa Bay, 10/18/20
139 yards, Green Bay 23, Minnesota 10 @ Minnesota, 12/23/19	LESS THAN 200 YARDS NET OFFENSE	198 yards, San Francisco 37, Green Bay 8 @ San Francisco, 11/24/19
278 yards, Green Bay 30, Philadelphia 16 vs. Philadelphia, 12/06/20	LESS THAN 300 YARDS NET OFFENSE	201 yards, Tampa Bay 38, Green Bay 10 @ Tampa Bay, 10/18/20
4 to, Indianapolis 34, Green Bay 31 @ Indianapolis, 11/22/20	AT LEAST ONE TURNOVER	1 to, Green Bay 30, Philadelphia 16 vs. Philadelphia, 12/06/20
3 to, Green Bay 41, Chicago 25 vs. Chicago, 11/29/20	FORCED THREE+ TURNOVERS	4 to, Indianapolis 34, Green Bay 31 @ Indianapolis, 11/22/20
	SPECIAL TEAMS	
108 yards, Randall Cobb: 6-T.Morstead kicks 73 yards from NO 35 to GB -8. 18-R.Cobb for 108 yards, TOUCHDOWN. VS. New Orleans, 09/08/11	KICKOFF RETURNED FOR A TOUCHDOWN	99 yards, Andre Roberts: 2-M.Crosby kicks 64 yards from GB 35 to NYJ 1. 19-A.Roberts for 99 yards, TOUCHDOWN. @ N.Y. Jets, 12/23/18
55 yards, Micah Hyde: (5:04) 6-S Martin punts 45 yards to GB 45, Center-48-D Muhlbach. 33-M Hyde for 55 yards, TOUCHDOWN. vs. Detroit, 12/28/14	PUNT RETURNED FOR A TOUCHDOWN	73 yards, Jalen Reagor: (6-48) 6-J.Scott punts 52 yards to PHI 27, Center-43-H.Bradley. 18-J. Reagor MUFFS catch, and recovers at PHI 27: 18-J. Reagor for 73 yards, TOUCHDOWN. GB-24-R. Greene was injured during the play. vS. Philadelphia, 12/06/20
* Never Has Happened *	BLOCKED FIELD GOAL RETURNED FOR A TOUCHDOWN	Lamar King: (8:10) 8-R.Longwell 50 yard field goal is BLOCKED (82-L King), Center-60-R.Davis, Holder-11-M.Hasselbeck, RECOVERED by SEA-24-S.Springs at 561 39.24-S.Springs for 61 yards, TOUCHDOWN, PENALTY on 168-11-M.Hasselbeck, Unsportsmanlike Conduct, 15 yards, enforced between downs. vs. Seattlle, 11/01/99
Geronimo Allison: (7:33) 6-M.Wile punt is BLOCKED by 81- G.Allison, Center-47-K.McDermott, RECOVERED by GB-37- J.Jackson at MIN -1. TOUCHDOWN. vs. Minnesota, 09/16/18	BLOCKED PUNT RETURNED FOR A TOUCHDOWN	Bryan Braman: (5:35) 8-T.Masthay punt is BLOCKED by 50- B.Braman, Center-61-B.Goode, RECOVERED by HST-11-D.Posey at GB 0. TOUCHDOWN. @ Houston, 10/14/12
53 yards, Mason Crosby: (6:20) 2-M.Crosby 53 yard field goal is G00D, Center-43-H.Bradley, Holder-6-J.Scott. @ San Francisco, 11/05/20	MADE FIELD GOAL OF 50 YARDS OR LONGER	52 yards, Jake Elliott: (7:58) 4-J.Elliott 52 yard field goal is GOOD, Center-45-R.Lovato, Holder-1-C.Johnston. VS. Philadelphia, 12/06/20
38 yards, Mason Crosby: (6:50) 2-M.Crosby 38 yard field goal is BLOCKED (91-A.Robinson), Center-54-D.Hart, Holder-8-J.Vogel. Vs. Detroit, 11/06/17	BLOCKED FIELD GOAL	50 yards, Greg Zuerlein: (4:19) 4-G.Zuerlein 50 yard field goal is BLOCKED (95-D.Jones), Center-44-J.McCuaide, Holder-6- J.Hekker. vs. St. Louis, 10/11/15
JK Scott: (12:17) 6-J.Scott punt is BLOCKED by 38-B.Howell, Center-43-H.Bradley, RECOVERED by HST-51-D.Cole at GB 32. PENALTY on GB-29-K.Hollman, Illegal Use of Hands, 10 yards, enforced at GB 32. @ Houston, 10/25/26.	BLOCKED PUNT	Matt Wile: (7:33) 6-M.Wile punt is BLOCKED by 81-G.Allison, Center-47-K.McDermott, RECOVERED by GB-37-J.Jackson at MIN -1. TOUCHDOWN. vs. Minnesota, 09/16/18
windson at an		

© 2020 GREEN BAY PACKERS

Mason Crosby: 2-M.Crosby extra point is No Good, Hit Left Upright, Center-43-H.Bradley, Holder-6-J.Scott. VS. Philadelphia, 12/06/20

Dan Bailey: 5-D.Bailey extra point is Blocked (28-T.Brown), Center-58-A.Cutting, Holder-2-B.Colquitt. vs. Minnesota, 09/15/19 Jake Elliott: 4-J.Elliott extra point is No Good, Wide Right, Center-45-R.Lovato, Holder-1-C.Johnston. VS. Philadelphia, 12/06/20

Mason Crosby: 2-M.Crosby extra point is Blocked (77-R.Hageman), Center-61-B.Goode, Holder-8-T.Masthay. VS. Atlanta, 12/08/14

MISSED POINT AFTER TOUCHDOWN ATTEMPT

POINT AFTER TOUCHDOWN ATTEMPT BLOCKED

THE LAST TIME

Jermaine Whitehead: 2-M.Crosby kicks onside 14 yards from GB 35 to GB 49. RECOVERED by GB-35-J.Whitehead. @ Detroit, 12/31/17	SUCCESSFUL ONSIDE KICK	Michael Thomas: 7-K.Fairbaim kicks onside 18 yards from HST 35 to GB 47. RECOVERED by HST-28-M.Thomas. @ Houston, 10/25/20
5 fg, Mason Crosby: (37, 40, 31, 48, 36) vs. Minnesota, 09/16/18	FIVE FIELD GOALS	5 fg, Matt Prater: (26, 22, 41, 51, 54) vs. Detroit 10/14/19
4 fg, Mason Crosby: (29, 39, 51, 27) vs. San Francisco, 10/15/18	FOUR FIELD GOALS	4 fg, Rodrigo Blankenship: (37, 32, 43, 39) @ Indianapolis, 11/22/20
3 fg, Mason Crosby: (52, 33, 49) @ New Orleans, 09/27/20	THREE FIELD GOALS	3 fg, Wil Lutz: (45, 35, 34) @ New Orleans, 09/27/20
	TEAM/MISCELLANEOUS	
522 yards, Green Bay 522, Minnesota 382 @ Minnesota, 09/13/20	500 TOTAL YARDS OF OFFENSE	563 yards, Dallas 563, Green Bay 335 @ Dallas, 10/06/19
437 yards, Green Bay 437, Philadelphia 278 vs. Philadelphia, 12/06/20	400 TOTAL YARDS OF OFFENSE	420 yards, Indianapolis 420, Green Bay 367 @ Indianapolis, 11/22/20
ST: (14.52) (Shotgun) A Rodgers pass short left to E Lacy for 32 yards, TOUCHDOWN.ST: (2.94) L Taylor and J Tretter reported in as eligible. E Lacy fight tackle for 1 yard, TOUCHDOWN.ST: (3.83) (Shotgun) A Rodgers pass short right to D.Adams for 6 yards, TOUCHDOWN.ST: (0.45) (No Huddle, Shotgun) A Rodgers pass deep right to J.Nelson for 27 yards, TOUCHDOWN.EF: (6.07) (No Huddle, Shotgun) A Rodgers pass deep right to J.Nelson for 27 yards, TOUCHDOWN.DEF: (6.07) (No Huddle, Shotgun) A Rodgers pass as the start of the star	TOUCHDOWN ON OFFENSE, DEFENSE AND Special Teams	ST: (8.52) (Shotgun) J.Freeman pass short right to D.Ward for 6 yards. TOU-CHOWN ST: (11.44) (Shotgun) J.Freeman pass short left to K.Winsdow for 7 yards, TOU-CHOWN ST: (420) (Shotgun) J.Freeman pass short right to S.Broughter for 7 yards TOU-CHOWN DEF: (25) (Shotgun) A Rodgers pass deep left intended for D.Driver INTERCEPTED by T.Jackson at 88 35 T.Jackson for 53 yards, TOU-CHOWN, OFF. (12.99) (Puriformation) J.Kapinos punt is BLO-KED by G. Hayes, Center B. Goode, RECOVERED by TB. Rabrer for 31 yards, TOU-CHOWN, @ Tampa Bay, 11/08/09 yards, TOU-CHOWN, @ Tampa Bay, 11/08/09
Jamaal Williams: TWO-POINT CONVERSION ATTEMPT. 30- J.Williams rushes up the middle. ATTEMPT FAILS. The Replay Official reviewed he short of the pola line ruling, and the play was REVERSED. TWO-POINT CONVERSION ATTEMPT. 30-J.Williams rushes up the middle. ATTEMPT SUCCEEDS. vs. Minnesota, 11/01/20	MADE TWO-POINT CONVERSION	Mitchell Trubisky: TWO-POINT CONVERSION ATTEMPT. 10 M.Trubisky pass to 11-D.Mooney is complete. ATTEMPT SUCCEEDS. vs. Chicago, 11/29/20
Aaron Rodgers: TWO-POINT CONVERSION ATTEMPT. 12- A.Rodgers pass to 83-M.Valdes-Scantling is incomplete. ATTEMPT FAILS. @ Detroit, 10/07/18	FAILED TWO-POINT CONVERSION	Dwayne Haskins Jr.: Two-Point Conversion Attempt 7-D.Haskins rushes left tackle. ATTEMPT FAILS. vs. Washington, 12/08/19
Green Bay 53, Philadelphia 20 vs. Philadelphia, 11/16/14	50 POINTS	New Orleans 51, Green Bay 29 @ New Orleans, 11/24/08
Green Bay 41, Chicago 25 vs. Chicago, 11/29/20	40 POINTS	Washington 42, Green Bay 24 @ Washington, 11/20/16
Green Bay 44, N.Y. Jets 38 @ N.Y. Jets, 12/23/18	OVERTIME WIN	Indianapolis 34, Green Bay 31 @ Indianapolis, 11/22/20
Indianapolis 34, Green Bay 31 @ Indianapolis, 11/22/20	OVERTIME LOSS	Green Bay 44, N.Y. Jets 38 @ N.Y. Jets, 12/23/18
Minnesota 26, Green Bay 26 VS. Minnesota, 11/24/13	OVERTIME TIE	Minnesota 26, Green Bay 26 vs. Minnesota, 11/24/13
0 to, Green Bay 30, Philadelphia 16 vs. Philadelphia, 12/06/20	NO TURNOVERS	0 to, Minnesota 28, Green Bay 22 vs. Minnesota, 11/01/20

DATE	pne	DI AVER	TRANSACTION	0/5	I P	Delontae Scott	Released
1/6	WR	PLAYER Reggie Begelton	TRANSACTION Signed to a reserve/future contract	9/5	LB WR	Delontae Scott Darrius Shepherd	Released Released
1/6	FB	Elijah Wellman	Signed to a reserve/future contract	9/5	G	Simon Stepaniak	Placed on reserve/non-football injury
1/15	CB	DaShaun Amos	Signed to a reserve/future contract	9/5	CB	Will Sunderland	Waived/injured
1/18	S	Raven Greene	Activated from injured reserve;	9/5	RB	Patrick Taylor	Placed on reserve/non-football injury
1/21	TE	Evan Baylis	designated for return Signed	9/5	WR	Malik Turner	Released
1/21	T	Cody Conway	Signed	9/5	RB LB	Dexter Williams Tim Williams	Released Released
1/21	RB	Damarea Crockett	Signed	9/6	DL	Treyvon Hester	Reverted to injured reserve
1/21	CB	Kabion Ento	Signed	9/6	CB	Will Sunderland	Reverted to injured reserve
1/21	TE	James Looney	Signed	9/6	LB	Krys Barnes	Signed to practice squad
1/21	LB WR	Randy Ramsey Darrius Shepherd	Signed Signed	9/6	WR	Reggie Begelton	Signed to practice squad
1/21	WR	Malik Taylor	Signed	9/6	S RB	Henry Black Damarea Crockett	Signed to practice squad Signed to practice squad
1/21	QB	Manny Wilkins	Signed	9/6	LB	Tipa Galeai	Signed to practice squad
1/21	LB	Tim Williams	Signed	9/6	С	Jake Hanson	Signed to practice squad
2/24	K	Mason Crosby	Signed contract extension	9/6	G	Zack Johnson	Signed to practice squad
3/12	TE LB	Jimmy Graham Christian Kirksey	Released Signed	9/6	T/G	Alex Light	Signed to practice squad
3/17	T	Rick Wagner	Signed	9/6	TE DL	John Lovett Willington Previlon	Signed to practice squad Signed to practice squad
3/27	S	Will Redmond	Signed	9/6	LB	Greg Roberts	Signed to practice squad
3/30	RB	Tyler Ervin	Re-signed	9/6	CB	Stanford Samuels	Signed to practice squad
4/2	WR	Devin Funchess	Signed	9/6	DL	Delontae Scott	Signed to practice squad
4/21	LB DL	Jamal Davis	Claimed off waivers from MIA	9/6	WR	Darrius Shepherd	Signed to practice squad
4/27	QB	Gerald Willis Manny Wilkins	Claimed off waivers from MIA Released	9/7	CB	Kabion Ento	Placed on injured reserve
4/29	LB	Krys Barnes	Signed	9/7	LB CB	Kamal Martin Parry Nickerson	Placed on injured reserve Signed
4/29	S	Henry Black	Signed	9/9	WR	Robert Foster	Signed to practice squad
4/29	T	Travis Bruffy	Signed	9/9	LB	De'Jon Harris	Signed to practice squad
4/29	CB	Marc-Antoine Dequoy	Signed	9/9	СВ	Will Sunderland	Released from injured reserve; injury
4/29 4/29	LB S	Tipa Galeai Frankie Griffin	Signed Signed	9/10	DL	Travaron Hestor	Settlement Released from injured receive: injury
4/29	FB	Jordan Jones	Signed	9/10	υL	Treyvon Hester	Released from injured reserve; injury settlement
4/29	QB	Jalen Morton	Signed	9/10	RB	Damarea Crockett	Released from practice squad
4/29	DL	Willington Previlon	Signed	9/10	T/G	Alex Light	Released from practice squad
4/29	CB	Stanford Samuels	Signed	9/10	DL	Daylon Mack	Signed to practice squad
4/29	LB	Delontae Scott	Signed	9/10	RB LB	Dexter Williams Krvs Barnes	Signed to practice squad Signed to active roster
4/29	CB RB	Will Sunderland Patrick Taylor	Signed Agreed to terms	9/12	LB	Tipa Galeai	Elevated from practice squad to active
5/1	G	Zack Johnson	Signed				roster for gameday
5/1	WR	Darrell Stewart	Signed	9/12	TE	John Lovett	Elevated from practice squad to active
5/1	DL	Treyvon Hester	Signed	9/14	LB	Tipa Galeai	roster for gameday Reverted to practice squad
5/26	LB	Jonathan Garvin	Signed	9/14	TE	John Lovett	Reverted to practice squad
6/1	G S	Simon Stepaniak Vernon Scott	Signed Signed	9/16	DL	Daylon Mack	Released from practice squad
6/5	G	Jon Runyan	Signed	9/16	T	Ryan Pope	Signed to practice squad
7/1	QB	Jordan Love	Signed	9/16	DL TE	Billy Winn	Signed to practice squad
7/1	RB	AJ Dillon	Signed	9/19	16	John Lovett	Elevated from practice squad to active roster for gameday
7/9	LB	Kamal Martin	Signed	9/19	DL	Willington Previlon	Elevated from practice squad to active
7/10 7/24	TE	Jake Hanson Josiah Deguara	Signed	9/19	WR	Fauranimaaua Ct. Braum	roster for gameday
7/27	DL	Gerald Willis	Signed Released	9/19	TE	Equanimeous St. Brown John Lovett	Placed on injured reserve Reverted to practice squad
7/28	WR	Devin Funchess	Reserve/Opt-Out	9/21	DL	Willington Previlon	Reverted to practice squad
7/31	FB	Jordan Jones	Released	9/22	LB	Greg Roberts	Released from practice squad
7/31	G	Cole Madison	Released	9/22	G	Lane Taylor	Placed on injured reserve
8/3	QB	Jalen Morton	Released	9/23	TE	Nakia Griffin-Stewart	Signed to practice squad
8/3	FB FB	Elijah Wellman John Lovett	Released Claimed off waivers from KC	9/26	TE WR	John Lovett Darrius Shepherd	Signed to active roster Signed to active roster
8/10	LB	Jamal Davis	Released	9/26	DL	Billy Winn	Elevated from practice squad to active
8/12	S	Frankie Griffin	Released				roster for gameday
8/12	WR	Malik Turner	Signed	9/28	DL	Billy Winn	Reverted to practice squad
8/15	WR	Travis Fulgham	Claimed off waivers from DET	9/30	WR WR	Caleb Scott Juwann Winfree	Signed to practice squad
8/15	DL CB	Kenny Clark Marc-Antoine Dequoy	Signed contract extension Released	10/1	LB	Christian Kirksey	Signed to practice squad Placed on injured reserve
8/15	TE	James Looney	Released	10/3	WR	Allen Lazard	Placed on injured reserve
8/15	WR	Darrell Stewart	Released	10/5	WR	Reggie Begelton	Signed to active roster
8/19	T	Travis Bruffy	Released	10/5	LB	De'Jon Harris	Elevated from practice squad to active
8/19	WR	Travis Fulgham	Released	10/5	DL	Billy Winn	roster for gameday Elevated from practice squad to active
9/5	CB	DaShaun Amos	Released				roster for gameday
9/5	LB TE	Krys Barnes Evan Baylis	Released Released	10/6	LB	De'Jon Harris	Reverted to practice squad
9/5	WR	Reggie Begelton	Released	10/6	DL	Billy Winn	Reverted to practice squad
9/5	S	Henry Black	Released	10/6	WR LB	Reggie Begelton Curtis Bolton	Released Released from reserve/physically unable
9/5	LB	Curtis Bolton	Placed on reserve/physically unable to			Our no Dontoll	to perform
9/5	T	Cody Conway	perform Released	10/6	WR	Caleb Scott	Released from practice squad
9/5	RB	Damarea Crockett	Released	10/8	WR	Reggie Begelton	Signed to practice squad
9/5	LB	Tipa Galeai	Released	10/12		Dominique Dafney Josiah Deguara	Signed to practice squad Placed on injured reserve
9/5	С	Jake Hanson	Released	10/13		Jake Hanson	Placed on injured reserve - practice
9/5	DL	Treyvon Hester	Waived/injured				squad
9/5 9/5	G WR	Zack Johnson Jake Kumerow	Released Released	10/13		Kalija Lipscomb	Signed to practice squad
9/5	T	John Leglue	Released	10/17	WR	Equanimeous St. Brown	Activated from reserve/injured; designated for return
9/5	T/G	Alex Light	Released	10/20	WR	Kalija Lipscomb	Released from practice squad
9/5	FB	John Lovett	Released	10/20	CB	Parry Nickerson	Placed on injured reserve
9/5	DL	Willington Previlon	Released	10/21		Ben Braden	Signed to practice squad
9/5	LB	Greg Roberts	Released	10/24	S	Henry Black	Elevated from practice squad to active roster for gameday
9/5	CB	Stanford Samuels	Released				103tor 101 garriouay

TRANSACTIONS BY DATE

			100		5.1		
10/24		Ben Braden James Burgess	Signed to active roster Signed to active roster; placed on	11/14	S	Henry Black	Elevated from practice squad to active roster for gameday as COVID-19
,			exempt/commissioner permission list			01 1 11 11 11	replacement
10/24	LB	Kamal Martin	Activated from reserve/injured; designated for return	11/14		Christian Kirksey	Activated from reserve/injured; designated for return
10/24	RB	Dexter Williams	Elevated from practice squad to active	11/14		John Lovett	Placed on injured reserve
10/24	DI	Billy Winn	roster for gameday Signed to active roster	11/14	CB	KeiVarae Russell	Elevated from practice squad to active roster for gameday
10/24				11/14	CB	Stanford Samuels	Elevated from practice squad to active
10/26		Henry Black Dexter Williams	Reverted to practice squad	,	0.5	Ctamora Camadio	roster for gameday
10/26		Ben Braden	Reverted to practice squad Released	11/14	WR	Juwann Winfree	Elevated from practice squad to active
10/26		James Burgess	Moved to active roster from				roster for gameday as COVID-19 replacement
		•	exempt/commissioner permission list	11/16	S	Henry Black	Reverted to practice squad
10/28		Ben Braden	Signed to practice squad	11/16	CB	KeiVarae Russell	Reverted to practice squad
10/28			Signed to practice squad	11/16	CB	Stanford Samuels	Reverted to practice squad
10/31	S	Henry Black	Elevated from practice squad to active	11/16	WR	Juwann Winfree	Reverted to practice squad
10/31	WR	Seth Roberts	roster for gameday Signed to practice squad	11/17	WR	Allen Lazard	Activated from reserve/injured;
11/2		Henry Black	Reverted to practice squad	11/21	D	Drew Kaser	designated for return Signed
		AJ Dillon	Placed on reserve/COVID-19 list	11/21		Mike Weber	Elevated from practice squad to active
11/3	LB	Kamal Martin	Placed on reserve/COVID-19 list	11/21	ΠD	INITE AACDEL	roster for gameday
11/3	RB	Jamaal Williams	Placed on reserve/COVID-19 list	11/23	RB	Mike Weber	Reverted to practice squad
11/3	TE	Nakia Griffin-Stewart	Released from practice squad	11/23	Р	Drew Kaser	Released
11/3	TE	Dax Raymond	Signed to practice squad	11/25	DL	Montravius Adams	Placed on injured reserve
11/5	S	Henry Black	Elevated from practice squad to active	11/25	LB	James Burgess	Placed on injured reserve
44/5		Ben Braden	roster for gameday as COVID-19 replacement Elevated from practice squad to active	11/28	LB	De'Jon Harris	Elevated from practice squad to active roster for gameday as COVID-19
11/5	G	Ben Braden	roster for gameday	44/00	DD.	Maller Markers	replacement
11/5	СВ	Stanford Samuels	Elevated from practice squad to active roster for gameday as COVID-19	11/28		Mike Weber	Elevated from practice squad to active roster for gameday as COVID-19 replacement
44/5	RB	Dexter Williams	replacement	11/30		De'Jon Harris	Reverted to practice squad
11/5	КB	Dexter Williams	Elevated from practice squad to active roster for gameday as COVID-19	11/30		Mike Weber	Reverted to practice squad
			replacement	11/30		Anthony Rush	Claimed off waivers from CHI
11/6	S	Henry Black	Reverted to practice squad	12/1		Tavon Austin	Signed to active roster
11/6	G	Ben Braden	Reverted to practice squad	12/1	WR	Darrius Shepherd	Released
11/6	CB	Stanford Samuels	Reverted to practice squad	12/2	LB	Krys Barnes	Activated from reserve/COVID-19 list
11/6	RB	Dexter Williams	Reverted to practice squad	12/5	G	Ben Braden	Elevated from practice squad to active
11/6	LB	Krys Barnes	Placed on reserve/COVID-19 list				roster for gameday as COVID-19 replacement
11/6	QB	Jordan Love	Placed on reserve/COVID-19 list	12/5	TE	Dominique Dafney	Elevated from practice squad to active
11/9	LB	Kamal Martin	Activated from reserve/COVID-19 list	12/0	1.	Sommique Daniey	roster for gameday
11/9	RB	Jamaal Williams	Activated from reserve/COVID-19 list	12/5	С	Corey Linsley	Placed on injured reserve
11/10	QB	Jordan Love	Activated from reserve/COVID-19 list	12/7	G	Ben Braden	Reverted to practice squad
11/11	RB	Mike Weber	Signed to practice squad	12/7	TE	Dominique Dafney	Reverted to practice squad
11/11	RB	Dexter Williams	Placed on injured reserve - practice squad				

TRANSACTIONS BY PLAYER - PAGE 1 OF 2

		ITANOAOTIC			AOL	
1715/20 Signed to reserve/futry 1716/20 Signed to practice squad 910/20 Signed to practice squad 110/20 Signe						
1717/20 Signed to practice squad 1721/20						
19520 Released 95/20 Released 95/20 Released 96/20 Signed to practice squad 91/20 Signed to active roster 107/20 Signed to practice squad 91/20 Signed to active roster 107/20 Signed to practice squad 91/20 Signed to active roster 107/20 Signed to practice squad 11/20 Signed to active roster 12/20 Signed to practice squad 11/20 Signed to active roster 12/20 Signed to practice squad 11/20 Signed to practice squad 10/320 Signed s	1/15/20					
	0/5/00			•	9/10/20	
121/120 Signed					lahuaan 7aak	reserve; injury settlement
4/29/20 Signed to practice squad 19/20 Sign		•				
99/5/20 Signed to practice squad 12/5/20 Signed 1/2/20 Signed 1/						
916/20 Signed to active roster of placed on reserve/COVID-19 list 12/720 Activated from reserve/COVID-19 list 12/720 Calibrated from reserve/CovID-19 11/12/20 Signed 1 Signed						
91/2/20 Signed to active roster 12/5/20 Elevated from practice squad 17/6/20 Signed on reserve/COVID-19 list 12/7/20 Activated from reserve/ 20/11/20 CoVID-19 list 12/7/20 Signed 17/6/20 Signed						
11/6/20 Placed on reserve/COVID-19 itst 12/7/20 Reverted to practice squad 11/23/20 Released 1						
1/21/20 Signed 1/21/20 S			12/5/20			
17/20 Activated from reserve/ CoVID-19 list 24/12/0 Calimed off walvers from MIA 24/12/0 Calimed off walvers	11/6/20					
CoVID-19 list Agings, Evan - TE 1/21/20 Signed Deguara, Jascish - TE 1/21/20 Signed Deguara, Jascish - TE 1/21/20 Signed 1/22/20 Signed 1/2						
	12/2/20					
1/2/120 Signed Signed to reserve/future Contract 1/14/20 Signed to reserve/future Contract 4/29/20 Signed to reserve/future Contract 4/29/20 Signed to practice squad 10/5/20 Signed to practice squad 10/5/20 Signed to practice squad 10/6/20 Signed to practice squad 10/6/20 Signed to practice squad 10/6/20 Signed to practice squad 10/24/20 Signed to practice squad 11/6/20 Released 11/6/20 Reverted to practice squad 11/6/20 Signed 11/6/20 Sig		COVID-19 list				ian - LB
95/20 Released 7/21/20 Signed to reserve/future contract 101/320 Placed on injured reserve 111/4/20 Released 11/4/20 Signed to practice squad to active roster for gameday as COVID-19 replacement 11/16/20 Reverted to practice squad to active roster for gameday as COVID-19 replacement 11/16/20 Released from practice squad to active roster for gameday as COVID-19 replacement 11/16/20 Reverted to practice squad to active roster for gameday as COVID-19 replacement 11/16/20 Reverted to practice squad to active roster for gameday as COVID-19 replacement 11/16/20 Reverted to practice squad to active roster for gameday as COVID-19 replacement 11/16/20 Reverted to practice squad to active roster for gameday as COVID-19 replacement 11/16/20 Released from practice squad to active roster for gameday as COVID-19 replacement 11/16/20 Released from practice squad to active roster for gameday as COVID-19 replacement 11/16/20 Released from practice squad to active roster for gameday as COVID-19 replacement 11/16/20 Released from practice squad to active roster for gameday as COVID-19 replacement 11/16/20 Released from practice squad to active roster for gameday as COVID-19 replacement 11/16/20 Released from practice squad to active roster for gameday as COVID-19 replacement 11/16/20 Released from practice squad to active roster for gameday as COVID-19 replacement 11/16/20 Released from practice squad to active roster for gameday as COVID-19 replacement 11/16/20 Released from practice squad to active roster for gameday as COVID-19 special with the perform 11/16/20 Released from practice squad to active roster for gameday as COVID-19 special with the perform 11/16/20 Released from practice squad to active roster for gameday as COVID-19 special with the perform 11/16/20 Released from practice squad to active roster for gameday as COVID-19 special with the perform 11/16/20 Released from practice squad to active roster for gameday as COVID		TE				Signed
10/13/20 Placed on injured reserve 11/13/20 Place	1/21/20	Signed	Deguara, Josia	ıh - TE	10/3/20	Placed on injured reserve
16/20 Signed to practice squad 9/5/20 Released 9/5/20	9/5/20	Released	7/21/20	Signed	11/14/20	Activated from reserve/
16/20 Signed to practice squad 9/5/20 Released 9/5/20	egelton, Reg	gie - WR	10/13/20	Placed on injured reserve		injured; designated for reti
September Sept			Dequoy, Marc-		Kumerow, Jake	
99/5/20 Released Signed to practice squad 11/5/20 Signed to active roster 11/2/20 Signed to active roster 11/2/20 Signed to active roster 11/2/20 Signed to practice squad 10/24/20 Elevated from practice squad 11/2/20 Reverted to practice squad 11/2/20 Reverted to practice squad 11/2/20 Elevated from practice squad 11/2/20 Signed to active roster for gameday sa COVID-19 replacement 11/2/20 Signed to practice squad 11/2/20 Signe						
96/20 Signed to practice squad 10/5/20 Signed to practice squad 11/2/20 Signed or reserve/COVID-19 (11/17/20 Activated from injured; designat leak, Henry - S 4/29/20 Signed to practice squad 10/24/20 Signed to practice squad to active roster for gameday 11/2/20 Reverted to practice squad 10/24/20 Elevated from practice squad 11/2/20 Signed to active roster for gameday 11/2/20 Signed 11/2/20 Signed 11/2/20 Signed 11/2/20 Signed 9/10/20 Signed to practice squad to active roster for gameday 11/2/20 Signed 11/2/20	9/5/20					
10/6/20 Released 11/2/20 Placed on reserve/COVID-19 list 11/2/20 Released 4/29/20 Signed to practice squad to active roster for gameday as COVID-19 replacement 11/6/20 Reverted to practice squad to active roster for gameday as COVID-19 replacement 11/14/20 Reverted to practice squad to active roster for gameday as COVID-19 replacement 11/16/20 Reverted to practice squad to active roster for gameday as COVID-19 replacement 11/16/20 Reverted to practice squad to active roster for gameday as COVID-19 replacement 11/16/20 Reverted to practice squad to active roster for gameday as COVID-19 replacement 11/16/20 Reverted to practice squad to active roster for gameday as COVID-19 replacement 11/16/20 Reverted to practice squad to active roster for gameday as COVID-19 replacement 11/16/20 Reverted to practice squad to active roster for gameday as COVID-19 replacement 11/16/20 Reverted to practice squad to active roster for gameday as COVID-19 replacement 11/16/20 Reverted to practice squad to active roster for gameday as COVID-19 replacement 11/16/20 Reverted to practice squad to active roster for gameday as COVID-19 replacement 11/16/20 Reverted to practice squad to active roster for gameday as COVID-19 replacement 11/16/20 Reverted to practice squad to active roster for gameday as COVID-19 replacement 11/16/20 Released from reserve/physically unable to perform (radice squad to active roster for gameday as COVID-19 replacement 21/16/20 Released from reserve/physically unable to perform (radice squad to active roster for gameday as COVID-19 replacement 21/16/20 Released from practice squad to active roster for gameday as COVID-19 replacement 21/16/20 Released from practice squad to active roster for gameday as COVID-19 replacement 21/16/20 Released from practice squad to active roster for gameday as COVID-19 replacement 21/16/20 Released from practice squad to active roster for gameday as COVID-19 replacement 21/16/20 Released from practice squad to active roster for gameday as COVID-19 replacement 21/16/20 Released fro						Placed on injured reserve
10/82/02 Signed to practice squad lack, Henry - S 4/29/20 Signed of practice squad 9/5/20 Signed 5/5/20 Feleased 10/24/20 Elevated from practice squad to active roster for gameday as COVID-19 replacement 11/6/20 Reverted to practice squad to active roster for gameday as COVID-19 replacement 11/6/20 Reverted to practice squad to active roster for gameday as COVID-19 replacement 11/6/20 Reverted to practice squad to active roster for gameday as COVID-19 replacement 11/6/20 Reverted to practice squad to active roster for gameday as COVID-19 replacement 11/6/20 Reverted to practice squad to active roster for gameday as COVID-19 replacement 11/6/20 Released from reserve/Optice squad of the cover of the						Activated from reserve/
Isist Leglue, John - T Value V					,,	injured; designated for reti
			11/2/20		Lealue John -	
4/29/20 Signed 1/21/20 Signed 9/76/20 Released 9/77/20 Placed on injured reserve 9/76/20 Signed to practice 9/76/20 Signed to practice 9/76/20 Signed to practice 9/76/20 Signed to practice 9/76/20 Released 9/76/20 Signed to practice 9/76/20 Released 9/76/20 Signed to practice 9/76/20 Released 9/76/20 Released 9/76/20 Released 10/31/20 Elevated from practice squad 11/5/20 Elevated from practice squad 11/5/20 Elevated from practice squad 11/6/20 Reverted to practice squad 11/6/20 Signed to prac			Ento Vahion			
9/7/20 Released 10/24/20 Signed to practice squad to active roster for gameday as COVID-19 replacement 11/16/20 Reverted to practice squad to active roster for gameday as COVID-19 replacement 11/16/20 Reverted to practice squad 10/6/20 Signed to practice squad to active roster for gameday as COVID-19 replacement 11/16/20 Reverted to practice squad 11/16/20 Reverted to practice squad to active roster for gameday as COVID-19 replacement 11/16/20 Reverted to practice squad 11/16/20 Reverted to practice squad to active roster for gameday as COVID-19 replacement 11/16/20 Reverted to practice squad 11/16/20 Released from practice						
10/24/20 Signed to practice squad to active roster for gameday and to active roster for gameday						
10/24/20 Elevated from practice squad to active roster for gameday Reverted to practice squad 10/31/20 Elevated from practice squad to active roster for gameday Reverted to practice squad 11/5/20 Elevated from practice squad 11/5/20 Elevated from practice squad 11/5/20 Elevated from practice squad 11/14/20 Elevated from practice squad to active roster for gameday as COVID-19 replacement 11/14/20 Elevated from practice squad 11/14/20 Elevated from practice squad to active roster for gameday as COVID-19 replacement 11/16/20 Reverted to practice squad to active roster for gameday as COVID-19 replacement 11/16/20 Reverted to practice squad 11/16/20 Reverted to practice squad 10/16/20 Released from reserve/physically unable to perform 10/24/20 Signed to active roster for gameday 10/24/20 Signed to practice squad 11/5/20 Elevated from practice squad 11/3/20 Released 10/24/20 Signed to practice squad 11/3/20 Signed to practice squad 10/24/20 Signed to						
to active roster for gameday 10/36/20 Reverted to practice squad 10/31/20 Elevated from practice squad to active roster for gameday as COVID-19 replacement Reverted to practice squad to active roster for gameday as COVID-19 replacement Reverted to practice squad to active roster for gameday as COVID-19 replacement Reverted to practice squad to active roster for gameday as COVID-19 replacement Reverted to practice squad to active roster for gameday as COVID-19 replacement Reverted to practice squad to active roster for gameday as COVID-19 replacement Reverted to practice squad to active roster for gameday as COVID-19 replacement Reverted to practice squad to active roster for gameday as COVID-19 replacement Plocation, Curtis - LB Syloscally unable to perform physically unable to perform physically unable to perform raden, Ben - G Faleased From practice squad to active roster for gameday as COVID-19 replacement Released From practice squad to active roster for gameday Released From practice squad to active roster for gameday as COVID-19 replacement Released From practice squad to active roster Released From practice squad to active roster for gameday Released From practice squad to active roster for gameday as COVID-19 replacement Released From practice squad to active roster for gameday Released From practice squad to active roster for gameday as COVID-19 replacement Released From practice squad to active roster for gameday as COVID-19 replacement Released From practice squad to active roster for gameday as COVID-19 replacement Released From practice squad to active roster for gameday as COVID-19 replacement Released From practice squad to active roster for gameday as COVID-19 replacement Released From practice squad to active roster for gameday as COVID-19 replacement Released From practice squad to active roster for gameday as COVID-19 replacement Released From practice squad to active roster for gameday as COVID-19 replacement Released From practice squad to active roster for gameday as COVID-19 replacement R						Signed to practice squad
10/26/20 Reverted to practice squad to active roster for gameday as COVID-19 replacement 11/16/20 Reverted to practice squad believated from practice squad 21/16/20 Placed on reserve/physically unable to perform 21/16/20 Released from reserve/physically unable to perform 10/26/20 Signed to practice squad 21/16/20 Signed to practice squad 21/16/20 Released from practice squad 31/16/20 Reverted to practice squad 21/16/20 Reverted to practice squad 31/16/20 Released from reserve/physically unable to perform 21/16/20 Released from reserve/physically unable to perform 21/16/20 Signed to practice squad 31/16/20 Released from practice squad 31/16/20 Released from practice squad 31/16/20 Released 31/16/20 Reverted to practice squad 31/16/20 Reverted to practice squad 31/16/20 Reverted to practice squad 31/16/20 Released 31/16/20 Reverted to practice squad 31/16/20 Released 31/16/20 Reverted to practice squad 31/16/20 Reverte	10/24/20					Released from practice squ
11/2/20 Reverted to practice squad 11/6/20 Reverted to practice squad to active roster for gameday sa COVID-19 replacement as						
to active roster for gameday 11/2/20 Reverted to practice squad 11/5/20 Elevated from practice squad to active roster for gameday as COVID-19 replacement as COVID-19 replacem	10/26/20	Reverted to practice squad	9/9/20	Signed to practice squad	12/5/20	Placed on injured reserve
11/2/20 Reverted to practice squad to active roster for gameday as COVID-19 replacement as Covide roster for gameday as COVID-19 replacement roster for gameday as COVID-19 replacement roster for gameday as COVID-19 replacement roster for gameday roster for gameday as COVID-19 replacement roster for gameday roster for gameday as COVID-19 replacement roster for gameday as COVID-19 replacement roster for gameday roster for gameday as COVID-19 replacement roster for gameday roster for gameday as COVID-19 replacement roster for gameday as COVID-19 replacement roster for gameday as COVID-19 replacement roster for gameday roster for gameday as COVID-19 replacement roster for gameday roster fo	10/31/20	Elevated from practice squad	Fulgham, Travi	is - WR	Lipscomb, Kali	ja - WR
11/2/20 Reverted to practice squad to active roster for gameday as COVID-19 replacement as Covide roster for gameday as COVID-19 replacement roster for gameday as COVID-19 replacement roster for gameday as COVID-19 replacement roster for gameday roster for gameday as COVID-19 replacement roster for gameday roster for gameday as COVID-19 replacement roster for gameday as COVID-19 replacement roster for gameday roster for gameday as COVID-19 replacement roster for gameday roster for gameday as COVID-19 replacement roster for gameday as COVID-19 replacement roster for gameday as COVID-19 replacement roster for gameday roster for gameday as COVID-19 replacement roster for gameday roster fo		to active roster for gameday	8/15/20	Claimed off waivers from DET	10/13/20	Signed to practice squad
11/5/20	11/2/20	Reverted to practice squad	8/19/20	Released	10/20/20	Released from practice squ
to active roster for gameday as COVID-19 replacement 11/6/20 Reverted to practice squad to active roster for gameday as COVID-19 replacement as COVID-	11/5/20	Elevated from practice squad	Funchess, Devi	in - WR	Looney, James	
as COVID-19 replacement 1/1/6/20 Released Love, Jordan - 08						
11/6/20 Reverted to practice squad 4/29/20 Signed 7/11/20 Signed 11/6/20 Activarete for gameday as COVID-19 replacement 9/6/20 Signed to practice squad 11/6/20 Reverted to practice squad 9/6/20 Signed to practice squad 11/6/20 Activated from practice squad 11/6/20 Claimed off waiving 9/6/20 Signed to practice squad 11/6/20 Claimed off waiving 9/6/20 Signed to practice squad 9/12/20 Signed 9/5/20 Signed to practice squad 9/12/20 Signed 9/5/20 Signed						
11/14/20	11/6/20					
11/16/20 Reverted to practice squad 9/5/20 Signed to practice squad Signed to active roster for gameday Signed to practice squad Signed to pra						
as COVID-19 replacement 9/6/20 Signed to practice squad 11/10/20 Activated from practice squad 11/10/20 Activated from Covid-19 list Covid-19	11/14/20					•
Soldon, Curtis - LB Placed on reserve/physically unable to perform 10/6/20 Peleased from reserve/ physically unable to perform 10/6/20 Placed on reserve/physically unable to perform 10/6/20 Placed on reserve/ physically unable to perform 10/6/20 Placed on reserve/ physically unable to perform 10/6/20 Placed on reserve/ physically unable to perform 5/26/20 Signed 9/14/20 Signed to practice squad 11/26/20 Placed on reserve/ physically unable to perform 5/26/20 Signed 9/5/20 Claimed off waive 10/24/20 Signed to practice squad 11/8/20 Released 9/12/20 Released 9/12/20 Released 9/12/20 Released 9/12/20 Reverted to practice squad 11/8/20 Activated from practice squad 11/8/20 Released 9/12/20 Released 9/12/20 Reverted to practice squad 11/8/20 Reverted to practice squad 11/8/20 Released 9/26/20 Signed to practice squad 11/3/20 Released 9/26/20 Signed to practice squad 11/3/20 Released 9/16/20 Signed to practice squad 11/3/20 Released					11/0/20	
COVID-19 list COVID-19 list COVID-19 list COVID-19 list	44 (40 (00				44/40/00	
Placed on reserve/physically unable to perform unable to perform reserve/ physically unable to perform reserve/ performent perform reserve/ performent perform reserve/ performent perform reserve/ performent perform			9/12/20		11/10/20	
unable to perform 10/16/20 Released from reserve/ physically unable to perform 10/21/20 Signed to practice squad 10/21/20 Signed to practice squad 10/21/20 Signed to practice squad 10/21/20 Released 10/21/20 Released 10/21/20 Released 10/21/20 Released 10/26/20 Released 10/28/20 Reverted to practice squad 10/28/20 Reverted to practice squad 11/5/20 Reverted to practice squad 11/3/20 Reverted squad 11/						
10/6/20 Released from reserve/ physically unable to perform raden, Ben - G Graham, Jimmy - TE 3/12/20 Released 9/6/20 Signed to practice squad 10/24/20 Signed to practice squad 10/26/20 Signed to active roster 1/18/20 Activated from injured reserve; designated for return 10/28/20 Signed to practice squad 11/5/20 Released 9/14/20 Reverted to practice squad 11/5/20 Reverted from practice squad 11/5/20 Reverted to practice squad 12/5/20 Reverted to practice squad 13/320 Signed to practice squad 11/3/20 Released 9/26/20 Signed to active roster for gameday as COVID-19 replacement Reverted to practice squad 11/3/20 Released 17/13/20 Released 9/10/20 Signed to practice squad 11/3/20 Released 9/6/20 Signed to practice squad 11/3/20 Released 7/10/20 Signed to practice squad 11/3/20 Released 9/9/20 Signed to practice squad 11/3/20 Released 10/13/20 Release	9/5/20	Placed on reserve/physically			Lovett, John - 1	
raden, Ben - G Signed to practice squad 10/21/20 Graham, Jimmy - TE 9/6/20 Signed to practice squad from practice squad 10/26/20 Signed to practice squad squad 11/18/20 Released squad reserve, designated for return reserve; designated for return r						Claimed off waivers from I
raden, Ben - G 10/21/20 Signed to practice squad 10/24/20 Signed to active roster for pared to active roster for gameday 11/5/20 Elevated from practice squad to active roster for gameday 11/5/20 Elevated from practice squad to active roster for gameday 11/3/20 Released 9/26/20 Signed to practice squad to active roster for gameday 11/3/20 Reverted to practice squad to active roster for gameday 11/3/20 Released 9/26/20 Signed 9/21/20 Reverted to practice squad to active roster for gameday 11/3/20 Released 9/26/20 Signed 9/26/20 Signed to active roster for gameday 11/3/20 Released 11/14/20 Placed on injured roster for gameday as COVID-19 replacement as COVID-19 replacement 12/7/20 Reverted to practice squad to active roster for gameday 11/3/20 Released from practice squad as COVID-19 replacement 12/7/20 Reverted to practice squad 11/3/20 Released from practice squad 11/3/20 Released from practice squad 11/3/20 Released from practice squad 11/3/20 Released 10/13/20 Release	10/6/20	Released from reserve/	5/26/20	Signed	9/5/20	Released
raden, Ben - G 10/21/20 Signed to practice squad 10/24/20 Signed to practice squad 10/24/20 Signed to practice squad 10/26/20 Released 10/26/20 Released 11/5/20 Elevated from practice squad to active roster for gameday 11/5/20 Elevated from practice squad to active roster for gameday 11/5/20 Elevated from practice squad to active roster for gameday 11/5/20 Elevated from practice squad to active roster for gameday 11/5/20 Elevated from practice squad to active roster for gameday 11/3/20 Reverted to practice squad to active roster for gameday as COVID-19 replacement as COVID-19 replacement 12/7/20 Reverted to practice squad 11/3/20 Reverted to practice squad to active roster for gameday as COVID-19 replacement 12/7/20 Reverted to practice squad 11/3/20 Released from practice squad 12/7/20 Signed 9/23/20 Signed 12/7/20 Reverted to practice squad 12/7/20 Released from practice squad 12/7/20 Released from practice squad 12/7/20 Signed 9/6/20 Signed to practice squad 12/7/20 Released 12/7/20 Relea		physically unable to perform	Graham, Jimm	y - TE	9/6/20	Signed to practice squad
10/21/20 Signed to practice squad 10/26/20 Signed to active roster for more squad 10/26/20 Signed to practice squad 11/36/20 Activated from injured reserve; designated for return 9/19/20 Elevated from practice squad 11/36/20 Reverted to practice squad 11/36/20 Reverted to practice squad 12/35/20 Elevated from practice squad 12/35/20 Signed to practice squad 12/35/20 Signed to practice squad 13/320 Signed to practice squad 12/35/20 Signed to practice squad 13/320 Signed to practice squad 11/320 Released	raden, Ben -		3/12/20	Released	9/12/20	Elevated from practice squ
10/24/20 Signed to active roster 1/18/20 Activated from injured reserve; designated for return reserve levelaged from practice squad reserve; designated for return reserve; designated for return reserve specifically designated for metallity and reserve specifically designated for return re				- S		to active roster for gameda
10/26/20 Released reserve; designated for return 9/19/20 Elevated from processor of active roster for pameday 11/5/20 Reverted to practice squad to active roster for gameday 12/5/20 Reverted to practice squad to active roster for gameday as COVID-19 replacement as COVID-19 replacement 4/29/20 Signed 29/23/20 Signed 5/26/20 Signed to active roster for gameday as COVID-19 replacement 4/29/20 Signed to active roster for gameday as COVID-19 replacement 4/29/20 Signed to active roster for gameday as COVID-19 replacement 4/29/20 Signed to practice squad as COVID-19 replacement 4/29/20 Signed so active roster for gameday as COVID-19 replacement 4/29/20 Signed so active roster for gameday as COVID-19 replacement 4/29/20 Signed so active roster for gameday 1/3/20 Released from practice squad 9/6/20 Signed to practice squad 9/6/20 Signed to practice squad 9/6/20 Signed to practice squad 1/3/20 Released 7/3/1/20 Released 7/3/1/20 Released 7/3/1/20 Released 7/3/1/20 Released 9/6/20 Signed to practice squad 1/3/20 Released 1/3/1/20 Rel					9/14/20	Reverted to practice squad
10/28/20 Signed to practice squad 4/29/20 Signed 9/21/20 Reverted from practice squad 4/29/20 Signed 9/21/20 Signed 9/26/20 Signed 9/26/20 Signed 9/26/20 Signed 9/26/20 Signed 9/26/20 Signed 9/26/20 Signed 5/20 Signed 5/						Elevated from practice squ
11/5/20			Griffin, Frankie			to active roster for gameda
to active roster for gameday 11/6/20 Reverted to practice squad 12/5/20 Elevated from practice squad 12/5/20 Elevated from practice squad 12/5/20 Reverted to practice squad 12/5/20 Elevated from practice squad 12/5/20 Reverted to practice squad 13/23/20 Signed to practice squad 13/23/20 Released from practice squad 13/23/20 Released from practice squad 13/20/20 Released from practice squad 13/20/20 Released 13/20/20 Releas					9/21/20	Reverted to practice square
11/6/20 Reverted to practice squad 12/5/20 Elevated from practice squad 12/5/20 Elevated from practice squad 13/5/20 Signed to practice squad 11/3/20 Released from practice squad 11/3/20 Released 11/13/20	, 0, 20					Signed to active roster
12/5/20 Elevated from practice squad to active roster for gameday as COVID-19 replacement 1/3/20 Released from practice squad as COVID-19 replacement 1/3/20 Released from practice squad 1/3/20 Released from practice squad 1/3/20 Released from practice squad 1/3/20 Released 1/3/20 Relea	11/6/20					Placed on injured reserve
to active roster for gameday 11/3/20 Released from practice squad 25/10/20 Signed to practice squad 35 C0VID-19 replacement 21/27/20 Reverted to practice squad 35 C0VID-19 replacement 21/27/20 Signed 84 Parkson, Jake C 7/10/20 Signed Matison, Cole - G 7/31/20 Released 7/31/20 Signed on injured reserve 35 Released 7/31/20 Signed 8/10/20 Signed on injured reserve 37/91/20 Signed 9/31/20 Placed on injured reserve 37/91/20 Signed 9/31/20 Placed on injured reserve 37/91/20 Placed on injured 19/31/20 Reverted 19/31/20 Placed 11/31/20 Placed 10 Placed 10 Placed 10 Placed 10 Placed 10 Placed 10 Placed 11/31/20 Placed 10 Plac						
as COVID-19 replacement and previous processed from previous process. The commissioner permission list and previous process. The commissioner permission list and previous process. The continuous process pro	12/3/20					
12/7/20						
ruffy, Travis - T 9/5/20 Released 7/31/20 Released 4/29/20 Signed of A/29/20 Signed of Signed to Practice squad Martin, Kamal - LB Signed of Signed of Dractice squad Martin, Kamal - LB Signed of Signed of Dractice squad 9/7/20 Signed of Dractice squad 9/7/20 Placed on injured cestive of Signed of Dractice squad 10/24/20 Activated from practice squad 10/24/20 Activated from practice squad 11/3/20 Placed on reserring signer permission list 10/5/20 Elevated from practice squad 11/3/20 Placed on reserring squad 11/3/20 Activated from practice squad 11/3/20 Activated from practice squad 11/3/20 Placed on reserring squad 11/3/20 </td <td>10/7/00</td> <td></td> <td></td> <td></td> <td></td> <td></td>	10/7/00					
4/29/20 Signed 9/6/20 Signed practice squad Martin, Kamal - LB 8/19/20 Signed 10/13/20 Placed on injured reserve practice squad 10/24/20 Signed to active roster; placed on exempt/ placed on exempt/ 10/5/20 Elevated from practice squad 11/3/20 Placed on injured practice squad 10/24/20 Activated from practice squad 11/3/20 Placed on exempt/ 10/5/20 Elevated from practice squad 11/3/20 Placed on exempt/ 10/5/20 Reverted to practice squad 11/3/20 Placed on exempt/ 10/5/20 Reverted to practice squad 11/3/20 Placed from practice squad 11/3/20 Placed on exempt/ 11/28/20 Elevated from practice squad 11/3/20 Placed on exempt/ 11/28/20 Elevated from practice squad 11/3/20 Clivated from practice squad 11/3/20 Placed on exempt/ 11/28/20 Elevated from practice squad 11/3/20 Clivated from pr					,	
8/19/20 Released 10/13/20 Placed on injured reserve - 7/9/20 Signed practice squad 97/70 Placed on injured reserve - 97/70 Placed on injured reserve - 97/70 Placed on injured practice squad 97/70 Placed on injured reserve - 97/70 Placed on injured practice squad 97/70 Placed on injured reserve - 97/70 Placed on injured reserve - 7/9/20 Signed to practice squad 10/24/20 Activated from practice squad 11/3/20 Placed on reserve to active roster for gameday 11/9/20 Reverted to practice squad 11/9/20 Placed on reserve 10/6/20 Reverted to practice squad 11/9/20 Activated from practice squad 11/9/20 Placed on injured reserve - 7/9/20 Signed to practice squad 11/9/20 Placed on reserve isst to active roster for gameday Morton, Jalen - QB						
urgess, James - LB practice squad 9,7/20 Placed on injured 10/24/20 Signed to active roster; Placed on exempt/ 9/9/20 Signed to practice squad 10/24/20 Activated from practice squad 11/3/20 Placed on exempt/ 10/5/20 Elevated from practice squad 11/3/20 Placed on reser to active roster for gameday 11/3/20 Placed on reser 10/6/20 Reverted to practice squad 11/3/20 (Activated from permission list 10/5/20 Elevated from practice squad 11/3/20 Placed on reser to active roster for gameday 11/9/20 (CVID-19 list to active roster for gameday Morton, Jalen - USP)						
10/24/20 Signed to active roster; placed on exempt/ placed on exempt/ solution placed on exempt/ placed on exempt/ 10/5/20 Elevated from practice squad 11/3/20 Placed on reset to active roster from exempt/commissioner permission list 10/6/20 Reverted to practice squad 11/3/20 Placed on reset from exempt/commissioner permission list 10/6/20 Reverted to practice squad 11/9/20 Activated from practice squad list to active roster for gameday Reverted to practice squad 11/9/20 Celvated from practice squad 11/9/20 Celvated from practice squad CoVID-19 list 11/25/20 Placed on injured reserve to active roster for gameday Morton, Jalen - QB			10/13/20			
placed on exempt/ 9/9/20 Signed to practice squad injured; designat commissioner permission list 10/5/20 Elevated from practice squad 11/3/20 Placed on reset to active roster for gameday permission list 11/28/20 Reverted to practice squad 11/9/20 Activated from practice squad 11/9/20 Activated from practice squad 11/9/20 Activated from practice squad 11/9/20 Placed on injured reserve to active roster for gameday COVID-19 list to active roster for gameday Morton, Jalen - QB	urgess, Jame	s - LB		practice squad	9/7/20	Placed on injured reserve
placed on exempt/ 9/9/20 Signed to practice squad injured; designat commissioner permission list 10/5/20 Elevated from practice squad 11/3/20 Placed on reset to active roster for gameday permission list 11/28/20 Placed on injured; designate to practice squad 11/3/20 Placed on reset to active roster for gameday permission list 11/28/20 Elevated from practice squad 11/9/20 Activated from practice squad COVID-19 list to active roster for gameday Morton, Jalen - QB	10/24/20	Signed to active roster;	Harris, De'Jon	- LB	10/24/20	Activated from reserve/
commissioner permission list 10/5/20 Elevated from practice squad 11/3/20 Placed on reset is active roster for gameday list to active roster for gameday permission list 11/28/20 Placed on injured reserve to active roster for gameday 11/9/20 Activated from practice squad 11/9/20 COVID-19 list to active roster for gameday Morton, Jalen - QB						injured; designated for reti
10/26/20 Moved to active roster to active roster for gameday list from exempt/commissioner permission list 11/28/20 Reverted to practice squad 11/9/20 Activated from practice squad COVID-19 list 11/25/20 Placed on injured reserve to active roster for gameday Morton, Jalen - QB					11/3/20	Placed on reserve/COVID
from exempt/commissioner permission list 11/28/20 Reverted to practice squad 11/9/20 Activated from permission list 11/28/20 Elevated from practice squad COVID-19 list to active roster for gameday Morton, Jalen - QB	10/26/20		. 3, 3, 20		/ 0/ 20	
permission list 11/28/20 Elevated from practice squad COVID-19 list 11/25/20 Placed on injured reserve to active roster for gameday Morton, Jalen - QB	.0/20/20		10/6/20		11/0/20	Activated from reserve/
11/25/20 Placed on injured reserve to active roster for gameday Morton, Jalen - QB					11/3/20	
	11/05/00		11/20/20		Morton Isla-	
Jark Kenny - III go (*11/11)_10 ranjacament ///20/20 Cianad						
				as COVID-19 replacement	4/29/20	Signed
8/15/20 Signed contract extension 11/30/20 Reverted to practice squad 8/3/20 Released	Clark, Kenny -		4 4 5			

TRANSACTIONS BY PLAYER - PAGE 2 OF 2

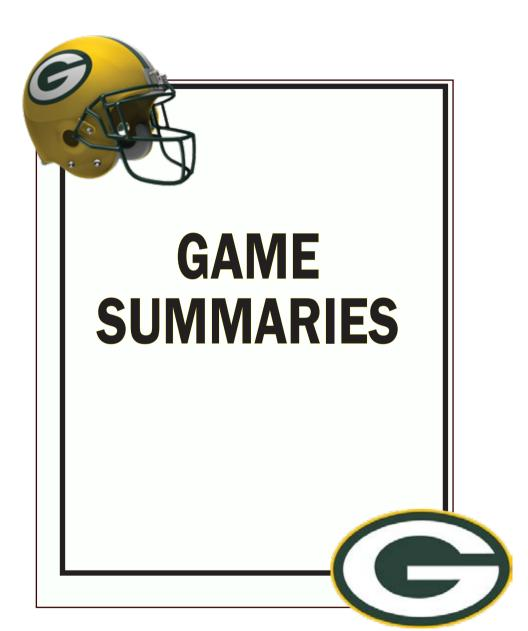
	INANOAOTIC			IAGE	2012
Nickerson, Pa	rry - CB	Scott, Vernon	- S	Wilkins, Manr	ıy - QB
9/7/20	Signed	6/1/20	Signed	1/21/20	Signed
10/20/20	Placed on injured reserve	Shepherd, Dai	rrius - WR	4/27/20	Released
Pope, Ryan -	T	1/21/20	Signed	Williams, Dex	ter - RB
9/16/20	Signed to practice squad	9/5/20	Released	9/5/20	Released
Previlon, Will	ington - DL	9/6/20	Signed to practice squad	9/10/20	Signed to practice squad
4/29/20	Signed	9/26/20	Signed to active roster	10/24/20	Elevated from practice squad
9/5/20	Released	12/1/20	Released		to active roster for gameday
9/6/20	Signed to practice squad	St. Brown, Equ	uanimeous - WR	10/26/20	Reverted to practice squad
9/19/20	Elevated from practice squad	9/19/20	Placed on injured reserve	11/5/20	Elevated from practice squad
	to active roster for gameday	10/17/20	Activated from reserve/		to active roster for gameday
9/21/20	Reverted to practice squad		injured; designated for return		as COVID-19 replacement
Ramsey, Rand	dy - LB	Stepaniak, Sir	non - G	11/6/20	Reverted to practice squad
1/21/20	Signed	6/1/20	Signed	11/11/20	Placed on injured reserve
Raymond, Da	x - TE	9/5/20	Placed on reserve/non-		practice squad
11/3/20	Signed to practice squad		football injury	Williams, Jan	naal - RB
Redmond, Wi	II - S	Stewart, Darre	eII - WR	11/3/20	Placed on reserve/COVID-19
3/27/20	Signed	5/1/20	Signed		list
Roberts, Greg	- LB	8/15/20	Released	11/9/20	Activated from reserve/
9/5/20	Released	Sunderland, V	/iII - CB		COVID-19 list
9/6/20	Signed to practice squad	4/29/20	Signed	Williams, Tim	ı - LB
9/22/20	Released from practice squad	9/5/20	Waived/injured	1/21/20	Signed
Roberts, Seth	- WR	9/6/20	Reverted to injured reserve	9/5/20	Released
10/31/20	Signed to practice squad	9/9/20	Released from injured	Willis, Gerald	- DL
Runyan, Jon -	G		reserve; injury settlement	4/21/20	Claimed off waivers from MIA
6/5/20	Signed	Taylor, Lane -	G	7/27/20	Released
Rush, Anthony	y - DL	9/22/20	Placed on injured reserve	Winfree, Juwa	ann - WR
11/30/20	Claimed off waivers from CHI	Taylor, Malik	- WR	10/1/20	Signed to practice squad
Russell, KeiVa	arae - WR	1/21/20	Signed	11/14/20	Elevated from practice squad
10/28/20	Signed to practice squad	Taylor, Patrick	c - RB		to active roster for gameda
11/14/20	Elevated from practice squad	4/29/20	Agreed to terms		as COVID-19 replacement
	to active roster for gameday	9/5/20	Placed on reserve/non-	11/16/20	Reverted to practice squad
11/16/20	Reverted to practice squad		football injury	Winn, Billy - [DL
Samuels, Star	nford - CB	Turner, Malik	- WR	9/16/20	Signed to practice squad
4/29/20	Signed	8/12/20	Signed	9/26/20	Elevated from practice squad
9/5/20	Released	9/5/20	Released		to active roster for gameday
9/6/20	Signed to practice squad	Wagner, Rick	- T	9/28/20	Reverted to practice squad
11/5/20	Elevated from practice squad	3/17/20	Signed	10/5/20	Elevated from practice squad
	to active roster for gameday	Weber, Mike -			to active roster for gameday
	as COVID-19 replacement	11/11/20	Signed to practice squad	10/6/20	Reverted to practice squad
11/6/20	Reverted to practice squad	11/21/20	Elevated from practice squad	10/24/20	Signed to active roster
11/14/20	Elevated from practice squad		to active roster for gameday		
	to active roster for gameday	11/23/20	Reverted to practice squad		
11/16/20	Reverted to practice squad	11/28/20	Elevated from practice squad		
Scott, Caleb -	WR		to active roster for gameda	ıy	
9/30/20	Signed to practice squad		as COVID-19 replacement		
10/6/20	Released from practice squad	11/30/20	Reverted to practice squad		
Scott, Delonta	ie - DL	Wellman, Elija	ah - FB		
4/29/20	Signed	1/6/20	Signed to reserve/future		
0/5/00	Dalassad				

contract

8/3/2020 Released

9/5/20 Released

9/6/20 Signed to practice squad



GAME SUMMARIES



WEEK 1

Green Bay Packers 43, Minnesota Vikings 34 0 👄 U.S. Bank Stadium 🕞 Sep 13, 2020



D. Savage

LG INT RTG 1 118.6 2 37 1 118.6 12

0

Green Bay Packers 14 43 34 Minnesota Vikings 24

IVII	nne	esota vik	iings ətar	τei	rs	
OFFEN:	SE		DEFENSE			
WR	81	B. Johnson	LE	95	I. Odenigbo	
LT	71	R. Reiff	NT	93	S. Stephen	
LG	78	D. Dozier	DT	94	J. Johnson	
C	56	G. Bradbury	DE	90	J. Holmes	
RG	65	P. Elflein	SLB	55	A. Barr	
RT	75	B. O'Neill	MLB	54	E. Kendricks	
TE	82	K. Rudolph	WLB	50	E. Wilson	
WR	19	A. Thielen	CB	27	C. Dantzler	
QB	8	K. Cousins	CB	21	M. Hughes	
RB	33	D. Cook	S	22	H. Smith	
FB	30	C. Ham	FS	41	A. Harris	

Gr	een	Bay Pac	kers Sta	ırte	rs	
OFFEN	SE		DEFENS	SE		
WR	17	D. Adams	DE	94	D. Lowry	
TE	89	M. Lewis	NT	97	K. Clark	
LT	69	D. Bakhtiari	DE	96	K. Keke	
LG	62	L. Patrick	OLB	91	P. Smith	
C	63	C. Linsley	ILB	58	C. Kirksey	
RG	65	L. Taylor	ILB	51	K. Barnes	
RT	74	E. Jenkins	OLB	55	Z. Smith	
TE	81	J. Deguara	CB	23	J. Alexander	
WR	13	A. Lazard	CB	20	K. King	

A. Jones

Minnesota Vikings

ich (52), Umpire: Tony Michalek (115), Down Judge: Mike Carr (63), Line Judge: Jeff Seeman (45), Field Judge: David Meslow (118), Side Judge: Don Willard (58), Back Judge: Perry

Scoring Drives

TEAM	QTR	TIME	SCORING PLAY	GB	MIN
Packers	1	07:27	M.Crosby 31 yd. Field Goal (13-63, 7:33)	3	0
Vikings	1	03:24	D.Cook 1 yd. run (D.Bailey kick) (8-75, 4:03)	3	7
Packers	2	11:39	K.Cousins sacked in end zone by J.Alexander for a Safety	5	7
Packers	2	08:08	M.Crosby 43 yd. Field Goal (8-31, 3:31)	8	7
Packers	2	00:39	D.Adams 24 yd. pass from A.Rodgers (M.Crosby kick) (11-60, 5:25)	15	7
Packers	2	00:14	M.Valdes-Scantling 45 yd. pass from A.Rodgers (M.Crosby kick) (2-45, 0:11)	22	7
Vikings	2	00:00	D.Bailey 35 yd. Field Goal (3-58, 0:14)	22	10
Packers	3	00:09	D.Adams 1 yd. pass from A.Rodgers (M.Crosby kick) (8-61, 4:11)	29	10
Vikings	4	13:53	A.Thielen 37 yd. pass from K.Cousins (D.Cook run) (4-77, 1:16)	29	18
Packers	4	10:02	A.Lazard 4 yd. pass from A.Rodgers (M.Crosby kick) (7-75, 3:51)	36	18
Vikings	4	07:55	D.Cook 3 yd. run (D.Cook run) (7-65, 2:07)	36	26
Packers	4	03:19	A.Jones 5 yd. run (M.Crosby kick) (8-75, 4:36)	43	26
Vikings	4	01:21	A.Thielen 19 yd. pass from K.Cousins (K.Cousins-A.Thielen pass) (9-75, 1:58)	43	34

Green Bay Packers

PASSING	ATT (P YDS	S SK/YD	TD	LG	INT	RTG	PASSING	ATT	CP	YDS	SK/YD	TD
Aaron Rodgers	44	32 364	1 0/0	4	45	0	127.5	Kirk Cousins	25	19	259	2/11	2
TOTAL	44	32 364	1 0/0	4	45	0	127.5	TOTAL	25	19	259	2/11	2
RUSHING	AT	T '	YDS	AVG		LG	TD	RUSHING	I	ATT	YI	OS	AVG
Aaron Jones	1	6	66	4.1		15	1	Dalvin Cook		12		50	4.2
Tyler Ervin		3	38	12.7		21	0	Alexander Mattison		6		50	8.3
Jamaal Williams		7	21	3.0		5	0	Kirk Cousins		4		34	8.5
Allen Lazard		1	19	19.0		19	0	TOTAL		22	1	34	6.1
AJ Dillon		2	14	7.0		8	0						
Aaron Rodgers		1	2	2.0		2	0						
Tim Boyle		2	-2	-1.0		-1	0						
TOTAL	3	2	158	4.9		21	1						
RECEIVING	NO	Y	DS	AVG		LG	TD	RECEIVING	- 1	00	YD	S	AVG
Davante Adams	14	1	56	11.1		40	2	Adam Thielen		6	11	0	18.3
Marquez Valdes-Scantling	4	ļ	96	24.0		45t	1	Alexander Mattison		4	3	0	7.5
Allen Lazard	4	ļ	63	15.8		38	1	Bisi Johnson		3	5	6	18.7
Jamaal Williams	4	ŀ	21	5.3		15	0	Kyle Rudolph		2	2	8	14.0
Aaron Jones	4	ļ	10	2.5		6	0	Justin Jefferson		2	2	6	13.0
Josiah Deguara			12	12.0		12	0	Irv Smith Jr.		1	- 1	1	11.0
Tyler Ervin			6	6.0		6	0	Dalvin Cook		1	-	2	-2.0
TOTAL	3	? 3	64	11.4		45T	4	TOTAL		19	25	9 '	13.6

FIELD GOALS	FGM/FGA	PERCENT	RESULTS
Mason Crosby	2-2	100.0	(31, 43)
TOTAL	2-2	100.0	

SOLO AST

SCK YDS INT

0.0 0.0 0

0.0 0.0 0

nη nη n

MINNEAPOLIS (AP) — Aaron Rodgers took full advantage of the young cornerbacks and the empty building in Minnesota, passing for 364 yards and four touchdowns to lead the Packers past the Vikings, 43-34. Davante Adams thrived all over the field with a franchise-record-tying 14 catches for 156 yards and two touchdowns. Marquez Valdes-Scantling and Allen Lazard each reached the end zone, too, as Green Bay had its way with a new-look Minnesota defense. Aaron Jones rushed for 66 yards and a touchdown for the Packers, who posted their highest score against the Vikings since a 44-31 victory at the Metrodome on Oct. 27, 2013. This was the most points Minnesota has allowed since coach Mike Zimmer was hired in 2014. Dalvin Cook rushed 12 times for 50 yards, two touchdowns and two two-point conversions. Adam Thielen caught six passes for 110 yards, two scores and another two-pointer, but Cousins underthrew him in the final minute of the first half, when Jaire Alexander, who also recorded a safety on an untouched cornerback blitz in the second quarter, made a bobbling interception.

TOTAL	1-1	00.0
Team Statistics	Packers	Vikings
First Downs	31	25
3rd Down Eff. (Made/Att/Pct)	6/11/55%	3/6/50%
4th Down Eff. (Made/Att/Pct)	1/2/50%	0/1/0%
Total Net Yards	522	382
Total Plays	76	49
Yards Per Play	6.9	7.8
Rushes/Net Yards	32/158	22/134

TOT

FGM/FGA

SOLO AST

0.0 0.0 0

0.0 0.0 n

RESULTS

n 0.0 nη n

PERCENT

100.0

Net Passing 248 Pass Attempts/Completions 44/32 25/19 Had Intercepted Sacked/Yards Lost 0/0 2/11 Punts/Average 1/40.0 2/40.0 Penalties/Yards 6/63 5/20 Fumbles/Lost 0/0 1/0 41:16 Possession Time 18:44

TOP DEFENSE

Krys Barnes

Darnell Savage

Christian Kirksey

TOP DEFENSE

Eric Kendricks

Anthony Harris

FIELD GOALS

Holton Hill

Dan Bailey

GAME SUMMARIES



WEEK 2 Detroit Lions 21, Green Bay Packers 42 0 🕞 Lambeau Field 🕞 Sep 20, 2020



21 42

Detroit Lions Green Bay Packers

W. Harris

ATT CP YDS SK/YD TD LG INT RTG

TOT SOLO AST SCK YDS

Detroit Lions Starters WR M Hall DT 71 D Shelton T. Decker O. Aboushi D. Hand J. Collins Sr. LT LG 68 93 58 76 LB F. Ragnow J. Jackson J. Davis C. Jones T. Crosby TE 88 T. Hockens CB 24 A. Oruwarive **Green Bay Packers Starte**

14

_			-		•
OFFEN	SE		DEFENSE		
WR	17	D. Adams	DE	94	D. Lowry
TE	89	M. Lewis	NT	95	T. Lancaster
LT	69	D. Bakhtiari	DE	96	K. Keke
LG	74	E. Jenkins	OLB	91	P. Smith
C	63	C. Linsley	ILB	58	C. Kirksey
RG	62	L. Patrick	OLB	55	Z. Smith
RT	71	R. Wagner	CB	23	J. Alexander
TE	85	R. Tonyan	CB	20	K. King
WR	13	A. Lazard	CB	39	C. Sullivan
QB	12	A. Rodgers	S	31	A. Amos
RB	33	A. Jones	S	26	D. Savage

re: Fred Bryan (11), Down Judge: Mark Hittner (28), Line Judge: Tom Stephan (68), Field Judge: Joe Blubaugh (57), Side Judge: Michael Banks (72), Back Judge: Scott

Scoring Drives

K. Johnson

00011	9	463			
TEAM	QTR	TIME	SCORING PLAY	DET	GB
Lions	1	10:33	K.Johnson 1 yd. run (M.Prater kick) (8-75, 4:27)	7	0
Packers	1	05:42	M.Crosby 43 yd. Field Goal (12-50, 4:51)	7	3
Lions	1	00:04	M.Jones 4 yd. pass from M.Stafford (M.Prater kick) (13-75, 5:38)	14	3
Packers	2	10:09	A.Jones 7 yd. pass from A.Rodgers (M.Crosby kick) (9-75, 4:55)	14	10
Packers	2	00:14	R.Tonyan 11 yd. pass from A.Rodgers (M.Crosby kick) (4-62, 0:46)	14	17
Packers	3	14:48	A.Jones 75 yd. run (M.Crosby kick) (1-75, 0:12)	14	24
Packers	3	08:32	C.Sullivan 7 yd. interception return (M.Crosby kick)	14	31
Packers	3	01:32	M.Crosby 35 yd. Field Goal (12-69, 6:01)	14	34
Lions	4	13:00	M.Hall 24 yd. pass from M.Stafford (M.Prater kick) (8-75, 3:32)	21	34
Packers	4	07:59	A.Jones 14 yd. run (J.Williams run) (7-74, 5:01)	21	42

Detroit Lions

Matthew Stafford	33	20	244	4/26	2	36	- 1	91.0
TOTAL	33	20	244	4/26	2	36	- 1	91.0
RUSHING	A	TT	YDS	6 1	AVG		LG	TD
Adrian Peterson		7	41		5.9		25	0
Kerryon Johnson		8	32	2	4.0		8	- 1
D'Andre Swift		5	12	2	2.4		5	0
Matthew Stafford		1	4	ļ	4.0		4	0
TOTAL		21	89)	4.2		25	- 1
RECEIVING	N	10	YDS	A	WG		LG	TD
D'Andre Swift		5	60	1	2.0		17	0
T.J. Hockenson		4	62	1	5.5		29	0
Marvin Jones Jr.		4	23		5.8		8	- 1
Quintez Cephus		3	54	1	8.0		36	0
Danny Amendola		2	21	1	0.5		13	0
Marvin Hall		1	24	2	4.0	2	24t	- 1
Jamal Agnew		1	0		0.0		0	0
TOTAL	2	20	244	- 1	2.2		36	2

Jeff Okudah	7	7	0	0.0	0.0	0
Jahlani Tavai	6	3	3	0.0	0.0	0
Danny Shelton	5	2	3	0.0	0.0	0
FIELD GOALS	FGM/I	GA	PER(CENT	RESU	ILTS
Matt Prater		0-1		0.0	57	7WR
TOTAL		0-1		0.0		

GREEN BAY, Wis. (AP) -- Aaron Jones rushed for a career-high 168 yards and scored three touchdowns, including a 75-yard breakaway, as the Green Bay Packers rallied from an early 11-point deficit to beat the Detroit Lions, Bay Prackers railled from an early 11-point delicit to be dar the Detroit Lions, 42-21, on Stunday, Jones also had a team-high 68 yards receiving on four catches as the Packers (2-0) won their home opener for an eighth consecutive year and improved to 8-0 against NFC North foes during coach Matt LaFleur's tenure. Jones had a 14-yard touchdown run to go along with his 75-yarder. Rodgers was 18 of 30 for 240 yards with touchdown passes to Jones and Robert Tonyan. After winning, 43-34, at Minnesota last week, the Packers are the eighth team in the Super Bowl era to score at least 40 points in each of their first two games. The last two teams to accomplish that feat -- New Orleans in 2009 and Denver on 2013 -- went on to reach the Super Bowl. Green Bay took the lead for good, 17-14, on Rodgers' 11-yard pass to Tonyan with 14 seconds left in the second quarter. Jones then raced through a hole on the right side and scored on the Packers' first play from scrimmage in the second half. Jones' 75-yard burst was the longest touchdown run by a Packer since Ahman Green had a 90-yarder against Dallas in 2004. The Packers extended the lead to 31-14 later in the third quarter when Rashan Gary pressured Matthew Stafford into throwing an interception that Chandon Sullivan returned for a 7-yard touchdown. Green Bay Packers

Olecii Day Faci	(CI 3							
PASSING	ATT	CP	YDS	SK/YD	TD	LG	INT	RTG
Aaron Rodgers	30	18	240	1/11	2	41	0	107.6
TOTAL	30	18	240	1/11	2	41	0	107.6
RUSHING	- 1	TTA	YE	S	AVG		LG	TD
Aaron Jones		18	10	68	9.3		75t	2
Jamaal Williams		8	-	63	7.9		18	0
AJ Dillon		5		17	3.4		12	0
Aaron Rodgers		2		12	6.0		8	0
Tim Boyle		2		-1	-0.5		0	0
TOTAL		35	2	59	7.4		75T	2
RECEIVING	1	NO	YD	S	AVG		LG	TD
Aaron Jones		4	6	88	17.0		30	- 1
Marquez Valdes-Scantling		3	6	64	21.3		41	0
Allen Lazard		3	4	15	15.0		25	0
Davante Adams		3	3	36	12.0		17	0
Robert Tonyan		2	2	25	12.5		14	- 1
Marcedes Lewis		1		4	4.0		4	0
Tyler Ervin		1		4	4.0		4	0
Aaron Rodgers		1		-6	-6.0		-6	0
TOTAL		18	24	10	13.3		41	2
TOP DEFENSE	T0	T	SOLO	AST	SI	CK	YDS	INT
Christian Kirksey	1	2	10	2	0	0.0	0.0	0
Darnell Savage		4	2	2		0.0	0.0	
Jaire Alexander		4	3	1	C	0.0	0.0	0
FIELD GOALS		FGM,	/FGA	PEI	RCEN	Т	RE	SULTS
Mason Crosby			2-2		100.	0	(43, 35)
TOTAL			2-2		100.	0		

Team Statistics	Lions	Packers
First Downs	19	26
3rd Down Eff. (Made/Att/Pct)	6/12/50%	6/12/50%
4th Down Eff. (Made/Att/Pct)	0/1/0%	1/1/100%
Total Net Yards	307	488
Total Plays	58	66
Yards Per Play	5.3	7.4
Rushes/Net Yards	21/89	35/259
Net Passing	218	229
Pass Attempts/Completions	33/20	30/18
Had Intercepted	1	0
Sacked/Yards Lost	4/26	1/11
Punts/Average	5/54.2	3/42.7
Penalties/Yards	7/70	8/60
Fumbles/Lost	0/0	0/0
Possession Time	25:14	34:46

GAME SUMMARIES



WEEK 3

Green Bay Packers 37, New Orleans Saints 30 0 Mercedes-Benz Superdome Sep 27, 2020



37 30

Green Bay Packers . New Orleans Saints

ew	Orleans	Saints	Starters

OFFER	ISE		DEFEN	SE		
WR	10	T. Smith	DE	91	T. Hendrickson	
G	75	A. Peat	DE	94	C. Jordan	
C	62	N. Easton	DT	90	M. Brown	
C	78	E. McCoy	DT	98	S. Rankins	
TE	89	J. Hill	LB	47	A. Anzalone	
T	71	R. Ramczyk	LB	56	D. Davis	
T	72	T. Armstead	CB	20	J. Jenkins	
QB	7	T. Hill	CB	23	M. Lattimore	
QB	9	D. Brees	S	27	M. Jenkins	
DD	20	I Murrow	c	42	M Williame	

Green Bay Packers Starte

_					_	
OFFEN	ISE		DEFENS	E		
WR	83	M. Valdes-Scantling	DE	94	D. Lowry	
TE	89	M. Lewis	NT	95	T. Lancaster	
LT	69	D. Bakhtiari	OLB	52	R. Gary	
LG	74	E. Jenkins	OLB	91	P. Smith	
C	63	C. Linsley	ILB	58	C. Kirksey	
RG	62	L. Patrick	ILB	51	K. Barnes	
RT	77	B. Turner	OLB	55	Z. Smith	
TE	85	R. Tonyan	CB	23	J. Alexander	
WR	13	A. Lazard	CB	20	K. King	
QB	12	A. Rodgers	S	31	A. Amos	

14 10

Scoring Drives

000111	ng Dir	463			
TEAM	QTR	TIME	SCORING PLAY	GB	NO
Packers	1	07:30	M.Crosby 52 yd. Field Goal (10-35, 5:38)	3	0
Saints	1	05:07	A.Kamara 11 yd. pass from D.Brees (W.Lutz kick) (4-77, 2:23)	3	7
Packers	2	14:12	M.Crosby 33 yd. Field Goal (12-60, 5:55)	6	7
Packers	2	10:32	A.Lazard 5 yd. pass from A.Rodgers (M.Crosby kick) (3-50, 1:27)	13	7
Saints	2	04:28	W.Lutz 45 yd. Field Goal (11-49, 6:04)	13	10
Saints	2	00:06	E.Sanders 10 yd. pass from D.Brees (W.Lutz kick) (11-61, 2:34)	13	17
Packers	3	12:58	A.Jones 1 yd. run (M.Crosby kick) (7-75, 2:02)	20	17
Saints	3	05:55	W.Lutz 35 yd. Field Goal (12-58, 7:03)	20	20
Packers	3	02:17	M.Lewis 18 yd. pass from A.Rodgers (M.Crosby kick) (6-75, 3:38)	27	20
Saints	3	00:33	A.Kamara 52 yd. pass from D.Brees (W.Lutz kick) (3-75, 1:44)	27	27
Packers	4	08:47	M.Crosby 49 yd. Field Goal (7-26, 3:32)	30	27
Packers	4	02:00	R.Tonyan 1 yd. pass from A.Rodgers (M.Crosby kick) (7-64, 4:36)	37	27
Saints	4	00:32	W.Lutz 34 yd. Field Goal (9-59, 1:28)	37	30

Green Bay Packers ATT CP YDS SK/YD TD LG INT

i Addiiru	AII.	O1	100	OIL/ I D	10	Lu		III u
Aaron Rodgers	32	21	283	1/12	3	72	0	124.9
TOTAL	32	21	283	1/12	3	72	0	124.9
RUSHING	l l	TT	Y	DS	AVG		LG	TD
Aaron Jones		16		69	4.3		19	1
Jamaal Williams		6		14	2.3		6	0
Aaron Rodgers		2		12	6.0		13	0
Tyler Ervin		1		5	5.0		5	0
Allen Lazard		1		-2	-2.0		-2	0
TOTAL		26		98	3.8		19	1
RECEIVING	1	10	YD	S	AVG		LG	TD
Allen Lazard		6	14	16	24.3		72	1
Robert Tonyan		5	5	50	10.0		16	1
Jace Sternberger		3	3	36	12.0		23	0
Aaron Jones		2	1	17	8.5		12	0
Tyler Ervin		2		8	4.0		5	0
Marcedes Lewis		1	1	18	18.0		18t	1
Marquez Valdes-Scantling		1		5	5.0		5	0
Jamaal Williams		1		3	3.0		3	0
TOTAL		21	28	33	13.5		72	3

Krys Barnes 5 0.0 0.0 Darnell Savage 0.0 FIELD GOALS FGM/FGA PERCENT RESULTS Mason Crosby 3-3 100.0 (52, 33, 49) TOTAL

TOT

SOLO AST SCK

3 0.0 0.0 0

YDS INT

0

New Orleans Saints ATT CP YDS SK/YD TD LG INT RTG

Drew Brees	36 29	288	2/13 3	52 0	127.8
TOTAL	36 29	288	2/13 3	52 0	127.8
RUSHING	ATT	YDS	AVG	LG	TD
Latavius Murray	12	58	4.8	10	0
Alvin Kamara	6	58	9.7	49	0
Taysom Hill	2	6	3.0	8	0
TOTAL	20	122	6.1	40	n

RECEIVING	NO	YDS	AVG	LG	TD
Alvin Kamara	13	139	10.7	52t	2
Emmanuel Sanders	4	56	14.0	18	1
Tre'Quan Smith	4	42	10.5	19	0
Jared Cook	2	21	10.5	13	0
Adam Trautman	2	17	8.5	10	0
Deonte Harris	2	5	2.5	3	0
Latavius Murray	1	7	7.0	7	0
Taysom Hill	1	1	1.0	- 1	0
TOTAL	29	288	9.9	52T	3

TOP DEFENSE	TOT	SOLO	AST	SCK	YDS	IN
Malcolm Jenkins	9	7	2	0.0	0.0	(
C.J. Gardner-Johnson	7	6	- 1	0.0	0.0	(

FIELD GOALS	FGM/FGA	PERCENT	RESULTS
Wil Lutz	3-3	100.0	(45, 35, 34)
TOTAL	3.3	100 0	

Team Statistics	Packers	Saints
First Downs	24	21
3rd Down Eff. (Made/Att/Pct)	5/11/45%	5/11/45%
4th Down Eff. (Made/Att/Pct)	1/2/50%	1/1/100%
Total Net Yards	369	397
Total Plays	59	58
Yards Per Play	6.3	6.8
Rushes/Net Yards	26/98	20/122
Net Passing	271	275
Pass Attempts/Completions	32/21	36/29
Had Intercepted	0	0
Sacked/Yards Lost	1/12	2/13
Punts/Average	1/38.0	3/38.3
Penalties/Yards	2/10	8/83
Fumbles/Lost	0/0	3/1
Possession Time	31:40	28:20

TOP DEFENSE

Tv Summers



WEEK 4

Atlanta Falcons 16, Green Bay Packers 30 0 🕞 Lambeau Field 🕞 Oct 5, 2020



16 30

Atlanta Falcons Green Bay Packers

Atlanta Falcons Starters

OFFER	NSE		DEFEN	SE		
WR	11	J. Jones	DE	56	D. Fowler Jr.	
WR	18	C. Ridley	DE	55	S. Means	
G	77	J. Carpenter	DT	96	T. Davison	
G	63	C. Lindstrom	DT	97	G. Jarrett	
C	51	A. Mack	LB	54	F. Oluokun	
TE	88	L. Stocker	LB	45	D. Jones	
T	70	J. Matthews	LB	43	M. Walker	
T	76	K. McGary	CB	26	I. Oliver	
QB	2	M. Ryan	CB	20	K. Sheffield	
RB	21	T. Gurley II	S	32	J. Hawkins	

Green Bay Packers Starters

OFFEN	ISE		DE	FENSE		
WR	86	M. Taylor	DE	94	D. Lowry	
LT	69	D. Bakhtiari	NT	95	T. Lancaster	
LG	74	E. Jenkins	DE	96	K. Keke	
C	63	C. Linsley	OL.	B 91	P. Smith	
RG	62	L. Patrick	ILE	51	K. Barnes	
RT	77	B. Turner	ILE	3 44	T. Summers	
TE	85	R. Tonyan	0L	B 55	Z. Smith	
WR	83	M. Valdes-Scantling	CB	23	J. Alexander	
QB	12	A. Rodgers	CB	20	K. King	
RB	33	A. Jones	S	31	A. Amos	
DD	20	I Milliame	c	20	D Causana	

Scoring Drives

TEAM	QTR	TIME	SCORING PLAY	ATL	GB
Packers	1	10:01	A.Jones 6 yd. pass from A.Rodgers (M.Crosby kick) (7-73, 3:32)	0	7
Falcons	2	07:38	E.Fry 23 yd. Field Goal (20-94,10:36)	3	7
Packers	2	02:28	R.Tonyan 19 yd. pass from A.Rodgers (kick failed, wl) (11-75, 5:10)	3	13
Packers	2	00:46	R.Tonyan 8 yd. pass from A.Rodgers (M.Crosby kick) (7-50, 0:51)	3	20
Falcons	3	07:20	T.Gurley 5 yd. run (kick failed, wr) (8-67, 4:22)	9	20
Packers	3	05:18	R.Tonyan 21 yd. pass from A.Rodgers (M.Crosby kick) (4-51, 2:02)	9	27
Falcons	4	12:52	T.Gurley 3 yd. run (E.Fry kick) (13-75, 7:26)	16	27
Packers	4	05:55	M.Crosby 48 yd. Field Goal (10-45, 6:57)	16	30

Atlanta Falcons

PASSING	ATT	CP	YDS	SK/YD	TD	LG	INT	RTG
Matt Ryan	39	28	285	4/36	0	21	0	92.4
TOTAL	39	28	285	4/36	0	21	0	92.4
RUSHING	F	TT	YD	S I	AVG		LG	TD
Todd Gurley II		16	5	7	3.6		13	2
Brian Hill		4	- 1	0	2.5		6	0
Matt Ryan		2	1	0	5.0		6	0
Ito Smith		2		3	1.5		3	0
Russell Gage		1		2 .	-2.0		-2	0
TOTAL		25	7	8	3.1		13	2
RECEIVING	1	10	YD	S A	AVG		LG	TD
Olamide Zaccheaus		8	8	6 1	8.01		16	0
Hayden Hurst		4	5	1 1	12.8		18	0
Julio Jones		4	3	2	8.0		19	0
Christian Blake		3	4	7 1	15.7		21	0
Ito Smith		3	2	4	8.0		11	0
Russell Gage		2	2	2 1	11.0		13	0
Brian Hill		2	- 1	3	6.5		9	0
Todd Gurley II		1		6	6.0		6	0
Keith Smith		1		4	4.0		4	0
TOTAL	- 1	28	28	5 1	0.2		21	0

Green	Bay	Pac	kers

PASSING	ATT	CP	YDS	SK/YD	TD	LG	INT	RTG
Aaron Rodgers	33	27	327	1/12	4	29	0	147.5
TOTAL	33	27	327	1/12	4	29	0	147.5
RUSHING	- 1	TTA	Υ	DS	AVG		LG	TD
Aaron Jones		15		71	4.7		23	0
Jamaal Williams		8		10	1.3		5	0
Aaron Rodgers		1		5	5.0		5	0
AJ Dillon		1		3	3.0		3	0
Tim Boyle		1		-1	-1.0		-1	0
TOTAL		26		88	3.4		23	0
RECEIVING	- 1	NO.	YE	S	AVG		LG	TD
Jamaal Williams		8		95	11.9		29	0
Robert Tonyan		6		98	16.3		27	3
Aaron Jones		5	4	40	8.0		23	1
Marquez Valdes-Scantling		4	4	45	11.3		17	0
Darrius Shepherd		2	- :	21	10.5		19	0
Malik Taylor		1	- :	20	20.0		20	0
Tyler Ervin		1		8	8.0		8	0
TOTAL		27	32	27	12.1		29	4

TOP DEFENSE	TOT	SOLO	AST	SCK	YDS	INT
Deion Jones	8	6	2	0.0	0.0	(
Foyesade Oluokun	8	5	3	0.0	0.0	(
Kendall Sheffield	6	6	0	0.0	0.0	0

FIELD GOALS	FGM/FGA	PERCENT	RESULTS
Elliott Fry	1-1	100.0	(23)
TOTAL	1.1	100.0	

TOP DEFENSE	TOT	SOLO	AST	SCK	YDS	INT
Za'Darius Smith	8	6	2	3.0	25.0	0
Raven Greene	7	4	3	1.0	11.0	0
Ty Summers	7	6	1	0.0	0.0	0

FIELD GOALS	FGM/FGA	PERCENT	RESULTS
Mason Crosby	1-1	100.0	(48)
TOTAL	1.1	100 0	

GREEN BAY, Wis. (AP) — Tight End Robert Tonyan caught three of Aaron Rodgers' four touchdown passes, Za'Darius Smith recorded three sacks and the Packers remained unbeaten with a 30-16 victory over the winless Atlanta Falcons on Monday night. The Packers (4-0) have opened a season by scoring at least 30 points in four straight games for the first time in franchise history. Star receiver Davante Adams sat out a second straight game with a hamstring injury, receiver Allen Lazard is on injured reserve with a core problem, and a knee injury sidelined veteran tight end Marcedes Lewis. Yet that didn't slow down Rodgers, who capitalized on Atlanta's depleted secondary to finish 27 of 33 for 327 yards and four touchdowns. Tonyan had touchdown receptions of 19 and 8 yards to cap the Packers' final two first-half possessions before adding a 21-yard touchdown reception midway through the third quarter. Todd Gurley's two touchdown runs couldn't stop the Falcons from their first 0-4 start since 1999. Atlanta already was playing without safeties Ricardo Allen (elbow) and Keanu Neal (hamstring) as well as cornerback A.J. Terrell (COVID-19 reserve). That beleaguered secondary took more hits when Damontae Kazee got carted off the field and Jaylinn Hawkins left with a concussion in the second quarter. Green Bay capitalized by scoring touchdowns on three of its four first-half possessions to build a 20-3 halftime lead. The Packers' other first-half series ended less than a yard away from the end zone when Deion Jones stuffed Jamaal Williams on fourth-and-goal.

Team Statistics	Falcons	Packers
First Downs	24	22
3rd Down Eff. (Made/Att/Pct)	3/12/25%	6/11/55%
4th Down Eff. (Made/Att/Pct)	2/4/50%	1/2/50%
Total Net Yards	327	403
Total Plays	68	60
Yards Per Play	4.8	6.7
Rushes/Net Yards	25/78	26/88
Net Passing	249	315
Pass Attempts/Completions	39/28	33/27
Had Intercepted	0	0
Sacked/Yards Lost	4/36	1/12
Punts/Average	3/40.7	2/40.5
Penalties/Yards	3/23	3/30

Fumbles/Lost

Possession Time

n/n

29:38

n/n

30:22



WEEK 6

Green Bay Packers 10, Tampa Bay Buccaneers 38 15,540 Raymond James Stadium Cot 18, 2020



10

Green Bay Packers Tampa Bay Buccaneers ...

Tampa Bay Buccaneers Starters

OFFER	ISE		DEFEN	SE		
WR	13	M. Evans	DL	92	W. Gholston	
WR	14	C. Godwin	DL	56	R. Nuñez-Roches	
WR	18	T. Johnson	DL	93	N. Suh	
G	65	A. Cappa	CB	24	C. Davis III	
G	74	A. Marpet	CB	23	S. Murphy-Bunting	
C	66	R. Jensen	S	31	A. Winfield Jr.	
TE	87	R. Gronkowski	S	33	J. Whitehead	
T	76	D. Smith				
T	78	T. Wirfs			-	
QB	12	T. Brady				
RB	27	R. Jones II				

Green Bay Packers Starters

OFFENSE			DEFENSE		
WR	17	D. Adams	DE	94	D. Lowry
TE	89	M. Lewis	NT	97	K. Clark
LT	69	D. Bakhtiari	DE	96	K. Keke
LG	74	E. Jenkins	OLB	91	P. Smith
C	63	C. Linsley	ILB	51	K. Barnes
RG	62	L. Patrick	OLB	55	Z. Smith
RT	77	B. Turner	CB	23	J. Alexander
TE	85	R. Tonyan	CB	37	J. Jackson
WR	83	M. Valdes-Scantling	CB	39	C. Sullivan
QB	12	A. Rodgers	S	31	A. Amos
RB	33	A. Jones	S	26	D. Savage

Scoring Drives

TEAM	QTR	TIME	SCORING PLAY	GB	TB
Packers	1	10:27	M.Crosby 39 yd. Field Goal (10-54, 4:33)	3	0
Packers	1	00:48	A.Jones 1 yd. run (M.Crosby kick) (11-80, 7:32)	10	0
Buccaneers	2	12:42	J.Dean 32 yd. interception return (R.Succop kick)	10	7
Buccaneers	2	11:02	R.Jones 2 yd. run (R.Succop kick) (1-2, 0:03)	10	14
Buccaneers	2	04:35	T.Johnson 7 yd. pass from T.Brady (R.Succop kick) (11-65, 6:05)	10	21
Buccaneers	2	01:02	R.Gronkowski 12 yd. pass from T.Brady (R.Succop kick) (7-62, 1:40)	10	28
Buccaneers	3	12:14	R.Succop 50 yd. Field Goal (6-43, 2:46)	10	31
Buccaneers	3	02:40	R.Jones 1 yd. run (R.Succop kick) (7-85, 2:47)	10	38

Green Bay Packers

PASSING

Aaron Rodgers

Tim Boyle	0	0	0	1/11	0 0	0	0.0
TOTAL	35	16	160	5/53	0 20	2	35.4
RUSHING	Α	TT	YDS	AV	G	LG	TD
Jamaal Williams		4	34	8.	5	25	0
AJ Dillon		5	31	6.	2	20	0
Aaron Jones		10	15	1.	5	7	- 1
Aaron Rodgers		2	14	7.	0	8	0
TOTAL		21	94	4.	5	25	1
RECEIVING	N	0	YDS	AV	G	LG	TD
Davante Adams		6	61	10.	2	18	0
Marquez Valdes-Scantling		3	32	10.	7	15	0
Aaron Jones		3	26	8.	7	20	0
Robert Tonyan		3	25	8.	3	11	0
Darrius Shepherd		1	16	16.	0	16	0
TOTAL	- 1	16	160	10.	0	20	0

ATT CP YDS SK/YD TD LG INT RTG

35 16 160 4/42 0 20 2 35.4

Tampa Bay Buccaneers ATT CP YDS SK/YD TD LG INT RTG

i Addinu	AII	O.	100	OIL ID	10	Lu		III u
Tom Brady	27	17	166	0/0	2	31	0	104.9
Blaine Gabbert	- 1	0	0	0/0	0	0	0	39.6
TOTAL	28	17	166	0/0	2	31	0	101.2
RUSHING	- 1	TT	YI	OS	AVG		LG	TD
Ronald Jones II		23	- 1	13	4.9		25	2
Ke'Shawn Vaughn		5		42	8.4		19	0
Blaine Gabbert		3		2	0.7		2	0
LeSean McCoy		4		1	0.3		2	0
TOTAL		35	1	58	4.5		25	2
RECEIVING	- 1	ON	YD	S	AVG		LG	TD
Rob Gronkowski		5	7	78	15.6		31	1
Chris Godwin		5	4	18	9.6		25	0
Ronald Jones II		2		8	4.0		6	0
Mike Evans		1	- 1	0	10.0		10	0
Tyler Johnson		1		7	7.0		7t	1
LeSean McCoy		1		6	6.0		6	0
Scotty Miller		1		6	6.0		6	0
Cameron Brate		1		3	3.0		3	0
TOTAL		17	16	66	9.8		31	2
TOP DEFENSE	TO	T	SOLO	AST	SC	K	YDS	INT
Devin White	- 1	0	9	- 1	- 1	.0	11.0	0
Lavonto David		ρ	6	2	- 1	5	15.0	

TOP DEFENSE	TOT	SOLO	AST	SCK	YDS	INT
Krys Barnes	10	7	3	0.0	0.0	0
Josh Jackson	6	5	- 1	0.0	0.0	0
Kingsley Keke	6	0	6	0.0	0.0	0
EIELD COALC	EC	M/ECA	DED	CENT	DEG	III TO

Kingsley Keke	b 0	6 0.0	0.0 0
FIELD GOALS	FGM/FGA	PERCENT	RESULTS
Mason Crosby	1-1	100.0	(39)
TOTAL	1-1	100.0	

TAMPA, Fla. (AP) - A stingy Buccaneers defense turned a rare meeting between Tom Brady and Aaron Rodgers into a mismatch. Brady outplayed Rodgers, however a young Bucs secondary was equally impressive in setting nougers, inviewed a youing buse sectionary was equamy interestive in setting the tone for a 38-10 rout of the previously unbeaten Packers, who unraveled after taking a 10-0 lead thanks to a Mason Crosby field goal and Aaron Jones rushing touchdown and limiting Tampa Bay to just five offensive plays in the first quarter. Rodgers threw two interceptions — Green Bay's first turnovers of the season — within a three-pass span of the second quarter to turn the 10-point lead into a 14-10 deficit. Cornerback Jamel Dean returned the first pick 32 yards for a touchdown, while safety Mike Edwards ran the other back 38 yards to the Packers 2 to set up another TD. Brady got his favorite target from his days with the Patriots into the mix, throwing a 12-yard touchdown pass to Rob Gronkowski for a 28-10 halftime lead. Brady also threw a 7-yard TD pass to rookie Tyler Johnson and Ronald Jones rushed for 113 yards and a pair of TDs for Tampa Bay, which didn't turn the ball over, allow a sack or commit a single penalty after being flagged 11 times in a one-point loss to Chicago in its previous game. Both of Rodgers' interceptions — his first with multiple picks since throwing three in a loss to Carolina on Dec. 17, 2017 — came on throws intended for Davante Adams, who had a team-leading six catches for 61 yards in his return from a hamstring injury that sidelined him two games. Rodgers finished 16 of 35 for 160 yards and no touchdowns after completing 70.5 percent of his passes and throwing for 13 TDs and no interceptions in Green Bay's first four games.

Team Statistics Packers Buccaneers

FGM/FGA

1.1

First Downs	13	21
3rd Down Eff. (Made/Att/Pct)	7/17/41%	5/12/42%
4th Down Eff. (Made/Att/Pct)	0/0/0%	0/0/0%
Total Net Yards	201	324
Total Plays	61	63
Yards Per Play	3.3	5.1
Rushes/Net Yards	21/94	35/158
Net Passing	107	166
Pass Attempts/Completions	35/16	28/17
Had Intercepted	2	0
Sacked/Yards Lost	5/53	0/0
Punts/Average	7/46.4	5/38.4
Penalties/Yards	6/76	0/0
Fumbles/Lost	1/0	0/0
Possession Time	31:37	28:23

Carlton Davis III

FIFI D GOALS

Ryan Succop

nη nη

RESULTS

PERCENT

100.0

100 0



Green Bay Packers

WEEK 7

Green Bay Packers 35, Houston Texans 20



35 20

12,618 NRG Stadium Houston, Texas Oct 25, 2020

Houston Texans .. **Houston Texans Starters**

OFFEN	SE		DEFENS	SE .		
C	73	Z. Fulton	DT	96	P. Hall	
C	66	N. Martin	DT	92	B. Dunn	
TE	87	D. Fells	DE	91	C. Watkins	
TE	85	P. Brown	DE	99	J. Watt	
QB	4	D. Watson	CB	26	V. Hargreaves III	
RB	31	D. Johnson	CB	21	B. Roby	
WR	13	B. Cooks	S	23	E. Murray	
WR	15	W. Fuller V	S	20	J. Reid	

Gre	een	Bay Packers	Star	ters	5
OFFENS	E		DEFENS	Ε	
WR	17	D. Adams	DE	94	D. Lowry
TE	89	M. Lewis	NT	97	K. Clark
LT	77	B. Turner	OLB	91	P. Smith
LG	74	E. Jenkins	ILB	51	K. Barnes
C	63	C. Linsley	ILB	54	K. Martin
RG	62	L. Patrick	OLB	55	Z. Smith
RT	71	R. Wagner	CB	23	J. Alexander
TE	85	R. Tonyan	CB	37	J. Jackson
WR	83	M. Valdes-Scantling	CB	39	C. Sullivan
QB	12	A. Rodgers	S	31	A. Amos
RB	30	J. Williams	S	25	W. Redmond

OFFICIALS: Reteree: Clay Martin (19), Umpire: Tony Michalek (115), Down Judge: Derick Bowers (74), Field Judge: Mike Weatherford (116), Side Judge: Eugene Hall (103), Back Judge: Steve Patrick (17), Replay Assistant: Kevin Stine. Replay Assistant: Younda Lewis

Scoring Drives

00011		1463			
TEAM	QTR	TIME	SCORING PLAY	GB	HOU
Packers	1	09:21	D.Adams 3 yd. pass from A.Rodgers (M.Crosby kick) (10-75, 5:39)	7	0
Packers	2	13:33	J.Sternberger 3 yd. pass from A.Rodgers (M.Crosby kick) (9-88, 4:37)	14	0
Packers	2	00:14	M.Taylor 1 yd. pass from A.Rodgers (M.Crosby kick) (9-69, 2:24)	21	0
Texans	3	08:55	Da. Johnson 3 yd. pass from D. Watson (K. Fairbairn kick) (11-75, 6:05)	21	7
Packers	3	04:44	D.Adams 45 yd. pass from A.Rodgers (M.Crosby kick) (8-75, 4:11)	28	7
Texans	4	14:12	K.Fairbairn 38 yd. Field Goal (7-47, 3:36)	28	10
Texans	4	09:56	K.Fairbairn 29 yd. Field Goal (7-11, 2:12)	28	13
Packers	4	03:40	J.Williams 1 yd. run (M.Crosby kick) (7-46, 3:18)	35	13
Texans	4	01:33	W.Fuller 6 vd. pass from D.Watson (K.Fairbairn kick) (9-75, 2:07)	35	20

Green Bay Pack	ers							
PASSING	ATT	CP	YDS	SK/YD	TD	LG	INT	RTG
Aaron Rodgers	34	23	283	0/0	4	45	0	132.4
TOTAL	34	23	283	0/0	4	45	0	132.4
RUSHING	ı	ATT	YI	OS	AVG		LG	TD
Jamaal Williams		19		77	4.1		13	- 1
AJ Dillon		5		11	2.2		5	0
Marquez Valdes-Scantling		1		9	9.0		9	0
Tim Boyle		2		-1	-0.5		0	0
TOTAL		27		96	3.6		13	1
RECEIVING	1	00	YD	S .	AVG		LG	TD
Davante Adams		13	19	6	15.1		45t	2
Jamaal Williams		4	3	7	9.3		17	0
Robert Tonyan		2	3	2	16.0		31	0
Malik Taylor		2		6	3.0		5	- 1
Marcedes Lewis		1		9	9.0		9	0
Jace Sternberger		1		3	3.0		3t	1
TOTAL		23	28	3	12.3		45T	4
TOP DEFENSE	TO	T	SOLO	AST	S	K	YDS	INT
Krys Barnes		8	4	4	1	.0	5.0	0
Raven Greene		7	5	2	0	.0	0.0	0
Adrian Amos		6	5	1	1	.0	12.0	0

exans								
	ATT	CP	YDS	SK/YD	TD	LG	INT	RTG
	39	29	309	3/23	2	30	0	114.2
	39	29	309	3/23	2	30	0	114.2
	F		-				LG	TD
		14		42	3.0		13	0
		7		38	5.4		14	0
		1		-1	-1.0		-1	0
		22		79	3.6		14	0
	1			-	AVG		LG	TD
		8		95	11.9		28	0
		7		60	8.6		12	0
		5	4	43	8.6		30	0
		4	4	42	10.5		16	1
		3		35	11.7		24	- 1
		2		34	17.0		18	0
		29	31	09	10.7		30	2
	TO	Т	SOLO	AST	SI	CK	YDS	INT
	- 1	1	4	7		.0	0.0	0
	- 1	0	5	5	0	.0	0.0	0
	-	6	4	2		.0	0.0	0
	FG	iM/F	GA	PERC	ENT		RE	SULTS
			2-3	6	6.7	41	WL (38, 29)
		AIT 39 39 39 4 1 1 1 1 1 1 1 1 1 1 1 1 1 1 1 1 1 1	ATT CP 39 29 39 29 ATT 14 7 1 22 NO 8 8 7 5 4 3 2 2 29 TOT 11 10 6	ATT CP YDS 39 29 309 39 29 309 ATT Y 14 7 1 22 NO YI 8 9 7 4 4 4 3 3 2 2 29 31 TOT SOLO 11 4 4 10 5 1	ATT CP YDS SK/YD 39 29 309 3/23 39 29 309 3/23 ATT YDS 14 42 7 38 1 -1 22 79 NO YDS 8 95 7 60 5 43 4 42 3 3 35 2 34 29 309 TOT SOLO AST 11 4 7 10 5 6 4 2 FGM/FGA PERCI	ATT CP YDS SK/YD TD 39 29 309 3/23 2 39 29 309 3/23 2 ATT YDS AVG 14 42 3.0 7 38 5.4 11 -1.0 22 79 3.6 NO YDS AVG 8 95 11.9 7 60 8.6 5 43 8.6 4 42 10.5 3 35 11.7 2 9 309 10.7 TOT SOLO AST SC 11 4 7 0.0 10 5 5 0.0 6 4 2 0.0 FGM/FGA PERCENT	ATT CP YOS SKYD TD LG 39 29 309 3723 2 30 39 29 309 3723 2 30 ATT YDS AVG 114 42 3.0 7 38 5.4 1 1 -1 -1.0 22 79 3.6 NO YDS AVG 8 95 11.9 7 60 8.6 5 43 8.6 4 42 10.5 3 35 11.7 2 34 17.0 2 9 309 10.7 TOT SOLO AST SCK 11 4 7 0.0 10 5 5 0.0 6 4 2 0.0 FEM/FGA PERCENT	ATT CP YOS SK/YD TD LG INT 39 29 309 3723 2 30 0 39 29 309 3723 2 30 0 ATT YDS AVG LG 14 42 3.0 13 7 38 5.4 14 1 -1 -1.0 -1 22 79 3.6 14 NO YDS AVG LG 8 95 11.9 28 7 60 8.6 12 5 43 8.6 30 4 42 10.5 16 3 35 11.7 24 2 34 17.0 18 29 309 10.7 30 TOT SOLO AST SCK YDS 11 4 7 0.0 0.0 10 5 5 0.0 0.0 10 5 5 0.0 0.0 10 6 4 2 0.0 0.0

FGM/FGA PERCENT RESULTS
No Field Goals FIELD GOALS

LIGHTON (AD) Asses Deduces throw for 000 yards and four touchdowns
HOUSTON (AP) — Aaron Rodgers threw for 283 yards and four touchdowns
to lead the Packers to a 35-20 victory over the Texans. Rodgers played a
near-flawless game and tied his season high for TD passes, despite being
without leading rusher Aaron Jones and left tackle David Bakhtiari. Green
Bay's strong day on offense was aided by a career-high 196 yards receiving
by Davante Adams, who had touchdown receptions of 3 and 45 yards. The
Packers took an early lead when Adams grabbed a 3-yard touchdown
reception on the first possession. They made it 14-0 when Jace Sternberger
caught a 3-yard TD pass early in the second quarter, a play that was set up
by a 36-yard reception by Adams two plays earlier. Malik Taylor scored his
first career touchdown on a 1-yard reception late in the second quarter that
put the Packers up 21-0 at halftime. The Texans finally got on the board
when Watson threw a 3-yard pass to Johnson to cut the lead to 21-7 early in
the third quarter, but Green Bay pushed its advantage to 21 again later in the
third when Adams got in front of the defense to grab a 45-yard reception. It
marked the second game for Adams this season with at least 150 yards
receiving and two touchdowns, making him just the third player in franchise
history to have two such games in one year and the first since Antonio
Freeman in 1998. The Texans added a field goal early in the fourth quarter
and got another one following a blocked punt that got them within 28-13
with about 10 minutes left, before Green Bay made it 35-13 when Jamaal
Williams scored on a 1-yard run with about four minutes to go. Deshaun
Watson threw a 6-yard touchdown pass to Will Fuller with about 90 seconds
left before the Texans recovered an onside kick. But David Johnson fumbled
after a reception on the next play and the Packers ran out the clock.

Team Statistics Packers Texans First Downs 3rd Down Eff. (Made/Att/Pct) 20 22 6/14/43% 7/12/58% 4th Down Eff. (Made/Att/Pct) 0/0/0% 0/1/0% Total Net Yards 379 365 Total Plays Yards Per Play 61 64 5.7 22/79 6.2 Rushes/Net Yards Net Passing 27/96 283 286 Pass Attempts/Completions Had Intercepted 34/23 39/29 Sacked/Yards Lost 0/0 3/23 Punts/Average Penalties/Yards 5/41.4 5/40 4/51.3 6/55

2-3

66.7

28:54

TOTAL

Possession Time

2/1 31:06



WEEK 8

Minnesota Vikings 28, Green Bay Packers 22 0 🕞 Lambeau Field 🕞 Nov 1, 2020



28 22

Green Bay Packers .

Minnesota Vikings Starters

OFFEN	SE		DEFEN	SE		
C	56	G. Bradbury	DT	94	J. Johnson	
TE	82	K. Rudolph	DT	93	S. Stephen	
WR	18	J. Jefferson	DE	90	J. Holmes	
WR	19	A. Thielen	DE	95	I. Odenigbo	
QB	8	K. Cousins	CB	27	C. Dantzler	
RB	33	D. Cook	CB	20	J. Gladney	
FB	30	C. Ham	S	41	A. Harris	
			S	22	H. Smith	

Green Bay Packers Starter

•	-	. Day i acke	13 Otali	010	,	
OFFEN	SE		DEFENS	E		
WR	17	D. Adams	DE	94	D. Lowry	
TE	89	M. Lewis	NT	97	K. Clark	
LT	77	B. Turner	DE	96	K. Keke	
LG	74	E. Jenkins	OLB	91	P. Smith	
C	63	C. Linsley	ILB	51	K. Barnes	
RG	62	L. Patrick	ILB	54	K. Martin	
RT	71	R. Wagner	OLB	55	Z. Smith	
TE	85	R. Tonyan	CB	23	J. Alexander	
WR	83	M. Valdes-Scantling	CB	37	J. Jackson	
QB	12	A. Rodgers	S	31	A. Amos	
RB	30	J. Williams	S	26	D. Savage	

Scoring Drives

TEAM	QTR	TIME	SCORING PLAY	MIN	GB
Packers	1	07:01	D.Adams 5 yd. pass from A.Rodgers (M.Crosby kick) (13-75, 7:59)	0	7
Vikings	1	00:47	D.Cook 21 yd. run (D.Bailey kick) (10-73, 6:14)	7	7
Packers	2	06:53	D.Adams 1 yd. pass from A.Rodgers (M.Crosby kick) (15-72, 8:54)	7	14
Vikings	2	00:31	D.Cook 1 yd. run (D.Bailey kick) (12-67, 6:22)	14	14
Vikings	3	10:00	D.Cook 1 yd. run (D.Bailey kick) (10-85, 5:00)	21	14
Vikings	3	05:52	D.Cook 50 yd. pass from K.Cousins (D.Bailey kick) (4-63, 2:06)	28	14
Packers	4	02:42	D.Adams 7 yd. pass from A.Rodgers (J.Williams run) (9-74, 3:05)	28	22

Minnesota Vikings

PASSING	ATT	CP	YDS	SK/YD	TD	LG	INT	RTG	PASSING
Kirk Cousins	14	11	160	1/9	- 1	50	0	138.1	Aaron Rodgers
TOTAL	14	11	160	1/9	- 1	50	0	138.1	TOTAL
RUSHING	I	ATT	YI	DS	AVG		LG	TD	RUSHING
Dalvin Cook		30	- 1	63	5.4		37	3	Jamaal Williams
Alexander Mattison		3		8	2.7		3	0	AJ Dillon
C.J. Ham		1		2	2.0		2	0	Aaron Rodgers
TOTAL		34	- 1	73	5.1		37	3	Marquez Valdes-Scantling
									TOTAL
RECEIVING	- 1	00	YD	S	AVG		LG	TD	RECEIVING
Adam Thielen		3	2	7	9.0		12	0	Davante Adams
Justin Jefferson		3	2	16	8.7		12	0	Jamaal Williams
Dalvin Cook		2	6	i3 :	31.5		50t	1	Robert Tonyan
Chad Beebe		1	1	6	16.0		16	0	Jace Sternberger
Irv Smith Jr.		1	1	6	16.0		16	0	Malik Taylor
Kyle Rudolph		1	1	2	12.0		12	0	Marquez Valdes-Scantling
TOTAL		11	16	iO 1	4.5		50T	1	AJ Dillon
									Equanimeous St. Brown
									Tyler Ervin
									Darrius Shepherd
									TOTAL

TOT SOLO AST SCK YDS

0.0 0.0 0

INT

FIELD GOALS

Graan	Bay	Packers	

PASSING	ATT	CP	YDS	SK/YE) TD	LG	INT	RTG
Aaron Rodgers	41	27	291	1/0	3	45	0	110.9
TOTAL	41	27	291	1/0	3	45	0	110.9
RUSHING		ATT	YI	os	AVG		LG	TD
Jamaal Williams		16		75	4.7		10	0
AJ Dillon		5		21	4.2		8	0
Aaron Rodgers		2		9	4.5		7	(
Marquez Valdes-Scantling		1		4	4.0		4	0
TOTAL		24	1	09	4.5		10	0
RECEIVING		NO	YD	S	AVG		LG	TD
Davante Adams		7		i3	7.6		15	3
Jamaal Williams		6	2	7	4.5		7	0
Robert Tonyan		5	7	'9	15.8		45	(
Jace Sternberger		3	4	16	15.3		27	(
Malik Taylor		1	2	6	26.0		26	(
Marquez Valdes-Scantling		1	1	9	19.0		19	0
AJ Dillon		1	1	6	16.0		16	(
Equanimeous St. Brown		1	1	2	12.0		12	0
Tyler Ervin		1		7	7.0		7	0
Darrius Shepherd		1		6	6.0		6	0
TOTAL		27	29	11	10.8		45	3
TOP DEFENSE	T0	Т	SOLO	AST	SI	CK	YDS	INT
Adrian Amos		7	6	1	C	0.0	0.0	(
Za'Darius Smith		6	3	3		0.0	0.0	(
Jaire Alexander		5	5	0) (0.0	0.0	0

3 0.0 Harrison Smith 0.0 0 Jeff Gladney 0.0 0.0 FGM/FGA PERCENT RESULTS
No Field Goals FIELD GOALS

Team Statistics	Vikings	Packers
First Downs	20	24
3rd Down Eff. (Made/Att/Pct)	4/8/50%	5/11/45%
4th Down Eff. (Made/Att/Pct)	1/1/100%	3/5/60%
Total Net Yards	324	400
Total Plays	49	66
Yards Per Play	6.6	6.1

FGM/FGA PERCENT RESULTS
No Field Goals

Total Net Yards	324	400
Total Plays	49	66
Yards Per Play	6.6	6.1
Rushes/Net Yards	34/173	24/109
Net Passing	151	291
Pass Attempts/Completions	14/11	41/27
Had Intercepted	0	0
Sacked/Yards Lost	1/9	1/0
Punts/Average	3/37.7	1/38.0
Penalties/Yards	7/36	9/85
Fumbles/Lost	0/0	1/1
Poccaccion Tima	27:48	32-12

TOP DEFENSE

Eric Kendricks



WEEK 9

Green Bay Packers 34, San Francisco 49ers 17 0 E Levi's Stadium Nov 5, 2020



34 17

Green Bay Packers San Francisco 49ers

Sar	Fr	ancisco 49e	ers Sta	art	ers
OFFENSE			DEFEN	SE	
WR	13	R. James	DT	99	J. Kinlaw
WR	15	T. Taylor	DL	92	K. Hyder Jr.
WR	1	R. Cracraft	DL	91	A. Armstead
0L	60	D. Brunskill	DL	93	D. Jones
0L	66	T. Compton	LB	51	A. Al-Shaair
0L	67	J. Skule	LB	57	D. Greenlaw
0L	75	L. Tomlinson	LB	54	F. Warner
TE	82	R. Dwelley	CB	41	E. Moseley
T	69	M. McGlinchey	CB	22	J. Verrett

GI	eer	п вау Раск	ers ətarı	er	5	
OFFEN	ISE		DEFENS	E		
WR	17	D. Adams	DE	94	D. Lowry	
TE	89	M. Lewis	NT	97	K. Clark	
LT	77	B. Turner	DE	96	K. Keke	
LG	74	E. Jenkins	OLB	91	P. Smith	
C	63	C. Linsley	ILB	51	K. Barnes	
RG	62	L. Patrick	OLB	55	Z. Smith	
RT	71	R. Wagner	CB	23	J. Alexander	
TE	85	R. Tonyan	CB	37	J. Jackson	
WR	83	M Valdes-Scantling	CR	39	C Sullivan	

J. McKinnor Scoring Drives

TEAM	QTR	TIME	SCORING PLAY	GE	В	SF
Packers	1	11:42	D.Adams 36 yd. pass from A.Rodgers (M.Crosby kick) (6-75, 3:18)	7	7	0
49ers	1	00:47	R.Gould 22 yd. Field Goal (11-76, 6:11)	7	7	3
Packers	2	07:01	M.Lewis 1 yd. pass from A.Rodgers (M.Crosby kick) (9-38, 4:41)	14	4	3
Packers	2	01:53	M.Valdes-Scantling 52 yd. pass from A.Rodgers (M.Crosby kick) (8-87, 3:33)	21	1	3
Packers	3	07:17	M.Valdes-Scantling 1 yd. pass from A.Rodgers (M.Crosby kick) (9-80, 6:00)	28	8	3
Packers	3	02:01	M.Crosby 19 yd. Field Goal (7-46, 3:26)	31	1	3
Packers	4	06:15	M.Crosby 53 yd. Field Goal (12-60, 8:14)	34	4	3
49ers	4	05:00	R.James 41 yd. pass from N.Mullens (R.Gould kick) (4-80, 1:15)	34	4	10
49ers	4	00:04	J.McKinnon 1 yd. run (R.Gould kick) (10-75, 2:35)	34	4	17

49ers 4 00:04	J.McKinnon	1 yd. ru	n (R.Go	uld kid	k) (10-	75, 2:35)	l e e						34	17
Green Bay Pac	kers						San Francisco	49ers	,					
PASSING	ATT CP	YDS	SK/YD	TD L	G INT	RTG	PASSING	ATT	CP	YDS	SK/YD	TD L	G INT	RTG
Aaron Rodgers	31 25	305	1/11	4 5	2 0	147.2	Nick Mullens	35	22	291	1/9	1 4	7 1	86.7
TOTAL	31 25	305	1/11	4 5	2 0	147.2	TOTAL	35	22	291	1/9	1 4	7 1	86.7
RUSHING	ATT	YD	S I	AVG	LG	TD	RUSHING	- 1	ATT	YD	S A	/G	LG	TD
Aaron Jones	15	5	8	3.9	- 11	0	Jerick McKinnon		12	5	2 4	1.3	11	1
Tyler Ervin	8	2	4	3.0	8	0	JaMycal Hasty		4		3 (8.0	4	0
Malik Taylor	1		9	9.0	9	0	Nick Mullens		1			0.0	0	0
Dexter Williams	2		8	4.0	5	0	TOTAL		17	5	5 3	.2	11	1
Aaron Rodgers	1		7	7.0	7	0								
John Lovett	3		6	2.0	4	0								
Tim Boyle	1			-1.0	-1	0								
TOTAL	31	11	1	3.6	- 11	0								
RECEIVING	NO	YDS		VG	LG	TD	RECEIVING	- 1	NO.	YDS			LG	TD
Davante Adams	10	173		7.3	49	1	Richie James		9	184			47	1
Aaron Jones	5	21		4.2	15	0	Ross Dwelley		3	52			36	0
Tyler Ervin	4	48		2.0	24	0	Jerick McKinnon		3	16		.3	8	0
Marquez Valdes-Scantling	2	53		6.5	52t	2	River Cracraft		2	13		.5	8	0
Robert Tonyan	1	5		5.0	5	0	JaMycal Hasty		2	10		.0	7	0
Darrius Shepherd	1	3		3.0	3	0	Trent Taylor		1	9		.0	9	0
Jace Sternberger	1	1		1.0	1	0	Kyle Juszczyk		1	4		.0	4	0
Marcedes Lewis	1	1		1.0	1t	1	Jordan Reed		1	3		.0	3	0
TOTAL	25	305	5 1	2.2	52T	4	TOTAL		22	291	13	.2	47	1
TOP DEFENSE	TOT	SOLO	AST	SCK	YDS		TOP DEFENSE	TO		SOLO	AST	SCK	YDS	
Adrian Amos	5	5	0	0.0	0.0		Fred Warner	1	-	8	5	0.0	0.0	
Oren Burks	5	3	2	0.0	0.0		Dre Greenlaw		8	4	4	0.0	0.0	
Josh Jackson	4	4	0	0.0	0.0) 0	Jaquiski Tartt		7	3	4	0.0	0.0	0
FIELD GOALS	FGN	I/FGA		CENT		SULTS	FIELD GOALS		FGM/		PERC		RE	SULTS
Mason Crosby		2-2		100.0	(19, 53)	Robbie Gould			1-1	1	0.00		(22)

TOTAL

SANTA CLARA, Calif. (AP) - Aaron Rodgers threw for 305 yards and four touchdowns as the Packers overwhelmed the depleted 49ers 34-17 on Thursday Night Football. Rodgers connected on deep shots to Davante Adams and Marquez Valdes-Scantling, and a short toss to Marcedes Lewis in the first half to get the Packers (6-2) out to a 21-3 lead over the Niners (4-5). The game looked little like the two meetings between the teams during the 2019 season, as San Francisco was without several prominant players, including quarterback Jimmy Garoppolo and All-Pro tight end George Kittle. The Packers, who were missing three players on the COVID-19 list, took advantage of the opportunity. Rodgers capped the opening drive with a 36yard shot to Adams, who made an acrobatic catch in the end zone for his league-leading eighth TD reception of the season. Nick Mullens had an apparent TO throw to River Cracraft wiped out on replay for San Francisco and then threw an interception to Raven Greene after backup left tackle Justin Skule got beat for a pressure from Preston Smith. That mistake led to Rodgers' 1-yard throw to Lewis and the Packers took control when Valdes-Scantling got behind the defense for the 52-yard catch late in the first half.

Rodgers added a second TD pass to Valdes-Scantling and the rout was on.

Adams finished with 10 catches for 173 yards, making him the first Packers player with three 150-yard receiving games since Donald Driver in 2006.

100.0

Team Statistics	Packers	49ers
First Downs	21	17
3rd Down Eff. (Made/Att/Pct)	6/12/50%	3/10/30%
4th Down Eff. (Made/Att/Pct)	1/1/100%	0/1/0%
Total Net Yards	405	337
Total Plays	63	53
Yards Per Play	6.4	6.4
Rushes/Net Yards	31/111	17/55
Net Passing	294	282
Pass Attempts/Completions	31/25	35/22
Had Intercepted	0	1
Sacked/Yards Lost	1/11	1/9
Punts/Average	3/51.3	4/54.8
Penalties/Yards	5/45	4/33
Fumbles/Lost	0/0	1/1
Possession Time	36:30	23:30

TOTAL



WEEK 10

Jacksonville Jaguars 20, Green Bay Packers 24 0 🕞 Lambeau Field 🕞 Nov 15, 2020



20 24

Green Bay Packers

Jacksonville Jaquars Starters

OFFENSE			DEFENS	SE	
WR	17	D. Chark Jr.	DE	41	J. Allen
WR	84	K. Cole	DE	96	A. Gotsis
WR	18	C. Conley	DT	52	D. Hamilton
0L	60	A. Cann	DL	90	T. Bryan
0L	68	A. Norwell	LB	55	K. Correa
0L	74	C. Robinson	LB	44	M. Jack
0L	69	T. Shatley	LB	47	J. Schobert
0L	75	J. Taylor	CB	23	C. Henderson
TE	80	J. O'Shaughnessy	CB	22	S. Jones
QB	6	J. Luton	S	20	D. Thomas

Groon Boy Bookers

GI	eer	i bay Packe	rs start	ers		
OFFEN	ISE		DEFENS	E		
WR	17	D. Adams	DE	94	D. Lowry	
TE	89	M. Lewis	NT	97	K. Clark	
LT	69	D. Bakhtiari	DE	96	K. Keke	
LG	74	E. Jenkins	OLB	91	P. Smith	
C	63	C. Linsley	ILB	58	C. Kirksey	
RG	62	L. Patrick	OLB	55	Z. Smith	
RT	77	B. Turner	CB	39	C. Sullivan	
TE	85	R. Tonyan	CB	37	J. Jackson	
WR	83	M. Valdes-Scantling	CB	29	K. Hollman	
QB	12	A. Rodgers	S	31	A. Amos	
RR	33	A Innes	S	26	D Savage	

Scoring Drives

TOTAL

TEAM	QTR	TIME	SCORING PLAY	JAX	GB
Jaguars	1	10:36	C.McLaughlin 52 yd. Field Goal (7-29, 2:46)	3	0
Packers	2	14:47	M.Valdes-Scantling 78 yd. pass from A.Rodgers (M.Crosby kick) (4-91, 2:00)	3	7
Jaguars	2	10:06	K.Cole Sr. 91 yd. punt return (C.McLaughlin kick)	10	7
Packers	2	02:15	A.Rodgers 5 yd. run (M.Crosby kick) (13-81, 7:51)	10	14
Packers	2	00:02	M.Crosby 39 yd. Field Goal (6-5, 1:26)	10	17
Jaguars	3	10:30	K.Cole Sr. 12 yd. pass from J.Luton (C.McLaughlin kick) (3-16, 1:26)	17	17
Jaguars	4	12:40	C.McLaughlin 31 yd. Field Goal (7-43, 3:36)	20	17
Packers	4	09:03	D.Adams 6 yd. pass from A.Rodgers (M.Crosby kick) (7-75, 3:37)	20	24

Jacksonville Jaguars ATT CP YDS SK/YD TD LG INT RTG

Jake Luton	35	18	169	3/18	1	21	1	62.7
TOTAL	35	18	169	3/18	1	21	1	62.7
RUSHING	A	TT	YDS	A	VG	LG		TD
James Robinson		23	109		4.7	20		0

23 109 4.7 20 0

Green Bay Packers ATT CP YDS SK/YD TD LG INT RTG

raddinu	AII	U	100	OR/ID	עו	Lu	1141	niu
Aaron Rodgers	34	24	325	1/10	2	78	- 1	108.1
TOTAL	34	24	325	1/10	2	78	- 1	108.1
RUSHING	- 1	ATT	Υ	DS	AVG		LG	TD
Aaron Jones		13		46	3.5		20	0
Jamaal Williams		8		30	3.8		7	0
Aaron Rodgers		3		4	1.3		5t	1
Tyler Ervin		1		0	0.0		0	0
TOTAL		25		80	3.2		20	- 1
RECEIVING	- 1	NO.	YD	S	AVG		LG	TD
Davante Adams		8	6	66	8.3		22	- 1
Aaron Jones		5	4	19	9.8		14	0
Marquez Valdes-Scantling		4	14	19 :	37.3		78t	- 1
Robert Tonyan		3	3	33	11.0		23	0
Jamaal Williams		3	2	25	8.3		12	0
Tyler Ervin		1		3	3.0		3	0
TOTAL		24	32	25 1	13.5		78T	2
TOP DEFENSE	T0	T	SOLO	AST	SC	K	YDS	INT
Christian Kirksey		7	4	3	0	.0	0.0	0
Chandon Sullivan		6	6	0	0	.0	0.0	0
Darnell Savage		5	4	- 1	0	.0	0.0	0

TOTAL	18	169	9.4	21	1
Dare Ogunbowale	1	5	5.0	5	0
James Robinson	2	3	1.5	2	0
Tyler Eifert	2	15	7.5	8	0
Chris Conley	4	43	10.8	18	0
DJ Chark Jr.	4	56	14.0	21	0
Keelan Cole	5	47	9.4	13	1
RECEIVING	NO	YDS	AVG	LG	TD

TOTAL	18	169	9	9.4	21	1
TOP DEFENSE	TOT	SOLO	AST	SCK	YDS	INT
Joe Schobert	9	4	5	0.0	0.0	0
Sidney Jones	9	6	3	0.0	0.0	- 1
Daniel Thomas	8	5	3	0.0	0.0	0
FIELD GOALS	FGN	//FGA	PER	CENT	RES	ULTS
Chase McLaughlin		2-2		100.0	(5:	2, 31)

FIELD GOALS	FGM/FGA	PERCEN
Mason Crosby	1-1	100.
TOTAL	1-1	100.

GREEN BAY, Wis. (AP) - Aaron Rodgers threw two touchdown passes and ran for a score, but the Packers needed to make a defensive stand in the final ran for a score, but the Packers needed to make a defensive stand in the final minute to eke out a 24-20 victory over the slumping Jacksonville Jaguars on Sunday, Rodgers withstood windy conditions and put the Packers (7-2) ahead for good with 9:03 left by throwing a 6-yard TD pass to Davante Adams, who had left with an ankle injury earlier in the second half. Rodgers also had a 5-yard touchdown run and a 78-yard socring strike to Marquez Valdes-Scantling, who caught frour passes for a career-high 149 yards. Green Bay's victory wasn't secure until the final minutes. Jacksonville began its last drive on its own 47-yard line with 2:25 left after a 30-yard purt by JK Scott that followed a third-and-1 stop of Agron Jones. The Jaguars got as far as Green Bay's 36 but plack-to-pack sasks by Rashan Gayn and Preston Smith freen Bay's 36, but back-to-back sacks by Rashan Gary and Preston Smith pushed them back to their own side of the field before rookie Jake Luton threw incomplete on fourth-and-26 with 1701 remaining. Luton, who had thrown for 304 yards in his first career start last week, was 18 of 35 for 169 yards Sunday with one touchdown and one interception. Rodgers was 24 of 34 for 325 yards. Keelan Cole scored on a franchise-record 91-yard punt return and a 12-yard reception for Jacksonville (1-8), which lost its eighth straight. Jacksonville's James Robinson rushed for 109 yards on 23 carries.

Team Statistics	Jaguars	Packers
First Downs	16	16
3rd Down Eff. (Made/Att/Pct)	4/13/31%	5/13/38%
4th Down Eff. (Made/Att/Pct)	0/1/0%	0/1/0%
Total Net Yards	260	395
Total Plays	61	60
Yards Per Play	4.3	6.6
Rushes/Net Yards	23/109	25/80
Net Passing	151	315
Pass Attempts/Completions	35/18	34/24
Had Intercepted	1	1
Sacked/Yards Lost	3/18	1/10
Punts/Average	6/45.8	5/43.0
Penalties/Yards	7/86	4/35
Fumbles/Lost	0/0	2/1
Possession Time	28:19	31:41

RESULTS

(39)



Green Bay Packers

Indianapolis Colts

WEEK 11

Green Bay Packers 31, Indianapolis Colts 34 (OT)



31 34

12,495 Lucas Oil Stadium Nov 22, 2020

Indianapolis Colts Starters

		apono eono e			
OFFENSE			DEFENSE		
LT	74	A. Castonzo	DE	50	J. Houston
LG	56	Q. Nelson	DT	99	D. Buckner
C	78	R. Kelly	NT	90	G. Stewart
RG	64	M. Glowinski	DE	94	T. Lewis
RT	62	L. Clark	WLB	53	D. Leonard
TE	81	M. Alie-Cox	MLB	54	A. Walker
WR	11	M. Pittman Jr.	FS	32	J. Blackmon
WR	13	T. Hilton	SS	37	K. Willis
WR	14	Z. Pascal	CB	23	K. Moore II
QB	17	P. Rivers	CB	27	X. Rhodes
RB	21	N. Hines	CB	26	R. Ya-Sin

Groon Boy Bookers

11

GI	een	Day Packers	Start	GIS	•	
OFFEN	SE		DEFENS	Ε		
WR	17	D. Adams	DE	94	D. Lowry	
TE	89	M. Lewis	NT	97	K. Clark	
LT	69	D. Bakhtiari	OLB	91	P. Smith	
LG	74	E. Jenkins	ILB	58	C. Kirksey	
C	63	C. Linsley	ILB	54	K. Martin	
RG	62	L. Patrick	OLB	55	Z. Smith	
RT	77	B. Turner	CB	23	J. Alexander	
WR	83	M. Valdes-Scantling	CB	20	K. King	
WR	19	E. St. Brown	CB	39	C. Sullivan	
QB	12	A. Rodgers	S	31	A. Amos	
RB	33	A. Jones	S	26	D. Savage	

rge (128), Down Judge: Sarah Thomas (53), Line Judge: Rusty Baynes (59), Field Judge: Tom Hill (97), Side Judge: Chad Hill (125), Back Judge: Rich

Scoring Drives

00011	9	1463			
TEAM	QTR	TIME	SCORING PLAY	GB	IND
Packers	1	08:21	R.Tonyan 25 yd. pass from A.Rodgers (M.Crosby kick) (7-51, 4:06)	7	0
Colts	1	05:45	M.Pittman 45 yd. pass from P.Rivers (R.Blankenship kick) (5-75, 2:36)	7	7
Packers	2	09:55	A.Jones 2 yd. run (M.Crosby kick) (6-60, 4:14)	14	7
Packers	2	07:48	D.Adams 5 yd. pass from A.Rodgers (M.Crosby kick) (4-29, 1:53)	21	7
Colts	2	01:52	T.Burton 17 yd. pass from P.Rivers (R.Blankenship kick) (12-75, 5:56)	21	14
Packers	2	00:16	J.Williams 4 yd. pass from A.Rodgers (M.Crosby kick) (6-75, 1:36)	28	14
Colts	3	07:43	R.Blankenship 37 yd. Field Goal (14-56, 7:17)	28	17
Colts	3	01:59	J.Doyle 6 yd. pass from P.Rivers (N.Hines run) (10-55, 3:57)	28	25
Colts	4	11:12	R.Blankenship 32 yd. Field Goal (8-50, 3:56)	28	28
Colts	4	08:56	R.Blankenship 43 yd. Field Goal (4-3, 2:06)	28	31
Packers	4	00:03	M.Crosby 26 yd. Field Goal (10-86, 1:22)	31	31
Colts	OT	07:10	R.Blankenship 39 yd. Field Goal (4-8, 2:02)	31	34

Green Bay	Packers						
PASSING	ATT C	P YDS	SK/YD	TD	LG	INT	RTG

Aaron Rodgers	30 4	ال //	11 1/1	0 3	4/ 1	110.7
TOTAL	38 2	27 31	11 1/1	0 3	47 1	110.7
RUSHING	AT	T	YDS	AVG	LG	TD
Aaron Jones	- 1	0	41	4.1	15	- 1
Aaron Rodgers		3	13	4.3	9	0
Jamaal Williams		5	12	2.4	4	0
TOTAL	- 1	8	66	3.7	15	- 1

Ţ	nd	iar	ıap	ol	is	Co	<u>lts</u>

DeMichael Harris

Jacoby Brissett

Nyheim Hines

Philip Rivers

PASSING	AII	CP	YDS	SK/YD	Iυ	LG	INI	KIG
Philip Rivers	36	24	288	1/8	3	45	- 1	107.2
TOTAL	36	24	288	1/8	3	45	1	107.2
RUSHING	1	ATT	YI	os	AVG		LG	TD
Jonathan Taylor		22		90	4.1		18	0
Jordan Wilkins		4		21	5.3		8	Ω

6

9.5

0.3

-1.0

0

0

0

RECEIVING	NO	YDS	AVG	LG	TD
Davante Adams	7	106	15.1	33	- 1
Robert Tonyan	5	44	8.8	25t	1
Aaron Jones	4	30	7.5	14	(
Marquez Valdes-Scantling	3	55	18.3	47	(
Jace Sternberger	3	23	7.7	12	(
Allen Lazard	2	18	9.0	10	(
Equanimeous St. Brown	1	23	23.0	23	(
Marcedes Lewis	1	8	8.0	8	(
Jamaal Williams	1	4	4.0	4t	- 1
TOTAL	27	311	11.5	47	3

TOTAL	37	140	3.8	19	0
RECEIVING	NO	YDS	AVG	LG	TD
Jonathan Taylor	4	24	6.0	9	0
Michael Pittman Jr.	3	66	22.0	45t	1
Zach Pascal	3	54	18.0	20	0
T.Y. Hilton	3	36	12.0	23	0
Nyheim Hines	3	31	10.3	13	0
Trey Burton	2	25	12.5	17t	1
Mo Alie-Cox	2	16	8.0	8	0
Jordan Wilkins	1	15	15.0	15	0
Marcus Johnson	1	14	14.0	14	0
Jack Doyle	1	6	6.0	6t	1
DeMichael Harris	1	1	1.0	1	0
TOTAL	24	288	12 በ	45T	3

TOP DEFENSE	TOT	SOLO	AST	SCK	YDS	INT
Christian Kirksey	11	6	5	0.0	0.0	1
Raven Greene	8	7	1	0.0	0.0	0
Adrian Amos	7	4	3	0.0	0.0	0

TOP DEFENSE TOT SOLO AST SCK YDS	
Kenny Moore II 10 10 0 0.0 0.0	0
Darius Leonard 6 4 2 0.0 0.0	0
Julian Blackmon 5 5 0 0.0 0.0	0

FIELD GOALS	FGM/FGA	PERCENT	RESULTS
Mason Crosby	1-1	100.0	(26)
TOTAL	1-1	100.0	

FIELD GOALS	FGM/FGA PERCEN	IT RESULTS
Rodrigo Blankenship	4-5 80	.0 50CR (37, 32, 43, 39
TOTAL	4-5 80	.0

INDIANAPOLIS (AP) — After allowing 28 first-half points, the Colts held Green Bay to three second-half points, forced a key fumble in overtime and set up K Rodrigo Blankship's decisive 39-yard field goal for a 34-31 win. The Colts certainly lived up to their No. 1 defensive ranking over the final 33 minutes, forcing three fumbles and an interception, holding RB Aaron Jones to 41 yards rushing on 10 carries and limiting Green Bay (7-3) to 18 offensive snaps over the final two-plus quarters. Yet it almost still wasn't enough. Five Colts holding penalties allowed QB Aaron Rodgers to get one more shot in regulation, starting at the 6-yard line with 85 seconds left. On third-and-10 he hit Marquez Valdes-Scantling for 47 yards before Mason Croshy hit a 26-yard field noal to the the score with 3 seconds left. Out Crosby hit a 26-yard field goal to tie the score with 3 seconds left. But after the Packers won the coin toss and took the ball, rookie S Julian Blackmon split two blockers to strip the ball from Valdes Scantling. DT DeForest Buckner recovered and Blankenship won it moments later.

Team Statistics	Packers	Colts
First Downs	21	23
3rd Down Eff. (Made/Att/Pct)	4/9/44%	6/16/38%
4th Down Eff. (Made/Att/Pct)	0/1/0%	2/2/100%
Total Net Yards	367	420
Total Plays	57	74
Yards Per Play	6.4	5.7
Rushes/Net Yards	18/66	37/140
Net Passing	301	280
Pass Attempts/Completions	38/27	36/24
Had Intercepted	1	1
Sacked/Yards Lost	1/10	1/8
Punts/Average	3/39.0	2/35.5
Penalties/Yards	7/45	8/116
Fumbles/Lost	3/3	1/1
Possession Time	27:49	35:01



WEEK 12 Chicago Bears 25, Green Bay Packers 41 0 🕞 Lambeau Field 🕞 Nov 29, 2020



Chicago Bears Green Bay Packers ... 25 41

Chicago I	Bears :	Starters
-----------	---------	----------

OFFEN	SE		DEFENSE			
WR	12	A. Robinson II	DE	92	B. Urban	
WR	11	D. Mooney	NT	98	B. Nichols	
LT	72	C. Leno Jr.	OLB	52	K. Mack	
LG	65	C. Whitehair	ILB	59	D. Trevathan	
C	67	S. Mustipher	ILB	58	R. Smith	
RG	64	A. Bars	OLB	94	R. Quinn	
RT	74	G. Ifedi	CB	23	K. Fuller	
TE	80	J. Graham	S	39	E. Jackson	
TE	85	C. Kmet	S	38	T. Gipson Sr.	
QB	10	M. Trubisky	CB	33	J. Johnson	

Green Bay Packers Starters

OFFEN	SE		DEFENSI	E		
WR	17	D. Adams	DE	94	D. Lowry	
TE	89	M. Lewis	NT	97	K. Clark	
LT	69	D. Bakhtiari	OLB	52	R. Gary	
LG	74	E. Jenkins	ILB	58	C. Kirksey	
C	63	C. Linsley	ILB	54	K. Martin	
RG	62	L. Patrick	OLB	55	Z. Smith	
RT	77	B. Turner	CB	23	J. Alexander	
WR	83	M. Valdes-Scantling	CB	20	K. King	
WR	13	A. Lazard	CB	39	C. Sullivan	
QB	12	A. Rodgers	S	31	A. Amos	

Scoring Drives

TEAM	QTR	TIME	SCORING PLAY	CHI	GB
Packers	1	07:22	D.Adams 12 yd. pass from A.Rodgers (kick failed, wr) (14-75, 7:38)	0	6
Bears	1	05:14	C.Santos 27 yd. Field Goal (6-59, 2:08)	3	6
Packers	2	14:55	M.Lewis 5 yd. pass from A.Rodgers (M.Crosby kick) (9-75, 5:19)	3	13
Packers	2	04:34	A.Lazard 2 yd. pass from A.Rodgers (M.Crosby kick) (13-80, 7:50)	3	20
Packers	2	03:11	P.Smith 14 yd. fumble return (M.Crosby kick)	3	27
Bears	2	00:19	A.Robinson 1 yd. pass from M.Trubisky (C.Santos kick) (14-87, 2:52)	10	27
Packers	3	06:30	R.Tonyan 39 yd. pass from A.Rodgers (M.Crosby kick) (4-53, 2:15)	10	34
Packers	3	01:12	J.Williams 13 yd. run (M.Crosby kick) (9-66, 4:57)	10	41
Bears	4	11:48	A.Robinson 6 yd. pass from M.Trubisky (C.Santos kick) (13-65, 4:24)	17	41
Bears	4	03:26	D.Montgomery 3 yd. pass from M.Trubisky (M.Trubisky-D.Mooney pass) (15-82, 5:16)	25	41

Chicago Bears

PASSING	ATT	CP	YDS	SK/YD	TD	LG	INT	RTG
Mitchell Trubisky	46	26	242	3/13	3	20	2	74.7
TOTAL	46	26	242	3/13	3	20	2	74.7
RUSHING	F.	TT	YE	OS I	AVG		LG	TD
David Montgomery		11	10	03	9.4		57	0
Mitchell Trubisky		3		10	3.3		11	0
Cordarrelle Patterson		2		8	4.0		6	0
TOTAL		16	12	21	7.6		57	0

RECEIVING	NO	YDS	AVG	LG	TD
Allen Robinson II	8	74	9.3	20	2
David Montgomery	5	40	8.0	13	1
Darnell Mooney	3	34	11.3	13	0
Jimmy Graham	3	32	10.7	16	0
Anthony Miller	3	28	9.3	12	0
Riley Ridley	2	16	8.0	10	0
Ryan Nall	1	10	10.0	10	0
Cole Kmet	1	8	8.0	8	0
TOTAL	26	242	9.3	20	3

						-
TOP DEFENSE	TOT	SOLO	AST	SCK	YDS	INT
Buster Skrine	13	10	3	0.0	0.0	0
Danny Trevathan	10	8	2	0.0	0.0	0
Kyle Fuller	8	5	3	0.0	0.0	0
FIELD GOALS	FGI	//FGA	PER	CENT	RES	ULTS

100.0

100.0

(27)

GREEN BAY, Wis. (AP) — Aaron Rodgers threw four touchdown passes at the Green Bay Packers (8-3) beat the Slumping Chicago Bears (5-9) 41-25 pad their NFC North lead. In his first start since Week 3, Bears quarterban Mitch Trubisky threw three touchdown passes but also committed thre turnovers that led to Packers touchdowns. Darnell Savage picked off a pair Trubisky passes for his first two interceptions of the season. After Za Daris Trubisky passes for his first two interceptions of the season. After Za Daris Smith sacked Trubisky and forced a fumble, Preston Smith picked up to loose ball and ran 14 yards for a touchdown that gave the Packers a 27-lead late in the second quarter. Green Bay led 41-10 before the Bears scorr two fourth-quarter touchdowns. Rodgers capped Green Bay's first serie with a 12-yard scoring strike to Davante Adams, who had a touchdown catt for the sixth straight game. Rodgers threw a 5-yard touchdown pass Marcodes Lewis and a 2-yarder to Allen Lazard later in the first half. Gree Bay finally punted for the first time in its opening series of the second ha but Rodgers followed that up with a 39-yard touchdown pass to Robe
Tonyan. Rodgers' final touchdown throw of the night enabled him to becon the 11th player in NFL history with at least 50,000 career yards passin Adams' touchdown also was his 500th reception in his 95th career gam making him the fastest Packer to reach that plateau. Lewis' touchdown with 400th career catch.

Green Bay Packers

PASSING	ATT	CP	YDS	SK/YD	TD	LG	INT	RTG
Aaron Rodgers	29	21	211	0/0	4	39	0	132.3
TOTAL	29	21	211	0/0	4	39	0	132.3
RUSHING	1	ATT	Υ	DS	AVG		LG	TD
Aaron Jones		17		90	5.3		16	0
Jamaal Williams		17		73	4.3		17	- 1
Aaron Rodgers		2		12	6.0		10	0
Equanimeous St. Brown		- 1		7	7.0		7	0
Tim Boyle		2		0	0.0		0	0
TOTAL		39	1	82	4.7		17	- 1
RECEIVING	- 1	NO.	YD	S	AVG		LG	TD
Davante Adams		6	6	61	10.2		15	- 1
Robert Tonyan		5	6	67	13.4		39t	1
Allen Lazard		4	2	23	5.8		8	- 1
Equanimeous St. Brown		2	3	9	19.5		24	0
Marcedes Lewis		2	1	6	8.0		11	- 1
Jace Sternberger		1		5	5.0		5	0
Aaron Jones		1		0	0.0		0	0
TOTAL		21	21	1 1	10.0		39T	4

TOP DEFENSE	TOT	SOLO	AST	SCK	YDS	INT
Adrian Amos	7	6	1	0.0	0.0	0
Raven Greene	7	3	4	0.0	0.0	0
Izire Alevander	6	5	- 1	0.0	0.0	Λ

FIELD GOALS	FGM/FGA	PERCENT	RESULTS
	No Field Coale		

Team Statistics	Roars	Packers
First Downs	26	28
3rd Down Eff. (Made/Att/Pct)	4/10/40%	6/11/55%
4th Down Eff. (Made/Att/Pct)	1/1/100%	3/3/100%
Total Net Yards	350	393
Total Plays	65	68
Yards Per Play	5.4	5.8
Rushes/Net Yards	16/121	39/182
Net Passing	229	211
Pass Attempts/Completions	46/26	29/21
Had Intercepted	2	0
Sacked/Yards Lost	3/13	0/0
Punts/Average	2/44.0	2/46.0
Penalties/Yards	5/45	3/17
Fumbles/Lost	3/1	0/0
Possession Time	22:16	37:44

Cairo Santos TOTAL



WEEK 13

Philadelphia Eagles 16, Green Bay Packers 30 0 🕞 Lambeau Field 🕞 Dec 6, 2020



16 30

Philadelphia Fagles Green Bay Packers

Philadelphia Eagles Starters D. Barnett WR 10 J Reago D Graham F. Cox J. Hargrave J. Kelce C TE 88 D. Goedert DT 79 A. Maddo: J. Mills 7 Erts J. Driscoll J. Mailata 23 N. Robey J. Peters CB 24 D. Slav B Mcl end

Green Bay Packers Starters

14

		-ay : aonoi -		•.•	
OFFENSE			DEFENSI	E	
WR	17	D. Adams	DE	94	D. Lowry
TE	89	M. Lewis	NT	97	K. Clark
LT	69	D. Bakhtiari	OLB	52	R. Gary
LG	62	L. Patrick	ILB	58	C. Kirksey
C	74	E. Jenkins	ILB	54	K. Martin
RG	77	B. Turner	OLB	55	Z. Smith
RT	71	R. Wagner	CB	23	J. Alexander
WR	83	M. Valdes-Scantling	CB	20	K. King
WR	13	A. Lazard	CB	39	C. Sullivan
QB	12	A. Rodgers	S	31	A. Amos
RB	33	A. Jones	S	26	D. Savage

OFFICIALS: Referee: Bill Vimovich (52), Umpire: Terry Killens Jr. (77), Down Judge: Mike Carr (63), Line Judge: Jeff Seeman (45), Field Judge: David Meslow (118), Side Judge: Don Willard (58), Back Judge: Perry Paganelli (46), Replay Official: Mark Butterworth

Scoring Drives

000111	19 011	463			
TEAM	QTR	TIME	SCORING PLAY	PHI	GB
Eagles	1	07:53	J.Elliott 52 yd. Field Goal (15-41, 7:07)	3	0
Packers	2	08:29	D.Adams 1 yd. pass from A.Rodgers (M.Crosby kick) (14-88, 7:42)	3	7
Packers	2	00:57	R.Tonyan 25 yd. pass from A.Rodgers (M.Crosby kick) (7-82, 3:46)	3	14
Packers	3	07:39	D.Adams 9 yd. pass from A.Rodgers (kick failed, hlu) (7-99, 4:21)	3	20
Packers	4	11:19	M.Crosby 40 yd. Field Goal (14-72, 7:16)	3	23
Eagles	4	07:52	G.Ward 32 yd. pass from J.Hurts (J.Elliott kick) (9-73, 3:27)	10	23
Eagles	4	06:30	J.Reagor 73 yd. punt return (kick failed, wr)	16	23
Packers	4	02:36	A.Jones 77 yd. run (M.Crosby kick) (2-80, 0:21)	16	30

Philadelphia Eagles ATT CP YDS SK/YD TD LG INT RTG

i Addina	A11	O1	100	OIV/ID	10	Lu		III u
Carson Wentz	15	6	79	4/22	0	41	0	57.4
Jalen Hurts	12	5	109	3/5	- 1	34	- 1	67.7
TOTAL	27	11	188	7/27	1	41	1	62.0
RUSHING	F	TT	YE	S .	AVG		LG	TD
Miles Sanders		10		31	3.1		8	0
Jalen Hurts		5	2	29	5.8		13	0
Jordan Howard		4		9	4.8		11	0
Carson Wentz		3		8	6.0		12	0
Jalen Reagor		1		11 '	11.0		11	0
Boston Scott		2		9	4.5		6	0
TOTAL		25	11	17	4.7		13	0
RECEIVING	1	10	YD	S A	WG		LG	TD
Dallas Goedert		5	6	6 1	3.2		41	0
Greg Ward		3	5	7 1	9.0	- 1	32t	1
Zach Ertz		2	3	1 1	5.5		20	0
Jalen Reagor		1	3	4 3	4.0		34	0
TOTAL		11	18	8 1	7.1		41	1

Green Bay Packers

PASSING	AII	CP	YDS	SK/YD	Iυ	LG	INI	KIG
Aaron Rodgers	34	25	295	2/7	3	42	0	128.9
TOTAL	34	25	295	2/7	3	42	0	128.9

RUSHING	ATT	YDS	AVG	LG	TD
Aaron Jones	15	130	8.7	77t	- 1
Jamaal Williams	5	26	5.2	18	0
Aaron Rodgers	4	-3	-0.8	0	0
Marquez Valdes-Scantling	1	-4	-4.0	-4	0
TOTAL	25	149	6.0	77T	- 1

RECEIVING	NO	YDS	AVG	LG	TD
Davante Adams	10	121	12.1	42	2
Robert Tonyan	4	39	9.8	25t	1
Allen Lazard	3	50	16.7	31	0
Aaron Jones	3	18	6.0	9	0
Jamaal Williams	2	10	5.0	5	0
Marcedes Lewis	1	36	36.0	36	0
Malik Taylor	1	14	14.0	14	0
Equanimeous St. Brown	1	7	7.0	7	0
TOTAL	25	295	11.8	42	3

OP DEFENSE	TOT	SOLO	AST	SCK	YDS	INT	TOP DEFENSE	TOT	SOLO	AST	SCK	YDS	
lex Singleton	12	8	4	0.0	0.0	0	Christian Kirksey	7	5	2	0.0	0.0	
vonte Maddox	5	4	1	0.0	0.0	0	Dean Lowry	6	2	4	1.0	0.0	
alen Mills	5	4	1	0.0	0.0	0	Kevin King	5	5	0	0.0	0.0	

FIELD GOALS	FGM/FGA	PERCENT	RESULTS	FIELD GOALS	FGM/FGA	PERCENT	RESULTS
Jake Elliott	1-1	100.0	(52)	Mason Crosby	1-1	100.0	(40)
TOTAL	1-1	100.0		TOTAL	1-1	100.0	

GREEN BAY, Wis. (AP) - Aaron Jones rushed for 130 yards and delivered a game-clinching 77-yard touchdown with 2:36 left as the Packers produced Seven sacks and withstood a fourth-quarter comeback attempt to defeat Philadelphia 30-16 on Sunday. Aaron Rodgers and Davante Adams provided much of the highlights early in the game as Green Bay (9-3) built a 23-3 lead before the Egglies (3-8-1) scored two touchdowns in a span of just over a minute. Philadelphia's comeback started after rookie quarterback Jalen Hurts took over for an ineffective Carson Wentz. Rodgers connected with Adams on two of his three touchdown passes to increase his career total to 400, becoming the seventh player in NFL history to join that fraternity. Rodgers got to No. 400 in his 193rd career game, faster than any other player. He has 36 touchdown passes this year and is the first player to throw at least 35 in five separate seasons. Rodgers also did it in 2011 (45), 2012 (39), 2014 (38) and 2016 (40). After catching Rodgers' 400th touchdown pass, Adams made sure the two-time MVP got the ball back. Adams, who caught 10 passes for 121 yards, has scored in seven straight games to tie Hall of Famer Don Hutson's franchise record. Hutson had a pair of seven-game TD reception streaks in 1941-42 and 1943-44.

Team Statistics Eagles **Packers** First Downs 20 2rd Down Eff (Made/Att/Det) 4/12/219/ E/12/429/

1/1/100%	1/1/100%
278	437
59	61
4.7	7.2
25/117	25/149
161	288
27/11	34/25
1	0
7/27	2/7
5/42.2	4/48.5
4/40	5/30
1/0	1/0
28:21	31:39
	1/1/100% 278 59 4.7 25/117 161 27/11 1 7/27 5/42.2 4/40

TO

Ale

Αv

Jal

INT

0

National Football League Game Summary

NFL Copyright © 2020 by The National Football League. All rights reserved. This summary and play-by-play is for the express purpose of assisting media in their coverage of the game; any other use of this material is prohibited without the written permission of the National Football League.

Date: Sunday, 12/6/2020 Start Time: 3:25 PM CST Philadelphia Eagles at Green Bay Packers at Lambeau Field, Green Bay, WI

Game Day Weather

Game Weather: Cloudy Temp: 34° F (1.1° C) Humidity: 64%, Wind: SW 9 mph Played Open Stadium on Turf: SISGrass Wind Chill: 27

Officials -

Referee: Vinovich, Bill (52) Umpire: Killens, Jr., Terry (77) Down Judge: Carr, Mike (63) Line Judge: Seeman, Jeff (45) Field Judge: Meslow, David (118) Side Judge: Willard, Don (58)

Back Judge: Paganelli, Perry (46) Replay Official: Butterworth, Mark (0)

Lineuns

		Philadelphia Eagles	Green Bay Packers							
	Offense			Defense			Offense			Defense
WR	17 A.Jeffery	DE	96	D.Barnett	WR	17	D.Adams	DE	94	D.Lowry
LT	68 J.Mailata	DT	93	J.Hargrave	LT	69	D.Bakhtiari	NT	97	K.Clark
LG	73 I.Seumalo	DT	91	F.Cox	LG	62	L.Patrick	OLB	52	R.Gary
С	62 J.Kelce	DE	55	B.Graham	С	74	E.Jenkins	ILB	58	C.Kirksey
RG	71 J.Peters	OLB	49	A.Singleton	RG	77	B.Turner	ILB	54	K.Martin
RT	63 J.Driscoll	MLB	57	T.Edwards	RT	71	R.Wagner	OLB	55	Z.Smith
TE	86 Z.Ertz	CB	31	N.Robey	TE	89	M.Lewis	CB	23	J.Alexander
TE	88 D.Goedert	CB	29	A.Maddox	WR	83	M.Valdes-Scantling	CB	20	K.King
WR	18 J.Reagor	CB	24	D.Slay	WR	13	A.Lazard	CB	39	C.Sullivan
RB	26 M.Sanders	S	23	R.McLeod	QB	12	A.Rodgers	S	31	A.Amos
QB	11 C.Wentz	S	21	J.Mills	RB	33	A.Jones	S	26	D.Savage

Substitutions

Substitutions

P 1 C.Johnston, QB 2 J.Hurts, K 4 J.Elliott, WR 13 T.Fulgham, S 22 M.Epps, RB 28 J.Howard, RB 30 C.Clement, RB 35 B.Scott, S 37 G.Arnold, CB 38 M.Jacquet, S 42 K.Wallace, LS 45 R.Lovato, LB 50 D.Riley, LB 52 D.Taylor, LB 54 S.Bradley, DT 61 R.Williams, C/G 67 N.Herbig, G/T 69 M.Pryor, C 74 L.Juriga, DE 75 V.Curry, WR 82 J.Hightower, WR 84 G.Ward, TE 85 R.Rodgers, DE 94 J.Sweat, DT 97 M.Jackson

K 2 M.Crosby, P 6 J.Scott, WR 19 E.St. Brown, S 24 R.Greene, S 25 W.Redmond, CB 29 K.Hollman, RB 30 J.Williams, RB 32 T.Ervin, S 36 V.Scott, LB 42 O.Burks, LS 43 H.Bradley, LB 44 T.Summers, TE 49 D.Dafney, LB 51 K.Barnes, LB 56 R.Ramsey, G 64 B.Braden, T 73 Y.Nijman, G 76 J.Runyan, TE 85 R.Tonyan, WR 86 M.Taylor, TE 87 J.Sternberger, LB 91 P.Smith, DL 93 B.Winn, DL 95 T.Lancaster, DL 96 K.Keke

Did Not Play -Did Not Play T 64 B.Toth

QB 8 T.Boyle

Not Active Not Active -QB 10 J.Love, WR 16 T.Austin, CB 37 J.Jackson, LB 53 J.Garvin, DL 79 A.Rush

QB 7 N.Sudfeld, WR 19 J.Arcega-Whiteside, RB 32 J.Huntley, S 36 R.Ford, DE 58 G.Avery, WR 80 Q.Watkins

Field Goals (r	made () &	missed).

J.Elliott	(52)	M.Crosby			(40)		
		1	2	3	4	ОТ	Total
VISITOR:	Philadelphia Eagles	3	0	0	13	0	16
HOME:	Green Bay Packers	0	14	6	10	0	30

Scoring Plays

Team	Qtr	Time	Play Description (Extra Point) (Drive Info)	Visitor	Home
Eagles	1	7:53	J.Elliott 52 yd. Field Goal (15-41, 7:07)	3	0
Packers	2	8:29	D.Adams 1 yd. pass from A.Rodgers (M.Crosby kick) (14-88, 7:42)	3	7
Packers	2	0:57	R.Tonyan 25 yd. pass from A.Rodgers (M.Crosby kick) (7-82, 3:46)	3	14
Packers	3	7:39	D.Adams 9 yd. pass from A.Rodgers (kick failed, hlu) (7-99, 4:21)	3	20
Packers	4	11:19	M.Crosby 40 yd. Field Goal (14-72, 7:16)	3	23
Eagles	4	7:52	G.Ward 32 yd. pass from J.Hurts (J.Elliott kick) (9-73, 3:27)	10	23
Eagles	4	6:30	J.Reagor 73 yd. punt return (kick failed, wr)	16	23
Packers	4	2:36	A.Jones 77 yd. run (M.Crosby kick) (2-80, 0:21)	16	30
Paid Attendar	ice: 0			Tir	ne: 2:59

Final Individual Statistics

	Dhil-	delpl	aia Ea		IIa		IIU	iviu	uai	30	atistic		en Ba	v Dad	kore			
RUSHING	Fillic	iueipi	ATT	YDS	AVO		LG	TD	RUSH	ITNG		GIE	ен ва	ATT	YDS	AVG	i L	G TE
M.Sanders			10	31	3.	_	8	0	A.Jone	_				15	130	8.7		
J.Hurts			5	29	5.i		13	0	J.Willi					5	26	5.2		, 8 (
J.Hurts J.Howard			4	19	4.8		11	0	A.Rod					4	-3	-0.8		0 (
C.Wentz			3	18	6.0		12	0			antling			1	-4	-4.0		4 (
J.Reagor			1	11	11.0		11	0	IVI. V all	ues-sc	anung				-4	-4.0		4 (
B.Scott			2	9	4.		6	0										
Total			25	117	4.		13	0	Total					25	149	6.0) 7	7
PASSING	ATT	СМР	YDS	SK/YD	TD	LG		RT	PASS	TNG		ATT	СМР	YDS	SK/YD		LG IN	
C.Wentz	15	6	79	4/22	0	41	0	57.4	A.Rod			34	25	295	2/7	3		128.9
J.Hurts	12	5	109	3/5	1	34	1	67.7	A.Rou	yers		34	23	293	2//	3	42 1	120.
Total	27	11	188	7/27	1	41	1	62.0	Total			34	25	295	2/7	3	42 (128.9
	21						'					34						
PASS RECEIVING		TAR	REC	YDS	AVC		LG	TD			IVING		TAR	REC	YDS	AVG		
D.Goedert		7	5	66	13.:		41	0	D.Ada				12	10	121	12.1		
G.Ward		5	3	57	19.0		32	1	R.Ton	,			5	4	39	9.8		
Z.Ertz		4	2	31	15.		20	0	A.Laza				4	3	50	16.7		
J.Reagor		1	1	34	34.0		34	0	A.Jone				3	3	18	6.0		9 (
B.Scott		2	0	0	0.0	-	0	0	J.Willi				2	2	10	5.0		5 (
J.Hightower		2	0	0	0.0		0	0	M.Lev				1	1	36	36.0		
T.Fulgham		2	0	0	0.0		0	0	M.Tay	lor			1	1	14	14.0		
A.Jeffery		1	0	0	0.0		0	0	E.St. E	Brown			2	1	7	7.0		7 (
M.Sanders		1	0	0	0.0	0	0	0	M.Valo	des-Sc	antling		2	0	0	0.0)	0 (
Total		25	11	188	17.	1	41	1	Total				32	25	295	11.8	3 4	2 :
INTERCEPTIONS			NO	YDS	AVC	3	LG	TD	INTE	RCEP	TIONS			NO	YDS	AVG	i L	G TI
									D.Sav	age				1	4	4.0)	4
Total			0	0	(0	0	0	Total					1	4	4.0)	4
PUNTING	NO	YDS	AVG	NET	TE		N20	LG	PUNT	ING		NO	YDS	AVG	NET	ТВ		
C.Johnston	5	211	42.2	42.2		0	3	53	J.Scot	t		4	194	48.5		0		1 5
Total	5	211	42.2	42.2	(0	3	53	Total			4	194	48.5	30.3	0)	1 5
PUNT RETURNS		NO	YDS	AVG	F	С	LG	TD	PUNT	RET	JRNS		NO	YDS	AVG	FC	: L	G TI
J.Reagor		1	73	73.0		1	73	1	T.Ervi	n			1	0	0.0	0)	0
G.Ward		0	0	0.0		1	0	0	C.Sulli	ivan			0	0	0.0	1		0
[OUT OF BOUNDS]		1	0	0.0		0	0	0	[DOW	NED]			1	0	0.0	0)	0
									[OUT	OF BC	UNDS]		2	0	0.0	0)	0
Total		1	73	73.0	:	2	73	1	Total				1	0	0.0	1		0
KICKOFF RETURNS		NO	YDS	AVG	F	С	LG	TD	кіск	OFF R	ETURNS		NO	YDS	AVG	FC	: L	G TI
B.Scott		4	116	29.0	(0	46	0	T.Ervi	n			2	55	27.5	0) 3	3
[TOUCHBACK]		2	0	0.0	(0	0	0	M.Tay	lor			2	45	22.5	0) 2	3
Total		4	116	29.0		0	46	0	Total				4	100	25.0	0) 3	3
Philadelphi	a Eagles	:																
FUMBLES				FUM	I LO	ST	OV	WN-REC	YDS	TD	FORCED	OPF	-REC	YDS	TD	OUT	-BDS	
J.Reagor				1		0		1		0	0		0	0	0		0	
Total				1	ı	0		1	0	0	0		0	0	0		0	
Green Bay I FUMBLES	Packers			FUM	ı LO	ST	ov	VN-REC	YDS	TD	FORCED	ОРЕ	-REC	YDS	TD	оит	-BDS	
A.Rodgers				1		0		0		0	0		0	0	0		0	
A.Rougers						U		0	-0	Û	0		U	Û	U		U	

A.Jones

Total

0

0

1 0 0

-6 0

0

0

0

0 0

0

0 0

Final Team Statistics

TOTAL FIRST DOWNS 77 208 By Rushing 7 6 By Passing 3 14 By Passing 2 0 By Penalty 2 0 By Penalty 2 0 THIRD DOWN EFFICIENCY 41-33/34 5-12-42% FOURTH DOWN EFFICIENCY 1-1000 437 TOTAL NET YARDS 278 437 TOTAL NET YARDS (inc. times thrown passing) 59 61 Average gain per cellsenive play 47 7-2 NET YARDS RUSHING 117 149 Total Rushing Plays 47 60 Takes for a loss-number and yards 26 1-4 MET YARDS PASSING 161 28 Times thrown - yards lost attempting to pass 7-27 2-2 Gross yards passing 161 28 MET YARDS PASSINE 161 42 MET YARDS PASSINE 161 42 MET YARDS PASSINE 161 42 MET YARDS PASS ATTEMPTS-COMPLETIONS-HAD INTERCEPTED		Visitor	Home
By Rushing 7 68 passing 14 By Passing 8 14 By Penalty 2 0 THIRD DOWN EFFICIENCY 4-13-31% 5-12-42% FOURTH DOWN EFFICIENCY 11-100% 11-100% TOTAL NET YARDS 278 437 Total Olfensive Plays (inc. times thrown passing) 59 61 Average gain per Cliensive play 4.7 7.2 NET YARDS RUSHING 117 6.0 Total Rushing Plays 2.5 2.5 Average gain per rushing play 4.7 6.0 Tackles for a loss-number and yards 2.6 1.4 NET YARDS PASSING 161 2.8 Times thrown - yards lost attempting to pass 7.27 2.7 Gross yards passing 18 2.92 PASS ATTEMPTS-COMPLETIONS-HAD INTERCEPTED 27-11-1 3.42 Again per pass play (inc.# thrown passing) 4.7 8.0 KICKOFFS Number-In Ed. John Touchbacks 4.3 6.42 PUTS Sumber and Average 5.22 4.48			
By Passing 8 14 By Penalty 2 0 THIRD DOWN EFFICIENCY 41-33** 51-24-28* FOURTH DOWN EFFICIENCY 11-100% 11-100% TOTAL NET YARDS 278 437 Total Offensive Plays (inc. times thrown passing) 56 66 Average gain per offensive play 47 7.22 NET YARDS RUSHING 117 144 Total Rushing Plays 45 6.0 Average gain per rushing play 47 6.0 Average gain per rushing play 47 6.0 Takels for a loss-number and yards 26 27 Average gain per rushing play 47 6.0 Takels for a loss-number and yards 27 2.0 Goss yards passing 16 2.2 Ayagain per pass play (fir.d thrown passing) 47 8.0 KICKOFFS Number-in End Zone-Touchbacks 4.3 6.4 Had Blocked 9 6.0 6.0 FGs - PATs Had Blocked 9 6.0 6.0 FG			
By Penalty 2 0 THIRD DOWN EFFICIENCY 4-13-31% 5-12-42% FOURTH DOWN EFFICIENCY 1-1-100% 1-1-100% TOTAL NET YARDS 278 4-33 Total Offensive Plays (inc. times thrown passing) 59 6-1 Average gain per offensive play 4.7 7.2 NET YARDS RUSHING 117 149 Total Rushing Plays 2.5 2.5 Average gain per rushing play 4.7 6.0 Tackes for a loss-number and yards 2.6 1-4 NET YARDS PASSING 161 2.28 Times thrown - yards lost attempting to pass 7.2 2.7 Gross yards passing 181 2.9 Aveg gain per pass play (inc. thrown passing) 4.7 8.0 Avig gain per pass play (inc. thrown passing) 4.7 8.0 Average gain per user passing (inc. thrown passing) 4.7 8.0 KICKDFFS Number-In End Zone-Touchbacks 4.3 6.4 KIZHDIS Value and Varsage 4.2 4.3 6.4 Had Blocked 5.0			
THIRD DOWN EFFICIENCY			
FOURTH DOWN EFFICIENCY 1-1-100% 1-1-100% TOTAL NET YARDS 278 437 Total Offensive Plays (in. times thrown passing) 59 61 Average gain per offensive play 47 7.72 NET YARDS RUSHING 117 61 Total Rushing Plays 47 6.06 Average gain per rushing play 47 6.06 Tackles for a loss-number and yards 26 1-14 NET YARDS PASSING 16 28 NET YARDS PASSING 16 28 Times thrown-yards lost attempting to pass 7-27 2-2 Gross yards passing 188 295 PASS ATTEMPTS-COMPLETIONS-HAD INTERCEPTED 27-11 3.25 Avg gain per pass play (inc.# thrown passing) 43 6.42 PUNTS Number and Average 43-0 6.42 PUNTS Number and Average 43-0 6.0 Total RETURN YARDAGE (Not Including Kickoffs) 7-2 7 No. and Yards Furn Returns 17-3 1-4 POMALTIES Number and Lost 1-1 1-1		-	-
TOTAL NET YARDS 278 437 Total Offensive Plays (inc. times thrown passing) 59 61 Average gain per offensive play 47 7.2 NET YARDS RUSHING 117 1418 Total Rushing Plays 25 25 Average gain per rushing play 4.7 6.0 Tackles for a loss-number and yards 2-6 1-14 NET YARDS PASSING 161 288 Times thrown- yards lost attempting to pass 7-27 2-7 Gross yards passing 4.7 8.0 YASS ATTEMPTS-COMPLETIONS-HAD INTERCEPTED 27-111 34-25 Ay gain per pass play (inc.# thrown passing) 4.7 8.0 KICKOFFS Number-in End Zone-Touchbacks 4.3 6-4-2 PUNTS Number and Average 42 4-2 But Bid Blocked 9 9-0 FGs - PATS Had Blocked (Not Including Kickoffs) 73 4-4 No. and Yards Fulk Returns 4.7 1-0 No. and Yards Fulk Returns 4.7 1-0 No. and Yards Lickoff Returns 4.1 <			
Total Offensive Plays (inc. times thrown passing) 58 61 Average gain per offensive play 47 7.2 NET YARDS RUSHING 117 1418 Total Rushing Plays 25 225 Average gain per rushing play 47 6.0 Tackles for a loss-rumber and yards 2-6 1-4 NET YARDS PASSING 161 288 Times thrown- yards lost attempting to pass 7-27 2-7 Gross yards passing 188 2-25 PASS ATTEMPTS-COMPLETIONS-HAD INTERCEPTED 27-11-1 3-2-5 Avg gain per pass play (inc.# thrown passing) 4.7 8.0 KICKOFFS Number-in End Zone-Touchbacks 4.3 6-42 PUNTS Number and Average 5-42 4-85 Had Blocked 0 0 FGs - PATS Had Blocked 0 0 No. and Yards Punt Returns 1-3 1-4 No. and Yards Kickoff Returns 4-16 4-10 No. and Yards Kickoff Returns 4-16 4-10 FUNALTIES Number and Yards 2 4-1			
Average gain per offensive play 4.7 7.2 NET YARDS RUSHING 117 149 Total Rushing Plays 2.6 16.0 Average gain per rushing play 4.7 6.0 Tackles for a loss-number and yards 2.6 1.4 NET YARDS PASSING 161 2.8 Times thrown - yards lost attempting to pass 7-27 2.2 Gross yards passing 188 2.95 PASS ATTEMPTS-COMPLETIONS-HAD INTERCEPTED 27-11-1 34-25-5 Avg gain per pass play (inc.# thrown passing) 4.7 8.0 KICKOFFS Number-in End Zone-Touchbacks 4.3-0 6-42 PUNTS Number and Average 5-42.2 4-86.5 Had Blocked 0 0 FG-S - PATS Had Blocked 0 0 No. and Yards Punt Returns 1-1 1 No. and Yards Punt Returns 4-1 4-1 No. and Yards kickoff Returns 4-1 1-1 No. and Yards laterception Returns 1-0 1-1 FUMBLES Number and Lost 1-1 1-1			
NET YARDS RUSHING 117 148 Total Rushing Plays 25 25 Average gain per rushing play 4.7 6.0 Tackles for a loss-number and yards 2-6 1-4 NET YARDS PASSING 161 288 Times thrown - yards lost attempting to pass 7-27 2-7 Gross yards passing 168 295 PASS ATTEMPTS-COMPLETIONS-HAD INTERCEPTED 27-11.1 3-25 Avg gain per pass play (inc.# thrown passing) 4.7 8.0 KICKOFFS Number-in End Zone-Touchbacks 4.3-0 6-42 PUNTS Number and Average 54.2 4-8 Had Blocked 0 0 FG - PATs Had Blocked 0 0 No. and Yards Returns 1.7 1-0 No. and Yards Funt Returns 1.7 1-0 No. and Yards (kofoff Returns 1.7 1-0 No. and Yards (kofoff Returns 1.0 1-0 PENALTIES Number and Lost 1.1 1-0 TOUCHDOWNS 2 4 Rushing 1			
Total Rushing Plays 25 25 Average gain per rushing play 47 6.60 Tackles for a loss-number and yards 26 1.14 NET YARDS PASSING 161 288 Times thrown - yards lost attempting to pass 7-27 2-7 Gross yards passing 188 2.95 PASS ATTEMPTS-COMPLETIONS-HAD INTERCEPTED 27-11 34-25 Ayg gain per pass play (inc.# thrown passing) 47 8.0 KICKOFFS Number-in End Zone-Touchbacks 4-30 6-42 FQS- PATS Had Blocked 0 0 FGS- PATS Had Blocked 0 0 Mo. and Yards Puri Returns 1-3 1-4 No. and Yards Kickoff Returns 1-3 1-4 No. and Yards Kickoff Returns 1-1 1-1 No. and Yards Interception Returns 1-1 1-1 PUBLIES Number and Lost 1-1 1-1 TOUCHDOWNS 2 1-1 Rushing 0 1-1 Punt Returns 1-2 3-4 Kicking Made-Attempts	Average gain per offensive play	4.7	7.2
Average gain per rushing play 4.7 6.0 Tackles for a loss-number and yards 2-6 1-4 NET YARDS PASSING 16 2.88 Times thrown - yards lost attempting to pass 7-27 2-7 Gross yards passing 188 2.99 PASS ATTEMPTS-COMPLETIONS-HAD INTERCEPTED 27-11-1 34-25-0 Avg gain per pass play (inc.# thrown passing) 4-30 6-42-2 FUNTS Number and Average 5-42.2 4-48-5 Had Blocked 0 0 0 FGs - PATS Had Blocked 0 0 0 Net Punting Average 42.2 30.3 1 No. and Yards Punt Returns 17.3 1-0 No. and Yards Kickoff Returns 1-73 1-0 No. and Yards Interception Returns 1-73 1-0 No. and Yards Interception Returns 1-73 1-0 PUBLIES Number and Lost 1-0 1-1 TUUGHDOWNS 2 1-0 Rushing 0 1 Punt Returns 1-2 3-4	NET YARDS RUSHING		
Tackles for a loss-number and yards 2-6 1-4 NET YARDS PASSING 161 288 Times thrown - yards lost attempting to pass 7-27 2-7 Gross yards passing 188 295 PASS ATTEMPTS-COMPLETIONS-HAD INTERCEPTED 27-11-1 34-25-0 Avg gain per pass play (inc.# thrown passing) 4.7 8.0 KICKOFFS Number-In End Zone-Touchbacks 4.3-0 6-4-2 PUNTS Number and Average 5-2.2 4-48.5 Had Blocked 0-0 0 Net Punting Average 42.2 30.3 TOTAL RETURN YARDAGE (Not Including Kickoffs) 73 4 No. and Yards Punt Returns 1-73 1-10 No. and Yards (kickoff Returns 4-116 4-10 No. and Yards Interception Returns 4-40 5-30 FUMBLES Number and Lost 1-0 1-1 TOUCHDOWNS 2 4 Rushing 1 3 Passing 1 3 Passing 1 3 Punt Returns 1-2<	Total Rushing Plays	25	25
NET YARDS PASSING 161 288 Times thrown- yards lost attempting to pass 7-27 2-7 Gross yards passing 188 295 PASS ATTEMPTS-COMPLETIONS-HAD INTERCEPTED 27-11-1 34-25-0 Avg gain per pass play (inc.# thrown passing) 4-1-0 6-6-2 KICKOFFS Number-In End Zone-Touchbacks 4-3-0 6-42 PUNTS Number and Average 5-42.2 4-48.5 Had Blocked 0 0 FGS - PATS Had Blocked 0 0 Rev Punting Average 42.2 30.3 TOTAL RETURN YARDAGE (Not Including Kickoffs) 73 4 No. and Yards Punt Returns 1-73 1-0 No. and Yards Kickoff Returns 4-116 4-10 No. and Yards Interception Returns 0 1-1 FUMBLES Number and Lost 1-0 1-1 TOUCHDOWNS 2 4 Rushing 0 1-1 Passing 1 0 Punt Returns 1-1 1-1 EXTRA POINTS Made-Attempts 1	Average gain per rushing play	4.7	6.0
Times thrown - yards lost attempting to pass 7-27 Gross yards passing 188 295 PASS ATTEMPTS-COMPLETIONS-HAD INTERCEPTED 27-11-1 34-25-0 Avg gain per pass play (inc.# thrown passing) 4.7 8.0 KICKOFFS Number-In End Zone-Touchbacks 4.3-0 6-42 PUNTS Number and Average 5-42.2 4-48.5 Had Blocked 0 0 0 FGS - PATs Had Blocked 0 0 0 0 Net Punting Average 42.2 3.0 4 0 1 0 0 0	Tackles for a loss-number and yards	2-6	1-4
Gross yards passing 188 298 PASS ATTEMPTS-COMPLETIONS-HAD INTERCEPTED 27-11-1 34-25-0 Avg gain per pass play (inc.# thrown passing) 4.7 8.0 KICKOFFS Number-In End Zone-Touchbacks 4-30 6-4-2 PUNTS Number and Average 5-42.2 4-48.5 Had Blocked 0.0 0 0-0 FGS - PATs Had Blocked 0.0 0 0-0 Net Punting Average 42.2 30.3 4 No. and Yards DAGE (Not Including Kickoffs) 73 4 6 No. and Yards Number and Yards 4-10 4-10 4-10 No. and Yards Interception Returns 4-10 4-10 4-10 PUMBLES Number and Yards 4-10 1-3 1-10 FUMBLES Number and Lost 1-0 1-1 1-1 TOUCHDOWNS 2 4-1 1-1 Rasing 1-1 0 1-2 Punt Returns 1-1 0 1-1 Punt Returns 1-2 3-4 Kicking Made-Attempts	NET YARDS PASSING		
PASS ATTEMPTS-COMPLETIONS-HAD INTERCEPTED 27-11-1 34-25-0 Avg gain per pass play (inc.# thrown passing) 4.7 8.0 KICKOFFS Number-in End Zone-Touchbacks 4-30 6-4-2 PUNTS Number and Average 5-42.2 4-48.5 Had Blocked 0 0 FGS - PATS Had Blocked 0 0 Net Punting Average 42.2 30.3 TOTAL RETURN YARDAGE (Not Including Kickoffs) 73 4 No. and Yards Punt Returns 1-73 1-0 No. and Yards kickoff Returns 4-10 5-3 No. and Yards kickoff Returns 4-16 4-10 No. and Yards kickoff Returns 4-40 5-30 FUMBLES Number and Yards 4-40 5-30 FUMBLES Number and Yards 4-4 1-0 TOUCHDOWNS 2 4 Rushing 1 0 Passing 1 0 Passing 1 0 Putt Returns 1 0 EXTRA POINTS Made-Attempts 1 1 <td>Times thrown - yards lost attempting to pass</td> <td>7-27</td> <td>2-7</td>	Times thrown - yards lost attempting to pass	7-27	2-7
Avg gain per pass play (inc.# thrown passing) 4.7 8.0 KICKOFFS Number-In End Zone-Touchbacks 4.3-0 6-4-2 PUNTS Number and Average 5-42.2 4-48.5 Had Blocked 0 0 FGS - PATS Had Blocked 0-0 0 Net Punting Average 42.2 30.3 TOTAL RETURN YARDAGE (Not Including Kickoffs) 73 4 No. and Yards Punt Returns 1-73 1-0 No. and Yards Kickoff Returns 4-116 4-100 No. and Yards Interception Returns 0-0 1-4 PENALTIES Number and Yards 4-10 5-30 FUMBLES Number and Lost 1-0 1-0 TOUCHDOWNS 2 4 Rushing 0 1 Passing 1 3 Punt Returns 1 3 EXTRA POINTS Made-Attempts 1-2 3-4 Kicking Made-Attempts 1-1 1-1 FIELD GOALS Made-Attempts 1-1 1-1 RED ZONE EFFICIENCY 0-0-0% 2-2-100%	Gross yards passing	188	295
KICKOFFS Number-In End Zone-Touchbacks 43-30 6-4-2 PUNTS Number and Average 5-42.2 4-48.5 Had Blocked 0 0 0 FGS - PATS Had Blocked 0 0 0 Net Punting Average 42.2 30.3 TOTAL RETURN YARDAGE (Not Including Kickoffs) 73 4 No. and Yards Punt Returns 1-73 1-0 No. and Yards Kickoff Returns 4-116 4-100 No. and Yards Kickoff Returns 0-0 1-4 PENALTIES Number and Yards 4-40 5-30 FUMBLES Number and Lost 1-0 1-0 TOUCHDOWNS 2 4 Rushing 0 1 Passing 1 3 Punt Returns 1 3 EXTRA POINTS Made-Attempts 1-2 3-4 Kicking Made-Attempts 1-1 1-1 Kicking Made-Attempts 1-1 1-1 RED ZONE EFFICIENCY 0-0-0% 2-2-100% GOAL TO GO EFFICIENCY 0-0-0% 2-2-10	PASS ATTEMPTS-COMPLETIONS-HAD INTERCEPTED	27-11-1	34-25-0
PUNTS Number and Average 542.2 4-48.5 Had Blocked 0 0 FGS - PATS Had Blocked 0-0 0 Net Punting Average 42.2 30.3 TOTAL RETURN YARDAGE (Not Including Kickoffs) 73 4 No. and Yards Punt Returns 1-73 1-0 No. and Yards Kickoff Returns 4-116 4-100 No. and Yards Interception Returns 0-0 1-4 PENALTIES Number and Yards 4-0 5-30 FUMBLES Number and Lost 1-0 1-0 TOUCHDOWNS 2 4 Rushing 0 1 Passing 1 3 Punt Returns 1 0 EXTRA POINTS Made-Attempts 1 3 Kicking Made-Attempts 1-1 1-1 RED ZONE EFFICIENCY 0-0-0% 2-2-100% GOAL TO GO EFFICIENCY 0-0-0% 2-2-100% SAFETIES 0 0 FINAL SCORE 16 3	Avg gain per pass play (inc.# thrown passing)	4.7	8.0
Had Blocked 0 0 FGs - PATs Had Blocked 0-0 0-0 Net Punting Average 42.2 30.3 TOTAL RETURN YARDAGE (Not Including Kickoffs) 73 4 No. and Yards Punt Returns 1-73 1-0 No. and Yards Kickoff Returns 4-116 4-100 PENALTIES Number and Yards 4-0 1-3 FUMBLES Number and Lost 1-0 1-0 TOUCHDOWNS 2 4 Rushing 1 3 Punt Returns 1 3 Punt Returns 1 3 EXTAR POINTS Made-Attempts 1-2 3-4 Kicking Made-Attempts 1-1 1-1 RED ZONE EFFICIENCY 0-0-0% 2-2-100% GOAL TO GO EFFICIENCY 0-0-0% 2-2-100% SAFETIES 0-0 2-2-100% SA	KICKOFFS Number-In End Zone-Touchbacks	4-3-0	6-4-2
FGS - PATS Had Blocked 0-0 0-0 Net Punting Average 42.2 30.3 TOTAL RETURN YARDAGE (Not Including Kickoffs) 73 4 No. and Yards Punt Returns 1-73 1-0 No. and Yards Kickoff Returns 4-116 4-100 No. and Yards Interception Returns 4-116 4-100 PENALTIES Number and Yards 4-0 1-2 FUMBLES Number and Lost 1-0 1-1 FUMBLES Number and Lost 1-0 1-1 Rushing 1 1-3 1-3 Passing 1 3 3 Punt Returns 1 3 3 EXTRA POINTS Made-Attempts 1-2 3-4 Kicking Made-Attempts 1-1 1-1 RED ZONE EFFICIENCY 0-0-0 2-2-100 GOAL TO GO EFFICIENCY 0-0-0% 2-2-100 SAFETIES 1-6 3-0 FINAL SCORE 1-6 3-0	PUNTS Number and Average	5-42.2	4-48.5
Nee Punting Average 42.2 30.3 TOTAL RETURN YARDAGE (Not Including Kickoffs) 73 4 No. and Yards Punt Returns 1-73 1-0 No. and Yards Kickoff Returns 4-116 4-100 No. and Yards Interception Returns 0-0 1-4 PENALTIES Number and Yards 4-40 5-30 FUMBLES Number and Lost 1-0 1-0 TOUCHDOWNS 2 4-4 Rushing 0 1 Passing 1 3 Punt Returns 1 0 EXTRA POINTS Made-Attempts 1-2 3-4 Kicking Made-Attempts 1-1 1-1 FIELD GOALS Made-Attempts 1-1 1-1 RED ZONE EFFICIENCY 0-0-0% 2-2-100% GOAL TO GO EFFICIENCY 0-0-0% 2-2-100% SAFETIES 0 0 FINAL SCORE 16 3	Had Blocked	0	0
TOTAL RETURN YARDAGE (Not Including Kickoffs) 73 4 No. and Yards Punt Returns 1-73 1-0 No. and Yards Kickoff Returns 4-116 4-100 No. and Yards Interception Returns 0-0 1-4 PENALTIES Number and Yards 4-40 5-30 FUMBLES Number and Lost 1-0 1-0 TOUCHDOWNS 2 4 Rushing 0 1 Passing 1 3 Punt Returns 1 0 EXTRA POINTS Made-Attempts 1-2 3-4 Kicking Made-Attempts 1-1 1-1 RED ZONE EFFICIENCY 0-0-0 2-2-100% GOAL TO GO EFFICIENCY 0-0-0% 2-2-100% SAFETIES 0 0 FINAL SCORE 16 30	FGs - PATs Had Blocked	0-0	0-0
No. and Yards Punt Returns 1-73 1-00 No. and Yards Kickoff Returns 4-116 4-100 No. and Yards Interception Returns 0-0 1-4 PENALTIES Number and Yards 4-40 5-30 FUMBLES Number and Lost 1-0 1-0 TOUCHDOWNS 2 4 Rushing 0 1 Passing 1 3 Punt Returns 1 0 EXTRA POINTS Made-Attempts 1-2 3-4 Kicking Made-Attempts 1-1 1-1 FIELD GOALS Made-Attempts 1-1 1-1 RED ZONE EFFICIENCY 0-0-0% 2-2-100% GOAL TO GO EFFICIENCY 0-0-0% 2-2-100% SAFETIES 0 0 FINAL SCORE 16 30	Net Punting Average	42.2	30.3
No. and Yards Kickoff Returns 4-116 4-100 No. and Yards Interception Returns 0-0 1-4 PENALTIES Number and Yards 4-40 5-30 FUMBLES Number and Lost 1-0 1-0 TOUCHDOWNS 2 4 Rushing 0 1 Passing 1 3 Punt Returns 1 0 EXTRA POINTS Made-Attempts 1-2 3-4 Kicking Made-Attempts 1-2 3-4 FIELD GOALS Made-Attempts 1-1 1-1 RED ZONE EFFICIENCY 0-0-0% 2-2-100% GOAL TO GO EFFICIENCY 0-0-0% 2-2-100% SAFETIES 0 0 FINAL SCORE 16 30	TOTAL RETURN YARDAGE (Not Including Kickoffs)	73	4
No. and Yards Interception Returns 0-0 1.4 PENALTIES Number and Yards 4-40 5-30 FUMBLES Number and Lost 1-0 1-0 TOUCHDOWNS 2 4 Rushing 0 1 Passing 1 3 Punt Returns 1 0 EXTRA POINTS Made-Attempts 1-2 3-4 Kicking Made-Attempts 1-2 3-4 FIELD GOALS Made-Attempts 1-1 1-1 RED ZONE EFFICIENCY 0-0-0% 2-2-100% GOAL TO GO EFFICIENCY 0-0-0% 2-2-100% SAFETIES 0-0 0-0 0-0 FINAL SCORE 16 30	No. and Yards Punt Returns	1-73	1-0
PENALTIES Number and Yards 4-40 5-30 FUMBLES Number and Lost 1-0 1-0 TOUCHDOWNS 2 4 Rushing 0 1 Passing 1 3 Punt Returns 1 0 EXTRA POINTS Made-Attempts 1-2 3-4 Kicking Made-Attempts 1-2 3-4 FIELD GOALS Made-Attempts 1-1 1-1 RED ZONE EFFICIENCY 0-0-0% 2-2-100% GOAL TO GO EFFICIENCY 0-0-0% 2-2-100% SAFETIES 0 0 FINAL SCORE 16 30	No. and Yards Kickoff Returns	4-116	4-100
FUMBLES Number and Lost 1-0 1-0 TOUCHDOWNS 2 4 Rushing 0 1 Passing 1 3 Punt Returns 1 0 EXTRA POINTS Made-Attempts 1-2 3-4 Kicking Made-Attempts 1-2 3-4 FIELD GOALS Made-Attempts 1-1 1-1 RED ZONE EFFICIENCY 0-0-0% 2-2-100% GOAL TO GO EFFICIENCY 0-0-0% 2-2-100% SAFETIES 0-0 0-0 FINAL SCORE 16 30	No. and Yards Interception Returns	0-0	1-4
TOUCHDOWNS 2 4 Rushing 0 1 Passing 1 3 Punt Returns 1 0 EXTRA POINTS Made-Attempts 1-2 3-4 Kicking Made-Attempts 1-2 3-4 FIELD GOALS Made-Attempts 1-1 1-1 RED ZONE EFFICIENCY 0-0-0% 2-2-100% GOAL TO GO EFFICIENCY 0-0-0% 2-2-100% SAFETIES 0 0 FINAL SCORE 16 30	PENALTIES Number and Yards	4-40	5-30
Rushing 0 1 Passing 1 3 Punt Returns 1 0 EXTRA POINTS Made-Attempts 1-2 3-4 Kicking Made-Attempts 1-2 3-4 FIELD GOALS Made-Attempts 1-1 1-1 RED ZONE EFFICIENCY 0-0-0% 2-2-100% GOAL TO GO EFFICIENCY 0-0-0% 2-2-100% SAFETIES 0 0 FINAL SCORE 16 30	FUMBLES Number and Lost	1-0	1-0
Passing 1 3 Punt Returns 1 0 EXTRA POINTS Made-Attempts 1-2 3-4 Kicking Made-Attempts 1-2 3-4 FIELD GOALS Made-Attempts 1-1 1-1 RED ZONE EFFICIENCY 0-0-0% 2-2-100% GOAL TO GO EFFICIENCY 0-0-0% 2-2-100% SAFETIES 0 0 FINAL SCORE 16 30	TOUCHDOWNS	2	4
Punt Returns 1 0 EXTRA POINTS Made-Attempts 1-2 3-4 Kicking Made-Attempts 1-2 3-4 FIELD GOALS Made-Attempts 1-1 1-1 RED ZONE EFFICIENCY 0-0-0% 2-2-100% GOAL TO GO EFFICIENCY 0-0-0% 2-2-100% SAFETIES 0 0 FINAL SCORE 16 30	Rushing	0	1
EXTRA POINTS Made-Attempts 1-2 3-4 Kicking Made-Attempts 1-2 3-4 FIELD GOALS Made-Attempts 1-1 1-1 RED ZONE EFFICIENCY 0-0-0% 2-2-100% GOAL TO GO EFFICIENCY 0-0-0% 2-2-100% SAFETIES 0 0 FINAL SCORE 16 30	Passing	1	3
Kikking Made-Attempts 1-2 3-4 FIELD GOALS Made-Attempts 1-1 1-1 RED ZONE EFFICIENCY 0-0-0% 2-2-100% GOAL TO GO EFFICIENCY 0-0-0% 2-2-100% SAFETIES 0 0 FINAL SCORE 16 30	Punt Returns	1	0
FIELD GOALS Made-Attempts 1-1 1-1 RED ZONE EFFICIENCY 0-0-0% 2-2-100% GOAL TO GO EFFICIENCY 0-0-0% 2-2-100% SAFETIES 0 0 FINAL SCORE 16 30	EXTRA POINTS Made-Attempts	1-2	3-4
RED ZONE EFFICIENCY 0-0-0% 2-2-100% GOAL TO GO EFFICIENCY 0-0-0% 2-2-100% SAFETIES 0 0 FINAL SCORE 16 30	Kicking Made-Attempts	1-2	3-4
GOAL TO GO EFFICIENCY 0-0-0% 2-2-100% SAFETIES 0 0 FINAL SCORE 16 30	FIELD GOALS Made-Attempts	1-1	1-1
SAFETIES 0 0 FINAL SCORE 16 30	RED ZONE EFFICIENCY	0-0-0%	2-2-100%
FINAL SCORE 16 30	GOAL TO GO EFFICIENCY	0-0-0%	2-2-100%
	SAFETIES	0	0
TIME OF POSSESSION 28:21 31:39	FINAL SCORE	16	30
	TIME OF POSSESSION	28:21	31:39

Ball Possession And Drive Chart

Philadelphia Eagles

#	Time Recd	Time Lost		How Ball Obtained	Drive Began	# Play	Yds Gain	Yds Pen	Net Yds	1st Down	Last Scrm	How Given Up
1	15:00	7:53	7:07	Kickoff	PHI 25	15	46	-5	41	4	GB 34	Field Goal
2	5:41	1:11		Punt	PHI 38	6	21	0	21	2	GB 41	Punt
3	8:29	4:43		Kickoff	PHI 10	5	4	5	9	1	PHI 19	Punt
4	0:57	0:00	0:57	Kickoff	PHI 25	6	19	0	19	2	PHI 41	End of Half
5	13:49	12:00	1:49	Punt	PHI 10	4	37	0	37	1	PHI 47	Punt
6	7:39	3:35		Kickoff	PHI 25	6	44	-10	34	1	GB 41	Punt
7	11:19	7:52		Kickoff	PHI 27	9	83	-10	73	4	GB 32	Touchdown
8	4:49	2:57	1:52	Punt	PHI 31	5	7	0	7	1	PHI 38	Punt
9	2:36	1:47	0:49	Kickoff	50	4	17	0	17	1	GB 33	Interception

(241) Average PHI 27

Green	Bay	Packers
-------	-----	---------

G	гееп вау	Packer	5									
#	Time Recd	Time Lost		How Ball Obtained	Drive Began	# Play	Yds Gain	Yds Pen	Net Yds	1st Down	Last Scrm	How Given Up
1	7:53	5:41	2:12	Kickoff	GB 25	3	-4	0	-4	0	GB 21	Punt
2	1:11	8:29	7:42	Punt	GB 12	14	88	0	88	6	* PHI 1	Touchdown
3	4:43	0:57	3:46	Punt	GB 18	7	82	0	82	3	PHI 25	Touchdown
4	15:00	13:49	1:11	Kickoff	GB 33	3	3	0	3	0	GB 36	Punt
5	12:00	7:39	4:21	Punt	GB 1	7	99	0	99	4	* PHI 9	Touchdown
6	3:35	11:19	7:16	Punt	GB 6	14	72	0	72	5	PHI 22	Field Goal
7	7:52	6:30	1:22	Kickoff	GB 23	3	3	-5	-2	0	GB 21	Punt
8	6:30	4:49	1:41	Kickoff	GB 22	3	0	0	0	0	GB 22	Punt
9	2:57	2:36	0:21	Punt	GB 20	2	80	0	80	1	GB 23	Touchdown
10	1:47	0:00	1:47	Interception	GB 34	6	8	0	8	1	GB 43	End of Game

(194) Average GB 19

^{*} inside opponent's 20

Time of	Possession by Quarter	1st	2nd	3rd	4th	ОТ	Total
Visitor	Philadelphia Eagles	11:37	4:43	5:53	6:08		28:21
Home	Green Bay Packers	3:23	10:17	9:07	8:52		31:39

Kickoff Drive No.-Start Average Eagles: 6 - PHI 27 Packers: 4 - GB 26

Final Defensive Statistics

Philadelphia Eagles			Re	egular	Defensi	ve P	ays	5				S	pecial	Team	ıs			Misc		
	TKL	AST	сомв	SK	/ YDS	TFL	Q	IN	PD	FF	FR	TKL	AST	FF	FR	BL	TKL	AST	FF	FR
A.Singleton	8	4	12	0	0	0	(0	0	0	0	0	0	0	0	0	0	0	0	0
A.Maddox	4	1	5	0	0	0	(0	1	0	0	0	0	0	0	0	0	0	0	0
J.Mills	4	1	5	0	0	0	(0	0	0	0	0	0	0	0	0	0	0	0	0
R.McLeod	3	1	4	0	0	1	(0	0	0	0	0	0	0	0	0	0	0	0	0
F.Cox	1	3	4	0	0	0	(0	0	0	0	0	0	0	0	0	0	0	0	0
R.Williams	2	1	3	0	0	0	(0	0	0	0	0	0	0	0	0	0	0	0	0
V.Curry	2	0	2	0	0	1	3	3 0	0	0	0	0	0	0	0	0	0	0	0	0
D.Slay	2	0	2	0	0	0	(0	1	0	0	0	0	0	0	0	0	0	0	0
M.Epps	2	0	2	0	0	0	(0	0	0	0	0	0	0	0	0	0	0	0	0
T.Edwards	1	1	2	1	0	0	1	0	0	0	0	1	1	0	0	0	0	0	0	0
J.Hargrave	1	1	2	1	7	1	1	0	0	0	0	0	0	0	0	0	0	0	0	0
N.Robey	1	1	2	0	0	0	(0	0	0	0	0	0	0	0	0	0	0	0	0
M.Jacquet	1	1	2	0	0	0	(0	0	0	0	0	0	0	0	0	0	0	0	0
D.Barnett	0	2	2	0	0	0	(0	0	0	0	0	0	0	0	0	0	0	0	0
B.Graham	1	0	1	0	0	0	1	0	0	0	0	0	0	0	0	0	0	0	0	0
K.Wallace	1	0	1	0	0	0	(0	0	0	0	1	1	0	0	0	0	0	0	0
D.Riley	1	0	1	0	0	0	(0	0	0	0	0	1	0	0	0	0	0	0	0
M.Jackson	1	0	1	0	0	0	(0	0	0	0	0	0	0	0	0	0	0	0	0
J.Sweat	0	1	1	0	0	0	(0	0	0	0	0	1	0	0	0	0	0	0	0
G.Arnold	0	0	0	0	0	0	(0	0	0	0	1	0	0	0	0	0	0	0	0
D.Taylor	0	0	0	0	0	0	(0	0	0	0	0	1	0	0	0	0	0	0	0
J.Reagor	0	0	0	0	0	0	(0	0	0	0	0	0	0	1	0	0	0	0	0
J.Kelce	0	0	0	0	0	0	(0	0	0	0	0	0	0	0	0	1	0	0	0
Total	36	18	54	2	7	3	•	6 0	2	0	0	3	5	0	1	0	1	0	0	0

TKL = Tackle AST = Assist COMB = Combined QH=QB Hit IN = Interception PD = Pass Defense FF = Forced Fumble FR = Fumble Recovery

Green Bay Packers			R	egular	Defens	ive Pla	ays					S	pecial	Team	S			Misc		
	TKL	AST	СОМВ	SK	/ YDS	TFL	QН	IN	PD	FF	FR	TKL	AST	FF	FR	BL	TKL	AST	FF	FR
C.Kirksey	5	2	7	0	0	0	0	0	0	0	0	0	0	0	0	0	0	0	0	0
D.Lowry	2	4	6	1	0	0	2	0	0	0	0	0	0	0	0	0	0	0	0	0
K.King	5	0	5	0	0	0	0	0	0	0	0	0	0	0	0	0	0	0	0	0
P.Smith	3	2	5	0.5	1.5	1	1	0	1	0	0	0	0	0	0	0	0	0	0	0
A.Amos	4	0	4	0	0	0	0	0	0	0	0	0	0	0	0	0	0	0	0	0
K.Keke	3	1	4	2	14	2	2	0	0	0	0	0	0	0	0	0	0	0	0	0
R.Gary	2	2	4	1.5	5.5	1	2	0	0	0	0	0	0	0	0	0	0	0	0	0
Z.Smith	2	1	3	1.5	3.5	1	1	0	0	0	0	0	0	0	0	0	0	0	0	0
K.Clark	2	1	3	0	0	0	0	0	0	0	0	0	0	0	0	0	0	0	0	0
D.Savage	2	0	2	0	0	0	1	1	1	0	0	0	0	0	0	0	0	0	0	0
K.Martin	2	0	2	0	0	1	0	0	0	0	0	0	0	0	0	0	0	0	0	0
R.Greene	1	1	2	0.5	2.5	0	2	0	0	0	0	0	0	0	0	0	0	0	0	0
J.Alexander	1	0	1	0	0	0	0	0	2	0	0	0	0	0	0	0	0	0	0	0
T.Lancaster	1	0	1	0	0	0	0	0	0	0	0	0	0	0	0	0	0	0	0	0
T.Summers	0	0	0	0	0	0	0	0	0	0	0	2	0	0	0	0	0	0	0	0
O.Burks	0	0	0	0	0	0	0	0	0	0	0	1	0	0	0	0	0	0	0	0
R.Ramsey	0	0	0	0	0	0	0	0	0	0	0	0	1	0	0	0	0	0	0	0
K.Hollman	0	0	0	0	0	0	0	0	0	0	0	0	1	0	0	0	0	0	0	0
A.Jones	0	0	0	0	0	0	0	0	0	0	0	0	0	0	0	0	0	0	0	1
Total	35	14	49	7	27	6	11	1	4	0	0	3	2	0	0	0	0	0	0	1

GAMEBOOK

First Half Summary

PERIOD SCORES

Time Play Description (Extra Point) (Drive Info)

TIME OF POSSESSION

Visitor

Home

0

2

36 0 0

14

5 0

36

14.0

5.0

12.4

5

3 0 = 3 Eagles Packers 0 14 = 14

Qtr

Team

B.Scott

Total

J.Hightower

M.Sanders

Eagles 16:20 Packers 13:40 - Scoring Plays -

Eagles					u . o,											
agies	1 7:53	J.Elliott	52 yd.	Field Goa	I (15-41, 7	7:07)								3		0
ackers	2 8:29	D.Adan	ns 1 yd.	pass from	n A.Rodge	rs (M.	Crosby I	kick) (14-88, 7:42)						3		7
Packers	2 0:57	R.Tony	an 25 y	d. pass fr	om A.Rod	gers (N	1.Crosb	y kick) (7-82, 3:46)						3		14
								!	Philadelph	ia Eagle	s		Green I	Bay F	acke	rs
TOTAL FIRS	T DOWNS										9					9
First Do	wns Rushing-Pa	ssing-by I	Penalty							4 - 3 -	2			1	- 8 -	0
THIRD DOW	N EFFICIENCY									2-6-339	6			2-	4-50	%
TOTAL NET	YARDS									9	0				17	72
Total Of	ffensive Plays									3	1				2	24
NET YARDS	RUSHING									7	4					18
NET YARDS	PASSING									1	6				15	54
Gross Y	ards Passing									3	8				16	31
Times th	hrown-yards lost	attemptin	g to pas	ss						4-2	2				2	-7
Pass Attemp	ts-Completions	Had Inte	rcepte	d						12 - 5 -	0			14 -	13 -	0
Punts-Numb	er and Average									2 - 4	1				1 - 4	41
Penalties-Nu	mber and Yards									2 - 2	0				3 - 2	20
Fumbles-Nur	mber and Lost									0 -	0				1 -	0
Red Zone Eff	ficiency									0-0-09	6			1-1	-100	%
Average Driv	e Start									PHI 2	4				GB ²	18
	P	hiladelp	hia Eag	les					Gre	en Bay	Packe	rs				
																TD
RUSHING			ATT	YDS	AVG	LG	TD	RUSHING			ATT	YDS	AVG		LG	יוו
			ATT 4	YDS	AVG 4.8	LG	TD	A.Jones			ATT 5	YDS	AVG 3.2		LG 6	0
RUSHING J.Howard C.Wentz						_									_	
J.Howard			4	19	4.8	11	0	A.Jones			5	16	3.2		6	0
J.Howard C.Wentz M.Sanders			4	19 18	4.8	11 12	0	A.Jones J.Williams			5 2	16	3.2 1.0		6	0
J.Howard C.Wentz M.Sanders J.Reagor			4 3 5	19 18 17	4.8 6.0 3.4	11 12 8	0 0 0	A.Jones J.Williams			5 2	16	3.2 1.0		6	0
J.Howard C.Wentz M.Sanders			4 3 5 1	19 18 17 11	4.8 6.0 3.4 11.0	11 12 8 11	0 0 0	A.Jones J.Williams			5 2	16	3.2 1.0		6	0
J.Howard C.Wentz M.Sanders J.Reagor B.Scott Total	ΑΤ	СМР	4 3 5 1 2	19 18 17 11 9	4.8 6.0 3.4 11.0 4.5 4.9	11 12 8 11 6	0 0 0 0	A.Jones J.Williams A.Rodgers	ATT	СМР	5 2 1	16 2 0	3.2 1.0 0.0	LG 1	6 1 0	0
J.Howard C.Wentz M.Sanders J.Reagor B.Scott Total	Α Τ1		4 3 5 1 2 15	19 18 17 11 9 74	4.8 6.0 3.4 11.0 4.5 4.9	11 12 8 11 6 12	0 0 0 0 0	A.Jones J.Williams A.Rodgers	ATT 14	CMP 13	5 2 1	16 2 0	3.2 1.0 0.0		6 1 0	0 0 0
J.Howard C.Wentz M.Sanders J.Reagor B.Scott Total PASSING C.Wentz		2 5	4 3 5 1 2 15 YDS	19 18 17 11 9 74	4.8 6.0 3.4 11.0 4.5 4.9	11 12 8 11 6 12 IN	0 0 0 0 0 0	A.Jones J.Williams A.Rodgers Total PASSING			5 2 1 8 YDS	16 2 0	3.2 1.0 0.0 2.3 TD	LG 1	6 1 0 6 IN	0 0 0 0 RT
J.Howard C.Wentz M.Sanders J.Reagor B.Scott Total PASSING C.Wentz Total	12	2 5	4 3 5 1 2 15 YDS	19 18 17 11 9 74 SK/YD	4.8 6.0 3.4 11.0 4.5 4.9 TD LG	11 12 8 11 6 12 IN	0 0 0 0 0 0 RT	A.Jones J.Williams A.Rodgers Total PASSING A.Rodgers	14	13	5 2 1 8 YDS	16 2 0 18 SK/YD	3.2 1.0 0.0 2.3 TD	LG 36 36 36	6 1 0 6 IN	0 0 0 0 RT
J.Howard C.Wentz M.Sanders J.Reagor B.Scott	12	2 5 2 5	4 3 5 1 2 15 YDS 38 38	19 18 17 11 9 74 SK/YD 4/22 4/22	4.8 6.0 3.4 11.0 4.5 4.9 TD LG	11 12 8 11 6 12 IN 0	0 0 0 0 0 0 RT 50.0	A.Jones J.Williams A.Rodgers Total PASSING A.Rodgers Total	14	13 13	5 2 1 8 YDS	16 2 0 18 SK/YD 2/7 2/7	3.2 1.0 0.0 2.3 TD	LG 36 36 36	6 1 0 6 IN 0	0 0 0 RT 154.2
J.Howard C.Wentz M.Sanders J.Reagor B.Scott Total PASSING C.Wentz Total PASS RECEI	12	2 5 2 5 TAR	4 3 5 1 2 15 YDS 38 38 REC	19 18 17 11 9 74 SK/YD 4/22 4/22 YDS	4.8 6.0 3.4 11.0 4.5 4.9 TD LG 0 11 0 11	11 12 8 11 6 12 IN 0 0	0 0 0 0 0 0 RT 50.0 50.0	A.Jones J.Williams A.Rodgers Total PASSING A.Rodgers Total PASS RECEIVING	14	13 13 TAR	5 2 1 8 YDS 161 161 REC	16 2 0 18 SK/YD 2/7 2/7 YDS	3.2 1.0 0.0 2.3 TD 2 2	LG 36 36 36	6 1 0 6 IN 0 0	0 0 0 RT 154.2 154.2

Philadelphia Eagles			R	egular	Defens	ive Pl	ays					Spe	cial Te	ams				Misc		
	TKL	AST	сомв	SK	/ YDS	TFL	Q	IN	PD	FF	FR	TKL	AST	FF	FR	BL	TKL	AST	FF	FR
A.Singleton	3	3	6	0	0	0	0	0	0	0	0	0	0	0	0	0	0	0	0	0
J.Mills	3	1	4	0	0	0	0	0	0	0	0	0	0	0	0	0	0	0	0	0
A.Maddox	2	1	3	0	0	0	0	0	0	0	0	0	0	0	0	0	0	0	0	0
F.Cox	0	3	3	0	0	0	0	0	0	0	0	0	0	0	0	0	0	0	0	0
Total	8	8	16	0	0	0	0	0	0	0	0	0	0	0	0	0	0	0	0	0

M.Lewis

M.Taylor

J.Williams

0 0 A.Jones

0

11 0 Total

2 0 0 0.0

1 0 0 0.0

1 0 0 0.0

10

5 38 7.6 2 17 8.5

1

1 1 36 36.0

1 1

1

14 13 161

First Half Summary

Green Bay Packers			R	egular	Defens	ive Pla	ays					9	Special	Team	ıs			Misc		
	TKL	AST	СОМВ	SK	/ YDS	TFL	QН	IN	PD	FF	FR	TKL	AST	FF	FR	BL	TKL	AST	FF	FR
K.Keke	3	1	4	2	14	2	2	0	0	0	0	0	0	0	0	0	0	0	0	0
K.King	3	0	3	0	0	0	0	0	0	0	0	0	0	0	0	0	0	0	0	0
C.Kirksey	2	1	3	0	0	0	0	0	0	0	0	0	0	0	0	0	0	0	0	0
R.Gary	1	2	3	1.5	5.5	1	2	0	0	0	0	0	0	0	0	0	0	0	0	0
Total	9	4	13	3.5	19.5	3	4	0	0	0	0	0	0	0	0	0	0	0	0	0

Diev Dy Diev		1 1111111	cipiii	Fir	est (Ou	arter	2	mycuu 1 mu	12/6/2020
Play By Play GB wins the coin too	s and elects to defer. PHI elects t	o Receive				_				12/6/2020
	ards from GB 35 to end zone, To		and G	D CICC	13 10 u	crena n	ic north goan			
Philadelphia Eagles		denoues.								
1-10-PHI 25	(15:00) M.Sanders left guard t	o PHI 31 fo	or 6 va	rds (E	Lowi	v. C.Ki	rksev).			
2-4-PHI 31	(14:13) (Shotgun) M.Sanders		-			-				
3-1-PHI 34	(13:32) C.Wentz up the middl									R1
1-10-PHI 37	(12:48) (Shotgun) C.Wentz pa			-				A.Amo	os).	
2-8-PHI 39	(12:05) (Shotgun) C.Wentz pa									
3-8-PHI 39	(11:59) (Shotgun) C.Wentz pa	-		_						
	PENALTY on GB-C.Sullivan,	-							ay.	X2
1-10-PHI 44	(11:54) (Shotgun) B.Scott left	tackle to G	B 48 f	or 8 y	ards (I	K.Marti	n).			
	PENALTY on PHI-Z.Ertz, Off	ensive Hold	ing, 10	0 yard	s, enfo	orced at	50.			
1-14-PHI 40	(11:33) (Shotgun) M.Sanders	eft end pus	hed of	at PI	II 48 f	for 8 ya	rds (K.King)	١.		
2-6-PHI 48	(11:04) (No Huddle) C.Wentz	pass incom	plete :	short l	eft.					
3-6-PHI 48	(10:58) (Shotgun) C.Wentz pa	ss short left	to D.	Goede	ert to C	3B 45 fe	or 7 yards (K	(.King)) [D.Savage].	P3
1-10-GB 45	(10:17) (Shotgun) C.Wentz pa	ss incomple	ete sho	ort mic	idle.					
2-10-GB 45	(10:13) (Shotgun) C.Wentz pa	ss short left	t to Z.I	Ertz to	GB 3	4 for 1	yards (D.Sa	avage).		P4
1-10-GB 34	(9:27) M.Sanders left tackle to	GB 36 for	-2 yar	ds (K	Martin	n).				
2-12-GB 36	(8:48) (Shotgun) M.Sanders le	ft guard to	GB 34	for 2	yards	(K.Cla	rk).			
3-10-GB 34	(8:04) (Shotgun) C.Wentz pas	s incomplet	e deep	right	to B.S	Scott.				
4-10-GB 34	(7:58) J.Elliott 52 yard field	goal is GO	OD, C	Center	-R.Lo	vato, H	older-C.Joh	nston.	ı.	
	PHI	3 GB 0, 1	5 play	/s, 41	yards,	, 1 pena	lty, 7:07 dr	rive, 7	2:07 elapsed	
J.Elliott kicks 62 yar	ds from PHI 35 to GB 3. T.Ervin	to GB 25 f	or 22	yards	(D.Tay	ylor; T.l	Edwards).			
Green Bay Packers	at 7:53, (1st play from scrimm	age 7:47)								
1-10-GB 25	(7:47) A.Rodgers FUMBLES	(Aborted) a	t GB	18, rec	covere	d by GI	B-A.Jones at	GB 15	5. A.Jones to GB 19 for 4 yards (B.Graham, J.Har	grave).
2-16-GB 19	(7:08) (Shotgun) A.Rodgers sa	cked at GE	3 12 fo	r -7 y	ards (J	.Hargra	ve).			
3-23-GB 12	(6:26) (Shotgun) A.Rodgers p	ass short lef	ft to A	.Jones	pushe	ed ob at	GB 21 for 9	yards	(D.Slay).	
4-14-GB 21	(5:48) J.Scott punts 41 yards t	o PHI 38, C	enter-	H.Bra	dley, o	out of b	ounds.			
Philadelphia Eagles	at 5:41									
1-10-PHI 38	(5:41) J.Reagor left end ran of	at PHI 49	for 11	yards	(C.Ki	rksey).				R5
1-10-PHI 49	(4:58) C.Wentz pass short right	t to G.War	d to G	B 43 f	or 8 y	ards (T.	Lancaster).			
2-2-GB 43	(4:16) (Shotgun) J.Howard rig	ht guard to	GB 32	2 for 1	1 yard	ls (P.Sn	nith).			R6
1-10-GB 32	(3:34) (Shotgun) J.Howard rig				•		rk, R.Gary).			
2-8-GB 30	(2:49) (Shotgun) C.Wentz sac			-						
3-11-GB 33	(2:02) (Shotgun) C.Wentz sac									
4-19-GB 41	(1:18) C.Johnston punts 29 ya	rds to GB 1	2, Cer	iter-R	Lovat	o, out o	f bounds.			
Green Bay Packers										
1-10-GB 12	(1:11) A.Jones left tackle to G	-				-				
2-9-GB 13	(:35) A.Rodgers pass short lef		-			37 for	-			PI
END OF QUARTE	R Score	Time Poss	Fi R	rst Do	owns X	т	Effici 3 Down	iencies 4 F	s Down	
Philadelphia Eagles		11:37	3	2	1	6	2/4		0/0	
Green Bay Packers	0	3:23	0	1	0	1	0/1		0/0	

	Philadelphia Eagles vs Green Bay Packers at Lambeau Field	
Play By Play Green Bay Packers of	Second Quarter continued.	12/6/2020
1-10-GB 37	(15:00) A.Jones right end to GB 42 for 5 yards (R.McLeod).	
2-5-GB 42	(14:22) A.Rodgers pass short right to A.Lazard pushed ob at PHI 48 for 10 yards (A.Maddox).	P2
1-10-PHI 48	(13:46) (Shotgun) A.Rodgers pass short right to D.Adams to PHI 36 for 12 yards (A.Singleton).	P3
1-10-PHI 36	(13:08) A.Rodgers pass short right to A.Lazard ran ob at PHI 27 for 9 yards [B.Graham].	
2-1-PHI 27	(12:28) A.Jones left tackle to PHI 24 for 3 yards (F.Cox; A.Singleton).	R4
1-10-PHI 24	(11:43) (Shotgun) A.Jones left guard to PHI 18 for 6 yards (J.Mills, D.Barnett).	
2-4-PHI 18	(10:59) A.Jones up the middle to PHI 17 for 1 yard (D.Barnett; F.Cox). GB-J.Sternberger was injured during the play.	
3-3-PHI 17	(10:37) (Shotgun) A.Rodgers pass short left to A.Jones to PHI 9 for 8 yards (M.Epps).	P5
1-9-PHI 9	(9:56) A.Rodgers pass short left to R.Tonyan to PHI 3 for 6 yards (A.Singleton). PHI-D.Barnett was injured during the play.	
2-3-PHI 3	(9:20) (Shotgun) A.Rodgers pass short right to D.Adams to PHI 1 for 2 yards (J.Mills).	
3-1-PHI 1	(8:36) A.Rodgers pass incomplete short middle to D.Adams (D.Slay).	
4-1-PHI 1	(8:33) (Shotgun) A.Rodgers pass short left to D.Adams for 1 yard, TOUCHDOWN.	P6
	M.Crosby extra point is GOOD, Center-H.Bradley, Holder-J.Scott.	
	PHI 3 GB 7, 14 plays, 88 yards, 7:42 drive, 6:31 elapsed	
M.Crosby kicks 64 y	yards from GB 35 to PHI 1. B.Scott to PHI 20 for 19 yards (T.Summers).	
PENALTY on PHI-D	D.Taylor, Illegal Block Above the Waist, 10 yards, enforced at PHI 20.	
Philadelphia Eagles	es at 8:29, (1st play from scrimmage 8:24)	
1-10-PHI 10	(8:24) (Shotgun) J.Howard left guard to PHI 13 for 3 yards (Z.Smith).	
2-7-PHI 13	(7:44) (Shotgun) B.Scott left tackle to PHI 16 for 3 yards (K.King).	
3-4-PHI 16	(7:03) (Shotgun) PENALTY on GB-K.Clark, Neutral Zone Infraction, 5 yards, enforced at PHI 16 - No Play.	X7
1-10-PHI 21	(6:40) (Shotgun) C.Wentz pass incomplete short right to B.Scott.	
2-10-PHI 21	(6:36) (Shotgun) J.Howard up the middle to PHI 24 for 3 yards (P.Smith; D.Lowry).	
3-7-PHI 24	(5:40) (Shotgun) C.Wentz sacked at PHI 19 for -5 yards (sack split by R.Greene and R.Gary).	
4-12-PHI 19	(4:55) C.Johnston punts 53 yards to GB 28, Center-R.Lovato. T.Ervin to GB 40 for 12 yards (T.Edwards). PHI-D.Taylor was injured a play. PENALTY on GB-W.Redmond, Offensive Holding, 10 yards, enforced at GB 28.	during the
Green Bay Packers		
1-10-GB 18	(4:43) (Shotgun) J.Williams left tackle to GB 19 for 1 yard (M.Jackson).	
2-9-GB 19	(4:00) A.Rodgers pass short left to M.Lewis to PHI 45 for 36 yards (A.Singleton; J.Mills).	P7
1-10-PHI 45	(3:12) A.Rodgers sacked at PHI 45 for 0 yards (T.Edwards).	
2-10-PHI 45	(2:27) (Shotgun) A.Rodgers pass short middle to M.Taylor to PHI 31 for 14 yards (J.Mills).	P8
Two-Minute Warnin		
1-10-PHI 31	(2:00) (Shotgun) A.Rodgers pass short right to J.Williams to PHI 26 for 5 yards (A.Singleton, A.Maddox).	
2-5-PHI 26	(1:51) (Shotgun) J.Williams right end to PHI 25 for 1 yard (V.Curry, F.Cox).	
3-4-PHI 25	(1:05) (Shotgun) A.Rodgers pass deep right to R.Tonyan for 25 yards, TOUCHDOWN.	P9
3	M.Crosby extra point is GOOD, Center-H.Bradley, Holder-J.Scott.	• /
	PHI 3 GB 14, 7 plays, 82 yards, 3:46 drive, 14:03 elapsed	
M.Crosby kicks 64 y	yards from GB 35 to PHI 1. B.Scott to PHI 25 for 24 yards (R.Ramsey; K.Hollman).	
	es at 0:57, (1st play from scrimmage 0:52)	
1-10-PHI 25	(:52) (Shotgun) C.Wentz pass incomplete short middle to J.Hightower.	
2-10-PHI 25	(:49) (Shotgun) C.Wentz scrambles left end ran ob at PHI 37 for 12 yards (C.Kirksey).	R8
1-10-PHI 37	(:40) (Shotgun) C.Wentz pass short middle to D.Goedert to PHI 47 for 10 yards (R.Greene). GB-R.Gary was injured during the play.	P9
	Timeout #1 by GB at 00:29.	
1-10-PHI 47	(:29) (Shotgun) C.Wentz sacked at PHI 41 for -6 yards (K.Keke).	
2 16 DIT 41	Timeout #1 by PHI at 00:22.	
2-16-PHI 41	(:22) (Shotgun) C.Wentz pass incomplete short right to M.Sanders.	
3-16-PHI 41	(:18) (Shotgun) C.Wentz scrambles right end to PHI 44 for 3 yards (K.Keke).	
END OF QUARTE	ER Time First Downs Efficiencies Score Poss R P X T 3 Down 4 Down	
Philadelphia Eagles		
Green Bay Packers		

90

Play By Play			T	`hi	rd	Qu	arter				12/6/2020
	and PHI elects to defend the So	-									
-	s from PHI 35 to GB 0. T.Ervin		or 33 ya	ards (I	K.Wa	llace).					
•	at 15:00, (1st play from scrimn										
1-10-GB 33	(14:52) A.Rodgers pass incom					cantling	ţ.				
2-10-GB 33	(14:42) A.Jones right guard to										
3-7-GB 36	(14:02) (Shotgun) A.Rodgers										
4-7-GB 36	(13:58) J.Scott punts 54 yards	to PHI 10, C	Center-	H.Bra	ıdley,	fair cat	ch by G.Wa	ard.			
Philadelphia Eagles											
1-10-PHI 10	(13:49) C.Wentz pass deep mi										P10
1-10-GB 49	(13:02) (No Huddle, Shotgun)		-				yards (P.S	mith).			
2-14-PHI 47	(12:19) (Shotgun) C.Wentz pa	•		_							
3-14-PHI 47	(12:15) (Shotgun) C.Wentz pa	-	-			-					
4-14-PHI 47	(12:09) C.Johnston punts 52 y	ards to GB 1	, Cent	er-R.I	Lovato	o, down	ed by PHI-	M.Jac	quet.		
Green Bay Packers a											
1-10-GB 1	(12:00) A.Rodgers pass deep i	-					ds (A.Madd	lox) [V	Curry].		P10
1-10-GB 43	(11:14) A.Jones left guard to C										
2-4-GB 49	(10:35) A.Rodgers pass short	-			-						
3-3-50	(9:52) (Shotgun) A.Rodgers pa					hed ob	at PHI 19 fe	or 31	vards (A.Maddox).		P11
1-10-PHI 19	(9:13) A.Jones left end to PHI	-		-							
2-3-PHI 12	(8:30) A.Jones left end to PHI										R12
1-9-PHI 9	(7:45) (Shotgun) A.Rodgers	-									P13
	M.Crosby extra point is No Go										
			20, 7	plays	, 99 y	ards, 4	1:21 drive,	7:21	elapsed		
	rds from GB 35 to end zone, To	uchback.									
Philadelphia Eagles											
1-10-PHI 25	(7:39) (Shotgun) M.Sanders u	•									
2-5-PHI 30	(7:19) (No Huddle, Shotgun) J										
3-4-PHI 31	(6:46) (No Huddle, Shotgun) J	-	-		-			-	(K.King) [R.Greene].		P11
1-10-GB 35	(6:13) (No Huddle, Shotgun) J).			
2-12-GB 37	(5:35) (Shotgun) B.Scott left to			-							
	PENALTY on PHI-I.Seumalo,		-						•		
2-22-GB 47	(5:04) (Shotgun) J.Hurts scran	-	-					C.Kirk	sey).		
3-19-GB 44	(4:21) (Shotgun) M.Sanders ri				-						
4-16-GB 41	(3:42) C.Johnston punts 35 ya	rds to GB 6,	Center	r-R.Lo	ovato,	, fair ca	tch by C.Su	llivan.			
Green Bay Packers a											
1-10-GB 6	(3:35) (Shotgun) J.Williams le	-			-	s (J.Mil	ls).				R14
1-10-GB 24	(2:55) A.Rodgers pass incomp										
2-10-GB 24	(2:50) (Shotgun) A.Rodgers pa	ass short left	to D.A	Adams	s ran o	ob at G	B 37 for 13	yards	(D.Slay).		P15
	Timeout #1 by GB at 02:08.										
1-10-GB 37	(2:08) A.Rodgers pass incomp										
2-10-GB 37	(1:59) (Shotgun) A.Rodgers pa						-				
3-5-GB 42	(1:15) (Shotgun) A.Rodgers pa						-		= '		P16
1-10-PHI 47	(:32) (Shotgun) A.Rodgers pas	_				PHI 4	-				
END OF QUARTER		Time Poss		st Dov		T		ciencie			
Philadelphia Eagles	Score 3	5:53	R 0	P 2	X 0	T 2	3 Down 1/3	4	Down 0/0		
Green Bay Packers	20	9:07	2	5	0	7	2/3		0/0		

	Philadelphia Eagles vs Green Bay Packers at Lambeau Field	
Play By Play	Fourth Quarter	12/6/2020
Green Bay Packers co	ontinued.	
2-3-PHI 40	(15:00) A.Jones left end pushed ob at PHI 37 for 3 yards (M.Jacquet).	R17
1-10-PHI 37	(14:21) A.Jones up the middle to PHI 34 for 3 yards (J.Sweat; A.Singleton).	
2-7-PHI 34	(13:36) A.Jones left tackle to PHI 26 for 8 yards (R.Williams).	R18
1-10-PHI 26	(12:54) M.Valdes-Scantling right tackle to PHI 30 for -4 yards (V.Curry).	
2-14-PHI 30	(12:11) (Shotgun) A.Rodgers pass short right to D.Adams ran ob at PHI 22 for 8 yards [V.Curry].	
3-6-PHI 22	(11:28) (Shotgun) A.Rodgers pass incomplete deep right to D.Adams (A.Maddox).	
4-6-PHI 22	(11:23) M.Crosby 40 yard field goal is GOOD, Center-H.Bradley, Holder-J.Scott.	
	PHI 3 GB 23, 14 plays, 72 yards, 7:16 drive, 3:41 elapsed	
M.Crosby kicks 65 ya	ards from GB 35 to PHI 0. B.Scott to PHI 27 for 27 yards (O.Burks).	
Philadelphia Eagles	at 11:19, (1st play from scrimmage 11:13)	
1-10-PHI 27	(11:13) (Shotgun) J.Hurts scrambles right end to PHI 37 for 10 yards (C.Kirksey).	R12
1-10-PHI 37	(10:42) (No Huddle, Shotgun) J.Hurts scrambles left end ran ob at 50 for 13 yards (C.Kirksey).	R13
1-10-50	(10:09) (No Huddle, Shotgun) J.Hurts pass incomplete short middle to D.Goedert.	
2-10-50	(10:05) (Shotgun) J.Hurts pass short left to D.Goedert pushed ob at GB 44 for 6 yards (A.Amos).	
3-4-GB 44	(9:39) (No Huddle, Shotgun) J.Hurts pass short right to Z.Ertz to GB 24 for 20 yards (D.Savage).	P14
1-10-GB 24	(9:11) (No Huddle, Shotgun) J.Hurts scrambles right end ran ob at GB 22 for 2 yards (R.Gary).	
2-8-GB 22	(8:32) (No Huddle, Shotgun) J.Hurts pass incomplete short right to T.Fulgham (J.Alexander).	
3-8-GB 22	(8:26) (Shotgun) J.Hurts pass incomplete short left to G.Ward.	
4-8-GB 22	(8:20) (Shotgun) J.Hurts pass short left to A.Jeffery ran ob at GB 9 for 13 yards.	
	PENALTY on PHI-A.Jeffery, Offensive Pass Interference, 10 yards, enforced at GB 22 - No Play.	
4-18-GB 32	(7:59) (Shotgun) J.Hurts pass deep right to G.Ward for 32 yards, TOUCHDOWN.	P15
	J.Elliott extra point is GOOD, Center-R.Lovato, Holder-C.Johnston.	
	PHI 10 GB 23, 9 plays, 73 yards, 3:27 drive, 7:08 elapsed	
· ·	Is from PHI 35 to GB 0. M.Taylor to GB 23 for 23 yards (G.Arnold, K.Wallace).	
-	at 7:52, (1st play from scrimmage 7:47)	
1-10-GB 23	(7:47) A.Rodgers pass short right to R.Tonyan ran ob at GB 26 for 3 yards (A.Singleton).	
2-7-GB 26	(7:02) (Shotgun) PENALTY on GB, Delay of Game, 5 yards, enforced at GB 26 - No Play.	
2-12-GB 21	(7:02) (Shotgun) A.Rodgers pass incomplete deep middle to M.Valdes-Scantling [V.Curry].	
3-12-GB 21	(6:55) (Shotgun) A.Rodgers pass incomplete deep right to E.St. Brown.	
4-12-GB 21 Philadelphia Eagles	(6:48) J.Scott punts 52 yards to PHI 27, Center-H.Bradley. J.Reagor MUFFS catch, and recovers at PHI 27. J.Reagor for 73 yards, TOUCHDOWN. GB-R.Greene was injured during the play. of 6:30	
	J.Elliott extra point is No Good, Wide Right, Center-R.Lovato, Holder-C.Johnston.	
	PHI 16 GB 23, 0 plays, 73 yards, 0:00 drive, 8:30 elapsed	
J.Elliott kicks 65 yard	Is from PHI 35 to GB 0. M.Taylor to GB 22 for 22 yards (J.Sweat; D.Riley).	1
	at 6:30, (1st play from scrimmage 6:22)	
1-10-GB 22	(6:22) A.Jones left end pushed ob at GB 23 for 1 yard (A.Singleton).	
2-9-GB 23	(5:45) (Shotgun) A.Rodgers pass short right to D.Adams to GB 22 for -1 yards (R.McLeod).	
3-10-GB 22	(5:04) (Shotgun) A.Rodgers pass incomplete deep right.	
4-10-GB 22	(4:57) J.Scott punts 47 yards to PHI 31, Center-H.Bradley, fair catch by J.Reagor.	
Philadelphia Eagles	at 4:49	
1-10-PHI 31	(4:49) (Shotgun) M.Sanders left guard to PHI 36 for 5 yards (C.Kirksey; D.Lowry).	
2-5-PHI 36	(4:21) (No Huddle, Shotgun) M.Sanders right guard to PHI 41 for 5 yards (K.Clark; D.Lowry).	R16
1-10-PHI 41	(3:55) (No Huddle, Shotgun) J.Hurts pass incomplete short right to A.Jeffery.	
2-10-PHI 41	(3:50) (No Huddle, Shotgun) J.Hurts sacked at PHI 38 for -3 yards (sack split by Z.Smith and P.Smith).	
3-13-PHI 38	(3:08) (Shotgun) J.Hurts pass incomplete short right to Z.Ertz (J.Alexander).	
4-13-PHI 38	(3:03) C.Johnston punts 42 yards to GB 20, Center-R.Lovato, out of bounds.	
Green Bay Packers	at 2:57	
1-10-GB 20	(2:57) A.Jones up the middle to GB 23 for 3 yards (N.Robey).	

Timeout #1 by PHI at 02:51.

2-7-GB 23 (2:51) A.Jones up the middle for 77 yards, TOUCHDOWN.

M.Crosby extra point is GOOD, Center-H.Bradley, Holder-J.Scott.

PHI 16 GB 30, 2 plays, 80 yards, 0:21 drive, 12:24 elapsed

M.Crosby kicks 66 yards from GB 35 to PHI -1. B.Scott to PHI 45 for 46 yards (T.Summers).

PENALTY on GB-W.Redmond, Offside on Free Kick, 5 yards, enforced at PHI 45. Philadelphia Eagles at 2:36, (1st play from scrimmage 2:29)

1-10-50	(2:29) (Shotgun) J.Hurts pass short left to G.Ward ran ob at GB 33 for 17 yards.	

1-10-GB 33 (2:23) (Shotgun) J.Hurts sacked at GB 33 for 0 yards (D.Lowry).

2-10-GB 33 (2:01) (No Huddle, Shotgun) J.Hurts pass incomplete deep left to T.Fulgham.

Two-Minute Warning

3-10-GB 33 (1:56) (Shotgun) J.Hurts pass short right intended for G.Ward INTERCEPTED by D.Savage (P.Smith) at GB 30. D.Savage to GB 34 for 4 yards (J.Kelce).

(J.Ke Green Bay Packers at 1:47

1-10-GB 34 (1:47) J.Williams right guard to GB 35 for 1 yard (A.Singleton).

Timeout #2 by PHI at 01:43.

2-9-GB 35 (1:43) J.Williams right guard to GB 40 for 5 yards (R.Williams; R.McLeod).

Timeout #3 by PHI at 01:38.

3-4-GB 40 (1:38) A.Rodgers pass short right to R.Tonyan pushed ob at GB 45 for 5 yards (A.Singleton).

1-10-GB 45 (1:32) A.Rodgers kneels to GB 44 for -1 yards.

2-11-GB 44 (:55) A.Rodgers kneels to GB 43 for -1 yards.

3-12-GB 43 (:25) A.Rodgers kneels to GB 42 for -1 yards.

END OF QUARTER		Time	F	irst D	owns		Effici	encies
	Score	Poss	R	P	\mathbf{x}	T	3 Down	4 Down
Philadelphia Eagles	16	6:08	3	3	0	6	1/4	1/1
Green Bay Packers	30	8:52	3	1	0	4	1/5	0/0

3

R19

P17

P20

Miscellaneous Statistics Report

Philadelphia Eagles vs Green Bay Packers 12/6/2020 at Lambeau Field

Ten Longest Plays for Philadelphia Eagles

Yards	Qtr	Play Start	Play Description
41	3	1-10-PHI 10	(13:49) C.Wentz pass deep middle to D.Goedert to GB 49 for 41 yards (K.King).
34	3	3-4-PHI 31	(6:46) (No Huddle, Shotgun) J.Hurts pass deep left to J.Reagor to GB 35 for 34 yards (K.King) [R.Greene].
32	4	4-18-GB 32	(7:59) (Shotgun) J.Hurts pass deep right to G.Ward for 32 yards, TOUCHDOWN.
20	4	3-4-GB 44	(9:39) (No Huddle, Shotgun) J.Hurts pass short right to Z.Ertz to GB 24 for 20 yards (D.Savage).
17	4	1-10-50	(2:29) (Shotgun) J.Hurts pass short left to G.Ward ran ob at GB 33 for 17 yards.
13	4	1-10-PHI 37	(10:42) (No Huddle, Shotgun) J.Hurts scrambles left end ran ob at 50 for 13 yards (C.Kirksey).
12	2	2-10-PHI 25	(:49) (Shotgun) C.Wentz scrambles left end ran ob at PHI 37 for 12 yards (C.Kirksey).
11	1	2-10-GB 45	(10:13) (Shotgun) C.Wentz pass short left to Z.Ertz to GB 34 for 11 yards (D.Savage).
11	1	1-10-PHI 38	(5:41) J.Reagor left end ran ob at PHI 49 for 11 yards (C.Kirksey).
11	1	2-2-GB 43	(4:16) (Shotgun) J.Howard right guard to GB 32 for 11 yards (P.Smith).

Ten Longest Plays for Green Bay Packers

Touchdown Scoring Information

GB

M.Crosby

Yards	Qtr	Play Start	Play Description
77	4	2-7-GB 23	(2:51) A.Jones up the middle for 77 yards, TOUCHDOWN.
42	3	1-10-GB 1	(12:00) A.Rodgers pass deep right to D.Adams to GB 43 for 42 yards (A.Maddox) [V.Curry].
36	2	2-9-GB 19	(4:00) A.Rodgers pass short left to M.Lewis to PHI 45 for 36 yards (A.Singleton; J.Mills).
31	3	3-3-50	(9:52) (Shotgun) A.Rodgers pass deep right to A.Lazard pushed ob at PHI 19 for 31 yards (A.Maddox).
25	2	3-4-PHI 25	(1:05) (Shotgun) A.Rodgers pass deep right to R.Tonyan for 25 yards, TOUCHDOWN.
24	1	2-9-GB 13	(:35) A.Rodgers pass short left to D.Adams pushed ob at GB 37 for 24 yards (A.Maddox).
18	3	1-10-GB 6	(3:35) (Shotgun) J.Williams left guard to GB 24 for 18 yards (J.Mills).
14	2	2-10-PHI 45	(2:27) (Shotgun) A.Rodgers pass short middle to M.Taylor to PHI 31 for 14 yards (J.Mills).
13	3	2-10-GB 24	(2:50) (Shotgun) A.Rodgers pass short left to D.Adams ran ob at GB 37 for 13 yards (D.Slay).
12	2	1-10-PHI 48	(13:46) (Shotgun) A.Rodgers pass short right to D.Adams to PHI 36 for 12 yards (A.Singleton).

VISI		Philadelphia Eagles Green Bay Packers					1 4		0		1 0					
Playe	er Scoring 1	Information														
Club	Player		TD	Rush TD	Rec KC) TD	Punt In TD	t TD	Fum TD	Misc TD	FG	ХP	2Pt Rush	2Pt Rec	Sfty	Points
PHI	G.Ward		0	0	1	0	0	0	0	0	0	0	0	0	0	6
PHI	J.Reagor		0	0	0	0	1	0	0	0	0	0	0	0	0	6
PHI	J.Elliott		0	0	0	0	0	0	0	0	1	1	0	0	0	4
GB	D.Adams		0	0	2	0	0	0	0	0	0	0	0	0	0	12
GB	A.Jones		0	1	0	0	0	0	0	0	0	0	0	0	0	6
GB	R.Tonyan		0	0	1	0	0	0	0	0	0	0	0	0	0	6

Offense

Defense Special Teams


Possession Detail	First H	alf	Second	Half	Game	e
	Visitor	Home	Visitor	Home	Visitor	Home
Largest Lead	3	11	0	20	3	20
Drives Leading	1	1	0	7	1	8
Time of Possession Leading	4:30	3:46	0:00	17:59	4:30	21:45
Largest Deficit	-11	-3	-20	0	-20	-3
Drives Trailing	2	2	5	0	7	2
Time of Possession Trailing	4:43	9:54	12:01	0:00	16:44	9:54
Times Score Tied Up		0		0		0
Lead Changes		2		0		2

Playtime Percentage

Percent of playtime per player on offense, defense and special teams

	Phil	adelphia Eagl		ne per playe	51 011	orrense, derense and sp		en Bay Pac	kers		
		Offense	Defense	Special Te	eams			Offense	Defense	Special	Teams
J Driscoll	Т	62 100%		3	11%	R Wagner	G	61 100%		5	19%
J Mailata	Т	62 100%		3	11%	E Jenkins	G	61 100%		5	19%
I Seumalo	G	62 100%		3	11%	L Patrick	G	61 100%			
J Kelce	C	62 100%				D Bakhtiari	T	61 100%			
D Goedert	TE	52 84%		5	19%	A Rodgers	QB	61 100%			
J Reagor	WR	44 71%		3	11%	B Turner	Т	61 100%			
G Ward	WR	44 71%		1	4%	D Adams	WR	54 89%			
C Wentz	QB	36 58%				M Valdes-Scantling	WR	46 75%			
J Peters	T	36 58%				A Lazard	WR	42 69%			
A Jeffery	WR	35 56%				A Jones	RB	40 66%			
M Sanders	RB	35 56%				R Tonyan	TE	38 62%		6	22%
Z Ertz	TE	27 44%				M Lewis	TE	35 57%			
N Herbig	G	26 42%		3	11%	J Williams	RB	21 34%		8	30%
J Hurts	QB	26 42%				E St. Brown	WR	11 18%		1	4%
T Fulgham	WR	25 40%		3	11%	D Dafney	TE	6 10%		5	19%
J Hightower	WR	18 29%				M Taylor	WR	5 8%		14	52%
B Scott	RB	16 26%		6	22%	T Ervin	RB	4 7%		4	15%
J Howard	RB	11 18%				J Sternberger	TE	3 5%		1	4%
R Rodgers	TE	3 5%		14	52%	D Savage	SS		62 100%	5	19%
A Singleton	LB		61 100%	21	78%	C Kirksey	LB		62 100%	3	11%
A Maddox	CB		61 100%	8	30%	A Amos	FS		62 100%	1	4%
J Mills	SS		61 100%		19%	J Alexander	СВ		61 98%		4%
R McLeod	FS		61 100%	5	19%	C Sullivan	СВ		60 97%		48%
B Graham	DE		41 67%	5	19%	K King	СВ		59 95%	1	4%
N Robey	CB		40 66%	5	19%	Z Smith	LB		52 84%		4%
D Slay	CB		40 66%		11%	P Smith	LB		47 76%		4%
D Barnett	DE		38 62%	5	19%	K Clark	NT		44 71%		4%
F Cox	DT		38 62%			R Gary	LB		36 58%	3	11%
M Jackson	DT		33 54%			R Greene	FS		32 52%		52%
D Riley	LB		31 51%		70%	D Lowry	DE		31 50%	8	30%
J Hargrave	DT		29 48%		19%	K Keke	DE		24 39%	6	22%
J Sweat	DE		24 39%		26%	K Martin	LB		16 26%		30%
R Williams	DT		22 36%		19%	T Lancaster	NT		14 23%		37%
M Jacquet	DB		21 34%		44%	W Redmond	SS		9 15%		74%
T Edwards	LB		21 34%		44%	R Ramsey	LB		4 6%		78%
V Curry	DE		19 31%		19%	K Hollman	СВ		4 6%		59%
K Wallace	DB		16 26%		70%	B Winn	DE		3 5%		15%
M Epps	SS		11 18%		70%	O Burks	LB		3 370	21	78%
S Bradley	LB		3 5%		81%	T Summers	LB			21	78%
C Clement	RB				70%	V Scott	FS			12	78% 44%
G Arnold	DB -				63%						
C Johnston	Р				30%	K Barnes	LB			11	41%
R Lovato	LS				30%	M Crosby	K P			11 9	41%
J Elliott	K				26%	J Scott					33%
D Taylor	LB			6	22%	H Bradley	LS			9	33%

L Juriga C 3 11% Y Nijman T 5 19% M Pryor G 3 11% J Runyan G 5 19% B Braden G 5 19%





Ht: 6-1 | Wt: 215 | Born: December 24, 1992 | NFL Games Played/Started: 96/89 | Acquired: D2-14

AT A GLANCE ...

- » Leads the NFL in receiving TDs (53) and games with at least one TD catch (40) since 2016.
- Ranks No. 2 in the NFL in receiving yards per game (92.2) and receptions per game (7.5) since 2018
- Has posted 10-plus receiving TDs four times in his career (2016-18, 2020), tied with WR Sterling Sharpe (1989, 1992-94) for the most in team history
- » Leads the league with the four seasons of 10-plus receiving TDs since 2016, with no other player posting more than two seasons over that span.
- Was named to his third consecutive Pro Bowl last season, becoming the first Green Bay WR to be honored for three straight ears since Sharpe (1992-94).
- Ranked No. 5 in the NFL in receiving yards per game (83.1) in '19, joining Falcons WR Julio Jones and Buccaneers WR Mike Evans as the only players in the league to finish in the top five in the category in both 2018 and 2019.
- Led the team with a career-high 111 receptions in 2018, the second most in team history behind only Sharpe's 112 in 1993, for a
- career-best 1,386 yards (12.5 avg.) and a career-high 13 TDs. Was the only player in the NFL with 70-plus receptions and 10-plus TD catches each season from 2016-18. Joined Sharpe (1992-94) as the only players in team history to accomplish the feat in three straight seasons
- Has posted 13 games in his career with 10-plus catches, the most in franchise history (Sharpe and WR Donald Driver, seven each).
- Registered 515 receptions since entering the NFL in 2014, the second most in franchise history by a player in his first seven NFL seasons behind only Sharpe (595).

2020 SEASON: Has started all 10 games he has played in and has posted a team-high 84 receptions for 1,029 yards (12.3 avg.) and 13 TDs...Is the first player in NFL history to post 80-plus receptions, 1,000-plus receiving yards and 12-plus receiving TDs in his first 10 games...His 13 TDs in the team's first 12 games are the most by a Packer since Billy Howton had 13 in the first 12 games in 1952...Ranks No. 1 in the league in receptions per game (8.4) and receiving yards per game (102.9) and is tied for No. 1 in receiving TDs...Ranks No. 3 in the league in receptions and No. 5 in receiving yards despite missing two games due to injury... Has posted three games this season with 10-plus receptions and two-plus receiving TDs, the second most by an NFL player in a single season behind only Vikings WR Cris Carter (four in 1995)... Has registered a league-high four games with 10-plus catches, the meet in a season in term bitter. plus catches, the most in a season in team history...Has posted two games on the season with 13-plus catches, 150-plus receiving yards and two-plus receiving TDs (Weeks 1 and 7), tied for the most in NFL history (Anquan Boldin, 2007; Dwayne Bowe, 2010)...Is the first player in team history to have three games with 10-plus catches and 150-plus receiving yards in a season...Ranks No. 1 in the NFL in third-down receiving yards (327), No. 3 in third-down catches (24) and tied for No. 2 in third-down TD receptions (four)...Has eight receptions of 30-plus yards on the season, tied for No. 4 in the league...**At Minnesota** yards on the season, tied for No. 4 in the league... At Minnesota (Sept. 13): Started and played 70 of 78 snaps, matching Don Hutson's single-game franchise record (Nov. 22, 1942) for receptions with 14 catches for 156 yards (11.1 avg.) and two TDs. Became just the fourth NFL player in the last 10 seasons (Will Fuller, Antonio Brown, Wes Welker) to post 14-plus receptions for 150-plus yards and two-plus TDs in a game. Had nine catches for 103 yards (11.4 avg.) and a TD in the first half alone, matching his career high for receptions in a half (nine in the first half at Minnesota in 2019). Further extended his franchise record with his 10th game of 10-plus catches and became the first player in team history to register three games with 13-plus catches (Hutson, two). Became the first player in franchise annals to record three consecutive 100-yard games franchise annals to record three consecutive 100-yard games against Minnesota. His first TD came on a 24-yard grab late in the first half, tapping his feet in bounds on the sideline in front of S Anthony Harris...**Vs. Detroit (Sept. 20)**: Started, but was limited to just 38 snaps after departing the game in the third quarter due to a hamstring injury. Posted three receptions for 36 yards (12.0 avg.)...At New Orleans (Sept. 27): Inactive (hamstring)...Vs. Atlanta (Oct. 5): Inactive (hamstring)...At Tampa Bay (Oct. 18): Started and played 52 of 63 snaps, pacing the team with six receptions for 61 yards (10.2 avg.)...At Houston (Oct. 25): Started and played 57 of 62 snaps, finishing with a career-high

196 receiving yards and two TDs on 13 receptions (15.1 avg.) as he joined Hutson (Oct. 18, 1942) as the only players in franchise history to register 13-plus catches, 195-plus receiving yards and two-plus receiving TDs in a game. Accounted for all of Green two-plus receiving 1Ds in a game. Accounted for all of Green Bay's third-down conversions, posting seven receptions for 125 yards (17.9 avg.) and two TDs on third down, the most receiving yards by a Packer on third down since WR Robert Brooks recorded 126 yards on four third-down catches at Chicago on Sept. 11, 1995. Matched his career high with three receptions of 25-plus yards (at Tennessee in 2016), posting a 45-yard TD catch, a 36-yarder and a 28-yarder. Finished the day with a career-high 102 yards after the catch. Vs. Minnesota (Nov. 1): Stated and placed 71 of 75 games posting a career-high the TD. Started and played 71 of 75 snaps, posting a career-high three TD receptions (5, 1, 7 yards). Two of his TD grabs came in the first half, just the second time in his career (2016 at Philadelphia) that he registered two TD catches in a first half. Became the first NFL player to have five TD catches against the Vikings in a season and joined Sharpe (five vs. Tampa Bay in 1993) and Hutson (five vs. Ćleveland in 1942, six vs. Cleveland in 1938) as the only`players Cleveland in 1942, Sty St. Cleveland in 1958) as the only players in team history to have five-plus receiving TDs against a single opponent in a season. Finished with a team-high seven receptions for 53 yards (7.6 avg.). His three TD catches gave him 51 for his career as he moved past WRs James Lofton (49) and Max McGee (50) for the No. 7 spot in team history. Brought his career reception total to 474, moving past Cobb (470) for the No. 6 spot in franchise annals... At San Francisco (Nov. 5): Started and played 50 of 66 snaps, hauling in 10 passes for 173 yards (17.3 avg.) and a TD. Posted three receptions of 30-blus yards (seasonavg.) and a TD. Posted three receptions of 30-plus yards (seasonlong 49-yarder, 36-yard TD, 34-yarder) in a game for just the second time in his career (Week 10 at Tennessee in 2016). Capped off Green Bay's opening drive with a 36-yard TD catch over CB Emmanuel Moseley. On Green Bay's first possession of the second half, beat CB Jason Verrett down the sideline for a season-long 49-yard catch to the San Francisco 28. Became just season-long 49-yard carch to the San Francisco 28. Became just the second player in NFL history to have three games in a season with 10-plus receptions, 150-plus receiving yards and a receiving TD (Calvin Johnson, 2012)... Vs. Jacksonville (Nov. 15): Started and played 53 of 65 snaps, missing some time in the second half due to an ankle injury sustained in the third quarter. Led the team with eight receptions for 66 yards (8.3 avg.), highlighted by his leaping 6-yard TD catch with just over nine minutes remaining in the fourth quarter that proved to be the game-winner. It marked his fourth straight areas with seven puts recentions and his fourth straight game with seven-plus receptions and a receiving TD as he became only the second player in franchise history (WR Antonio Freeman, four-game streak in 1998-99) to accomplish that feat. With his eight catches, brought his career total to 492 as he moved past Hutson (488) for No. 5 in team total to 492 as he histored pass ruision (496) for tho 5 fit team history. Also moved into a tie with WR Greg Jennings (53) for the No. 6 spot in team history in TD catches. At Indianapolis (Nov. 22): Started and played 57 of 60 snaps, leading the team with 106 yards and a TD on seven receptions (15.1 avg.). Posted seven-plus receptions and a receiving TD for the fifth consecutive game, plus receptions and a receiving TD for the fifth consecutive game, matching the longest streak in NFL history held by three other players (Carter, 1999; T.J. Houshmandzadeh, 2007; Adam Thielen, 2018). Registered a 33-yard reception on Green Bay's opening play from scrimmage and added a 20-yard grab early in the second quarter. Scored from 5 yards out on a screen pass midway through the second quarter, his 10th receiving TD of the season as he became just the fourth player in team history (Hutson, Howton, Cobb) to register 10-plus receiving TDs in the first 10 games of a season. Vs. Chicago (Nov. 29): Led the team with six receptions for 61 yards (10.2 avg.) and a TD, his sixth straight game with six-plus catches and a receiving TD, tied for the second-longest streak in NFL history behind only WR Terrell the second-longest streak in NFL history behind only WR Terrell Owens' seven-game streak in 2007. Caught a 12-yard TD pass from Rodgers to cap off Green Bay's opening drive, which was his 500th career reception as he set a franchise mark by reaching it in his 95th career game (Sharpe, 96). His streak of six straight games with a TD catch is tied for No. 3 in franchise history behind only a pair of seven-game streaks by Hutson (1941-42, 1943-44)... Vs. Philadelphia (Dec. 6): Started and played 54 of 61 snaps, leading the team with 10 receptions for 121 yards (12.1 avg.) and two TDs. Tied a franchise record (Hutson; 1941-42, 1943-44) by posting a receiving TD in his seventh straight game. Also matched Owens' NFL mark (2007) by recording six-plus receptions and a receiving TD in his seventh consecutive game. Went over the 1,000-yard mark for the season, the second time he has done so in the Packers' first 12 games (2018), the first Packer to do so twice since Sharpe (1989, 1992). His second TD reception of the game, a 9-yard grab midway through the third quarter, was the 400th TD pass of Rodgers' career. Started the his 500th career reception as he set a franchise mark by reaching

REGULAR SEASON COMPARISON: RECEIVING - DETROIT LIONS

DATE OPP	W/L	GP/GS	REC	YDS.	AVG.	TD	LG	TGTS	YAC
9/21/14 GB @ DET	L	Р	2	11	5.5	0	9	3	6
11/15/15 GB vs. DET	L	S	10	79	7.9	0	18	21	31
12/3/15 GB @ DET	W	S	4	21	5.3	1	8t	7	3
9/25/16 GB vs. DET	W	Р	2	23	11.5	1	14t	2	9
1/1/17 GB @ DET	W	S	6	31	5.2	2	9t	9	21
11/6/17 GB vs. DET	L	S	7	53	7.6	0	9	10	18
10/7/18 GB @ DET	L	S	9	140	15.6	1	30	12	48
12/29/19 GB @ DET	W	S	7	93	13.3	1	33	13	16
9/20/20 GB vs. DET	W	S	3	36	12.0	0	17	3	15
TOTALS	5/4	9/7	50	487	9.7	6	9T	80	167

DAV	ANTE ADA	AMS' NFI	L REG	ULAR SEASO	N RECEIVING S	STATISTICS		
						RECEIVING		
DATE	TEAM	GP	GS	NO.	YDS.	AVG.	LG	TD
2014	Packers	16	11	38	446	11.7	45	3
2015	Packers	13	12	50	483	9.7	40	1
2016	Packers	16	15	75	997	13.3	66t	12
2017	Packers	14	14	74	885	12.0	55t	10
2018	Packers	15	15	111	1,386	12.5	57	13
2019	Packers	12	12	83	997	12.0	58	5
2020	Packers	10	10	84	1,029	12.3	49	13
NFL T	OTALS	96	89	515	6,223	12.1	66t	57

DAV	ANTE ADA	MS' NFL	. POS	TSEASON RECEIV	ING STATISTI	cs		
					REC	EIVING		
DATE	TEAM	GP	GS	NO.	YDS.	AVG.	LG	TD
2014	Packers	2	2	8	124	15.5	46t	1
2015	Packers	1	0	4	48	12.0	20	1
2016	Packers	3	3	16	217	13.6	32	2
2019	Packers	2	2	17	298	17.5	65	2
NFL T	OTALS	8	7	45	687	15.3	65	6

SINGLE-GAME HIGHS: PLISHING/PECELVING

Receptions	14 at Minnesota Vikings, Sep 13, 2020	All-purpose yards	196 at Houston Texans, Oct 25, 2020
	13 at Houston Texans, Oct 25, 2020		180 vs. Philadelphia Eagles, Sep 26, 201
	2 more at 13.	Miscellaneous Tackles	1 vs. Minnesota Vikings, Sep 15, 2019
Receiving Yards	196 at Houston Texans, Oct 25, 2020		1 vs. Buffalo Bills, Sep 30, 2018
	180 vs. Philadelphia Eagles, Sep 26, 2019		4 more at 1.
Longest Receptions	66t vs. Seattle Seahawks, Dec 11, 2016	Most TDs	3 vs. Minnesota Vikings, Nov 01, 2020
	58 vs. Philadelphia Eagles, Sep 26, 2019		2 vs. Philadelphia Eagles, Dec 06, 2020
Receiving TDs	3 vs. Minnesota Vikings, Nov 01, 2020		10 more at 2.
	2 vs. Philadelphia Eagles, Dec 06, 2020		
	10 more at 2.		

100-YARD RECEIVING GAMES (21): REGULAR SEASON

DATE	TEAM	NO.	YDS.	AVG.	LG	TD
11/30/14	PATRIOTS	6	121	20.2	45	0
10/20/16	BEARS	13	132	10.2	24	2
11/13/16	at Titans	6	156	26.0	46	0
11/28/16	at Eagles	5	113	22.6	50	2
12/11/16	SEAHAWKS	4	104	26.0	66t	1
11/19/17	RAVENS	8	126	15.8	33	0
10/07/18	at Lions	9	140	15.6	30	1
10/15/18	49ERS	10	132	13.2	38	2
10/28/18	at Rams	5	133	26.6	48	0
11/15/18	at Seahawks	10	166	16.6	57	0
12/16/18	at Bears	8	119	14.9	28	0
09/15/19	VIKINGS	7	106	15.1	39	0
09/26/19	EAGLES	10	180	18.0	58	0
11/10/19	PANTHERS	7	118	16.9	38	0
12/15/19	BEARS	7	103	14.7	34	1
12/23/19	at Vikings	13	116	8.9	18	0
09/13/20	at Vikings	14	156	11.1	40	2
10/25/20	at Texans	13	196	15.1	45t	2
11/05/20	at 49ers	10	173	17.3	49	1
11/22/20	at Colts	7	106	15.1	33	1
12/06/20	EAGLES	10	121	12.1	42	2

100-YARD RECEIVING GAMES (4): POSTSEASON

DATE	TEAM	NO.	YDS.	AVG.	LG	TD
01/11/1	I5 COWBOYS	7	117	16.7	46t	1
01/08/1	17 GIANTS	8	125	15.6	31	1
01/12/2	20 SEAHAWKS	8	160	20.0	40t	2
01/19/2	20 at 49ers	9	138	15.3	65	0

2020 GAME-BY-GAME REGULAR SEASON STATISTICS (PACKERS)

2020 GAME-BT-GAME REGULAR SEASON STATISTICS (PACKERS)														
				RECI	EIVING				RUS	HING				
DATE	OPPONENT	P/S	NO.	YDS.	AVG.	LG	TD	NO.	YDS.	AVG.	LG	TD	W/L	SCORE
09/13	at Vikings	S	14	156	11.1	40	2	0	0	0.0	0	0	W	43-34
09/20	Lions	S	3	36	12.0	17	0	0	0	0.0	0	0	W	42-21
09/27	at Saints					GAME I	NACTI	VE/INJUR	Υ				W	37-30
10/05	Falcons					GAME I	NACTI	VE/INJUR	Y				W	30-16
10/18	at Buccaneers	S	6	61	10.2	18	0	0	0	0.0	0	0	L	10-38
10/25	at Texans	S	13	196	15.1	45t	2	0	0	0.0	0	0	W	35-20
11/01	Vikings	S	7	53	7.6	15	3	0	0	0.0	0	0	L	22-28
11/05	at 49ers	S	10	173	17.3	49	1	0	0	0.0	0	0	W	34-17
11/15	Jaguars	S	8	66	8.3	22	1	0	0	0.0	0	0	W	24-20
11/22	at Colts	S	7	106	15.1	33	1	0	0	0.0	0	0	L	31-34+
11/29	Bears	S	6	61	10.2	15	1	0	0	0.0	0	0	W	41-25
12/06	Eagles	S	10	121	12.1	42	2	0	0	0.0	0	0	W	30-16
2020 T	OTALS	10-10	84	1,029	12.3	49	13	0	0	0.0	0	0	9-3	

+ - Overtime

2019 GAME-BY-GAME POSTSEASON STATISTICS (PACKERS)

				REC	EIVING				
DATE	OPPONENT	P/S	NO.	YDS.	AVG.	LG	TD	W/L	SCORE
01/12	Seahawks	S	8	160	20.0	40t	2	W	28-23
01/19	at 49ers	S	9	138	15.3	65	0	L	20-37
2019 TO	DTALS	2-2	17	298	17.5	65	2	1-1	

2020 GAME-BY-GAME REGULAR SEASON STATISTICS (PACKERS)

			KICKOFF RETURNS						PUNT RETURNS						
DATE	OPPONENT	P/S	RET	YDS	AVG	LG	TD	NO	FC	YDS	AVG	LG	TD	W/L	SCORE
09/13	at Vikings	S	0	0	0.0	0	0	0	0	0	0.0	0	0	W	43-34
09/20	Lions	S	0	0	0.0	0	0	0	0	0	0.0	0	0	W	42-21
09/27	at Saints					GAN	1E INA	CTIVE/IN	JURY					W	37-30
10/05	Falcons					GAN	1E INA	CTIVE/IN	JURY					W	30-16
10/18	at Buccaneers	S	0	0	0.0	0	0	0	0	0	0.0	0	0	L	10-38
10/25	at Texans	S	0	0	0.0	0	0	0	0	0	0.0	0	0	W	35-20
11/01	Vikings	S	0	0	0.0	0	0	0	0	0	0.0	0	0	L	22-28
11/05	at 49ers	S	0	0	0.0	0	0	0	0	0	0.0	0	0	W	34-17
11/15	Jaguars	S	0	0	0.0	0	0	0	0	0	0.0	0	0	W	24-20
11/22	at Colts	S	0	0	0.0	0	0	0	0	0	0.0	0	0	L	31-34+
11/29	Bears	S	0	0	0.0	0	0	0	0	0	0.0	0	0	W	41-25
12/06	Eagles	S	0	0	0.0	0	0	0	0	0	0.0	0	0	W	30-16
2020 T	OTALS	10-10	0	0	0.0	0	0	0	0	0	0.0	0	0	9-3	

^{+ -} Overtime

Ht: 6-4 | Wt: 304 | Born: July 24, 1995 | NFL Games Played/Started: 45/3 | Acquired: D3-17

AT A GLANCE ...

- » Has played in 38 regular-season games with three starts over the past three seasons (2018-20) while appearing in both 2019 postseason contests.
- » Played in all 16 games with one start in 2018, posting 26 tackles (17 solo), 1½ sacks, six tackles for a loss, a forced fumble and three quarterback pressures.
- » Earned first-team Áll-Southeastern Conference honors from The Associated Press as a senior in 2016 after recording 44 tackles (26 solo), 8½ tackles for a loss, 4½ sacks, a forced fumble, two fumble recoveries (one for a TD) and an interception.
- » Was named second-team All-America by AP, the American Football Coaches Association and CBS Sports in 2016. Also was a semifinalist for the Rotary Lombardi Award.
- » Earned third-team All-SEC honors from AP as a junior in 2015 after posting 44 tackles (16 solo), three tackles for a loss, two sacks and two forced fumbles.
- » As a senior at Dooly County High (Vienna, Ga.), registered 127 tackles, 34 tackles for a loss and seven sacks as he helped lead his team to the Class A state title game.

2020 SEASON: Has played in eight games, recording 11 tackles

(six solo) and two tackles for a loss...Was inactive (toe) for Week 1 and Week 11...Was placed on injured reserve on Nov. 25...At Minnesota (Sept. 13): Inactive (toe)...Ws. Detroit (Sept. 20): Made his first game appearance of the season, recording one assisted tackle while playing 12 snaps on defense and eight snaps on special teams...At New Orleans (Sept. 27): Appeared on 11 defensive snaps and 13 special teams snaps, recording one assisted tackle on defense...Vs. Atlanta (Oct. 5): Played on 10 defensive snaps and eight special teams snaps, making one assisted tackle on defense...Vs. Atlanta (Oct. 18): Recorded a season-high four tackles (three solo) and a tackle for a loss on 28 defensive snaps. Also played eight snaps on special teams. Late the third quarter, blew past G Alex Cappa to meet RB LeSean McCoy in the backfield for a 3-yard loss...At Houston (Oct. 25): Appeared on 23 defensive plays, making one assisted tackle. Also appeared on 10 plays on special teams...Vs. Minnesota (Nov. 1): Played six snaps on defense and six snaps on special teams... At Tous on 10 plays on special teams... Late in the first quarter, came unblocked off the left edge to drop RB JaMycal Hasty for a 1-yard loss...Vs. Jacksonville (Nov. 15): Posted a solo tackle while appearing on 14 defensive plays. Also saw action on eight plays on special teams... At Indianapolis (Nov. 22): Inactive (toe).

REGULAR SEASON COMPARISON: DEFENSIVE - DETROIT LIONS

TACKLES												I	MISC		
DATE OPP	W/L	GP/GS	TOT	SOLO	ASST	SACK	YDS.	INT	TFL	PD	QBH	TD	FF	FR	
12/31/17 GB @ DET	L	Р	0	0	1	0.0	0	0	0	0	0	0	0	0	
12/30/18 GB vs. DET	L	Р	7	4	3	0.0	0	0	0	0	0	0	0	0	
10/14/19 GB vs. DET	W	Р	0	0	0	0.0	0	0	0	1	0	0	0	0	
9/20/20 GB vs. DET	W	Р	1	0	1	0.0	0	0	0	0	0	0	0	0	
TOTALS	2/2	4/0	8	4	5	0.0	0	0	0	1	0	0	0	0	

MONTRAVIUS ADAMS' NFL REGULAR SEASON DEFENSIVE STATISTICS																									
TACKLES							IN	TERC	ЕРТ	ION	S	0.	FU	MB			ST			MI	SC				
DATE	TEAM	GP G	S TK	S	Α	TFL	YDS	SK	YDS	QBH	NO	YDS	LG	TD	PD	FF	FR	YDS	ΤK	S	Α	FF	FR	S	Α
2017	Packers	7	0 5	1	4	0	0	0.0	0.0	1	0	0	0	0	0	0	0	0	0	0	0	0	0	0	0
2018	Packers	16	1 26	17	9	6	3	1.5	3.5	0	0	0	0	0	0	1	0	0	0	0	0	0	0	0	0
2019	Packers	14	2 19	14	5	0	0	0.0	0.0	2	0	0	0	0	3	0	1	0	0	0	0	0	0	0	0
2020	Packers	8	0 11	6	5	2	- 1	0.0	0.0	0	0	0	0	0	0	0	0	0	0	0	0	0	0	0	0
NFL TO	TALS	45	3 61	38	23	8	4	1.5	3.5	3	0	0	0	0	3	1	1	0	0	0	0	0	0	0	0

MON	TRAVIU	S ADAMS'	NFL	. P	05	ST:	SEA	SOI	N D	EFEI	VISIV	E S	TAT	'IST	ΓIC	s										
							Т	ACKL	ES			IN	TERC	EPT	ION	S	0.	. FU	MB			ST			MIS	SC
DATE	TEAM	GP	GS	TK	S	Α	TFL	YDS	SK	YDS	QBH	NO	YDS	LG	TD	PD	FF	FR	YDS	TK	S	Α	FF	FR	S	Α
2019	Packers	2	0	0	0	0	0	0	0.0	0.0	1	0	0	0	0	0	0	0	0	0	0	0	0	0	0	0
NFL T	OTALS	2	0	0	0	0	0	0	0.0	0.0	1	0	0	0	0	0	0	0	0	0	0	0	0	0	0	0

SINGLE-GAME HIGHS: DEFENSIVE

 Total Tackles
 7 vs. Detroit Lions, Dec 30, 2018

 5 at Los Angeles Chargers, Nov 03, 2019

 Sacks
 1.0 vs. Miami Dolphins, Nov 11, 2018

0.5 at Chicago Bears, Dec 16, 2018

Passes Defensed 1 vs. Carolina Panthers, Nov 10, 2019

1 at Kansas City Chiefs, Oct 27, 2019

...1 more at 1.

Forced Fumbles 1 at Chicago Bears, Dec 16, 2018
Fumble Recoveries 1 vs. Carolina Panthers, Nov 10, 2019
Tackles For Loss 2 at New York Jets, Dec 23, 2018

2 at Chicago Bears, Dec 16, 2018

2020 GAME-BY-GAME REGULAR SEASON STATISTICS (PACKERS)

					T	ACKL	ES			IN.	TERC	EPT	ION	S	0.	FUN	ИΒ		ST			MIS	C		
DATE	OPPONENT	P/S	TK :	S A	SK	YDS	TFL	YDS	QBH	NO	YDS	LG	TD	PD	FF	FR۱	/DS	TK S	Α	FF I	FR	S	Α	W/L	SCORE
09/13	at Vikings								G/	٩ME	INAC	TIV	E/II	IJU	RY									W	43-34
09/20	Lions	Р	1 (0 1	0.0	0.0	0	0	0	0	0	0	0	0	0	0	0	0 0	0	0	0	0	0	W	42-21
09/27	at Saints	Р	1 (0 1	0.0	0.0	0	0	0	0	0	0	0	0	0	0	0	0 0	0	0	0	0	0	W	37-30
10/05	Falcons	Р	1 (0 1	0.0	0.0	0	0	0	0	0	0	0	0	0	0	0	0 0	0	0	0	0	0	W	30-16
10/18	at Buccaneers	Р	4 :	3 1	0.0	0.0	1	0	0	0	0	0	0	0	0	0	0	0 0	0	0	0	0	0	L	10-38
10/25	at Texans	Р	1 (0 1	0.0	0.0	0	0	0	0	0	0	0	0	0	0	0	0 0	0	0	0	0	0	W	35-20
11/01	Vikings	Р	0	0 0	0.0	0.0	0	0	0	0	0	0	0	0	0	0	0	0 0	0	0	0	0	0	L	22-28
11/05	at 49ers	Р	2 :	2 0	0.0	0.0	1	1	0	0	0	0	0	0	0	0	0	0 0	0	0	0	0	0	W	34-17
11/15	Jaguars	Р	1	1 0	0.0	0.0	0	0	0	0	0	0	0	0	0	0	0	0 0	0	0	0	0	0	W	24-20
11/22	at Colts								G/	٩ME	INAC	TIV	E/II	IJÚ	RY									L	31-34+
11/29	Bears									INJ	URED	RE	SEI	RVE										W	41-25
12/06	Eagles									INJ	URED	RE	SEI	RVE										W	30-16
2020 T	OTALS	8-0	11	6 5	0.0	0.0	2	1	0	0	0	0	0	0	0	0	0	0 0	0	0	0	0	0	9-3	

^{+ -} Overtime

Ht: 5-10 | Wt: 196 | Born: February 9, 1997 | NFL Games Played/Started: 40/38 | Acquired: D1-18

AT A GLANCE ...

- » Among comerbacks that have played at least 500 defensive snaps this season, is tied for No. 2 in the NFL by only giving up one burn TD (passing TD allowed by a defender when in coverage), according to Sportradar.
- » Registered a safety at Minnesota in Week 1 this season, becoming the first Packers DB with a safety since Doug Hart in the 1971 season opener at the New York Giants.
- » Named a Pro Bowl alternate after starting all 16 games and leading the team with a career-high 23 passes defensed in 2019. Also started both postseason contests and ranked No. 2 on the team with 13 tackles (10 solo).
- » Was named to the PFWA's All-Rookie team after leading Green Bay with 15 passes defensed in 2018. Became just the second Packers CB to be honored since 1974 (CB Casey Hayward, 2012).
- » Appeared in 13 games with 11 starts as a rookie and ranked No. 2 on the team with 76 tackles (61 solo) while adding a half-sack, three tackles for a loss, an interception and a QB pressure.
- » In Week 8 at the Los Angeles Rams, finished with five passes defensed, the most by a Green Bay defender during the 2018
- » Earned second-team All-Atlantic Coast Conference recognition as a sophomore in 2016 after posting a beam-high five interceptions (tied for No. 11 in the country) along with a career-best 39 tackles (31 solo) and 14 passes defensed.
- » Posted a 9.9-yard average on 44 punt returns during his collegiate career, highlighted by a 10.5-yard average on 20 returns as a sophomore in 2016 that included a 69-yard touchdown return vs. Florida State (Sept. 17).

2020 SEASON: Has started all 11 games he has appeared in and is tied for No. 2 on the team in interceptions (one) and ranks No. 2 on the Packers in passes defensed (seven)...At Minnesota (Sept. 13): Posted five tackles (four solo, tied for No. 2 on the team), a tackle for a loss, a QB hit, a pass defensed, an interception and a sack for a safety. With Minnesota on their own 4-yard line early in the second quarter, blitzed off the left side and went untouched to sack QB Kirk Cousins for a safety. Became the little Tackers DB with a safety since Doug Hart in the 1971 season opener at the New York Giants. According to Sportradar, Alexander and Hart (1971) are the only Packers to register an interception and safety in the same game, dating back to 1948.

With :34 seconds left in the first half, picked off Cousins on a deep pass down the right side intended for WR Adam Thielen, giving GB the ball at the MIN 41-yard line. Two plays later, the Packers scored on a 45-yard pass from QB Aaron Rodgers to WR Marquez Valdes-Scantling to take a 22-7 lead. Became the fifth Wild yet 2 villes 3 can ling to take a 22-1 read. Became the min NFL player to record a sack, interception and a safety in a single game since 2000, joining Rocky Boiman (Week 4, 2003), Calais Campbell (Week 5, 2016), James Harrison (Week 11, 2008) and Adalius Thomas (Week 2, 2006). Vs. Detroit (Sept. 20): Finished tied for No. 2 on the team with four tackles (three solo)... At New Orleans (Sept. 27): Played all 61 defensive snaps, recording three solo tackles, a tackle for a loss and a pass defensed. Early in the second quarter, tackled RB Alvin Kamara for a loss of 2 yards to force a third-and-10 the Saints didn't convert, forcing a punt. According to NFL Next Gen Stats, he played 38 coverage snaps and allowed just one reception on two targets as the nearest defender...Vs. Atlanta (Oct. 5): Tied for No. 4 on the team with a season high six tackles (four solo). Shadowed WR Calvin Ridley on 23 of his 27 routes and did not allow a catch (NFL Next Gen Stats)...At Tampa Bay (Oct. 18): Played in 60 of the possible 65 defensive snaps and recorded two solo tackles. According to NFL Next Gen Stats, he shadowed WR Mike Evans on 19 of his 24 routes (79%) and was only targeted once (0 receptions). Stopped RB Ronald Jones in the flat for a 2-yard reception to force a third-and-six in the second quarter...Alt Houston (Oct. 25): Played all 68 defensive snaps and registered a pass defensed, breaking up a pass intended for WR Will Fuller to force a third-and-six...Vs. Minnesota (Nov. 1): Saw action on 49 defensive snaps and was tied for No. 3 on the team with five tackles (all solo)...At San Francisco (Nov. 5): Played in 18 snaps on defense, recording a tackle (assisted), and one snap on special teams before a concussion ended his night...Vs. Jacksonville (Nov. 15): Inactive (concussion/hand)...At Indianapolis (Nov. 22): Led the team with two passes defensed while also recording five tackles (three solo). Early in the fourth quarter, broke up a pass intended for TE Trey Burton on third-and-7 to force a field goal...Vs. Chicago (Nov. 29): Finished No. 3 on the team with six tackles (five solo)...Vs. Philadelphia (Dec. 6): Posted a tackle (solo) and led subj...vs. Finadelpina (see. 6). Posted a darkie (sou) and led the team with two passes defensed. Brought down RB Miles Sanders in the open field after a 3-yard gain on third-and-19 in the third quarter, forcing a punt. With the Packers up seven with just over three minutes to play in the game, broke up a pass intened for TE Zach Ertz on third-and-13, forcing a Philadelphia

REGULAR SEASON COMPARISON: DEFENSIVE - DETROIT LIONS

			1	ACKLES								N	/IISC	
DATE OPP	W/L	GP/GS	TOT	SOLO	ASST	SACK	YDS.	INT	TFL	PD	QBH	TD	FF	FR
10/14/19 GB vs. DET	W	S	2	2	0	0.0	0	0	0	2	0	0	0	0
12/29/19 GB @ DET	W	S	4	3	1	0.0	0	0	0	1	0	0	0	0
9/20/20 GB vs. DET	W	S	4	3	1	0.0	0	0	0	0	0	0	0	0
TOTALS	3/0	3/3	10	8	2	0.0	0	0	0	3	0	0	0	0

JAIR	E ALEXA	NDER'S NI	FL I	REG	UL	AR	SE	ASC	N I	DEF	ENS	VE	ST	ΑTI	ST	ıcs	5									
							TAC	KLES				IN	TERC	EPT	ION	S	0.	FU	MB			ST			MI	SC
DATE	TEAM	GP	GS	TK	S	Α	TFL	YDS	SK	YDS	QBH	NO	YDS	LG	TD	PD	FF	FR	YDS	TK	S	Α	FF	FR	S	Α
2018	Packers	13	11	76	61	15	3	27	0.5	3.0	1	1	27	27	0	15	0	0	0	2	2	0	0	2	0	0
2019	Packers	16	16	63	41	22	2	4	0.0	0.0	0	2	37	37	0	23	1	1	0	0	0	0	0	0	0	0
2020	Packers	11	11	38	31	7	2	6	1.0	4.0	1	1	-4	0	0	7	0	0	0	0	0	0	0	0	0	0
NFL T	OTALS	40	38	177	133	44	7	37	1.5	7.0	2	4	60	37	0	45	1	1	0	2	2	0	0	2	0	0

JAIR	E ALEXA	NDER'S N	FL F	20	ST	SE	EAS	ON I	DEF	ENS	IVE	ST.	ATI	STI	cs											
							T/	ACKLI	S			IN	TERC	EPT	ION	S	0.	FU	MB			ST			MI	SC
DATE	TEAM	GP	GS	TK	S	Α	TFL	YDS	SK	YDS	QBH	NO	YDS	LG	TD	PD	FF	FR	YDS	TK	S	Α	FF	FR	S	Α
2019	Packers	2	2	13	10	3	0	0	0.0	0.0	0	0	0	0	0	1	0	0	0	0	0	0	0	0	0	0
NFL TO	DTALS	2	2	13	10	3	0	0	0.0	0.0	0	0	0	0	0	1	0	0	0	0	0	0	0	0	0	0

SINGLE-GAME HIGHS: DEFENSIVE

Total Tackles 12 vs. Atlanta Falcons, Dec 09, 2018 Interceptions 1 at Minnesota Vikings, Sep 13, 2020 10 vs. Minnesota Vikings, Sep 16, 2018 1 vs. Chicago Bears, Dec 15, 2019 ...2 more at 1.
37 at Dallas Cowboys, Oct 06, 2019
27 vs. Buffalo Bills, Sep 30, 2018
1 at Minnesota Vikings, Sep 13, 2020
1 at Washington, Sep 23, 2018 1.0 at Minnesota Vikings, Sep 13, 2020 0.5 vs. Minnesota Vikings, Sep 16, 2018 5 at Los Angeles Rams, Oct 28, 2018 Sacks Interception Return Yards Passes Defensed 4 vs. Minnesota Vikings, Sep 15, 2019 Safeties 1 vs. Denver Broncos, Sep 22, 2019
1 vs. Denver Broncos, Sep 22, 2019 Special Teams Tackles Forced Fumbles Fumble Recoveries 1 vs. Minnesota Vikings, Sep 16, 2018 Tackles For Loss 1 at New Orleans Saints, Sep 27, 2020 Special Teams Fumble Recoveries 2 vs. Atlanta Falcons, Dec 09, 2018 1 at Minnesota Vikings, Sep 13, 2020 ...5 more at 1.

2020 GAME-BY-GAME REGULAR SEASON STATISTICS (PACKERS)

						T/	CKL	EQ			INI	TERC	PT	ION	e	n	FUN	IR		ST			MIS	r		
															_	-				_			_	-		
DATE	OPPONENT	P/S	TK	S	A	SK	YDS	TFL	YDS	QBH	NO	YDS	LG	TD I	PD	FF	FR Y	DS	TK	S A	FF I	FR	S	Α	W/L	SCORE
09/13	at Vikings	S	5	4	1	1.0	4.0	1	4	1	1	-4	-4	0	1	0	0	0	0	0 0	0	0	0	0	W	43-34
09/20	Lions	S	4	3	1 (0.0	0.0	0	0	0	0	0	0	0	0	0	0	0	0	0 0	0	0	0	0	W	42-21
09/27	at Saints	S	3	3	0	0.0	0.0	1	2	0	0	0	0	0	1	0	0	0	0	0 0	0	0	0	0	W	37-30
10/05	Falcons	S	6	4	2	0.0	0.0	0	0	0	0	0	0	0	0	0	0	0	0	0 0	0	0	0	0	W	30-16
10/18	at Buccaneers	S	2	2	0	0.0	0.0	0	0	0	0	0	0	0	0	0	0	0	0	0 0	0	0	0	0	L	10-38
10/25	at Texans	S	0	0	0	0.0	0.0	0	0	0	0	0	0	0	1	0	0	0	0	0 0	0	0	0	0	W	35-20
11/01	Vikings	S	5	5	0	0.0	0.0	0	0	0	0	0	0	0	0	0	0	0	0	0 0	0	0	0	0	L	22-28
11/05	at 49ers	S	1	1	0	0.0	0.0	0	0	0	0	0	0	0	0	0	0	0	0	0 0	0	0	0	0	W	34-17
11/15	Jaguars									GA	ME	INAC	TIVI	/IN	JU	RY									W	24-20
11/22	at Colts	S	5	3	2	0.0	0.0	0	0	0	0	0	0	0	2	0	0	0	0	0 0	0	0	0	0	L	31-34+
11/29	Bears	S	6	5	1 (0.0	0.0	0	0	0	0	0	0	0	0	0	0	0	0	0 0	0	0	0	0	W	41-25
12/06	Eagles	S	1	1	0	0.0	0.0	0	0	0	0	0	0	0	2	0	0	0	0	0 0	0	0	0	0	W	30-16
2020 T	OTALS	11-11	38	31	7 :	1.0	4.0	2	6	1	1	-4	-4	0	7	0	0	0	0	0 0	0	0	0	0	9-3	

^{+ -} Overtime

Ht: 6-0 | Wt: 214 | Born: April 29, 1993 | NFL Games Played/Started: 88/84 | Acquired: UFA-19 (CHI)

AT A GLANCE ...

- » Named an alternate for the Pro Bowl after starting all 16 games and finishing No. 3 on the team with 87 tackles (64 solo) in his first season with the Packers. Also started both postseason contests.
- » Played in 60 games with 56 starts for the Chicago Bears over four seasons (2015-18), recording 305 tackles (244 solo), 17 passes defensed, three interceptions, three forced fumbles, three fumble recoveries, 13 tackles for a loss, two sacks and seven tackles on special teams.
- » Started all 16 games for a Chicago defense that finished No. 1 in the NFL in 2018 in points allowed per game (17.7), yards per play (4.78), takeaways (36) and interceptions (27). Set career highs in passes defensed (eight) and interceptions (two).
- » Appeared in one postseason contest for the Bears, recording six
- tackles (five solo), two passes defensed and an interception.

 Named to PFWA's All-Rookle team in 2015 after he became the first
 Bears rookle to lead the team in tackles (based on coaches' review)
 since LB Brian Urlacher in 2000.
- » In 49 career games (38 starts) at Penn State, the three-time All-Big Ten honorable mention safety notched 149 tackles, seven interceptions, 19 pass breakups, three sacks and nine tackles for a loss.

2020 SEASON: Has started all 12 games and ranks No. 2 on the team with 55 tackles (team-high 43 solo), three tackles for a loss, a sack, a fumble recovery, two QB hits and three passes defensed. At Minnesota (Sept. 13): Posted two tackles (one solo) and joined LB Christian Kirksey as the only Packers to play all 52 defensive snaps...Vs. Detroit (Sept. 20): Saw action on 54 of a possible 59 defensive snaps and recorded two tackles (one solo)...At New Orleans (Sept. 27): Played all 61 snaps and finished No. 4 on the team with five tackles (four solo)...Vs. Atlanta (Oct. 5): Registered four tackles (all solo), a QB hit and a

pass defensed while playing all 70 defensive snaps. With GB up 14 points with under four minutes to play in the game, broke up a pass in the end zone to WR Calvin Ridley on fourth and 10...At Tampa Bay (Oct. 18): Played every defensive snap (65), recording three tackles (all assisted)...At Houston (Oct. 25): Saw action on every defensive snap (66) for the fifth time this season and tied for the team lead with five solo tackles as part of a six-tackle day while also recording a sack, a tackle for a loss, a 0B hit and a fumble recovery. On the first play of the fourth quarter, sacked QB Deshaun Watson for a loss of 12 yards on third-and-three to force a field goal. With under two minutes to play, recovered a fumble at the GB 32-yard line that was forced by S Henry Black. Was the first Packers DB with a sack and a fumble recovery in a game since S Ha Ha Clinton-Dix at Seattle in Week 1 of the 2014 season...Vs. Minnesota (Nov. 1): Played all 52 defensive snaps and led the team in tackles (eight) and solo tackles (six), while also registering a tackle for a loss. Stopped RB Dalvin Cook for a loss of 2 yards on third-and-1 to force a punt with under seven minutes to play in the game. Green Bay scored on the ensuing possession to pull within six points... At San Francisco: Saw action on 46 defensive plays (No. 2 on the team) and one special teams play. Posted five tackles on dense, with liftye being solo tackles to lead the team...Vs. Jacksonville (Nov. 15): Recorded two tackles (both solo), a pass defensed and interrepted GB Jake Lutrow with just under two minutes to play in the second quarter, returning it 23 yards to the JAX 26-yard line. The ensuing drive resulted in a FG to give GB a 17-10 lead headed into halftime...At Indianapolis (Nov. 22): Tied for No. 3 on the team with seven tackles (four solo) while also recording a pass defensed and a tackle for a loss when he brought down RB Jonathan Taylor for a loss of 2yards on third-and-2 to force a field goal on fourth down with just over 11 minutes to play in the g

REGULAR SEASON COMPARISON: DEFENSIVE - DETROIT LIONS

			1	ACKLES								N	/IISC	
DATE OPP	W/L	GP/GS	TOT	SOLO	ASST	SACK	YDS.	INT	TFL	PD	QBH	TD	FF	FR
10/14/19 GB vs. DET	W	S	4	2	2	0.0	0	0	0	0	0	0	0	0
12/29/19 GB @ DET	W	S	5	4	1	0.0	0	0	1	0	0	0	0	0
9/20/20 GB vs. DET	W	S	2	1	1	0.0	0	0	0	0	0	0	0	0
TOTALS	3/0	3/3	11	7	4	0.0	0	0	1	0	0	0	0	0

ADRI	AN AMO	S' NFL REGI	JLAF	R SE	AS	ON	DEF	FEN	SIV	E ST	ΑT	IST	ICS											
						TAC	CKLES	3			IN	TERO	EPT	ION	S	0.	FU	MB		5	T		IV	IISC
DATE	TEAM	GP G	S TK	S	Α	TFL	YDS	SK	YDS	QBH	NO	YDS	LG	TD	PD	FF	FR	YDS	TK	S	A F	FF	R S	S A
2015	Bears	16 1	6 108	78	30	2	8	1.0	7.0	1	0	0	0	0	2	0	0	0	0	0 0)	0	0 (0 0
2016	Bears	15 1	4 60	50	10	3	8	0.0	0.0	0	0	0	0	0	5	1	1	21	3	3 ()	0	0 (0 0
2017	Bears	13 1	0 66	59	7	6	11	0.0	0.0	0	1	90	90t	1	3	2	1	4	2	2 ()	0	0 0	0 0
2018	Bears	16 1	6 71	57	14	2	4	1.0	2.0	1	2	27	26	0	9	0	1	15	1	1 ()	0	0 (0 0
2019	Packers	16 1	6 87	64	23	6	8	1.0	4.0	1	2	12	9	0	8	0	0	0	3	3 ()	0	0 (0 0
2020	Packers	12 1	2 55	43	12	3	16	1.0	12.0	2	1	23	23	0	3	0	1	0	0	0 0)	0	0 (0 0
NFL TO	OTALS	88 8	4 447	351	96	22	55	4.0	25.0	5	6	152	90t	1	30	3	4	40	9	9 ()	0	0 (0 0

ADR	IAN AMO	OS' NFL PO	OSTS	SE/	S	10	N DI	EFEI	NSI	VE S	TAT	IST	rics													
							T	ACKL	ES			IN	TERC	EPT	ION	S	0.	. FU	MB			ST			MI	SC
DATE	TEAM	GP	GS	TK	S	Α	TFL	YDS	SK	YDS	QBH	NO	YDS	LG	TD	PD	FF	FR	YDS	TK	S	Α	FF	FR	S	Α
2018	Bears	1	1	6	5	1	0	0	0.0	0.0	0	1	0	0	0	2	0	0	0	0	0	0	0	0	0	0
2019	Packers	2	2	6	3	3	0	0	0.0	0.0	0	0	0	0	0	1	0	0	0	0	0	0	0	0	0	0
NFL T	OTALS	3	3	12	8	4	0	0	0.0	0.0	0	1	0	0	0	3	0	0	0	0	0	0	0	0	0	0

SINGLE-GAME HIGHS: DEFENSIVE

Total Tackles 11 at Minnesota Vikings, Dec 31, 2017 11 vs. Detroit Lions, Oct 02, 2016

...1 more at 11. 1.0 at Houston Texans, Oct 25, 2020 Sacks

1.0 vs. Washington, Dec 08, 2019 ...2 more at 1.0.

Passes Defensed 3 at Buffalo Bills, Nov 04, 2018 2 vs. Washington, Dec 08, 2019

...2 more at 2.

1 at Philadelphia Eagles, Nov 26, 2017 1 at New Orleans Saints, Oct 29, 2017 Forced Fumbles ...1 more at 1. 1 at Houston Texans, Oct 25, 2020

Fumble Recoveries

1 vs. Detroit Lions, Nov 11, 2018

...2 more at 1.

Tackles For Loss 2 vs. Minnesota Vikings, Sep 15, 2019

2 at Minnesota Vikings, Dec 31, 2017

...1 more at 2. 1 vs. Jacksonville Jaguars, Nov 15, 2020 Interceptions

1 vs. Washington, Dec 08, 2019 ...4 more at 1.

Interception Return Yards 90 at Baltimore Ravens, Oct 15, 2017 26 vs. Minnesota Vikings, Nov 18, 2018 Special Teams Tackles

2 at Chicago Bears, Sep 05, 2019 1 vs. Minnesota Vikings, Sep 15, 2019 ...6 more at 1.

2020 GAME-BY-GAME REGULAR SEASON STATISTICS (PACKERS)

| | | | | | ACKL | E9 | | | IN
 | ERCI

 | EPI
 | IUN | 9
 | υ. | FUMB | | SI | | | MIS | b | | |
|--------------|--|--|--|--|--|--|--|--
--

--

--
---	---
---	---
PPONENT	P/S
 | YDS

 | LG
 | TD I | PD
 | FF | FR YDS | TI | KSA | FF F | R | S | Α | W/L | SCORE |
| t Vikings | S | 3 | 2 | 1 0.0 | 0.0 | 0 | 0 | 0 | 0
 | 0

 | 0
 | 0 | 0
 | 0 | 0 (|) (| 000 | 0 | 0 | 0 | 0 | W | 43-34 |
| ions | S | 2 | 1 | 1 0.0 | 0.0 | 0 | 0 | 0 | 0
 | 0

 | 0
 | 0 | 0
 | 0 | 0 (|) (| 000 | 0 | 0 | 0 | 0 | W | 42-21 |
| t Saints | S | 5 | 4 | 1 0.0 | 0.0 | 0 | 0 | 0 | 0
 | 0

 | 0
 | 0 | 0
 | 0 | 0 (|) (| 000 | 0 | 0 | 0 | 0 | W | 37-30 |
| alcons | S | 4 | 4 | 0.0 | 0.0 | 0 | 0 | 1 | 0
 | 0

 | 0
 | 0 | 1
 | 0 | 0 (|) (| 000 | 0 | 0 | 0 | 0 | W | 30-16 |
| t Buccaneers | S | 3 | 0 | 3 0.0 | 0.0 | 0 | 0 | 0 | 0
 | 0

 | 0
 | 0 | 0
 | 0 | 0 (|) (| 000 | 0 | 0 | 0 | 0 | L | 10-38 |
| t Texans | S | 6 | 5 | 1 1.0 | 12.0 | 1 | 12 | 1 | 0
 | 0

 | 0
 | 0 | 0
 | 0 | 1 (|) (| 000 | 0 | 0 | 0 | 0 | W | 35-20 |
| 'ikings | S | 7 | 6 | 1 0.0 | 0.0 | 1 | 2 | 0 | 0
 | 0

 | 0
 | 0 | 0
 | 0 | 0 (|) (| 000 | 0 | 0 | 0 | 0 | L | 22-28 |
| t 49ers | S | 5 | 5 | 0.0 | 0.0 | 0 | 0 | 0 | 0
 | 0

 | 0
 | 0 | 0
 | 0 | 0 (|) (| 000 | 0 | 0 | 0 | 0 | W | 34-17 |
| aguars | S | 2 | 2 | 0.0 | 0.0 | 0 | 0 | 0 | 1
 | 23

 | 23
 | 0 | 1
 | 0 | 0 (|) (| 000 | 0 | 0 | 0 | 0 | W | 24-20 |
| t Colts | S | 7 | 4 | 3 0.0 | 0.0 | 1 | 2 | 0 | 0
 | 0

 | 0
 | 0 | 1
 | 0 | 0 (|) (| 000 | 0 | 0 | 0 | 0 | L | 31-34+ |
| ears | S | 7 | 6 | 1 0.0 | 0.0 | 0 | 0 | 0 | 0
 | 0

 | 0
 | 0 | 0
 | 0 | 0 (|) (| 000 | 0 | 0 | 0 | 0 | W | 41-25 |
| agles | S | 4 | 4 | 0.0 | 0.0 | 0 | 0 | 0 | 0
 | 0

 | 0
 | 0 | 0
 | 0 | 0 (|) (| 000 | 0 | 0 | 0 | 0 | W | 30-16 |
| TALS | 12-12 | 55 | 43 | 12 1.0 | 12.0 | 3 | 16 | 2 | 1
 | 23

 | 23
 | 0 | 3
 | 0 | 1 (|) (| 000 | 0 | 0 | 0 | 0 | 9-3 | |
| t i t a t | Vikings ions Saints Saints alcons Buccaneers Texans ikings 49ers aguars Colts ears agles ALS | Vikings S ons S Saints S Saints S Saints S Buccaneers S Texans S ikings S 49ers S quars S Colts S agears S agles S | Vikings S 3 ons S 2 Saints S 5 Salcons S 5 salcons S 4 Buccaneers S 3 Texans S 6 ikings S 7 49ers S 5 squars S 2 Cotts S 7 aers S 7 agles S 4 ALS 12-12 55 | Vikings S 3 2 cons S 2 1 Saints S 5 4 scaints S 5 4 alcons S 4 4 Beuccaneers S 3 0 Texans S 6 5 ikings S 7 6 49ers S 5 5 guars S 2 2 Colts S 7 4 aears S 7 4 agles S 4 4 ALS 12-12 55 43 | Vikings S 3 2 1 0.0 Saints S 5 4 1 0.0 Saints S 5 4 1 0.0 Iclons S 4 4 0 0.0 Buccaneers S 3 0 3 0 1 Texans S 6 5 1 1 0.0 1 0.0 | Vikings S 3 2 1 0.0 0.0 cons S 2 1 1 0.0 0.0 Saints S 5 4 1 0.0 0.0 Buccaneers S 3 0 3 0.0 0.0 Evexans S 6 5 1 1.0 1.0 0.0 cikings S 7 6 1 0.0 | Vikings S 3 2 1 0.0 0.0 0 cons S 2 1 1 0.0 0.0 0 | Vikings S 3 2 1 0.0 0.0 0 0 cons S 2 1 1 0.0 0.0 0 | Vikings S 3 2 1 0.0 0.0 0 <th< td=""><td>Vikings S 3 2 1 0.0 0.0 <th< td=""><td>Vikings S 3 2 1 0.0 0.0 <th< td=""><td>Vikings S 3 2 1 0.0 0
 0 0 0</td><td>Vikings S 3 2 1 0.0 0.0 <th< td=""><td>Vikings S 3 2 1 0.0 0</td><td>Vikings S 3 2 1 0.0 0</td><td>Vikings S 3 2 1 0.0 0</td><td>Vikings S 3 2 1 0.0 0</td><td>Vikings S 3 2 1 0.0 0</td><td>Vikings S 3 2 1 0.0 0</td><td> Vikings S 3 2 1 0.0 0.0 0 0 0 0 0 0 0</td><td> Vikings S 3 2 1 1 0 0 0 0 0 0 0 0</td><td>Vikings S 3 2 1 0.0 0</td><td> Vikings S</td></th<></td></th<></td></th<></td></th<> | Vikings S 3 2 1 0.0 0.0 0 <th< td=""><td>Vikings S 3 2 1
 0.0 0.0 <th< td=""><td>Vikings S 3 2 1 0.0 0</td><td>Vikings S 3 2 1 0.0 0.0 <th< td=""><td>Vikings S 3 2 1 0.0 0</td><td>Vikings S 3 2 1 0.0 0</td><td>Vikings S 3 2 1 0.0 0</td><td>Vikings S 3 2 1 0.0 0</td><td>Vikings S 3 2 1 0.0 0</td><td>Vikings S 3 2 1 0.0 0</td><td> Vikings S 3 2 1 0.0 0.0 0 0 0 0 0 0 0</td><td> Vikings S 3 2 1 1 0 0 0 0 0 0 0 0</td><td>Vikings S 3 2 1 0.0 0 0 0 0 0 0 0 0 0 0 0 0 0
 0 0</td><td> Vikings S</td></th<></td></th<></td></th<> | Vikings S 3 2 1 0.0 0.0 0 <th< td=""><td>Vikings S 3 2 1 0.0 0</td><td>Vikings S 3 2 1 0.0 0.0 <th< td=""><td>Vikings S 3 2 1 0.0 0</td><td>Vikings S 3 2 1 0.0 0</td><td>Vikings S 3 2 1 0.0 0</td><td>Vikings S 3 2 1 0.0 0</td><td>Vikings S 3 2 1 0.0 0</td><td>Vikings S 3 2 1 0.0 0
 0 0</td><td> Vikings S 3 2 1 0.0 0.0 0 0 0 0 0 0 0</td><td> Vikings S 3 2 1 1 0 0 0 0 0 0 0 0</td><td>Vikings S 3 2 1 0.0 0</td><td> Vikings S</td></th<></td></th<> | Vikings S 3 2 1 0.0 0 | Vikings S 3 2 1 0.0 0.0 0 <th< td=""><td>Vikings S 3 2 1 0.0 0</td><td>Vikings S 3 2 1 0.0 0</td><td>Vikings S 3 2 1 0.0 0</td><td>Vikings S 3 2 1 0.0 0</td><td>Vikings S 3 2 1 0.0 0</td><td>Vikings S 3 2 1 0.0 0
 0 0</td><td> Vikings S 3 2 1 0.0 0.0 0 0 0 0 0 0 0</td><td> Vikings S 3 2 1 1 0 0 0 0 0 0 0 0</td><td>Vikings S 3 2 1 0.0 0</td><td> Vikings S</td></th<> | Vikings S 3 2 1 0.0 0 | Vikings S 3 2 1 0.0 0 | Vikings S 3 2 1 0.0 0 | Vikings S 3 2 1 0.0 0 | Vikings S 3 2 1 0.0 0 | Vikings S 3 2 1 0.0 0 | Vikings S 3 2 1 0.0 0.0 0 0 0 0 0 0 0 | Vikings S 3 2 1 1 0 0 0 0 0 0 0 0 | Vikings S 3 2 1 0.0 0 | Vikings S |

^{+ -} Overtime

Ht: 5-8 | Wt: 180 | Born: March 15, 1990 | NFL Games Played/Started: 96/50 | Acquired: FA-20

AT A GLANCE ...

- » Prior to joining the Packers, played in 96 regular-season games (50 starts) with the Cowboys (2018-19) and the Rams (2013-17), recording 215 receptions for 2,006 yards (9.3 avg.) and 15 touchdowns while also rushing 196 times for 1,340 yards (6.8 avg.) and 10 touchdowns.
- avg., and 10 toucndowns.

 Has 185 career punit returns for 1,498 yards (8.1 avg.) and three touchdowns as well as 25 kickoff returns for 451 yards (18.0 avg.).

 Joins Christian McCaffrey and David Johnson as the only NFL players with with 200-plus receiving yards, 15-plus receiving TDs, 1,300-plus rushing yards and 10-plus rushing TDs since 2013.
- » Started all 15 games he appeared in with the Rams in 2016, posting career highs in receptions (58) and receiving yards (509) with three TDs while adding one rushing TD on 28 carries for 159
- » Named the Big 12 Conference co-Special Teams Player of the Year as a senior at West Virginia in 2012. Also received the Paul Hornung Award, given to the most versatile player in the nation, and was a semi-finalist for the Biletnikoff Award, given to the nation's top receiver.
- Led the nation with an average of 223.85 all-purpose yards per game and set school and Big 12 season records with a total of 2,910 all-purpose yards. Became the first Mountaineer to score touchdowns in four different ways in a single season (catch, rush, kick and punt return).

2020 SEASON: Signed with Green Bay on Dec. 1...Originally signed with San Francisco on Aug. 15, spending training camp with the team before being placed on injured reserve on Sept. 3...Reached an injury settlement with the 49ers on Oct. 27...**vs. Philadelphia (Dec. 6):** Inactive (healthy scratch).

REGULAR SEASON COMPARISON: RECEIVING - PHILADELPHIA EAGLES

DATE OPP	W/L (GP/GS	REC	YDS.	AVG.	TD	LG	TGTS	YAC
10/5/14 SL @ PHI	L	Р	2	33	16.5	0	22	2	24
12/10/17 LA vs. PHI	L	S	0	-9	0	0	-9	0	-9
10/20/19 DAL vs. PHI	W	Р	0	0	0	0	0	1	0
12/22/19 DAL @ PHI	L	Р	1	5	5.0	0	5	2	1
TOTALS	1/3	4/1	3	29	9.7	0	22	5	16

TAV	ON AUSTIN	N'S NFL	REGU	ILAR S	EASON I	RUSHIN	G/REC	EIVIN	IG STA	TISTICS			
					RECI	EIVING				RUS	HING		
DATE	TEAM	GP	GS	NO.	YDS.	AVG.	LG	TD	NO.	YDS.	AVG.	LG	TD
2013	Rams	13	3	40	418	10.5	81t	4	9	151	16.8	65t	1
2014	Rams	15	8	31	242	7.8	28	0	36	224	6.2	19	2
2015	Rams	16	15	52	473	9.1	66t	5	52	434	8.3	60	4
2016	Rams	15	15	58	509	8.8	43t	3	28	159	5.7	30t	1
2017	Rams	16	9	13	47	3.6	13	0	59	270	4.6	27t	1
2018	Cowboys	7	0	8	140	17.5	64t	2	6	55	9.2	18	0
2019	Cowboys	14	0	13	177	13.6	59t	1	6	47	7.8	20t	1
NFL TO	OTALS	96	50	215	2,006	9.3	81t	15	196	1,340	6.8	65t	10

TAVON AUSTIN'S NFL POSTSEASON RUSHING/RECEIVING STATISTICS													
	RECEIVING							RUSHING					
DATE	TEAM	GP	GS	NO.	YDS.	AVG.	LG	TD	NO.	YDS.	AVG.	LG	TD
2017	Rams	1	1	0	0	0.0	0	0	0	0	0.0	0	0
2018	Cowboys	2	1	2	5	2.5	7	0	1	-3	-3.0	-3	0
NFL TOTALS		3	2	2	5	2.5	7	0	1	-3	-3.0	0	0

TAV	ON AUSTIN	'S NFL RE	GULAR	SEASON	N RETU	JRN S1	ATISTI	CS				
			KICKOFF	RETURNS					PUNT RETU	IRNS		
DATE	TEAM	RET.	YDS.	AVG.	LG	TD	NO.	FC	YDS.	AVG.	LG	TD
						IU						עו
2013	Rams	18	398	22.1	32	0	33	11	280	8.5	98t	1
2014	Rams	2	19	9.5	11	0	35	23	391	11.2	78t	- 1
2015	Rams	3	16	5.3	7	0	34	15	268	7.9	75t	- 1
2016	Rams	1	5	5.0	5	0	44	16	364	8.3	47	0
2017	Rams	1	13	13.0	13	0	12	1	53	4.4	12	0
2018	Cowboys	0	0	0.0	0	0	10	7	58	5.8	22	0
2019	Cowbovs	0	0	0.0	Ω	nl	17	q	84	49	15	0

82

1,498

8.1

98t

3

TAVO	ON AUSTIN	N'S NFL PO	STSEAS	ON RET	URN S	TATIS	STICS					
			KICKOFF	RETURNS					PUNT RETL	JRNS		
DATE	TEAM	RET.	YDS.	AVG.	LG	TD	NO.	FC	YDS.	AVG.	LG	TD
2017	Rams	0	0	0.0	0	0	0	0	0	0.0	0	0
2018	Cowboys	0	0	0.0	0	0	5	0	73	14.6	51	0
NFL TO	NFL TOTALS 0 0 0.0 0 0 5 0 73 14.6 51 0											

SINGLE-GAME HIGHS: RUSHING/RECEIVING

451

18.0

NFL TOTALS

SINGLE-GAMI	E HIGHS. KOSHING/KECEIVING		
Rush Attempts	10 at Seattle Seahawks, Dec 17, 2017 8 at Minnesota Vikings, Nov 08, 2015	Kickoff Return Yards	95 at Arizona Cardinals, Dec 08, 2013 79 vs. Seattle Seahawks, Oct 28, 2013
Rushing Yards	66 at Minnesota Vikings, Nov 08, 2015 65 vs. Chicago Bears, Nov 24, 2013	Longest Kickoff Return	32 at Arizona Cardinals, Dec 08, 2013 32 vs. Seattle Seahawks, Oct 28, 2013
Longest Runs	65t vs. Chicago Bears, Nov 24, 2013		1 more at 32.
	60 at Cincinnati Bengals, Nov 29, 2015	Fair Catches	4 vs. Arizona Cardinals, Dec 11, 2014
Rushing TDs	1 vs. Philadelphia Eagles, Oct 20, 2019		4 at Arizona Cardinals, Nov 09, 2014
•	1 vs. Seattle Seahawks, Oct 08, 2017	Punt Return Yards	145 at Indianapolis Colts, Nov 10, 2013
	8 more at 1.		143 at Washington Redskins, Dec 07, 2014
Receptions	10 vs. New York Giants, Oct 23, 2016	Longest Punt Return	98t at Indianapolis Colts, Nov 10, 2013
	7 vs. Atlanta Falcons, Dec 11, 2016		78t at Washington Redskins, Dec 07, 2014
	1 more at 7.	Punt Returns	7 vs. Atlanta Falcons, Dec 11, 2016
Receiving Yards	138 at Indianapolis Colts, Nov 10, 2013		6 vs. San Francisco 49ers, Sep 26, 2013
	98 vs. San Francisco 49ers, Nov 01, 2015	Punt Return TDs	1 vs. Seattle Seahawks, Sep 13, 2015
Longest Receptions	81t at Indianapolis Colts, Nov 10, 2013 66t vs. San Francisco 49ers, Nov 01, 2015		1 at Washington Redskins, Dec 07, 2014 1 more at 1.
Receiving TDs	2 at Arizona Cardinals, Oct 04, 2015	Special Teams Tackles	1 at San Francisco 49ers, Sep 21, 2017
	2 at Indianapolis Colts, Nov 10, 2013 1 more at 2.	Miscellaneous Tackles	1 vs. Atlanta Falcons, Dec 11, 2016 1 vs. New York Giants, Oct 23, 2016
All-purpose yards	314 at Indianapolis Colts, Nov 10, 2013		4 more at 1.
	203 at Washington Redskins, Dec 07, 2014	Most TDs	3 at Indianapolis Colts, Nov 10, 2013
Kickoff Returns	4 at Arizona Cardinals, Dec 08, 2013		2 vs. Tampa Bay Buccaneers, Dec 17, 2015
	4 at San Francisco 49ers, Dec 01, 2013		4 more at 2.
SINGLE GAM	E HIGHS - POSTSEASON: RUSHING	2/DECEIVING	
SINGLE-GAIVII	E HIGHS - POSTSEASON: ROSHING	3/RECEIVING	

Rush Attempts	1 vs. Seattle Seahawks, Jan 05, 2019	All-purpose yards	77 vs. Seattle Seahawks, Jan 05, 2019
Receptions	1 at Los Angeles Rams, Jan 12, 2019	Punt Return Yards	73 vs. Seattle Seahawks, Jan 05, 2019
	1 vs. Seattle Seahawks, Jan 05, 2019	Longest Punt Return	51 vs. Seattle Seahawks, Jan 05, 2019
Receiving Yards	7 vs. Seattle Seahawks, Jan 05, 2019		9 vs. Seattle Seahawks, Jan 05, 2019
Longest Receptions	7 vs. Seattle Seahawks, Jan 05, 2019		1 more at 9.
		Punt Returns	5 vs. Seattle Seahawks, Jan 05, 2019

100-YARD RECEIVING GAMES (1): REGULAR SEASON

DATE	TEAM	NO.	YDS.	AVG.	LG	TD
11/10/13	at Colts	2	138	69.0	81t	2

Ht: 6-4 | Wt: 310 | Born: September 30, 1991 | NFL Games Played/Started: 115/115 | Acquired: D4a-13

AT A GLANCE ...

- » Last name is pronounced bock-tee-R-ee.
- Earned second-team All-Pro honors from The Associated Press in 2019, joining Chiefs T Mitchell Schwartz as the only tackles in the league to earn AP All-Pro honors each of the last four seasons
- Became just the second Green Bay tackle in team history (Forrest Gregg, 1962-67) to earn AP All-Pro recognition in four-plus consecutive seasons.
- Was selected to his second career Pro Bowl last season (also
- 2016), his first as an original selection.
 Earned first-team AP All-Pro honors in 2018, the first Packers offensive tackle to earn first-team recognition since Gregg in 1967
- » Has started all 116 regular-season games he has appeared in at LT since entering the league in 2013. Opened all 16 regular-season games in five of his first seven seasons in the NFL
- In 2013, became the first rookie to start every game at LT for Green Bay since the league went to a 16-game schedule in 1978
- Earned second-team All-Pacific-12 honors from the conference's coaches each of his last two seasons (sophomore and junior) at Colorado

2020 SEASON: Has started all nine games he has played in at LT...Part of a line that has allowed one sack or zero sacks in a league-best 10 games...Has helped the Packers rank No. 1 in scoring (31.6 ppg) and time of possession (32:49), No. 2 in total offense (396.6 ypg), sacks allowed (14) and yards per play offense (396.6 ýpg), sacks allowed (14) and ýards per play (6.28), No. 5 in passing offense (272.4 ypg), No. 3 in giveaways (nine), No. 4 in third-down percentage (47.9), tied for No. 8 in rushing offense (124.2 ypg) and No. 10 in rushing average (4.53)... At Minnesota (Sept. 13): Started at LT and played all 78 snaps, helping the Packers register their first zero-sack game against the Vikings since Oct. 24, 2010, and their first game in franchise history with 40-plus points, 500-plus yards, 30-plus first downs and no turnovers. Blocked for 0B Aaron Rodgers as he connected on 32 of 44 passes for 364 yards and four TDs with no INTs for a 127.5 rating...Vs. Detroit (Sept. 20): Started at LT and played 68 of 73 snaps, resting the final series with the Packers leading, 42-21. Helped clear holes for RB Aaron Jones'

career-high 168 rushing yards and two TDs on 18 carries (9.3 avg.) as Jones finished with a career-best 236 yards from scrimmage, the third most in a game in franchise history. Part of an offense that racked up 259 yards rushing on 35 attempts (7.4 and Offelise that racked up 2 years to samp of roc ample of variety and part of a line that awg.), the top yardage total by Green Bay since Dec. 28, 2003, vs. Denver (262 yards on 34 carries). Also was part of a line that allowed just one sack of Rodgers on the afternoon... At New Orleans (Sept. 27): Started at LT and played all 62 snaps as the Urleans (Sept. 27): Started at L1 and played all 62 snaps as the line allowed just one sack on the evening and protected Rodgers as he connected on 21 of 32 passes for 283 yards and three TDs for a 124.9 rating...Vs. Atlanta (Oct. 5): Started at LT and played all 63 snaps, helping protect Rodgers as he was sacked just once on the evening and completed 27 of 33 passes for 327 yards and four TDs with no INTs for a 147.5 rating...At Tampa Bay (Oct. 18): Started at LT and played the first 40 offensive snaps before departing the game due to a chest injury he sustained on Green Bay's opening offensive play from scrimmage in the third quarter... At Houston (Oct. 25): Was inactive due to a chest injury, snapping a streak of 48 consecutive regular-season games played dating back to 2017... Vs. Minnesota (Nov. 1): Inactive (chest)... Vs. At San Francisco (Nov. 5): Inactive (chest)... Vs. Jacksonville (Nov. 15): Returned to action after missing three games, starting at LT and playing all 65 snaps. Part of a line that allowed only one sack on the day as Rodgers threw for 325 yards and two TDs with one INT on 24-of-34 passing (108.1 rating)... At Indianapolis (Nov. 22): Started at LT and played all 60 snaps, helping to protect Rodgers as he was sacked just once and connected on 27 of 38 passes for 311 yards and three TDs with one INT (110.7 rating)... Vs. Chicago (Nov. 29): Started at LT and played 69 of 71 snaps, coming off the field for two kneel-downs at the end of the game. Part of a line that did not allow a sack as Rodgers posted a 132.3 passer rating (21 of 29 for 211 yards and quarter...At Houston (Oct. 25): Was inactive due to a chest Rodgers posted a 132.3 passer rating (21 of 29 for 211 yards and four TDs with no INTs) and the offense racked up 182 rushing yards and a TD on 39 carries (4.7 avg.)...Vs. Philadelphia (Dec. 6): Started at LT and played all 61 snaps, protecting Rodgers as he threw for 295 yards and three TDs on 25-of-34 passing. Also blocked for Jones, who racked up 130 yards on just 15 carries (8.7 avg.), highlighted by a career-long 77-yard TD run in the fourth quarter as Jones became the first player in team history to have two TD runs of 75-plus yards in a season.

,			
DAV	ID BAKHT	IARI'S N	IFL RE
DATE	TEAM	GP	GS
2013	Packers	16	16
2014	Packers	16	16
2015	Packers	14	14
2016	Packers	16	16
2017	Packers	12	12
2018	Packers	16	16
2019	Packers	16	16
2020	Packers	9	9
NFL T	OTALS	115	115

DAVI	D BAKH	TIARI'S NI	FL PO	STSEASON STATISTICS
DATE	TEAM	GP	GS	
2013	Packers	1	1	
2014	Packers	2	2	
2015	Packers	1	1	
2016	Packers	3	3	
2019	Packers	2	2	
NFL TO	OTALS	9	9	

Ht: 6-2 | Wt: 229 | Born: April 2, 1998 | NFL Games Played/Started: 9/7 | Acquired: FA-20

AT A GLANCE ...

Through Week 13, ranks No. 1 among NFL undrafted rookies with 48 total tackles (25 solo) and is tied for No. 1 with three tackles for a

- Became the first undrafted rookie LB to start a Week 1 contest for the Packers since the 1970 NFL/AFL merger, doing so at Minnesota (Sept. 13, 2020).
- Played in 43 games with 31 starts in his four seasons at UCLA, recording 212 tackles (139 solo), 21 tackles for a loss, five sacks, a forced fumble, two interceptions and 15 passes defensed.
- Started all 11 games he played in as a senior in 2019 and recorded 74 tackles (49 solo), 10 tackles for a loss (matched his career high), a career-best four sacks, a forced fumble, an INT and a career-high eight passes defensed.
- Was presented the Kenneth S. Washington Most Outstanding Senior Award at UCLA's team banquet following the 2019 season. Attended Liberty High School in Bakersfield, Calif., where he was a

teammate of Packers QB Jordan Love. Was named to the PrepStar Dream Team and was selected to the Tacoma News-Tribune's Western 100 as a senior

2020 SEASON: Has appeared in nine games with seven starts and currently ranks No. 1 among NFL undrafted rookies with 48 total tackles (25 solo) and is tied for No. 1 with three tackles for a loss (league stats)...Also ranks No. 3 on the team in total tackles and tied for No. 3 in tackles for a loss...Was placed on the reserve/COVID-19 list on Nov. 6...Activated from

reserve/COVID-19 list on Dec. 2...At Minnesota (Sept. 13): Started and appeared on 15 snaps on defense and eight snaps on special teams, becoming the first undrafted rookie LB to start a Week 1 contest for the Packers since the 1970 NFL/AFL merger. Finished the game with six tackles (four solo) and two tackles for Finished the game with six tackles (our solo) and two tackles for a loss while also notching one special teams tackle. Midway through the third quarter, corralled RB Dalvin Cook for a 2-yard loss on a screen pass...Vs. Detroit (Sept. 20): Played on 15 snaps on defense, finishing with three tackles (one solo). Also played 11 snaps on special teams...At New Orleans (Sept. 27): Started and finished with eight tackles (three solo) on 17 defensive snaps and one special teams tackle on 16 special teams snaps...Vs. Atlanta (Oct. 5): Started and appeared on 38 defensive snaps, making six tackles (four solo). Also appeared on four snaps on special teams...At Tampa Bay (Oct. 18): Started and led the team with a career-high 10 tackles (seven solo) on 57 defensive snaps while also playing 14 snaps on special teams...At Houston (Oct. 25): Started and made a team-leading teams. At Houston (Oct. 25): Started and made a team-leading eight tackles (four solo), a sack, a tackle for a loss and a quarterback hit before exiting the game with a shoulder injury sustained on the first play of the second half. Late in the second quarter, tracked down a scrambling OB Deshaun Watson for a 5-yard sack, the first of his NFL career, to force a third-and-long...Vs. Minnesota (Nov. 1): Started and played 49 defensive snaps, compiling four tackles (one solo). Also played four snaps on special teams...At San Francisco (Nov. 5): Started and posted three tackles (one solo) on 23 defensive snaps before exiting with a calf injury late in the first half. Also played two snaps on special teams...Vs. Philadelphia (Dec. 6): Saw time on 11 plays on special teams. special teams.

REGULAR SEASON COMPARISON: DEFENSIVE - DETROIT LIONS

			TACKLES								T I	MISC	
DATE OPP	W/L GP/GS	TOT	SOLO	ASST	SACK	YDS.	INT	TFL	PD	QBH	TD	FF	FR
9/20/20 GB vs. DET	W P	3	1	2	0.0	0	0	0	0	0	0	0	0
TOTALS	1/0 1/0	3	1	2	0.0	0	0	0	0	0	0	0	0

KRY	S BARNE	ES' NFL REG	JUL/	AR S	SE/	ASO	N DI	EFE	NSI	VE S	ТА	TIST	ΓIC	s											
						TA	CKLE	S			IN	TERC	EPT	TION	S	0.	FU	MB			ST			MI	SC
DATE	TEAM	GP	GS T	KS	Α	TFL	YDS	SK	YDS	QBH	NO	YDS	LG	TD	PD	FF	FR	YDS	ΤK	S	Α	FF	FR	S	Α
2020	Packers	9	7 4	8 25	23	3	8	1.0	5.0	1	0	0	0	0	0	0	0	0	2	2	0	0	0	0	0
NFL T	OTALS	9	7 4	B 25	23	3	8	1.0	5.0	1	0	0	0	0	0	0	0	0	2	2	0	0	0	0	0

SINGLE-GAME HIGHS: DEFENSIVE

Total Tackles 10 at Tampa Bay Buccaneers, Oct 18, 2020

8 at Houston Texans, Oct 25, 2020

.1 more at 8.

Sacks 1.0 at Houston Texans, Oct 25, 2020 Tackles For Loss

2 at Minnesota Vikings, Sep 13, 2020

1 at Houston Texans, Oct 25, 2020

Special Teams Tackles 1 at New Orleans Saints, Sep 27, 2020

1 at Minnesota Vikings, Sep 13, 2020

					TA	CKL	ES		- 1	NTI	ERCE	EPT	ION	S	0.	FUMB	Ι	5	T		MIS	C		
DATE	OPPONENT	P/S	TK	S	A SK	YDS	TFL	YDS QB	HN	0 Y	DS	LG	TD	PD	FF	FR YDS	T	KSA	\ FF	FR	S	Α	W/L	SCORE
09/13	at Vikings	S	6	4	2 0.0	0.0	2	3	0	0	0	0	0	0	0	0 ()	11(0 (0	0	0	W	43-34
09/20	Lions	Р	3	1	2 0.0	0.0	0	0	0	0	0	0	0	0	0	0 (0 0 0	0 (0	0	0	W	42-21
09/27	at Saints	S	8	3	5 0.0	0.0	0	0	0	0	0	0	0	0	0	0 (11(0 (0	0	0	W	37-30
10/05	Falcons	S	6	4	2 0.0	0.0	0	0	0	0	0	0	0	0	0	0 (000	0 (0	0	0	W	30-16
10/18	at Buccaneers	S	10	7	3 0.0	0.0	0	0	0	0	0	0	0	0	0	0 (000	0 (0	0	0	L	10-38
10/25	at Texans	S	8	4	4 1.0	5.0	1	5	1	0	0	0	0	0	0	0 (000	0 (0	0	0	W	35-20
11/01	Vikings	S	4	1	3 0.0	0.0	0	0	0	0	0	0	0	0	0	0 (0 0 0	0 (0	0	0	L	22-28
11/05	at 49ers	S	3	1	2 0.0	0.0	0	0	0	0	0	0	0	0	0	0 (000	0 (0	0	0	W	34-17
11/15	Jaguars								RE	SEF	RVE/	CO/	/ID-	19									W	24-20
11/22	at Colts								RE	SEF	RVE/	CO\	/ID-	19									L	31-34+
11/29	Bears								RE	SEF	RVE/	CO/	/ID-	19									W	41-25
12/06	Eagles	Р	0	0	0.0	0.0	0	0	0	0	0	0	0	0	0	0 (000	0 (0	0	0	W	30-16
2020 T	OTALS	9-7	48	25	23 1.0	5.0	3	8	1	0	0	0	0	0	0	0 ()	221	0 (0	0	0	9-3	

^{+ -} Overtime

Ht: 6-4 | Wt: 232 | Born: October 3, 1994 | NFL Games Played/Started: 10/0 | Acquired: FA-18

AT A GLANCE ...

- » Saw action in three games in 2019, completing 3 of 4 passing attempts (75.0 pct.) for 15 yards and an 80.2 passer rating. Was active but did not play in the other 13 contests.
- » Spent his rookie season in 2018 on the Packers' active roster. Was listed as a gameday inactive for every game with the exception of Week 2 vs. Minnesota (Sept. 16) when he was active but did not play.
- » Signed by Green Bay as an undrafted free agent on May 4, 2018. Started 19 of 36 games played over four seasons at Eastern Kentucky (2017) and Connecticut (2013-15), finishing his career with 3,371 yards and 12 TDs on 334-of-602 passing (55.4 pct.) with 26 interceptions.

2020 SEASON: Has played in seven games, taking over at QB for the final series in Weeks 1, 2, 4, 6, 7, 9 and 12, but has not had any passing attempts. **.At Minnesota (Sept. 13):** Took over at QB for the final two snaps of the game (kneel-downs) as the Packers ran out the clock... **Vs. Detroit (Sept. 20):** Came in at QB for the final series with the Packers leading, 42-21. Handed the ball off to

RB AJ Dillon three times and then had two kneel-downs to run out the clock...At New Orleans (Sept. 27): Served as the No. 2 OB, but did not see any action...Vs. Atlanta (Oct. 5): Came in for a kneel-down on the final snap of the game...At Tampa Bay (Oct. 18): Took over for Green Bay's final series with the Packers trailing, 38-10, and handed the ball off twice...At Houston (Oct. 25): Came in for kneel-downs on the final two snaps of the game...Vs. Minnesota (Nov. 1): Served as the No. 2 OB, but did not see any action...At San Francisco (Nov. 5): Played the final four offensive snaps, handing the ball off three times and taking a knee on the final play...Vs. Jacksonville (Nov. 15): Served as the No. 2 OB, but did not see any action...Vs. Chicago (Nov. 29): Came in for the final two snaps of the game (kneel-downs)...Vs. Philadelphia (Dec. 6): Served as the No. 2 QB, but did not see any action...Vs. Chicago (Nov. 29): Came in for the final two snaps of the game (kneel-downs)...Vs. Philadelphia (Dec. 6): Served as the No. 2 QB, but did not see any action...

TIM	TIM BOYLE'S NFL REGULAR SEASON PASSING STATISTICS													
DATE	TEAM	GP	GS	ATT.	CMP.	PCT.	YDS	AVG.	TD	INT.	LG	SK	LST	RATE
2019	Packers	3	0	4	3	75.0	15	3.8	0	0	7	0	0	80.2
2020	Packers	7	0	0	0	0.0	0	0.0	0	0	0	1	11	0.0
TOTAL	.S	10	0	4	3	75.0	15	3.8	0	0	7	1	11	80.2

TIM	BOYLE'S	NFL RE	GULAR	SEASON RUSHING STATISTICS		
DATE	TEAM	NO.	YDS.	AVG.	LG	TD
2019	Packers	5	-7	-1.4	0	0
2020	Packers	10	-6	-0.6	0	0
TOTAL	.S	15	-13	-0.9	0	0

TIM	BOYLE'S	NFL REGU	JLA	R SE	ASON	PAS	SIN	G/RU	SHI	NG S	TA	TIS	TICS	\$					
								PASS	ING							RUS	SHING		
DATE	TEAM	GP	GS	ATT.	CMP.	PCT.	YDS	AVG.	TD	INT.	LG	SK	LST	RATE	NO.	YDS.	AVG.	LG	TD
2019	Packers	3	0	4	3	75.0	15	3.8	0	0	7	0	0	80.2	5	-7	-1.4	0	0
2020	Packers	7	0	0	0	0.0	0	0.0	0	0	0	1	11	0.0	10	-6	-0.6	0	0
TOTAL	.S	10	0	4	3	75.0	15	3.8	0	0	7	-1	11	80.2	15	-13	-0.9	0	0

SINGLE-GAME HIGHS: QUARTERBACK

 Pass Attempts
 4 at San Francisco 49ers, Nov 24, 2019

 Pass Completions
 3 at San Francisco 49ers, Nov 24, 2019

 Yards Passing
 15 at San Francisco 49ers, Nov 24, 2019

Long Passes 7 at San Francisco 49ers, Nov 24, 2019 5 at San Francisco 49ers, Nov 24, 2019

Rush Attempts 3 vs. Oakland Raiders, Oct 20, 2019 2 vs. Chicago Bears, Nov 29, 2020

...4 more at 2.

2020 GREEN BAY PACKERS

							PA	SSIN	G					F	RUSHI	NG			
DATE	OPPONENT	P/S	ATT	CMP	YDS	PCT	Y/A	Y/C	TD	INT	LG	SK/YD	RATE	ATT	YDS	LG	TD	W/L	SCORE
09/13	at Vikings	Р	0	0	0	0.0	0.0	0.0	0	0	0	0/0	0.0	2	-2	-1	0	W	43-34
09/20	Lions	Р	0	0	0	0.0	0.0	0.0	0	0	0	0/0	0.0	2	-1	0	0	W	42-21
09/27	at Saints						DI	D NO	T PL	AY (N	ION-	INJURY)						W	37-30
10/05	Falcons	Р	0	0	0	0.0	0.0	0.0	0	0	0	0/0	0.0	1	-1	-1	0	W	30-16
10/18	at Buccaneers	Р	0	0	0	0.0	0.0	0.0	0	0	0	1/11	0.0	0	0	0	0	L	10-38
10/25	at Texans	Р	0	0	0	0.0	0.0	0.0	0	0	0	0/0	0.0	2	-1	0	0	W	35-20
11/01	Vikings						DI	D NO	T PL	AY (N	ION-	INJURY)						L	22-28
11/05	at 49ers	Р	0	0	0	0.0	0.0	0.0	0	0	0	0/0	0.0	1	-1	-1	0	W	34-17
11/15	Jaguars						DI	D NO	T PL	AY (N	ION-	INJURY)						W	24-20
11/22	at Colts						DI	D NO	T PL	AY (N	ION-	INJURY)						L	31-34+
11/29	Bears	Р	0	0	0	0.0	0.0	0.0	0	0	0	0/0	0.0	2	0	0	0	W	41-25
12/06	Eagles						DI	D NO	T PL	AY (N	ION-	INJURY)						W	30-16
2020 T	OTALS	7-0	0	0	0	0.0	0.0	0.0	0	0	0	1/11	0.0	10	-6	0	0	9-3	

^{+ -} Overtime

Ht: 6-3 | Wt: 241 | Born: May 21, 1994 | NFL Games Played/Started: 44/0 | Acquired: D7b-18

AT A GLANCE ...

had one tackle on special teams.

- » Has handled snapping duties in all 44 regular-season games in his first three seasons (2018-20) while also appearing in two 2019
- » Snapped for K Mason Crosby as he tied the single-season franchise record in 2019 for field-road parcentage (22 of 24, 91 67)
- record in 2019 for field-goal percentage (22 of 24, 91.67).

 » As a rookie in 2018, handled snapping duties in all 16 games and
- » Played in 41 career games for Mississippi State, serving as the primary long snapper since Week 2 of the 2015 season. The Bulldogs went to a bowl game all six seasons he was at MSU.
- Participated in the 2018 East-West Shrine Game
 Entered college as a tight and, but suffered two least to the college as a tight and but suffered two least to the college and the college as a tight at the college as a tight and the college as a tight and
- » Entered college as a tight end, but suffered two knee injuries in his first two years and moved to long snapper.

2020 SEASON: Has handled snapping duties in all 12 games...At Minnesota (Sept. 13): Handled snapping duties for K Mason Crosby's two field goals (31, 43) and five extra points along with P JK Scott's lone punt (40 yards, gross and net)...Vs. Detroit (Sept. 20): Snapped for Scott as he placed all three of his punts inside the 20 (42.7-yard gross and net average). Also snapped for Crosby's two field goals/four extra points...At New Orleans (Sept. 27): Snapped as Crosby kicked three field goals and four

extra points and Scott punted once...Vs. Atlanta (Oct. 5): Snapped for Crosby's 48-yard field goal and three extra points and for Scott's two punts (40.5-yard gross average, 30.5-yard net average)...At Tampa Bay (Oct. 18): Handled all snapping duties as Crosby kicked a 39-yard field goal and an extra point and Scott punted seven times (46.4-yard gross average, 42.1-yard net average) with two punts inside the 20...At Houston (Oct. 25): Snapped for Crosby's five extra points and Scott's five punts attempts (41.4-yard gross average, 37.6-yard net average) including a season-long punt of 62 yards... Vs. Minnesota (Nov. 1): Handled snapping duties as Crosby kicked two extra points and Scott downed his lone punt of the day, a 38-yarder, on Minnesota's 6-yard line...At San Francisco (Nov. 5): Snapped for Scott's three punts (52.3-yard gross average, 40.3-yard net average) and Crosby's four extra points and two field goals, including a season-long 53-yard kick...Vs. Jacksonville (Nov. 15): Snapped for Scott's five punts and Crosby's 39-yard field goal and three extra points...At Indianapolis (Nov. 22): Handled all snapping duties as Crosby kicked a 26-yard field goal and four extra points and Scott punted three times (39.0-yard gross average, 36.0-yard net average)...Vs. Chicago (Nov. 29): Snapped as Scott punted twice (46.0-yard average, gross and net) and Crosby's five extra points...Vs. Philadelphia (Dec. 6): Snapped for Crosby's 40-yard field goal and four extra points as well as Scott's four punts.

HUN'	TER BRAD	DLEY'S NFL	REGULAR SEASON STATISTICS
DATE	TEAM	GP	
2018	Packers	16	
2019	Packers	16	
2020	Packers	12	
NFL TO	OTALS	44	

HUN	TER BRAI	DLEY'S NFL	OSTSEASON STATISTICS
DATE	TEAM	GP	
2019	Packers	2	
NFL T	OTALS	2	

Ht: 6-0 | Wt: 236 | Born: March 9, 1994 | NFL Games Played/Started: 31/21 | Acquired: FA-20

AT A GLANCE ...

- » Prior to joining the Packers, played in 27 regular-season games (21 starts) with the New York Jets (2019) and Cleveland Browns
- Started the final 10 games of the 2019 season for the Jets after spending the first seven weeks on the team's practice squad. Finished second on the team with a career-high 90 tackles while registering a half-sack, his first career interception, a career-high six passes defensed a forced fumble and his first career fumble recovery
- Played in 14 games with nine starts in his first season on Cleveland's active roster in 2017, posting 70 tackles and a careerhigh four sacks
- » As a rookie in 2016, spent time on the practice squad of five different teams – Miami, San Diego, Baltimore, Jacksonville and Cleveland – after originally signing with the Dolphins as an undrafted free agent on May 6.
- Was a four-year starter (2012-15) at the University of Louisville. playing in 49 career games with 43 starts, including 42 consecutive starts to finish his career. Finished with 261 tackles (145 solo), four sacks, three fumble recoveries, seven interceptions and 13 pass
- » His father, James Sr., spent two seasons (1997-98) playing linebacker for the San Diego Chargers before spending time in the XFL and Canadian Football League. His mother, Lakeisha, was an all-state basketball player, while his uncle, Willie Middlebrooks, played six seasons (2001-05) as a cornerback for the Denver Broncos and San Francisco 49ers.

2020 SEASON: Has appeared in four games, making three special teams tackles...Signed with Green Bay on Oct. 24 after previously teams tackies...Signed with Green Bay on Uct. 24 after previously spending one week on Atlanta's practice squad...Spent training camp with the New York Jets before being waived on Sept. 9...Placed on injured reserve on Nov. 15...Vs. Minnesota (Nov. 1)! Made his Packers debut, appearing on 11 special teams snaps and making one tackle...At San Francisco (Nov. 5): Saw action on 13 special teams plays...Vs. Jacksonville (Nov. 15): Tied his career high with a team-leading two special teams tackles in 16 snaps of work...At Indianapolis (Nov. 22): Appeared on 11 special teams plays. special teams plays.

REGULAR SEASON COMPARISON: DEFENSIVE - DETROIT LIONS

			1	TACKLES								N	MISC	
DATE OPP	W/L	GP/GS	TOT	SOLO	ASST	SACK	YDS.	INT	TFL	PD	QBH	TD	FF	FR
11/12/17 CLV @ DET	L	Р	2	0	2	0.0	0	0	0	0	0	0	0	0
TOTALS	0/1	1/0	2	0	2	0.0	0	0	0	0	0	0	0	0

JAMI	ES BURG	GESS' NFL	. REC	GUL	AR	SE	AS	ON I	DEF	ENS	IVE	ST	ATI	STI	CS											
							TAC	KLES	3			IN	TERC	EPT	ION	S	0.	FU	MB			ST			MI	SC
DATE	TEAM	GP	GS	TK	S	Α	TFL	YDS	SK	YDS	QBH	NO	YDS	LG	TD	PD	FF	FR	YDS	ΤK	S	Α	FF	FR	S	Α
2017	Browns	14	9	70	44	26	12	42	4.0	23.0	7	0	0	0	0	3	1	0	0	5	5	0	0	0	0	0
2018	Browns	3	2	7	5	2	1	2	0.0	0.0	0	0	0	0	0	0	0	0	0	1	1	0	0	0	0	0
2019	Jets	10	10	90	68	22	8	12	0.5	5.0	1	1	2	2	0	6	1	1	-4	0	0	0	0	0	0	0
2020	Packers	4	0	0	0	0	0	0	0.0	0.0	0	0	0	0	0	0	0	0	0	3	3	0	0	0	0	0
NFL TO	OTALS	31	21	167	117	50	21	56	4.5	28.0	8	1	2	2	0	9	2	1	-4	9	9	0	0	0	0	0

SINGLE-GAME HIGHS: DEFENSIVE

Total Tackles 15 vs. Jacksonville Jaguars, Nov 19, 2017

12 vs. Miami Dolphins, Dec 08, 2019

Sacks 1.0 at Chicago Bears, Dec 24, 2017

1.0 vs. Jacksonville Jaguars, Nov 19, 2017 .2 more at 1.0. Safeties

2 vs. Miami Dolphins, Dec 08, 2019

1 at Buffalo Bills, Dec 29, 2019

...6 more at 1.

Forced Fumbles 1 vs. Miami Dolphins, Dec 08, 2019 1 at Indianapolis Colts, Sep 24, 2017

Fumble Recoveries 1 vs. Oakland Raiders, Nov 24, 2019 **Tackles For Loss** 3 at Chicago Bears, Dec 24, 2017

3 vs. Jacksonville Jaguars, Nov 19, 2017

Interceptions 1 at Buffalo Bills, Dec 29, 2019

2 at Buffalo Bills, Dec 29, 2019 Interception Return Yards

1 at Miami Dolphins, Nov 03, 2019 Special Teams Tackles 2 vs. Jacksonville Jaguars, Nov 15, 2020

2 vs. Cincinnati Bengals, Oct 01, 2017

2020 GREEN BAY PACKERS

Passes Defensed

				TAC	KLES			INTE	RCE	PTI	ONS	C). FUM	В	S 1			MIS	C		
DATE	OPPONENT	P/S	TK S A SI	YD	S TFL	YDS	QBH	NO Y	DS I	LG 1	D PE	FI	F FR Y	DS	TK S A	FF	FR	S	Α	W/L	SCORE
09/13	Seahawks							NO	ΓON	R0	STER									L	25-38
09/20	at Cowboys							NO	ΓON	R0	STER									L	39-40
09/27	Bears							NO	ΓON	R0	STER									L	26-30
10/05	at Packers							NOT	ΓON	R0	STER									L	16-30
10/11	Panthers							NO	ΓON	R0	STER									L	16-23
10/18	at Vikings							PRA	CTIC	E S	QUAI)								W	40-23
10/25	at Texans							ROST	ER E	XEN	/РТІ	N								W	35-20
11/01	Vikings	Р	0.0 0 0.0	0.	0 0	0	0	0	0	0	0 () (0 0	0	110	0	0	0	0	L	22-28
11/05	at 49ers	Р	0.0 0 0.0	0.	0 0	0	0	0	0	0	0 () (0 0	0	000	0	0	0	0	W	34-17
11/15	Jaguars	Р	0.0 0 0.0	0.	0 0	0	0	0	0	0	0 () (0 0	0	220	0	0	0	0	W	24-20
11/22	at Colts	Р	0.0 0 0.0	0.	0 0	0	0	0	0	0	0 () (0 0	0	000	0	0	0	0	L	31-34+
11/29	Bears							INJU	RED	RE	SERV	Ė								W	41-25
12/06	Eagles							INJU	RED	RE	SERV	Ε								W	30-16
2020 T	OTALS	4-0	0 0 0 0.0	0.	0 0	0	0	0	0	0	0 (ı	0 0	0	3 3 0	0	0	0	0	6-7	

^{+ -} Overtime

Ht: 6-3 | Wt: 233 | Born: March 21, 1995 | NFL Games Played/Started: 38/4 | Acquired: D3-18

AT A GLANCE ...

- » Has played in 38 games with four stats in his first three seasons (2018-20) while also appearing in two 2019 playoff games. Has posted 15 tackles on special teams since entering the league, the most on the Packers over that span.
- Was tied for the team lead for special teams tackles in both the 2019 regular season (nine) and postseason (three) and ranked No. 2 on the team with 10 tackles on special teams as a rookle in 2018.
- 2 on the team with 10 tackles on special teams as a rookle in 2018.

 Played in 45 games with 40 starts in four seasons with the Commodores and registered 237 tackles (136 solo), 15½ tackles for a loss, 4½ sacks, five interceptions, 27 passes defensed, two forced fumbles and three fumble recoveries. Played various positions throughout his collegiate career: inside linebacker in 2017, linebacker/safety hybrid in 2016, free safety in 2015 and safety in 2014.
- » Was named to the Butkus Award watch list in 2017 and went on to post career highs in tackles (82), solo tackles (45) and tackles for a loss (seven) in his first season at inside linebacker.
- Was a candidate for the Senior CLASS Award in 2017, a finalist for the Wooden Citizenship Cup in 2017 and a member of the Allstate-AFCA Good Works Team in 2016, which honored 12 Division 1-A football players from across the country for their commitment to community service. Also served as president of the Vanderbilt Student-Athlete Advisory Committee in 2016-17.
- Attended South County High School (Lorton, Va.), where he earned first-team all-state honors and was named the district Defensive Player of the Year as a senior after posting 123 tackles, 17 tackles for a loss, 3½ sacks, six forced fumbles and three interceptions.

2020 SEASON: Has appeared in all 12 games, totaling 11 tackles (eight solo), a tackle for a loss, a forced fumble, a team-leading eight special teams tackles and a forced fumble on special teams...At Minnesota (Sept. 13): Appeared on three defensive teams...At Milniesota (Sept. 13): Appeared on three definitions raps and 18 plays on special teams...Vs. Detroit (Sept. 20): Appeared on 23 plays on special teams...At New Orleans (Sept. 27): Played 13 snaps on defense and 24 snaps on special teams recording two solo tackles, two special teams tackles and the first forced fumble of his career. On a kickoff midway through the first quarter, punched the ball out from Saints KR Deonte Harris at the NO 23. a fumble that was recovered by New Orleans... Vs. Atlanta (Oct. 5): Played two snaps on defense and 18 snaps on special teams...At Tampa Bay (Oct. 18): Recorded one solo tackle on 14 defensive snaps and one special teams tackle on 25 special teams snaps...At Houston (Oct. 25): Made two tackles (one solo) and forced a fumble while playing five defensive snaps. Also played 25 snaps on special teams. Late in the third guarter, jarred the ball loose while bringing down RB Duke Johnson, a fumble that Houston recovered...Vs. Minnesota (Nov. 1): Appeared on nine plays on defense and 17 plays on special teams... At San Francisco (Nov. 5): Tied for the team lead and set a career high by posting five tackles (three solo) and a tackle for a loss on 34 defensive snaps. Also recorded a special teams a tackle on a defensive snaps. Also recorded a special teams tackle on 18 special teams snaps. Early in the third quarter, scraped off the left edge to drop RB JaMycal Hasty for a 1-yard loss...Vs. Jacksonville (Nov. 15): Saw action on five plays on defense and 25 plays on special teams... At Indianapolis (Nov. 22): Led the team with two special teams tackles on 26 snaps of work... Vs. Chicago (Nov. 29): Made a solo tackle in five snaps of action on defense. Also recorded a tackle while playing 19 snaps on special teams... Vs. Philadelphia (Dec. 6): Played 21 special teams snaps and notched one tackle.

REGULAR SEASON COMPARISON: DEFENSIVE - DETROIT LIONS

				TACKLES								N	IISC	
DATE OPP	W/L	GP/GS	TOT	SOLO	ASST	SACK	YDS.	INT	TFL	PD	QBH	TD	FF	FR
10/7/18 GB@DET	L	S	4	4	0	0.0	0	0	0	0	0	0	0	0
12/30/18 GB vs. DET	r L	S	1	0	1	0.0	0	0	0	0	0	0	0	0
10/14/19 GB vs. DET	W	Р	2	1	1	0.0	0	0	0	0	0	0	0	0
TOTALS	1/2	3/2	7	5	2	0.0	0	0	0	0	0	0	0	0

ORE	N BURKS	' NFL REG	ULA	R :	SE/	ıs	ON	DE	FEN	ISIV	E ST	ΓΑΊ	IST	ICS	5											
							TAC	CKLE	S			IN	TERC	EPT	ION	S	0.	. FU	MB			ST			MI	SC
DATE	TEAM	GP	GS T	K	S	A 1	TFL	YDS	SK	YDS	QBH	NO	YDS	LG	TD	PD	FF	FR	YDS	ΤK	S	Α	FF	FR	S	Α
2018	Packers	14	4 1	6 1	3	3	0	0	0.0	0.0	0	0	0	0	0	0	0	0	0	8	6	2	0	0	0	0
2019	Packers	12	0	8	4	4	0	0	0.0	0.0	0	0	0	0	0	0	0	0	0	5	4	1	0	0	0	0
2020	Packers	12	0 1	1	8	3	1	1	0.0	0.0	0	0	0	0	0	0	1	0	0	8	6	2	1	0	0	0
NFL T	OTALS	38	4 3	5 2	25 1	0	1	- 1	0.0	0.0	0	0	0	0	0	0	1	0	0	21	16	5	1	0	0	0

ORE	N BURKS	S' NFL POST	ΓSE	A	sc	N	DE	FEN	SIV	E S	ΓΑΤΙ	STI	ICS													
	TACKLES INTERCEPTIONS O. FUMB ST MISC DATE TEAM GP GS TK S A TFL YDS SK YDS OBH NO YDS LG TD PD FF FR YDS TK S A FF FR S A															SC										
DATE	TEAM	GP	GS	TK	S	Α	TFL	YDS	SK	YDS	QBH	NO	YDS	LG	TD	PD	FF	FR	YDS	TK	S	Α	FF	FR	S	Α
2019	Packers	2	0	3	0	3	0	0	0.0	0.0	0	0	0	0	0	0	0	0	0	3	2	1	0	0	0	0
NFL T	DTALS	2	0	3	0	3	0	0	0.0	0.0	0	0	0	0	0	0	0	0	0	3	2	1	0	0	0	0

SINGLE-GAME HIGHS: DEFENSIVE

 Total Tackles
 5 at San Francisco 49ers, Nov 05, 2020
 Special Teams Tackles
 2 at Indianapolis Colts, Nov 22, 2020

 4 at Detroit Lions, Oct 07, 2018
 2 at New Orleans Saints, Sep 27, 2020

 Forced Fumbles
 1 at Houston Texans, Oct 25, 2020
 3 an ore at 2.

Tackles for Loss 1 at San Francisco 49ers, Nov 05, 2020 Special Teams Forced Fumbles 1 at New Orleans Saints, Sep 27, 2020

			Т	ACKL	ES			IN	TERCI	PT	ON	S	0.	FUN	1B	:	ST		MIS	C		
DATE	OPPONENT	P/S	TK S A SK	YDS	TFL '	YDS	QBH	NO	YDS	LG	TD	PD	FF	FR Y	'DS	TK S	A FF	FR	S	Α	W/L	SCORE
09/13	at Vikings	Р	0.0 0.0	0.0	0	0	0	0	0	0	0	0	0	0	0	0 0	0 0	0	0	0	W	43-34
09/20	Lions	Р	0.0 0.0	0.0	0	0	0	0	0	0	0	0	0	0	0	0 0	0 0	0	0	0	W	42-21
09/27	at Saints	Р	2 2 0 0.0	0.0	0	0	0	0	0	0	0	0	0	0	0	2 2	0 1	0	0	0	W	37-30
10/05	Falcons	Р	0 0 0 0.0	0.0	0	0	0	0	0	0	0	0	0	0	0	0 0	0 0	0	0	0	W	30-16
10/18	at Buccaneers	Р	1 1 0 0.0	0.0	0	0	0	0	0	0	0	0	0	0	0	11	0 0	0	0	0	L	10-38
10/25	at Texans	Р	2 1 1 0.0	0.0	0	0	0	0	0	0	0	0	1	0	0	0 0	0 0	0	0	0	W	35-20
11/01	Vikings	Р	0.0 0.0	0.0	0	0	0	0	0	0	0	0	0	0	0	0 0	0 0	0	0	0	L	22-28
11/05	at 49ers	Р	5 3 2 0.0	0.0	1	1	0	0	0	0	0	0	0	0	0	11	0 0	0	0	0	W	34-17
11/15	Jaguars	Р	0 0 0 0.0	0.0	0	0	0	0	0	0	0	0	0	0	0	0 0	0 0	0	0	0	W	24-20
11/22	at Colts	Р	0.0 0.0	0.0	0	0	0	0	0	0	0	0	0	0	0	2 1	1 0	0	0	0	L	31-34+
11/29	Bears	Р	1 1 0 0.0	0.0	0	0	0	0	0	0	0	0	0	0	0	1 0	1 0	0	0	0	W	41-25
12/06	Eagles	Р	0.0 0.0	0.0	0	0	0	0	0	0	0	0	0	0	0	11	0 0	0	0	0	W	30-16
2020 T	OTALS	12-0	11 8 3 0.0	0.0	1	- 1	0	0	0	0	0	0	1	0	0	8 6	2 1	0	0	0	9-3	

^{+ -} Overtime

Ht: 6-3 | Wt: 314 | Born: October 4, 1995 | NFL Games Played/Started: 69/55 | Acquired: D1-16

AT A GLANCE ...

- Earned his first trip to the Pro Bowl (injury replacement for Rams DT Aaron Donald) after a 2019 season where he started all 16 games, ranked No. 2 on the team with a career-high 89 tackles (52 solo) and tied his career high with six sacks.
- » Named a Pro Bowl alternate in 2018 after recording a career-high six sacks (No. 2 on the team) and finishing No. 3 on the team with 73 tackles (36 solo) despite mission three names
- 73 tackles (36 solo) despite missing three games.

 In 2017, started all 15 games he appeared in, leading the Green Bay defensive line in tackles (78) and ranking No. 2 in both sacks (4½) and solo tackles (39).
- » Played in all 16 games with two starts as a rookie (2016) and became the youngest player to appear in a season opener for the Packers since Arnie Herber (20 years old) in 1930.
- » Played in all 39 games in his three seasons at UCLA with 29 starts, opening the final 29 games of his career for the Bruins. Finished with 164 tackles (96 solo), seven sacks and 20½ tackles for a loss.
- Earned third-team All-America honors from The Associated Press and first-team All-Pacific-12 recognition from the coaches and media as a junior in 2015.
- Was named the CIF Eastern Division Defensive Player of the Year as a senior in 2012 at Wilmer Amina Carter High School in Rialto, Calif., where he posted 71 tackles, 11 sacks, five forced fumbles and a fumble recovery.

2020 SEASON: Has started all nine games he has played in recording 26 tackles (18 solo), a sack, a tackle for a loss and three QB hits...Suffered a groin injury in the season opener and missed Weeks 2-4...At Minnesota (Sept. 13): Recorded two tackles (one solo) in 15 defensive snaps before suffering a groin injury that ended his day late in the second quarter...Vs. Detroit (Sept. 20): Inactive (groin)...At New Orleans (Sept. 27): Inactive (groin)...Vs. Atlanta (Oct. 5): Inactive (groin)...At Tampa Bay (Oct. 18): Returned from injury to start, and registered four tackles (two solo) while playing 41 defensive snaps and three plays on special teams...At Houston (Oct. 25): Led the defensive line with 43 defensive snaps, recording one solo tackle...Vs. Minnesota (Nov. 1): Saw action on 46 of 52 defensive plays and finished tied for No. 3 on the team with four tackles (all solo)...At San Francisco (Nov. 5): Started and played on 31 defensive plays (No. 2 among Packer DL) and one special teams play...Vs. Jacksonville (Nov. 15): Led the defensive line with 57 snaps played, registering five tackles (three solo)...At Indianapolis (Nov. 22): Posted a season-best six tackles (five solo), two QB hits, a tackle for a loss and sacked QB Philip Rivers for a loss of sards to force a third-and-19 that the Colts did not convert in the third quarter...Vs. Chicago (Nov. 29): Finished with a assisted tackle and QB hit on 44 defensive snaps...Vs. Philadelphia (Dec. 6): Registered three tackles (two solo) and led the defensive line with 44 snaps played on defense. Took down RB Miles Sanders after a 2-yard gain on second down to force a third-and-10 the Eagles did not convert, forcing a 52-yard field goal.

REGULAR SEASON COMPARISON: DEFENSIVE - DETROIT LIONS

			- 1	ACKLES								N	/IISC	
DATE OPP	W/L	GP/GS	TOT	SOLO	ASST	SACK	YDS.	INT	TFL	PD	QBH	TD	FF	FR
9/25/16 GB vs. DET	W	S	5	3	2	0.0	0	0	0	0	0	0	0	0
1/1/17 GB @ DET	W	Р	1	1	0	0.0	0	0	0	1	0	0	0	0
11/6/17 GB vs. DET	L	S	5	2	3	0.0	0	0	0	0	0	0	0	0
12/31/17 GB @ DET	L	S	3	2	1	0.0	0	0	0	0	0	0	0	0
10/7/18 GB @ DET	L	S	5	3	2	0.0	0	0	2	0	1	0	0	0
10/14/19 GB vs. DET	W	S	2	2	0	0.0	0	0	0	0	0	0	0	0
12/29/19 GB @ DET	W	S	6	5	1	0.0	0	0	1	0	0	0	0	0
TOTALS	4/3	7/6	27	18	9	0.0	0	0	3	1	1	0	0	0

KEN	NY CLAR	K'S NFL RE	GUL	AR S	SEA	SO	N DI	EFEN	ISIVE	E ST	ΑT	IST	ICS	;											
						TA	CKLE	S			IN	TERC	EPT	ION	IS	0.	FU	MB		5	ST			MI	SC
DATE	TEAM	GP G	S TH	S	A	TFL	YDS	SK	YDS	QBH	NO	YDS	LG	TD	PD	FF	FR	YDS	TK	S	ΑĮ	FF	FR	S	Α
2016	Packers	16	2 33	14	19	1	1	0.0	0.0	2	0	0	0	0	2	0	2	2	0	0	0	0	0	0	0
2017	Packers	15 1	5 78	39	39	6	24	4.5	26.5	6	0	0	0	0	1	2	0	0	0	0	0	0	0	0	0
2018	Packers	13 1	3 73	46	27	11	48	6.0	43.0	9	0	0	0	0	3	1	2	0	0	0	0	0	0	0	0
2019	Packers	16 1	6 89	52	37	11	34	6.0	36.5	28	0	0	0	0	0	1	0	0	0	0	0	0	0	0	0
2020	Packers	9	9 26	18	8	1	8	1.0	8.0	3	0	0	0	0	0	0	0	0	0	0	0	0	0	0	0
NFL TO	OTALS	69 5	5 299	169	130	30	115	17.5	114.0	48	0	0	0	0	6	4	4	2	0	0	0	0	0	0	0

KENI	NY CLAR	('S NFL P	ost	ΓSΕ	EAS	sc	N E	EFE	NS	IVE	STA	TIS	TIC	s												
							T/	ACKLI	S			IN	ITERC	EPT	ION	S	0.	FU	MB			ST			MI	SC
DATE	TEAM	GP	GS	TK	S	Α	TFL	YDS	SK	YDS	QBH	NO	YDS	LG	TD	PD	FF	FR	YDS	ΤK	S	Α	FF	FR	S	Α
2016	Packers	3	0	9	5	4	1	2	0.0	0.0	0	0	0	0	0	0	0	0	0	0	0	0	0	0	0	0
2019	Packers	2	2	7	5	2	1	2	1.0	2.0	3	0	0	0	0	0	0	0	0	0	0	0	0	0	0	0
NFL TO	DTALS	5	2	16	10	6	2	4	1.0	2.0	3	0	0	0	0	0	0	0	0	0	0	0	0	0	0	0

SINGLE-GAME HIGHS: DEFENSIVE

Total Tackles 10 at Washington, Sep 23, 2018

10 at Washington, sep 23, 2018 10 at Minnesota Vikings, Oct 15, 2017 2.0 vs. Chicago Bears, Dec 15, 2019 2.0 at Los Angeles Rams, Oct 28, 2018

...1 more at 2.0.

Sacks

Passes Defensed 1 vs. Arizona Cardinals, Dec 02, 2018 1 at Washington, Sep 23, 2018

...4 more at 1.

Forced Fumbles 1 vs. Minnesota Vikings, Sep 15, 2019 1 vs. Buffalo Bills, Sep 30, 2018

Fumble Recoveries

...2 more at 1.

1 vs. Buffalo Bills, Sep 30, 2018 1 vs. Chicago Bears, Sep 09, 2018

...2 more at 1.

Tackles For Loss

4 at Los Angeles Rams, Oct 28, 2018 3 vs. Chicago Bears, Dec 15, 2019

	OAINE DI O											٧-				-,									
					T.	ACKL	ES.			IN	TERCI	PT	ION	S	0.	FUI	MB		S	ſ		MIS	SC		
DATE	OPPONENT	P/S	TK	S	A SK	YDS	TFL	YDS	QBH	NO	YDS	LG	TD	PD	FF	FR '	YDS	TK	S A	FF	FR	S	Α	W/L	SCORE
09/13	at Vikings	S	2	1	1 0.0	0.0	0	0	0	0	0	0	0	0	0	0	0	0	0 0	0	0	0	0	W	43-34
09/20	Lions								GA	ME	INAC	ΓIVE	/IN	JUI	RY									W	42-21
09/27	at Saints								GA	ME	INAC	ΓIVE	/IN	JUI	RΥ									W	37-30
10/05	Falcons								GA	ME	INAC	ΓIVE	/IN	JUI	RΥ									W	30-16
10/18	at Buccaneers	S	4	2	2 0.0	0.0	0	0	0	0	0	0	0	0	0	0	0	0	0 0	0	0	0	0	L	10-38
10/25	at Texans	S	1	1	0.0	0.0	0	0	0	0	0	0	0	0	0	0	0	0	0 0	0	0	0	0	W	35-20
11/01	Vikings	S	4	4	0.0	0.0	0	0	0	0	0	0	0	0	0	0	0	0	0 0	0	0	0	0	L	22-28
11/05	at 49ers	S	0	0	0.0	0.0	0	0	0	0	0	0	0	0	0	0	0	0	0 0	0	0	0	0	W	34-17
11/15	Jaguars	S	5	3	2 0.0	0.0	0	0	0	0	0	0	0	0	0	0	0	0	0 0	0	0	0	0	W	24-20
11/22	at Colts	S	6	5	1 1.0	8.0	1	8	2	0	0	0	0	0	0	0	0	0	0 0	0	0	0	0	L	31-34+
11/29	Bears	S	1	0	1 0.0	0.0	0	0	1	0	0	0	0	0	0	0	0	0	0 0	0	0	0	0	W	41-25
12/06	Eagles	S	3	2	1 0.0	0.0	0	0	0	0	0	0	0	0	0	0	0	0	0 0	0	0	0	0	W	30-16
2020 T	OTALS	9-9	26	18	3 1.0	8.0	1	8	3	0	0	0	0	0	0	0	0	0	0 0	0	0	0	0	9-3	

^{+ -} Overtime

Ht: 6-1 | Wt: 207 | Born: September 3, 1984 | NFL Games Played/Started: 220/0 | Acquired: D6c-07

AT A GLANCE ...

- » With 1,660 career points, ranks No. 1 on the all-time franchise coring list, having surpassed K Ryan Longwell (1,054) in 2015 With 13 points in Week 3 at New Orleans, moved past Hall of Famer Lou Groza (1,608 career points) into No. 20 in NFL history in
- Is the all-time franchise leader in field goals (343), 50-yard field goals (37) and extra points (631).
- » Has not missed a game in his career, playing in 220 straight contests in the regular season, the second-longest streak in franchise history (QB Brett Favre, 255). Currently ranks No. 3 among active NFL players in consecutive games played (Philip Rivers, 237, Sam Koch, 235*). *as of Dec. 8, 2020
- » Has kicked the seven longest field goals in franchise history (58yarder in 2011, two 57-yarders in 2013, 56-yarders in 2010, 2011 and 2015, 55-yarder in 2014).
- Tied a single-season franchise record for FG percentage when he connected on 22 of 24 field goals in 2019 (91.67 percent), matching K Jan Stenerud's mark set in 1981 (22 of 24)
- Registered a franchise-record 10 straight 100-point seasons (2007-16), one of only three players in NFL history to register 100plus points in 10-plus consecutive seasons (Jason Elam, 16, 1993-2008; Adam Vinatieri, 13, 1996-2008)
- Set a club record with 23 consecutive field goals made (2010-11), topping K Chris Jacke's mark of 17 straight in 1993.
- Is the only player in franchise history to record five FGs in a game three times in his career (Week 5 vs. Detroit in 2013, Week 11 at Minnesota in 2015, Week 2 vs. Minnesota in 2018)
- Holds the NFL postseason record for most consecutive FGs made with 23 straight from 2010-16
- Has scored 143 points during his career in the postseason, No. 1 in team history and No. 5 in NFL playoff annals.

2020 SEASON: Has played in all 12 games and has converted all 14 field-goal attempts and 43 of 46 extra-point attempts...Has

recorded touchbacks on 38 of 58 kickoffs (65.5 pct.)...One of only two kickers in the NFL (Jason Myers) to make all of their FG attempts this season (min. 10 attempts)...At Minnesota (Sept. attempts this season (min. 10 attempts)...At Minnesota (Sept. 13): Connected on both of his field-goal attempts (31, 43) and all five of his extra-point tries. His 11 points tied Detroit K Matt Prater for first among all NFL kickers in Week 1. Posted touchbacks on six of his eight kickoffs...Vs. Detroit (Sept. 20): Was true on two field-goal attempts (43, 35) and four extra points while recording touchbacks on seven of eight kickoffs...At New Orleans (Sept. 27): Converted all three field-goal attempts (52, 33, 49) and all four extra-point attempts to go along with five touchbacks on eight kickoffs. Became the first Packer since 1950 o score 11-plus points in each of the first three games of the to score 10-plus points in each of the first three games of the season... Vs. Atlanta (Oct. 5): Made his lone field goal attempt, a 48-yarder in the fourth quarter, and three of his four extra-point attempts. Also recorded four touchbacks on six kickoffs...At Tampa Bay (Oct. 18): Kicked a 39-yard field goal and an extra point while recording two touchbacks on three kickoffs...At Houston (Oct. 25): Was true on all five extra-point attempts while recording touchbacks on all six kickoffs...Vs. Minnesota (Nov. 1): Converted both of his extra point attempts but did not handle 1): Converted both of his extra point attempts but did not handle kickoff duties as he battled injuries to his calf and back... At San Francisco (Nov. 5): Converted all four extra-point attempts and both field goals, including a season-long 53-yarder midway through the fourth quarter...Vs. Jacksonville (Nov. 15): Was perfect on the day, converting a 39-yard field goal attempt and three extra points despite windy conditions at Lambeau Field... At Indianapolis (Nov. 22): Made all four of his extra point attempts and kicked a 26-yard field goal with three seconds left in regulation to send the agme to overtime. Handled kickelf duties. regulation to send the game to overtime. Handled kickoff duties for the first time since Week 7 at Houston, notching three touchbacks on six kickoffs...**vs. Chicago (Nov. 29):** Connected on five of his six extra-point attempts while kicking off seven times with three touchbacks...**vs. Philadelphia (Dec. 6)**: Booted a 40-yard field goal and was true on 3 of 4 extra-point tries, giving him 631 career extra points and moving him past John Carney into No. 10 on the NFL's all-time list. Also recorded two touchbacks on six kickoffs.

REGULAR SEASON COMPARISON: KICKING - DETROIT LIONS

DATE OPP	W/L	GP/GS	FGA	FGM	PCT	LONG	XPA	XPM	PTS	1-19	20-29	30-39	40-49	50 +	KO	TB
11/22/07 GB @ DET	W	Р	3	3	100%	26	4	4	13	0-0	1-1	0-0	0-0	0-0	7	0
12/30/07 GB vs. DET	W	Р	2	2	100%	35	4	4	10	0-0	0-0	1-1	0-0	0-0	7	0
9/14/08 GB @ DET	W	Р	2	2	100%	39	6	6	12	0-0	0-0	1-1	0-0	0-0	9	3
12/28/08 GB vs. DET	W	Р	1	2	50%	36	4	4	7	0-0	0-0	1-1	0-0	0-0	6	1
10/18/09 GB vs. DET	W	Р	4	4	100%	46	2	2	14	0-0	0-0	1-1	0-0	0-0	7	0
11/26/09 GB @ DET	W	Р	2	3	66.7%	25	4	4	10	0-0	1-1	0-0	0-0	0-0	7	0
12/12/10 GB @ DET	L	Р	1	1	100%	42	0	0	0	0-0	0-0	0-0	1-1	0-0	2	0
11/24/11 GB @ DET	W	Р	2	2	100%	35	3	3	9	0-0	0-0	1-1	0-0	0-0	6	1
1/1/12 GB vs. DET	W	Р	1	2	50%	22	6	6	9	0-0	0-0	0-0	0-1	0-0	8	5
11/18/12 GB @ DET	W	Р	1	3	33.3%	39	3	3	6	0-0	0-0	0-1	0-0	0-0	5	1
12/9/12 GB vs. DET	W	Р	2	3	66.7%	49	3	3	9	0-0	0-0	0-0	1-1	0-0	6	2
10/6/13 GB vs. DET	W	Р	5	5	100%	52	1	1	16	0-0	0-0	1-1	0-0	0-0	0	0
11/28/13 GB @ DET	L	Р	1	1	100%	54	1	1	4	0-0	0-0	0-0	0-0	1-1	3	1
12/28/14 GB vs. DET	W	Р	0	1	0%	0	4	4	4	0-0	0-0	0-0	0-0	0-1	5	0
11/15/15 GB vs. DET	L	Р	1	2	50%	44	1	1	4	0-0	0-0	0-0	1-1	0-0	4	1
12/3/15 GB @ DET	W	Р	0	1	0%	0	3	3	3	0-0	0-0	0-0	0-1	0-0	4	2
9/25/16 GB vs. DET	W	Р	2	2	100%	46	4	4	10	0-0	0-0	1-1	0-0	0-0	7	3
1/1/17 GB @ DET	W	Р	1	1	100%	53	3	2	5	0-0	0-0	0-0	0-0	1-1	5	2
11/6/17 GB vs. DET	L	Р	1	2	50%	35	2	2	5	0-0	0-0	0-1	0-0	0-0	2	1
12/31/17 GB @ DET	L	Р	1	1	100%	41	0	0	0	0-0	0-0	0-0	1-1	0-0	3	0
10/7/18 GB @ DET	L	Р	1	5	20%	41	1	0	3	0-0	0-0	0-0	0-0	0-1	5	3
10/14/19 GB vs. DET	W	Р	3	3	100%	48	2	2	11	0-0	0-0	1-1	0-0	0-0	5	3
12/29/19 GB @ DET	W	Р	3	4	75%	40	2	2	11	0-0	0-0	1-1	0-0	0-0	5	5
9/20/20 GB vs. DET	W	Р	2	2	100%	43	4	4	10	0-0	0-0	1-1	0-0	0-0	8	7
10/3/10 GB vs. DET	W	Р	0	0	0%	0	4	4	4	0-0	0-0	0-0	0-0	0-0	5	1
9/21/14 GB @ DET	L	Р	0	0	0%	0	1	1	1	0-0	0-0	0-0	0-0	0-0	2	1
12/30/18 GB vs. DET	L	Р	0	0	0%	0	0	0	0	0-0	0-0	0-0	0-0	0-0	1	1
TOTALS	19/8	27/0	42	57	135.7%	54	72	70	190	0-0	2-2	10-12	4-6	2-4	134	44

MAS	ON CROS	BY'S NF	L REGUL	AR SEAS	ON KICK	ING S	TATISTIC	s			
DATE	TEAM	GP	FGM	FGA	PCT.	LG	ХР	XPA	PCT.	BLK	PTS
2007	Packers	16	31	39	79.5	53	48	48	100.0	1	141
2008	Packers	16	27	34	79.4	53	46	46	100.0	2	127
2009	Packers	16	27	36	75.0	52	48	49	98.0	0	129
2010	Packers	16	22	28	78.6	56	46	46	100.0	2	112
2011	Packers	16	24	28	85.7	58	68	69	98.6	0	140
2012	Packers	16	21	33	63.6	54	50	50	100.0	0	113
2013	Packers	16	33	37	89.2	57	42	42	100.0	0	141
2014	Packers	16	27	33	81.8	55	53	55	96.4	3	134
2015	Packers	16	24	28	85.7	56	36	36	100.0	1	108
2016	Packers	16	26	30	86.7	53	44	47	93.6	1	122
2017	Packers	16	15	19	78.9	50	33	35	94.3	1	78
2018	Packers	16	30	37	81.1	53	34	36	94.4	0	124
2019	Packers	16	22	24	91.7	54	40	41	97.6	0	106
2020	Packers	12	14	14	100.0	53	43	46	93.5	0	85
NFL TO	OTALS	220	343	420	81.7	58	631	646	97.7	11	1,660

MAS	ON CROS	BY'S NF	L POSTSI	EASON K	CICKING S	STATIS	STICS				
DATE	TEAM	GP	FGM	FGA	PCT.	LG	XP	XPA	PCT.	BLK	PTS
2007	Packers	2	2	2	100.0	37	8	8	100.0	0	14
2009	Packers	1	1	2	50.0	20	6	6	100.0	0	9
2010	Packers	4	3	4	75.0	43	16	16	100.0	0	25
2011	Packers	1	2	2	100.0	47	2	2	100.0	0	8
2012	Packers	2	2	2	100.0	31	7	7	100.0	0	13
2013	Packers	1	2	2	100.0	34	2	2	100.0	0	8
2014	Packers	2	7	7	100.0	48	3	3	100.0	0	24
2015	Packers	2	4	4	100.0	43	5	5	100.0	0	17
2016	Packers	3	3	4	75.0	56	10	10	100.0	0	19
2019	Packers	2	0	0	0.0	0	6	6	100.0	0	6
NFL TO	OTALS	20	26	29	89.7	56	65	65	100.0	0	143

MAS	ON CROS	BY'S NFL	REGUL	AR SEAS	ON FIE	LD-GOAL	ACCURA	CY STAT	ristics		
DATE	TEAM	1-19	PCT.	20-29	PCT.	30-39	PCT.	40-49	PCT.	50+	PCT.
2007	Packers	1-1	100.0	8-8	100.0	10-11	90.9	9-14	64.3	3-5	60.0
2008	Packers	1-1	100.0	8-8	100.0	10-13	76.9	5-6	83.3	3-6	50.0
2009	Packers	1-1	100.0	13-13	100.0	7-9	77.8	4-7	57.1	2-6	33.3
2010	Packers	1-1	100.0	7-8	87.5	4-5	80.0	8-10	80.0	2-4	50.0
2011	Packers	1-1	100.0	4-5	80.0	14-14	100.0	3-5	60.0	2-3	66.7
2012	Packers	0-0	0.0	5-5	100.0	5-7	71.4	9-12	75.0	2-9	22.2
2013	Packers	1-1	100.0	13-13	100.0	8-8	100.0	6-8	75.0	5-7	71.4
2014	Packers	0-0	0.0	7-7	100.0	11-12	91.7	5-7	71.4	4-7	57.1
2015	Packers	1-1	100.0	7-7	100.0	4-4	100.0	8-11	72.7	4-5	80.0
2016	Packers	1-1	100.0	6-6	100.0	13-15	86.7	5-6	83.3	1-2	50.0
2017	Packers	0-0	0.0	8-8	100.0	2-4	50.0	4-4	100.0	1-3	33.3
2018	Packers	0-0	0.0	4-4	100.0	10-11	90.9	11-15	73.3	5-7	71.4
2019	Packers	1-1	100.0	2-2	100.0	11-11	100.0	7-8	87.5	1-2	50.0
2020	Packers	1-1	100.0	1-1	100.0	5-5	100.0	5-5	100.0	2-2	100.0
NFL TO	DTALS	10-10	100.0	93-95	97.9	114-129	88.4	89-118	75.4	37-68	54.4

MAS	ON CROS	BY'S NFL I	POSTSE	ASON FI	ELD-GO	AL ACCU	RACY ST	TATISTIC	s		
DATE	TEAM	1-19	PCT.	20-29	PCT.	30-39	PCT.	40-49	PCT.	50+	PCT.
2007	Packers	0-0	0.0	0-0	0.0	2-2	100.0	0-0	0.0	0-0	0.0
2009	Packers	0-0	0.0	1-1	100.0	0-0	0.0	0-0	0.0	0-1	0.0
2010	Packers	0-0	0.0	1-1	100.0	1-1	100.0	1-1	100.0	0-1	0.0
2011	Packers	0-0	0.0	0-0	0.0	1-1	100.0	1-1	100.0	0-0	0.0
2012	Packers	0-0	0.0	1-1	100.0	1-1	100.0	0-0	0.0	0-0	0.0
2013	Packers	0-0	0.0	1-1	100.0	1-1	100.0	0-0	0.0	0-0	0.0
2014	Packers	2-2	100.0	0-0	0.0	1-1	100.0	4-4	100.0	0-0	0.0
2015	Packers	0-0	0.0	2-2	100.0	1-1	100.0	1-1	100.0	0-0	0.0
2016	Packers	0-0	0.0	0-0	0.0	1-1	100.0	0-1	0.0	2-2	100.0
2019	Packers	0-0	0.0	0-0	0.0	0-0	0.0	0-0	0.0	0-0	0.0
NFL TO	DTALS	2-2	100.0	6-6	100.0	9-9	100.0	7-8	87.5	2-4	50.0

SINGLE-GAME HIGHS: KICKER

5 vs. Minnesota Vikings, Sep 16, 2018 5 at Minnesota Vikings, Nov 22, 2015 Field Goals Made

...1 more at 5.

Field Goal Attempts 6 vs. Minnesota Vikings, Sep 16, 2018

5 at Detroit Lions, Oct 07, 2018

...5 more at 5.

Longest Field Goals Made 58 at Minnesota Vikings, Oct 23, 2011

57 at Dallas Cowboys, Dec 15, 2013

...1 more at 57. 7 vs. Chicago Bears, Nov 09, 2014 PATs Made 7 vs. Tennessee Titans, Dec 23, 2012

...1 more at 7.

PAT Attempts

7 vs. Chicago Bears, Nov 09, 2014 7 vs. Tennessee Titans, Dec 23, 2012

...1 more at 7.

Points 17 vs. Minnesota Vikings, Sep 16, 2018 16 at Minnesota Vikings, Nov 22, 2015

...2 more at 16.

Special Teams Tackles 2 at Dallas Cowboys, Nov 29, 2007

1 at Dallas Cowboys, Oct 06, 2019

...23 more at 1.

2020 GAME-BY-GAME REGULAR SEASON STATISTICS (PACKERS)

				FIELD GO	ALS			EXT	RA POINTS				
DATE	OPPONENT		FGM	FGA	PCT	LG	XP	XPA	PCT	BLK	PTS	W/L	SCORE
09/13	at Vikings	Р	2	2	100.0	43	5	5	100.0	0	11	W	43-34
09/20	Lions	Р	2	2	100.0	43	4	4	100.0	0	10	W	42-21
09/27	at Saints	Р	3	3	100.0	52	4	4	100.0	0	13	W	37-30
10/05	Falcons	Р	1	1	100.0	48	3	4	75.0	0	6	W	30-16
10/18	at Buccaneers	Р	1	1	100.0	39	1	1	100.0	0	4	L	10-38
10/25	at Texans	Р	0	0	0.0	0	5	5	100.0	0	5	W	35-20
11/01	Vikings	Р	0	0	0.0	0	2	2	100.0	0	2	L	22-28
11/05	at 49ers	Р	2	2	100.0	53	4	4	100.0	0	10	W	34-17
11/15	Jaguars	Р	1	1	100.0	39	3	3	100.0	0	6	W	24-20
11/22	at Colts	Р	1	1	100.0	26	4	4	100.0	0	7	L	31-34+
11/29	Bears	Р	0	0	0.0	0	5	6	83.3	0	5	W	41-25
12/06	Eagles	Р	1	1	100.0	40	3	4	75.0	0	6	W	30-16
2020 T	OTALS	12	14	14	100.0	53	43	46	93.5	0	85	9-3	

+ - Overtime

AT A GLANCE ...

- » Last name is pronounced duh-gwa-rah.
- Posted 1,117 receiving yards at the University of Cincinnati, joining Brent Celek (1,135 yards) as the only tight ends in school history to post 1,000-plus receiving yards.
- Registered 92 career receptions, the most in school history by a
- tight end, with 77 of those catches coming in his final two seasons. Earned first-team All-American Athletic Conference honors as a senior in 2019 after leading the Bearcats with 39 receptions for 504 yards (12.9 avg.) and seven TDs.
- His 504 receiving yards in 2019 were the second most in a season by a TE in school annals, trailing only Travis Kelce's 722 yards in
- Selected by the Packers in the third round (No. 94 overall) of the 2020 NFL Draft, the highest-drafted player out of the University of Cincinnati since Kelce was picked No. 61 overall by Kansas City in 2013
- Posted 240 catches for 3,274 yards (13.6 avg.) and 42 TDs at Folsom (Calif.) High School, including 114 receptions for 1,671 yards (14.7 avg.) and 24 TDs as a senior as he earned all-state honors from MaxPreps.

2020 SEASON: Played in two games and had one reception for 12 yards. Placed on injured reserve on Oct. 13...At Minnesota (Sept. 13): Started and played 24 snaps in his NFL debut as the Packers opened the game with two tight ends. Became just the Packers opened the game with two tight ends. Became just the second rookie Green Bay TE since the 1970 AFL-NFL merger to start in the season opener (Richard Rodgers, 2014). Helped spring WR Allen Lazard for a 19-yard run late in the first quarter, taking out CB Mike Hughes and S Anthony Harris with a block. Posted his first career catch midway through the second quarter when he hauled in a 12-yarder from QB Aaron Rodgers... Vs. Detroit (Sept. 20): Inactive (ankle)...Vs. Atlanta (Oct. 5): Played seven snaps on offense and one on special teams but departed late in the on offense and one on special teams, but departed late in the fourth quarter with a significant knee injury.

JOSIA	AH DEGU	JARA'S N	IFL R	EGULA	R SEASO	ON RUSI	HING/F	RECEI	VING ST	TATISTI	cs		
					REC	EIVING				RUS	SHING		
DATE	TEAM	GP	GS	NO.	YDS.	AVG.	LG	TD	NO.	YDS.	AVG.	LG	TD
2020	Packers	2	1	1	12	12.0	12	0	0	0	0.0	0	0
NFL TO	TALS	2	1	1	12	12.0	12	0	0	0	0.0	0	0

Josi	AH DEGU	ARA'S NFL	REGUL	AR SEAS	ON RE	TURI	N STATIS	TICS				
			KICKOFF	RETURNS					PUNT RETU	JRNS		
DATE	TEAM	RET.	YDS.	AVG.	LG	TD	NO.	FC	YDS.	AVG.	LG	TD
2020	Packers	0	0	0.0	0	0	0	0	0	0.0	0	0
NFL TO	OTALS	0	0	0.0	0	0	0	0	0	0.0	0	0

SINGLE-GAME HIGHS: RUSHING/RECEIVING

Receptions 1 at Minnesota Vikings, Sep 13, 2020 Longest Receptions 12 at Minnesota Vikings, Sep 13, 2020 12 at Minnesota Vikings, Sep 13, 2020 Receiving Yards 12 at Minnesota Vikings, Sep 13, 2020 All-purpose yards

'				RECI	EIVING				RUS	HING				
DATE	OPPONENT	P/S	NO.	YDS.	AVG.	LG	TD	NO.	YDS.	AVG.	LG	TD	W/L	SCORE
09/13	at Vikings	S	1	12	12.0	12	0	0	0	0.0	0	0	W	43-34
09/20	Lions					GAME I	NACT	IVE/INJUR	Y				W	42-21
09/27	at Saints					GAME I	NACT	IVE/INJUR	Y				W	37-30
10/05	Falcons	Р	0	0	0.0	0	0	0	0	0.0	0	0	W	30-16
10/18	at Buccaneers					INJU	RED F	RESERVE					L	10-38
10/25	at Texans					INJU	RED F	RESERVE					W	35-20
11/01	Vikings					INJU	RED F	RESERVE					L	22-28
11/05	at 49ers					INJU	RED F	RESERVE					W	34-17
11/15	Jaguars					INJU	RED F	RESERVE					W	24-20
11/22	at Colts					INJU	RED F	RESERVE					L	31-34+
11/29	Bears					INJU	RED F	RESERVE					W	41-25
12/06	Eagles					INJU	RED F	RESERVE					W	30-16
2020 T		2-1	1	12	12.0	12	0	0	0	0.0	0	0	9-3	

			I	KICKOFF	RETUR	NS			Pl	JNT RET	URNS				
DATE	OPPONENT	P/S	RET	YDS	AVG	LG	TD	NO	FC	YDS	AVG	LG	TD	W/L	SCORE
09/13	at Vikings	S	0	0	0.0	0	0	0	0	0	0.0	0	0	W	43-34
09/20	Lions					GAN	IE INAC	CTIVE/IN	JURY					W	42-21
09/27	at Saints					GAN	1E INAC	CTIVE/IN	JURY					W	37-30
10/05	Falcons	Р	0	0	0.0	0	0	0	0	0	0.0	0	0	W	30-16
10/18	at Buccaneers					IN	JURE	RESEF	RVE					L	10-38
10/25	at Texans		INJURED RESERVE											W	35-20
11/01	Vikings		INJURED RESERVE										L	22-28	
11/05	at 49ers					II.	JURE	RESEF	RVE					W	34-17
11/15	Jaguars					II.	JURE	RESEF	RVE					W	24-20
11/22	at Colts					IN	JURE	RESEF	RVE					L	31-34+
11/29	Bears		INJURED RESERVE W									W	41-25		
12/06	Eagles		INJURED RESERVE							W	30-16				
2020 T	OTALS	2-1	0	0	0.0	0	0	0	0	0	0.0	0	0	9-3	

^{+ -} Overtime

AT A GLANCE ...

» Was a three-time All-ACC first-team selection and finished his career as Boston College's all-time leader in rushing yards (4.238), rushing touchdowns (38) and all-purpose yards (4.618).

Registered 14 career 150-yard rushing games, the most by any ACC player over the last 20 seasons (Lamar Jackson, 13; Dalvin Cook. 12).

» His four career 200-yard rushing games rank No. 4 in ACC history, while his 20 career 100-yard rushing games are tied for No. 7 in

ACC annals and No. 2 in BC history.

Was one of only two FBS players (Wisconsin RB Jonathan Taylor) to finish in the top 15 in the country in rushing yards per game each of the last three seasons (2017-19).

» Posted 1,000-plus yards rushing in each of his three seasons with the Eagles, becoming the first player in school history to register 1.000-plus vards in each of his first three seasons

» Earned third-team All-America recognition from *The Associated* Press in 2019 after setting career highs in rushing attempts (318) and rushing yards (1,685), and tying his career best with 14 rushing TDs

» Attended Lawrence Academy in Groton, Mass., where he was named the 2015 NEPSAC Class B co-Player of the Year after leading his team to the ISL and Wayne Sanborn titles.

2020 SEASON: Has appeared in seven games and has 97 rushing yards on 23 carries (4.2 avg.)... Was placed on the reserve/COVID-19 list on Nov. 2...At Minnesota (Sept. 13): Carried the ball two times for 14 yards (7.0 avg.) in his NFL debut, appearing on five plays. First NFL carry came in the second quarter as he picked up 6 yards... Vs. Detroit (Sept. 20): Had 17 rushing yards on five carries (3.4 avg.), including a career-long 12-yard run on Green Bay's final possession...At New Orleans (Sept. 27): Appeared on six plays on special teams... Vs. Allanta (Oct. 5): Played three snaps on offense and six on special teams and posted a 3-yard carry... At Tampa Bay (Oct. 18): Posted a season-high 31 yards on five carries (6.2 avg.), inplinighted by a career-long 20-yard run in the fourth quarter... At Houston (Oct. 25): Carried the ball five times for 11 yards (2.2 avg.) in 14 snaps of action on offense... Vs. Minnesota (Nov. 1): Rushed for 21 yards on five carries (4.2 avg.). 2020 SEASON: Has appeared in seven games and has 97 rushing

AJ DILLON'S NFL REGULAR SEASON RUSHING/RECEIVING STATISTICS

					RU	SHING				REC	EIVING		
DATE	TEAM	GP	GS	NO.	YDS.	TD	NO.	YDS.	AVG.	LG	TD		
2020	Packers	7	0	23	97	4.2	20	0	1	16	16.0	16	0
NFL TO	NFL TOTALS 7 0			23	97	4.2	20	0	1	16	16.0	16	0

AJ DILLON'S NFL REGULAR SEASON RETURN STATISTICS

			KICKOFF	RETURNS					PUNT RET	JRNS		
DATE	TEAM	RET.	YDS.	AVG.	LG	TD	NO.	FC	YDS.	AVG.	LG	TD
2020	Packers	0	0	0.0	0	0	0	0	0	0.0	0	0
NFL T	OTALS	0	0.0	0	0	0	0	0	0.0	0	0	

SINGLE-GAME HIGHS: RUSHING/RECEIVING

Rush Attempts 5 vs. Minnesota Vikings, Nov 01, 2020

5 at Houston Texans, Oct 25, 2020

...2 more at 5.

31 at Tampa Bay Buccaneers, Oct 18, 2020 Rushing Yards 21 vs. Minnesota Vikings, Nov 01, 2020 20 at Tampa Bay Buccaneers, Oct 18, 2020 Longest Runs

12 vs. Detroit Lions, Sep 20, 2020 1 vs. Minnesota Vikings, Nov 01, 2020 Receptions

Receiving Yards 16 vs. Minnesota Vikings, Nov 01, 2020 Longest Receptions 16 vs. Minnesota Vikings, Nov 01, 2020 All-purpose vards 37 vs. Minnesota Vikings, Nov 01, 2020

31 at Tampa Bay Buccaneers, Oct 18, 2020

				RUS	SHING				REC	EIVING				
DATE	OPPONENT	P/S	NO.	YDS.	AVG.	LG	TD	NO.	YDS.	AVG.	LG	TD	W/L	SCORE
09/13	at Vikings	Р	2	14	7.0	8	0	0	0	0.0	0	0	W	43-34
09/20	Lions	Р	5	17	3.4	12	0	0	0	0.0	0	0	W	42-21
09/27	at Saints	Р	0	0	0.0	0	0	0	0	0.0	0	0	W	37-30
10/05	Falcons	Р	1	3	3.0	3	0	0	0	0.0	0	0	W	30-16
10/18	at Buccaneers	Р	5	31	6.2	20	0	0	0	0.0	0	0	L	10-38
10/25	at Texans	Р	5	11	2.2	5	0	0	0	0.0	0	0	W	35-20
11/01	Vikings	Р	5	21	4.2	8	0	1	16	16.0	16	0	L	22-28
11/05	at 49ers					RESI	ERVE/C	OVID-19					W	34-17
11/15	Jaguars					RESI	ERVE/C	OVID-19					W	24-20
11/22	at Colts					RESI	ERVE/C	OVID-19					L	31-34+
11/29	Bears					RESI	ERVE/C	OVID-19					W	41-25
12/06	Eagles					RESI	ERVE/C	OVID-19					W	30-16
2020 T	OTALS	7-0	23	97	4.2	20	0	1	16	16.0	16	0	9-3	

^{+ -} Overtime

Ht: 6-1 | Wt: 187 | Born: January 3, 1996 | Acquired: FA-19

Placed on injured reserve on Sept. 7, 2020...Re-signed by Green Bay on Jan. 21, 2020...Spent his entire rookie season in 2019 on Bay oil vali. 21, 2020...Spelin ins either bookle season in 2019 oil the Packers' practice squad ...Was released by Green Bay on Aug. 31 and signed to the Packers' practice squad on Sept. 1...Originally signed with the team as an undrafted free agent on May 3, 2019...A wide receiver in college, he played in 26 games with two starts at Colorado from 2016-18 and totaled 20 receptions for 335 yards (16.8 avg.) and two touchdowns...Began his collegiate career at East Central (Miss.) community College, where he played for two seasons (2014-15)...Appeared in all 12 games with one start as a redshirt senior in 2018 for the Buffaloes, posting 12 receptions for 161 yards (13.4 avg.) and five special teams tackles...Earned the Derek Singleton Award, an accolade given by the Colorado coaching staff to the player who shows the most spirit, dedication and enthusiasm...Registered season highs with five receptions for 82 yards (16.4 avg.) at Arizona (Nov. 2)...Tallied two catches for 10 yards (5.0 avg.) vs. Utah (Nov. 17) in his lone start...Hauled in a season-long 26-yard reception at California (Nov. 4)...Tallied two catches (Nov. 4)...Tallied two catches for 10 yards (5.0 avg.) vs. Utah (Nov. 17) in his lone start...Hauled in a season-long 26-yard reception at California (Nov. 4)...Tallied two season-long 26-yard reception at California (Nov. 4)...Tallied (Nov. 4)...Ta (Nov. 24) in the season finale...Redshirted in 2017 and was awarded the Fred Casotti Award for the most improved offensive back during spring practices by the coaches...Played in all 14 games with one start as a junior in 2016, totaling eight receptions for 174 yards (21.8 avg.) and two TDs and a tackle on special teams...Scored on each of his first two receptions as a Buffalo, a career-long 69-yard TD in the second guarter and a 19-yard TD in the third quarter vs. Idaho State (Sept. 10)...Caught a 16-yard A'Kyre...Name pronounced kay-be-on N-toe...Lives in Pine Bli pass at Michigan (Sept. 17) that moved Colorado to the Ark....Given name Kabion Jaquell Ento; born in Pine Bluff, Ark.

Wolverines' 6-yard line and set up a Buffalo TD...Posted two receptions for 38 yards (19.0 avg.) vs. Utah (Nov. 26) in his lone start...Totaled 59 receptions for 885 yards (15.0 avg.) and 10 TDs in two seasons playing at East Central (Miss.) Community College...Posted 38 receptions for 607 yards (16.0 avg.) and eight TDs as a sophomore in 2015, earning him first-team South all-state honors from the Mississippi Association of Community and Junior Colleges and first-team honors on the National Junior College William 24 Team. Hauled in Exception 21 Team. and Junior Conjeges and instruent motions of the National Junior College Athletic Association All-Region 23 Team...Hauled in five receptions for 132 yards (26.4 avg.) and a TD in a win vs. Coehoma (Sept. 3)...Tallied eight catches for 88 yards (11.0 avg.) and two TDs the following week at Mississippi Gulf Coast (Sept. 10)...Recorded six receptions for 106 yards (17.7 avg.) and two TDs vs. Hinds (Oct. 1)...As a freshman in 2014, posted 21 receptions for 278 yards (13.2 avg.) and two TDs...Graduated from Colorado with a degree in sociology and a minor in ethnic studies...Earned an associate degree from East Central in December 2015...Attended Dollarway High School in Pine Bluff, Ark., where he was an all-state performer in football, basketball Ark., where he was an all-state performer in football, basketball and track... In football, was named the defensive player of the year in the Southeast Arkansas region in 2013 after posting eight INTs with two returned for TDs and 23 passes defensed as a CB...On offense as a WR, hauled in 30 receptions for 650 yards (21.7 avg.) and 12 TDs...Helped the team finish as a 44 state semifinalist with a 13-1 record...Also placed second in the state in the high jump as a senior...Twin brother, Kamaree, played linebacker at Arkansas-Pine Bluff...Has a daughter, A'Kyre...Name pronounced kay-be-on N-toe...Lives in Pine Bluff. Ark

2020 GAME-BY-GAME REGULAR SEASON STATISTICS (PACKERS)

	ozo ozniz bi ozniz negozan ozzoti orzitorio (i zoneno)																	
				TAC	KLES			INTERC	EPTION	8 0	. FUMB		S1		MIS	SC		
DATE	OPPONENT	P/S	TK S A	SK YE	S TFL	YDS	QBH N	O YDS	LG TD F	PD FF	FR YD	STK	S A	FF FI	RS	Α	W/L	SCORE
09/13	at Vikings						- 1	NJURED	RESER	VE							W	43-34
09/20	Lions						- 1	NJURE	RESER	VE							W	42-21
09/27	at Saints						I	NJURE	RESER	VE							W	37-30
10/05	Falcons			INJURED RESERVE											W	30-16		
10/18	at Buccaneers			INJURED RESERVE												L	10-38	
10/25	at Texans		INJURED RESERVE												W	35-20		
11/01	Vikings						- 1	NJURE	RESER	VE							L	22-28
11/05	at 49ers						- 1	NJURE	RESER	VE							W	34-17
11/15	Jaguars						- 1	NJURE	RESER	VE							W	24-20
11/22	at Colts		INJURED RESERVE										L	31-34+				
11/29	Bears		INJURED RESERVE										W	41-25				
12/06	Eagles						- 1	NJURE	RESER	VE							W	30-16
2020 T	OTALS		000	0.0 0	.0 0	0 (0	0 0	0 0	0 0	0	0 0	0 0	0	0 0	0	9-3	

+ - Overtime

Ht: 5-10 | Wt: 192 | Born: October 7, 1993 | NFL Games Played/Started: 43/0 | Acquired: W (JAX)-19

AT A GLANCE ...

- » Appeared in the final four regular-season games and both postseason contests for the Packers last season after being claimed off waivers from Jacksonville on Dec. 3.
- » Had four punt returns for 51 yards (12.8 avg.) vs. Washington (Dec. 8) in his Green Bay debut, the first time a Packer had four punt returns of 10-plus yards in a game since WR Derrick Mayes posted four at Minnesota on Dec. 1, 1997.
- Before joining the Packers, played in 31 regular-season games with the Houston Texans (2016-18) and the Jacksonville Jaguars (2019)
- » Appeared in 12 games as a rookie for Houston in 2016, finishing No. 3 in the AFC and No. 8 in the NFL with an average of 9.7 yards on punt returns (27 returns for 261 yards).
- » Finished his San Jose State career ranked No. 1 in school history in all-purpose yards (6,146), kickoff return yards (2,374) and kickoff return TDs (three) and No. 2 in rushing yards (2,803).
- » As a senior in 2015, ranked No. 11 in the country with a school-record 1,601 rushing yards and No. 2 in the nation with a school-record 2,637 all-purpose yards.

2020 SEASON: Has appeared in eight games and has 67 rushing yards on 12 carries (5.6 avg.) and 11 receptions for 84 yards (7.6 avg.)...Has returned five punts for 20 yards (4.0 avg.) with seven fair catches and 10 kickoffs for 196 yards (19.6 avg.)...Has been inactive for four contests due to injury...At Minnesota (Sept. 13): Posted a career-high 38 rushing yards on just three carries (1.7 avg.), highlighted by a career-long 21-yard run early the fourth

quarter to the Minnesota 46. Also had a 6-yard reception, a kickoff return for 18 yards and a punt return for zero yards...Vs. Detroit (Sept. 20): Recorded a 4-yard catch and two kickoff returns for 34 yards (17.0 avg.) before departing the game in the fourth quarter (concussion evaluation)...At New Orleans (Sept. 27): Had a 5-yard carry, two receptions for 8 yards (4.0 avg.) and two kickoff returns for 30 yards (15.0 avg.)...Vs. Atlanta (Oct. 5): Posted an 8-yard reception, an 11-yard punt return and two kickoff returns for 54 yards (27.0 avg.), highlighted by a season-long 34-yard return in the third quarter...At Tampa Bay (Oct. 18): Inactive (wrist)...At Houston (Oct. 25): Inactive (wrist)...Vs. Minnesota (Nov. 1): Posted a 7-yard reception and returned one punt for 9 yards...At San Francisco (Nov. 5): Posted a careerbest 72 yards from scrimmage, hauling in four passes for a career-high 48 yards (12.0 avg.), with eight carries for 24 yards (3.0 avg.). With just over five minutes remaining in the third quarter, picked up 24 yards on a screen pass from Rodgers, the longest reception of his career...Vs. Jacksonville (Nov. 15): Posted a 3-yard reception and returned one kickoff for 5 yards, but departed the game due to injury (ribs) in the second quarter and did not return...At Indianapolis (Nov. 22): Inactive (ribs)...Vs. Chicago (Nov. 29): Inactive (ribs)...Vs. Chicago (Nov. 29): hactive (ribs)...Vs. Nehiladelphia (Dec. 6): Had two kickoff returns for 54 yards (27.5 avg.), including a 33-yarder to start the second haf, but left the game in the third quarter (ankle) and did not return.

REGULAR SEASON COMPARISON: RECEIVING - DETROIT LIONS

DATE OPP	W/L GP/GS	REC	YDS.	AVG.	TD	LG	TGTS	YAC
12/29/19 GB @ DET	W P	1	5	5.0	0	5	3	2
9/20/20 GB vs. DET	W P	1	4	4.0	0	4	1	0
TOTALS	2/0 2/0	2	9	4.5	0	5	4	2

REGULAR SEASON COMPARISON: RUSHING - DETROIT LIONS

DATE OPP	W/L GP/GS	CAR	YDS.	AVG.	TD	LG
12/29/19 GB @ DET	W P	1	10	10.0	0	10
TOTALS	1/0 1/0	1	10	10.0	0	10

REGULAR SEASON COMPARISON: KICK RETURNS - DETROIT LIONS

DATE OPP	W/L GP/GS	NO.	YDS.	AVG.	LG	TD
12/29/19 GB @ DET	W P	4	89	22.3	33	0
9/20/20 GB vs. DET	W P	2	34	17.0	19	0
TOTALS	2/0 2/0	6	123	20.5	33	0

REGULAR SEASON COMPARISON: PUNT RETURNS - DETROIT LIONS

DATE OPP	W/L GP/	GS NO.	YDS.	AVG.	LG	TD
10/30/16 HST vs. DET	W F	4	32	8.0	15	0
12/29/19 GB @ DET	W F	2	17	8.5	16	0
9/20/20 GB vs. DET	W F	' 1	0	0.0	0	0
TOTALS	3/0 3/	0 7	49	7.0	16	0

TYLER ERVIN'S NFL REGULAR SEASON RUSHING/RECEIVING STATISTICS DATE TEAM GP GS NO. YDS AVG LG TD NO YDS AVG LG 12 0 3 0 9 0 2016 3.0 3 3 18 6.0 Teyans 1 0 12 0 2017 4 4 3.0 6 8 38 48 7 0 Teyans 0 0 35 2018 q 0 0 0.0 0 3 11.7 19 n Teyans 2019 Jaguars 6 0 n Λ 0.0 n 0 n 0 0.0 n 0 0 10 0 2019 Packers 4 1 10.0 10 2 11 5.5 6 0 0 0 2019 TOTAL 10 1 10 10.0 10 2 11 5.5 6 0

TYLE	TYLER ERVIN'S NFL POSTSEASON RUSHING/RECEIVING STATISTICS												
						REC	EIVING						
DATE	TEAM	GP	GS	NO.	YDS.	AVG.	LG	TD	NO.	YDS.	AVG.	LG	TD
2016	Texans	2	0	0	0	0.0	0	0	0	0	0.0	0	0
2019	2019 Packers 2 0 2 25 12.5 18							0	1	7	7.0	7	0
NFL TO	OTALS	4	0	2	25	12.5	18	0	1	7	7.0	7	0

5.2

4.8

21

21

0

0

27

...3 more at 1.

Miscellaneous Tackles 1 at Minnesota Vikings, Dec 23, 2019

84

186

7.6

6.9

24

24

0

0

TYLE	TYLER ERVIN'S NFL REGULAR SEASON RETURN STATISTICS												
			KICKOFF	RETURNS					PUNT RETU	JRNS			
DATE	TEAM	RET.	YDS.	AVG.	LG	TD	NO.	FC	YDS.	AVG.	LG	TD	
2016	Texans	14	263	18.8	33	0	27	23	261	9.7	57	0	
2017	Texans	5	93	18.6	24	0	8	4	60	7.5	21	0	
2018	Texans	10	253	25.3	36	0	21	7	175	8.3	27	0	
2019	Jaguars	5	107	21.4	25	0	5	0	9	1.8	6	0	
2019	Packers	6	160	26.7	45	0	11	10	106	9.6	18	0	
2019	TOTAL	11	267	24.3	45	0	16	10	115	7.2	18	0	
2020	Packers	10	196	19.6	34	0	5	7	20	4.0	11	0	
NFL TO	NFL TOTALS 50 1,072 21.4						77	51	631	8.2	57	0	

TYLE	TYLER ERVIN'S NFL POSTSEASON RETURN STATISTICS											
			KICKOFF	RETURNS				PUNT RETU	JRNS			
DATE	TEAM	RET.	YDS.	AVG.	LG	TD	NO.	FC	YDS.	AVG.	LG	TD
2016	Texans	1	14	14.0	14	0	4	2	23	5.8	16	0
2019	Packers	3	41	13.7	23	0	1	3	6	6.0	6	0
NFL TO	OTALS	4	55	13.8	23	0	5	5	29	5.8	16	0

Rush Attempts 8 at San Francisco 49ers, Nov 05, 2020 Kickoff Return Yards 156 at New England Patriots, Sep 09, 2018 3 at Minnesota Vikings, Sep 13, 2020 89 at Detroit Lions, Dec 29, 2019 ..1 more at 3. Longest Kickoff Return 45 vs. Chicago Bears, Dec 15, 2019 36 at New England Patriots, Sep 09, 2018 **Rushing Yards** 38 at Minnesota Vikings, Sep 13, 2020 24 at San Francisco 49ers, Nov 05, 2020 Fair Catches 5 at New England Patriots, Sep 22, 2016 Longest Runs 21 at Minnesota Vikings, Sep 13, 2020 4 at Minnesota Vikings, Dec 23, 2019 12 at Minnesota Vikings, Sep 13, 2020 .2 more at 4. Receptions 4 at San Francisco 49ers, Nov 05, 2020 **Punt Return Yards** 57 at Jacksonville Jaguars, Nov 13, 2016 4 vs. Jacksonville Jaguars, Sep 10, 2017 51 vs. Washington, Dec 08, 2019 **Receiving Yards** 48 at San Francisco 49ers, Nov 05, 2020 Longest Punt Return 57 at Jacksonville Jaguars, Nov 13, 2016 19 at Jacksonville Jaguars, Oct 21, 2018 27 vs. New York Giants, Sep 23, 2018 Longest Receptions 24 at San Francisco 49ers, Nov 05, 2020 **Punt Returns** 4 at Minnesota Vikings, Dec 23, 2019 19 at Jacksonville Jaguars, Oct 21, 2018 4 vs. Washington, Dec 08, 2019 188 at New England Patriots, Sep 09, 2018 121 at Detroit Lions. Dec 29, 2019 All-nurnose vards 4 more at 4 1 at New England Patriots, Sep 24, 2017 Special Teams Tackles **Kickoff Returns** 5 at New England Patriots, Sep 09, 2018 1 at Jacksonville Jaguars, Nov 13, 2016

2020

NFL TOTALS

Packers

8 0

43

SINGLE-GAME HIGHS: RUSHING/RECEIVING

4 at Detroit Lions, Dec 29, 2019

0

13

19

67

92

				RUS	SHING				REC	EIVING				
DATE	OPPONENT	P/S	NO.	YDS.	AVG.	LG	TD	NO.	YDS.	AVG.	LG	TD	W/L	SCORE
09/13	at Vikings	Р	3	38	12.7	21	0	1	6	6.0	6	0	W	43-34
09/20	Lions	Р	0	0	0.0	0	0	1	4	4.0	4	0	W	42-21
09/27	at Saints	Р	1	5	5.0	5	0	2	8	4.0	5	0	W	37-30
10/05	Falcons	Р	0	0	0.0	0	0	1	8	8.0	8	0	W	30-16
10/18	at Buccaneers					GAME	INACT	IVE/INJUF	RY				L	10-38
10/25	at Texans					GAME	INACT	IVE/INJUF	RY				W	35-20
11/01	Vikings	Р	0	0	0.0	0	0	1	7	7.0	7	0	L	22-28
11/05	at 49ers	Р	8	24	3.0	8	0	4	48	12.0	24	0	W	34-17
11/15	Jaguars	Р	1	0	0.0	0	0	1	3	3.0	3	0	W	24-20
11/22	at Colts					GAME	INACT	IVE/INJUF	RY				L	31-34+
11/29	Bears					GAME	INACT	IVE/INJUF	RY				W	41-25
12/06	Eagles	Р	0	0	0.0	0	0	0	0	0.0	0	0	W	30-16
2020 T + - Over		8-0	13	67	5.2	21	0	11	84	7.6	24	0	9-3	

	· · · · · ·							- (-,					
				KICKOFF	RETUR	NS			P	UNT RET	TURNS				
DATE	OPPONENT	P/S	RET	YDS	AVG	LG	TD	NO	FC	YDS	AVG	LG	TD	W/L	SCORE
09/13	at Vikings	Р	1	18	18.0	18	0	1	1	0	0.0	0	0	W	43-34
09/20	Lions	Р	2	34	17.0	19	0	1	2	0	0.0	0	0	W	42-21
09/27	at Saints	Р	2	30	15.0	17	0	0	3	0	0.0	0	0	W	37-30
10/05	Falcons	Р	2	54	27.0	34	0	1	1	11	11.0	11	0	W	30-16
10/18	at Buccaneers					GAN	ME INAC	CTIVE/IN	JURY					L	10-38
10/25	at Texans					GAN	ME INAC	CTIVE/IN	JURY					W	35-20
11/01	Vikings	Р	0	0	0.0	0	0	1	0	9	9.0	9	0	L	22-28
11/05	at 49ers	Р	0	0	0.0	0	0	0	0	0	0.0	0	0	W	34-17
11/15	Jaguars	Р	1	5	5.0	5	0	0	0	0	0.0	0	0	W	24-20
11/22	at Colts					GAN	ME INAC	CTIVE/IN	JURY					L	31-34+
11/29	Bears					GAN	ME INAC	CTIVE/IN	JURY					W	41-25
12/06	Eagles	Р	2	55	27.5	33	0	1	0	0	0.0	0	0	W	30-16
2020 T	OTALS	8-0	10	196	19.6	34	0	5	7	20	4.0	11	0	9-3	

^{+ -} Overtime

Ht: 6-4 | Wt: 257 | Born: July 28, 1999 | NFL Games Played/Started: 8/0 | Acquired: D7b-20

AT A GLANCE ...

- » Was drafted by the Packers with the second of two selections in the seventh round (No. 242 overall), a pick obtained from Baltimore in 2018 in exchange for RB Ty Montgomery.
- » Appeared in 38 games with 24 starts at defensive end during his three seasons at Miami, recording 106 tackles (46 solo), 29 tackles for a loss, 12½ sacks, four fumble recoveries, four forced fumbles and five passes defensed.
- » Played in 12 games with 11 starts as a junior in 2019 and posted 37 tackles (21 solo), nine tackles for a loss, five sacks and two forced fumbles.
- » Started all 13 games as a sophomore in 2018 and registered a career-high 60 tackles (20 solo), a career-best 17 tackles for a loss and a career-high 5½ sacks.
- » Ranked No. 4 in the Atlantic Coast Conference and No. 2 on the team with the 17 tackles for a loss in 2018.
- » As a senior at Lake Worth (Fla.) Community High School, posted a school-record 18 sacks, 97 tackles and 59 tackles for a loss.
- » Became just the second defensive player from the University of Miami (Fla.) to be drafted by the Packers, joining LB Bob McDougal (ninth round, 1947).

2020 SEASON: Has played in eight contests, seeing time on defense and special teams...Has been inactive for four games (healthy scratch)...At Minnesota (Sept. 13): Played in his first NFL game, seeing action on defense (six snaps) and special teams (two snaps)...Vs. Detroit (Sept. 20): Saw action for two snaps on defense...At New Orleans (Sept. 27): Due to injuries, saw increased action on defense, playing in 16 snaps while also seeing action on one play on special teams. Recorded first career solo tackle on defense...Vs. Atlanta (Oct. 5): Played on a season-high 24 defensive snaps...At Tampa Bay (Oct. 18): Saw action on 16 defensive plays, registering a career-best three tackles (two solo)...At Houston (Oct. 25): Played seven snaps on defense and eight on special teams. Vs. Minnesota (Nov. 1): Saw action on five special teams plays but did not record a statistic...At San Francisco (Nov. 5): Played 14 defensive snaps and five on special teams, posting an assisted tackle on defense...Vs. Jacksonville (Nov. 15): Inactive (healthy scratch)...Vs. Chicago (Nov. 29): Inactive (healthy scratch)...Vs. Chicago (Nov. 29): Inactive (healthy scratch)...Vs. Philadelphia (Dec. 6): Inactive (healthy scratch)...Vs. Philadelphia (Dec. 6): Inactive (healthy scratch)...Vs. Philadelphia (Dec. 6):

JON	ATHAN (GARVIN'	S NFL	. RI	EG	U	LAF	SE.	ASC	ON D	EFE	NSI	VE:	ST	ATI	STI	CS	;								
							T	ACKL	ES			IN	ITERO	EPT	ION	S	0.	FU	MB			ST			MI	SC
DATE	TEAM	GP	GS	TK	S	Α	TFL	YDS	SK	YDS	QBH	NO	YDS	LG	TD	PD	FF	FR	YDS	TK	S	Α	FF	FR	S	Α
2020	Packers	8	0	5	2	3	0	0	0.0	0.0	0	0	0	0	0	0	0	0	0	0	0	0	0	0	0	0
NFL T	OTALS	8	0	5	2	3	0	0	0.0	0.0	0	0	0	0	0	0	0	0	0	0	0	0	0	0	0	0

SINGLE-GAME HIGHS: DEFENSIVE

Total Tackles

3 at Tampa Bay Buccaneers, Oct 18, 2020 1 at San Francisco 49ers, Nov 05, 2020

...1 more at 1.

2020 GAME-BY-GAME REGULAR SEASON STATISTICS (PACKERS)

					TA	ICKL	ES			INT	ERC	PT	ION	S	0.	FUI	MB		ST			MIS	C		
DATE	OPPONENT	P/S	TK :	S A SI	()	/DS 1	۲FL ۱	YDS	QBH	NO	YDS	LG '	TD	PD	FF	FR '	YDS	TK S	Α	FF I	FR	S	Α	W/L	SCORE
09/13	at Vikings	Р	0	0.0 0.0)	0.0	0	0	0	0	0	0	0	0	0	0	0	0 0	0	0	0	0	0	W	43-34
09/20	Lions	Р	0	0.0 0.0)	0.0	0	0	0	0	0	0	0	0	0	0	0	0.0	0	0	0	0	0	W	42-21
09/27	at Saints	Р	1	1 0 0.0)	0.0	0	0	0	0	0	0	0	0	0	0	0	0.0	0	0	0	0	0	W	37-30
10/05	Falcons	Р	0	0.0 0.0)	0.0	0	0	0	0	0	0	0	0	0	0	0	0.0	0	0	0	0	0	W	30-16
10/18	at Buccaneers	Р	3	1 2 0.0)	0.0	0	0	0	0	0	0	0	0	0	0	0	0.0	0	0	0	0	0	L	10-38
10/25	at Texans	Р	0	0.0 0.0)	0.0	0	0	0	0	0	0	0	0	0	0	0	0.0	0	0	0	0	0	W	35-20
11/01	Vikings	Р	0	0.0 0.0)	0.0	0	0	0	0	0	0	0	0	0	0	0	0 0	0	0	0	0	0	L	22-28
11/05	at 49ers	Р	1 (0.0)	0.0	0	0	0	0	0	0	0	0	0	0	0	0.0	0	0	0	0	0	W	34-17
11/15	Jaguars										INA	CTI	/E											W	24-20
11/22	at Colts										INA	CTI	/E											L	31-34+
11/29	Bears										INA	CTI	/E											W	41-25
12/06	Eagles										INA	CTIV	/E											W	30-16
2020 T	OTALS	8-0	5	2 3 0.0)	0.0	0	0	0	0	0	0	0	0	0	0	0	0 0	0	0	0	0	0	9-3	

+ - Overtime

Ht: 6-5 | Wt: 277 | Born: December 3, 1997 | NFL Games Played/Started: 27/3 | Acquired: D1a-19

AT A GLANCE ...

- » Ranks No. 2 on the team with nine QB hits in 2020 and is tied for the second most sacks with four.
- Played in all 16 games as a rookie and finished No. 5 on the team with 19 QB pressures. Also registered 30 tackles (14 solo), two sacks, three tackles for a loss, a fumble recovery and seven QB
- Appeared in both 2019 playoff contests and registered two tackles (both assisted) and a QB pressure
- Earned first-team All-Big Ten recognition from the league's coaches as a sophomore and as a junior at the University of Michigan, also earning second-team honors from The Associated Press in both of those seasons
- Was part of Michigan defenses that ranked in the top five in the country in total defense in all three of his seasons with the Wolverines (No. 2 in 2018, No. 3 in 2017, No. 1 in 2016).
- Was named the 2015 All-USA Defensive Player of the Year by USA Today following his senior season at Paramus Catholic (N.J.) High School and was rated as the top prospect in the nation by Rivals.com. Scout.com and ESPN.

2020 SEASON: Has seen action in 11 games with three starts, registering 20 tackles (11 solo), nine OB hits (No. 2 on the team), four sacks (tied for No. 2 on the team) and three tackles for a loss...Missed Week 4 with an ankle injury...At Minnesota (Sept. 13): Posted two tackles (one solo) and two QB hits while playing 32 snaps on defense and one on special teams. Hit QB Kirk Cousins late in the second quarter and with just under 10 minutes to go in the fourth quarter, with both plays resulting in incompletions...Vs. Detroit (Sept. 20): Played 33 snaps on defense and one on special teams, recording four tackles (two solo), a team-high 1.5 sacks, a tackle for a loss and was tied for the team lead with two QB hits. In the third quarter, pressured QB

Matt Stafford on a play that resulted in an interception returned 7 yards for a TD. Sacked Stafford in the fourth quarter to force a third-and-30 the Lions did not convert and Detroit punted on third-and-30 the Lions did not convert and Detroit punted on fourth down. With just over three minutes to play in the game, split a sack of Stafford with LB Preston Smith to force a fourth-and-16 the Lions did not convert...Alt New Orleans (Sept. 27): Suffered an ankle injury during the game that limited him to 18 snaps on defense and two on special teams, recording one tackle on defense. Vs. Atlanda (Oct. 5): Inactive (ankle)...Alt Tampa Bay (Oct. 18): Returned from injury and played 17 snaps on defense, recording two tackles (one sool) and a QB hit, and four snaps on special teams...Alt Houston (Oct. 25): Saw action on 44 defensive snaps and three special teams plays...Vs. Minnesota (Nov. 1): Played 28 of 52 defensive snaps as well as one play on special Played 28 of 52 defensive snaps as well as one play on special teams...At San Francisco (Nov. 5): Registered two tackles (one solo) on 24 defensive snaps while also appearing in two plays on special teams. Early in the fourth quarter, brought down WR Richie James after a 9-yard gain on third-and-10 at the 6B 5-yard line and then teamed with LB Ty Summers to stop 0B Nick Mullens for no gain on fourth-and-1...Vs. Jacksonville (Nov. 15): Mullens for no gain on fourth-and-1...Vs. Jacksonville (Nov. 15): Saw the field for 31 defensive snaps, recording two tackles (both solo), a tackle for a loss, a QB hit and a sack while also playing six snaps on special teams. With just over a minute and a half to play in the game and GB up by four and JAX at the GB 36-yard line, sacked QB Jake Luton for a loss of 6 yards to force a third-and-16 on a drive that saw the Jaguars turn the ball over on downs two plays later...At Indianapolis (Nov. 22): Played on 35 defensive snaps, finishing with three tackles (two solo), a QB hit and a pass defensed. In the second quarter, hit QB Philip Rivers citabt stare, he thraw a seet shot was toned by DL Billy Winn and right after he threw a pass that was tipped by DL Billy Winn and ngicked off by LB Christian Kirksey, giving the Packers the ball at the IND 29-yard line...Vs. Chicago (Nov. 29): Started and played on 43 snaps...Vs. Philadelphia (Dec. 6): Started and played 36 defensive snaps, recording four tackles (two solo), 1.5 sacks, a tackle for a loss and a QB hit.

REGULAR SEASON COMPARISON: DEFENSIVE - DETROIT LIONS

		1	TACKLES								I	/IISC	
DATE OPP	W/L GP	/GS TOT	SOLO	ASST	SACK	YDS.	INT	TFL	PD	QBH	TD	FF	FR
9/20/20 GB vs. DET	W	P 4	2	2	1.5	13	0	1	0	2	0	0	0
TOTALS	1/0 1	/0 4	2	2	1.5	13	Π	1	Π	2	Π	Π	Π

RASI	HAN GAR	Y'S NFL REC	JUL	AR	SI	EAS	ON I	DEF	ENS	IVE	ST	ATI	STI	CS										ļ	
						T/	CKLE	S			IN	TERC	EPT	ION	S	0.	FU	MB			ST			MI	SC
DATE	TEAM	GP G	TK	S	Α	TFL	YDS	SK	YDS	QBH	NO	YDS	LG	TD	PD	FF	FR	YDS	TK	S	Α	FF	FR	S	Α
2019	Packers	16	30	14	16	3	16	2.0	13.0	7	0	0	0	0	0	0	1	0	0	0	0	0	0	0	0
2020	Packers	11 :	20	11	9	3	19	4.0	24.0	9	0	0	0	0	1	0	0	0	0	0	0	0	0	0	0
NFL TO	OTALS	27	50	25	25	6	35	6.0	37.0	16	0	0	0	0	-1	0	1	0	0	0	0	0	0	0	0

RASI	HAN GAR	Y'S NFL P	os	TSI	ΕA	S	ON	DEF	EN:	SIVE	STA	ATI:	STIC	S										ı		
							Т	ACKL	ES			IN	TERC	EPT	ION	S	0.	. FU	MB			ST			MI	SC
DATE	TEAM	GP	GS	TK	S	Α	TFL	YDS	SK	YDS	QBH	NO	YDS	LG	TD	PD	FF	FR	YDS	TK	S	Α	FF	FR	S	Α
2019	Packers	2	0	2	0	2	0	0	0.0	0.0	0	0	0	0	0	0	0	0	0	0	0	0	0	0	0	0
NFL T	OTALS	2	0	2	0	2	0	0	0.0	0.0	0	0	0	0	0	0	0	0	0	0	0	0	0	0	0	0

SINGLE-GAME HIGHS: DEFENSIVE

Total Tackles 6 vs. Denver Broncos, Sep 22, 2019 4 vs. Philadelphia Eagles, Dec 06, 2020

.3 more at 4. 1.5 vs. Philadelphia Eagles, Dec 06, 2020

1.5 vs. Detroit Lions, Sep 20, 2020

Passes Defensed 1 at Indianapolis Colts, Nov 22, 2020 **Fumble Recoveries** 1 vs. Denver Broncos, Sep 22, 2019 Tackles For Loss

1 vs. Philadelphia Eagles, Dec 06, 2020 1 vs. Jacksonville Jaguars, Nov 15, 2020

...4 more at 1.

Sacks

					Ţ	ACKL	.ES			INT	ERCI	EPT	ION	S	0.	FUME	3	S	T		MIS	C		
DATE	OPPONENT	P/S	TK	S	A SK	YDS	TFL	YDS	QBH	NO	YDS	LG	TD	PD	FF	FR YD	S	TK S A	FF	FR	S	A	W/L	SCORE
09/13	at Vikings	Р	2	1	1 0.0	0.0	0	0	2	0	0	0	0	0	0	0	0	000	0	0	0	0	W	43-34
09/20	Lions	Р	4	2	2 1.5	12.5	1	10	2	0	0	0	0	0	0	0	0	0 0 0	0	0	0	0	W	42-21
09/27	at Saints	S	1	0	1 0.0	0.0	0	0	0	0	0	0	0	0	0	0	0	000	0	0	0	0	W	37-30
10/05	Falcons								GA	ME I	NAC	ΓIVE	/IN	JUI	RY								W	30-16
10/18	at Buccaneers	Р	2	1	1 0.0	0.0	0	0	1	0	0	0	0	0	0	0	0	000	0	0	0	0	L	10-38
10/25	at Texans	Р	0	0	0.0	0.0	0	0	0	0	0	0	0	0	0	0	0	0 0 0	0	0	0	0	W	35-20
11/01	Vikings	Р	0	0	0.0	0.0	0	0	0	0	0	0	0	0	0	0	0	0 0 0	0	0	0	0	L	22-28
11/05	at 49ers	Р	2	1	1 0.0	0.0	0	0	0	0	0	0	0	0	0	0	0	000	0	0	0	0	W	34-17
11/15	Jaguars	Р	2	2	0 1.0	6.0	1	6	1	0	0	0	0	0	0	0	0	0 0 0	0	0	0	0	W	24-20
11/22	at Colts	Р	3	2	1 0.0	0.0	0	0	1	0	0	0	0	1	0	0	0	000	0	0	0	0	L	31-34+
11/29	Bears	S	0	0	0.0	0.0	0	0	0	0	0	0	0	0	0	0	0	000	0	0	0	0	W	41-25
12/06	Eagles	S	4	2	2 1.5	5.5	1	3	2	0	0	0	0	0	0	0	0	0 0 0	0	0	0	0	W	30-16
2020 T	OTALS	11-3	20	11	9 4.0	24.0	3	19	9	0	0	0	0	1	0	0	0	000	0	0	0	0	9-3	

^{+ -} Overtime

Ht: 5-11 | Wt: 197 | Born: February 2, 1995 | NFL Games Played/Started: 20/1 | Acquired: FA-18

AT A GLANCE ...

- » Played in two games with one start last season and posted seven tackles (four solo) and a pass defensed before being placed on injured reserve (ankle) on Sept. 16, 2019. Was activated from injured reserve on Jan. 18, 2020, but was inactive for the NFC Championship Game.
- Played in eight games as a rookie before being placed on injured reserve (ankle) on Dec. 8, 2018. Registered three tackles (two solo), a sack and a pass defensed on defense as well as contributing on special teams with five tackles, a forced fumble and a 26-yard carry on a fake punt.
- » Started 39 of 58 games played in five years for James Madison, amassing 292 tackles (161 solo) and five tackles for a loss. Posted 34 passes defensed as well as 14 interceptions for 258 return yards, both school records.
- Was a first-team All-Colonial Athletic Association honoree as a fifth-year senior in 2017 after posting 82 tackles (44 solo), five interceptions, 12 passes defensed, a forced fumble and a fumble
- » Attended First Colonial (Virginia Beach, Va.) High School, where he lettered at RB, WR, CB and S for one season. Intercented five passes on defense and had 900 yards of total offense and five TDs as a WR in his lone varsity season, earning first-team All-Beach District honors.

2020 SEASON: Has played in 10 games and has posted 40 tackles (28 solo), 1.5 sacks, one tackle for a loss, three quarterback hits, one forced fumble, five passes defensed and one interception returned for 17 yards...Ranks No. 3 on the team in passes defensed...Also has three tackles on special teams...Was inactive in Week 1 (quadricep) and Week 8 (oblique)...At Minnesota (Sept. 13): Inactive (quadricep)...Vs. Detroit (Sept. 20): Played on 21 snaps on defense and four snaps on special teams in his season debut, making two tackles (both solo) on defense...At New Orleans (Sept. 27): Saw action on six plays on defense and 12 plays on special teams, making

one assisted tackle on defense... Vs. Atlanta (Oct. 5): Played 50 one assisted tackle on defense...Vs. Atlanta (Oct. 5): Played 50 snaps and registered seven tackles (four solo), a sack, a tackle for a loss and a quarterback hit. Also played 12 snaps on special teams and made a tackle. With 1:55 remaining in the second quarter, ran down OB Matt Ryan for an 11-yard sack...At Tampa Bay (Oct. 18): Recorded two solo tackles while playing 24 snaps on defense. Also played 17 snaps on special teams...At Houston (Oct. 25): Played 34 snaps on defense, coming up with seven total tackles (five solo) while setting a career high with two passes defensed before exiting the game with an oblique injury. Also recorded one tackle on seven special teams snaps...Vs. Minnesota (Nov. 1): Inactive (oblique)...At San Francisco (Nov. 5): Posted nos gold tackle one pass defensed and bis first career. 5): Posted one solo tackle, one pass defensed and his first career interception while playing 27 defensive snaps. Also recorded one special teams tackle on 11 snaps. Early in the second quarter, intercepted a pass from QB Nick Mullens that was originally intercepted a pass from QB Mick Mullens that was originally tipped at the line of scrimmage by LB Preston Smith, returning it 17 yards to the San Francisco 38...Vs. Jacksonville (Nov. 15): Recorded three tackles (all solo) while also posting a pass defensed for the third consecutive game. On third-and-10 late in the fourth quarter, broke up QB Jake Luton's pass for TE Tyler Eifert to force a punt and preserve the Packers' lead...At Indianapolis (Nov. 22): Established a new career high with eight tackles (seven solo) recording his first career forced fumble in 42 snaps of action on defense. On Indianapolis' first possession of the game, punched the ball out from TE Mo Alie-Cox to negate a 9-yard gain and force a turnover on third-and-six. Also played nine snaps on special teams... Vs. Chicago (Nov. 29): Tied for the team lead with seven tackles (three solo) and a pass defensed in 51 snaps of action on defense. Also got in on 17 special teams lays. Late in the first quarter, broke up a pass from QB Mitchell plays. Late in the first quarter, broke up a pass from QB Mitchell Trubisky intended for WR Allen Robinson in the back of the end zone on third-and-goal from the 9-yard line, forcing a field-goal try...**vs. Philadelphia (Dec. 6):** Registered two tackles (one sólo), a half-sack and a career-high two QB hits in 32 snaps of work before exiting in the fourth quarter with a shoulder injury. Also got in on 14 special teams plays. On third-and-7 midway through the second quarter, came free on a blitz to split a sack of QB Carson Wentz with LB Rashan Gary and force a punt.

REGULAR SEASON COMPARISON: DEFENSIVE - DETROIT LIONS

			TACKLES								I	/IISC	
DATE OPP	W/L G	P/GS TO	SOLO	ASST	SACK	YDS.	INT	TFL	PD	QBH	TD	FF	FR
9/20/20 GB vs. DET	W	P 2	2	0	0.0	0	0	0	0	0	0	0	0
TOTALS	1/0	1/0 2	2	0	0.0	0	0	0	0	0	0	0	0

RAV	EN GREE	NE'S NFL R	REG	UL/	AR :	SEA	SON	DE	FEN	SIV	E S	TAT	IST	TIC:	s									ĺ	
						T <i>F</i>	ACKLE	S			IN	TERC	EPT	ION	S	0.	. FU	MB			ST			MI	SC
DATE	TEAM	GP	GS 1	K	S A	TFL	YDS	SK	YDS	QBH	NO	YDS	LG	TD	PD	FF	FR	YDS	TK	S	Α	FF	FR	S	Α
2018	Packers	8	0	3	2 1	1	12	1.0	12.0	- 1	0	0	0	0	1	0	0	0	2	2	0	1	0	0	0
2019	Packers	2	1	7	4 3	0	0	0.0	0.0	0	0	0	0	0	1	0	0	0	0	0	0	0	0	0	0
2020	Packers	10	0 4	0 2	3 12	1	11	1.5	13.5	3	1	17	17	0	5	1	0	0	3	1	2	0	0	0	0
NFL T	OTALS	20	1 5	i0 3	1 16	2	23	2.5	25.5	4	1	17	17	0	7	1	0	0	5	3	2	1	0	0	0

SINGLE-GAME HIGHS: DEFENSIVE

Total Tackles 8 at Indianapolis Colts, Nov 22, 2020 7 vs. Chicago Bears, Nov 29, 2020 .2 more at 7. Sacks 1.0 vs. Atlanta Falcons, Oct 05, 2020.

1.0 vs. Miami Dolphins, Nov 11, 2018 2 at Houston Texans, Oct 25, 2020 Passes Defensed 1 vs. Chicago Bears, Nov 29, 2020

.4 more at 1.

Forced Fumbles 1 at Indianapolis Colts, Nov 22, 2020 Tackles For Loss 1 vs. Atlanta Falcons, Oct 05, 2020 1 vs. Miami Dolphins, Nov 11, 2018

Interception Return Yards Special Teams Tackles

1 at San Francisco 49ers, Nov 05, 2020 17 at San Francisco 49ers, Nov 05, 2020 1 at San Francisco 49ers, Nov 05, 2020 1 at Houston Texans, Oct 25, 2020

3 more at 1

Special Teams Forced Fumbles 1 vs. San Francisco 49ers, Oct 15, 2018

					T/	ACKLI	ES			INT	ERC	EPT	ION	S	0.	FUMB		Sī			MIS	C		
DATE	OPPONENT	P/S	TK	S	A SK	YDS	TFL	YDS	QBH	NO	YDS	LG	TD	PD	FF	FR YD	S 1	rk s a	FF I	R	S	Α	W/L	SCORE
09/13	at Vikings								GAN	ΛE I	NACT	IVE	/IN.	JUF	lΥ								W	43-34
09/20	Lions	Р	2	2	0.0	0.0	0	0	0	0	0	0	0	0	0	0	0	0 0 0	0	0	0	0	W	42-21
09/27	at Saints	Р	1	0	1 0.0	0.0	0	0	0	0	0	0	0	0	0	0	0	0 0 0	0	0	0	0	W	37-30
10/05	Falcons	Р	7	4	3 1.0	11.0	1	11	1	0	0	0	0	0	0	0	0	110	0	0	0	0	W	30-16
10/18	at Buccaneers	Р	2	2	0.0	0.0	0	0	0	0	0	0	0	0	0	0	0	0 0 0	0	0	0	0	L	10-38
10/25	at Texans	Р	7	5	2 0.0	0.0	0	0	0	0	0	0	0	2	0	0	0	101	0	0	0	0	W	35-20
11/01	Vikings								GAN	ΛE I	NACT	IVE	/IN.	JUF	łΥ								L	22-28
11/05	at 49ers	Р	1	1	0.0	0.0	0	0	0	1	17	17	0	1	0	0	0	101	0	0	0	0	W	34-17
11/15	Jaguars	Р	3	3	0.0	0.0	0	0	0	0	0	0	0	1	0	0	0	0 0 0	0	0	0	0	W	24-20
11/22	at Colts	Р	8	7	1 0.0	0.0	0	0	0	0	0	0	0	0	1	0	0	0 0 0	0	0	0	0	L	31-34+
11/29	Bears	Р	7	3	4 0.0	0.0	0	0	0	0	0	0	0	1	0	0	0	0 0 0	0	0	0	0	W	41-25
12/06	Eagles	Р	2	1	1 0.5	2.5	0	0	2	0	0	0	0	0	0	0	0	000	0	0	0	0	W	30-16
2020 T	OTALS	10-0	40	28	12 1.5	13.5	1	11	3	1	17	17	0	5	1	0	0	3 1 2	0	0	0	0	9-3	

^{+ -} Overtime

Ht: 6-0 | Wt: 196 | Born: September 18, 1994 | NFL Games Played/Started: 15/1 | Acquired: D6a-19

AT A GLANCE ...

- » Appeared in four games as a rookie in 2019, seeing time on special teams and defense.
- Played in 42 games with 35 starts at the University of Toledo, totaling 114 tackles (85 solo), two interceptions, 29 passes defensed, a forced fumble and a fumble recovery.
- As a senior in 2018, started all 13 games and set career highs in tackles (43), solo tackles (33) and passes defensed (13, tied for No. 1 in the Mid-American Conference).
- » Began his collegiate career as a walk-on, earning a scholarship after the 2016 season. Was awarded the team's Binder Memorial Award as the team's top walk-on in 2016, and was UT's 2018 nominee for the Burlsworth Trophy, awarded annually to the best player in the nation who began his career as a walk-on.
- Earned all-county and all-conference honors in his junior and senior seasons at Burlington Township (N.J.) High School.

2020 SEASON: Has played in 11 games with one start and has registered eight tackles (seven solo) and three passes defensed...Has also made two special teams tackles...Inactive for one contest (quadricep)...At Minnesota (Sept. 13): Appeared on 10 plays on special teams, notching the first assisted special

teams tackle of his NFL career on kickoff coverage at the end of the third quarter...Vs. Detroit (Sept. 20): Played on five plays on defense and 12 on special teams...At New Orleans (Sept. 27): Saw action on nine snaps on special teams...Vs. Atlanta (Oct. 5): Played 12 snaps on defense, recording his first career tackle and two passes defensed. Late in the fourth quarter, hit WR Olamide Zaccheaus as the pass arrived to force an incompletion and record his first career pass defensed. On the game's final play, punched the ball out of WR Christian Blake's hands to force another incompletion...At Tampa Bay (Oct. 18): Saw action on five defensive plays, making a solo tackle. Also appeared on 18 plays on special teams...At Houston (Oct. 25): Appeared on 18 plays on special teams...At Houston (Oct. 25): Appeared on 18 plays on special teams...At Houston (Oct. 25): Appeared on 18 naps on special teams....At San Francisco (Nov. 1): Appeared on 11 snaps on special teams... Ws. Minnesota (Nov. 1): Appeared on 16 splays on special teams....Vs. Jacksonville (Nov. 15): Made his first career start, posting a career-high four tackles (all solo) and a pass defensed while playing 51 defensive snaps. Also saw action on 11 plays on special teams... At Indianapolis (Nov. 22): Inactive (quadricep)...Vs. Chicago (Nov. 29): Played two snaps on defense and four snaps on special teams... Vs. Philadelphia (Dec. 6): Notched a tackle on special teams... Vs. Philadelphia (Dec. 6): Notched a tackle on special teams in 16 plays of action. Also saw time on four defensive plays.

KA'D	AR HOLI	LMAN'S NFL	RE	G	UL	AR :	SEA	108	I DE	FEN	sıv	E S	ΑΤ	IS.	TIC	s									
						T	ACKL	.ES			IN	TERC	EPT	ION	8	0.	FU	MB			ST			MIS	SC
DATE	TEAM	GP G	ST		S	TFL	YDS	SK	YDS	QBH	NO	YDS	LG	TD	PD	FF	FR	YDS	TK	S	Α	FF	FR	S	Α
2019	Packers	4	0 (þ	0 0	0	0	0.0	0.0	0	0	0	0	0	0	0	0	0	0	0	0	0	0	0	0
2020	Packers	11	1 8	3	7 1	0	0	0.0	0.0	0	0	0	0	0	3	0	0	0	2	0	2	0	0	0	0
NFL TO	OTALS	15	1 8	3	7 1	0	0	0.0	0.0	0	0	0	0	0	3	0	0	0	2	0	2	0	0	0	0

SINGLE-GAME HIGHS: DEFENSIVE

Total Tackles 4 vs. Jacksonville Jaguars, Nov 15, 2020 2 at San Francisco 49ers, Nov 05, 2020 Passes Defensed 2 vs. Atlanta Falcons, Oct 05, 2020

Passes Defensed 2 vs. Atlanta Falcons, Oct 05, 2020 1 vs. Jacksonville Jaguars, Nov 15, 2020 Special Teams Tackles 1 vs. Philadelphia Eagles, Dec 06, 2020

1 at Minnesota Vikings, Sep 13, 2020

2020 GAME-BY-GAME REGULAR SEASON STATISTICS (PACKERS)

				1	ACKI	.ES			IN.	TERC	EPT	ION	S	0.	FUI	ИB		S	T		MIS	C		
DATE	OPPONENT	P/S	TK S	S A SK	YDS	TFL	YDS	QBH	NO	YDS	LG	TD	PD	FF	FR '	YDS	TK	S A	FF	FR	S	Α	W/L	SCORE
09/13	at Vikings	Р	0 (0.0 0	0.0	0	0	0	0	0	0	0	0	0	0	0	1	0 1	0	0	0	0	W	43-34
09/20	Lions	Р	0 (0.0 0	0.0	0	0	0	0	0	0	0	0	0	0	0	0	0 0	0	0	0	0	W	42-21
09/27	at Saints	Р	0 (0.0 0	0.0	0	0	0	0	0	0	0	0	0	0	0	0	0 0	0	0	0	0	W	37-30
10/05	Falcons	Р	1 :	1 0 0.0	0.0	0	0	0	0	0	0	0	2	0	0	0	0	0 0	0	0	0	0	W	30-16
10/18	at Buccaneers	Р	1 :	1 0 0.0	0.0	0	0	0	0	0	0	0	0	0	0	0	0	0 0	0	0	0	0	L	10-38
10/25	at Texans	Р	0 (0.0 0	0.0	0	0	0	0	0	0	0	0	0	0	0	0	0 0	0	0	0	0	W	35-20
11/01	Vikings	Р	0 (0.0 0	0.0	0	0	0	0	0	0	0	0	0	0	0	0	0 0	0	0	0	0	L	22-28
11/05	at 49ers	Р	2 .	1 1 0.0	0.0	0	0	0	0	0	0	0	0	0	0	0	0	0 0	0	0	0	0	W	34-17
11/15	Jaguars	S	4 4	4 0 0.0	0.0	0	0	0	0	0	0	0	1	0	0	0	0	0 0	0	0	0	0	W	24-20
11/22	at Colts							G,	AME	INAC	TIV	E/IN	IJÜ	RY									L	31-34+
11/29	Bears	Р	0 (0.0 0	0.0	0	0	0	0	0	0	0	0	0	0	0	0	0 0	0	0	0	0	W	41-25
12/06	Eagles	Р	0 (0.0 0	0.0	0	0	0	0	0	0	0	0	0	0	0	1	0 1	0	0	0	0	W	30-16
2020 T	OTALS	11-1	8	7 1 0.0	0.0	0	0	0	0	0	0	0	3	0	0	0	2	0 2	0	0	0	0	9-3	

+ - Overtime

Ht: 6-0 | Wt: 196 | Born: April 3, 1996 | NFL Games Played/Started: 40/15 | Acquired: D2-18

AT A GLANCE ...

- » Played in 14 regular-season games in 2019, posting four tackles (two solo) on defense and six tackles on special teams while also appearing in the NFC Championship Game and registering a tackle on special teams.
- » Played in all 16 games with 10 starts as a rookie in 2018 and posted 59 tackles (37 solo), a tackle for a loss, a DB pressure and 13 passes defensed (No. 2 on the team), Added three tackles on special teams and a recovery of a blocked punt for a TD.
- » Named a permanent team captain on defense for lowa in 2017 and was a consensus first-team All-American as well as first-team All-Big Ten by the league's coaches and media.
- » Set career highs as a junior in 2017 in games started (13), tackles (48), solo tackles (34), passes defensed (26, No. 1 in the nation), interception return yards (168, No. 2 in the nation) and forced fumbles (one), while his career-best eight interceptions led the nation and tied the single-season school record.
- » Along with football, lettered four times in basketball and three times in track and field at Lake Dallas High School in Corinth, Texas.

2020 SEASON: Has played in 10 games (five starts), recording 24 tackles (21 solo), a tackle for a loss and two passes defensed...Missed two contests (Week 12-13) with a concussion...At Minnesota (Sept. 13): Saw action on two plays

on defense and 14 plays on special teams, but did not record a statistic...Vs. Detroit (Sept. 20): Played five snaps on defense and 19 on special teams, recording one pass defensed and returning one punt for 6 yards. It was his third career punt return and first since 2018...At New Orleans (Sept. 27): Saw action on 16 snaps on special teams...Vs. Atlanta (Oct. 5): Played in a season high 28 snaps on defense, recording two solo tackles, and saw action on 11 special teams plays...At Tampa Bay (Oct. 18): Was one of two players (Adrian Amos) to play all 65 defensive snaps, finishing tied for No. 2 on the team with six tackles (five solo). Also saw action on 10 plays on special teams. Slashed into the backfield and stopped RB LeSean McCoy for a gain of 1 yard on third-and-2 to force a punt in the first quarter...At Houston (Oct. 25): Played on all 68 defensive snaps as well as nine special teams plays, finishing with four solo tackles and a tackle for a loss. In the first quarter, stopped RB David Johnson for a loss of 1-yard on third-and-1 to force a punt...Vs. Minnesota (Nov. 1): Finished tied for the third-most tackles on the team with 56 defensive snaps played while also seeing action on seven special teams plays. Finished tied for No. 3 on the defense with four tackles (also))...Vs. Jacksonville (Nov. 15): Started in place of injured CB Kevin King for the fifth straight week and played on 60 snaps on defense, registering three tackles (two solo)...At Indianapolis (Nov. 22): Played 15 special teams snaps, recording an assisted tackle on a punt....Vs. Chicagy (Nov. 29): Inactive (concussion)...Vs. Philadelphia (Dec. 6): Inactive (concussion)...Vs. Philadelphia (Dec. 6): Inactive (concussion)...

PEGLILAR SEASON COMPARISON: DEFENSIVE - DETROIT LIONS

	LAIL OLAGO								-						
					TACKLES								N	MISC	
DATE	OPP	W/L	GP/GS	TOT	SOLO	ASST	SACK	YDS.	INT	TFL	PD	QBH	TD	FF	FR
10/7/18	GB @ DET	L	S	5	2	3	0.0	0	0	0	2	0	0	0	0
12/30/18	B GB vs. DET	L	S	1	1	0	0.0	0	0	0	1	0	0	0	0
9/20/20	GB vs. DET	W	Р	0	0	0	0.0	0	0	0	1	0	0	0	0
TOTALS		1/2	3/2	6	3	3	0.0	0	0	0	4	0	0	0	0

Josi	I JACKSO	N'S NFL	REC	GU	LA	R S	EA	SON	DE	FEN	ISIV	E S	TAT	IST	ГΙС	s										
							TA	CKLE	S			IN	TERC	EPT	ION	S	0.	FU	MB			ST			MI	SC
DATE	TEAM	GP	GS	TK	S	Α	TFL	YDS	SK	YDS	QBH	NO	YDS	LG	TD	PD	FF	FR	YDS	ΤK	S	Α	FF	FR	S	Α
2018	Packers	16	10	59	37	22	1	1	0.0	0.0	0	0	0	0	0	13	0	0	0	4	4	0	0	1	0	0
2019	Packers	14	0	4	2	2	0	0	0.0	0.0	0	0	0	0	0	0	0	0	0	5	5	0	0	0	0	0
2020	Packers	10	5	24	21	3	1	1	0.0	0.0	0	0	0	0	0	2	0	0	0	1	0	1	0	0	0	0
NFL TO	OTALS	40	15	87	60	27	2	2	0.0	0.0	0	0	0	0	0	15	0	0	0	10	9	1	0	1	0	0

JOSI	H JACKS	ON'S NFL	PO	STS	SE	Α	SON	I DE	FEN	ISIV	E ST	ΑT	IST	cs												
							T	ACKL	ES			IN	ITERO	EPT	ION	S	0.	. FU	MB			ST			MI	SC
DATE	TEAM	GP	GS	TK	S	Α	TFL	YDS	SK	YDS	QBH	NO	YDS	LG	TD	PD	FF	FR	YDS	TK	S	Α	FF	FR	S	A
2019	Packers	1	0	0	0	0	0	0	0.0	0.0	0	0	0	0	0	0	0	0	0	1	1	0	0	0	0	0
NFL TO	OTALS	1	0	0	0	0	0	0	0.0	0.0	0	0	0	0	0	0	0	0	0	1	1	0	0	0	0	0

SINGLE-GAME HIGHS: DEFENSIVE

Total Tackles 9 at Minnesota Vikings, Nov 25, 2018 7 vs. Buffalo Bills, Sep 30, 2018

Passes Defensed 2 vs. Atlanta Falcons, Dec 09, 2018 2 at New England Patriots, Nov 04, 2018

2 at New England Patrio

Tackles For Loss 1 at Houston Texans, Oct 25, 2020

1 vs. Chicago Bears, Sep 09, 2018

Special Teams Tackles 2 at San Francisco 49ers, Nov 24, 2019 1 at Indianapolis Colts, Nov 22, 2020

7 more at 1

Special Teams Fumble Recoveries 1 at Chicago Bears, Dec 16, 2018

				T.	ACKL	.ES			INT	ERCE	PT	ION	S	0.	FUM	В	:	ST		MIS	C		
DATE	OPPONENT	P/S	TK	S A SK	YDS	TFL Y	DS Q	ВН	NO '	YDS	LG	TD I	PD	FF	FR Y	DS	TK S	A FF	FR	S	Α	W/L	SCORE
09/13	at Vikings	Р	0	0.0 0.0	0.0	0	0	0	0	0	0	0	0	0	0	0	0 0	0 0	0	0	0	W	43-34
09/20	Lions	Р	0	0.0 0.0	0.0	0	0	0	0	0	0	0	1	0	0	0	0 0	0 0	0	0	0	W	42-21
09/27	at Saints	Р	0	0 0 0.0	0.0	0	0	0	0	0	0	0	0	0	0	0	0 0	0 0	0	0	0	W	37-30
10/05	Falcons	Р	2	2 0 0.0	0.0	0	0	0	0	0	0	0	0	0	0	0	0 0	0 0	0	0	0	W	30-16
10/18	at Buccaneers	S	6	5 1 0.0	0.0	0	0	0	0	0	0	0	0	0	0	0	0 0	0 0	0	0	0	L	10-38
10/25	at Texans	S	4	4 0 0.0	0.0	1	1	0	0	0	0	0	0	0	0	0	0 0	0 0	0	0	0	W	35-20
11/01	Vikings	S	5	4 1 0.0	0.0	0	0	0	0	0	0	0	0	0	0	0	0 0	0 0	0	0	0	L	22-28
11/05	at 49ers	S	4	4 0 0.0	0.0	0	0	0	0	0	0	0	1	0	0	0	0 0	0 0	0	0	0	W	34-17
11/15	Jaguars	S	3	2 1 0.0	0.0	0	0	0	0	0	0	0	0	0	0	0	0 0	0 0	0	0	0	W	24-20
11/22	at Colts	Р	0	0 0 0.0	0.0	0	0	0	0	0	0	0	0	0	0	0	10	1 0	0	0	0	L	31-34+
11/29	Bears							GA	ME I	NAC	TIVE	/IN	JUI	RY								W	41-25
12/06	Eagles							GA	ME I	NAC	TIVE	/IN	JUI	RY								W	30-16
2020 T	OTALS	10-5	24	21 3 0.0	0.0	1	1	0	0	0	0	0	2	0	0	0	10	1 0	0	0	0	9-3	

^{+ -} Overtime

Ht: 6-5 | Wt: 311 | Born: December 26, 1995 | NFL Games Played/Started: 28/26 | Acquired: D2-19

AT A GLANCE ...

- » Played in all 16 games and started the final 14 contests of the season at left guard as a rookie in 2019, taking over for injured G Lane Taylor in Week 3.
- » Was named to the PFWA All-Rookie team, only the second Packers guard to be selected since 1974 (Daryn Colledge, 2006).
- guard to be selected since 19/4 (Daryn Colledge, 2006).

 *Helped clear the way for BA Aaron Jones, who posted a career-high
 1,084 rushing yards and a career-best 16 rushing TDs, which was
 tied for the NFL lead in 2019 and was the second most in team
 history behind only FB Jim Taylor (19 in 1962).

 *Selected by the Packers in the second round (No. 44 overall) of the
- » Selected by the Packers in the second round (No. 44 overall) of the 2019 NFL Draft, becoming just the second Mississippi State offensive lineman since 2000 to be selected in the first two rounds
- of the draft (Packers T Derek Sherrod, first round, 2011).

 » Played in 49 career contests with 34 starts at Mississippi State, opening games at four different positions on the offensive line (26 at C, five at LT, two at LG, one at RT).
- Earned first-team All-America honors from The Athletic as a senior and was the recipient of the Kent Hull Trophy, awarded annually to the top offensive lineman in the state of Mississippi.

2020 SEASON: Has started all 12 games, opening 10 at LG, one at C and one at RT...ls the first Green Bay offensive lineman to start a game at guard, center and tackle in the same season since the 1970 AFL-NFL merger... Has seen action at four different spots on the line this season (LT, LG, C, RT)... Has helped the Packers rank No. 1 in scoring (31.6 ppg) and time of possession (32:49), No. 2 in total offense (396.6 ypg), sacks allowed (14) and yards per play (6.28), No. 5 in passing offense (272.4 ypg), No. 3 in giveaways (nine), No. 4 in third-down percentage (47.9), tied for No. 8 in rushing offense (124.2 ypg) and No. 10 in rushing average (4.53)... At Minnesota (Sept. 13): Started at RT for the first time in his career, appearing on the first 32 snaps of the game there before moving back to LG after an injury to Lucas Patrick (shoulder). Played the final 46 snaps of the game at LG, helping the Packers register their first zero-sack game against the Vikings since Oct. 24, 2010, and their first game in franchise history with 40-plus points, 500-plus yards, 30-plus first downs and no turnovers. Blocked for UB Aaron Rodgers as he connected on 32 of 44 passes for 364 yards and four TDs with no INTs for a 127.5 rating... Vs. Detroit (Sept. 20): Started at LG and played all 73 snaps, helping clear holes for RB Aaron Jones' career-high 168 rushing yards and two TDs on 18 carries (9.3 avg.) as Jones finished with a career-best 236 yards from scrimmage, the third most in a game in franchise history. Part of an offense that racked

total by Green Bay since Dec. 28, 2003, vs. Denver (262 yards on 34 carries). Also was part of a line that allowed just one sack of Rodgers on the afternoon...Al New Orleans (Sept. 27): Started at LG and played all 62 snaps as the line allowed just one sack on the evening and protected Rodgers as he connected on 21 of 32 passes for 283 yards and three TDs for a 124.9 rating...Vs. Atlanta (Oct. 5): Started at LG and played all 63 snaps, helping protect Rodgers as he was sacked just once on the evening and completed 27 of 33 passes for 327 yards and four TDs with no INTS for a 147.5 rating...Alt Tampa Bay (Oct. 18): Started at LG and played all 63 snaps...Alt Houston (Oct. 25): Started at LG and played all 63 snaps...Alt Houston (Oct. 25): Started at LG and played all 63 snaps...Alt Houston (Oct. 25): Started at LG and played all 63 snaps. not on the field for two kneel-downs). Was part of a line that did not allow a sack as Rodgers connected on 23 of 34 passes for 283 yards and four TDs with no INTS (132.4 rating)...Vs. Minnesota (Nov. 1): Started at LG and played all 75 snaps, part of a line that allowed just one sack as Rodgers completed 27 of 41 passes for 291 yards and three TDs with no INTs (110.9 rating)...Alt San Francisco (Nov. 5): Started at LG and played all 64 snaps, taking over at LT in the second half with Billy Turner moving to RT in place of an injured Rick Wagner (knee). Played C for the final four snaps of the game, his first INT-action at the position. Part of a line that allowed just one sack as Rodgers connected on 25 of 31 passes for 305 yards and four 10s with no INTs for a 147.2 rating...Vs. Jacksonville (Nov. 15): Started at LG and played all 65 snaps, part of a line that allowed just one sack as Rodgers connected on 25 of 31 passes for 305 yards and four 10s with no INT for a 147.2 rating...Vs. Jacksonville (Nov. 15): Started at LG and played all 65 snaps, part of a line that allowed only one sack on the day as Rodgers threw for 325 yards and four 10s with no INT for a 147.2 rating... Vs

ELGTON JENKINS' NFL REGULAR SEASON STATISTICS

DATE	TEAM	GP	GS
2019	Packers	16	14
2020	Packers	12	12
NFL TO	OTALS	28	26

ELGTON JENKINS' NFL POSTSEASON STATISTICS

DATE	TEAM	GP	GS
2019	Packers	2	2
NFL TO	OTALS	2	2

Ht: 5-9 | Wt: 208 | Born: December 2, 1994 | NFL Games Played/Started: 50/38 | Acquired: D5b-17

AT A GLANCE ...

- » Has scored 28 total TDs since 2019, No. 2 in the league over that span behind only Titans RB Derrick Henry (30).
- Was tied for the NFL lead in rushing TDs (16) in 2019, the second most in team history behind only FB Jim Taylor (19 in 1962), and was tied for the league lead with 19 total TDs, which tied for the second most in franchise annals behind only RB Ahman Green (20
- » Including playoffs, posted a team-record 23 TDs last season
- roughly brayons, business a team-record 23 roles has season, topping Green's single-season franchise high of 22 TDs in 2003. Rushed for 28 TDs from 2017-19, the most ever by a Packer in his first three seasons in the NFL
- Is one of only five RBs in league history to post 2,000-plus rushing yards and 25-plus rushing TDs with an average of 5-plus yards per carry in their first three seasons (Paul Lowe, Gale Sayers, Jim Brown, Larry Johnson).
- Ranked No. 1 in the league in yards per carry (5.47) in 2018, the first Packer to lead the league in the category since the NFL went to a 16-game schedule in 1978.
- » His average of 5.47 vards per carry in 2018 was the second-best single-season mark in franchise history among Packers with 100plus carries behind only RB Gerry Ellis (5.49 in 1985).
- Finished his career at Texas-El Paso ranked No. 1 in school history in rushing yards (4,114) and 100-yard rushing games (17), No. 2 in rushing touchdowns (33) and all-purpose yards (4,760), and No. 3 in rushing attempts (658) and points (240).

2020 SEASON: Has started all nine games he has appeared in and has posted 754 rushing yards and seven TDs on 145 carries (5.2 has posted 754 rushing yards and seven TDs on 145 carries (5.2 avg.)...Ranks No. 8 in the league in rushing yards and is tied for No. 10 in the NFL in rushing TDs...Has two TD runs of 75-plus yards this season, the first player in franchise history to accomplish that feat in a single season...Among players with five-plus rushing TDs, ranks No. 1 in the NFL with an average of 25.0 yards per rushing TD...Among RBs with 125-plus rushing attempts, ranks No. 2 in the league in yards per carry...Also ranks No. 3 on the team with 36 receptions for 279 yards (7.8 avg.) and two TDs, giving him nine total TDs on the season...Ranks No. 5 in the league among RBs with 1,033 yards from scrimmage, his second consecutive season with 1,000-plus from scrimmage, his second consecutive season with 1,000-plus yards as he becomes the first Green Bay RB to do so since Eddie yards as he bedwines the first offers have not to do so line budies Lacy (2013-14). Among RBs with 125-plus touches, ranks No. 3 in the NFL in yards per touch (5.7 avg.)... Was inactive for two games (calf)... At Minnesota (Sept. 13): Posted 66 rushing yards and a TD on 16 carries (4.1 avg.) along with four receptions for 10 yards (2.5 avg.). Scored from 5 yards out with 3:19 remaining in the argae, a with a lord to a weight a TD is each of his last. To yards (2.5 avg.). Scored from 5 yards out with 3.15 remaining in the game, giving him at least one rushing TD in each of his last four games against Minnesota as he matched the longest streak against the Vikings in team history (Paul Hornung, Elijah Pitts, Eddie Lacy)... Vs. Detroit (Sept. 20): Finished with a career-high 168 yards and two TDs on 18 carries (9.3 avg.), and added 68 acresser. yards and a TD on four catches (17.0 avg.), giving him a career-high 236 yards from scrimmage, the third most in a game in team

history behind only Billy Howton (257 on Oct. 21, 1956) and Don Hutson (237 on Nov. 21, 1943). Became the first player in franchise history to have two games with 225-plus yards from scrimmage (226 at Kansas City on Oct. 27, 2019). On the opening scrimmage (226 at Kansas City on Oct. 27, 2019). On the opening play from scrimmage in the second half, took it up the middle for a 75-yard TD run vs. Dallas on Oct. 24, 2004. Became the first player in team history to post 150-plus rushing yards, two-plus rushing TDs, 65-plus receiving yards and a receiving TD in a game. Was just the fifth NFL player since the 1970 AFL-NFL merger to hit those marks in a single game (Delvin Williams, 1976; Franco Harris, 1979; Priest Holmes, 2002; Chris, Johnson, 2009). At New Orleans (Sant 27), Led the team with 50 rushing 1970, Franco Harlis, 1973, Friest Hollines, 2002, Clinis, Joinisoni, 2009)...AR New Orleans (Sept. 27): Led the team with 69 rushing yards and a TD on 16 carries (4.3 avg.), giving him a rushing TD in each of the first three games, the first Green Bay RB to do since Brent Fullwood in 1989. Added two receptions for 17 yards (8.5 avg.)...Vs. Atlanta (Oct. 5): Posted a team-high 71 rushing yards on 15 carries (4.7 avg.) and added five receptions for 40 yards (8.0 avg.) and a TD. Scored on a 6-yard reception in the first quarter, giving him at least one TD in each of the first four first quarter, giving him at least one TD in each of the first four games. Became just the fifth Packer since 1950 to score a TD in each of the first four games of the season (Billy Howton, 1952; Donny Anderson, 1971; Bill Schroeder, 2001; Jordy Nelson, 2016). On Green Bay's opening drive, had a 23-yard run up the middle to the Atlanta 6 and then hauled in a 6-yard TD pass from OB Aaron Rodgers two plays later. At Tampa Bay (Oct. 18): Rushed for 15 yards and a TD on 10 carries (1.5 avg.) and added three receptions for 26 yards (8.7 avg.). Scored on a 1-yard run late in the first quarter, giving him a TD in every game this season as he became the first player in team history to score a TD in each of the first five names since Howton in 1952. At Houston (Oct. of the first five games since Howton in 1952... At Houston (Oct. 25): Inactive (calf)...Vs. Minnesota (Nov. 1): Inactive (calf)...At San Francisco (Nov. 5): Returned after missing two games due San Francisco (Nov. 5): Returned after missing two games due to injury, starting and appearing on 40 snaps. Posted a team-high 58 rushing yards on 15 carries (3.9 avg.), with five receptions for 21 yards (4.2 avg.)...Vs. Jacksonville (Nov. 15): Started and led the team with 46 rushing yards on 13 carries (3.5 avg.) along with five receptions for 49 yards (9.8 avg.)...At Indianapolis (Nov. 22): Paced the team with 41 yards rushing and a TD on 10 carries (4.1 avg.) along with four receptions for 30 yards (7.5 avg.). Scored on a run up the middle from 2 yards out with just under 10 minutes remaining in the second quarter...Vs. Chicago (Nov. 29): Led the team with 90 rushing yards on 17 carries (5.3 avg.), including 33 yards on five carries (6.6 avg.) on Green Bay's opening possession...Vs. Philadelphia (Dec. 6): Led the team with 130 rushing yards on just 15 carries (8.7 avg.), highlighted by a career-long 77-yard TD run in the fourth quarter as he became the first player in franchise history to post two TD runs of became the first player in franchise history to post two TD runs of 75-plus yards in a season. It marked the second time in his career (145/15 vs. Miami in 2018) that he rushed for 125-plus yards on 15 or fewer attempts, joining QB Tobin Rote as the only Packers to have two such games since 1950.

REGULAR SEASON COMPARISON: RECEIVING - DETROIT LIONS

DATE OPP	W/L GP/GS	REC	YDS.	AVG.	TD	LG	TGTS	YAC
11/6/17 GB vs. DET	L S	2	-1	-0.5	0	2	5	8
10/7/18 GB @ DET	L P	2	19	9.5	0	12	3	18
10/14/19 GB vs. DET	W S	4	13	3.3	0	9	7	11
12/29/19 GB @ DET	W S	2	43	21.5	0	31	6	40
9/20/20 GB vs. DET	W S	4	68	17.0	1	30	8	35
TOTALS	3/2 5/4	14	142	10.1	1	31	29	112

REGULAR SEASON COMPARISON: RUSHING - DETROIT LIONS

DATE OPP	W/L GP/GS	CAR	YDS.	AVG.	TD	LG
11/6/17 GB vs. DET	L S	5	12	2.4	0	4
10/7/18 GB @ DET	L P	7	40	5.7	0	18
10/14/19 GB vs. DET	W S	11	47	4.3	0	9
12/29/19 GB @ DET	W S	25	100	4.0	0	14
9/20/20 GB vs. DET	W S	18	168	9.3	2	75t
TOTALS	3/2 5/4	66	367	5.6	2	75T

AAR	ON JONE	S' NFL R	EGUL	.AR SE	ASON RU	ISHING/	RECEI	VING	STATIS	STICS					
	RUSHING RECEIVING														
DATE	TEAM	GP	GS	NO.	YDS.	AVG.	LG	TD	NO.	YDS.	AVG.	LG	TD		
2017	Packers	12	4	81	448	5.5	46t	4	9	22	2.4	9	0		
2018	Packers	12	8	133	728	5.5	67	8	26	206	7.9	24t	1		
2019	Packers	16	16	236	1,084	4.6	56t	16	49	474	9.7	67t	3		
2020	Packers	10	10	145	754	5.2	77t	7	36	279	7.8	30	2		
NFL TO	OTALS	50	38	595	3,014	5.1	77t	35	120	981	8.2	67t	6		

AAR	ON JONES	S' NFL P	OSTS	EASON	RUSHIN	IG/RECE	IVING	STA	TISTICS	i					
	RUSHING RECEIVING														
DATE	TEAM	GP	GS	NO.	YDS.	AVG.	LG	TD	NO.	YDS.	AVG.	LG	TD		
2019	Packers	2	2	33	118	3.6	23	3	6	31	5.2	9t	1		
NFL TO	OTALS	2	2	33	118	3.6	23	3	6	31	5.2	9t	1		

SINGLE-GAME HIGHS: RUSHING/RECEIVING

Rush Attempts 25 at Detroit Lions, Dec 29, 2019

23 at Minnesota Vikings, Dec 23, 2019

23 at winnessota viknigs, Dec 23, 2019 ...1 more at 23. 168 vs. Detroit Lions, Sep 20, 2020 154 at Minnesota Vikings, Dec 23, 2019 77t vs. Philadelphia Eagles, Dec 06, 2020 75t vs. Detroit Lions, Sep 20, 2020 **Rushing Yards** Longest Runs

Rushing TDs 4 at Dallas Cowboys, Oct 06, 2019

3 vs. Carolina Panthers, Nov 10, 2019 Receptions 7 at Kansas City Chiefs, Oct 27, 2019 7 at Dallas Cowboys, Oct 06, 2019 159 at Kansas City Chiefs, Oct 27, 2019 **Receiving Yards**

75 at Dallas Cowboys, Oct 06, 2019

Longest Receptions

50 at Kansas City Chiefs, Oct 27, 2019 2 at Kansas City Chiefs, Oct 27, 2019 1 vs. Atlanta Falcons, Oct 05, 2020 Receiving TDs ..3 more at 1.

All-purpose yards

236 vs. Detroit Lions, Sep 20, 2020 226 at Kansas City Chiefs, Oct 27, 2019 Miscellaneous Tackles 1 at Minnesota Vikings, Dec 23, 2019 Most TDs

4 at Dallas Cowboys, Oct 06, 2019 3 vs. Detroit Lions, Sep 20, 2020

67t at Kansas City Chiefs, Oct 27, 2019

...1 more at 3.

100-YARD RECEIVING GAMES (1): REGULAR SEASON

	TE ILEGEITING OA	(:): 1 1 2 2 2 2	AIT OLAGOIT			
DATE	TEAM	NO.	YDS.	AVG.	LG	TD
10/27/19	at Chiefs	7	159	22.7	67t	2
100-YAI	RD RUSHING GAM	ES (10): REGULA	AR SEASON			
DATE	TEAM	ATT.	YDS.	AVG.	LG	TD
10/08/17	at Cowboys	19	125	6.6	22	1
10/22/17	SAINTS	17	131	7.7	46t	1
11/11/18	DOLPHINS	15	145	9.7	67	2
09/15/19	VIKINGS	23	116	5.0	15	1
10/06/19	at Cowboys	19	107	5.6	18t	4
12/08/19	WASHINGTON	16	134	8.4	42	1
12/23/19	at Vikings	23	154	6.7	56t	2
12/29/19	at Lions	25	100	4.0	14	0
09/20/20	LIONS	18	168	9.3	75t	2
12/06/20	EAGLES	15	130	8.7	77t	1

2020 GAME-BY-GAME REGULAR SEASON STATISTICS (PACKERS)

				RUS	SHING									
DATE	OPPONENT	P/S	NO.	YDS.	AVG.	LG	TD	NO.	YDS.	AVG.	LG	TD	W/L	SCORE
09/13	at Vikings	S	16	66	4.1	15	1	4	10	2.5	6	0	W	43-34
09/20	Lions	S	18	168	9.3	75t	2	4	68	17.0	30	1	W	42-21
09/27	at Saints	S	16	69	4.3	19	1	2	17	8.5	12	0	W	37-30
10/05	Falcons	S	15	71	4.7	23	0	5	40	8.0	23	1	W	30-16
10/18	at Buccaneers	S	10	15	1.5	7	1	3	26	8.7	20	0	L	10-38
10/25	at Texans			W	35-20									
11/01	Vikings					GAME	INACTI	IVE/INJUR	łΥ				L	22-28
11/05	at 49ers	S	15	58	3.9	11	0	5	21	4.2	15	0	W	34-17
11/15	Jaguars	S	13	46	3.5	20	0	5	49	9.8	14	0	W	24-20
11/22	at Colts	S	10	41	4.1	15	1	4	30	7.5	14	0	L	31-34+
11/29	Bears	S	17	90	5.3	16	0	1	0	0.0	0	0	W	41-25
12/06	Eagles	S	15	130	8.7	77t	1	3	18	6.0	9	0	W	30-16
2020 TOTALS		10-10	145	754	5.2	77t	7	36	279	7.8	30	2	9-3	

+ - Overtime

Ht: 6-3 | Wt: 288 | Born: September 26, 1996 | NFL Games Played/Started: 26/7 | Acquired: D5-19

AT A GLANCE ...

- » Last name is pronounced kee-kee.
- » Played in 14 games as a rookie and posted 11 tackles (seven solo) and a QB pressure. Also saw action in both playoff contests and recorded three tackles (all solo), including a tackle for a loss.
- » Moved into the starting lineup early in his sophomore campaign and went on to start the final 35 games of his career. Did not miss a game at Texas A&M, appearing in all 52 contests from 2015-18.
- » Started all 13 games for the Aggies as a senior in 2018 and led the team with a career-high seven sacks. Ranked No. 2 on the team with a career-hest 11 tackles for a loss.
- » Earned all-state honors as a senior at George Ranch High School in Richmond, Texas, after recording 60 tackles, 10 tackles for a loss and five sacks

2020 SEASON: Has played in all 12 games with seven starts, recording 21 tackles (12 solo), four sacks, three tackles for a loss, five quarterback hits, one forced fumble and one pass defensed...Currently tied for No. 2 on the team in sacks...At Minnesota (Sept. 13): Made his first NFL start, appearing or 29 snaps on defense and three snaps on special teams...Vs. Detroit (Sept. 20): Started and played on 35 defensive snaps and three special teams snaps, making two tackles (both solo). Late in the first quarter, shed T Tyrell Crosby's block to drop RB Adrian Peterson for no gain Stood up 6 Oday Aboushi sardy in the third quarter to again stop Peterson for no gain...At New Orleans (Sept. 27): Played on 28 snaps on defense and seven on special teams, recording two tackles (both solo), one tackle for a loss,

one pass defensed, one forced fumble and a team-leading two sacks. Early in the second quarter, ran a stunt with LB Rashan Gary to beat G Andrus Peat and strip-sack QB Drew Brees, the first sack and first forced fumble of his NFL career. Late in the second quarter, got past Peat for a second time to drop Brees for a 7-yard sack on first down. Four plays later, got a hand up to deflect a pass from Brees over the middle and record the first pass defensed of his career... Vs. Atlanta (Oct. 5): Started and appeared on 35 defensive snaps, making three tackles (all solo). Also played three snaps on special teams...**At Tampa Bay (Oct.** 18): Started and recorded a career-high six tackles (all assisted) while appearing on 37 defensive plays. Also appeared on eight plays on special teams...At Houston (Oct. 25): Recorded one assisted tackle while appearing on 30 defensive snaps. Also played eight snaps on special teams... Vs. Minnesota (Nov. 1): Started and played 16 snaps on defense and five snaps on special teams...At San Francisco (Nov. 5): Started and appeared on 33 defensive snaps, recording an assisted tackle and a QB hit. Also played five snaps on special teams...Vs. Jacksonville (Nov. 15): Started and played 14 defensive snaps and 10 special teams snaps... At Indianapolis (Nov. 22): Made two tackles (both solo) while appearing on 31 defensive snaps. Also played nine snaps on special teams...Vs. Chicago (Nov. 29): Saw action on 19 plays on defense and three plays on special teams...Vs. Philadelphia (Dec. 6): Finished with four tackles (three solo), two quarterback hits, a career-high two tackles for a loss and a team-leading two sacks, registering his second multi-sack game of the season. Late in the first quarter, blew by G Jason Peters to take down QB Carson Wentz on third-and-long, forcing a punt. On Philadelphia's last drive of the first half, again beat Peters up the middle to drop Wentz for a 6-yard sack.

REGULAR SEASON COMPARISON: DEFENSIVE - DETROIT LIONS

	TACKLES														
DATE	OPP	W/L	GP/GS	TOT	SOLO	ASST	SACK	YDS.	INT	TFL	PD	QBH	TD	FF	FR
12/29/1	9 GB @ DET	W	Р	1	1	0	0.0	0	0	0	0	0	0	0	0
9/20/20	GB vs. DET	W	S	2	2	0	0.0	0	0	0	0	0	0	0	0
TOTALS	3	2/0	2/1	3	3	0	0.0	0	0	0	0	0	0	0	0

KING	KINGSLEY KEKE'S NFL REGULAR SEASON DEFENSIVE STATISTICS																								
				TACKLES							INTERCEPTIONS					0.	ST					MISC			
DATE	TEAM	GP 0	S TK	S	Α	TFL	YDS	SK	YDS	QBH	NO	YDS	LG	TD	PD	FF	FR	YDS	TK	S	Α	FF	FR	S	Α
2019	Packers	14	0 11	7	4	0	0	0.0	0.0	1	0	0	0	0	0	0	0	0	0	0	0	0	0	0	0
2020	Packers	12	7 21	12	9	3	21	4.0	27.0	5	0	0	0	0	1	1	0	0	0	0	0	0	0	0	0
NFL T	OTALS	26	7 32	19	13	3	21	4.0	27.0	6	0	0	0	0	1	1	0	0	0	0	0	0	0	0	0

KING	KINGSLEY KEKE'S NFL POSTSEASON DEFENSIVE STATISTICS																									
				TACKLES							INTERCEPTIONS					0.	ST					MI	SC			
DATE	TEAM	GP	GS 1	TK	S	Α	TFL	YDS	SK	YDS	QBH	NO	YDS	LG	TD	PD	FF	FR	YDS	TK	S	Α	FF	FR	S	Α
2019	Packers	2	0	3	3	0	1	1	0.0	0.0	0	0	0	0	0	0	0	0	0	0	0	0	0	0	0	0
NFL TOTALS 2 0		0	3	3	0	1	1	0.0	0.0	0	0	0	0	0	0	0	0	0	0	0	0	0	0	0	0	

SINGLE-GAME HIGHS: DEFENSIVE

Total Tackles 6 at Tampa Bay Buccaneers, Oct 18, 2020 4 vs. Philadelphia Eagles, Dec 06, 2020 ...1 more at 4.

2.0 vs. Philadelphia Eagles, Dec 06, 2020

Passes Defensed 2.0 at New Orleans Saints, Sep 27, 2020 1 at New Orleans Saints, Sep 27, 2020 Forced Fumbles 1 at New Orleans Saints, Sep 27, 2020 Tackles For Loss 2 vs. Philadelphia Eagles, Dec 06, 2020

1 at New Orleans Saints, Sep 27, 2020

© 2020 GREEN BAY PACKERS

Sacks

17

					T	ACKL	.ES			INT	ERC	EPT	ION	S	0.	FUM	В		ST			MIS	C		
DATE	OPPONENT	P/S	TK	SI	SK	YDS	TFL	YDS	QBH	NO	YDS	LG	TD	PD	FF	FR Y	DS	TK S	Α	FF	FR	S	Α	W/L	SCORE
09/13	at Vikings	S	0	0 (0.0	0.0	0	0	0	0	0	0	0	0	0	0	0	0 0	0 (0	0	0	0	W	43-34
09/20	Lions	S	2	2 (0.0	0.0	0	0	0	0	0	0	0	0	0	0	0	0 0	0 (0	0	0	0	W	42-21
09/27	at Saints	Р	2	2 (2.0	13.0	1	7	2	0	0	0	0	1	1	0	0	0 0	0 (0	0	0	0	W	37-30
10/05	Falcons	S	3	3 (0.0	0.0	0	0	0	0	0	0	0	0	0	0	0	0 0	0 (0	0	0	0	W	30-16
10/18	at Buccaneers	S	6	0 6	0.0	0.0	0	0	0	0	0	0	0	0	0	0	0	0 0	0 (0	0	0	0	L	10-38
10/25	at Texans	Р	1	0 .	0.0	0.0	0	0	0	0	0	0	0	0	0	0	0	0 0	0 (0	0	0	0	W	35-20
11/01	Vikings	S	0	0 (0.0	0.0	0	0	0	0	0	0	0	0	0	0	0	0 0	0 (0	0	0	0	L	22-28
11/05	at 49ers	S	1	0 .	0.0	0.0	0	0	1	0	0	0	0	0	0	0	0	0 0	0 (0	0	0	0	W	34-17
11/15	Jaguars	S	0	0 (0.0	0.0	0	0	0	0	0	0	0	0	0	0	0	0 0	0 (0	0	0	0	W	24-20
11/22	at Colts	Р	2	2 (0.0	0.0	0	0	0	0	0	0	0	0	0	0	0	0 0	0 (0	0	0	0	L	31-34+
11/29	Bears	Р	0	0 (0.0	0.0	0	0	0	0	0	0	0	0	0	0	0	0 0	0 (0	0	0	0	W	41-25
12/06	Eagles	Р	4	3 -	2.0	14.0	2	14	2	0	0	0	0	0	0	0	0	0 0	0 (0	0	0	0	W	30-16
2020 T	OTALS	12-7	21	12 9	4.0	27.0	3	21	5	0	0	0	0	1	1	0	0	0 0	0	0	0	0	0	9-3	

^{+ -} Overtime

Ht: 6-3 | Wt: 200 | Born: May 5, 1995 | NFL Games Played/Started: 37/32 | Acquired: D2a-17

AT A GLANCE ...

- » Among NFL cornerbacks who have played 250-plus snaps this season, has been targeted the seventh-fewest times (26), according to Sportrader.
- » Appeared in 15 games with 14 starts in 2019 and posted career highs across the board with 59 tackles (45 solo), a sack, a teamleading five interceptions (tied for No. 4 in the NFL) and 18 passes defensed (No. 2 on the team).
- bereitset (NL). 2011 the team).
 In 2018, started all six games he appeared in during a season shortened by groin and hamstring injuries. Recorded 22 tackles (16 soot), a tackle for a loss, an interception, a fumble recovery and a pass defensed.
- » Appeared in nine games with five starts as a rookie in 2017, registering 31 tackles (23 solo), a tackle for a loss and eight passes defensed before being placed on injured reserve (shoulder) on Dec.
- » Played in all 48 games with 35 starts in his four seasons at Washington and registered 165 tackles (107 solo), 8½ tackles for a loss, six interceptions, 28 passes defensed, two forced fumbles and two fumble recoveries. Earned honorable mention All-Pacific-12 recognition as a lunior and senior.
- » Started all 14 games at cornerback as a senior in 2016 as he helped the Huskies to their first conference title since 2000 and their first College Football Playoff berth.
- » Won the Tyee Sports Council Community Service Award at the team's postseason banquet and was an honorable mention Academic All-Pac-12 selection in 2016.

2020 SEASON: Has started seven games and missed five due to injury (quadricep)...Registered 27 tackles (20 solo) and three passes defensed...At Minnesota (Sept. 13): Tied for No. 2 on the team with four solo tackles as part of a five-tackle performance and played in 51 of 52 defensive snaps, the third most on the defense and a game high for the secondary...Vs. Detroit (Sept. 20): Played 53 snaps and tied for No. 2 on the team with four tackles (three solo)...At New Orleans (Sept. 27): Saw action on all 61 defensive snaps, registering four tackles (three solo)...Vs. Atlanta (Oct. 5): Saw action on 30 plays and registered three tackles (two solo) before a quadricep injury ended his day after halftime...At Tampa Bay (Oct. 18): Inactive (quadricep)...Vs. Minnesota (Nov. 1): Inactive (quadricep)...Vs. Minnesota (Nov. 1): Inactive (quadricep)...Vs. Jacksonville (Nov. 15): Inactive (quadricep)...St. acksonville (Nov. 15): Inactive (quadricep)...St. acksonville (Nov. 15): Inactive (quadricep)...St. acksonville (Nov. 29): Played on 66 of a possible 68 defensive snaps and posted four tackles (three solo) and a season-best three passes defensed...Vs. Philadelphia (Dec. 6): Started and played 59 of 62 snaps, finishing with five tackles (all solo).

REGULAR SEASON COMPARISON: DEFENSIVE - DETROIT LIONS

			1	ACKLES								N	IISC	
DATE OPP	W/L	GP/GS	TOT	SOLO	ASST	SACK	YDS.	INT	TFL	PD	QBH	TD	FF	FR
11/6/17 GB vs. DET	L	S	4	3	1	0.0	0	0	0	2	0	0	0	0
10/7/18 GB @ DET	L	S	8	6	2	0.0	0	0	0	1	0	0	0	0
10/14/19 GB vs. DET	W	S	4	2	2	0.0	0	0	0	1	0	0	0	0
12/29/19 GB @ DET	W	S	3	2	1	0.0	0	0	0	1	0	0	0	0
9/20/20 GB vs. DET	W	S	4	3	1	0.0	0	0	0	0	0	0	0	0
TOTALS	3/2	5/5	23	16	7	0.0	0	0	0	5	0	0	0	0

KEVI	N KING'	'S NFL REC	3UL	AR	SEA	SC) N	DEFI	ENS	SIVE	ST	AΤΙ	STI	cs												
							TAC	KLES				IN	TERC	EPT	ION	S	0.	FU	MB			ST			MIS	SC
DATE	TEAM	GP	GS	TK	S	Α	TFL	YDS	SK	YDS	QBH	NO	YDS	LG	TD	PD	FF	FR	YDS	TK	S	A F	FF I	FR	S	Α
2017	Packers	9	5	31	23	8	1	4	0.0	0.0	0	0	0	0	0	8	0	0	0	1	1	0	0	0	0	0
2018	Packers	6	6	22	16	6	1	2	0.0	0.0	0	1	0	0	0	3	0	1	0	1	1	0	0	0	0	0
2019	Packers	15	14	59	45	14	4	4	1.0	2.0	0	5	54	39	0	17	1	0	0	0	0	0	0	0	0	0
2020	Packers	7	7	32	25	7	0	0	0.0	0.0	0	0	0	0	0	3	0	0	0	0	0	0	0	0	0	0
NFL TO	DTALS	37	32	144	109	35	6	10	1.0	2.0	0	6	54	39	0	31	1	1	0	2	2	0	0	0	0	0

KEV	IN KING'	S NFL POS	TSI	EA:	sc	N	DE	FEN	SIV	E S	ΓΑΤΙ	STI	ıcs													
							T.	ACKL	ES			IN	TERC	EPT	ION	S	0.	. FU	МВ			ST			MI	SC
DATE	TEAM	GP	GS	TK	S	Α	TFL	YDS	SK	YDS	QBH	NO	YDS	LG	TD	PD	FF	FR	YDS	TK	S	Α	FF	FR	S	Α
2019	Packers	2	2	7	5	2	0	0	0.0	0.0	0	0	0	0	0	3	0	0	0	0	0	0	0	0	0	0
NFL T	OTALS	2	2	7	5	2	0	0	0.0	0.0	0	0	0	0	0	3	0	0	0	0	0	0	0	0	0	0

SINGLE-GAME HIGHS: DEFENSIVE

Total Tackles 8 vs. Denver Broncos, Sep 22, 2019

8 at Detroit Lions, Oct 07, 2018 1.0 at Chicago Bears, Sep 05, 2019 Sacks Passes Defensed 4 vs. Philadelphia Eagles, Sep 26, 2019

3 vs. Chicago Bears, Nov 29, 2020

...1 more at 3. 1 at Dallas Cowboys, Oct 06, 2019 Forced Fumbles

1 vs. San Francisco 49ers, Oct 15, 2018 Fumble Recoveries

1 at Minnesota Vikings, Dec 23, 2019 Tackles For Loss

1 vs. Carolina Panthers, Nov 10, 2019 ...4 more at 1.

Interceptions 1 at Minnesota Vikings, Dec 23, 2019

1 at New York Giants, Dec 01, 2019

...4 more at 1.

Interception Return Yards 39 at Minnesota Vikings, Dec 23, 2019 15 at Dallas Cowboys, Oct 06, 2019 1 vs. San Francisco 49ers, Oct 15, 2018 1 vs. Chicago Bears, Sep 28, 2017 Special Teams Tackles

					T.	ACKL	.ES			INT	ERC	ЕРТ	ION	S	0.	FUMB		S	T		MIS	C		
DATE	OPPONENT	P/S	TK	SI	SK	YDS	TFL	YDS	QBH	NO	YDS	LG	TD F	PD	FF F	R YDS	TK	SA	FF	FR	S	Α	W/L	SCORE
09/13	at Vikings	S	5	4	0.0	0.0	0	0	0	0	0	0	0	0	0	0 0	0	0 0	0	0	0	0	W	43-34
09/20	Lions	S	4	3	0.0	0.0	0	0	0	0	0	0	0	0	0	0 0	0	0 0	0	0	0	0	W	42-21
09/27	at Saints	S	4	3 .	0.0	0.0	0	0	0	0	0	0	0	0	0	0 0	0	0 0	0	0	0	0	W	37-30
10/05	Falcons	S	3	2	0.0	0.0	0	0	0	0	0	0	0	0	0	0 0	0	0 0	0	0	0	0	W	30-16
10/18	at Buccaneers								G/	ME	INAC	TIVE	/IN	JUI	RY								L	10-38
10/25	at Texans								GΑ	ME	INAC	TIVE	/IN	JUI	RY								W	35-20
11/01	Vikings								GΑ	ME	INAC	TIVE	/IN	JUI	RY								L	22-28
11/05	at 49ers								G/	ME	INAC	TIVE	/IN	JUI	RY								W	34-17
11/15	Jaguars								GΑ	ME	INAC	TIVE	/IN	JUI	RY								W	24-20
11/22	at Colts	S	7	5 2	0.0	0.0	0	0	0	0	0	0	0	0	0	0 0	0	0 0	0	0	0	0	L	31-34+
11/29	Bears	S	4	3 .	0.0	0.0	0	0	0	0	0	0	0	3	0	0 0	0	0 0	0	0	0	0	W	41-25
12/06	Eagles	S	5	5 (0.0	0.0	0	0	0	0	0	0	0	0	0	0 0	0	0 0	0	0	0	0	W	30-16
2020 T	OTALS	7-7	32	25	0.0	0.0	0	0	0	0	0	0	0	3	0	0 0	0	0 0	0	0	0	0	9-3	

^{+ -} Overtime

Ht: 6-2 | Wt: 235 | Born: August 31, 1992 | NFL Games Played/Started: 80/61 | Acquired: FA-20

AT A GLANCE ...

- » Played in 73 games with 54 starts for the Cleveland Browns over six seasons (2014-19) and registered 463 tackles (288 solo), 111/2 sacks, two interceptions, 17 passes defensed, four forced fumbles and three fumble recoveries
- » Voted a Browns defensive captain by teammates for three consecutive seasons (2017-19).
- » Registered the most solo tackles (171) and the second-most tackles (281) in the NFL from 2016-17 (Seattle LB Bobby Wagner, 300), according to Sportradar.
- According to Sportradar, was the only player in the NFL to rank in the top five in the league in tackles in both 2016 and 2017
- » Started 38 consecutive games from the beginning of his sophomore year to the end of his senior season at the University of lowa and was named defensive captain for each of his final two

2020 SEASON: Has started all seven games he has appeared in, recording 57 tackles (36 solo), one interception and two passes defensed...Currently ranks No. 1 on the team in total tackles...Was placed on injured reserve on Oct. 3...Activated from injured reserve; designated for return on Nov. 14...At Minnesota (Sept. 13): Logged his first start in a Green Bay

uniform, leading the Packers with 12 tackles (six solo) while appearing on all 52 defensive plays. Also appeared on three plays on special teams...**Vs. Detroit (Sept. 20)**: Started and played all on special teams...Vs. Detroit (Sept. 20): Started and played all 59 defensive snaps and five snaps on special teams, finishing with a team-high 12 tackles (10 solo). Marked his third career game with at least 10 solo tackles and first since notching 10 solo tackles at Pittsburgh (Jan. 1. 2017)...At New Orleans (Sept. 27): Started and played on 17 defensive snaps, recording three tackles (all solo) before exiting with a shoulder injury sustained midway through the second quarter. Also played two snaps on special teams...Vs. Jacksonville (Nov. 15): Returned to action after missing five games, starting and leading the team with seven tackles (four solo) while playing all 64 defensive snaps. Also got in on five snaps on special teams...At Indianapolis (Nov. 22): Started and logged a team-leading 11 tackles (six solo) and his first interception since Oct. 21, 2018. Midway through the second quarter, picked off QB Phillip Rivers at the IND 37, a pass that was tipped at the line by DL Billy Winn, and registered an 8-vard was tipped at the line by DL Billy Winn, and registered an 8-yard return...Vs. Chicago (Nov. 29): Started and notched five tackles (two solo) and one pass defensed while playing all 68 defensive snaps. Also got in on three special teams plays. Late in the first quarter, got a hand in to break up a 0B Mitchell Trubisky pass intended for TE Cole Kmet to prevent a touchdown on second-and-goal...Vs. Philadelphia (Dec. 6): Started and led the team with seven tackles (five solo) while playing all 62 defensive snaps. Also played three snaps on special teams.

REGULAR SEASON COMPARISON: DEFENSIVE - DETROIT LIONS

				1	ACKLES								N	/IISC	
DATE	OPP	W/L	GP/GS	TOT	SOLO	ASST	SACK	YDS.	INT	TFL	PD	QBH	TD	FF	FR
11/12/17	CLV @ DET	L	S	7	4	3	1.0	0	0	0	0	1	0	0	0
9/20/20	GB vs. DET	W	S	12	10	2	0.0	0	0	0	0	0	0	0	0
TOTALS		1/1	2/2	19	14	5	1.0	0	0	0	0	1	0	0	0

CHR	ISTIAN	KIRKSEY	'S NF	L R	EGI	JLA	R S	EAS	ON	DEF	ENS	SIV	E S1	ΓΑΊ	ΓIS	TIC	cs									
							TAC	KLES	3			IN	TERC	EPT	ION	S	0.	FU	MB			ST			MI	SC
DATE	TEAM	GP	GS	TK	S	Α	TFL	YDS	SK	YDS	QBH	NO	YDS	LG	TD	PD	FF	FR	YDS	TK	S	Α	FF	FR	S	Α
2014	Browns	16	8	75	41	34	5	15	2.0	7.0	4	0	0	0	0	2	1	0	0	6	6	0	0	0	0	0
2015	Browns	16	5	53	34	19	5	20	3.5	13.0	5	0	0	0	0	1	1	1	0	10	6	4	0	0	0	0
2016	Browns	16	16	143	93	50	11	36	2.5	16.0	7	0	0	0	0	3	0	0	0	5	3	2	0	0	0	0
2017	Browns	16	16	138	86	52	6	19	3.5	13.5	6	0	0	0	0	5	2	1	0	0	0	0	0	0	0	0
2018	Browns	7	7	43	29	14	1	3	0.0	0.0	0	2	17	13	0	5	0	1	8	0	0	0	0	0	0	0
2019	Browns	2	2	11	6	5	2	3	0.0	0.0	0	0	0	0	0	0	0	0	0	0	0	0	0	0	0	0
2020	Packers	7	7	57	36	21	0	0	0.0	0.0	0	1	8	8	0	2	0	0	0	0	0	0	0	0	0	0
NFL TO	OTALS	80	61	520	325	195	30	96	11.5	49.5	22	3	25	13	0	18	4	3	8	21	15	6	0	0	0	0

SINGLE-GAME HIGHS: DEFENSIVE

Total Tackles 17 vs. Tennessee Titans. Oct 22, 2017 16 vs. New England Patriots, Oct 09, 2016 Sacks 1.0 vs. Jacksonville Jaguars, Nov 19, 2017

1.0 at Detroit Lions, Nov 12, 2017 .8 more at 1.0.

Passes Defensed 2 vs. Los Angeles Chargers, Oct 14, 2018 1 vs. Chicago Bears, Nov 29, 2020

.15 more at 1. 1 vs. Jacksonville Jaguars, Nov 19, 2017 Forced Fumbles 1 vs. Tennessee Titans, Oct 22, 2017

...2 more at 1.

1 at Tampa Bay Buccaneers, Oct 21, 2018 **Fumble Recoveries**

1 at Indianapolis Colts, Sep 24, 2017

...1 more at 1.

Tackles For Loss 3 at Pittsburgh Steelers, Jan 01, 2017 2 vs. Tennessee Titans, Sep 08, 2019

.1 more at 2.

Interceptions 1 at Indianapolis Colts, Nov 22, 2020 1 at Tampa Bay Buccaneers, Oct 21, 2018

.1 more at 1.

Interception Return Yards 13 at Tampa Bay Buccaneers, Oct 21, 2018 8 at Indianapolis Colts, Nov 22, 2020 3 vs. Oakland Raiders, Sep 27, 2015 Special Teams Tackles

2 vs. Baltimore Ravens, Nov 30, 2015

...2 more at 2.

						TA	CKL	ES			INT	ERCI	EPT	ION	S	0.	FUMB	Т	S	T		MIS	C		
DATE	OPPONENT	P/S	TK	S	Α	SK	YDS	TFL	YDS (QBH	NO	YDS	LG	TD I	PD	FF I	R YD	ST	KSA	FF	FR	S	Α	W/L	SCORE
09/13	at Vikings	S	12	6	6	0.0	0.0	0	0	0	0	0	0	0	0	0	0	0	000	0	0	0	0	W	43-34
09/20	Lions	S	12	10	2	0.0	0.0	0	0	0	0	0	0	0	0	0	0	0	0 0 0	0	0	0	0	W	42-21
09/27	at Saints	S	3	3	0	0.0	0.0	0	0	0	0	0	0	0	0	0	0	0	0 0 0	0	0	0	0	W	37-30
10/05	Falcons									- 1	NJU	RED	RES	SER\	۷E									W	30-16
10/18	at Buccaneers									- 1	NJU	RED	RES	SER\	۷E									L	10-38
10/25	at Texans									- 1	NJU	RED	RES	SER\	۷E									W	35-20
11/01	Vikings									- 1	NJU	RED	RES	SER\	۷E									L	22-28
11/05	at 49ers									- 1	NJU	RED	RES	SER\	۷E									W	34-17
11/15	Jaguars	S	7	4	3	0.0	0.0	0	0	0	0	0	0	0	0	0	0	0	0 0 0	0	0	0	0	W	24-20
11/22	at Colts	S	11	6	5	0.0	0.0	0	0	0	1	8	8	0	1	0	0	0	0 0 0	0	0	0	0	L	31-34+
11/29	Bears	S	5	2	3	0.0	0.0	0	0	0	0	0	0	0	1	0	0	0	0 0 0	0	0	0	0	W	41-25
12/06	Eagles	S	7	5	2	0.0	0.0	0	0	0	0	0	0	0	0	0	0	0	000	0	0	0	0	W	30-16
2020 T	OTALS	7-7	57	36	21	0.0	0.0	0	0	0	1	8	8	0	2	0	0	0	000	0	0	0	0	9-3	

^{+ -} Overtime

Ht: 6-3 | Wt: 313 | Born: November 4, 1994 | NFL Games Played/Started: 39/18 | Acquired: FA-18

AT A GLANCE ...

- » Appeared in all 16 games with 10 starts in 2019 and registered 36 tackles (19 solo), 11/2 sacks, a forced fumble, a fumble recovery, a QB hit and three QB pressures. Also started both postseason contests and led the defensive line with seven tackles (four solo)
- » Started his rookie season on Green Bay's practice squad before being signed to the active roster on Oct. 6. Played in the final 12 games in 2018 with his five starts coming in the final six weeks of the season, posting 33 tackles (21 solo), a tackle for a loss, four QB pressures and two QB hits.
- Played in 40 games over four seasons at Northwestern, starting the final 39 contests for the Wildcats. Racked up 101 tackles (46 solo), 181/2 tackles for a loss, 31/2 sacks, three passes defensed and two forced fumbles
- » Started all 13 games at DT as a senior, serving as a captain and earning honorable mention All-Big Ten recognition as he helped the Wildcats rank No. 9 in the NCAA in run defense (107.7 ypg).

2020 SEASON: Has played in 11 games with three starts, recording 17 tackles (six solo) and one pass defensed...Was inactive for one contest (shoulder)...At Minnesota (Sept. 13):

Played 23 snaps on defense and 10 snaps on special teams... Vs. Detroit (Sept. 20): Made his first start of the season, seeing action on 33 plays on defense and 11 plays on special teams...At New Orleans (Sept. 27): Started and recorded two tackles (both New Orleans (Sept. 27): Started and recorded two tackles (both assisted) while appearing on 29 defensive snaps and 13 snaps on special teams... Vs. Atlanta (Oct. 5): Started and registered four tackles (one solo) while playing 35 defensive snaps. Also played seven snaps on special teams...At Tampa Bay (Oct. 18): Appeared on nine plays on defense and five plays on special teams before exiting with a shoulder injury...At Houston (Oct. 25): Inactive (shoulder)...Vs. Minnesota (Nov. 1): Posted four tackles (two solo) on 27 defensive snaps. Also played seven snaps on special teams...At San Francisco (Nov. 5): Recorded two stockles (one scal) while appearing on 29 defensive maps. shaps on special teams...Nain Tailland (Nov. 3) needled two tackles (one solo) while appearing on 22 defensive snaps. Also got in on 11 plays on special teams...Vs. Jacksonville (Nov. 15). Recorded two assisted tackles while playing 22 plays on defense. Also got in on 13 special teams snaps...At Indianapolis (Nov. 22): Posted two tackles (one solo) and a pass defensed while appearing on 38 plays. Also got in on 13 special teams plays...Vs. Chicago (Nov. 29): Saw time on 17 defensive plays and nine plays on special teams...Vs. Philadelphia (Dec. 6): Made one solo tackle in 14 snaps of action of defense. Also saw time on 10 special teams plays.

REGULAR SEASON COMPARISON: DEFENSIVE - DETROIT LIONS

			1	ACKLES								N	/IISC	
DATE OPP	W/L	GP/GS	TOT	SOLO	ASST	SACK	YDS.	INT	TFL	PD	QBH	TD	FF	FR
12/30/18 GB vs. DET	L	S	4	4	0	0.0	0	0	0	0	0	0	0	0
10/14/19 GB vs. DET	W	S	2	0	2	0.0	0	0	0	0	0	0	0	0
TOTALS	1/1	2/2	6	4	2	0.0	0	0	0	0	0	0	0	0

TYLE	R LANC	ASTER'S NF	L RI	EGI	JL	AR S	EAS	108	I DE	FEN	SIV	E S	TA	TIS	TIC	s									
						TA	CKLE	S			IN	TERC	EPT	ION	S	0	. FU	MB			ST			MI	SC
DATE	TEAM	GP G	STK	S	Α	TFL	YDS	SK	YDS	QBH	NO	YDS	LG	TD	PD	FF	FR	YDS	ΤK	S	Α	FF	FR	S	Α
2018	Packers	12	5 33	21	12	2	4	0.0	0.0	2	0	0	0	0	0	0	0	0	0	0	0	0	0	0	0
2019	Packers	16 1	0 36	19	17	4	9	1.5	9.0	1	0	0	0	0	0	1	1	0	0	0	0	0	0	0	0
2020	Packers	11	3 17	6	11	0	0	0.0	0.0	0	0	0	0	0	1	0	0	0	0	0	0	0	0	0	0
NFL TO	OTALS	39 1	8 86	46	40	6	13	1.5	9.0	3	0	0	0	0	1	1	1	0	0	0	0	0	0	0	0

TYLE	ER LANC	ASTER'S N	IFL	PO	S	TS	EA	SON	DE	FEN	SIVI	E S	ГАТ	IST	ICS	5										
							Т	ACKL	ES			IN	TERC	EPT	ION	S	0.	. FU	MB			ST			MI	SC
DATE	TEAM	GP	GS	TK	S	Α	TFL	YDS	SK	YDS	QBH	NO	YDS	LG	TD	PD	FF	FR	YDS	TK	S	Α	FF	FR	S	Α
2019	Packers	2	2	7	4	3	0	0	0.0	0.0	0	0	0	0	0	0	0	0	0	0	0	0	0	0	0	0
NFL TO	OTALS	2	2	7	4	3	0	0	0.0	0.0	0	0	0	0	0	0	0	0	0	0	0	0	0	0	0	0

SINGLE-GAME HIGHS: DEFENSIVE

Total Tackles 10 at Chicago Bears, Dec 16, 2018 8 vs. Denver Broncos, Sep 22, 2019 1.0 vs. Carolina Panthers, Nov 10, 2019 Sacks 0.5 at Los Angeles Chargers, Nov 03, 2019

Passes Defensed

1 at Indianapolis Colts, Nov 22, 2020

Forced Fumbles **Fumble Recoveries** Tackles For Loss

1 at Kansas City Chiefs, Oct 27, 2019 1 at Kansas City Chiefs, Oct 27, 2019

1 vs. Washington, Dec 08, 2019 1 vs. Carolina Panthers, Nov 10, 2019

4 more at 1

				T/	ACKL	.ES			INT	ERCE	PT	ION	S	0.	FUM	В	S	T		MIS	C		
DATE	OPPONENT	P/S	TK S	A SK	YDS	TFL \	rds q	ВН	NO Y	YDS	LG	TD I	PD	FF	FR Y	DS	TK S A	FF	FR	S	Α	W/L	SCORE
09/13	at Vikings	Р	0 0	0.0	0.0	0	0	0	0	0	0	0	0	0	0	0	0 0 0	0	0	0	0	W	43-34
09/20	Lions	S	0 0	0.0	0.0	0	0	0	0	0	0	0	0	0	0	0	0 0 0	0	0	0	0	W	42-21
09/27	at Saints	S	2 0	2 0.0	0.0	0	0	0	0	0	0	0	0	0	0	0	0 0 0	0	0	0	0	W	37-30
10/05	Falcons	S	4 1	3 0.0	0.0	0	0	0	0	0	0	0	0	0	0	0	0 0 0	0	0	0	0	W	30-16
10/18	at Buccaneers	Р	0 0	0.0	0.0	0	0	0	0	0	0	0	0	0	0	0	0 0 0	0	0	0	0	L	10-38
10/25	at Texans							GA	ME I	NAC	ΓIVE	/IN	JUI	RY								W	35-20
11/01	Vikings	Р	4 2	2 0.0	0.0	0	0	0	0	0	0	0	0	0	0	0	0 0 0	0	0	0	0	L	22-28
11/05	at 49ers	Р	2 1	1 0.0	0.0	0	0	0	0	0	0	0	0	0	0	0	0 0 0	0	0	0	0	W	34-17
11/15	Jaguars	Р	2 0	2 0.0	0.0	0	0	0	0	0	0	0	0	0	0	0	0 0 0	0	0	0	0	W	24-20
11/22	at Colts	Р	2 1	1 0.0	0.0	0	0	0	0	0	0	0	1	0	0	0	0 0 0	0	0	0	0	L	31-34+
11/29	Bears	Р	0 0	0.0	0.0	0	0	0	0	0	0	0	0	0	0	0	0 0 0	0	0	0	0	W	41-25
12/06	Eagles	Р	11	0.0	0.0	0	0	0	0	0	0	0	0	0	0	0	0 0 0	0	0	0	0	W	30-16
2020 T	OTALS	11-3	17 6	11 0.0	0.0	0	0	0	0	0	0	0	1	0	0	0	0 0 0	0	0	0	0	9-3	

^{+ -} Overtime

Ht: 6-5 | Wt: 227 | Born: December 11, 1995 | NFL Games Played/Started: 23/8 | Acquired: FA-18 (PS-Jax.)

AT A GLANCE ...

- » Played in all 16 games with three starts in 2019 and caught 35 passes for 477 yards (13.6 avg.) and three TDs, with all of his receptions coming in the final 11 contests.
- » Ranked No. 2 on the team in receiving yards and was tied for No. 3 on the team with cover tackles on special teams last season.
- on the team with seven tackles on special teams last season.

 Registered the first 100-yard receiving game of his career in a victory at the N.Y. Giants in Week 13, pacing the team with a
- career-high 103 yards and a TD on three receptions (34.3 avg.).

 Entered the NFL as an undrafted free agent with the Jacksonville Jaguars in May 2018, spending the first 15 weeks of that season on Jacksonville's practice squad before being signed to Green Bay's
- active roster on Dec. 18, 2018.

 Appeared in 48 games with 45 starts at Iowa State and finished his career as the school's all-time leader in receptions (241), receiving yards (3,360) and 100-yard receiving games (12).
- » Became the only player in school history to post 40-plus-receptions and 500-plus receiving yards in four consecutive seasons (2014-17).

2020 SEASON: Has appeared in six games with five starts and has registered 22 receptions for 345 yards (15.7 avg.) and three TDs...Has 191 yards on seven catches (26.7 avg.) on third down, with all seven receptions picking up first downs...Also has two carries for 17 yards (8.5 avg.)...Was placed on injured reserve (core) on Oct. 3 and was sidelined for six games (Week 4, Weeks 6-10)...At Minnesota (Sept. 13): Started and played 68 of 78

snaps, hauling in four passes for 63 yards (15.8 avg.) and a TD. Early in the fourth quarter, caught a pass down the middle for 38 yards down to the Minnesota 5 on third-and-7. Two plays later, caught a 4-yard TD pass from 0B Aaron Rodgers with CB Mike Hughes in tight coverage. Added a 19-yard pickup on an end-around run late in the first quarter down to the Minnesota 5... VS. Detroit (Sept. 20): Started and played 61 of 73 snaps, posting three receptions for 45 yards (15.0 avg.), highlighted by a 25-yard gain on a crossing route in the third quarter...Al New Orleans (Sept. 27): Started and played 59 of 62 snaps, posting a career-high six receptions for a career-best 146 yards (24.3 avg.) and a TD. His 146 receiving yards were the most by a Packer that entered the league as an undrafted player in the Common Draft Era (since 1966). Early in the second quarter, got behind CB Marshon Lattimore to make a diving catch at the New Orleans 2 for a career-long 48-yard catch. Two plays later, scored on a 5-yard TD reception. On the opening drive of the third quarter on a third-and-10, found an opening down the seam for a career-long 72-yard catch to the New Orleans 2, getting past GB P.J. Williams to make the catch near the 30 before taking it down to the 3...At Indianapolis (Nov. 22): Returned to action after missing six contests due to injury, appearing on 36 snaps and catching two passes for 18 yards (9.0 avg.)...Vs. Chicago (Nov. 29): Started and played 33 snaps, hauling in four passes for 23 yards (5.8 avg.), including a 2-yard TD grab with 4:34 remaining in the first high graph of the philadelphia 19.

REGULAR SEASON COMPARISON: RECEIVING - DETROIT LIONS

DATE OPP	W/L GP/GS	REC	YDS.	AVG.	TD	LG	TGTS	YAC
12/30/18 GB vs. DET	L P	1	7	7.0	0	7	1	0
10/14/19 GB vs. DET	W P	4	65	16.3	1	35t	5	10
12/29/19 GB @ DET	W S	4	69	17.3	1	28t	8	13
9/20/20 GB vs. DET	W S	3	45	15.0	0	25	5	24
TOTALS	3/1 4/2	12	186	15.5	2	25	19	47

ALLEN LAZARD'S NFL REGULAR SEASON RECEIVING STATISTICS DATE TFΔM NN AVG 2018 Packers 1 0 1 7 7.0 7 0 16 3 477 43 3 2019 **Packers** 13.6 5 22 72 3 **Packers** 6 345 15.7 NFL TOTALS 23 8 58 829 14.3 72 6

ALLE	N LAZAR	D'S NFL	POST	TSEASON REC	EIVING STATI	STICS		
						RECEIVING		
DATE	TEAM	GP	GS	NO.	YDS.	AVG.	LG	TD
2019	Packers	2	2	3	36	12.0	19	0
NFL TO	OTALS	2	2	3	36	12.0	19	0

SINGLE-GAME HIGHS: RUSHING/RECEIVING

Rush Attempts	1 at New Orleans Saints, Sep 27, 2020 1 at Minnesota Vikings, Sep 13, 2020	Longest Receptions	72 at New Orleans Saints, Sep 27, 2020 48 at New Orleans Saints, Sep 27, 2020
	1 more at 1.	Receiving TDs	1 vs. Chicago Bears, Nov 29, 2020
Rushing Yards	21 at San Francisco 49ers, Nov 24, 2019	•	1 at New Orleans Saints, Sep 27, 2020
	19 at Minnesota Vikings, Sep 13, 2020		4 more at 1.
Longest Runs	21 at San Francisco 49ers, Nov 24, 2019	All-purpose yards	144 at New Orleans Saints, Sep 27, 2020
	19 at Minnesota Vikings, Sep 13, 2020		103 at New York Giants, Dec 01, 2019
Receptions	6 at New Orleans Saints, Sep 27, 2020	Special Teams Tackles	2 at New York Giants, Dec 01, 2019
	5 at Minnesota Vikings, Dec 23, 2019		1 vs. Carolina Panthers, Nov 10, 2019
	1 more at 5.		3 more at 1.
Receiving Yards	146 at New Orleans Saints, Sep 27, 2020	Most TDs	1 vs. Chicago Bears, Nov 29, 2020
	103 at New York Giants, Dec 01, 2019		1 at New Orleans Saints, Sep 27, 2020

100-YARD RECEIVING GAMES (2): REGULAR SEASON

DATE	TEAM	NO.	YDS.	AVG.	LG	TD
12/01/19	at Giants	3	103	34.3	43	1
09/27/20	at Saints	6	146	24.3	72	1

...4 more at 1.

				REC	EIVING				RUS	SHING				
DATE	OPPONENT	P/S	NO.	YDS.	AVG.	LG	TD	NO.	YDS.	AVG.	LG	TD	W/L	SCORE
09/13	at Vikings	S	4	63	15.8	38	1	1	19	19.0	19	0	W	43-34
09/20	Lions	S	3	45	15.0	25	0	0	0	0.0	0	0	W	42-21
09/27	at Saints	S	6	146	24.3	72	1	1	-2	-2.0	-2	0	W	37-30
10/05	Falcons					INJU	JRED R	ESERVE					W	30-16
10/18	at Buccaneers					INJU	JRED R	RESERVE					L	10-38
10/25	at Texans					INJU	JRED R	ESERVE					W	35-20
11/01	Vikings					INJU	JRED R	RESERVE					L	22-28
11/05	at 49ers					INJU	JRED R	ESERVE					W	34-17
11/15	Jaguars					INJU	JRED R	RESERVE					W	24-20
11/22	at Colts	Р	2	18	9.0	10	0	0	0	0.0	0	0	L	31-34+
11/29	Bears	S	4	23	5.8	8	1	0	0	0.0	0	0	W	41-25
12/06	Eagles	S	3	50	16.7	31	0	0	0	0.0	0	0	W	30-16
2020 T	OTALS	6-5	22	345	15.7	72	3	2	17	8.5	19	0	9-3	

^{+ -} Overtime

Ht: 6-6 | Wt: 267 | Born: May 19, 1984 | NFL Games Played/Started: 213/183 | Acquired: FA-18

AT A GLANCE ...

- » Is one of only seven tight ends in NFL history to play in 200-plus regular-season games and post 400-plus receptions
- Has played in 213 games since entering the NFL in 2006, the second most among tight ends over that span behind only Raiders TE Jason Witten (220)
- Appeared in 170 contests for the Jacksonville Jaguars during his 12 seasons with the team (2006-17), the third most in franchise history. Played in either 15 or 16 regular-season games in nine of his seasons in Jacksonville.
- » Finished his career with the Jaguars ranked No. 3 in team history in receiving yards (4,502) and receptions (375) and No. 2 in receiving TDs (33), tops among tight ends in all three categories
- Was named to the Pro Bowl in 2010, the first tight end in team history to be honored, after posting career highs in receptions (58),
- receiving yards (700) and receiving TDs (10) Ranked No. 1 among NFL tight ends with an average of 16.2 yards per catch in 2009, the top mark by an NFL tight end (min. 32 rec.) since Jaguars TE Ernest Wilford registered a 16.6-yard average in 2005
- » Helped block for the top four single-season rushing-yardage totals in franchise history (2006-07, 2010, 2017). In 2017, helped the Jaguars lead the league in rushing (141.4 ypg) for the first time in franchise history.
- Won the Mackey Award in 2005, given to the nation's top tight end, after catching 59 passes for 741 yards (12.6 avg.) and 10 TDs as a senior at UCLA. Is the only tight end in school history to be selected in the first round of the NFL Draft.

helped clear holes for an offense that is tied for No. 8 in the helped clear holes for an offense that is tied for No. 8 in the league in rushing (124.2 ypg) and yards per carry (4.53)... At Minnesota (Sept. 13): Started and played 32 snaps, helping clear holes for the Packers to rush for 158 yards on 32 carries (4.9 avg)... VS. Detroit (Sept. 20): Started and played 33 snaps, helping the Packers rack up 259 rushing yards on 35 carries (7.4 avg.), the top yardage total for Green Bay since Dec. 28, 2003. vs. Denver (262 yards on 34 carries). Added a 4-yard reception... At New Orleans (Sept. 27): Started and played 20 snaps, hauling in an 18-yard TD pass late in the third quarter, his longest receiving TD since a 30-yarder vs. Baltimore on Sept. 24, 2017, when he was with the Januars. Scored on a wheel route making a leaning an 18-yard ID pass late in the furing quarter, his longest receiving TD since a 30-yarder vs. Baltimore on Sept. 24, 2017, when he was with the Jaguars. Scored on a wheel route, making a leaping grab over S Malcolm Jenkins for the TD... Vs. Atlanta (Oct. 5): Inactive (knee), snapping a streak of 51 consecutive regular-season games played... At Tampa Bay (Oct. 18): Started and played 21 snaps... At Houston (Oct. 25): Started and played 31 snaps, hauling in a 9-yard reception... Vs. Minnesota (Nov. 1): Started and appeared on 20 snaps... At San Francisco (Nov. 5): Started and played 32 snaps, hauling in a 1-yard TD catch midway through the second quarter....Vs. Jacksonville (Nov. 22): Started and appeared on 26 snaps... At Indianapolis (Nov. 22): Started and played 19 snaps, posting an 8-yard grab early in the first quarter... Vs. Chicago (Nov. 29): Started and played 33 snaps, catching two passes for 16 yards (8.0 avg.) and a TD. Caught a 5-yard TD pass from Rodgers early in the second quarter, bitch was his 400th career reception... Vs. Philadelphia (Dec. 6): Started and played 35 of 61 snaps, posting a seasonong 36-yard reception late in the second quarter to the Philadelphia 45, his longest catch as a Packer. Philadelphia 45, his longest catch as a Packer.

2020 SEASON: Has started all 11 games he has appeared in and has eight catches for 92 yards (11.5 avg.) and three TDs...Has

REGULAR SEASON COMPARISON: RECEIVING - DETROIT LIONS

DATE OPP	W/L	GP/GS	REC	YDS.	AVG.	TD	LG	TGTS	YAC
11/9/08 JAX @ DET	W	S	4	64	16.0	0	29	0	0
11/4/12 JAX vs. DET	L	S	4	41	10.3	0	20	6	21
11/20/16 JAX @ DET	L	S	2	16	8.0	0	15	2	17
10/14/19 GB vs. DET	W	Р	2	50	25.0	0	25	2	5
12/29/19 GB @ DET	W	Р	1	12	12.0	0	12	1	12
9/20/20 GB vs. DET	W	S	1	4	4.0	0	4	1	4
TOTALS	4/2	6/4	14	187	13.4	0	29	12	59

MAR	CEDES L	EWIS' NF	L RE	GULAR	SEASON	I RUSHI	ING/RE	CEIVI	ING STA	ATISTIC	s		
					REC	EIVING				RU	SHING		
DATE	TEAM	GP	GS	NO.	YDS.	AVG.	LG	TD	NO.	YDS.	AVG.	LG	TD
2006	Jaguars	15	3	13	126	9.7	31	1	0	0	0.0	0	0
2007	Jaguars	16	16	37	391	10.6	25	2	0	0	0.0	0	0
2008	Jaguars	16	16	41	489	11.9	30t	2	0	0	0.0	0	0
2009	Jaguars	15	15	32	518	16.2	47	2	0	0	0.0	0	0
2010	Jaguars	16	16	58	700	12.1	42t	10	0	0	0.0	0	0
2011	Jaguars	15	15	39	460	11.8	62	0	0	0	0.0	0	0
2012	Jaguars	16	15	52	540	10.4	26	4	0	0	0.0	0	0
2013	Jaguars	11	11	25	359	14.4	41	4	0	0	0.0	0	0
2014	Jaguars	8	8	18	206	11.4	63t	2	0	0	0.0	0	0
2015	Jaguars	16	16	16	226	14.1	45	0	0	0	0.0	0	0
2016	Jaguars	10	10	20	169	8.5	37	1	0	0	0.0	0	0
2017	Jaguars	16	16	24	318	13.3	37	5	0	0	0.0	0	0
2018	Packers	16	4	3	39	13.0	30	0	0	0	0.0	0	0
2019	Packers	16	11	15	156	10.4	25	1	0	0	0.0	0	0
2020	Packers	11	11	8	92	11.5	36	3	0	0	0.0	0	0
NFL TO	DTALS	213	183	401	4,789	11.9	63t	37	0	0	0.0	0	0

MARCEDES LEWIS' NFL POSTSEASON RUSHING/RECEIVING STATISTICS

					REC	EIVING				RUS	SHING		
DATE	TEAM	GP	GS	NO.	YDS.	AVG.	LG	TD	NO.	YDS.	AVG.	LG	TD
2007	Jaguars	2	2	6	90	15.0	34	0	0	0	0.0	0	0
2017	Jaguars	3	3	4	21	5.3	16	1	0	0	0.0	0	0
2019	Packers	2	2	2	14	7.0	11	0	0	0	0.0	0	0
NFL TO	OTALS	7	7	12	125	10.4	34	1	0	0	0.0	0	0

SINGLE-GAME HIGHS: RUSHING/RECEIVING

Receptions 7 at Tennessee Titans, Dec 30, 2012 7 at Cleveland Browns, Nov 20, 2011

Receiving Yards 103 at Tennessee Titans, Dec 30, 2012 77 vs. Tampa Bay Buccaneers, Dec 11, 2011 63t at Washington, Sep 14, 2014 62 vs. Tampa Bay Buccaneers, Dec 11, 2011

Receiving TDs 3 vs. Baltimore Ravens, Sep 24, 2017 2 at Houston Texans, Nov 18, 2012

...3 more at 2.

All-purpose yards

77 vs. Tampa Bay Buccaneers, Dec 11, 2011

Miscellaneous Tackles 1 vs. Philadelphia Eagles, Sep 26, 2019

1 vs. Tennessee Titans, Dec 22, 2013 ...10 more at 1. Most TDs 3 vs. Baltimore Ravens, Sep 24, 2017

3 vs. Baltimore Ravens, Sep 24, 2017 2 at Houston Texans, Nov 18, 2012

103 at Tennessee Titans, Dec 30, 2012

...3 more at 2.

100-YARD RECEIVING GAMES (1): REGULAR SEASON

DATE	TEAM	NO.	YDS.	AVG.	LG	TD
12/30/12	at Titans	7	103	14.7	25	0

				REC	EIVING			RUSHING						
DATE	OPPONENT	P/S	NO.	YDS.	AVG.	LG	TD	NO.	YDS.	AVG.	LG	TD	W/L	SCORE
09/13	at Vikings	S	0	0	0.0	0	0	0	0	0.0	0	0	W	43-34
09/20	Lions	S	1	4	4.0	4	0	0	0	0.0	0	0	W	42-21
09/27	at Saints	S	1	18	18.0	18t	1	0	0	0.0	0	0	W	37-30
10/05	Falcons					GAME I	NACTI	VE/INJUP	łΥ				W	30-16
10/18	at Buccaneers	S	0	0	0.0	0	0	0	0	0.0	0	0	L	10-38
10/25	at Texans	S	1	9	9.0	9	0	0	0	0.0	0	0	W	35-20
11/01	Vikings	S	0	0	0.0	0	0	0	0	0.0	0	0	L	22-28
11/05	at 49ers	S	1	1	1.0	1t	1	0	0	0.0	0	0	W	34-17
11/15	Jaguars	S	0	0	0.0	0	0	0	0	0.0	0	0	W	24-20
11/22	at Colts	S	1	8	8.0	8	0	0	0	0.0	0	0	L	31-34+
11/29	Bears	S	2	16	8.0	11	1	0	0	0.0	0	0	W	41-25
12/06	Eagles	S	1	36	36.0	36	0	0	0	0.0	0	0	W	30-16
2020 T	OTALS	11-11	8	92	11.5	36	3	0	0	0.0	0	0	9-3	

^{+ -} Overtime

Ht: 6-3 | Wt: 301 | Born: July 27, 1991 | NFL Games Played/Started: 97/97 | Acquired: D5a-14

AT A GLANCE ...

- » Has started at center in all 97 contests he has played in since entering the league in 2014. Currently has a streak of 68 consecutive regular-season games started.
- Has helped the offense average 4.48 yards per carry since entering the NFL in 2014, which ranks No. 5 in the league over that span.
- Was the only player on offense to play every snap for the Packers in 2018, the third time in his career that he played 100 percent of the offensive snaps in a season (2014, 2017)
- Started all 16 games in 2018 and was named a Pro Bowl alternate for the first time in his career as he helped the Packers rank No. 2 in the NFL in yards per carry (5.01) and giveaways (15) and No. 1 in rushing first-down percentage (29.4).
- » Started every game in 2014, becoming the first rookie center to open every game for the Packers since the league went to a 16game schedule in 1978.
- Was named to the PFWA's All-Rookie team in 2014, the first Green Bay center to be honored since its inception in 1974
- Became the first Green Bay rookie to start at center in the season opener since the 1970 AFL-NFL merger
- Was named first-team All-Big Ten by both the coaches and the media as a senior in 2013, helping Ohio State rank No. 5 in the nation in rushing (308.6 yards per game). Was part of a Buckeyes team that won 24 consecutive games from 2012-13.

2020 SEASON: Has started all 11 games at C and has been part of a line that has allowed one sack or zero sacks in a league-best 10 games, the first NFL team to do so in the first 11 games of the season since the 2008 Broncos...Has helped the Packers rank season since the 2008 Broncos...Has helped the Packers rank No. 1 in scoring (31.7 ppg), tied for No. 2 in sacks allowed (12), tied for No. 3 in giveaways (nine), No. 4 in total offense (392.9 ypg), No. 6 in passing offense (271.0 ypg), No. 10 in rushing offense (121.9 ypg), No. 4 in yards per play (6.20), No. 4 in third-down percentage (48.5) and No. 1 in time of possession (32:56)...At Minnesota (Sept. 13): Started at C and played all 78 snaps, helping the Packers register their first zero-sack game against the Vikings since Oct. 24, 2010, and their first game in franchise history with 40-plus points, 500-plus yards, 30-plus first downs and no turnovers. Blocked for OB Aaron Rodgers as he connected on 32 of 44 passes for 364 yards and four TDs with he connected on 32 of 44 passes for 364 yards and four TDs with

no INTs for a 127.5 rating...**vs. Detroit (Sept. 20):** Started at C and played 65 of 73 snaps, missing the final eight plays due to injury (hand). Helped clear holes for RB Aaron Jones' career-high 168 rushing yards and two TDs on 18 carries (9.3 avg.) as Jones finished with a career-best 236 yards from scrimmage, the third most in a game in franchise history. Part of an offense that racked up 259 yards rushing on 35 attempts (7.4 ayg.), the top yardage total by Green Bay since Dec. 28, 2003, vs. Denver (262 yards on 34 carries). Also was part of a line that allowed just one sack of Rodgers on the afternoon...**At New Orleans (Sept. 27):** Started at C and played all 62 snaps as the line allowed just one sack on at C and played all 62 snaps as the line allowed just one sack on the evening and protected Rodgers as he connected on 21 of 32 passes for 283 yards and three TDs for a 124.9 rating...Vs. Altanta (Oct. 5): Started at C and played all 63 snaps, helping protect Rodgers as he was sacked just once on the evening and completed 27 of 33 passes for 327 yards and four TDs with no INTs for a 147.5 rating...At Tampa Bay (Oct. 18): Started and played all 63 snaps...At Houston (Oct. 25): Started at C and played all 62 snaps part of a line that did not allow a sack as played all 62 snaps, part of a line that did not allow a sack as played all 62 snaps, part of a line that did not allow a sack as Rodgers connected on 23 of 34 passes for 283 yards and four TDs with no INTs (132.4 rating)...Vs. Minnesota (Nov. 1): Started at C and played all 75 snaps, part of a line that allowed just one sack as Rodgers completed 27 of 41 passes for 291 yards and three TDs with no INTs (110.9 rating)...At San Francisco (Nov. 5): Started at C and played 62 of 66 snaps, coming out for the final two drives with the Packers holding a big lead. Part of a line that allowed just one sack as Rodgers connected on 25 of 31 passes for 305 yards and four TDs with no INTs for a 147 2 rating...Vs. Jacksonville (Nov. 15): Started at C connected on 25 or 31 passes for 305 yards and four 10s with no INTs for a 147.2 rating. Vs. Jacksonwille (Nov. 15): Started at C and played all 65 snaps, part of a line that allowed only one sack on the day as Rodgers threw for 325 yards and two TDs with one INT on 24-of-34 passing (108.1 rating)...At Indianapolis (Nov. 22): Started at C, but departed the game after just 10 snaps due to a back injury and did not rature. Vs. Chicago. (Nov. 20): to a back injury and did not return... Vs. Chicago (Nov. 29): Started at C, but sustained a knee injury late in the first quarter that sidelined him for the remainder of the game, limiting him to

COR	EY LINSL	.EY'S NFL	REGI
DATE	TEAM	GP	GS
2014	Packers	16	16
2015	Packers	13	13
2016	Packers	9	9
2017	Packers	16	16
2018	Packers	16	16
2019	Packers	16	16
2020	Packers	11	11
NFL TO	OTALS	97	97

CORI	COREY LINSLEY'S NFL POSTSEASON STATISTICS									
DATE	TEAM	GP	GS							
2014	Packers	2	2							
2015	Packers	2	2							
2016	Packers	3	3							
2019	Packers	2	2							
NFL TO	OTALS	9	9							

Ht: 6-4 | Wt: 219 | Born: November 2, 1998 | Acquired: D1-20

AT A GLANCE ...

- » Finished his career at Utah State ranked No. 2 in school history in passing yards (8,600), completions (689) and attempts (1,125), tied for No. 2 in TD passes (60), and No. 3 in completion percentage (61.2) despite playing just three seasons.
- » Set school career records for total offense (9,003 yards), 300-yard passing games (12) and completions of 80-plus yards (four).
- passing gaines (1/2) and complexions of overprise yatus (cour).

 Earned honorable mention All-Mountain West recognition as a junior in 2019 after setting a single-season school record with 293 completions and posting 3, 402 passing yards, the second most in a season in school history.
- » As a sophomore in 2018, set Utah State single-season records for TD passes (32), passing yards (3,567) and 300-yard passing games (seven).
- selections (second).

 Became just the fifth Utah State player in school history to be selected in the first round of the NFL draft, joining Bill Munson (L.A. Rams, 1964, No. 7 overall) as the only QBs in school history to be picked in the first round.
- Became the ninth QB in franchise history and the fourth since the 1970 AFL-NFL merger to be selected in the first round by the Packers.
- » Was named the California Interscholastic Foundation (CIF) Division 1 Valley League Offensive Player of the Year by the Bakersfield Californian and earned all-area co-MVP honors as a senior in 2015 at Liberty High School in Bakersfield, Calif.

2020 SEASON: Has been inactive (third QB) for all 12 games...Was placed on reserve/COVID-19 on Nov. 6 and was activated on Nov. 10.

2020 GAME-BY-GAME REGULAR SEASON STATISTICS (PACKERS)

										•		,						
							PA	SSIN	IG				I	RUSHI	NG			
DATE	OPPONENT	P/S	ATT	CMP	YDS	PCT	Y/A	Y/C	TD IN	r LG	SK/YD	RATE	ATT	YDS	LG	TD	W/L	SCORE
09/13	at Vikings								INAC	ΓIVE							W	43-34
09/20	Lions								INAC	ΓIVE							W	42-21
09/27	at Saints								INAC	ΓIVE							W	37-30
10/05	Falcons								INAC	ΓIVE							W	30-16
10/18	at Buccaneers								INAC	ΓIVE							L	10-38
10/25	at Texans								INAC	ΓIVE							W	35-20
11/01	Vikings								INAC	ΓIVE							L	22-28
11/05	at 49ers								INAC	ΓIVE							W	34-17
11/15	Jaguars								INAC	ΓIVE							W	24-20
11/22	at Colts								INAC	ΓIVE							L	31-34+
11/29	Bears								INAC	ΓIVE							W	41-25
12/06	Eagles								INAC	ΓIVE							W	30-16
2020 T	OTALS	N-N	Π	Π	Π	n n	n n	n n	Π	n n	n/n	nη	n	Ω	Π	Π	9-3	

+ - Overtime

Ht: 6-2 | Wt: 234 | Born: April 25, 1996 | NFL Games Played/Started: 8/0 | Acquired: W (KC)-20

AT A GLANCE ...

- » Was claimed off waivers from the Kansas City Chiefs on Aug. 5, 2020.
- » Originally signed with the Chiefs as an undrafted free agent in May 2019 and spent his entire rookie season with Kansas City on injured reserve.
- » Pfayed quarterback in college, completing 208 of 313 passes (66.5 pct.) for 2,509 yards and 31 touchdowns with just five interceptions. Added 1,599 rushing yards and 42 TDs on 282 attempts (5.6 avg.) and 42 TDs and also recorded 51 receptions for 553 yards (10.8 avg.) and two TDs.
- » In 2018, became Princeton's first two-time first-team All-American since Keith Elias (1992-93) after leading the Tigers to their first perfect season since 1964.

2020 SEASON: Played in eight games, seeing time on offense and special teams, and rushed for 6 yards on three carries (2.0 avg.)...Also registered four tackles on special teams...Was elevated from the practice squad the day before the Week 1-2 contests and then was signed to the 53-man roster on Sept. 26...Sustained a significant knee injury in practice on Nov. 12

and was placed on injured reserve on Nov. 13...At Minnesota (Sept. 13): Made his NFL debut, appearing on one play on offense and 14 on special teams...Vs. Detroit (Sept. 20): Appeared on 11 plays on offense and seven on special teams...At New Orleans (Sept. 27): Played two snaps on offense and 15 on special teams...At Tampa Bay (10t. 18): Played five snaps on offense and 20 on special teams, posting a tackle when he upended WR Cyril Grayson at the Tampa Bay 18 on a first-quarter kickoff return...At Houston (Oct. 25): Played nine snaps on offense and posted a tackle on special teams in 16 snaps of action...Vs. Minnesota (Nov. 1): Appeared on 11 plays on special teams...At San Francisco (Nov. 5): Played 11 snaps on offense and 14 on special teams, posting the first touches of his career on offense with three carries for 6 yards (2.0 avg.), with all three attempts coming late in the fourth quarter. Also registered a career-high two tackles on special teams.

JOHN LOVETT'S NFL REGULAR SEASON RUSHING/RECEIVING STATISTICS

					REC	EIVING				RU	SHING		
DATE	TEAM	GP	GS	NO.	YDS.	AVG.	LG	TD	NO.	YDS.	AVG.	LG	TD
2020	Packers	8	0	0	0	0.0	0	0	3	6	2.0	4	0
NFL T	OTALS	8	0	0	0	0.0	0	0	3	6	2.0	4	0

JOHN LOVETT'S NFL REGULAR SEASON DEFENSIVE STATISTICS

								<u>ackl</u>					TERC						MB			SI			MI	SC
DATE	TEAM	GP G	ST	K	S	Α	TFL	YDS	SK	YDS	QBH	NO	YDS	LG	TD	PD	FF	FR			- 1				-	
2020	Packers	8	0	0	0	0	0	0	0.0	0.0	0	0	0	0	0	0	0	0	0	4	3	1	0	0	0	0
NFL TO	OTALS	8	0	0	0	0	0	0	0.0	0.0	0	0	0	0	0	0	0	0	0	4	3	1	0	0	0	0

SINGLE-GAME HIGHS: RUSHING/RECEIVING

 Rush Attempts
 3 at San Francisco 49ers, Nov 05, 2020

 Rushing Yards
 6 at San Francisco 49ers, Nov 05, 2020

 Longest Runs
 4 at San Francisco 49ers, Nov 05, 2020

 2 at San Francisco 49ers, Nov 05, 2020

 2 at San Francisco 49ers, Nov 05, 2020

 3 at San Francisco 49ers, Nov 05, 2020

 4 at San Francisco 49ers, Nov 05, 2020

 4 at San Francisco 49ers, Nov 05, 2020

Kickoff Returns Kickoff Return Yards Longest Kickoff Return Special Teams Tackles 1 at San Francisco 49ers, Nov 05, 2020 5 at San Francisco 49ers, Nov 05, 2020 5 at San Francisco 49ers, Nov 05, 2020 2 at San Francisco 49ers, Nov 05, 2020 1 at Houston Texans, Oct 25, 2020

...1 more at 1.

					TAC	KLE	S			INT	ERCI	PT	ION	S	0.	FU	MB		S	T		MIS	C		
DATE	OPPONENT	P/S	TK	S A SI	YE	S T	FL۱	/DS	QBH	NO	YDS	LG	TD	PD	FF	FR	YDS	TK	S A	FF	FR	S	Α	W/L	SCORE
09/13	at Vikings	Р	0	0.0 0.0	0 (.0	0	0	0	0	0	0	0	0	0	0	0	0	0 0	0	0	0	0	W	43-34
09/20	Lions	Р	0	0.0 0.0	0 (.0	0	0	0	0	0	0	0	0	0	0	0	0	0 0	0	0	0	0	W	42-21
09/27	at Saints	Р	0	0.0 0.0	0 (.0	0	0	0	0	0	0	0	0	0	0	0	0	0 0	0	0	0	0	W	37-30
10/05	Falcons	Р	0	0.0 0.0	0 (.0	0	0	0	0	0	0	0	0	0	0	0	0	0 0	0	0	0	0	W	30-16
10/18	at Buccaneers	Р	0	0.0 0.0	0 (.0	0	0	0	0	0	0	0	0	0	0	0	1	1 0	0	0	0	0	L	10-38
10/25	at Texans	Р	0	0.0 0.0	0 (.0	0	0	0	0	0	0	0	0	0	0	0	1	0 1	0	0	0	0	W	35-20
11/01	Vikings	Р	0	0.0 0.0	0 (.0	0	0	0	0	0	0	0	0	0	0	0	0	0 0	0	0	0	0	L	22-28
11/05	at 49ers	Р	0	0.0 0.0	0 (.0	0	0	0	0	0	0	0	0	0	0	0	2	2 0	0	0	0	0	W	34-17
11/15	Jaguars									INJ	UREC	RE	SEF	RVE										W	24-20
11/22	at Colts									INJ	URED	RE	SEF	RVE										L	31-34+
11/29	Bears									INJ	UREC	RE	SEF	RVE										W	41-25
12/06	Eagles									INJ	UREC	RE	SEF	RVE										W	30-16
2020 T	OTALS	8-0	0	0 0 0.0	0 (.0	0	0	0	0	0	0	0	0	0	0	0	4	3 1	0	0	0	0	9-3	

^{+ -} Overtime

Ht: 6-6 | Wt: 296 | Born: June 9, 1994 | NFL Games Played/Started: 75/47 | Acquired: D4b-16

AT A GLANCE ...

- Has only missed one game in his first five seasons.
 Started all 16 games for the first time in his career in 2019 and recorded a career-high 62 tackles (33 solo), his first career interception, and also started both playoff games.
- » Saw action in all 16 contests and made eight starts in 2018, setting career highs in solo tackles (39), sacks (three) and passes defensed (four) while also registering the first forced fumble of his career
- » Played in all 16 games with 11 starts in 2017 and registered 34 tackles (22 solo), two sacks, seven tackles for a loss, a fumble recovery for a touchdown, two passes defensed, eight quarterback hits and six QB pressures.
- Saw action in 15 games as a rookie in 2016 and registered 14 tackles (eight solo), two sacks, three tackles for a loss, nine QB pressures and three QB hits. Also appeared in all three postseason contests and recorded two tackles (one solo) and a QB pressure.
- » Played in 48 games with 33 starts for Northwestern and registered 134 tackles (83 solo), 31½ tackles for a loss, 12½ sacks, three interceptions (one returned for a TD), 21 passes defensed, three fumble recoveries and three forced fumbles.

2020 SEASON: Has started all 12 contests, recording 23 tackles (10 solo), two sacks, a tackle for a loss, a pass defensed and three QB hits...At Minnesota (Sept. 13): Saw action on 39

defensive snaps while also appearing on eight plays on special teams...Vs. Detroit (Sept. 20): Played 44 snaps and registered two tackles (one solo) while also playing 11 snaps on special teams...At New Orleans (Sept. 27): Saw action on 32 defensive snaps and recorded one solo tackle while also appearing on seven special teams plays...Vs. Atlanta (Oct. 5): Played 43 defensive snaps and registered a tackle. Also saw action on five plays on special teams...At Tampa Bay (Oct. 18): Saw action on 43 defensive plays, leading the defensive line for the fifth straight week, and tied for No. 4 on the team with five tackles (all assisted)...At Houston (Oct. 25): Played 29 defensive snaps, registering two tackles (one solo), and 10 snaps on special teams. Midway through the second quarter. Suffied RB David Johnson for no gain on the Houston 2-yard line...Vs. Minnesota (Nov. 1): Posted three solo tackles, a sack, a tackle for a loss and a OB hit on 37 defensive snaps. Took down OB Kurt Cousins in the second quarter for a loss of 9 yards...At San Francisco (Nov. 5): Played on 25 defensive snaps and nine on special teams. Finished with two tackles (both solo) on defense...Vs. Jacksonville (Nov. 15): Played the second-most snaps (39) on the defensive line and registered a pass defensed...At Indianapolis (Nov. 22): Played on 44 defensive snaps (Nov. 29): Registered an assisted tackle on 30 defensive snaps and saw action on nine special teams plays...Vs. Philadelphia: Finished No. 2 on the team with six tackles (two solo) while also recording a sack and thirt two OB hit thu OB OB.

REGULAR SEASON COMPARISON: DEFENSIVE - DETROIT LIONS

			1	ACKLES								N	IISC	
DATE OPP	W/L	GP/GS	TOT	SOLO	ASST	SACK	YDS.	INT	TFL	PD	QBH	TD	FF	FR
9/25/16 GB vs. DET	W	Р	2	2	0	0.0	0	0	1	0	0	0	0	0
1/1/17 GB @ DET	W	Р	2	2	0	0.0	0	0	0	0	0	0	0	0
11/6/17 GB vs. DET	L	Р	2	2	0	0.5	4	0	1	0	1	0	0	0
12/31/17 GB @ DET	L	P	3	2	1	0.0	0	0	0	0	0	0	0	0
10/7/18 GB@DET	L	Р	6	3	3	0.0	0	0	0	0	0	0	0	0
12/30/18 GB vs. DET	L	S	5	4	1	0.0	0	0	0	2	0	0	0	0
10/14/19 GB vs. DET	W	S	4	4	0	0.0	0	0	0	0	0	0	0	0
12/29/19 GB @ DET	W	S	3	2	1	0.0	0	0	0	0	0	0	0	0
9/20/20 GB vs. DET	W	S	2	1	1	0.0	0	0	0	0	0	0	0	0
TOTALS	5/4	9/4	29	22	7	0.5	4	Π	2	2	- 1	n	Π	Λ

DEA	N LOWRY	'S NFL RE	EGU	LAF	R SE	AS	SON	DE	FER	NSIV	E ST	ΓΑΊ	IST	ICS	5										
							TAC	CKLES				IN	TERC	EPT	ION	S	0.	. FU	MB		S	T		МІ	SC
DATE	TEAM	GP	GS	TK	S	Α	TFL	YDS	SK	YDS	QBH	NO	YDS	LG	TD	PD	FF	FR	YDS	TK S	S A	FF	FR	S	Α
2016	Packers	15	0	14	8	6	3	20	2.0	19.0	2	0	0	0	0	1	0	0	0	0 (0 0	0	0	0	0
2017	Packers	16	11	34	22	12	5	28	2.0	21.0	5	0	0	0	0	2	0	1	62	0 () c) c	0 (0	0
2018	Packers	16	8	57	39	18	6	27	3.0	23.0	4	0	0	0	0	4	1	1	0	0 () c) (0	0	0
2019	Packers	16	16	62	33	29	5	2	0.0	0.0	9	1	7	7	0	2	0	1	0	0 () c) c	0 (0	0
2020	Packers	12	12	23	10	13	1	9	2.0	9.0	3	0	0	0	0	1	0	0	0	0 () c) c	0	0	0
NFL TO	OTALS	75	47	190	112	78	20	86	9.0	72.0	23	1	7	7	0	10	1	3	62	0 (0	0	0	0	0

DEAN	N LOWRY'	S NFL PO	OST	SE	AS	0	N D	EFE	NSI	VE S	STAT	ΓIS	TICS	;												
							Ţ	ACKL	ES			IN	TERC	EPT	ION	S	0.	FU	MB			ST			MI	SC
DATE	TEAM	GP	GS	TK	S	Α	TFL	YDS	SK	YDS	QBH	NO	YDS	LG	TD	PD	FF	FR	YDS	TK	S	Α	FF	FR	S	Α
2016	Packers	3	0	2	1	1	0	0	0.0	0.0	0	0	0	0	0	0	0	0	0	0	0	0	0	0	0	0
2019	Packers	2	2	5	2	3	0	0	0.0	0.0	0	0	0	0	0	0	0	0	0	0	0	0	0	0	0	0
NFL TO	OTALS	5	2	7	3	4	0	0	0.0	0.0	0	0	0	0	0	0	0	0	0	0	0	0	0	0	0	0

SINGLE-GAME HIGHS: DEFENSIVE

9 vs. Denver Broncos, Sep 22, 2019 Total Tackles

Sacks

7 at Minnesota Vikings, Dec 23, 2019 1.0 vs. Philadelphia Eagles, Dec 06, 2020 1.0 vs. Minnesota Vikings, Nov 01, 2020

...6 more at 1.0.

Forced Fumbles

Passes Defensed 2 vs. Detroit Lions, Dec 30, 2018 1 vs. Jacksonville Jaguars, Nov 15, 2020

...7 more at 1. 1 at Chicago Bears, Dec 16, 2018 Fumble Recoveries

Tackles For Loss

1 vs. Minnesota Vikings, Sep 15, 2019 1 at Chicago Bears, Dec 16, 2018 ...1 more at 1. 3 vs. Denver Broncos, Sep 22, 2019

2 at Minnesota Vikings, Nov 25, 2018

...1 more at 2.

1 vs. Chicago Bears, Dec 15, 2019 Interceptions Interception Return Yards 7 vs. Chicago Bears, Dec 15, 2019

						TA	CKL	ES			INT	ERC	EPT	ION	S	0.	FUI	ИΒ		\$ 1			MIS	SC		
DATE	OPPONENT	P/S	TK	S	Α	SK	YDS	TFL	YDS ((BH	NO	YDS	LG	TD	PD	FF	FR۱	/DS	ΤK	S A	FF I	FR	S	Α	W/L	SCORE
09/13	at Vikings	S	0	0	0	0.0	0.0	0	0	0	0	0	0	0	0	0	0	0	0	0 0	0	0	0	0	W	43-34
09/20	Lions	S	2	1	1	0.0	0.0	0	0	0	0	0	0	0	0	0	0	0	0	0 0	0	0	0	0	W	42-21
09/27	at Saints	S	0	0	0	0.0	0.0	0	0	0	0	0	0	0	0	0	0	0	0	0 0	0	0	0	0	W	37-30
10/05	Falcons	S	1	0	1	0.0	0.0	0	0	0	0	0	0	0	0	0	0	0	0	0 0	0	0	0	0	W	30-16
10/18	at Buccaneers	S	5	0	5	0.0	0.0	0	0	0	0	0	0	0	0	0	0	0	0	0 0	0	0	0	0	L	10-38
10/25	at Texans	S	2	1	1	0.0	0.0	0	0	0	0	0	0	0	0	0	0	0	0	0 0	0	0	0	0	W	35-20
11/01	Vikings	S	3	3	0	1.0	9.0	1	9	1	0	0	0	0	0	0	0	0	0	0 0	0	0	0	0	L	22-28
11/05	at 49ers	S	2	2	0	0.0	0.0	0	0	0	0	0	0	0	0	0	0	0	0	0 0	0	0	0	0	W	34-17
11/15	Jaguars	S	0	0	0	0.0	0.0	0	0	0	0	0	0	0	1	0	0	0	0	0 0	0	0	0	0	W	24-20
11/22	at Colts	S	1	1	0	0.0	0.0	0	0	0	0	0	0	0	0	0	0	0	0	0 0	0	0	0	0	L	31-34+
11/29	Bears	S	1	0	1	0.0	0.0	0	0	0	0	0	0	0	0	0	0	0	0	0 0	0	0	0	0	W	41-25
12/06	Eagles	S	6	2	4	1.0	0.0	0	0	2	0	0	0	0	0	0	0	0	0	0 0	0	0	0	0	W	30-16
2020 T	OTALS	12-12	23	10	13	2.0	9.0	- 1	9	3	0	0	0	0	1	0	0	0	0	0 0	0	0	0	0	9-3	

^{+ -} Overtime

Ht: 6-3 | Wt: 240 | Born: June 17, 1998 | NFL Games Played/Started: 6/5 | Acquired: D5-20

AT A GLANCE ...

- » Dating back to 2000, is one of only of six Big Ten players to register at least three interceptions (four), three forced fumbles (four), three fumble recoveries (three) and three sacks (31/2) according to sports-reference.com. He also recorded 177 tackles (106 solo), 13 tackles for a loss and nine passes defensed.
- Missed five games due to an injury in 2019 but registered a careerbest 66 tackles (36 solo) in eight games to lead the team with an average of 8.25 tackles per game.
- » Named All-Big Ten honorable mention by the coaches and the media and won the Gary Tinsley Award as a senior, given to the player who best embraced Tinsley's underdog persona.
- Saw action in 12 games with nine starts as a junior in 2018, finishing No. 4 on the Gophers with 59 tackles (34 solo).
- Played in 25 games with one start over his first two seasons
- Played quarterback and safety for Burnsville (Minn.) High School, earning first-team all-state honors from The Associated Press as an all-purpose player while also being selected as a finalist for Mr. Football in the state of Minnesota.

2020 SEASON: Has played in six games with five starts, recording 17 tackles (14 solo), one sack, three tackles for a loss and one special teams tackle...Is tied for No. 3 on the team in tackles for

a loss...Spent the first six weeks of the season on injured a loss...Spent the first six weeks of the season on injured reserve before returning to the 53-man roster on Oct. 24...Placed on the reserve/COVID list on Nov. 3...Activated from reserve/COVID list on Nov. 9...At Houston (Oct. 25). Started and played 29 defensive snaps in his NFL debut, making six tackles (all solo) and a tackle for a loss. On Houston's first drive of the (all solo) and a tackle for a loss. On Houston's first drive of the second half, pushed TE Darren Fells into the backfield and met RB David Johnson for a 1-yard loss, marking the first tackle of his NFL career. Also played nine snaps on special teams... Vs. Minnesota (Nov. 1): Started and recorded three tackles (one solo) while appearing on 42 defensive plays. Also appeared on three plays on special teams... Vs. Jacksonville (Nov. 15): Played 13 snaps on defense and 11 snaps on special teams... At Indianapolis (Nov. 22): Started and made four tackles (three solo) while playing 22 defensive snaps. Also got in on 14 plays on special teams... Vs. Chicagon (Nov. 29): Started and played nine special teams...**Vs. Chicago (Nov. 29)**: Started and played nine defensive snaps, posting two tackles (both solo) and his first career sack. Also made a tackle on special teams, the first of his career, in 14 plays of work. Early in the third quarter, pushed QB Mitchell Trubisky out of bounds for a 3-yard sack to force third-and-long... Vs. Philadelphia (Dec. 6): Started and made two Also played eight special teams snaps. On Philadelphia's first drive of the game, came free up the middle to drop RB Miles Sanders for a 2-yard loss.

KAM	AL MART	TIN'S NFL F	REGI	JLA	۱R	SEA	102	l Di	FEI	NSIV	E S	TAT	IS	TIC	s										
						T	ACKLE	S			IN	TERC	EPT	ION	S	0.	. FU	MB			ST			MI	SC
DATE	TEAM	GP	GS T	K 8	S A	TFL	YDS	SK	YDS	QBH	NO	YDS	LG	TD	PD	FF	FR	YDS	TK	S	Α	FF	FR	S	Α
2020	Packers	6	5 1	7 14	1 3	3	5	1.0	3.0	0	0	0	0	0	0	0	0	0	1	0	1	0	0	0	0
NFL TO	OTALS	6	5 1	7 14	1 3	3	5	1.0	3.0	0	0	0	0	0	0	0	0	0	1	0	1	0	0	0	0

SINGLE-GAME HIGHS: DEFENSIVE

6 at Houston Texans, Oct 25, 2020 4 at Indianapolis Colts, Nov 22, 2020 Sacks 1.0 vs. Chicago Bears, Nov 29, 2020

Tackles For Loss

1 vs. Philadelphia Eagles, Dec 06, 2020 1 vs. Chicago Bears, Nov 29, 2020

.1 more at 1

Special Teams Tackles 1 vs. Chicago Bears, Nov 29, 2020

2020 GAME-BY-GAME REGULAR SEASON STATISTICS (PACKERS)

					T/	ACKLE	S			INT	ERCE	PTI	ONS	8	0.	FUM	В	S.	T		MIS	C		
DATE	OPPONENT	P/S	TK	S A	SK	YDS 1	FL Y	DS Q	ВН	NO Y	/DS I	G	TD F	D	FF I	FR Y	DS	TK S A	FF	FR	S	Α	W/L	SCORE
09/13	at Vikings								Ì	NJU	RED	RES	SER'	VE									W	43-34
09/20	Lions								- 1	NJU	RED	RES	SER'	۷E									W	42-21
09/27	at Saints								- 1	NJU	RED	RES	SER'	۷E									W	37-30
10/05	Falcons								- 1	NJU	RED	RES	SER'	۷E									W	30-16
10/18	at Buccaneers								- 1	NJU	RED	RES	SER'	۷E									L	10-38
10/25	at Texans	S	6	6 0	0.0	0.0	1	0	0	0	0	0	0	0	0	0	0	000	0	0	0	0	W	35-20
11/01	Vikings	S	3	1 2	0.0	0.0	0	0	0	0	0	0	0	0	0	0	0	000	0	0	0	0	L	22-28
11/05	at 49ers								F	RESE	RVE/	CO	∕ID-	19									W	34-17
11/15	Jaguars	Р	0	0 0	0.0	0.0	0	0	0	0	0	0	0	0	0	0	0	000	0	0	0	0	W	24-20
11/22	at Colts	S	4	3 1	0.0	0.0	0	0	0	0	0	0	0	0	0	0	0	000	0	0	0	0	L	31-34+
11/29	Bears	S	2	2 0	1.0	3.0	1	3	0	0	0	0	0	0	0	0	0	101	0	0	0	0	W	41-25
12/06	Eagles	S	2	2 0	0.0	0.0	1	2	0	0	0	0	0	0	0	0	0	000	0	0	0	0	W	30-16
2020 T	OTALS	6-5	17	14 3	1.0	3.0	3	5	0	0	0	0	0	0	0	0	0	101	0	0	0	0	9-3	

+ - Overtime

Ht: 5-10 | Wt: 182 | Born: October 11, 1994 | NFL Games Played/Started: 21/3 | Acquired: FA-20

AT A GLANCE ...

- » A third-year player out of Tulane University, was originally drafted by the New York Jets in the sixth round (No. 179 overall) of the 2018 NFL Draft.
- » Was traded on Aug. 31, 2019, to the Seattle Seahawks.
- » Spent part of last season on the practice squads of the Seahawks and Jacksonville Jaguars before being promoted to the Jaguars' active roster, where he went on to play in four games with one
- » As a rookie, played in 16 games with two starts for the Jets, recording 19 tackles (16 solo) and a pass defensed.

2020 SEASON: Signed with Green Bay on Sept. 7 and was inactive for four of the first live games. Suffered a hamstring injury in his Packers debut and was placed on injured reserve on Oct. 20...At Minnesota (Sept. 13): Inactive (healthy scratch)...Vs. Detroit (Sept. 20): Inactive (healthy scratch)...Vs. Atlanta (Oct. 5): Inactive (healthy scratch)...Vs. Atlanta (Oct. 5): Inactive (healthy scratch)...At Tampa Bay (Oct. 18): Saw his first action as a Packer, but his day was ended after two plays on special teams due to a hamstring injury.

REGULAR SEASON COMPARISON: DEFENSIVE - DETROIT LIONS

			TACKLES								N	/IISC	
DATE OPP	W/L GP/G	TOT	SOLO	ASST	SACK	YDS.	INT	TFL	PD	QBH	TD	FF	FR
9/10/18 NYJ @ DET	W P	1	1	0	0.0	0	0	0	0	0	0	0	0
TOTALS	1/0 1/0	- 1	- 1	0	0.0	0	0	0	0	0	0	0	0

PARI	RY NICK	ERSON'S NF	L R	EGI	UL	AR	SEA	SO	N DE	EFEN	ISI	VE S	TA	TIS	TI	cs									
						T/	ACKLI	ES			IN	TERC	EPT	ION	S	0.	. FU	MB			ST			MI	SC
DATE	TEAM	GP G	STK	S	Α	TFL	YDS	SK	YDS	QBH	NO	YDS	LG	TD	PD	FF	FR	YDS	TK	S	Α	FF	FR	S	Α
2018	Jets	16	2 19	16	3	1	7	0.0	0.0	0	0	0	0	0	1	0	0	0	2	2	0	0	0	0	0
2019	Jaguars	4	1 3	2	1	0	0	0.0	0.0	0	0	0	0	0	0	0	0	0	3	2	1	0	0	0	0
2020	Packers	1	0 0	0	0	0	0	0.0	0.0	0	0	0	0	0	0	0	0	0	0	0	0	0	0	0	0
NFL TO	OTALS	21	3 22	18	4	1	7	0.0	0.0	0	0	0	0	0	1	0	0	0	5	4	1	0	0	0	0

SINGLE-GAME HIGHS: DEFENSIVE

 Total Tackles
 6 vs. Minnesota Vikings, Oct 21, 2018

 6 vs. Denver Broncos, Oct 07, 2018

 Passes Defensed
 1 vs. Indianapolis Colts, Oct 14, 2018

Tackles For Loss Special Teams Tackles 1 vs. Minnesota Vikings, Oct 21, 2018 2 at Atlanta Falcons, Dec 22, 2019

1 at Oakland Raiders, Dec 15, 2019 ...2 more at 1.

2020 GAME-BY-GAME REGULAR SEASON STATISTICS (PACKERS)

					Ī	TACKI	.ES			INT	ERCI	PTIO	NS	0.	FUN	IB		ST		IV	IISC	;		
DATE	OPPONENT	P/S	TK	SA	SK	YDS	TFL	YDS	QBH	NO	YDS	LG TI) PD	FF	FR Y	DS	TK S	Α	FF F	R	S A	١	W/L	SCORE
09/13	at Vikings										INA	CTIVE											W	43-34
09/20	Lions										INA	CTIVE											W	42-21
09/27	at Saints										INA	CTIVE											W	37-30
10/05	Falcons										INA	CTIVE											W	30-16
10/18	at Buccaneers	Р	0	0 0	0.0	0.0	0	0	0	0	0	0 (0 0	0	0	0	0 0	0	0	0	0 ()	L	10-38
10/25	at Texans									INJ	URED	RES	ERVE	Ε									W	35-20
11/01	Vikings									INJ	URED	RES	ERVE	Ε									L	22-28
11/05	at 49ers									INJ	URED	RES	ERVE	Ε									W	34-17
11/15	Jaguars									INJ	URED	RES	ERVE	Ε									W	24-20
11/22	at Colts									INJ	URED	RES	ERVE	Ε									L	31-34+
11/29	Bears									INJ	URED	RES	ERVE	Ε									W	41-25
12/06	Eagles									INJ	URED	RES	ERVE										W	30-16
2020 T	OTALS	1-0	0	0 0	0.0	0.0	0	0	0	0	0	0	0 0	0	0	0	0 0	0	0	0	0 (0	9-3	

+ - Overtime

Ht: 6-7 | Wt: 314 | Born: January 2, 1996 | NFL Games Played/Started: 12/0 | Acquired: FA-19

AT A GLANCE ...

- » Was inactive for three games for the Packers in 2019 before being placed on injured reserve (elbow) on Dec. 21. Was signed to the active roster from the practice squad on Nov. 26, 2019 after spending the first 11 weeks of the season on the practice squad.
- » Signed by Green Bay as an undrafted free agent on May 3, 2019. Played in 45 games with 32 starts over four seasons (2015-18) at
- Virginia Tech, lining up as a starter at left tackle for two seasons (2016-17) before moving to right tackle for his senior season.

2020 SEASON: Has appeared in all 12 games, seeing limited action on offense and special teams...At Minnesota (Sept. 13): Made his NFL debut, appearing on seven plays on special teams (field goals and extra points)...Vs. Detroit (Sept. 20): Saw his first NFL action from scrimmage, taking over at LT for David Bakhtiari for the final five plays of the game with the Packers leading, 42-21. Also appeared on six plays on special teams...At

New Orleans (Sept. 27): Played seven snaps on special teams...Vs. Atlanta (Oct. 5): Appeared on five plays on special teams...At Tampa Bay (Oct. 18): Played two snaps on special teams...At Houston (Oct. 25): Appeared on five plays on special teams...Vs. Minnesota (Nov. 1): Played two snaps on special teams...At San Francisco (Nov. 5): Played LT for the final four snaps of the game with the Packers holding a big lead. Also played six snaps on special teams...Vs. Jacksonville (Nov. 27): Appeared on four plays on special teams...At Indianapolis (Nov. 22): Played five snaps on special teams...Vs. Chicago (Nov. 29): Came in at LT for Bakhtiari for the final two snaps of the game (kneel-downs) and also played six snaps on special teams...Vs. Philadelphia (Dec. 6): Appeared on five snaps on special teams...Vs. Philadelphia (Dec. 6): Appeared on five snaps on special teams.

YOSH NIJMAN'S NFL REGULAR SEASON STATISTICS

DATE	TEAM	GP	GS
2020	Packers	12	0
NFL TO	OTALS	12	0

Ht: 6-3 | Wt: 313 | Born: July 30, 1993 | NFL Games Played/Started: 52/18 | Acquired: FA-16

AT A GLANCE ...

- » Matched his career-high with 14 games played last season, seeing significant time at center in relief of an injured Corey Linsley in Week 5 at Dallas (55 snaps) and in Week 17 at Detroit (68 snaps).
- » Made a career-best four starts in 2018, opening two games at left guard and two at right guard.
- Played in 12 games with two starts in 2017, opening at LG in Week
 4 vs. Chicago and at RG in Week 17 at Detroit.
 Spent the entire 2016 season on Green Bay's practice squad. Was
- » Spent the entire 2016 season on Green Bay's practice squad. Was originally signed by the Packers as an undrafted free agent on June 1, 2016, after participating in Green Bay's rookie orientation camp that May on a tryout basis.
- » Appeared in 44 career games with 26 starts at Duke, closing out his career with 21 consecutive starts at LG.
- » Earned honorable mention All-Atlantic Coast Conference recognition from the Atlantic Coast Sports Media Association and the conference's coaches as a senior in 2015 after helping pave the way for an offense that averaged 192.9 rushing yards per game.

2020 SEASON: Has started all 12 games, opening 10 at RG and two at LG...Part of a line that has allowed one sack or zero sacks in a league-best 10 games...Has helped the Packers rank No. 1 in scoring (31.6 ppg) and time of possession (32-49), No. 2 in total offense (396.6 ypg), sacks allowed (14) and yards per play (6.28), No. 5 in passing offense (272.4 ypg), No. 3 in giveaways (nine), No. 4 in third-down percentage (47.9), tied for No. 8 in rushing offense (124.2 ypg) and No. 10 in rushing average (4.53)...At Minnesota (Sept. 13): Started at LG, appearing on the first 32 snaps of the game before departing in the second quarter due to a shoulder injury, and did not return. Helped the offense rack up 271 total yards in the first half...Vs. Detroit (Sept. 20): Started at RG and played all 73 snaps with the first 65 snaps at RG and the final eight at C in place of an injured Corey Linsley (hand). Helped clear holes for RB Aaron Jones' career-high 168 rushing yards and two Tbs on 18 carries (9.3 avg.) as Jones finished with a career-best 236 yards from scrimmage, the third most in a game in franchise history. Part of an offense that racked up 259 yards rushing on 35 attempts (7.4 avg.), the top yardage total by Green Bay since Dec. 28, 2003, vs. Denver (262 yards on 34 carries). Also was part of a line that allowed just one sack of Rodgers on the afternoon...At New Orleans (Sept. 27): Started

at RG and played all 62 snaps as the line allowed just one sack on the evening as the Packers became the first team in NFL history to score 35-plus points with no turnovers in each of the first three games of the season. Protected Rodgers as he connected on 21 of 32 passes for 283 yards and three TDs for a 124.9 rating... Vs. Atlanta (Oct. 5): Started at RG and played all 63 snaps, helping protect Rodgers as he was sacked just once on the evening and completed 27 of 33 passes for 327 yards and four TDs with no INTs for a 147.5 rating... At Tampa Bay (Oct. 18): Started at RG and played all 63 snaps... At Houston (Oct. 25): Started at RG and played all 63 snaps... At Houston (Oct. 25): Started at RG and and played all 63 snaps...At Houston (Oct. 25): Started at RG and played all 62 snaps, part of a line that did not allow a sack as Rodgers connected on 23 of 34 passes for 283 yards and four TDs with no INTs (132.4 rating)...Vs. Minnesota (Nov. 1): Started at RG and played all 75 snaps, part of a line that allowed just one sack as Rodgers completed 27 of 41 passes for 291 yards and three TDs with no INTs (110.9 rating)...At San Francisco (Nov. 5): Started at RG and played all 66 snaps, beliging to protect Rodgers as be was sacked just once on the helping to protect Rodgers as he was sacked just once on the evening and as he connected on 25 of 31 passes for 305 yards and four TDs with no INTs for a 147.2 rating... Vs. Jacksonville (Nov. 15): Started at RG and played all 65 snaps, part of a line that allowed only one sack on the day as Rodgers threw for 325 yards and two TDs with one INT on 24-of-34 passing (108.1 yards and two TDs with one INT on 24-of-34 passing (108.1 rating)... At Indianapolis (Nov. 22): Started at R6 and played all 60 snaps, helping to protect Rodgers as he was sacked just once and connected on 27 of 38 passes for 311 yards and three TDs with one INT (110.7 rating)...Vs. Chicago (Nov. 29): Started at RG, but departed the game in the fourth guarter (toe). Played 58 of 71 snaps, part of a line that did not allow a sack as Rodgers posted a 132.3 passer rating (21 of 29 for 211 yards and four TDs with no INTS) and the officer cracked up 132 yields average and with no INTs) and the offense racked up 182 rushing yards and at TD on 39 carries (4.7 avg.)...**Vs. Philadelphia (Dec. 6)**: Started at LG and played all 61 snaps, shifting to the LG spot with Linsley sidelined to a knee injury and Elgton Jenkins moving to C. Protected Rodgers as he threw for 295 yards and three TDs on 25-of-34 passing. Also blocked for Jones, who racked up 130 yards on just 15 carries (8.7 avg.), highlighted by a career-long 77-yard TD run in the fourth quarter as Jones became the first player in team history to have two TD runs of 75-plus yards in a season.

LUCAS PATRICK'S NFL REGULAR SEASON STATISTICS

DATE	TEAM	GP	GS
2017	Packers	12	2
2018	Packers	14	4
2019	Packers	14	0
2020	Packers	12	12
NFL TO	OTALS	52	18

LUCAS PATRICK'S NFL POSTSEASON STATISTICS

DATE	TEAM	GP	GS
2019	Packers	2	0
NFL TO	OTALS	2	0

Ht: 6-3 | Wt: 238 | Born: September 7, 1995 | NFL Games Played/Started: 8/0 | Acquired: FA-19

AT A GLANCE ...

- » Spent the entire 2019 season on the Packers' practice squad after originally signing with Green Bay as an undrafted free agent on May 3, 2019
- » Played in 41 games with 22 starts over four seasons at Arkansas (2014, 2016-18), seeing action at linebacker and at defensive end. Totaled 105 tackles (54 solo), 18½ tackles for a loss, 7½ sacks, 16 QB furries, four forced fumbles, two fumble recoveries and two passes defensed.
- » Attended Dillard High School in Fort Lauderdale, Fla., where he registered 83 tackles, 34 tackles for a loss, 25 sacks and four forced fumbles as a senior in 2013. Saw time at cornerback, safety, LB and DE for the Panthers.
- His cousin, Darius Butler, played defensive back in the NFL for nine seasons with the New England Patriots (2009-10), Carolina Panthers (2011) and Indianapolis Colts (2012-17).

2020 SEASON: Has played in eight games, recording five special teams tackles and appearing on defense...Ranks tied for No. 3 on the team in special teams tackles...Was inactive for Weeks 1-3 (groin) and Week 8 (healthy scratch)...Vs. Atlanta (Oct. 5): Made his NFL debut, playing eight defensive snaps and seven snaps on special teams...At Tampa Bay (Oct. 18): Appeared on 10 plays on defense and 15 plays on special teams...Vs. Minnesota (Nov. 1): lnactive (healthy scratch)...At San Francisco (Nov. 3): Posted ateam-high three special teams tackles on 14 snaps while also playing 16 snaps on defense. While covering a punt late in the second quarter, tackled RB Austin Walter at the San Francisco 25 to log the first special teams tackle of his career...Vs. Jacksonville (Nov. 15): Appeared on 25 snaps on special teams...At Indianapolis (Nov. 22): Played three snaps on defense and 26 snaps on special teams, recording a special teams tackle...Vs. Chicago (Nov. 29): Got in on nine defensive snaps and 17 snaps on special teams...Vs. Philadelphia (Dec. 6): Notched a special teams tackle in 21 plays of work. Also saw time on four defensive plays.

RAN	DY RAM	SEY'S NF	L RE	GU	L/	۱R	SE	ASO	N E	EFE	NSI	VE	STA	TIS	TI	cs										
							T	ACKL	ES			IN	ITERO	EPT	ION	S	0.	. FU	MB			ST			MI	SC
DATE	TEAM	GP	GS	TK	S	Α	TFL	YDS	SK	YDS	QBH	NO	YDS	LG	TD	PD	FF	FR	YDS	TK	S	Α	FF	FR	S	Α
2020	Packers	8	0	0	0	0	0	0	0.0	0.0	0	0	0	0	0	0	0	0	0	5	2	3	0	0	0	0
NFL T	OTALS	8	0	0	0	0	0	0	0.0	0.0	0	0	0	0	0	0	0	0	0	5	2	3	0	0	0	0

SINGLE-GAME HIGHS: DEFENSIVE

Special Teams Tackles 3 at San Francisco 49ers, Nov 05, 2020 1 vs. Philadelphia Eagles, Dec 06, 2020

...1 more at 1.

2020 GAME-BY-GAME REGULAR SEASON STATISTICS (PACKERS)

				TACKI	ES.			INT	ERCI	PT	ON	S	0.	FUN	IB	\$	T		MIS	C		
DATE	OPPONENT	P/S	TK S A S	K YDS	TFL	YDS	QBH	NO	YDS	LG	TD	PD	FF	FR Y	DS	TK S A	\ FF	FR	S	Α	W/L	SCORE
09/13	at Vikings						G <i>A</i>	ME	INAC	TIV	E/IN	IJŪ	RY								W	43-34
09/20	Lions						G <i>A</i>	ME	INAC	TIV	E/IN	IJU	RY								W	42-21
09/27	at Saints						G/	ME	INAC	TIV	E/IN	IJU	RY								W	37-30
10/05	Falcons	Р	0 0 0 0	0.0	0	0	0	0	0	0	0	0	0	0	0	0 0 0	0 (0	0	0	W	30-16
10/18	at Buccaneers	Р	0 0 0 0	0.0	0	0	0	0	0	0	0	0	0	0	0	0 0 0	0 (0	0	0	L	10-38
10/25	at Texans	Р	0 0 0 0	0.0	0	0	0	0	0	0	0	0	0	0	0	0 0 0	0	0	0	0	W	35-20
11/01	Vikings								INA	CTI	/E										L	22-28
11/05	at 49ers	Р	0 0 0 0	0.0	0	0	0	0	0	0	0	0	0	0	0	3 1 2	2 0	0	0	0	W	34-17
11/15	Jaguars	Р	0 0 0 0	0.0	0	0	0	0	0	0	0	0	0	0	0	0 0 0	0	0	0	0	W	24-20
11/22	at Colts	Р	0 0 0 0	0.0	0	0	0	0	0	0	0	0	0	0	0	11(0 (0	0	0	L	31-34+
11/29	Bears	Р	0 0 0 0	0.0	0	0	0	0	0	0	0	0	0	0	0	0 0 0	0 (0	0	0	W	41-25
12/06	Eagles	Р	0 0 0 0	0.0	0	0	0	0	0	0	0	0	0	0	0	101	0	0	0	0	W	30-16
2020 T	OTALS	8-0	0000.	0.0	0	0	0	0	0	0	0	0	0	0	0	5 2 3	0	0	0	0	9-3	

+ - Overtime

Ht: 5-11 | Wt: 186 | Born: December 28, 1993 | NFL Games Played/Started; 28/5 | Acquired: FA-18

AT A GLANCE ...

- » Set career highs in 2019 in games played (13), starts (four), total tackles (30), solo tackles (23) and passes defensed (one). Also tied for the team lead with a career-best nine tackles on special teams.
- After being released by the Kansas City Chiefs following the 2018 training camp, spent Weeks 2-9 on the Packers' practice squad before being elevated to Green Bay's active roster, where he would go on to play in five games before being placed on injured reserve (shoulder) on Dec. 22, 2018.
- Spent his entire rookie season (knee) and the first eight games of his second season (ankle) on injured reserve. After being released by the San Francisco 49ers on Oct. 31, 2017, was signed to the Kansas City Chiefs' practice squad on Nov. 9, 2017, where he would finish the season.
- Was selected by the San Francisco 49ers in the third round of the 2016 NFL Draft with the No. 68 overall pick
- Played in 27 games with seven starts in three seasons (2013-15) at Mississippi State, totaling 99 tackles (69 solo), 51/2 tackles for a loss, five INTs and 13 passes defensed. Missed the second half of his senior season with a knee injury.

2020 SEASON: Has played in 10 games with one start, logging 20 tackles (14 solo), two quarterback hits, one pass defensed and four special teams tackles...Inactive in Weeks 9-10

(shoulder)...At Minnesota (Sept. 13): Appeared on 24 plays on defense and 18 plays on special teams, logging two tackles (both solo) on defense. Also posted one assisted special teams tackle... Vs. Detroit (Sept. 20): Played on 12 snaps on defense tackle...Vs. Detroit (Sept. 20): Played on 12 snaps on defense and 23 snaps on special teams, finishing with one solo tackle, one quarterback hit and one pass defensed...At New Orleans (Sept. 27): Played on 32 snaps on defense and 24 snaps on special teams, logging three tackles (two solo) and one special teams tackle...Vs. Atlanta (Oct. 5): Appeared on 39 defensive plays, registering five tackles (three solo) before exiting the game in the fourth quarter with an injury. Also appeared on 17 plays on special teams...At Tampa Bay (Oct. 18): Recorded one quarterback hit while playing 22 defensive snaps. Also played 23 snaps on special teams...At Houston (Oct. 18): Made his first start of the season in place of an injured Darnell Savage and made a season—high six tackles (three solo) while playing all 68 a season-high six tackles (three solo) while playing all 68 defensive snaps. Also played nine snaps on special teams... Vs. Minnesota (Nov. 1): Appeared on four defensive plays and four plays on special teams...At San Francisco (Nov. 5): Inactive (shoulder)...Vs. Jacksonville (Nov. 15): Inactive (shoulder)...At (Shoulder)...VS. Jacksonvine (Nov. 19): Inactive (Shoulder)...VS. Indicanapolis (Nov. 22): Recording a tackle while playing 26 snaps on special teams. Also got in for one defensive play...Vs. Chicago (Nov. 29): Posted three tackles (all solo) while getting in on 30 defensive snaps. Also recorded a tackle in 16 plays of work on special teams...Vs. Philadelphia (Dec. 6): Saw time on nine defensive plays and 20 special teams plays.

REGULAR SEASON COMPARISON: DEFENSIVE - DETROIT LIONS

			1	TACKLES								N	MISC	
DATE OPP	W/L	GP/GS	TOT	SOLO	ASST	SACK	YDS.	INT	TFL	PD	QBH	TD	FF	FR
10/14/19 GB vs. DET	W	S	2	1	1	0.0	0	0	0	1	0	0	0	0
9/20/20 GB vs. DET	W	Р	1	1	0	0.0	0	0	0	1	1	0	0	0
TOTALS	2/0	2/1	3	2	1	0.0	0	0	0	2	1	0	0	0

WILL	. REDMO	ND'S NFL F	REGI	JLA	R S	EA	SON	DE	FEN	ISIV	E S	TAT	IS	ГІС	s										
						T/	CKLE	S			IN	TERC	EPT	ION	S	0.	. FU	MB			ST			MI	SC
DATE	TEAM	GP	GS T	K S	Α	TFL	YDS	SK	YDS	QBH	NO	YDS	LG	TD	PD	FF	FR	YDS	TK	S	Α	FF	FR	S	Α
2018	Packers	5	0	0 0	0	0	0	0.0	0.0	0	0	0	0	0	0	0	0	0	1	1	0	0	0	0	0
2019	Packers	13	4 3	0 23	7	1	2	0.0	0.0	0	0	0	0	0	1	0	0	0	8	6	2	0	0	0	0
2020	Packers	10	1 2	0 14	6	0	0	0.0	0.0	2	0	0	0	0	1	0	0	0	4	3	1	0	0	0	0
NFL T	OTALS	28	5 5	0 37	13	- 1	2	0.0	0.0	2	0	0	0	0	2	0	0	0	13	10	3	0	0	0	0

WILL	REDMO	ND'S NFL P	osī	rs	E	A S	SON	DE	FEN	ISIV	E ST	ΑT	ISTI	cs												
							T	ACKL	.ES			IN	TERC	EPT	ION	S	0.	. FU	MB			ST			MI	SC
DATE	TEAM	GP (GS T	K	S	Α	TFL	YDS	SK	YDS	QBH	NO	YDS	LG	TD	PD	FF	FR	YDS	TK	S	Α	FF	FR	S	Α
2019	Packers	2	0	1	1	0	0	0	0.0	0.0	0	0	0	0	0	0	0	0	0	1	1	0	0	0	0	0
NFL TO	OTALS	2	0	1	1	0	0	0	0.0	0.0	0	0	0	0	0	0	0	0	0	1	1	0	0	0	0	0

SINGLE-GAME HIGHS: DEFENSIVE

Total Tackles 8 vs. Oakland Raiders, Oct 20, 2019 8 vs. Philadelphia Eagles, Sep 26, 2019 Passes Defensed

1 vs. Detroit Lions, Sep 20, 2020

1 vs. Detroit Lions, Oct 14, 2019

Tackles For Loss Special Teams Tackles 1 at Dallas Cowboys, Oct 06, 2019

3 at Los Angeles Chargers, Nov 03, 2019 3 at Dallas Cowboys, Oct 06, 2019

				T.	ACKL	.ES			NTI	ERCE	PT	ION	S	0.	FUN	ИB	5	T		MIS	C		
DATE	OPPONENT	P/S	TK	S A SK	YDS	TFL \	/DS QE	HN	10 Y	'DS I	LG	TD	PD	FF	FR ۱	/DS	TK S /	\ FF	FR	S	Α	W/L	SCORE
09/13	at Vikings	Р	2	2 0 0.0	0.0	0	0	0	0	0	0	0	0	0	0	0	10	0	0	0	0	W	43-34
09/20	Lions	Р	1	1 0 0.0	0.0	0	0	1	0	0	0	0	1	0	0	0	000	0 (0	0	0	W	42-21
09/27	at Saints	Р	3	2 1 0.0	0.0	0	0	0	0	0	0	0	0	0	0	0	11(0 (0	0	0	W	37-30
10/05	Falcons	Р	5	3 2 0.0	0.0	0	0	0	0	0	0	0	0	0	0	0	000	0 (0	0	0	W	30-16
10/18	at Buccaneers	Р	0	0.0 0.0	0.0	0	0	1	0	0	0	0	0	0	0	0	000	0 (0	0	0	L	10-38
10/25	at Texans	S	6	3 3 0.0	0.0	0	0	0	0	0	0	0	0	0	0	0	000	0 (0	0	0	W	35-20
11/01	Vikings	Р	0	0.0 0.0	0.0	0	0	0	0	0	0	0	0	0	0	0	000	0 (0	0	0	L	22-28
11/05	at 49ers						(GAN	1E II	NACT	TIVE	/IN	JUI	RY								W	34-17
11/15	Jaguars						(GAN	1E II	NACT	TIVE	/IN	JUI	RY								W	24-20
11/22	at Colts	Р	0	0.0 0.0	0.0	0	0	0	0	0	0	0	0	0	0	0	110	0 (0	0	0	L	31-34+
11/29	Bears	Р	3	3 0 0.0	0.0	0	0	0	0	0	0	0	0	0	0	0	11(0 (0	0	0	W	41-25
12/06	Eagles	Р	0	0.0 0.0	0.0	0	0	0	0	0	0	0	0	0	0	0	000	0 (0	0	0	W	30-16
2020 T	OTALS	10-1	20	14 6 0.0	0.0	0	0	2	0	0	0	0	1	0	0	0	4 3	0	0	0	0	9-3	

^{+ -} Overtime

Ht: 6-2 | Wt: 225 | Born: December 2, 1983 | NFL Games Played/Started: 193/186 | Acquired: D1-05

AT A GLANCE ...

- » Ranks No. 2 in NFL history (min. 1,500 attempts) in career passer rating (103.4) and TD/INT ratio (4.55, 400/88) and No. 1 in
- interception percentage (1.36).

 Was named to the 2010s All-Decade Team by the Pro Football Hall of Fame, one of two QBs (Tom Brady) selected to the team by the
- HOF's 48-member selection committee.

 Has been selected to the Pro Bowl in eight of the last 11 seasons (2009, 2011-12, 2014-16, 2018-19).
 Set an NFL single-season record in 2018 with his interception
- percentage of 0.34 (two INTs on 597 attempts), besting the previous mark held by Chiefs QB Damon Huard (0.41 in 2006) Also set a league record in 2018 for consecutive passing attempts without an INT (402)
- Has posted eight seasons (2009, 2011-12, 2014-16, 2018-19) with 500-plus passing attempts and fewer than 10 INTs, the most in NFL history ahead of Patriots QB Tom Brady (six) and Falcons QB Matt Ryan (three)
- Has been named the NFL's Most Valuable Player by The Associated Press twice in his career (2011, 2014), one of only eight players in league history to win the award multiple times
- Is one of only two QBs in NFL history with 50,000-plus passing yards and 3,000-plus rushing yards (John Elway).
- In 186 career regular-season starts (since 2008), has posted 65 games with 300-plus passing yards (No. 5 in the NFL over that games with 300-pius passing yards (No. 3 in the NFL Over that span), 116 without an interception (No. 1, min. 15 attempts) and 101 with a 100-pius passer rating (No. 2). In the franchise record books, holds seven of the top eight single-
- season marks for passer rating (2009-14, 2016), four of the top six for passing TDs (2011-12, 2014, 2016), six of the top seven for completion percentage (2010-14, 2016) and five of the top seven for passing yards (2009, 2011, 2014, 2016, 2018)
- In 2011, set an IVFL single-season record with a 122.5 passer rating and set franchise records for TD passes (45), passing yards (4,643), completion percentage (68.3), yards per attempt (9.25) and 300-yard games (eight, matched in 2014).

2020 SEASON: Has started all 12 games and has completed 286 of 415 passes (68.9 pct.) for 3,395 yards and 36 TDs with four INTS (118.5 rating)... Ranks No. 1 in the NFL in passer rating and passing TDs, No. 2 in TD/INT ratio (9.00), No. 5 in yards per attempt (8.18) and No. 2 in interception percentage (0.96)...IS one of only two OBs in NFL history (Tom Brady, 2007) to throw 35-plus TD passes with five or fewer INTs in the first 12 games of the season, having now done it twice (37/5 in 2011)... His 36 TD passes are the second most through 12 games in team history helion don't be 32 TDe in 2011. behind only his 37 TDs in 2011...Has thrown four-plus TD passes in five games this season, tied for the most in the NFL in 2020 and tied for the most in a season in franchise history (Rodgers in 2011, Brett Favre in 1996)...Has nine games with three-plus TD passes, the second most in a season in team history behind his 10 in 2011...Has posted eight games with three-plus TD passes and no INTs, tied for the most in a season in league history (Rodgers in 2014, Brady in 2007)... Has 11 games this season with at least two TD passes and a 100-plus passer rating, tied for the fourth most in a season in NFL history behind only his 13 games in 2011, Patrick Mahomes (13 in 2018) and Matt Ryan (12 in 2016)... Has posted a 100-plus passer rating and three-plus passing TDs in nine games this season, four more than any other player (Mahomes and Russell Wilson with five) and one shy of the most in a season in NFL history (Rodgers, 2011; Brady, 2007; Mahomes, 2018)...Has averaged 8-plus yards per passing attempts in a league-high nine games this season...Ranks No. 3 in the league with a 114.4 passer rating on third down, in the league with a 114.4 passer rating on third down completing 72 of 112 passes for a league-high 1,079 yards and 10 TDs (tied for No. 2) with three INTS...Ranks No. 1 in the NFL with an average of 9.6 yards per attempt on third down...Has posted a league-best 137.1 rating on play-action passes (78 of 109, 936 yards, 14 TDs, zero INTS)...Has completed a league-high 12 passes of 40-plus yards on the season and four TDs of 40-plus yards, tied for No. 4 in the NFL...Has connected on 48 passes of 20-plus yards, good for No. 3 in the league, and 10 TDs of 25-plus yards, which ranks No. 4 in the NFL...Has rushed for 90 yards and a TD on 19 carries (4.7 avg.)...At Minnesota (Sept. 13): Completed 32 of 44 passes (72.7 pct.) for 364 yards and four TDs with no INTs for a 127.5 rating, just the second time in his career that he posted 30-plus completions, 350-plus passing yards, four-plus TDs and no INTs in a game (vs. Washington;

Sept. 15, 2013). Became only the second NFL guarterback to hit those marks in a season opener since the 1970 AFL-NFL merger (Andrew Luck, 2016). Connected on four passes of 35-plus yards (45, 40, 39, 38), matching his single-game career high (vs. San Francisco; Dec. 5, 2010). Completed 20 passes for 337 yards and four TDs to WRs Dayante Adams, Allen Lazard and Marquez four TDs to WRs Davante Adams, Allen Lazard and Marquez Valdes-Scantling, just the second time since the NFL merger that the Packers have had a WR corps register 20-plus catches for 300-plus yards and four-plus TDs in a single game (vs. Denver; Oct. 2, 2011). • Vs. Dertori (Sept. 20): Connected on 18 of 30 passes (60.0 pct.) for 240 yards and two TDs with no INTs for a 107. Fatting. Posted three completions of 25-plus yards on the afternoon (41-yarder to Valdes-Scantling, 30-yarder to RB Aaron Jones, 25-yarder to Lazard). • At New Orleans (Sept. 27): Posted 1124 0 paser reting completing 21 of 22 pases (655 ept.) a 124.9 passer rating, completing 21 of 32 passes (65.6 pct.) for 283 yards and three TDs with no INTs. Threw a pair of TD passes to tight ends, an 18-yarder to Marcedes Lewis late in the third quarter and a 1-yarder to Robert Tonyan late in the fourth quarter, his first game with two TD passes to TEs since Nov. 15, 2015, vs. Detroit. Connected with Lazard for a season-long 72-yard Detroit. Connected with Lazard for a season-long /2-yard completion on the opening drive of the second half down to the New Orleans 3, his league-best 21st completion of 70-plus yards since 2008. Added 12 rushing yards on two carries (6.0 avg.), highlighted by a season-long 13-yard pickup on a third-and-12 late in the first quarter... Vs. Atlanta (Oct. 5): Threw for 327 yards and four TDs with no INTs on 27-of-33 passing (31.8 pct.), yards and four 150 with no INI 5 on 27-01-35 passing (81.8 pct.), just the third game in his career that he posted a completion percentage of 80-plus, 325-plus passing yards, four-plus passing TDs and zero INTs (vs. Washington in 2013, vs. Oakland in 2019). Completed all 20 of his passes targeted for RBs and TEs as those position groups finished with 20 receptions for 241 yards (12.1 avg.) and four TDs, the third-most receiving yards by Green Bay's RBs/TEs in a game since the 1970 merger behind only the 285 yards at Tampa Bay in 1980 and the 269 vs. Washington in 1983. It marked his ninth career game with 325plus passing yards, four-plus passing 1Ds and zero INTs as he
moved past Manning for the third most all-time behind Drew
Brees (17) and Tom Brady (12)... At Tampa Bay (Det. 18):
Completed 16 of 35 passes (45.7 pct.) for 160 yards with two
INTs for a 35.4 rating. Threw just his third career pick-six when
he was intercepted for a TD by CB Jamel Dean in the second
quarter on his 6,215th career passing attempt... At Houston (Oct.
25): Connected on 23 of 34 passes (67.6 pct.) for 283 yards and
four TDs with no INTs for a 132.4 rating, his 21st career game
with four-plus TD passes and zero INTs, the third most in NFL
history behind only Brees (25) and Brady (21). Posted a 142.0
passer rating on third down, connecting on 7 of 11 passes for
125 yards and two TDs, with all seven of those completions going
to Adams... Vs. Minnesola (Nov. 1): Threw for 291 yards and
three TDs on 27-of-41 passing (65.9 pct.) with no INTs, lied with
Peyton Manning for the third most in NFL history behind only
Brady (60) and Brees (54). All three of his TD passes went to Washington in 1983. It marked his ninth career game with 325-Brady (60) and Brees (54). All three of his TD passes went to Adams, just the second time in his career (2012, James Jones Adams, just the second time in his career (2012, James Johes and Jordy Nelson) that he threw three TD passes in a single game to two different players in the same season (Tonyan in Week 4)... At San Francisco (Nov. 5): Threw for 305 yards and four TDs with no INTs on 25-of-31 passing (80.6 pct.) for a 147.2 passer rating. It was his fourth career game with 300-plus passing yards, four-plus passing TDs, zero INTs and a completion percentage of 80-plus, the second most in NFL history behind only Brees (five). Threw a 52-yard TD pass to Valdes-Scantling with just under two minutes remaining in the first half his 40th only Brees (five). Threw a 52-yard TD pass to Valdes-Scantling with just under two minutes remaining in the first half, his 40th TD pass of 50-plus yards since 2008, the most in the NFL over that span. Threw three TD passes in the first half, the third time this season he has done so, matching his most in a season (2012 and 2016). "Vs. Jacksonville (Nov. 15): Completed 24 of 34 passes (70.6 pct.) for 325 yards and two TDs with one INT for a 1081 rating. Threw a 78-yard TD pass to Valdes-Scantling on the first play of the second quarter, his longest completion since an 80-yard TD to WR Jordy Nelson vs. the N.Y. Jets on Sept. 14, 2014. It marked his 19th career TD pass of 70-plus yards, tied with QB Drew Brees for the most in NFL history. Added a 5-yard TD run with just over two minutes remaining in the first half, the 29th of his career as he moved into a tie with Tobin Rote for the most rushing TDs by a quarterback in franchise history... At Indianapolis (Nov. 22): Connected on 27 of 38 passes (71.1 pct.) for 311 yards and three TDs with one INT (110.7 rating), the first time in franchise history that a OB posted three straight games with 300-plus passing yards and a completion percentage of 70with 300-plus passing yards and a completion percentage of 70-plus percent. Threw three TD passes in the first half for the fourth

time on the season, a career high (three games in 2012 and 2016). Completed a 47-yard pass to Valdes-Scantling down the middle of the field on Green Bay's game-tying drive, the fifth straight game he had completed a pass of 45-plus yards, tied for the longest streak of his career (2011). Appeared in his 191st career game in a Green Bay uniform, moving into the top five in franchise history as he moved past LB Ray Nitschke (190)... Vs. Chicago (Nov. 29): Threw for four TDs and 211 yards on 21-of-29 passing (72.4 pct.), his fifth career game with four-plus TD passes against Chicago, the most in NFL history (Fran Tarkenton, four). Threw three TD passes in the first half for the fifth time on the season, tying Manning (2004) for the most in league history. His fourth TD pass of the game, a 39-yarder down the middle to Tonyan with 6:30 remaining in the third quarter, put him over the 50.000-yard passing mark for his career, just the 11th player in league history to eclipse that total. Reached 50,000 yards on his 6,436th attempt, the second fastest to 50,000 in NFL annals behind only Ben Roethlisberger (6,361). Posted a completion percentage of 70-plus and multiple TD passes in his fourth straight game for the first time in his career. Connected on 15 of

18 passes for 128 yards and three TDs (135.9 rating) on the opening three drives... Vs. Philadelphia (Dec. 6): Completed 24 of 35 passes (68.6 pct.) for 295 yards and three TDs with no INTs for a 128.9 rating. On his third TD pass of the game, a 9-yarder to Adams midway through the third quarter, became the seventh 0B in NFL history to throw 400 TD passes in his career. Became the fastest to reach 400 TD passes in terms of attempts (6,462; previous low was Manning's 7,226) and games (193; previous low was Manning's 7,226) and games (193; previous low was Brees' 205). Also set the NFL mark for fewest INTs at the time of his 400th TD pass with 88 (Brady, 143). Completed 13 of 14 passes in the first half, a career-high 92.9 percentage (min. 10 att.) as he posted a 90-plus completion percentage in a first half for the second time on the season (11 of 12, 91.7 percent vs. Minnesota in Week 8) after never doing so in a first half prior to this season. Threw a 25-yard TD pass to Tonyan in the second quarter, his fifth straight game with a TD pass of 25-plus yards, the longest streak in team history (his previous high was four-game streaks in 2011 and 2014).

REGULAR SEASON COMPARISON: PASSING - DETROIT LIONS

DATE OPP	W/L GP/GS	C ATT	YDS.	AVG.	TD	LG	INT	SK	SKYD	RTG
9/14/08 GB @ DET	W S	24 38	328	8.6	3	62	0	1	4	117.0
12/28/08 GB vs. DET	W S	21 31	308	9.9	3	71	0	4	35	132.2
10/18/09 GB vs. DET	W S	29 37	358	9.7	2	47	1	5	30	113.7
11/26/09 GB @ DET	W S	28 39	348	8.9	3	68	0	1	6	124.7
10/3/10 GB vs. DET	W S	12 17	181	10.6	3	48	2	2	12	105.3
12/12/10 GB @ DET	L S	7 11	46	4.2	0	12	1	2	18	34.7
11/24/11 GB @ DET	W S	22 33	307	9.3	2	65	0	2	11	116.6
11/18/12 GB @ DET	W S	19 27	236	8.7	2	40	1	3	17	106.4
12/9/12 GB vs. DET	W S	14 24	173	7.2	0	38	0	3	25	80.7
10/6/13 GB vs. DET	W S	20 30	274	9.1	1	83	0	1	5	106.8
9/21/14 GB @ DET	L S	16 27	162	6.0	1	18	0	2	15	88.8
12/28/14 GB vs. DET	W S	17 22	226	10.3	2	34	0	0	0	139.6
11/15/15 GB vs. DET	L S	35 61	333	5.5	2	32	0	3	8	83.6
12/3/15 GB @ DET	W S	24 36	273	7.6	2	61	1	3	27	96.2
9/25/16 GB vs. DET	W S	15 24	205	8.5	4	49	0	2	4	129.3
1/1/17 GB @ DET	W S	27 39	300	7.7	4	39	0	1	5	126.0
10/7/18 GB @ DET	L S	32 52	442	8.5	3	54	0	4	19	108.0
12/30/18 GB vs. DET	L S	3 5	26	5.2	0	16	0	1	12	73.8
10/14/19 GB vs. DET	W S	24 39	283	7.3	2	46	1	1	6	90.0
12/29/19 GB @ DET	W S	27 55	323	5.9	2	33	1	1	11	72.0
9/20/20 GB vs. DET	W S	18 30	240	8.0	2	41	0	1	11	107.6
TOTALS	16/5 21/21	434 677	5,372	7.9	43	83	8	43	281	

AAR	ON RODGI	ERS' NF	L REG	ULAR	SEASO	N PAS	SING ST	TATIST	rics					
DATE	TEAM	GP	GS	ATT.	CMP.	PCT.	YDS	AVG.	TD	INT.	LG	SK	LST	RATE
2005	Packers	3	0	16	9	56.3	65	4.1	0	1	16	3	28	39.8
2006	Packers	2	0	15	6	40.0	46	3.1	0	0	16	3	18	48.2
2007	Packers	2	0	28	20	71.4	218	7.8	1	0	43	3	24	106.0
2008	Packers	16	16	536	341	63.6	4,038	7.5	28	13	71t	34	231	93.8
2009	Packers	16	16	541	350	64.7	4.434	8.2	30	7	83t	50	306	103.2
2010	Packers	15	15	475	312	65.7	3,922	8.3	28	11	86t	31	193	101.2
2011	Packers	15	15	502	343	68.3	4,643	9.2	45	6	93t	36	219	122.5
2012	Packers	16	16	552	371	67.2	4,295	7.8	39	8	73	51	293	108.0
2013	Packers	9	9	290	193	66.6	2,536	8.7	17	6	83t	21	117	104.9
2014	Packers	16	16	520	341	65.6	4,381	8.4	38	5	80t	28	174	112.2
2015	Packers	16	16	572	347	60.7	3,821	6.7	31	8	65t	46	314	92.7
2016	Packers	16	16	610	401	65.7	4,428	7.3	40	7	66t	35	246	104.2
2017	Packers	7	7	238	154	64.7	1,675	7.0	16	6	72	22	168	97.2
2018	Packers	16	16	597	372	62.3	4,442	7.4	25	2	75t	49	353	97.6
2019	Packers	16	16	569	353	62.0	4,002	7.0	26	4	74t	36	284	95.4
2020	Packers	12	12	415	286	68.9	3,395	8.2	36	4	78t	13	115	118.5
TOTAL	.S	193	186	6,476	4,199	64.8	50,341	7.8	400	88	93t	461	3,083	103.4

AAR	ON RODG	ERS' NI	FL POS	TSEAS	SON PA	SSING	STATIS	STICS						
DATE	TEAM	GP	GS	ATT.	CMP.	PCT.	YDS	AVG.	TD	INT.	LG	SK	LST	RATE
2007	Packers	1	0	0	0	0.0	0	0.0	0	0	0	0	0	0.0
2009	Packers	1	1	42	28	66.7	423	10.1	4	1	44	5	19	121.4
2010	Packers	4	4	132	90	68.2	1,094	8.3	9	2	38	8	53	109.8
2011	Packers	1	1	46	26	56.5	264	5.7	2	1	21	4	23	78.5
2012	Packers	2	2	72	49	68.1	531	7.4	3	1	44	4	33	97.6
2013	Packers	1	1	26	17	65.4	177	6.8	1	0	26	4	20	97.8
2014	Packers	2	2	69	43	62.3	494	7.2	4	2	46t	3	26	91.1
2015	Packers	2	2	80	45	56.3	471	5.9	4	1	60	2	15	84.9
2016	Packers	3	3	128	80	62.5	1,004	7.8	9	2	42t	10	79	103.8
2019	Packers	2	2	66	47	71.2	569	8.6	4	2	65	5	38	104.9
TOTAL	S	19	18	661	425	64.3	5,027	7.6	40	12	65	45	306	100.0

AAR	ON RODG	ERS' NI	FL REC	GULAR SEASON RUSHING STAT	TISTICS	
DATE	TEAM	NO.	YDS.	AVG.	LG	TD
2005	Packers	2	7	3.5	8	0
2006	Packers	2	11	5.5	6	0
2007	Packers	7	29	4.1	13	0
2008	Packers	56	207	3.7	21	4
2009	Packers	58	316	5.4	35	5
2010	Packers	64	356	5.6	27	4
2011	Packers	60	257	4.3	25	3
2012	Packers	54	259	4.8	27t	2
2013	Packers	30	120	4.0	18	0
2014	Packers	43	269	6.3	19	2
2015	Packers	58	344	5.9	18	1
2016	Packers	67	369	5.5	23	4
2017	Packers	24	126	5.3	18	0
2018	Packers	43	269	6.3	23	2
2019	Packers	46	183	4.0	17	1
2020	Packers	23	87	3.8	13	1
TOTAL	.S	637	3,209	5.0	35	29

AAR	ON RODG	ERS' NF	L POS	TSEASON RUSHING STATISTI	cs	
DATE	TEAM	NO.	YDS.	AVG.	LG	TD
2007	Packers	0	0	0.0	0	0
2009	Packers	3	13	4.3	13	1
2010	Packers	14	54	3.9	25	2
2011	Packers	7	66	9.4	16	0
2012	Packers	5	40	8.0	17	0
2013	Packers	2	11	5.5	9	0
2014	Packers	4	8	2.0	12	0
2015	Packers	3	20	6.7	19	0
2016	Packers	8	62	7.8	28	0
2019	Packers	6	14	2.3	14	0
TOTAL	.S	52	288	5.5	28	3

SINGLE-GAME HIGHS: QUARTERBACK

 Pass Attempts
 61 vs. Detroit Lions, Nov 15, 2015 56 vs. Chicago Bears, Oct 20, 2016

 Pass Completions
 39 vs. Chicago Bears, Oct 20, 2016 37 at New York Jets, Dec 23, 2018 480 vs. Washington, Sep 15, 2013 442 at New York Jets, Dec 23, 2018 ...1 more at 442.

##2 at New York Dels, Dels 23, 2015

...I more at 442.

TD Passes 6 vs. Chicago Bears, Nov 09, 2014
6 at Houston Texans, Oct 14, 2012

Long Passes 93t vs. St. Louis Rams, Oct 16, 2011
86t vs. Miami Dolphins, Oct 17, 2010

Completion Percentage 86.4 vs. Carolina Panthers, Oct 19, 2014 82.8 at Minnesota Vikings, Oct 27, 2013

 Passer Rating
 158.3 vs. Oakland Raiders, Oct 20, 2019

 Rush Attempts
 154 at Cleveland Browns, Oct 25, 2009

 Rushing Yards
 12 at Atlanta Falcons, Nov 28, 2010

 Rushing Yards
 60 at Atlanta Falcons, Oct 30, 2016

 57 at Indianapolis Colts, Oct 07, 2012

 35 vs. Minnesota Vikings, Nov 01, 2009

 27t vs. Detroit Lions, Dec 09, 2012

...1 more at 27.

Rushing TDs 2 at New York Jets, Dec 23, 2018
2 vs. Denver Broncos, Oct 02, 2011

SINGLE-GAME HIGHS - POSTSEASON: QUARTERBACK

Pass Attempts 46 vs. New York Giants, Jan 15, 2012 45 at Atlanta Falcons, Jan 22, 2017 31 at San Francisco 49ers, Jan 19, 2020 Pass Completions 31 at Atlanta Falcons, Jan 15, 2011 Yards Passing 423 at Arizona Cardinals, Jan 10, 2010 366 at Atlanta Falcons, Jan 15, 2011 TD Passes 4 vs. New York Giants, Jan 08, 2017 4 at Arizona Cardinals, Jan 10, 2010

Long Passes 65 at San Francisco 49ers, Jan 19, 2020 60 at Arizona Cardinals, Jan 16, 2016 86.1 at Atlanta Falcons, Jan 15, 2011

Completion Percentage

79.5 at San Francisco 49ers, Jan 19, 2020

Passer Rating 136.8 at Atlanta Falcons, Jan 15, 2011

125.4 vs. Dallas Cowboys, Jan 11, 2015 7 vs. New York Giants, Jan 15, 2012 7 at Chicago Bears, Jan 23, 2011 Rush Attempts Rushing Yards 66 vs. New York Giants, Jan 15, 2012

46 at Atlanta Falcons, Jan 22, 2017 **Longest Runs** 28 at Atlanta Falcons, Jan 22, 2017 25 at Chicago Bears, Jan 23, 2011 Rushing TDs 1 at Chicago Bears, Jan 23, 2011

1 at Atlanta Falcons, Jan 15, 2011

...1 more at 1.

300-YARD PASSING GAMES (65): REGULAR SEASON

300-YAI	RD PASSING G	AMES (65): REGULA	AR SEASON			
DATE	TEAM	NO.	YDS.	AVG.	LG	TD
09/14/08	at Lions	24	328	13.7	62	3
10/05/08	FALCONS	25	313	12.5	44t	3
11/02/08	at Titans	22	314	14.3	52	1
12/28/08	LIONS	21	308	14.7	71t	3
10/05/09	at Vikings	26	384	14.8	62t	2
10/18/09	LIONS	29	358	12.3	47t	2
11/22/09	49ERS	32	344	10.8	64t	2
11/26/09	at Lions	28	348	12.4	68	3
12/20/09	at Steelers	26	383	14.7	83t	3
09/27/10	at Bears	34	316	9.3	28	1
10/17/10	DOLPHINS	18	313	17.4	86t	1
11/21/10	at Vikings	22	301	13.7	47	4
11/28/10	at Falcons	26	344	13.2	35	1
12/26/10	GIANTS	25	404	16.2	80t	4
09/08/11	SAINTS	27				3
			312	11.6	36	2
09/18/11	at Panthers	19	308	16.2	84t	4
10/02/11	BRONCOS	29	408	14.1	61	
10/09/11	at Falcons	26	396	15.2	70t	2
10/16/11	RAMS	18	316	17.6	93t	3
10/23/11	at Vikings	24	335	14.0	79t	3
11/24/11	at Lions	22	307	14.0	65t	2
12/04/11	at Giants	28	369	13.2	33	4
09/09/12	49ERS	30	303	10.1	49	2
09/30/12	SAINTS	31	319	10.3	20	4
10/14/12	at Texans	24	338	14.1	48t	6
10/21/12	at Rams	30	342	11.4	52	3
12/23/12	TITANS	27	342	12.7	34	3
12/30/12	at Vikings	28	365	13.0	73	4
09/08/13	at 49ers	21	333	15.9	38	3
09/15/13	WASHINGTON	34	480	14.1	57	4
10/13/13	at Ravens	17	315	18.5	64t	1
12/29/13	at Bears	25	318	12.7	48t	2
09/14/14	JETS	25	346	13.8	80t	3
09/28/14	at Bears	22	302	13.7	46	4
10/26/14	at Saints	28	418	14.9	70t	1
11/09/14	BEARS	18	315	17.5	73t	6
11/16/14	EAGLES	22	341	15.5	64	3
11/30/14	PATRIOTS	24	368	15.3	45t	2
12/08/14	FALCONS	24	327	13.6	60t	3
12/21/14	at Buccaneers	31	318	10.3	30	1
09/28/15	CHIEFS	24	333	13.9	52	5
11/08/15	at Panthers	25	369	14.8	53t	4
11/15/15	LIONS	35	333	9.5	32	2
10/20/16	BEARS	39	326	8.4	25	3
11/13/16	at Titans	31	371	12.0	46	2
11/20/16	at Washington	26	351	13.5	47	3
11/28/16	at Eagles	30	313	10.4	50	2
12/24/16	VIKINGS	28	347	12.4	48	4
01/01/17	at Lions	27	300	11.1	39	4
09/10/17	SEAHAWKS	28	311	11.1	32t	1
09/17/17	at Falcons	33	343	10.4	33t	2
09/24/17	BENGALS	28	313	11.2	72	3
10/07/18	at Lions	32	442	13.8	54	3
10/15/18	49ERS	25	425	17.0	60	2

11/15/18	at Seahawks	21	332	15.8	57	2
12/23/18	at Jets	37	442	11.9	49t	2
09/26/19	EAGLES	34	422	12.4	58	2
10/20/19	RAIDERS	25	429	17.2	74t	5
10/27/19	at Chiefs	23	305	13.3	67t	3
12/29/19	at Lions	27	323	12.0	33	2
09/13/20	at Vikings	32	364	11.4	45t	4
10/05/20	FALCONS	27	327	12.1	29	4
11/05/20	at 49ers	25	305	12.2	52t	4
11/15/20	JAGUARS	24	325	13.5	78t	2
11/22/20	at Colts	27	311	11.5	47	3
300-YAI	RD PASSING GAMES (7):	POSTSEASON				
DATE	TEAM	NO.	YDS.	AVG.	LG	TD

		` '				
DATE	TEAM	NO.	YDS.	AVG.	LG	TD
01/10/10	at Cardinals	28	423	15.1	44	4
01/15/11	at Falcons	31	366	11.8	34	3
02/06/11	STEELERS	24	304	12.7	38	3
01/11/15	COWBOYS	24	316	13.2	46t	3
01/08/17	GIANTS	25	362	14.5	42t	4
01/15/17	at Cowboys	28	355	12.7	35	2
01/19/20	at 49ers	31	326	10.5	65	2

2020	GAIVIE-DT-G	AIVIE	KEGU	LAR	SEA	SUN	317	4119	116	3 (I	AC	REKS	,						
							P/	ISSIN	G					F	USHI	NG			
DATE	OPPONENT	P/S	ATT	CMP	YDS	PCT	Y/A	Y/C	TD	INT	LG	SK/YD	RATE	ATT	YDS	LG	TD	W/L	SCORE
09/13	at Vikings	S	44	32	364	72.7	8.3	11.4	4	0	45t	0/0	127.5	1	2	2	0	W	43-34
09/20	Lions	S	30	18	240	60.0	8.0	13.3	2	0	41	1/11	107.6	2	12	8	0	W	42-21
09/27	at Saints	S	32	21	283	65.6	8.8	13.5	3	0	72	1/12	124.9	2	12	13	0	W	37-30
10/05	Falcons	S	33	27	327	81.8	9.9	12.1	4	0	29	1/12	147.5	1	5	5	0	W	30-16
10/18	at Buccaneers	S	35	16	160	45.7	4.6	10.0	0	2	20	4/42	35.4	2	14	8	0	L	10-38
10/25	at Texans	S	34	23	283	67.6	8.3	12.3	4	0	45t	0/0	132.4	0	0	0	0	W	35-20
11/01	Vikings	S	41	27	291	65.9	7.1	10.8	3	0	45	1/0	110.9	2	9	7	0	L	22-28
11/05	at 49ers	S	31	25	305	80.6	9.8	12.2	4	0	52t	1/11	147.2	1	7	7	0	W	34-17
11/15	Jaguars	S	34	24	325	70.6	9.6	13.5	2	1	78t	1/10	108.1	3	4	5t	1	W	24-20
11/22	at Colts	S	38	27	311	71.1	8.2	11.5	3	1	47	1/10	110.7	3	13	9	0	L	31-34+
11/29	Bears	S	29	21	211	72.4	7.3	10.0	4	0	39t	0/0	132.3	2	12	10	0	W	41-25
12/06	Eagles	S	34	25	295	73.5	8.7	11.8	3	0	42	2/7	128.9	4	-3	0	0	W	30-16
2020 T	OTALS	12-12	415	286	3,395	68.9	8.2	11.9	36	4	78t	13/115	118.5	23	87	13	1	9-3	

^{+ -} Overtime

Ht: 6-4 | Wt: 307 | Born: August 8, 1997 | NFL Games Played/Started: 12/0 | Acquired: D6a-20

AT A GLANCE ...

- » Earned first-team All-Big Ten honors from the conference's coaches as both a junior and a senior, also taking home first-team recognition from the media as a senior in 2019.
- Was a two-time recipient (2018-19) of the Hugh R. Radar Award as the University of Michigan's top offensive lineman and was named to the watch list for the Outland Trophy in 2019.
- Appeared in 32 career games with 25 starts for the Wolverines, opening 24 contests at left tackle and one at right tackle
- Was drafted by the Packers with the first of three choices in the sixth round (No. 192 overall), the first offensive lineman selected by the team out of the University of Michigan since G Joe O'Donnell in 1963 (third round, No. 40 overall).
- Attended St. Joseph's Preparatory School in Philadelphia, Pa. where he helped the Hawks win two straight PIAA Class AAAA state
- » Father, Jon, was an All-Big Ten selection at Michigan in 1995 and went on to play 14 seasons in the NFL as an offensive tackle with the Houston Oilers/Tennessee Titans (1996-99), Philadelphia Eagles (2000-08) and San Diego Chargers (2009).

2020 SEASON: Has played in all 12 games, seeing time on offense and special teams...At Minnesota (Sept. 13): Made his NFL debut, entering the game at RG early in the fourth quarter in place of an injured Lane Taylor (knee) and appearing on the final 15 snaps of the game. Also played seven snaps on special teams...Vs. Detroit (Sept. 20). Played the final eight snaps of the game at RG with starter Lucas Patrick moving to C in place of an injured Corey Linsley (hand). Also appeared on six plays on

special teams...At New Orleans (Sept. 27): Played seven snaps on special teams...Vs. Atlanta (Oct. 5): Appeared on five plays on special teams...At Tampa Bay (Oct. 18): Played two snaps on special teams...At Houston (Oct. 25): Came in for Elgton Jenkins at LG for the final two snaps of the game (kneel-downs). Also played five snaps on special teams...Vs. Minnesota (Nov. 1): Appeared on two plays on special teams...At San Francisco (Nov. 5): Saw his most extensive action from scrimmage as a protect that point taking over at LG for the entire second half as he (Nov. 5): Saw his most extensive action from scrimmage as a pro to that point, taking over at LG for the entire second half as he played all 31 snaps with Jenkins moving to LT and Billy Turner moving to RT in place of an injured Rick Wagner (knee)...Vs. Jacksonville (Nov. 15): Appeared on four plays on special teams...At Indianapolis (Nov. 22): Saw his most significant action as a pro, taking over at LG on the third series with Jenkins moving to C in place of an injured Linsley (back). Played the final Science haling to protect (DA Arona Registers as he was excluded.) 50 snaps, helping to protect QB Aaron Rodgers as he was sacked just once and connected on 27 of 38 passes for 311 yards and three TDs with one INT (110.7 rating)...Vs. Chicago (Nov. 29): Played most of the game for the second straight week, taking over at LG late in the first quarter with Jenkins moving to C again in place of an injured Linsley (knee). Played the final 50 snaps of the game at LG, part of a line that did not allow a sack as Rodgers posted a 132.3 passer rating (21 of 29 for 211 yards and four TDs with no INTs) and the offense racked up 182 rushing yards and a TD on 39 carries (4, 7 avg)... Vs. Philadelphia (Dec. 6): Appeared on five plays on special teams.

JON RUNYAN'S NFL REGULAR SEASON STATISTICS

DATE	TE TEAM	GP GS
2020	0 Packers	12 0
IFL TO	. TOTALS	12 (

AT A GLANCE ...

» Prior to joining the Packers, played in 13 regular-season games with the Eagles (2019) and the Seahawks (2020) while also spending time with the Raiders and Bears. Also saw action in Philadelphia's 2019 Wild Card game vs. Seattle

» Appeared in four games for the Seahawks during the 2020 season, posting six tackles (two solo), a half-sack, a tackle for a loss and a quarterback hit.

» As a rookie in 2019, recorded nine tackles (six solo), three tackles for a loss and two passes defensed in nine game appearances for the Eagles. Originally signed by Philadelphia as an undrafted free agent following the 2019 NFL Draft before spending the 2019 training camp with the Raiders

- » Began his collegiate career at Northeast Mississippi CC before transferring to Alabama-Birmingham for his junior and senior seasons (2017-18).
- » As a senior in 2018, recorded 43 tackles (26 solo) and 11 tackles for a loss, two sacks and two forced fumbles in 14 game appearances for the Blazers.
- » Played in 13 games as a junior in 2017, finishing with 34 tackles and nine tackles for a loss.

2020 SEASON: Claimed off waivers from Chicago on Nov. 25...Was signed to the Bears' active roster on Nov. 10 before 25...was signed to the Bears' active roster on Nov. 10 before being waived on Nov. 24...Signed to Seattle's practice squad Sept. 9 before being promoted to the active roster on Sept. 23...Appeared in four games for the Seahawks from Weeks 2-5, recording six tackles (two solo), a half-sack, a tackle for a loss and a quarterback hit...Released by Seattle on Oct. 28...Spent the 2020 offseason and training camp with the Eagles before being released on Sept. 5...Vs. Philadelphia (Dec. 6): Inactive (healthy scratch).

ANT	HONY RU	SH'S NFL	.RE	GU	L/	٩R	R SE	ASC	N I	DEFE	ENSI	VE	STA	TIS	STI	cs										
			IN	ITERO	EPT	ION	S	0.	FU	MB			ST			MI	SC									
DATE	TEAM	GP	GS	TK	S	Α	TFL	YDS	SK	YDS	QBH	NO	YDS	LG	TD	PD	FF	FR	YDS	TK	S	Α	FF	FR	S	Α
2019	Eagles	9	0	9	6	3	3	7	0.0	0.0	0	0	0	0	0	2	0	0	0	0	0	0	0	0	0	0
2020	Seahawks	4	0	6	2	4	1	3	0.5	1.5	1	0	0	0	0	0	0	0	0	0	0	0	0	0	0	0
NFL T	DTALS	13	0	15	8	7	4	10	0.5	1.5	1	0	0	0	0	2	0	0	0	0	0	0	0	0	0	0

ANTI	HONY R	USH'S NF	L PO	ST	SE	Α	soı	N DE	FE	NSIV	/E S	ΓΑΊ	IST	ICS	;											
							T	ACKL	ES			IN	TERC	EPT	ION	S	0.	. FU	MB			ST			MIS	SC
DATE	TEAM	GP	GS	TK	S	Α	TFL	YDS	SK	YDS	QBH	NO	YDS	LG	TD	PD	FF	FR	YDS	TK	S	Α	FF	FR	S	Α
2019	Eagles	1	0	0	0	0	0	0	0.0	0.0	0	0	0	0	0	0	0	0	0	0	0	0	0	0	0	0
NFL TO	OTALS	0	0	0	0	0	0	0.0	0.0	0	0	0	0	0	0	0	0	0	0	0	0	0	0	0	0	

SINGLE-GAME HIGHS: DEFENSIVE

3 at Miami Dolphins, Oct 04, 2020 Total Tackles 2 vs. New England Patriots, Sep 20, 2020

..3 more at 2.

Sacks 0.5 at Miami Dolphins, Oct 04, 2020 Passes Defensed

1 vs. Dallas Cowboys, Dec 22, 2019 1 at Miami Dolphins, Dec 01, 2019

1 at Miami Dolphins, Oct 04, 2020 Tackles For Loss

1 at New York Giants, Dec 29, 2019

2 more at 1

2020 GAME-BY-GAME REGULAR SEASON STATISTICS (SEAHAWKS/BEARS/PACKERS)

			_	_		_	_	_	_	_	_		_	_	_	_	_	_			_	_			
					L	ACKLE	S			IN	TERC	PT	ION	S	0.	FUI	MB		S	T		MIS	SC		
DATE	OPPONENT	P/S	TK S	Α :	SK	YDS T	FL \	YDS	QBH	NO	YDS	LG	TD	PD	FF	FR	YDS	TK	S A	FF	FR	S	Α	W/L	SCORE
09/13	at Falcons									PR	ACTI	CE S	QU	AD										W	38-25
09/20	Patriots	Р	2 1	1 (0.0	0.0	0	0	0	0	0	0	0	0	0	0	0	0	0 0	0	0	0	0	W	35-30
09/27	Cowboys	Р	10	1 (0.0	0.0	0	0	0	0	0	0	0	0	0	0	0	0	0 0	0	0	0	0	W	38-31
10/04	at Dolphins	Р	3 1	2 (0.5	1.5	1	3	1	0	0	0	0	0	0	0	0	0	0 0	0	0	0	0	W	31-23
10/11	Vikings	Р	0 0	0 (0.0	0.0	0	0	0	0	0	0	0	0	0	0	0	0	0 0	0	0	0	0	W	27-26
10/25	at Cardinals									ON	INAC	TIV	ΈL	IST										L	34-37+
11/01	49ers									NO	NO TO	RO	ST	ER										W	37-27
11/08	at Bills									NO	NO TO	RC	ST	ER										L	34-44
11/16	Vikings								DID I	NOT	PLAY	(N	ON:	-INJ	UR	Y)								L	13-19
11/29	Bears								- 1	ROS	TER I	XEI	MP	TIOI	N									W	41-25
12/06	Eagles										INA	CTI	lΕ											W	30-16
2020 T	OTALS	4-0	6 2	4 0).5	1.5	1	3	1	0	0	0	0	0	0	0	0	0	0 0	0	0	0	0	8-3	
+ - Over	time																								

Ht: 5-11 | Wt: 198 | Born: July 30, 1997 | NFL Games Played/Started: 25/25 | Acquired: D1b-19

AT A GLANCE ...

- » Tied for No. 6 among safeties with three interceptions this season (Snortradar)
- » Earned PFWA All-Rookie team honors in 2019 after starting all 14 games he appeared in and recording 61 tackles (41 solo), a tackle for a loss, a team-high two forced fumbles, two interceptions (tied for No. 2 on the team), seven passes defensed, a QB hit and two QB pressures.
- Was the only NFL rookie to register multiple INTs and multiple forced fumbles in 2019 (according to Sportradar).
- » Became the first rookie safety to start for the Packers in Week 1 since Morgan Burnett in 2010.
- » Earned All-Big Ten honors from media and coaches in each of his final two seasons at Maryland, being named honorable mention in 2017 and second team in 2018.
- » Started all 36 games over his final three seasons with the Terrapins.
- » Became the first defensive player from Maryland to be chosen in the first round since LB Shawne Merriman was picked No. 12 overall by the San Diego Chargers in 2005.

2020 SEASON: Has started all 11 contests he has appeared in and leads the team in both passes defensed (eight) and interceptions (three) and is No. 4 on the team with 46 tackles (32 solo)...Suffered a quadricep injury in Week 6 that forced him to miss Week 7...At Minnesota (Sept. 13): Started the season opener for the second straight year and played in 46 defensive snaps and five on special teams, finishing tied for No. 3 on the team with five tackles (three solo)...Vs. Detroit (Sept. 20): Played in 54 of the 59 defensive snaps, posting four tackles (two solo)...At New Orleans (Sept. 27): Saw action on all 61 snaps

and finished with seven tackles, including ranking No. 2 on the team with five solo tackles...Vs. Atlanta (Oct. 5): Finished third on the team with five solo tackles as part of a six-tackle performance, recorded a pass defensed and brought down RB Todd Gurley three yards behind the line of scrimmage in the second quarter for a tackle for a loss...At Tampa Bay (Oct. 18): Saw action on 43 snaps and tied for No. 4 on the team with five tackles (three solo) but his day was limited due to a quadricep injury suffered in the third quarter...At Houston (Oct. 25): Inactive (quadricep)...Vs. Minnesota (Nov. 1): Returned to action and was one of two Packers (Adrian Amos) to play all 52 defensive snaps, posting four tackles (two solo)...At San Francisco (Nov. 5): Played the third-most snaps on the defense (44) and also saw action on two special teams plays. Posted a tackle (solo) and pass defensed, breaking up a pass from QB Nick Mullens to TE Jordan Reed on third-and-6 to force a punt in the second quarter...Vs. Jacksonville (Nov. 15): Saw action on 61 snaps on defense (fourth most on the team), leading the team with two passes defensed and tying for No. 3 on the team with five tackles (four solo)...At Indianapolis (Nov. 22): Posted six tackles (four solo), a pass defensed and his first career fumble recovery, giving Green Bay the ball at its own 49-yard line. The Packers scored on the ensuing drive to take a 7-0 lead in the first quarter...Vs. Chicago (Nov. 29): Posted a career-best two interceptions, the first Packer with two INTs in a game since S 14 Ha Clinton-Dix had two at Chicago on Dec. 18, 2016. According to stathead.com, became the third safety to register two interceptions in a single game this season (PIT Terrell Edmunds and LVR Jeff Heath)...Vs. Philadelphia (Dec. 6): Tallied two tackles (both solo), a QB hit and an interception, marking his third over the last two weeks. Picked off QB Jalen Hurts on third-and-10 with just under two minutes to play in the game. It marked the first time a Packer had registered

REGULAR SEASON COMPARISON: DEFENSIVE - DETROIT LIONS

			1	TACKLES								N	IISC	
DATE OPP	W/L	GP/GS	TOT	SOLO	ASST	SACK	YDS.	INT	TFL	PD	QBH	TD	FF	FR
12/29/19 GB @ DET	W	S	5	2	3	0.0	0	0	1	0	0	0	0	0
9/20/20 GB vs. DET	W	S	4	2	2	0.0	0	0	0	0	0	0	0	0
TOTALS	2/0	2/2	9	4	5	0.0	0	0	1	0	0	0	0	0

DAR	NELL SA	VAGE'S NFL	REG	UL	.AR	SE	ASC	N	DEFI	ENS	IVE	ST	AΤΙ	ST	ICS	;								ļ	
						TA	CKLE	S			IN	TERC	EPT	ION	S	0.	FU	MB			ST			MI	SC
DATE	TEAM	GP GS	TK	S	Α	TFL	YDS	SK	YDS	QBH	NO	YDS	LG	TD	PD	FF	FR	YDS	ΤK	S	Α	FF	FR	S	Α
2019	Packers	14 14	1 61	41	20	1	2	0.0	0.0	- 1	2	37	28	0	7	2	0	0	0	0	0	0	0	0	0
2020	Packers	11 1	46	32	14	1	3	0.0	0.0	1	3	4	4	0	8	0	1	0	0	0	0	0	0	0	0
NFL TO	OTALS	25 2	107	73	34	2	5	0.0	0.0	2	5	41	28	0	15	2	1	0	0	0	0	0	0	0	0

DAR	NELL SA	VAGE'S NF	L P	05	T:	SE	EAS	ON I	DEF	ENS	IVE	ST	ATIS	STI	cs											
							T	ACKL	.ES			IN	TERC	EPT	ION	S	0.	FU	MB			ST			MI	SC
DATE	TEAM	GP	GS	TK	S	Α	TFL	YDS	SK	YDS	QBH	NO	YDS	LG	TD	PD	FF	FR	YDS	TK	S	Α	FF	FR	S	Α
2019	Packers	2	2	12	9	3	1	4	0.0	0.0	0	0	0	0	0	0	0	0	0	0	0	0	0	0	0	0
NFL T	OTALS	2	2	12	9	3	1	4	0.0	0.0	0	0	0	0	0	0	0	0	0	0	0	0	0	0	0	0

SINGLE-GAME HIGHS: DEFENSIVE

Total Tackles 7 at New Orleans Saints, Sep 27, 2020

7 vs. Carolina Panthers, Nov 10, 2019 ...2 more at 7.

Passes Defensed 2 vs. Chicago Bears, Nov 29, 2020

2 vs. Jacksonville Jaguars, Nov 15, 2020

...1 more at 2.

1 vs. Washington, Dec 08, 2019

Forced Fumbles 1 vs. Minnesota Vikings, Sep 15, 2019 1 at Indianapolis Colts, Nov 22, 2020 Fumble Recoveries

1 vs. Atlanta Falcons, Oct 05, 2020 Tackles For Loss

1 at Detroit Lions, Dec 29, 2019 2 vs. Chicago Bears, Nov 29, 2020 1 vs. Philadelphia Eagles, Dec 06, 2020

...2 more at 1.

Interception Return Yards

28 at New York Giants, Dec 01, 2019 9 vs. Chicago Bears, Dec 15, 2019

2020 GAME-BY-GAME REGULAR SEASON STATISTICS (PACKERS)

					T/	ACKL	ES			INT	ERCI	PT	ION	S	0.	FUMB		\$ 1			MIS	C		
DATE	OPPONENT	P/S	TK	S	A SK	YDS	TFL	YDS (QBH	NO	YDS	LG	TD F	PD	FF	FR YD	ST	KSA	FF I	FR	S	Α	W/L	SCORE
09/13	at Vikings	S	5	3	2 0.0	0.0	0	0	0	0	0	0	0	0	0	0	וכ	000	0	0	0	0	W	43-34
09/20	Lions	S	4	2	2 0.0	0.0	0	0	0	0	0	0	0	0	0	0	וכ	0 0 0	0	0	0	0	W	42-21
09/27	at Saints	S	7	5	2 0.0	0.0	0	0	0	0	0	0	0	0	0	0	וכ	000	0	0	0	0	W	37-30
10/05	Falcons	S	6	5	1 0.0	0.0	1	3	0	0	0	0	0	1	0	0	וכ	0 0 0	0	0	0	0	W	30-16
10/18	at Buccaneers	S	5	3	2 0.0	0.0	0	0	0	0	0	0	0	0	0	0	וכ	0 0 0	0	0	0	0	L	10-38
10/25	at Texans								GAI	ME I	NACT	IVE	/INJ	JUF	RΥ								W	35-20
11/01	Vikings	S	4	3	1 0.0	0.0	0	0	0	0	0	0	0	0	0	0	וכ	0 0 0	0	0	0	0	L	22-28
11/05	at 49ers	S	1	1	0.0	0.0	0	0	0	0	0	0	0	1	0	0	וכ	000	0	0	0	0	W	34-17
11/15	Jaguars	S	5	4	1 0.0	0.0	0	0	0	0	0	0	0	2	0	0	וכ	000	0	0	0	0	W	24-20
11/22	at Colts	S	6	4	2 0.0	0.0	0	0	0	0	0	0	0	1	0	1	וכ	0 0 0	0	0	0	0	L	31-34+
11/29	Bears	S	1	0	1 0.0	0.0	0	0	0	2	0	0	0	2	0	0	וכ	000	0	0	0	0	W	41-25
12/06	Eagles	S	2	2	0.0	0.0	0	0	1	1	4	4	0	1	0	0	וכ	000	0	0	0	0	W	30-16
2020 T	OTALS	11-11	46	32	14 0.0	0.0	1	3	1	3	4	4	0	8	0	1	D	000	0	0	0	0	9-3	

Interceptions

^{+ -} Overtime

Ht: 6-6 | Wt: 208 | Born: October 30, 1995 | NFL Games Played/Started: 44/0 | Acquired: D5b-18

AT A GLANCE ...

- » Was tied for No. 9 in the NFL last season with 29 punts placed inside the 20, the most by a Packer since P Tim Masthay posted 30 in 2012
- » Averaged 44.7 yards per punt as a rookie in 2018, the third-best single-season mark (min. 35 punts) in team history behind only Masthay (45.6 in 2011) and Craig Hentrich (45.0 in 1997).
- » Became the first punter in team history to register a punt of 58-plus yards in each of his first three NFL games and was the first NFL punter to do so since Redskins P Tress Way in 2014.
- » Holds University of Alabama records for career punting yards (11,074), attempts (243) and average yards per punt (45.6).
- » Selected to an All-America team in three of his four seasons at Alabama, earning first-team honors in 2014 and second-team recognition in 2016 and 2017.
- » Ranked No. 3 in the nation and No. 2 in the SEC with an average of 47.2 yards per punt as a junior in 2016.
- » Was one of four punters chosen in the 2018 NFL Draft, marking the most selected in one draft since four were picked in 1999. Became the first punter drafted out of Alabama since the N.Y. Glants selected Bryne Diehl in 1995 in the seventh round (No. 225 overall).

2020 SEASON: Has appeared in all 12 games and has posted a 45.3-yard gross average and a 35.6-yard net average on 36 punts, with 11 punts inside the 20...Has recorded four

touchbacks on 16 kickoffs...At Minnesota (Sept. 13): Punted one time for 40 yards, a third-quarter kick that was downed at the Minnesota 19...Vs. Detroit (Sept. 20): Placed all three of his punts inside the 20 while posting a 42.7-yard gross and net average...At New Orleans (Sept. 27): Recorded one punt late in the second quarter, a kick that traveled 38 yards and was returned 14 yards...Vs. Atlanta (Oct. 5): Posted a 40.5-yard gross average and a 30.5-yard net average on two punts...At Tampa Bay (Oct. 18): Punted a season-high seven times while posting a 46.4-yard gross average and a 42.1-yard net average with two punts placed inside the 20...At Houston (Oct. 25): Recorded a 51.8-yard gross average and a 37.6-yard net average on four punts, with one blocked punt. Notched a season-long 62-yard punt midway through the first quarter, and downed a 47-yard punt at the 2-yard line while also kicking off four times as Crosby battled back and quad injuries...At San Francisco (Nov. 5): Punted three times for a 51.3-yard gross average and a 40.3-yard gross average, 20.4-yard net average with one punt inside the 20. Also recorded three touchbacks on five kickoffs...At Indianapolis (Nov. 22): Booted three punts for a 39.0-yard gross average and a 36.0-yard net average...Vs. Chicago (Nov. 29): Punted twice for a 48.5-yard gross average and a 30.9-yard gross average and a 36.0-yard net average. Vs. Chicago (Nov. 29): Punted twice for a 48.5-yard gross average and a 30.3-yard net average with one punt inside the 20. Also

REGULAR SEASON COMPARISON: PUNTING - DETROIT LIONS

DATE OPP	W/L GP/GS	NO.	YDS.	AVG.	TB	120	LG
12/30/18 GB vs. DET	L P	7	317	45.3	1	1	55
10/14/19 GB vs. DET	W P	3	155	51.7	0	1	53
12/29/19 GB @ DET	W P	5	221	44.2	1	2	51
9/20/20 GB vs. DET	W P	3	128	42.7	0	3	54
TOTALS	3/1 4/0	18	821	45.6	2	7	55

JK S	COTT'S I	NFL R	EGULA	R SEASO	ON PUN	TING ST	TATIST	ıcs					
						OPP.		NET					
DATE	TEAM	GP	NO.	YDS.	AVG.	RET.	YDS.	YDS.	AVG.	TB	IN20	LG	BK
2018	Packers	16	71	3,176	44.7	20	206	2,790	38.8	9	19	67	1
2019	Packers	16	77	3,386	44.0	26	233	3,073	39.9	4	29	66	0
2020	Packers	12	36	1,629	45.3	14	271	1,318	35.6	2	11	62	- 1
NFL T	OTALS	44	184	8,191	44.5	60	710	7,181	38.6	15	59	67	2

JK S	COTT'S I	NFL PO	OSTSE/	ASON P	UNTING	STATIS	STICS						
DATE	TEAM	GP	NO.	YDS.	AVG.	OPP. RET.	YDS.	NET YDS.	AVG.	ТВ	IN20	LG	ВК
2019	Packers	2	8	345	43.1	2	36	309	38.6	0	2	62	0
NFL T	OTALS	2	8	345	43.1	2	36	309	38.6	0	2	62	0

JK S	COTT'S N	IFL REG	ULAR SE	ASON K	ICKING S	STATIS	TICS				
DATE	TEAM	GP	FGM	FGA	PCT.	LG	ХР	XPA	PCT.	BLK	PTS
2018	Packers	16	0	0	0.0	0	0	0	0.0	0	0
2019	Packers	16	0	0	0.0	0	0	0	0.0	0	0
2020	Packers	12	0	0	0.0	0	0	0	0.0	0	0
NFL TO	OTALS	44	0	0	0.0	0	0	0	0.0	0	0

JK S	COTT'S N	FL POSTS	SEASON	KICKING	STATIS	TICS					
DATE	TEAM	GP	FGM	FGA	PCT.	LG	ХР	XPA	PCT.	BLK	PTS
2019	Packers	2	0	0	0.0	0	0	0	0.0	0	0
NFL T	OTALS	2	0	0	0.0	0	0	0	0.0	0	0

SINGLE-GAME HIGHS: PUNTER

 Punts
 9 at Chicago Bears, Sep 05, 2019

 8 vs. Minnesota Vikings, Sep 15, 2019

 428 at Chicago Bears, Sep 05, 2019

 8 vs. Minnesota Vikings, Sep 15, 2019

 381 vs. Minnesota Vikings, Sep 15, 2019

 35 avs. Oakland Raiders, Oct 20, 2019

 Gross Punting Avg
 55.3 vs. Oakland Raiders, Oct 20, 2019

 53.0 vs. Denver Broncos, Sep 22, 2019

 Net Punting Yards
 392 at Chicago Bears, Sep 05, 2019

 336 vs. Minnesota Vikings, Sep 15, 2019

 51.7 vs. Detroit Lions, Oct 14, 2019

 47.3 vs. Deriver Broncos, Sep 22, 2019

Longest Punts 67 at Seattle Seahawks, Nov 15, 2018 66 vs. Denver Broncos, Sep 22, 2019 1nside the 20 5 at Chicago Bears, Sep 05, 2019 3 vs. Detroit Lions, Sep 20, 2020

3 vs. Detroit Lions, Sep ...2 more at 3.

Pass Attempts 1 at Washington, Sep 23, 2018 Special Teams Tackles 1 at New York Jets, Dec 23, 2018 1 at Chicago Bears, Dec 16, 2018

						OPP.		NET						W/L/	
DATE	OPPONENT		NO.	YDS.	AVG.	RET.	YDS.	YDS.	AVG	TB	IN20	LG	BK	T	SCORE
09/13	at Vikings	Р	1	40	40.0	0	0	40	40.0	0	1	40	0	W	43-34
09/20	Lions	Р	3	128	42.7	0	0	128	42.7	0	3	54	0	W	42-21
09/27	at Saints	Р	1	38	38.0	1	14	24	24.0	0	0	38	0	W	37-30
10/05	Falcons	Р	2	81	40.5	0	0	61	30.5	1	0	44	0	W	30-16
10/18	at Buccaneers	Р	7	325	46.4	4	30	295	42.1	0	2	55	0	L	10-38
10/25	at Texans	Р	4	207	51.8	2	19	188	37.6	0	1	62	1	W	35-20
11/01	Vikings	Р	1	38	38.0	0	0	38	38.0	0	1	38	0	L	22-28
11/05	at 49ers	Р	3	154	51.3	1	13	121	40.3	1	0	57	0	W	34-17
11/15	Jaguars	Р	5	215	43.0	3	113	102	20.4	0	1	59	0	W	24-20
11/22	at Colts	Р	3	117	39.0	2	9	108	36.0	0	0	40	0	L	31-34+
11/29	Bears	Р	2	92	46.0	0	0	92	46.0	0	1	50	0	W	41-25
12/06	Eagles	Р	4	194	48.5	1	73	121	30.3	0	1	54	0	W	30-16
2020 T	OTALS	12	36	1,629	45.3	14	271	1,318	35.6	2	11	62	1	9-3	

^{+ -} Overtime

Ht: 6-2 | Wt: 202 | Born: September 11, 1997 | NFL Games Played/Started: 11/0 | Acquired: D7a-20

AT A GLANCE ...

- » Saw action in 46 games with 12 starts in four seasons at TCU and posted 88 tackles (58 solo), two tackles for a loss, a sack, two interceptions, a fumble recovery, two forced fumbles and 12
- » As a senior in 2019, started all 10 games he played in and ranked No. 4 on the team with 44 tackles (29 solo) and No. 3 with eight passes defensed.
- » Registered a 98-yard interception return for a touchdown at Oklahoma in 2019, 1 yard shy of the school record.
- » Played in 11 games with two starts as a junior and totaled 38 tackles (25 solo), an INT and four passes defensed as part of a defense that led the Big 12 in total defense (338.2 ypg) for the second consecutive season.
- » Appeared in 25 games as a freshman and sophomore, contributing primarily on special teams.
- Selected by the Packers in the seventh round (No. 236 overall) of the 2020 NFL Draft, marking the 19th player from TCU drafted by Green Bay and the second consecutive year that the Packers drafted a Horned Frogs player in the seventh round (LB Ty Summers, No. 226 overall).

2020 SEASON: at Minnesota (Sept. 13): Played in first NFL game, seeing action on defense (three snaps) and special teams (six snaps).

REGULAR SEASON COMPARISON: DEFENSIVE - DETROIT LIONS

			TACKLES								- 1	MISC	
DATE OPP	W/L GP/GS	TOT	SOLO	ASST	SACK	YDS.	INT	TFL	PD	QBH	TD	FF	FR
9/20/20 GB vs. DET	W P	2	2	0	1.0	1	0	1	0	1	0	0	0
TOTALS	1/0 1/0	2	2	Π	1.0	1	Π	1	Π	1	Π	Π	Π

VER	NON SC	OTT'S NFL RE	GU	L/	۱R	SE	ASO	N D	EFE	NSI	/E	STA	TIS	TIC	cs									ĺ	
						Т	ACKL	ES			IN	TERC	EPT	ION	S	0.	. FU	MB			ST			MI	SC
DATE	TEAM	GP GS	TK	S	Α	TFL	YDS	SK	YDS	QBH	NO	YDS	LG	TD	PD	FF	FR	YDS	TK	S	Α	FF	FR	S	Α
2020	Packers	11 (3	3	0	2	4	1.0	1.0	1	0	0	0	0	0	0	0	0	5	4	1	0	0	0	0
NFL TO	OTALS	11 (3	3	0	2	4	1.0	1.0	1	0	0	0	0	0	0	0	0	5	4	1	0	0	0	0

SINGLE-GAME HIGHS: DEFENSIVE

Total Tackles 2 vs. Detroit Lions, Sep 20, 2020 1 at Houston Texans, Oct 25, 2020 Sacks

1.0 vs. Detroit Lions, Sep 20, 2020

Tackles For Loss Special Teams Tackles 1 at Houston Texans, Oct 25, 2020 1 vs. Detroit Lions, Sep 20, 2020

2 vs. Chicago Bears, Nov 29, 2020 1 vs. Atlanta Falcons, Oct 05, 2020

2 more at 1

2020 GAME-BY-GAME REGULAR SEASON STATISTICS (PACKERS)

			T	ACKL	ES			INT	ERC	PT	ION	S	0.	FUN	ИB		ST			MIS	C		
DATE	OPPONENT	P/S	TK S A SK	YDS 1	TFL	YDS	QBH	NO	YDS	LG	TD	PD	FF	FR۱	YDS	TK S	S A	FF	FR	S	Α	W/L	SCORE
09/13	at Vikings	Р	0.0 0 0.0	0.0	0	0	0	0	0	0	0	0	0	0	0	0 (0 (0	0	0	0	W	43-34
09/20	Lions	Р	2 2 0 1.0	1.0	1	1	1	0	0	0	0	0	0	0	0	1	1 0	0	0	0	0	W	42-21
09/27	at Saints	Р	0.0 0.0	0.0	0	0	0	0	0	0	0	0	0	0	0	1	1 0	0	0	0	0	W	37-30
10/05	Falcons	Р	0.0 0 0.0	0.0	0	0	0	0	0	0	0	0	0	0	0	1	1 0	0	0	0	0	W	30-16
10/18	at Buccaneers	Р	0.0 0.0	0.0	0	0	0	0	0	0	0	0	0	0	0	0 (0 (0	0	0	0	L	10-38
10/25	at Texans	Р	1 1 0 0.0	0.0	1	3	0	0	0	0	0	0	0	0	0	0 (0 (0	0	0	0	W	35-20
11/01	Vikings	Р	0.0 0.0	0.0	0	0	0	0	0	0	0	0	0	0	0	0 (0 (0	0	0	0	L	22-28
11/05	at 49ers								INA	CTI	/E											W	34-17
11/15	Jaguars	Р	0.0 0 0.0	0.0	0	0	0	0	0	0	0	0	0	0	0	0 (0 (0	0	0	0	W	24-20
11/22	at Colts	Р	0.0 0.0	0.0	0	0	0	0	0	0	0	0	0	0	0	0 (0 (0	0	0	0	L	31-34+
11/29	Bears	Р	0.0 0.0	0.0	0	0	0	0	0	0	0	0	0	0	0	2	1 1	0	0	0	0	W	41-25
12/06	Eagles	Р	0.0 0 0.0	0.0	0	0	0	0	0	0	0	0	0	0	0	0 (0 (0	0	0	0	W	30-16
2020 T	OTALS	11-0	3 3 0 1.0	1.0	2	4	- 1	0	0	0	0	0	0	0	0	5 4	11	0	0	0	0	9-3	

+ - Overtime

Ht: 6-5 | Wt: 265 | Born: November 17, 1992 | NFL Games Played/Started: 92/76 | Acquired: UFA-19 (WAS)

AT A GLANCE ...

- » Ranks No. 2 on the team in tackles for a loss (six), No. 3 in QB hits (eight) and No. 4 in sacks (three).
- Was named a Pro Bowl alternate in 2019 in his first season with the Packers after ranking No. 8 in the NFL with a career-best 12 sacks and finishing No. 2 on the team with 29 QB hits and 43 QB
- In 2019, joined LB Za'Darius Smith (131/2) as the only duo in NFL history with 12-plus sacks each in their first season as teammates. Was the only player in the NFL with 25-plus sacks (36.5), five-plus INTs (five) and five-plus forced fumbles (five) from 2015-19.
- Has never missed a game in his NFL career, appearing in all 91
- regular-season contests since 2015 Played in 64 games with 50 starts for the Washington Redskins (2015-18), including starts in all 48 games over his final three seasons with the team
- Played collegiately at Mississippi State from 2011-14. As a senior, earned first-team All-SEC honors from the league's coaches and became the first player in conference history to be named SEC Defensive Lineman of the Week for three consecutive weeks.

2020 SEASON: Has played in all 12 games with 10 starts, recording 34 tackles (24 solo), three sacks (No. 4 on the team), eight QB hits (No. 3 on the team), six tackles for a loss (No. 2 on the team), two passes defensed and a fumble recovery returned for a touchdown...At Minnesota (Sept. 13): Played on 43 defensive snaps but did not record a statistic. Extended streak of never missing an NFL game in his career with his 81 regularseason games played since 2015, tied with Kansas City LB Damien Wilson and New Orleans LB Damario Davis for the most among NFL linebackers... Vs. Detroit (Sept. 20): Played 55 of the possible 59 defensive snaps and recorded three tackles (two solo), a half-sack and a QB hit. With just over three minutes to play in the game, split a sack of QB Matt Stafford with LB Rashan Gary to force a fourth-and-16 the Lions did not convert...**At New** Orleans (Sept. 27): Saw action on 58 defensive snaps (most for a Green Bay DL or LB) and two special teams plays and tallied three tackles (two solo)...Vs. Atlanta (Oct. 5): Posted two

assisted tackles and played on 67 defensive snaps, which tied for the second most on the team...At Tampa Bay (Oct. 18): Registered a solo tackle and QB hit on 43 defensive snaps... At Houston (Oct. 25): Finished second among LBs with 49 snaps Houston (Uct. 25): Finished second among LBS with 49 Shaps played, recording three tackles (two solo) and a tackle for a loss. Brought OB Deshaun Watson down for a loss of a yard on a run play on fourth-and-1, giving GB the ball at the HOU 46-yard line...Vs. Minnesota (Nov. 1): Saw action on 41 defensive plays and tallied three tackles (all solo)...At San Francisco (Nov. 5): Registered two tackles (one solo), a pass defensed and tied for the team lead with two QB hits on 35 defensive snaps. Also appeared on one play on special teams. Put pressure on QB Nick Mullens early in the second quarter, forcing a throw that was intercepted by S Raven Greene and returned to the GB 38-yard line. The Packers would score a TD on the ensuing drive to take a 14-3 lead...Vs. Jacksonville (Nov. 15): Tied for No. 3 on the team with five tackles (four solo) while also registering a sack, two tackles for a loss and a QB hit. With under a minute and half to play and GB protecting a four-point lead, sacked QB Jake Luton for a loss of 10 yards on third-and-16, forcing a fourth-and-26 from the JAX 48-yard line that the Jaguars did not convert...**At** from the JAX 48-yard line that the Jaguars did not convert...M. Indianapolis (Nov. 22): Finished with four tackles (three solo) and a tackle for a loss on 67 defensive snaps...Vs. Chicago (Nov. 29): Played 45 snaps (No. 2 among LBs) and registered three tackles (two solo), a sack, two 0B hits, a tackle for a loss and returned a 0B Mitchell Trubisky fumble caused by LB Za'Darius Smith 14 yards for a TD to give Green Bay a 27-3 lead late in the second quarter...Vs. Philadelphia (Dec. 6): Played on 47 defensive snaps (No. 3 among LBs) and was second among LBs with five tackles (three solo), a half-sack, a tackle for a loss, a QB hit and a pass defensed. Brought down RB Miles Sanders for a loss of 4 yards on first-and-10 from the GB 49-yard line and the loss of 4 yards on first-and-10 from the GB 49-yard line and the Eagles didn't gain another yard and punted after a three-and-out in the third quarter. Teamed with LB Za'Darius Smith to sack QB Jalen Hurts for a loss of 3 yards on second-and-10 from the PHI 41-yard line with GB up seven with just under four minutes to play in the fourth quarter. The Eagles did not convert the third-and-13 and punted. Green Bay scored a TD on the ensuing drive to go up by 14. With under two minutes to play, tipped a Hurts pass that was intercepted by S Darnell Savage, sealing the victory

REGULAR SEASON COMPARISON: DEFENSIVE - DETROIT LIONS

				TACKLES								N	/IISC	
DATE OPP	W/L	GP/GS	TOT	SOLO	ASST	SACK	YDS.	INT	TFL	PD	QBH	TD	FF	FR
10/23/16 WAS @ DET	L	S	2	2	0	1.0	6	0	2	0	1	0	0	0
10/14/19 GB vs. DET	W	S	5	2	3	1.5	13	0	2	0	1	0	0	0
12/29/19 GB @ DET	W	S	1	0	1	0.0	0	0	0	1	0	0	0	0
9/20/20 GB vs. DET	W	S	3	2	1	0.5	3	0	0	0	1	0	0	0
TOTALS	3/1	4/4	11	6	5	3.0	22	0	4	- 1	3	0	0	0

PRES	STON SMIT	H'S NF	L RE	GU	LAF	R SE	EAS	ON	DEF	ENSI	VE S	STA	ATIS	TI	cs											
							TA	CKLE	S			IN	TERC	EPT	101	S	0.	FU	MB			ST			MIS	SC
DATE	TEAM	GP	GS	TK	S	Α	TFL	YDS	SK	YDS	QBH	NO	YDS	LG	TD	PD	FF	FR	YDS	ΤK	S	A	FF	FR	S	Α
2015	Washington	16	2	30	20	10	6	39	8.0	77.0	10	0	0	0	0	4	2	1	0	5	4	1	1	0	0	0
2016	Washington	16	16	38	22	16	8	37	4.5	31.5	12	1	22	22	0	3	0	0	0	0	0	0	0	0	0	0
2017	Washington	16	16	42	31	11	10	48	8.0	40.5	21	2	26	18	0	3	1	1	12	0	0	0	0	0	0	0
2018	Washington	16	16	53	30	23	5	26	4.0	32.5	16	1	3	3	0	3	0	1	1	0	0	0	0	0	0	0
2019	Packers	16	16	75	42	33	11	69	12.0	88.0	29	1	5	5	0	3	1	0	0	0	0	0	0	0	0	0
2020	Packers	12	10	34	24	10	6	21	3.0	20.0	8	0	0	0	0	2	0	1	14	0	0	0	0	0	0	0
NFL TO	OTALS	92	76	272	169	103	46	240	39.5	289.5	96	5	56	22	0	18	4	4	27	5	4	1	1	0	0	0

PRES	STON SMIT	H'S NFL	L PO	ST	'SI	E <i>F</i>	so	N DI	FE	NSI\	/E S	TAT	ΓIST	ICS	\$											
							_1	ACKL	ES			IN	TERC	EPT	ION	S	0.	. FU				ST			MI	SC
DATE	TEAM	GP	GS	TK	S	Α	TFL	YDS	SK	YDS	QBH	NO	YDS	LG	TD	PD	FF	FR	YDS	TK	S	Α	FF	FR	S	Α
2015	Washington	1	0	3	2	1	1	5	1.0	5.0	1	0	0	0	0	0	0	0	0	0	0	0	0	0	0	0
2019	Packers	2	2	7	4	3	1	6	2.0	6.0	3	0	0	0	0	0	0	0	0	0	0	0	0	0	0	0
NFL T	OTALS	3	2	10	6	4	2	11	3.0	11.0	4	0	0	0	0	0	0	0	0	0	0	0	0	0	0	0

SINGLE-GAME HIGHS: DEFENSIVE

Total Tackles 9 vs. Carolina Panthers, Nov 10, 2019 Tackles For Loss 2 vs. Jacksonville Jaguars, Nov 15, 2020 9 at Los Angeles Chargers, Nov 03, 2019 2 vs. Carolina Panthers, Nov 10, 2019 Sacks 3.0 vs. Denver Broncos, Sep 22, 2019 ...8 more at 2. 1 vs. Minnesota Vikings, Sep 15, 2019 3.0 at Philadelphia Eagles, Dec 26, 2015 Interceptions Passes Defensed 1 vs. Philadelphia Eagles, Dec 06, 2020 1 vs. Houston Texans, Nov 18, 2018 ...3 more at 1. 22 vs. Minnesota Vikings, Nov 13, 2016 18 vs. Arizona Cardinals, Dec 17, 2017 1 at San Francisco 49ers, Nov 05, 2020 Interception Return Yards ...16 more at 1. Forced Fumbles 1 vs. Denver Broncos, Sep 22, 2019 1 vs. Denver Broncos, Dec 24, 2017 Special Teams Tackles 1 at Dallas Cowboys, Jan 03, 2016 ...2 more at 1. 1 vs. New York Giants, Nov 29, 2015 1 vs. Chicago Bears, Nov 29, 2020 Fumble Recoveries ...3 more at 1. 1 vs. Dallas Cowboys, Oct 21, 2018 Special Teams Forced Fumbles 1 vs. Miami Dolphins, Sep 13, 2015 ...2 more at 1.

2020 GAME-BY-GAME REGULAR SEASON STATISTICS (PACKERS)

	OAIIIE DI O	A								~	٠.		1				-,									
						T/	ACKLE	ES			IN.	TERC	EPT	ION	S	0.	FUI	MB		\$1			MIS	C		
DATE	OPPONENT	P/S	TK	S	Α	SK	YDS	TFL	YDS ()BH	NO	YDS	LG	TD	PD	FF	FR '	YDS	TK	S A	FF I	FR	S	Α	W/L	SCORE
09/13	at Vikings	S	0	0	0	0.0	0.0	0	0	0	0	0	0	0	0	0	0	0	0	0 0	0	0	0	0	W	43-34
09/20	Lions	S	3	2	1	0.5	2.5	0	0	1	0	0	0	0	0	0	0	0	0	0 0	0	0	0	0	W	42-21
09/27	at Saints	S	3	1	2	0.0	0.0	0	0	0	0	0	0	0	0	0	0	0	0	0 0	0	0	0	0	W	37-30
10/05	Falcons	S	2	2	0	0.0	0.0	0	0	0	0	0	0	0	0	0	0	0	0	0 0	0	0	0	0	W	30-16
10/18	at Buccaneers	S	1	1	0	0.0	0.0	0	0	1	0	0	0	0	0	0	0	0	0	0 0	0	0	0	0	L	10-38
10/25	at Texans	S	3	2	1	0.0	0.0	1	1	0	0	0	0	0	0	0	0	0	0	0 0	0	0	0	0	W	35-20
11/01	Vikings	S	3	3	0	0.0	0.0	0	0	0	0	0	0	0	0	0	0	0	0	0 0	0	0	0	0	L	22-28
11/05	at 49ers	S	2	1	1	0.0	0.0	0	0	2	0	0	0	0	1	0	0	0	0	0 0	0	0	0	0	W	34-17
11/15	Jaguars	S	5	4	1	1.0	10.0	2	10	1	0	0	0	0	0	0	0	0	0	0 0	0	0	0	0	W	24-20
11/22	at Colts	S	4	3	1	0.0	0.0	1	0	0	0	0	0	0	0	0	0	0	0	0 0	0	0	0	0	L	31-34+
11/29	Bears	Р	3	2	1	1.0	6.0	1	6	2	0	0	0	0	0	0	1	14	0	0 0	0	0	0	0	W	41-25
12/06	Eagles	Р	5	3	2	0.5	1.5	1	4	1	0	0	0	0	1	0	0	0	0	0 0	0	0	0	0	W	30-16
2020 T	OTALS	12-10	34	24	10	3.0	20.0	6	21	8	0	0	0	0	2	0	1	14	0	0 0	0	0	0	0	9-3	

86

^{+ -} Overtime

Ht: 6-4 | Wt: 272 | Born: September 8, 1992 | NFL Games Played/Started: 86/44 | Acquired: UFA-19 (BAL)

AT A GLANCE ...

- » First name is pronounced zuh-DAIR-ee-us.
- Has posted the most sacks (24.0) by a player in his first two seasons with the Packers
- Is tied for No. 3 in the NFL with 10.5 sacks this season
- Has registered a sack in eight games this season, tied for No. 1 in
- Leads the team with 21 QB hits (tied for No. 6 in the NFL) and 11 tackles for a loss (tied for No. 6 in the NFL).
 Tied for No. 3 in the NFL with 24.0 sacks since 2019.
- He became the first Packer to have five sacks in the first four games of the season since Clay Matthews (seven in 2012)
- Named NFC Defensive Player of the Week for the second time in his career (2018) after the Week 4 win over Atlanta where he registered three sacks. He is the only player in the league to have a three-sack game in each of the last three seasons.
- Registered a sack in each of the first two games of the 2020 season for the first time in his career
- Made his first career Pro Bowl in his first season with the Packers. an injury replacement for Chicago Bears LB Khalil Mack
- Posted the most sacks in franchise history by a player in his first season with the Packers, with his 131/2 sacks ranking No. 6 in the NFL in 2019 and tying for No. 5 for a single season in team history.
- Spent the first four seasons of his career in Baltimore, (2015-18), helping the Ravens rank in the top five in the league in overall defense (No. 3, 319.4 ypg), run defense (No. 2, 96.8 ypg) and scoring defense (No. 5, 20.5 ppg) over that span.

 Of his 18½ sacks during his time in Baltimore, 12½ of them came
- on third down, the most on the Ravens from 2015-18.
- Appeared in all 16 games with eight starts in 2018 and posted 45 tackles (26 solo) and a team-leading 8½ sacks for a Baltimore defense that finished No. 1 in the NFL in overall defense (292.9 ypg) and No. 2 in scoring defense (17.9 ppg).
- According to Sportradar, ranked No. 3 among NFL linebackers with 25 QB hits and was tied for No. 6 in total pressures (sacks/hurries/knockdowns) with 35 in 2018.
- Started all 24 games in his two seasons at Kentucky, recording 120 tackles (50 solo), 14 tackles for a loss, 101/2 sacks, three passes defensed and two fumble recoveries

2020 SEASON: Has started all 12 contests and is tied for No. 3 in the NFL with 10.5 sacks...Leads the team with 21 QB hits (tied for No. 6 in the NFL) and 11 tackles for a loss (tied for No. 6 in the NFL)...For the first time in his career, registered a sack in each of the first two games of the season...At Minnesota (Sept. 13): Started and saw action on 43 snaps on defense, recording two tackles (both solo), a sack, a tackle for a loss and a QB hit. It marked the fourth year in a row he recorded a sack in the season opener. Is one of three players (CHI DT Akiem Hicks and ARI LB

Chandler Jones) to register a sack in Week 1 in each of the last four seasons (2017-20). Midway through the first quarter, sacked OB Kirk Cousins on third-and-eight for a loss of 7 yards, forcing a punt. The Packers ensuing drive started on the GB 40-yard line and resulted in a TD to take an eight-point lead...Vs. Detroit (Sept. 20): Played the second-most snaps (56) on the defense, posting four tackles (three solo), a sack, a tackle for a loss and two QB hits. Took down QB Matt Stafford on second-and-six in the second quarter to force a third-and-16 from the Detroit 1-vard line, and then on third down, tackled RB Adrian Peterson after a 4-yard gain to force a punt. The Packers' ensuing drive resulted in a TD and put Green Bay up, 17-14...At New Orleans (Sept. 27): Played on 56 defensive snaps and seven on special teams, recording two tackles (one solo) and forcing and recovering a fumble of QB Taysom Hill at the GB 43-yard line early in the fourth quarter. The ensuing drive finished off with a field goal to give the Packers a 30-27 lead with just under nine minutes to play... Vs. Atlanta (Oct. 5): Named NFC Defensive Player of the Week for the second time in his career (2018) after leading the week for the second time in nis career (2018) after leading the team with eight tackles (six solo), three sacks, four tackles for a loss and five QB hits. It was the third three-plus sack game of his career (3.5 at MIN in 2019 and 3.0 at TEN in 2018)...At Tampa Bay (Oct. 25): In 49 defensive plays, recorded a tackle and a QB hit. At Houston (Oct. 25): Posted three tackles (two solo), a sack, a tackle for a loss and two QB hits on 50 defensive plays. Took down QB Deshaun Watson for a loss of 6 yards in the second quarter, forcing a third-and-15 that Houston did not convert...Vs. Minnesota (Nov. 1): Played 47 snaps on defense and registered a tackle for a loss and finished No. 2 on the team with six tackles (three solo)...At San Francisco (Nov. 5): Played on 35 defensive snaps and one on special teams, recording two tackles (both solo), a sack, two QB hits, a forced fumble and a fumble recovery on defense. In the third quarter, forced a fumble he recovered on a sack of QB Nick Mullens to give GB the ball at the SF 47-yard line. The Packers' ensuing drive resulted in a field goal to take a 31-3 lead...Vs. Jacksonville (Nov. 15): Posted five tackles (four solo), a sack, a tackle for a loss and two QB hits. Took down QB Jake Luton on third and 8 in the third quarter to force a punt. At Indianapolis (Nov. 22): Finished with six tackles (five solo), a tackle for a loss, two QB hits and a pass defensed...Vs. Chicago (Nov. 29): Posted two tackles (one solo), a sack, a forced fumble and three QB hits. Late in the second quarter, forced a fumble on CB. Mithable Tracklet have selected up and charged 14 varies. QB Mitchell Trubisky that was picked up and returned 14 yards for TD by LB Preston Smith to give the Packers 27-3 lead...**Vs**. Philadelphia: Finished with three tackles (two solo), 1.5 sacks, a tackle for a loss and a QB hit. Teamed with LB Preston Smith to sack QB Jalen Hurts for a loss of 3 yards on second-and-10 from the PHI 41-yard line with GB up seven with just under four minutes to play in the fourth quarter. The Eagles did not convert the third-and-13 and punted. Green Bay scored a TD on the ensuing drive to go up by 14.

REGULAR SEASON COMPARISON: DEFENSIVE - DETROIT LIONS

			1	TACKLES								N	/IISC	
DATE OPP	W/L	GP/GS	TOT	SOLO	ASST	SACK	YDS.	INT	TFL	PD	QBH	TD	FF	FR
10/14/19 GB vs. DET	W	S	7	3	4	1.0	5	0	1	0	3	0	0	0
12/29/19 GB @ DET	W	S	3	1	2	0.0	0	0	1	0	4	0	0	0
9/20/20 GB vs. DET	W	S	4	3	1	1.0	10	0	1	0	2	0	0	0
TOTALS	3/0	3/3	14	7	7	2.0	15	0	3	0	9	0	0	0

ZA'D	ARIUS S	MITH'S NE	LR	EG	ULA	۱R	SE/	ASO	N D	EFEN	SIVI	E S	TAT	IS	ГІС	s									
							T/	CKLE	S			IN.	TERC	EPT	ION	IS	0.	FU	MB		S	Т		MI	SC
DATE	TEAM	GP	GS	TK	S	Α	TFL	YDS	SK	YDS	QBH	NO	YDS	LG	TD	PD	FF	FR	YDS	TK	SA	FF	FR	S	Α
2015	Ravens	15	0	30	20	10	7	28	5.5	24.5	7	0	0	0	0	1	0	0	0	0	0 0	0	0	0	0
2016	Ravens	13	4	20	10	10	4	16	1.0	9.0	4	0	0	0	0	1	1	0	0	0	0 0	0	0	0	0
2017	Ravens	14	4	24	15	9	3	16	3.5	22.0	16	0	0	0	0	1	1	0	0	0	0 0	0	0	0	0
2018	Ravens	16	8	45	26	19	10	56	8.5	61.0	25	0	0	0	0	2	1	0	0	0	0 0	0	0	0	0
2019	Packers	16	16	78	44	34	19	126	13.5	112.5	51	0	0	0	0	0	1	0	0	0	0 0	0	0	0	0
2020	Packers	12	12	44	31	13	11	55	10.5	66.5	21	0	0	0	0	1	3	2	0	0	0 0	0	0	0	0
NFL TO	OTALS	86	44	241	146	95	54	297	42.5	295.5	124	0	0	0	0	6	7	2	0	0	0 0	0	0	0	0

ZA'D	ARIUS SI	/IITH'S NF	LP	os	T	SE	AS	ON E	EF	ENS	IVE	ST	ATIS	TIC	S											
	TACKLES INTERCEPTIONS O. FUMB ST MISC DATE TEAM GP GS TK S A TFL YDS SK YDS OBH NO YDS LG TD PD FF FR YDS TK S A FF FR S A															SC										
DATE	TEAM	GP	GS	TK	S	Α	TFL	YDS	SK	YDS	QBH	NO	YDS	LG	TD	PD	FF	FR	YDS	TK	S	Α	FF	FR	S	Α
2018	Ravens	1	1	1	1	0	0	0	0.0	0.0	0	0	0	0	0	0	0	0	0	0	0	0	0	0	0	0
2019	Packers	2	2	9	5	4	1	4	2.0	4.0	3	0	0	0	0	0	0	0	0	0	0	0	0	0	0	0
NFL TO	OTALS	3	3	10	6	4	1	4	2.0	4.0	3	0	0	0	0	0	0	0	0	0	0	0	0	0	0	0

SINGLE-GAME HIGHS: DEFENSIVE

10 at Los Angeles Chargers, Nov 03, 2019 8 vs. Atlanta Falcons, Oct 05, 2020 **Total Tackles**

...1 more at 8.

3.5 at Minnesota Vikings, Dec 23, 2019 3.0 vs. Atlanta Falcons, Oct 05, 2020 Sacks

..1 more at 3.0. Passes Defensed 1 at Indianapolis Colts, Nov 22, 2020

1 vs. Cincinnati Bengals, Nov 18, 2018 ...4 more at 1.

1 vs. Chicago Bears, Nov 29, 2020 1 at San Francisco 49ers, Nov 05, 2020 Forced Fumbles

...5 more at 1.

Fumble Recoveries 1 at San Francisco 49ers, Nov 05, 2020 1 at New Orleans Saints, Sep 27, 2020 5 at Minnesota Vikings, Dec 23, 2019 4 vs. Atlanta Falcons, Oct 05, 2020 Tackles For Loss

2020 GAME-BY-GAME REGULAR SEASON STATISTICS (PACKERS)

						TA	CKLE	S			INT	TERC	EPT	ION	S	0.	FUMI	В	S	T		MIS	SC		
DATE	OPPONENT	P/S	TK	S	Α	SK	YDS	TFL	YDS	QBH	NO	YDS	LG	TD I	PD	FF	FR YE	S	TK S A	FF	FR	S	Α	W/L	SCORE
09/13	at Vikings	S	2	2	0	1.0	7.0	1	7	1	0	0	0	0	0	0	0	0	0 0 0	0	0	0	0	W	43-34
09/20	Lions	S	4	3	1	1.0	10.0	1	10	2	0	0	0	0	0	0	0	0	0 0 0	0	0	0	0	W	42-21
09/27	at Saints	S	2	1	1	0.0	0.0	0	0	0	0	0	0	0	0	1	1	0	0 0 0	0	0	0	0	W	37-30
10/05	Falcons	S	8	6	2	3.0	25.0	4	27	5	0	0	0	0	0	0	0	0	0 0 0	0	0	0	0	W	30-16
10/18	at Buccaneers	S	1	0	1	0.0	0.0	0	0	1	0	0	0	0	0	0	0	0	0 0 0	0	0	0	0	L	10-38
10/25	at Texans	S	3	2	1	1.0	6.0	1	6	2	0	0	0	0	0	0	0	0	0 0 0	0	0	0	0	W	35-20
11/01	Vikings	S	6	3	3	0.0	0.0	1	1	0	0	0	0	0	0	0	0	0	0 0 0	0	0	0	0	L	22-28
11/05	at 49ers	S	2	2	0	1.0	9.0	0	0	2	0	0	0	0	0	1	1	0	0 0 0	0	0	0	0	W	34-17
11/15	Jaguars	S	5	4	1	1.0	2.0	1	2	2	0	0	0	0	0	0	0	0	0 0 0	0	0	0	0	W	24-20
11/22	at Colts	S	6	5	1	0.0	0.0	1	0	2	0	0	0	0	1	0	0	0	0 0 0	0	0	0	0	L	31-34+
11/29	Bears	S	2	1	1	1.0	4.0	0	0	3	0	0	0	0	0	1	0	0	0 0 0	0	0	0	0	W	41-25
12/06	Eagles	S	3	2	1	1.5	3.5	1	2	1	0	0	0	0	0	0	0	0	0 0 0	0	0	0	0	W	30-16
2020 T	OTALS	12-12	44	31	13	10.5	66.5	11	55	21	0	0	0	0	1	3	2	0	000	0	0	0	0	9-3	

88

^{+ -} Overtime

Ht: 6-5 | Wt: 214 | Born: September 30, 1996 | NFL Games Played/Started: 20/8 | Acquired: D6-18

AT A GLANCE ...

- » First name is pronounced eck-wah-nihm-ee-ous.
- Spent the entire 2019 season on injured reserve due to an ankle injury sustained in the preseason
- » Played in 12 games with seven starts in 2018 and posted 21 receptions for 328 yards (15.6 avg.). Ranked No. 5 in the league among rookies (min. 15 rec.) in yards per catch.
- Of his 21 receptions on the season, 13 picked up first downs (58.3 percent) and 12 were for 15-plus yards (52.2 percent).
 Teamed with WR Marquez Valdes-Scantling to become the first
- rookie duo in team history to both register 20-plus receptions with an average of 15.0-plus yards per catch.
- Started 25 of the 32 games he played in over three seasons at Notre Dame, catching 92 passes for 1,484 yards (16.1 avg.) and 13
- » Named Notre Dame's Offensive Player of the Year as a sophomore in 2016 after leading the Irish with 58 receptions for 961 yards (16.5 avg.) and nine TDs. Ranked No. 6 in receiving yards, tied for No. 6 in TD receptions and No. 7 in receiving yards per game (80.1) among FBS freshmen and sophomores.

2020 SEASON: Has played in seven games with one start and has been inactive for one contest...Has posted five receptions for 81 yards (16.2 avg.), with four picking up first downs, one carry for

7 yards and a tackle on special teams...Was placed on injured reserve (knee) on Sept. 19 and then was activated from injured reserve on Oct. 17...At Minnesota (Sept. 13): Inactive (healthy scratch)...At Tampa Bay (Oct. 18): Played 11 snaps on offense and six on special teams...At Houston (Oct. 25): Appeared on three plays on offense and nine on special teams, downing a JK Scott punt at the Houston 2-yard line in the second quarter...Vs. Minnesota (Nov. 1): Played 22 snaps on offense and posted a 12-yard reception. Also appeared on eight plays on special teams and recorded a tackle...At San Francisco (Nov. 5): Played four snaps on offense and five on special teams...Vs. Jacksonville (Nov. 15): Appeared on 31 plays on offense...At Indianapolis (Nov. 22): Started as the third WR for the first time on the season, appearing on 15 snaps on offense. Posted a 23-yard season, appearing on 15 snaps on offense. Posted a 23-yard reception, taking a screen pass down to the Indianapolis 2-yard line to set up RB Aaron Jones' 2-yard TD run on the next play...**vs. Chicago (Nov. 29)**: Played 38 snaps and registered a season-high two receptions for 39 yards (19.5 avg.), including a 24-yarder on a third-and-10 in the third quarter, and added a 7yard run...Vs. Philadelphia (Dec. 6): Appeared on 11 plays on offense and one on special teams and posted a 7-yard reception before departing the game in the fourth quarter (concussion evaluation).

REGULAR SEASON COMPARISON: RECEIVING - DETROIT LIONS

DATE OPP	W/L GP/GS	REC	YDS.	AVG.	TD	LG	TGTS	YAC
10/7/18 GB @ DET	L S	3	89	29.7	0	54	5	38
TOTALS	0/1 1/1	3	89	29.7	0	54	5	38

EQUANIMEOUS ST. BROWN'S NFL REGULAR SEASON RUSHING/RECEIVING STATISTICS

					REC	EIVING				RUS	SHING		
DATE	TEAM	GP	GS	NO.	YDS.	AVG.	LG	TD	NO.	YDS.	AVG.	LG	TD
2018	Packers	12	7	21	328	15.6	54	0	1	5	5.0	5	0
2020	Packers	8	1	5	81	16.2	24	0	1	7	7.0	7	0
NFL T	OTALS	20	8	26	409	15.7	54	0	2	12	6.0	7	0

SINGLE GAME HIGHS, DUSHING/DECELVING

...1 more at 3.

0	MIL INIONO ROOMINO REGENTINO		
Rush Attempts	1 vs. Chicago Bears, Nov 29, 2020	Receiving Yards	94 at New York Jets, Dec 23, 2018 89 at Detroit Lions, Oct 07, 2018
	1 at Minnesota Vikings, Nov 25, 2018		69 at Detroit Lions, Oct 07, 2016
Rushing Yards	7 vs. Chicago Bears, Nov 29, 2020	Longest Receptions	54 at Detroit Lions, Oct 07, 2018
	5 at Minnesota Vikings, Nov 25, 2018		34 at New York Jets, Dec 23, 2018
Longest Runs	7 vs. Chicago Bears, Nov 29, 2020	All-purpose yards	94 at New York Jets, Dec 23, 2018
	5 at Minnesota Vikings, Nov 25, 2018		89 at Detroit Lions, Oct 07, 2018
Receptions	5 at New York Jets, Dec 23, 2018	Special Teams Tackles	1 vs. Minnesota Vikings, Nov 01, 2020
	3 at Minnesota Vikings, Nov 25, 2018		

				REC	EIVING				RUS	HING				
DATE	OPPONENT	P/S	NO.	YDS.	AVG.	LG	TD	NO.	YDS.	AVG.	LG	TD	W/L	SCORE
09/13	at Vikings					GAME I	INACT	IVE/INJUR	Υ				W	43-34
09/20	Lions					INJU	JRED	RESERVE					W	42-21
09/27	at Saints					INJU	JRED	RESERVE					W	37-30
10/05	Falcons					INJU	JRED	RESERVE					W	30-16
10/18	at Buccaneers	Р	0	0	0.0	0	0	0	0	0.0	0	0	L	10-38
10/25	at Texans	P	0	0	0.0	0	0	0	0	0.0	0	0	W	35-20
11/01	Vikings	Р	1	12	12.0	12	0	0	0	0.0	0	0	L	22-28
11/05	at 49ers	Р	0	0	0.0	0	0	0	0	0.0	0	0	W	34-17
11/15	Jaguars	P	0	0	0.0	0	0	0	0	0.0	0	0	W	24-20
11/22	at Colts	S	1	23	23.0	23	0	0	0	0.0	0	0	L	31-34+
11/29	Bears	P	2	39	19.5	24	0	1	7	7.0	7	0	W	41-25
12/06	Eagles	Р	1	7	7.0	7	0	0	0	0.0	0	0	W	30-16
2020 T	OTALS	8-1	5	81	16.2	24	0	1	7	7.0	7	0	9-3	

^{+ -} Overtime

Ht: 6-4 | Wt: 251 | Born: June 26, 1996 | NFL Games Played/Started: 18/1 | Acquired: D3-19

AT A GLANCE ...

- » Appeared in six games with one start during the regular season in 2019 after spending the first eight games of the season on injured receive (ankla)
- » Played in both playoff contests with one start and caught a 9-yard TD pass in the NFC Championship Game at San Francisco, becoming just the second rookie tight end in team history (Richard Rodgers) to catch a TD pass in the postseason.
- » Selected by the Packers in the third round (No. 75 overall) of the 2019 NFL Draft, becoming the highest-drafted tight end by Green Bay since Bubba Franks in 2000 (No. 14 overall).
- » Earned first-team All-America honors from *The Associated Press* in 2018 after setting Texas A&M records for a tight end with 10 receiving TDs and 832 receiving yards.
- » Finished No. 1 in the country among tight ends in receiving TDs and ranked No. 2 in receiving yards (832) and yards per catch (17.3 avg.) in 2018.

2020 SEASON: Has played in all 12 games, seeing action on offense and special teams, and has 12 receptions for 114 yards (9.5 avg.) and a TD...4K Minnesota (Sept. 13): Appeared on 12 snaps on offense and 13 on special teams...Vs. Detroit (Sept. 20): Played 16 snaps on offense and 16 on special teams...At New Drleans (Sept. 27): Played 20 snaps and posted the first catches of his career in the regular season, hauling in three passes for 36 yards (12.0 avg.). His first grab came early in the fourth quarter as he made a catch in the flat and took it took the sidelline for a 12-yard pickup. Later in the quarter, made a back-

shoulder catch for a career-long 23-yard gain to the New Orleans 31 on a scoring drive that would put Green Bay ahead, 37-27...Vs. Atlanta (Oct. 5): Played 14 snaps on offense and four on special teams...At Tampa Bay (Oct. 18): Appeared on 20 plays on offense and two on special teams...At Tampa Bay (Oct. 18): Appeared on 20 plays on offense and two on special teams...At Houston (Oct. 25): Played 20 snaps on offense and posted his first career regular-season TD catch, coming across the field to make a left-handed grab for a 3-yard score early in the second quarter...Vs. Minnesota (Nov. 1): Appeared on 28 plays on offense and posted a career-high 46 receiving yards on three catches (15.3 avg.), including a career-long 27-yarder down to the Minnesota 7 with just under three minutes remaining in the game that set up a WR Davante Adams TD catch on the next play...At Xsan Francisco (Nov. 5): Played 18 snaps and had a 1-yard reception...Vs. Jacksonville (Nov. 15): Played 20 snaps on offense and five on special teams, posting three receptions for 23 yards (77. avg.)...Vs. Chicago (Nov. 29): Appeared on 16 plays on offense and five on special teams and posted a 5-yard reception. Also recorded his first career kickoff return, an 8-yarder late in the first half...Vs. Philadelphia (Dec. 6): Played three snaps on offense and one on special teams before exiting the game in the second quarter (concussion).

REGULAR SEASON COMPARISON: RECEIVING - DETROIT LIONS

3

15

DATE OPP	W/L GP/GS	REC	YDS.	AVG.	TD	LG	TGTS	YAC
9/20/20 GB vs. DET	W P	0	0	0	0	0	1	0
TOTALS	1/0 1/0	0	0	0	0	0	1	0

JACE	E STERNE	BERGER'	S NFL	L REGU	LAR SE	SON R	JSHIN	G/RE	CEIVING	STATI	STICS		
					REC	EIVING				RU	SHING		
DATE	TEAM	GP	GS	NO.	YDS.	AVG.	LG	TD	NO.	YDS.	AVG.	LG	TD
2019	Packers	6	1	0	0	0.0	0	0	0	0	0.0	0	0
2020	Packers	12	0	12	114	9.5	27	1	0	0	0.0	0	0
NFL TO	OTALS	18	1	12	114	9.5	27	1	0	0	0.0	0	0

JACE STERNBERGER'S NFL POSTSEASON RUSHING/RECEIVING STATISTICS YDS TFAM NΩ YDS AVG AVG LG DATE NO 0.0 0 2019 **Packers** 2 3 15 5.0 8t 1 0 0

5.0

SINGLE-GAME HIGHS: RUSHING/RECEIVING

2

Receptions 3 at Indianapolis Colts, Nov 22, 2020 3 vs. Minnesota Vikings, Nov 01, 2020

...1 more at 3.

Receiving Yards 46 vs. Minnesota Vikings, Nov 01, 2020 36 at New Orleans Saints, Sep 27, 2020 27 vs. Minnesota Vikings, Nov 01, 2020 23 at New Orleans Saints, Sep 27, 2020

Receiving TDs 1 at Houston Texans, Oct 25, 2020 46 vs. Minnesota Vikings, Nov 01, 2020 36 at New Orleans Saints, Sep 27, 2020 Kickoff Returns Kickoff Return Yards Longest Kickoff Return Special Teams Tackles Most TDs

8t 1

1 vs. Chicago Bears, Nov 29, 2020 8 vs. Chicago Bears, Nov 29, 2020 8 vs. Chicago Bears, Nov 29, 2020 1 vs. Carolina Panthers, Nov 10, 2019 1 at Houston Texans, Oct 25, 2020

0

0.0

0 0

N

NEL TOTALS

				REC	EIVING				RUS	HING				
DATE	OPPONENT	P/S	NO.	YDS.	AVG.	LG	TD	NO.	YDS.	AVG.	LG	TD	W/L	SCORE
09/13	at Vikings	Р	0	0	0.0	0	0	0	0	0.0	0	0	W	43-34
09/20	Lions	Р	0	0	0.0	0	0	0	0	0.0	0	0	W	42-21
09/27	at Saints	Р	3	36	12.0	23	0	0	0	0.0	0	0	W	37-30
10/05	Falcons	Р	0	0	0.0	0	0	0	0	0.0	0	0	W	30-16
10/18	at Buccaneers	Р	0	0	0.0	0	0	0	0	0.0	0	0	L	10-38
10/25	at Texans	Р	1	3	3.0	3t	1	0	0	0.0	0	0	W	35-20
11/01	Vikings	Р	3	46	15.3	27	0	0	0	0.0	0	0	L	22-28
11/05	at 49ers	Р	1	1	1.0	1	0	0	0	0.0	0	0	W	34-17
11/15	Jaguars	Р	0	0	0.0	0	0	0	0	0.0	0	0	W	24-20
11/22	at Colts	Р	3	23	7.7	12	0	0	0	0.0	0	0	L	31-34+
11/29	Bears	Р	1	5	5.0	5	0	0	0	0.0	0	0	W	41-25
12/06	12/06 Eagles		0	0	0.0	0	0	0	0	0.0	0	0	W	30-16
2020 T	OTALS	12-0	12	114	9.5	27	1	0	0	0.0	0	0	9-3	

^{+ -} Overtime

Ht: 5-11 | Wt: 189 | Born: August 7, 1996 | NFL Games Played/Started: 33/9 | Acquired: FA-19

AT A GLANCE ...

- » Played in all 16 regular-season games for the Packers in 2019, seeing time on defense and special teams, and started one of two playoff games he appeared in.
- In his first season with Green Bay, posted 26 tackles (17 solo), an interception, a forced fumble, a QB hit and eight passes defensed on defense while returning three kickoffs for 48 yards (16.0 avg.) and adding two tackles on special teams
- Originally entered the NFL as an undrafted free agent with Philadelphia in 2018 and spent the first seven weeks of the 2018 season on the Eagles' practice squad before being promoted to the active roster on Oct. 26, where he would appear in five games with one start
- Played in every name for Georgia State from 2014-17, a schoolrecord 49 games, with 44 starts, and earned All-Sun Belt recognition in each of his last three seasons.

2020 SEASON: Has appeared in all 12 games with eight starts and has recorded 26 tackles (20 solo), four passes defensed and one interception, which he returned 7 yards for a score... At Minnesota (Sept. 13): Played 36 snaps on defense and 11 snaps on special teams... Posted three tackles (two solo) on defense...Vs. Detroit (Sept. 20): Made the second start of his career and first in a Packer uniform, appearing on 43 defensive snaps and 13 snaps on special teams. Registered one solo tackle, two passes defensed and returned an interception for his first career touchdown, intercepting QB Matthew Stafford's pass intended for WR Danny Amendola at the Detroit 7 and returning it

for the score. Became the first Packer with a pick-six since CB Bashaud Breeland vs. Atlanta on Dec. 9, 2018... At New Orleans (Sept. 27): Recorded two tackles (both solo) while playing on 44 snaps on defense and 12 snaps on special teams. On a thirdsnaps on defense and 12 snaps on special teams. On a third-and-4 play midway through the fourth quarter, sniffed out a screen pass to drop RB Alvin Kamara for no gain and force a punt...Vs. Atlanta (Oct. 5): Played three defensive snaps, registering one assisted tackle before exting the game with a concussion. Also played two snaps on special teams...At Tampa Bay (Oct. 18): Started and recorded three tackles (one solo) while appearing on 46 defensive plays. Also played seven snaps on special teams...At Houston (Oct. 25): Started and made three tackles (all solo) and one pass defensed on a season-high 63 tackies (all 5010) and one pass defenses on a season-nigh of defensive snaps. Also played one snap on special teams...Vs. Minnesota (Nov. 1): Made one solo tackle while appearing on 13 defensive plays. Also played eight snaps on special teams...At San Francisco (Nov. 5): Started and posted an assisted tackle while appearing on 35 defensive plays. Also appeared on five snaps on special teams...Vs. Jacksonville (Nov. 15): Started and posted an assisted and started and special care and started and special care and saw action on all 64 defensive snaps, recording a career-high six saw action on an of defensive shaps, lecturing a careler-light six tackles (all solo) while playing as a base corner with CBs Kevin King and Jaire Alexander both inactive with injuries. Also played five snaps on special teams...At Indianapolis (Nov. 22): Started as the third corner and posted five tackles (four solo) and a pass defensed while appearing on 73 defensive plays. Also got in on 12 plays on special teams...Vs. Chicago (Nov. 29): Started as the third corner and notched a solo tackle in 64 plays of action on defense. Also appeared on 13 plays on special teams...Vs.

Philadelphia (Dec. 6): Started as the third CB and played 60 snaps on defense and 13 snaps on special teams. Also filled in for an injured Tyler Ervin at punt returner, fair catching one kick.

REGULAR SEASON COMPARISON: DEFENSIVE - DETROIT LIONS

			1	TACKLES								N	MISC	
DATE OPP	W/L	GP/GS	TOT	SOLO	ASST	SACK	YDS.	INT	TFL	PD	QBH	TD	FF	FR
10/14/19 GB vs. DET	W	Р	2	2	0	0.0	0	0	0	0	0	0	0	0
12/29/19 GB @ DET	W	Р	3	2	1	0.0	0	0	0	2	0	0	0	0
9/20/20 GB vs. DET	W	S	1	1	0	0.0	0	1	0	2	0	0	0	0
TOTALS	3/0	3/1	6	5	1	0.0	0	- 1	0	4	Ο	Π	Π	Ο

CHA	NDON SL	JLLIVAN'S I	NFL	. R	REC	JU	LAR	SE	ASC)N D	EFE	NS	IVE	ST.	ATI	ST	ICS	3								
							TA	CKLE	S			IN	TERC	EPT	ION	S	0.	FU	MB			ST			MI	SC
DATE	TEAM	GP (GS	TK	S	Α	TFL	YDS	SK	YDS	QBH	NO	YDS	LG	TD	PD	FF	FR	YDS	ΤK	S	Α	FF	FR	S	Α
2018	Eagles	5	1	11	7	4	0	0	0.0	0.0	0	0	0	0	0	1	0	0	0	0	0	0	0	0	0	0
2019	Packers	16	0	26	17	9	0	0	0.0	0.0	1	1	7	7	0	8	1	0	0	2	1	1	0	0	0	0
2020	Packers	12	8	26	20	6	0	0	0.0	0.0	0	1	7	7t	1	4	0	0	0	0	0	0	0	0	0	0
NFL TO	OTALS	33	9	63	44	19	0	0	0.0	0.0	1	2	14	7t	1	13	1	0	0	2	1	1	0	0	0	0

CHA	NDON SU	ILLIVAN'S	NF	L F	0	S	ΓSE	ASO	N E	EFE	NSI	VE:	STA	TIS	TIC	cs										
							T	ACKL	ES			IN	TERC	EPT	ION	S	0.	. FU				ST			MI	SC
DATE	TEAM	GP	GS	TK	S	Α	TFL	YDS	SK	YDS	QBH	NO	YDS	LG	TD	PD	FF	FR	YDS	TK	S	Α	FF	FR	S	Α
2019	Packers	2	1	1	1	0	0	0	0.0	0.0	0	0	0	0	0	0	0	0	0	0	0	0	0	0	0	0
NFL T	OTALS	2	1	1	1	0	0	0	0.0	0.0	0	0	0	0	0	0	0	0	0	0	0	0	0	0	0	0

SINGLE-GAME HIGHS: DEFENSIVE

Total Tackles 6 vs. Jacksonville Januars, Nov 15, 2020. 6 at New Orleans Saints Nov 18 2018 2 vs. Detroit Lions, Sep 20, 2020 Passes Defensed 2 at Detroit Lions, Dec 29, 2019 Forced Fumbles 1 vs. Chicago Bears, Dec 15, 2019

Interceptions

1 vs. Detroit Lions, Sep 20, 2020 1 at Dallas Cowboys, Oct 06, 2019

Intercention Return Yards Special Teams Tackles

7 vs. Detroit Lions, Sep 20, 2020 7 at Dallas Cowboys, Oct 06, 2019 1 at New York Giants, Dec 01, 2019

1 vs. Carolina Panthers, Nov 10, 2019

					L	ACKL	.ES			INT	ERC	EPT	ION	S	0.	FUI	ИB		ST		MIS	C		
DATE	OPPONENT	P/S	TK	S	A SK	YDS	TFL Y	/DS	QBH	NO	YDS	LG	TD	PD	FF	FR۱	YDS	TK S	A FF	FR	S	Α	W/L	SCORE
09/13	at Vikings	Р	2	1	1 0.0	0.0	0	0	0	0	0	0	0	0	0	0	0	0 0	0 0	0	0	0	W	43-34
09/20	Lions	S	1	1	0.0	0.0	0	0	0	1	7	7	1	2	0	0	0	0 0	0 0	0	0	0	W	42-21
09/27	at Saints	Р	2	2	0.0	0.0	0	0	0	0	0	0	0	0	0	0	0	0 0	0 0	0	0	0	W	37-30
10/05	Falcons	Р	1	0	1 0.0	0.0	0	0	0	0	0	0	0	0	0	0	0	0 0	0 0	0	0	0	W	30-16
10/18	at Buccaneers	S	3	1	2 0.0	0.0	0	0	0	0	0	0	0	0	0	0	0	0 0	0 0	0	0	0	L	10-38
10/25	at Texans	S	3	3	0.0	0.0	0	0	0	0	0	0	0	1	0	0	0	0 0	0 0	0	0	0	W	35-20
11/01	Vikings	Р	1	1	0.0	0.0	0	0	0	0	0	0	0	0	0	0	0	0 0	0 0	0	0	0	L	22-28
11/05	at 49ers	S	1	0	1 0.0	0.0	0	0	0	0	0	0	0	0	0	0	0	0 0	0 0	0	0	0	W	34-17
11/15	Jaguars	S	6	6	0.0	0.0	0	0	0	0	0	0	0	0	0	0	0	0 0	0 0	0	0	0	W	24-20
11/22	at Colts	S	5	4	1 0.0	0.0	0	0	0	0	0	0	0	1	0	0	0	0 0	0 0	0	0	0	L	31-34+
11/29	Bears	S	1	1	0.0	0.0	0	0	0	0	0	0	0	0	0	0	0	0 0	0 0	0	0	0	W	41-25
12/06	Eagles	S	0	0	0.0	0.0	0	0	0	0	0	0	0	0	0	0	0	0 0	0 0	0	0	0	W	30-16
2020 T	2020 TOTALS		26	20	6 0.0	0.0	0	0	0	1	7	7t	1	4	0	0	0	0 0	0 0	0	0	0	9-3	

^{+ -} Overtime

Ht: 6-1 | Wt: 241 | Born: December 31, 1995 | NFL Games Played/Started: 28/1 | Acquired: D7-19

AT A GLANCE ...

- » Played in all 16 regular-season games on special teams as a rookie and registered seven tackles (tied for No. 3 on the team). Also appeared in both playoff contests on special teams and posted two tackles.
- Joined LB Rashan Gary and G Elgton Jenkins as the only Green Bay rookies to play all 16 games and both postseason contests in 2019.
 Played in 51 games with 32 starts for TCU (2014-18) and recorded
- Played in 51 games with 32 starts for ICU (2014-18) and recorded 319 tackles (168 solo), the second most by a Horned Frog in the first 18 seasons of the tenure of head coach Gary Patterson.
 Tallied 14 games with 10-plus tackles from 2015-18, ranking No. 3
- » Tallied 14 games with 10-plus tackles from 2015-18, ranking No. 3 in the Big 12 over that time span (Kansas LB Joe Dineen, 22 and TCU LB Travin Howard, 17), according to sports-reference.com.
- Was a dual-threat quarterback and a safety at Reagan High School in San Antonio, Texas, earning unanimous All-District 26-5A honors as a senior.

2020 SEASON: Has played in all 12 games with one start, recording 27 tackles (19 sold). Ranks No. 2 on the team with seven tackles on special teams...At Minnesota (Sept. 13): Appeared on a team-high 19 snaps on special teams...Vs. Detroit (Sept. 20): Appeared on 23 snaps on special teams...Vs. Detroit (Sept. 20): Appeared on 23 snaps on special teams...At New Orleans (Sept. 27): Stepped in for injured LB Christian Kirksey to record a team-leading nine tackles (six solo) while playing 44 defensive snaps, the first defensive action of his career. With 6:30

remaining in the second quarter, combined with LB Krys Barnes to bring down RB Latavius Murray, the first tackle of his NFL career. Midway through the fourth quarter, made a shoestring tackle of WR Deonte Harris on a crossing route to negate a big gain. Also played 19 snaps on special teams. "Ns. Atlanta (Oct. 5): Made his first career start, registering seven tackles (six solo) on 52 defensive snaps. Also played 18 snaps on special eams...Al Tampa Bay (Oct. 18): Recorded four tackles (two solo) while playing 25 defensive snaps. Also recorded one special eams snaps....At Thouston (Oct. 25): Posted two tackles (both solo) on 18 defensive snaps after filling in for an injured Barnes early in the second half, sho made one tackle on 24 special teams snaps...Vs. Minnesota (Nov. 1): Saw action on 17 special teams snaps, making one tackle...At San Francisco (Nov. 5): Stepped in for injured LB Krys Barnes in the second half, recording four tackles (three solo) while playing 34 snaps on defense. Also appeared on 15 special teams snaps. Early in the fourth quarter, combined with LB Rashan Gary to stuff QB Nick Mullens for no gain on fourth-and-1 from the Green Bay 5-yard line, forcing a turnover on downs...Vs. Jacksonville (Nov. 15): Appeared on 25 special teams plays and recorded a tackle...At Indianapolis (Nov. 22): Posted an assisted tackle while playing three defensive snaps. Also played 26 snaps on special teams, recording one tackle...Vs. Chicago (Nov. 29): Appeared on 19 plays on special teams...vs. Philadelphia (Dec. 6): Set a career high with two tackles in 21 plays of action on special teams.

TY S	UMMER	S' NFL REC	3UL/	AR	SI	Α	soi	N DE	FE	NSI	/E S	TA	гізт	ICS	5											
							T/	ACKLI	S			IN	TERC	EPT	ION	S	0.	FU	MB			ST			MI	SC
DATE	TEAM	GP	GS	TK	S	Α	TFL	YDS	SK	YDS	QBH	NO	YDS	LG	TD	PD	FF	FR	YDS	ΤK	S	Α	FF	FR	S	Α
2019	Packers	16	0	0	0	0	0	0	0.0	0.0	0	0	0	0	0	0	0	0	0	4	2	2	0	0	0	0
2020	Packers	12	1	27	19	8	0	0	0.0	0.0	0	0	0	0	0	0	0	0	0	7	4	3	0	0	0	0
NFL TO	OTALS	28	1	27	19	8	0	0	0.0	0.0	0	0	0	0	0	0	0	0	0	11	6	5	0	0	0	0

	TY S	UMMER	S' NFL I	POSTS	EA	S	10	I DE	FEN	SIV	E S	ΓΑΤΙ	ST	ICS													
ı								T	ACKL	ES			IN	ITERC	EPT	ION	S	0.	. FU	MB			ST			MIS	SC
	DATE	TEAM	G	GS GS	TK	S	Α	TFL	YDS	SK	YDS	QBH	NO	YDS	LG	TD	PD	FF	FR	YDS	TK	S	Α	FF	FR	S	Α
	2019	Packers		2 0	0	0	0	0	0	0.0	0.0	0	0	0	0	0	0	0	0	0	2	0	2	0	0	0	0
	NFL T	OTALS		2 0	0	0	0	0	0	0.0	0.0	0	0	0	0	0	0	0	0	0	2	0	2	0	0	0	0

SINGLE-GAME HIGHS: DEFENSIVE

tal Tackles 9 at New Orleans Saints, Sep 27, 2020 7 vs. Atlanta Falcons, Oct 05, 2020 Special Teams Tackles

2 vs. Philadelphia Eagles, Dec 06, 2020 1 at Indianapolis Colts, Nov 22, 2020 ...8 more at 1.

				T/	ACKL	.ES			INT	ERCI	EPT	ION	S	0.	FUN	IB	8	T		MIS	C		
DATE	OPPONENT	P/S	TK	S A SK	YDS	TFL \	/DS	QBH	NO	YDS	LG	TD	PD	FF	FR Y	DS	TK S A	FF	FR	S	A	W/L	SCORE
09/13	at Vikings	Р	0	0.0 0.0	0.0	0	0	0	0	0	0	0	0	0	0	0	0 0 0	0 (0	0	0	W	43-34
09/20	Lions	Р	0	0.0 0.0	0.0	0	0	0	0	0	0	0	0	0	0	0	0 0 0	0 (0	0	0	W	42-21
09/27	at Saints	Р	9	6 3 0.0	0.0	0	0	0	0	0	0	0	0	0	0	0	0 0 0	0 (0	0	0	W	37-30
10/05	Falcons	S	7	6 1 0.0	0.0	0	0	0	0	0	0	0	0	0	0	0	0 0 0	0 (0	0	0	W	30-16
10/18	at Buccaneers	Р	4	2 2 0.0	0.0	0	0	0	0	0	0	0	0	0	0	0	110	0 (0	0	0	L	10-38
10/25	at Texans	Р	2	2 0 0.0	0.0	0	0	0	0	0	0	0	0	0	0	0	101	0	0	0	0	W	35-20
11/01	Vikings	Р	0	0.0 0.0	0.0	0	0	0	0	0	0	0	0	0	0	0	110	0 (0	0	0	L	22-28
11/05	at 49ers	Р	4	3 1 0.0	0.0	0	0	0	0	0	0	0	0	0	0	0	0 0 0	0 (0	0	0	W	34-17
11/15	Jaguars	Р	0	0 0 0.0	0.0	0	0	0	0	0	0	0	0	0	0	0	101	0	0	0	0	W	24-20
11/22	at Colts	Р	1	0 1 0.0	0.0	0	0	0	0	0	0	0	0	0	0	0	101	0	0	0	0	L	31-34+
11/29	Bears	Р	0	0.0 0.0	0.0	0	0	0	0	0	0	0	0	0	0	0	0 0 0	0 (0	0	0	W	41-25
12/06	Eagles	Р	0	0.0 0.0	0.0	0	0	0	0	0	0	0	0	0	0	0	220	0 (0	0	0	W	30-16
2020 T	OTALS	12-1	27	19 8 0.0	0.0	0	0	0	0	0	0	0	0	0	0	0	743	0	0	0	0	9-3	

^{+ -} Overtime

Ht: 6-3 | Wt: 324 | Born: November 22, 1989 | NFL Games Played/Started: 79/50 | Acquired: FA-13

AT A GLANCE ...

- » Has opened games at three different spots on the offensive line during his seven-year career (46 at left guard, two at left tackle, two at right guard). Started all 45 games he played in during the 2016-18 seasons, the most by a Green Bay player over that span.
- » In three seasons as a full-time starter (2016-18), helped the Packers rank No. 1 in the NFL over that span with an average of 4.66 yards per carry, the best three-year mark by the team since 1961-63 (4.72 avg.)
- » Started all 15 games he appeared in during the 2017 season, opening 13 at LG and two at LT, the first starts of his career at LT.
- » Started a career-high 16 games at LG in 2016, one of three Green Bay linemen (David Bakhtiari, Bryan Bulaga) to open every game on the season
- » Made his first career starts in 2015, opening at RG at Detroit in Week 13 in place of an injured T.J. Lang and at LG in Week 17 vs. Minnesota with Josh Sitton sliding to LT in place of an injured Rakhtiari
- » A four-year letterman at Oklahoma State, he was a unanimous first-team All-Big 12 selection at RG by the conference's coaches as a senior in 2012 and also earned first-team all-conference recognition from The Associated Press.

2020 SEASON: Started one game before sustaining a significant knee injury...Was placed on injured reserve on Sept. 22...Af Minnesota (Sept. 13). Started at R6 and played 63 snaps before sustaining a significant knee injury midway through the fourth quarter. Helped the Packers register their first zero-sack game against the Vikings since Oct. 24, 2010, and their first game in franchise history with 40-plus points, 500-plus yards, 30-plus first downs and no turnovers. Blocked for D8 Aaron Rodgers as he connected on 32 of 44 passes for 364 yards and four TDs with no INTs for a 127.5 rating...Vs. Detroit (Sept. 20): Inactive (knee).

LANE	TAYLOR	R'S NFL R	REGUL
DATE	TEAM	GP	GS
2013	Packers	10	0
2014	Packers	16	0
2015	Packers	4	2
2016	Packers	16	16
2017	Packers	15	15
2018	Packers	15	14
2019	Packers	2	2
2020	Packers	1	1
NFL TO	OTALS	79	50

LANE	ETAYLOF	R'S NFL P	osts	EASON STATISTICS
DATE	TEAM	GP	GS	
2014	Packers	2	0	
2015	Packers	2	0	
2016	Packers	3	3	
NFL TO	OTALS	7	3	

Ht: 6-1 | Wt: 220 | Born: December 21, 1995 | NFL Games Played/Started: 12/1 | Acquired: FA-19

AT A GLANCE ...

- » Spent the entire 2019 season on the Packers' practice squad. Originally signed by Green Bay on July 7, 2019.
- » Entered the NFL as an undrafted free agent with the Tampa Bay Buccaneers on May 10, 2019.
- » Played in 45 games with 30 starts at Ferris State (2015-18) and posted 121 receptions for 2,091 yards (17.3 avg.) and 12 TDs, finishing his career ranked No. 7 in school history in receiving yards.

2020 SEASON: Has appeared in all 12 games with one start, seeing time on offense and special teams, and has posted five receptions for 66 yards (13.2 avg.) and a TD with one carry for 9 yards...Has registered two tackles on special teams and has returned three kickoffs for 53 yards (17.7 avg.)...Af Minnesota (Sept. 13): Made his NFL debut, appearing on one play on offense and 14 on special teams...Vs. Detroit (Sept. 20): Appeared on 15 plays on offense and 15 on special teams...At New Orleans (Sept. 27): Playde four snaps on offense and 15 on special teams...Vs. Atlanta (Oct. 5): With injuries to WRs Davante Adams and Allen Lazard, made his first career start, appearing on 45 snaps on offense. Posted his first career reception with just under a minute remaining in the first half, hauling in a short pass from OB Aaron Rodgers on fourth-and-2 and then taking it down the left sideline for a 20-yard gain to the Atlanta 8, settling up a TE Robert Tonyan TD catch on the next

play to give Green Bay a 20-3 lead at the half...At Tampa Bay (Oct. 18): Played 32 snaps on offense and nine on special teams...At Houston (Oct. 25): Played 10 snaps on offense and caught two passes for 6 yards (3.0 avg.), highlighted by his first career TD catch, a 1-yarder from OB Aaron Rodgers with 14 seconds remaining in the first half...Vs. Minnesota (Nov. 1): Appeared on 13 plays on offense and posted a career-long 26-yard reception over the middle in the fourth quarter to the Minnesota 24...At San Francisco (Nov. 5): Played on 26 snaps and posted his first career carry, picking up 9 yards on a run early in the fourth quarter...Vs. Jacksonville (Nov. 15): Played eight snaps on offense and 19 on special teams, recording a tackle and returning one kickoff for 8 yards...At Indianapolis (Nov. 29): Served as the kickoff returner, but did not have any returns, and appeared on two plays on offense. Also registered a tackle on special teams...Vs. Philadelphia (Dec. 6): Played five snaps on offense and recorded a 14-yard reception. Also filled in at kickoff returner from a nijured Tyler Ervin in the second half, returning two kickoffs for 45 yards (22.5 avg.).

MAL	IK TAYLO	R'S NFL	REGU	JLAR SI	EASON I	RUSHIN	G/REC	EIVIN	IG STAT	ISTICS			
					REC	EIVING				RUS	SHING		
DATE	TEAM	GP	GS	NO.	YDS.	AVG.	LG	TD	NO.	YDS.	AVG.	LG	TD
2020	Packers	12	1	5	66	13.2	26	1	1	9	9.0	9	0
NFL TO	OTALS	12	1	5	66	13.2	26	1	1	9	9.0	9	0

Most The

SINGLE-GAME HIGHS: RUSHING/RECEIVING

Rush Attempts 1 at San Francisco 49ers, Nov 05, 2020 **Rushing Yards** 9 at San Francisco 49ers, Nov 05, 2020 Longest Runs 9 at San Francisco 49ers, Nov 05, 2020 Recentions 2 at Houston Texans, Oct 25, 2020 1 vs. Philadelphia Eagles, Dec 06, 2020 .2 more at 1. Receiving Yards 26 vs. Minnesota Vikings, Nov 01, 2020 20 vs. Atlanta Falcons, Oct 05, 2020 Longest Receptions 26 vs. Minnesota Vikings, Nov 01, 2020 20 vs. Atlanta Falcons, Oct 05, 2020 Receiving TDs 1 at Houston Texans, Oct 25, 2020

All-purpose yards 59 vs. Philadelphia Eagles, Dec 06, 2020 26 vs. Minnesota Vikings, Nov 01, 2020 Kickoff Returns 2 vs. Philadelphia Eagles, Dec 06, 2020 1 vs. Jacksonville Jaguars, Nov 15, 2020 Kickoff Return Yards 45 vs. Philadelphia Eagles, Dec 06, 2020 8 vs. Jacksonville Jaguars, Nov 15, 2020 Longest Kickoff Return 23 vs. Philadelphia Eagles, Dec 06, 2020 22 vs. Philadelphia Eagles, Dec 06, 2020 Special Teams Tackles 1 vs. Chicago Bears, Nov 29, 2020 1 vs. Jacksonville Jaguars, Nov 15, 2020 Miscellaneous Tackles 1 vs. Minnesota Vikings, Nov 01, 2020

1 at Houston Texans, Oct 25, 2020

				REC	EIVING				RUS	HING				
DATE	OPPONENT	P/S	NO.	YDS.	AVG.	LG	TD	NO.	YDS.	AVG.	LG	TD	W/L	SCORE
09/13	at Vikings	Р	0	0	0.0	0	0	0	0	0.0	0	0	W	43-34
09/20	Lions	Р	0	0	0.0	0	0	0	0	0.0	0	0	W	42-21
09/27	at Saints	Р	0	0	0.0	0	0	0	0	0.0	0	0	W	37-30
10/05	Falcons	S	1	20	20.0	20	0	0	0	0.0	0	0	W	30-16
10/18	at Buccaneers	Р	0	0	0.0	0	0	0	0	0.0	0	0	L	10-38
10/25	at Texans	Р	2	6	3.0	5	1	0	0	0.0	0	0	W	35-20
11/01	Vikings	Р	1	26	26.0	26	0	0	0	0.0	0	0	L	22-28
11/05	at 49ers	Р	0	0	0.0	0	0	1	9	9.0	9	0	W	34-17
11/15	Jaguars	Р	0	0	0.0	0	0	0	0	0.0	0	0	W	24-20
11/22	at Colts	Р	0	0	0.0	0	0	0	0	0.0	0	0	L	31-34+
11/29	Bears	Р	0	0	0.0	0	0	0	0	0.0	0	0	W	41-25
12/06	Eagles	Р	1	14	14.0	14	0	0	0	0.0	0	0	W	30-16
2020 T	OTALS	12-1	5	66	13.2	26	1	1	9	9.0	9	0	9-3	

^{+ -} Overtime

				KICKOFF RETURNS						UNT RET	URNS				
DATE	OPPONENT	P/S	RET	YDS	AVG	LG	TD	NO	FC	YDS	AVG	LG	TD	W/L	SCORE
09/13	at Vikings	Р	0	0	0.0	0	0	0	0	0	0.0	0	0	W	43-34
09/20	Lions	Р	0	0	0.0	0	0	0	0	0	0.0	0	0	W	42-21
09/27	at Saints	Р	0	0	0.0	0	0	0	0	0	0.0	0	0	W	37-30
10/05	Falcons	S	0	0	0.0	0	0	0	0	0	0.0	0	0	W	30-16
10/18	at Buccaneers	Р	0	0	0.0	0	0	0	0	0	0.0	0	0	L	10-38
10/25	at Texans	Р	0	0	0.0	0	0	0	0	0	0.0	0	0	W	35-20
11/01	Vikings	Р	0	0	0.0	0	0	0	0	0	0.0	0	0	L	22-28
11/05	at 49ers	Р	0	0	0.0	0	0	0	0	0	0.0	0	0	W	34-17
11/15	Jaguars	Р	1	8	8.0	8	0	0	0	0	0.0	0	0	W	24-20
11/22	at Colts	Р	0	0	0.0	0	0	0	0	0	0.0	0	0	L	31-34+
11/29	Bears	Р	0	0	0.0	0	0	0	0	0	0.0	0	0	W	41-25
12/06	Eagles	Р	2	45	22.5	23	0	0	0	0	0.0	0	0	W	30-16
2020 T	OTALS	12-1	3	53	17.7	23	0	0	0	0	0.0	0	0	9-3	

^{+ -} Overtime

Ht: 6-5 | Wt: 237 | Born: April 30, 1994 | NFL Games Played/Started: 39/10 | Acquired: FA-17

AT A GLANCE ...

- » Last name is pronounced TUN-yin.
- » Appeared in 11 games with one start in 2019 and posted 10 receptions for 100 yards (10.0 avg.) and a TD.
- » Caught a 54-yard TD pass from QB Aaron Rodgers at Seattle in 2018, becoming the first Packer to post a TD catch of 50-plus yards on his first career reception since WR Jessie Clark (75-yard TD catch) vs. Tampa Bay on Oct. 2, 1983.
- » Joined the Packers in December 2017 and spent the final four weeks that season on Green Bay's practice squad. Originally entered the NFL with the Detroit Lions in May 2017 as an undrafted free agent.
- » Played WR for his final three seasons at Indiana State, where he finished as the school's leader in career TD receptions (20), singleseason TD receptions (10, 2016) and most consecutive games with a reception (21, 2015-16).
- » Earned second-team All-Missouri Valley Football Conference honors as a senior in 2016 after leading the team in receptions (56), receiving yards (699) and receiving TDs (10).

2020 SEASON: Has played in all 12 games with eight starts and ranks No. 2 on the team with 41 receptions for 497 yards (12.1 avg.) and eight TDs...Is tied for No. 1 in the league among tight ends in TD catches (Travis Kelce)...His eight TDs are tied for the fourth most by a tight end in a season in team history behind only Paul Coffman (11 in 1983). Keith Jackson (10 in 1996) and Coffman (nine in 1984)...His eight receiving TDs on the season are the most by a Green Bay TE through 12 games since Coffman had eight in 1984...Has averaged 18.6 yards per TD reception, No. 1 in the NFL among tight ends with five-plus TD catches...Joins Kelce as the only tight ends in the NFL this season with 40-plus receptions, 450-plus receiving yards, five-plus receiving TDs and average of 12-plus yards per catch...Has six receptions of 25-plus yards, tied for No. 2 in the league among TEs behind only kelce (seven), and is the only TE in the league with three TD catches of 25-plus yards are tied for the third most by a Green Bay TE in a season since 1991 behind only Jermichael Finley (seven in 2009 and 2011) while his three TD receptions of 25-plus are tied of with Tom crabtree (2012) for the most by a Packers TE since 1991... At Minnesota (Sept. 13): Played 48 snaps on offense and 10 on special teams, helping clear holes for the Packers to rush for 158 yards on 32 carries (4.9 avg)... Vs. Detroit (Sept. 20): Started and played 44 snaps, posting two receptions for 25 yards (12.5 avg.), highlighted by an 11-yard TD reception with 14 seconds remaining in the first half. Also helped the Packers rack up 259 rushing yards on 35 carries (7.4 avg.), the top yardage total for Green Bay since Dec. 28, 2003, vs. Denver (262 yards on 34 carries)...At New Orleans (Sept. 27): Started and played 34 snaps, posting a career-high five receptions for 50 yards (10.0

avg.) and a TD, his second straight game with a TD catch. His TD catch came with just over two minutes remaining in the game, a 1-yard grab in the flat that put Green Bay up, 37-27. Registered a career-best four receiving first downs, including catches of 10, 14 and 16 yards...Vs. Atlanta (Oct. 5): Led the team with a career-high 98 receiving yards on six catches (16.3 avg.) as he became just the third TE in franchise history to post three receiving TDs in a game (Keith Jackson in 1996, Jermichael Finley in 2011). Registered TD catches of 19, 8 and 21 yards, giving him a TD catch in three straight games as he became the first Green Bay TE to do so since Finley in 2011-12. Became the first Green Bay TE to do so since Finley in 2011-12. Became the first undrafted player to have three receiving TDs in a game for the Packers since E Bob Mann on Oct. 14, 1951. Posted three receptions of 20-plus yards (27, 21, 20), the most by a Green Bay TE since Richard Rodgers had three at Detroit on Dec. 3, 2015... At Tampa Bay (Oct. 18): Started and played 37 snaps, hauling in three passes for 25 yards (8.3 avg.)... At Houston (Oct. 25): Started and appeared on 31 snaps, catching two passes for 32 yards (16.0 avg.). Made a diving grab for 31 yards to the Green Bay 48 early in the second quarter...Vs. Minnesota (Nov. 1): Started and appeared on 31 snaps, catching a season-long 45-yarder to the Minnesota 37 early in the third quarter...At San Francisco (Nov. 5): Started and appeared on 41 snaps, hauling in a 5-yard reception...Vs. Jacksonville (Nov. 15): Started and played 40 of 5 snaps, posting three receptions for 33 yards (11.0 avg.). Had a 23-yard reception down the right sideline on a third-and-9 out to the Green Bay's second possession...Vs. Chicago (Nov. 22): Played 44 snaps and caught five passes for 44 yards (8.8 avg.), including a season-long 45-yarder to the He Green Bay's second possession...Vs. Chicago (Nov. 29): Played 44 snaps and led the team with 67 receiving yards and a TD on five receptions (13.4 avg.). Caught a

REGULAR SEASON COMPARISON: RECEIVING - DETROIT LIONS

DATE OPP	W/L GP/GS	REC	YDS.	AVG.	TD	LG	TGTS	YAC
12/30/18 GB vs. DET	L S	1	7	7.0	0	7	2	3
12/29/19 GB @ DET	W P	2	9	4.5	0	9	3	1
9/20/20 GB vs. DET	W S	2	25	12.5	1	14	3	3
TOTALS	2/1 3/2	5	41	8.2	1	14	8	7

ROB	ERT TON	YAN'S NI	L RE	GULAR	SEASO	N RUSH	ING/R	ECEI	VING ST	ATISTIC	s		
					REC	EIVING				RU	SHING		
DATE	TEAM	GP	GS	NO.	YDS.	AVG.	LG	TD	NO.	YDS.	AVG.	LG	TD
2018	Packers	16	1	4	77	19.3	54t	1	0	0	0.0	0	0
2019	Packers	11	1	10	100	10.0	28	1	0	0	0.0	0	0
2020	Packers	12	8	41	497	12.1	45	8	0	0	0.0	0	0
NFL TO	DTALS	39	10	55	674	12.3	54t	10	0	0	0.0	0	0

ROBERT TONYAN'S NFL POSTSEASON RUSHING/RECEIVING STATISTICS

					REC	EIVING				RUS	SHING		
DATE	TEAM	GP	GS	NO.	YDS.	AVG.	LG	TD	NO.	YDS.	AVG.	LG	TD
2019	Packers	2	0	0	0	0.0	0	0	0	0	0.0	0	0
NFL T	OTALS	2	0	0	0	0.0	0	0	0	0	0.0	0	0

SINGLE-GAME HIGHS: RUSHING/RECEIVING

Receptions 6 vs. Atlanta Falcons, Oct 05, 2020 5 vs. Chicago Bears, Nov 29, 2020

...3 more at 5.

Receiving Yards 98 vs. Atlanta Falcons, Oct 05, 2020 79 vs. Minnesota Vikings, Nov 01, 2020 Longest Receptions 54t at Seattle Seahawks, Nov 15, 2018

45 vs. Minnesota Vikings, Nov 01, 2020

Receiving TDs 3 vs. Atlanta Falcons, Oct 05, 2020

1 vs. Philadelphia Eagles, Dec 06, 2020

...6 more at 1.

All-purpose yards

Special Teams Tackles Most TDs 98 vs. Atlanta Falcons, Oct 05, 2020 79 vs. Minnesota Vikings, Nov 01, 2020 1 at Chicago Bears, Dec 16, 2018

3 vs. Atlanta Falcons, Oct 05, 2020 1 vs. Philadelphia Eagles, Dec 06, 2020

...6 more at 1.

				REC	EIVING				RUS	HING				
DATE	OPPONENT	P/S	NO.	YDS.	AVG.	LG	TD	NO.	YDS.	AVG.	LG	TD	W/L	SCORE
09/13	at Vikings	Р	0	0	0.0	0	0	0	0	0.0	0	0	W	43-34
09/20	Lions	S	2	25	12.5	14	1	0	0	0.0	0	0	W	42-21
09/27	at Saints	S	5	50	10.0	16	1	0	0	0.0	0	0	W	37-30
10/05	Falcons	S	6	98	16.3	27	3	0	0	0.0	0	0	W	30-16
10/18	at Buccaneers	S	3	25	8.3	11	0	0	0	0.0	0	0	L	10-38
10/25	at Texans	S	2	32	16.0	31	0	0	0	0.0	0	0	W	35-20
11/01	Vikings	S	5	79	15.8	45	0	0	0	0.0	0	0	L	22-28
11/05	at 49ers	S	1	5	5.0	5	0	0	0	0.0	0	0	W	34-17
11/15	Jaguars	S	3	33	11.0	23	0	0	0	0.0	0	0	W	24-20
11/22	at Colts	Р	5	44	8.8	25t	1	0	0	0.0	0	0	L	31-34+
11/29	Bears	Р	5	67	13.4	39t	1	0	0	0.0	0	0	W	41-25
12/06	Eagles	Р	4	39	9.8	25t	1	0	0	0.0	0	0	W	30-16
2020 T	OTALS	12-8	41	497	12.1	45	8	0	0	0.0	0	0	9-3	

^{+ -} Overtime

Ht: 6-5 | Wt: 310 | Born: October 17, 1991 | NFL Games Played/Started: 66/51 | Acquired: UFA-19 (DEN)

AT A GLANCE ...

- » Has played in 66 games with 51 starts during his career and has started games at four different positions (31 at right guard, eight at left guard, eight at right tackle, four at left tackle).
- Started a career-high 16 games for Green Bay last season, opening every game at RG in his first season with the Packers. Appeared on 99.8 percent of the offensive snaps, the highest percentage on the team in 2019
- Appeared in 20 games with 11 starts for Denver from 2016-18, including 16 games played with 11 starts for the Broncos in 2018. Helped block for RB Phillip Lindsay in 2018, who ranked No. 3 in the league in yards per carry (5.40), the third-best average among running backs in franchise history behind only Clinton Portis (5.52 in 2002, 5.49 in 2003).
- Played in 20 games with 14 starts for the Miami Dolphins from 2014-16, including a 2015 campaign that saw him start 12 games
- Was selected by the Dolphins in the third round (No. 67 overall) of the 2014 NFL Draft, the highest-drafted offensive lineman out of North Dakota State

2020 SEASON: Has started all 10 games he has appeared in, opening six at RT, three at LT and one at RG...Dressed but did not play in one game and was inactive for another...Part of a line not play in one game and was inactive for another...Part of a line that has allowed one sack or zero sacks in a league-best 10 games...Has helped the Packers rank No. 1 in scoring (31.6 ppg) and time of possession (32:49), No. 2 in total offense (396.6 ypg), sacks allowed (14) and yards per play (6.28), No. 5 in passing offense (272.4 ypg), No. 3 in giveaways (nine), No. 4 in third-down percentage (47.9), tied for No. 8 in rushing offense (124.2 ypg) and No. 10 in rushing average (4.53)...At Minnesota (Sept. 13): Inactive (knee), snapping a streak of 32 consecutive games played...Vs. Detroit (Sept. 20): Was active, but did not see any action (knee)...At New Orleans (Sept. 27): Made his season debut, opening at RT and playing all 62 snaps. Was part of a line that allowed just one sack on the evening as the Packers became the first team in NFL history to score 35-plus points with no turnovers in each of the first three games of the season. Protected QB Aaron Rodgers as he connected on 21 of 32 passes for 283 yards and three TDs for a 124.9 rating... Vs. Atlanta (Oct. 5): Started at RT and played all 63 snaps, helping protect Rodgers

as he was sacked just once on the evening and completed 27 of 33 passes for 327 yards and four TDs with no INTs for a 147.5 rating... At Tampa Bay (Oct. 18): Started at RT and played all 63 snaps... At Houston (Oct. 25): Started at LT in place of an injured David Bakhtiari (chest), just his second career start in the NFL at David Bakmiari (cirest), just in second career star in the MTL at T (Oct. 9, 2016). Was part of a line that did not allow a sack as Rodgers connected on 23 of 34 passes for 283 yards and four TDs with no INTs (132.4 rating)...Vs. Minnesota (Nov. 1): Started at LT in place of an injured Bakhtiari for the second straight week, appearing on all 75 snaps. Part of a line that allowed just one sack as Rodgers completed 27 of 41 passes for 291 yards and three TDs with no INTs (110.9 rating)...At San Francisco (Nov. 5): Started at LT for the third straight game in place of Bakhtiari, playing the entire first half there before shifting to RT in place of an injured Rick Wagner (knee). Worked at RT for the second half until coming out of the game for the final four snaps with the Packers holding a big lead. Helped to protect Rodgers as he was sacked just once on the evening and as he connected on 25 of 31 passes for 305 yards and four TDs with no INTs for a 147.2 rating... Vs. Jacksonville (Nov. 15): Started at INTs for a 147.2 rating...Vs. Jacksonville (Nov. 15): Started at RT with Bakhtiari returning to action, appearing on all 65 snaps. Was part of a line that allowed only one sack on the day as Rodgers threw for 325 yards and two TDs with one INT on 24-634 passing (108.1 rating)...Al Indianapolis (Nov. 22): Started at RT and played all 60 snaps, helping to protect Rodgers as he was sacked just once and connected on 27 of 38 passes for 311 yards and three TDs with one INT (110.7 rating)...Vs. Chicago (Nov. 29): Started and played all 71 snaps, the first 58 at RT and then the final 13 at RG for Lucas Patrick (toe) after he left amd the to injury and Wagner came in at RT. Was matched up with perennial Pro Bowl LB Khalil Mack for much of the evening and was part of a line that did not allow a sack as Rodgers posted and was part of a line that did not allow a sack as Rodgers posted and was part of a line that did not allow a sack as Rodgers posted a 132.3 passer rating (21 of 29 for 211 yards and four TDs with no INTs) and the offense racked up 182 rushing yards and a TD on 39 carries (4.7 avg.)...**vs. Philadelphia (Dec. 6)**: Started at RG with the line reshuffling due to Corey Linsley's knee injury. Played all 61 snaps and protected Rodgers as he threw for 295 yards and three TDs on 25-of-34 passing. Also blocked for Jones, who cacked up 130 yards on just 15 earlies (8.7 avg.). highlighted who racked up 130 yards on just 15 carries (8.7 avg.), highlighted by a career-long 77-yard TD run in the fourth quarter as Jones became the first player in team history to have two TD runs of 75plus yards in a season.

BILL	Y TURNE	R'S NFL I	REGU
DATE	TEAM	GP	GS
2014	Dolphins	2	0
2015	Dolphins	13	12
2016	Dolphins	5	2
2016	Broncos	3	0
2016	TOTAL	8	2
2017	Broncos	1	0
2018	Broncos	16	11
2019	Packers	16	16
2020	Packers	10	10
NFL T	OTALS	66	51

BILL	Y TURNE	ER'S NFL F	POST	SEASON STATISTICS
DATE	TEAM	GP	GS	
2019	Packers	2	2	
NFL TO	OTALS	2	2	

Ht: 6-4 | Wt: 206 | Born: October 10, 1994 | NFL Games Played/Started: 44/30 | Acquired: D5c-18

AT A GLANCE ...

- » First name is pronounced mar-KWEZ.
- » Has averaged 17.4 yards per catch since entering the league in 2018, No. 4 in the NFL over that span among players with 75-plus receptions.
- » Has 14 receptions of 40-plus yards since 2018, which ranks No. 3 in the NFL over that span, and six receiving TDs of 40-plus yards over that span, tied for No. 3 in the NFL.
- » His 14 receptions of 40-plus yards are the second most by a Packer in his first three seasons among players whose careers began in the last 40 years, trailing only WR Greg Jennings (17)
- » Is one of only four players in franchise history (WRs Billy Howton, Boyd Dowler and James Lofton) to register 25-plus receptions and an average of 15-plus yards per catch in both of his first two NFL
- Second 26 passes for 452 yards and two TDs last season, an average of 17.4 yards per catch that ranked No. 8 in the NFL (min. 25 reg.)
- » Posted 38 catches for 581 yards and two TDs in 2018, an average of 15.3 yards per catch that was the top mark posted by a Green Pay rockin (min. 25 roc.) since Letten (17.9 in 1079).
- Bay rookie (min. 25 rec.) since Lofton (17.8 in 1978).

 Registered two 100-yard receiving games in 2018, tied for No. 2 in franchise history among rookies behind only Howton (six in 1952).
- » Posted an average of 17.3 yards per catch on his 75 career receptions at South Florida, the top mark in school history (min. 70 receptions).

2020 SEASON: Has played in all 12 games with 10 starts and ranks No. 2 on the team with 518 receiving yards and a career-high four TDs on 25 catches (20.7 avg.)...Among players with 25-plus receptions, ranks No. 1 in the NFL in yards per catch...Has five receptions of 40-plus yards, tied with Seahawks WR DK Metcalf for the league lead, and is tied for No. 2 in the league with three TD catches of 40-plus yards...Has 206 yards receiving and a TD on nine catches (22.9 avg.) on third down...At Minnesota (Sept. 13): Played 42 snaps and hauled in four passes for 96 yards (24.0 avg.) and a TD, his fourth career game with 95-plus yards receiving on four or fewer catches, the most in the NFL since 2018. Scored on a 45-yard TD catch with 14 seconds remaining in the first half, beating CB Cameron Dantzler down the right sideline before hauling in the pass inside the 5 and taking it for the score. On a third-and-5 late in the third quarter, got behind CB Mike Hughes to make a 39-yard grab to the Minnesota ...Vs. Detroit (Sept. 20): Appeared on 46 plays and caught

three passes for 64 yards (21.3 avg.), highlighted by a 41-yard grab down the right sideline early in the fourth quarter with CB Jeff Okudah in coverage...At New Orleans (Sept. 27): Started and played 57 snaps, posting a 5-yard reception...Vs. Atlanta (Oct. 5): Started and played 61 of 63 snaps, hauling in four passes for 45 yards (11.3 avg.) with all four of the receptions picking up first downs...At Tampa Bay (Oct. 18): Started and played 53 of 63 snaps, posting three catches for 32 yards (10.7 avg.)...At Houston (Oct. 25): Started and played 51 of 62 snaps, but did not have any receptions...Vs. Minnesota (Nov. 1): Started and played 62 of 75 snaps, posting a 19-yard reception in the third quarter...At San Francisco (Nov. 5): Started and played 59 of 66 snaps. recording two catches for 53 yards (26.5 avg.) and a career-high two TD catches. With just under two minutes remaining in the first half, beat CB Emmanuel Moseley down the middle of the field for a 52-yard TD. Midway through the third quarter, freed himself from CB Jason Verrett on a third-and-goal to make a 1-yard TD grab in the back corner of the end zone...Vs. Jacksonville (Nov. 5): Started and played 60 of 65 snaps, leading the team with a career-high 149 yards and a TD on four receptions (37.3 avg.), the most receiving yards by a Packer in a game on four or fewer receptions since Carroll Dale (four for 186) vs. Atlanta on Sept. 27, 1970. Caught a career-long 7-yard TD pass from Rodgers on the first play of the second quarter, the longest catch by a Packer since WR Jordy Nelson posted an 80-yard TD grab vs. the NY. Jets on Sept. 14, 2014. Became just the fourth Packer since the 1970 merger to register a TD catch of 50-plus yards in back-to-back games, joining James Lofton (1983 and 1984), Greg Jennings (2007) and Jordy Nelson (2011). On the 78-yard TD grab beat CB Sidney Jones IV down the right sideline, making the grab near the Jacksonville 35 before cutting it across the field to outrun Jones and S Jarrod Wilson. Added a 1-yard grab late in the th

REGULAR SEASON COMPARISON: RECEIVING - DETROIT LIONS

DATE OPP	W/L	GP/GS	REC	YDS.	AVG.	TD	LG	TGTS	YAC
10/7/18 GB @ DET	L	S	7	68	9.7	1	14	11	20
12/30/18 GB vs. DET	L	S	3	43	14.3	0	19	8	7
10/14/19 GB vs. DET	W	S	2	48	24.0	0	46	2	10
12/29/19 GB @ DET	W	S	2	19	9.5	0	11	7	11
9/20/20 GB vs. DET	W	Р	3	64	21.3	0	41	7	21
TOTALS	3/2	5/4	17	242	14.2	1	46	35	69

MARQUEZ VALDES-SCANTLING'S NFL REGULAR SEASON RUSHING/RECEIVING STATISTICS

					REC	EIVING				RUS	SHING		
DATE	TEAM	GP	GS	NO.	YDS.	AVG.	LG	TD	NO.	YDS.	AVG.	LG	TD
2018	Packers	16	10	38	581	15.3	60	2	2	29	14.5	21	0
2019	Packers	16	10	26	452	17.4	74t	2	2	9	4.5	9	0
2020	Packers	12	10	25	518	20.7	78t	4	3	9	3.0	9	0
NFL TO	OTALS	44	30	89	1,551	17.4	78t	8	7	47	6.7	21	0

MARQUEZ VALDES-SCANTLING'S NFL POSTSEASON RUSHING/RECEIVING STATISTICS

					REC	EIVING				RUS	SHING		
DATE	TEAM	GP	GS	NO.	YDS.	AVG.	LG	TD	NO.	YDS.	AVG.	LG	TD
2019	Packers	2	0	1	8	8.0	8	0	0	0	0.0	0	0
NFL T	OTALS	2	0	0 1 8 8.0 8 0						0	0.0	0	0

SINGLE-GAME HIGHS: RUSHING/RECEIVING

2 vs. Arizona Cardinals, Dec 02, 2018 Ruch Attemnts 1 vs. Philadelphia Eagles, Dec 06, 2020

..4 more at 1. 29 vs. Arizona Cardinals. Dec 02, 2018 Rushing Yards

9 at Houston Texans, Oct 25, 2020 ...1 more at 9.

Longest Runs 21 vs. Arizona Cardinals, Dec 02, 2018 9 at Houston Texans, Oct 25, 2020

..1 more at 9.

7 at Detroit Lions, Oct 07, 2018 6 vs. Denver Broncos, Sep 22, 2019 Receptions

1 more at 6

149 vs. Jacksonville Jaguars, Nov 15, 2020 133 vs. Oakland Raiders, Oct 20, 2019 Receiving Yards Longest Receptions 78t vs. Jacksonville Jaguars, Nov 15, 2020 74t vs. Oakland Raiders, Oct 20, 2019 Receiving TDs 2 at San Francisco 49ers, Nov 05, 2020

1 vs. Jacksonville Jaguars, Nov 15, 2020 ...5 more at 1.

All-purpose yards

Kickoff Returns Kickoff Return Yards Longest Kickoff Return Special Teams Tackles Miscellaneous Tackles

Most TDs

149 vs. Jacksonville Jaguars, Nov 15, 2020 133 vs. Oakland Raiders, Oct 20, 2019 1 vs. Chicago Bears, Sep 09, 2018 21 vs. Chicago Bears, Sep 09, 2018 21 vs. Chicago Bears, Sep 09, 2018 2 at Washington, Sep 23, 2018 1 at Indianapolis Colts, Nov 22, 2020 1 vs. Jacksonville Jaguars, Nov 15, 2020

..1 more at 1. 2 at San Francisco 49ers, Nov 05, 2020 1 vs. Jacksonville Jaguars, Nov 15, 2020

...5 more at 1.

100-YARD RECEIVING GAMES (4): REGULAR SEASON

		` '				
DATE	TEAM	NO.	YDS.	AVG.	LG	TD
10/15/18	49ERS	3	103	34.3	60	0
11/04/18	at Patriots	3	101	33.7	51	0
10/20/19	RAIDERS	2	133	66.5	74t	1
11/15/20	JAGUARS	4	149	37.3	78t	1

2020 GAME-BY-GAME REGULAR SEASON STATISTICS (PACKERS)

				REC	EIVING		Ì		RUS	HING				
DATE	OPPONENT	P/S	NO.	YDS.	AVG.	LG	TD	NO.	YDS.	AVG.	LG	TD	W/L	SCORE
09/13	at Vikings	Р	4	96	24.0	45t	1	0	0	0.0	0	0	W	43-34
09/20	Lions	Р	3	64	21.3	41	0	0	0	0.0	0	0	W	42-21
09/27	at Saints	S	1	5	5.0	5	0	0	0	0.0	0	0	W	37-30
10/05	Falcons	S	4	45	11.3	17	0	0	0	0.0	0	0	W	30-16
10/18	at Buccaneers	S	3	32	10.7	15	0	0	0	0.0	0	0	L	10-38
10/25	at Texans	S	0	0	0.0	0	0	1	9	9.0	9	0	W	35-20
11/01	Vikings	S	1	19	19.0	19	0	1	4	4.0	4	0	L	22-28
11/05	at 49ers	S	2	53	26.5	52t	2	0	0	0.0	0	0	W	34-17
11/15	Jaguars	S	4	149	37.3	78t	1	0	0	0.0	0	0	W	24-20
11/22	at Colts	S	3	55	18.3	47	0	0	0	0.0	0	0	L	31-34+
11/29	Bears	S	0	0	0.0	0	0	0	0	0.0	0	0	W	41-25
12/06	Eagles	S	0	0	0.0	0	0	1	-4	-4.0	-4	0	W	30-16
2020 T	OTALS	12-10	25	518	20.7	78t	4	3	9	3.0	9	0	9-3	

+ - Overtime

2020 GAME-BY-GAME REGULAR SEASON STATISTICS (PACKERS)

				KICKOFF RETURNS					P	UNT RET	URNS				
DATE	OPPONENT	P/S	RET	YDS	AVG	LG	TD	NO	FC	YDS	AVG	LG	TD	W/L	SCORE
09/13	at Vikings	Р	0	0	0.0	0	0	0	0	0	0.0	0	0	W	43-34
09/20	Lions	Р	0	0	0.0	0	0	0	0	0	0.0	0	0	W	42-21
09/27	at Saints	S	0	0	0.0	0	0	0	0	0	0.0	0	0	W	37-30
10/05	Falcons	S	0	0	0.0	0	0	0	0	0	0.0	0	0	W	30-16
10/18	at Buccaneers	S	0	0	0.0	0	0	0	0	0	0.0	0	0	L	10-38
10/25	at Texans	S	0	0	0.0	0	0	0	0	0	0.0	0	0	W	35-20
11/01	Vikings	S	0	0	0.0	0	0	0	0	0	0.0	0	0	L	22-28
11/05	at 49ers	S	0	0	0.0	0	0	0	0	0	0.0	0	0	W	34-17
11/15	Jaguars	S	0	0	0.0	0	0	0	0	0	0.0	0	0	W	24-20
11/22	at Colts	S	0	0	0.0	0	0	0	0	0	0.0	0	0	L	31-34+
11/29	Bears	S	0	0	0.0	0	0	0	0	0	0.0	0	0	W	41-25
12/06	Eagles	S	0	0	0.0	0	0	0	0	0	0.0	0	0	W	30-16
2020 T	OTALS	12-10	0	0	0.0	0	0	0	0	0	0.0	0	0	9-3	

+ - Overtime

Ht; 6-6 | Wt; 315 | Born; October 21, 1989 | NFL Games Played/Started; 114/92 | Acquired; FA-20

AT A GLANCE ...

- » Was signed by the Green Bay Packers as a free agent on March 17,
- Appeared in 102 games with 87 starts during his first seven years in the NFL, playing for the Baltimore Ravens for four seasons (2013-16) and the Detroit Lions for three seasons (2017-19).
- Started all 40 games he appeared in at right tackle for the Lions over the last three seasons
- During his three seasons (2014-16) as a starter with the Ravens. helped Baltimore rank No. 3 in the league over that span in sacks allowed (76)
- Entered the league as a fifth-round pick (No. 168 overall) with the Ravens in 2013
- A native of West Allis, Wis., he appeared in 51 games with 37 starts at the University of Wisconsin, where he earned first-team All-Big Ten recognition and second-team All-America honors as a senior in 2012
- In his three seasons as a starter for the Badgers (2010-12), was a part of offenses that ranked in the top 15 in the nation in rushing all three years and in the top 10 in scoring in two of three seasons (2010-11).

2020 SEASON: Has appeared in all 12 games with five starts at 2020 SEASON: Has appeared in all 12 games with five starts at RT... Part of a line that has allowed one sack or zero sacks in a league-best 10 games... Has helped the Packers rank No. 1 in scoring (31.6 ppg) and time of possession (32:49), No. 2 in total offense (396.6 ypg), sacks allowed (14) and yards per play (6.28), No. 5 in passing offense (272.4 ypg), No. 3 in giveaways (nine), No. 4 in third-down percentage (47.9), tied for No. 8 in rushing offense (124.2 ypg) and No. 10 in rushing average (4.53)... At Minnesota (Sept. 13): Played the final 46 snaps of the game at RT taking over for Flotton lenkins in the second quarter game at RT, taking over for Elgton Jenkins in the second quarter after Jenkins moved back to LG in place of an injured Lucas Patrick (shoulder). Helped the Packers register their first zero-sack game against the Vikings since Oct. 24, 2010, and their first game in franchise history with 40-plus points, 500-plus yards, 30-plus first downs and no turnovers. Blocked for QB Aaron Rodgers as he connected on 32 of 44 passes for 364 yards and

RICK WAGNER'S NFL REGULAR SEASON STATISTICS

12

92

12 12 5

114

four TDs with no INTs for a 127.5 rating... Vs. Detroit (Sept. 20): Made his first start in a Green Bay uniform, opening at RT and appearing on all 73 snaps. Helped clear holes for RB Aaron Jones appearing on all 73 snaps. Helped clear notes for HS Aaron Jones career-high 168 rushing yards and two TDs on 18 carries (9.3 avg.) as Jones finished with a career-best 236 yards from scrimmage, the third most in a game in franchise history. Part of an offense that racked up 259 yards rushing on 35 attempts (7.4 avg.), the top yardage total by Green Bay since Dec. 28, 2003, vs. Denver (262 yards on 34 carries). Also was part of a line that allowed just one sack of Rodgers on the afternoon...At New Orleans (Sept. 27): Appeared on seven plays on special cares. teams...**Vs. Atlanta (Oct. 5)**: Played seven snaps on offense as an extra lineman and appeared on five plays on special teams...At Tampa Bay (Oct. 18): Took over at LT for David Bakhtiari (chest) on the second offensive play from scrimmage in the second half and played the final 23 snaps of the game...**At Houston (Oct. 25)**: Started at RT with Billy Turner moving to LT in place of an injured Bakhtiari (chest). Was part of a line that did not allow a sack as Rodgers connected on 23 of 34 passes for 283 yards and four TDs with no INTs (132.4 rating)...Vs. Minnesota (Nov. 1): Started at RT for the second straight game and appeared on all 75 snaps. Part of a line that allowed just one sack as Rodgers completed 27 of 41 passes for 291 yards and three TDs with no INTs (110.9 rating)...At San Francisco (Nov. 5): Started at RT and played 35 snaps, but did not play in the second half due to a and played 35 snaps, but did not play in the section and rule to a knee injury. Helped the offense rack up 209 total yards in the first half as Rodgers completed 13 of 18 passes for 149 yards and three TDs...Vs. Jacksonville (Nov. 15): Appeared on four plays on special teams... At Indianapolis (Nov. 22): Played on five snaps on special teams...Vs. Chicago (Nov. 29): Came in at RT for the final 13 snaps of the game with Turner moving to RG in place of an injured Lucas Patrick (toe)... Vs. Philadelphia (Dec. 6): Started at RT with the line reshuffling due to Corey Linsley's knee injury. Played all 61 snaps and protected Rodgers as he threw for 295 yards and three TDs on 25-of-34 passing. Also blocked for Jones, who racked up 130 yards on just 15 carries (8.7 avg.), highlighted by a career-long 77-yard TD run in the fourth quarter as Jones became the first player in team history to have two TD runs of 75-plus yards in a season.

DATE	TEAM	GP	GS
0040	_	4.0	
2013	Ravens	16	2
2014	Ravens	15	15
2015	Ravens	16	16
2016	Ravens	15	14
2010	navelis	10	14
2017	Lions	13	13
2018	Lions	15	15

2019

Lions

Packers NFL TOTALS

Ht: 6-0 | Wt: 213 | Born: April 3, 1995 | NFL Games Played/Started: 57/20 | Acquired: D4b-17

AT A GLANCE ...

- » Is the only player in team history to register 400-plus rushing yards and 200-plus receiving yards in each of his first four seasons in the NFL (2017-20)
- » Was tied for No. 2 in the NFL among running backs with five receiving TDs last season, tied for the second most in team history in a season among RBs behind only Johnny (Blood) McNally (10 in
- » Posted a TD reception in four consecutive games in 2019 (Weeks 6-9), tying Ahman Green for the longest single-season streak by a Green Bay RB in team history.
- Rushed for a team-high 556 yards in 2017, the fourth most by a Green Bay rookie in team history, and four TDs on 153 carries (3.6 avg.)
- » After moving into the starting lineup in Week 11 as a rookie, posted 672 yards from scrimmage over that span (No. 11 in the NFL) and 455 rushing yards (No. 10). Registered 100-plus yards from scrimmage in four of the final six games.
- » Finished his career at Brigham Young as the school's all-time leader in rushing yards (3,901), rushing attempts (726) and 100yard rushing games (16).

2020 SEASON: Has played in 11 games with three starts and has rushed for 435 yards and two TDs on 103 carries (4.2 avg.) with 29 receptions for 222 yards (7.7 avg.) and a TD...Has posted two tackles on special teams...Was placed on reserve/COVID-19 on Nov. 3 and then was activated on Nov. 9...At Minnesota (Sept. NOV. 3 and then was activated on NOV. 3...At minnesura (Sept. 13): Rushed for 21 yards on seven carries (3.0 ay.), and added four receptions for 21 yards (5.3 ayg.). Caught a swing pass from 0B Aaron Rodgers early in the first quarter, making LB Eric Wilson miss in the flat before taking it for a 15-yard gain...Vs. Detroit (Sept. 20): Posted 63 rushing yards on just eight carries (7.9 avg.), the most rushing yards by a Green Bay RB on eight or fewer carries since DeShawn Wynn (7-106, vs. Detroit in 2008). Had a season-long 18-yard run early in the third quarter... At New

Orleans (Sept. 27): Rushed for 14 yards on six carries (2.3 avg.) and had a 3-yard reception...Vs. Atlanta (Oct. 5): Started as the Packers opened up with two RBs and led the team with a careerhigh eight receptions for a career-best 95 yards (11.9 avg.). high eight receptions for a career-best 95 yards (11.9 avg.). Registered 77 receiving yards in the first half alone, the most in a half by a Green Bay RB since Eddie Lacy posted 85 yards at New Orleans on Oct. 26, 2014. Became the first Packers RB to post eight-plus catches and 95-plus receiving yards in a game since Dorsey Levens (10-99) vs. Detroit on Nov. 21, 1999. Had a season-long 29-yard grab down the right sideline midway through the first quarter...At Tampa Bay (Oct. 18): Led the team with 34 rushing yards on four carries (8.5 avg.), including a season-long 25-yard run in the first quarter...At Houston (Oct. 25): Started in place of an injured Aaron Jones (calf) and paced the team with 77 rushing yards and a TD on 19 carries (41 avg.) 20). Stated in piace of an injuried Aaron Jones (cain) and paced the team with 77 rushing yards and a TD on 19 carries (4.1 avg.). Added four receptions for 37 yards (9.3 avg.) for a season-high 114 yards from scrimmage. Scored his first TD of the season on a 1-yard run up the middle with 3:40 remaining to extend Green Bay's lead to 35-13...Vs. Minnesota (Nov. 1): Started for the Bay's lead to 35-13...**vs. Minnesota (Nov. 1):** Started for the second straight week with Jones sidelined, leading the team with 75 yards rushing on 16 attempts (4.7 avg.) as he posted 75-plus rushing yards in back-to-back games for the first time in his career. Added six receptions for 27 yards (4.5 avg.) as he topped 100 yards from scrimmage in his second straight game and for the third time in the last four contests...**vs. Jacksonville (Nov. 15):** Rushed for 30 yards on eight carries (3.8 avg.) and added three receptions for 25 yards (8.3 avg.)...**at Indianapolis (Nov. 22):** Had 12 yards rushing on five carries (2.4 avg.) and caught his first TD cases of the searon haviling in a case from 0.8 Agrin his first TD pass of the season, hauling in a pass from QB Aaron Rodgers in the flat with 16 seconds remaining in the first half and hadden that the third same on the season with 70-plus rushing yards, registering 73 yards and a TD on 17 carries (4.3 avg.). Broke several tackles on his 13-yard TD run late in the third quarter... Vs. Philadelphia (Dec. 6): Rushed for 26 yards on five carries (5.2 avg.), including an 18-yarder in the third quarter, and added two receptions for 10 yards (5.0 avg.).

PEGIL AP SEASON COMPARISON: PECEIVING - DETPOIT LIONS

						-			
DATE OPP	W/L G	P/GS	REC	YDS.	AVG.	TD	LG	TGTS	YAC
11/6/17 GB vs. DET	L	Р	2	31	15.5	0	18	2	34
12/31/17 GB @ DET	L	S	3	31	10.3	0	27	5	34
10/7/18 GB @ DET	L	S	2	19	9.5	0	12	4	22
12/30/18 GB vs. DET	L	S	3	16	5.3	0	9	3	12
10/14/19 GB vs. DET	W	Р	4	32	8.0	1	16	5	33
ZIATOT	1/4	5/3	1/1	120	0.2	- 1	27	10	135

JAMAAL WILLIAMS' NFL REGULAR SEASON RUSHING/RECEIVING STATISTICS

					RUS	HING				REC	EIVING		
DATE	TEAM	GP	GS	NO.	YDS.	AVG.	LG	TD	NO.	YDS.	AVG.	LG	TD
2017	Packers	16	7	153	556	3.6	25	4	25	262	10.5	54t	2
2018	Packers	16	8	121	464	3.8	20	3	27	210	7.8	26	0
2019	Packers	14	2	107	460	4.3	45	1	39	253	6.5	17	5
2020	Packers	11	3	103	435	4.2	25	2	29	222	7.7	29	1
NFL TO	OTALS	57	20	484	1,915	4.0	45	10	120	947	7.9	54t	8

JAMAAL WILLIAMS' NFL POSTSEASON RUSHING/RECEIVING STATISTICS

					RU	SHING				REC	EIVING		
DATE	TEAM	GP	GS	NO.	YDS.	AVG.	LG	TD	NO. YDS. AVG.				TD
2019	Packers	2	0	4	9	2.3	4	0	3	10	3.3	9	0
NFL T	OTALS	2	2 0 4 9 2.3 4							10	3.3	9	0

SINGLE-GAME HIGHS: RUSHING/RECEIVING

22 at Detroit Lions Dec 31 2017 **Rush Attempts**

21 vs. Tampa Bay Buccaneers, Dec 03, 2017 ..1 more at 21.

Rushing Yards 113 vs. Tampa Bay Buccaneers, Dec 03, 2017

104 vs. Detroit Lions. Oct 14, 2019 Longest Runs 45 vs. Detroit Lions, Oct 14, 2019

25 at Tampa Bay Buccaneers, Oct 18, 2020 ...1 more at 25. Rushing TDs 1 vs. Chicago Bears, Nov 29, 2020

1 at Houston Texans, Oct 25, 2020 ...8 more at 1.

Receptions 8 vs. Atlanta Falcons, Oct 05, 2020 7 at San Francisco 49ers, Nov 24, 2019

..1 more at 7. Receiving Yards 95 vs. Atlanta Falcons, Oct 05, 2020 69 at Cleveland Browns, Dec 10, 2017

...1 more at 69. Longest Receptions 54t at Pittsburgh Steelers, Nov 26, 2017

30t at Cleveland Browns, Dec 10, 2017 1 at Indianapolis Colts, Nov 22, 2020 Receiving TDs 1 at Los Angeles Chargers, Nov 03, 2019

...6 more at 1.

All-purpose yards

145 vs. Detroit Lions, Oct 14, 2019 3 vs. Arizona Cardinals, Dec 02, 2018 Kickoff Returns 1 vs. Detroit Lions, Oct 14, 2019

...1 more at 1.

Kickoff Return Yards 72 vs. Arizona Cardinals, Dec 02, 2018 23 at Minnesota Vikings, Nov 25, 2018 Longest Kickoff Return

30 vs. Arizona Cardinals, Dec 02, 2018 23 at Minnesota Vikings, Nov 25, 2018 Special Teams Tackles 2 at Tampa Bay Buccaneers, Oct 18, 2020 1 vs. Chicago Bears, Dec 15, 2019

156 at New York Jets, Dec 23, 2018

6 more at 1

1 at Carolina Panthers, Dec 17, 2017 Miscellaneous Tackles 2 at Kansas City Chiefs, Oct 27, 2019 2 at Cleveland Browns, Dec 10, 2017 Most TDs

...1 more at 2.

100-YARD RUSHING GAMES (2): REGULAR SEASON

DATE	TEAM	ATT.	YDS.	AVG.	LG	TD
12/03/17	BUCCANEERS	21	113	5.4	25	1
10/14/19	LIONS	14	104	7.4	45	0

2020 GAME-BY-GAME REGULAR SEASON STATISTICS (PACKERS)

PROGRAM DE PROGRAM DE PROGRAMA														
				RUS	SHING				REC	EIVING				
DATE	OPPONENT	P/S	NO.	YDS.	AVG.	LG	TD	NO.	YDS.	AVG.	LG	TD	W/L	SCORE
09/13	at Vikings	Р	7	21	3.0	5	0	4	21	5.3	15	0	W	43-34
09/20	Lions	Р	8	63	7.9	18	0	0	0	0.0	0	0	W	42-21
09/27	at Saints	Р	6	14	2.3	6	0	1	3	3.0	3	0	W	37-30
10/05	Falcons	S	8	10	1.3	5	0	8	95	11.9	29	0	W	30-16
10/18	at Buccaneers	Р	4	34	8.5	25	0	0	0	0.0	0	0	L	10-38
10/25	at Texans	S	19	77	4.1	13	1	4	37	9.3	17	0	W	35-20
11/01	Vikings	S	16	75	4.7	10	0	6	27	4.5	7	0	L	22-28
11/05	at 49ers					RES	ERVE/C	OVID-19					W	34-17
11/15	Jaguars	Р	8	30	3.8	7	0	3	25	8.3	12	0	W	24-20
11/22	at Colts	Р	5	12	2.4	4	0	1	4	4.0	4t	1	L	31-34+
11/29	Bears	Р	17	73	4.3	17	1	0	0	0.0	0	0	W	41-25
12/06	Eagles	Р	5	26	5.2	18	0	2	10	5.0	5	0	W	30-16
2020 T	OTALS	11-3	103	435	4.2	25	2	29	222	7.7	29	1	9-3	

^{+ -} Overtime

			l			P									
DATE	OPPONENT	P/S	RET	YDS	AVG	LG	TD	NO	FC	YDS	AVG	LG	TD	W/L	SCORE
09/13	at Vikings	Р	0	0	0.0	0	0	0	0	0	0.0	0	0	W	43-34
09/20	Lions	Р	0	0	0.0	0	0	0	0	0	0.0	0	0	W	42-21
09/27	at Saints	Р	0	0	0.0	0	0	0	0	0	0.0	0	0	W	37-30
10/05	Falcons	S	0	0	0.0	0	0	0	0	0	0.0	0	0	W	30-16
10/18	at Buccaneers	Р	0	0	0.0	0	0	0	0	0	0.0	0	0	L	10-38
10/25	at Texans	S	0	0	0.0	0	0	0	0	0	0.0	0	0	W	35-20
11/01	Vikings	S	0	0	0.0	0	0	0	0	0	0.0	0	0	L	22-28
11/05	at 49ers					R	ESERV	E/COVID)-19		W	34-17			
11/15	Jaguars	Р	0	0	0.0	0	0	0	0	0	0.0	0	0	W	24-20
11/22	at Colts	Р	0	0	0.0	0	0	0	0	0	0.0	0	0	L	31-34+
11/29	Bears	Р	0	0	0.0	0	0	0	0	0	0.0	0	0	W	41-25
12/06	Eagles	Р	0	0	0.0	0	0	0	0	0	0.0	0	0	W	30-16
2020 TOTALS		11-3	0	0	0.0	0	0	0	0	0	0.0	0	0	9-3	

^{+ -} Overtime

Ht: 6-4 | Wt: 305 | Born: April 15, 1989 | NFL Games Played/Started: 74/23 | Acquired: FA-20

AT A GLANCE ...

- » Prior to joining the Packers, played in 68 regular-season games (23 starts) with the Denver Broncos (2016), Indianapolis Colts (2015) and Cleveland Browns (2012-14), recording 111 tackles (68 solo), three sacks, two interceptions, five passes defensed, two forced fumbles and five fumble recoveries.
- » Did not see regular-season game action during the 2017-19 seasons after suffering a knee injury in Denver's 2017 preseason opener and a biceps injury prior to the 2019 season.
- » Appeared in all 16 games (two starts) for Denver in 2016, finishing with 19 tackles (eight solo) and one fumble recovery.
- » Played in 12 games (three starts) for Indianapolis in 2015, registering 14 tackles (six solo) and two fumble recoveries before being placed on injured reserve.
- » Spent the first three seasons of his career and the 2015 preseason with Cleveland before being traded to Indianapolis on Sept. 11, 2015. Originally selected by the Browns in the sixth round (No. 205 overall) of the 2012 NFL Draft.
- Appeared in 53 career games (41 starts) in four seasons (2008-11) at Boise State, totaling 131 tackles, 15 1/2 sacks, four fumble recoveries and one forced fumble.

2020 SEASON: Has played in six games, recording six tackles (two solo) and two passes defensed...Was elevated from the practice squad the day before the Week 3-4 contests and then was signed to the 53-man roster on Oct. 24...Inactive in Weeks 8-10 (healthy scratch)...At New Orleans (Sept. 27): Saw his first regular-season action since Jan. 1, 2017, appearing on six defensive snaps and recording one pass defensed when he tipped a pass from QB Drew Brees late in the second quarter...Vs. Atlanta (Oct. 5): Played 11 snaps on defense and one snap on special teams, making one assisted tackle on defense...At Houston (Oct. 25): Made two tackles (one solo) while appearing on six defensive plays. Also appeared on eight plays on special teams...Ws. Minnesota (Nov. 1): Inactive (healthy scratch)...At Indianapolis (Nov. 22): Got in on seven plays on defense and recorded a pass defensed. Also played 15 snaps on special teams. Midway through the second quarter, got a hand up to tip a pass from QB Phillip Rivers, leading to an interception by LB Christian Kirksey...Vs. Chicago (Nov. 29): Notched a season-high three tackles (one solo) while playing eight snaps on defense. Also got in on nine plays on special teams...Vs. Philadelphia (Oec. 6) rappeared on three defensive snaps and four snaps on special teams before exiting with a triceps injury.

BILL	BILLY WINN'S NFL REGULAR SEASON DEFENSIVE STATISTICS																									
				TACKLES								INTERCEPTIONS						. FU				MIS	SC			
DATE	TEAM	GP	GS 1	Κ	S	Α	TFL	YDS	SK	YDS	QBH	NO	YDS	LG	TD	PD	FF	FR	YDS	TK	S	Α	FF	FR	S	Α
2012	Browns	16	10 2	26	19	7	5	0	1.0	6.0	5	1	0	0	0	3	0	2	35	0	0	0	0	0	0	0
2013	Browns	11	3 2	1	18	3	6	21	2.0	13.0	4	0	0	0	0	0	1	0	0	0	0	0	0	0	0	0
2014	Browns	13	5 3	11	17	14	4	12	0.0	0.0	2	1	0	0	0	2	1	0	0	0	0	0	0	0	0	0
2015	Colts	12	3	4	6	8	1	1	0.0	0.0	1	0	0	0	0	0	0	2	2	0	0	0	0	0	0	0
2016	Broncos	16	2	9	8	11	1	4	0.0	0.0	0	0	0	0	0	0	0	1	4	0	0	0	0	0	0	0
2020	Packers	6	0	6	2	4	0	0	0.0	0.0	0	0	0	0	0	2	0	0	0	0	0	0	0	0	ol	0

SINGLE-GAME HIGHS: DEFENSIVE

NFL TOTALS

Total Tackles 5 vs. New Orleans Saints, Oct 25, 2015

5 at Buffalo Bills, Nov 30, 2014

74

...2 more at 5

Sacks 1.0 at Pittsburgh Steelers, Dec 29, 2013 1.0 at Minnesota Vikings, Sep 22, 2013

...1 more at 1.0.

Passes Defensed 2 vs. Buffalo Bills, Sep 23, 2012 1 at Indianapolis Colts, Nov 22, 2020

.4 more at 1.

Forced Fumbles 1 vs. Cincinnati Bengals, Dec 14, 2014

1 vs. Chicago Bears, Dec 15, 2013

Fumble Recoveries 1 at Tampa Bay Buccaneers, Oct 02, 2016

1 at Pittsburgh Steelers, Dec 06, 2015

...3 more at 1.

Tackles For Loss 2 at Baltimore Ravens, Dec 28, 2014 2 at Baltimore Ravens, Sep 27, 2012

Interceptions 1 at Carolina Panthers, Dec 21, 2014

1 at Carolina Panthers, Dec 21, 2014 1 vs. Pittsburgh Steelers, Nov 25, 2012

23 117 70 47 17 38 3.0 19.0 12 2 0 0 0 7 2 5 41 0 0 0 0 0 0 0

			TACKLES				INTERCEPTIONS				O. FUMB			ST			MIS	C				
DATE	OPPONENT	P/S	TK S	A SK	YDS T	FL YE	IS QBH	NO	YDS	LG	TD I	PD	FF I	FR YD	S	TK S A	FF I	FR	S	Α	W/L	SCORE
09/13	at Vikings							NC	OT ON	R0	STE	R									W	43-34
09/20	Lions			PRACTICE SQUAD													W	42-21				
09/27	at Saints	Р	0 0	0.0	0.0	0	0 0	0	0	0	0	1	0	0	0	0 0 0	0	0	0	0	W	37-30
10/05	Falcons	Р	1 0	1 0.0	0.0	0	0 0	0	0	0	0	0	0	0	0	0 0 0	0	0	0	0	W	30-16
10/18	at Buccaneers			PRACTICE SQUAD											L	10-38						
10/25	at Texans	Р	2 1	1 0.0	0.0	0	0 0	0	0	0	0	0	0	0	0	0 0 0	0	0	0	0	W	35-20
11/01	Vikings								INA	CTI	/E										L	22-28
11/05	at 49ers								INA	CTI	/E										W	34-17
11/15	Jaguars							ON	INAC	TIV	E LI	ST									W	24-20
11/22	at Colts	Р	0 0	0.0	0.0	0	0 0	0	0	0	0	1	0	0	0	0 0 0	0	0	0	0	L	31-34+
11/29	Bears	Р	3 1	2 0.0	0.0	0	0 0	0	0	0	0	0	0	0	0	0 0 0	0	0	0	0	W	41-25
12/06	Eagles	Р	0 0	0.0	0.0	0	0 0	0	0	0	0	0	0	0	0	0 0 0	0	0	0	0	W	30-16
2020 TOTALS 6-		6-0	6 2	4 0.0	0.0	0	0 0	0	0	0	0	2	0	0	0	000	0	0	0	0	9-3	

^{+ -} Overtime