

WEEKLY MEDIA INFORMATION PACKET

GREEN BAY PACKERS VS. LOS ANGELES RAMS

NFC DIVISIONAL PLAYOFF

3:35 PM CT | SATURDAY, JANUARY 16, 2021 | LAMBEAU FIELD



Packers Communications • Lambeau Field Atrium • 1265 Lombardi Avenue • Green Bay, WI 54304 920/569-7500 • 920/569-7201 fax

Jason Wahlers, Sarah Quick, Tom Fanning, Nathan LoCascio

VOL. XXII; NO. 20



GREEN BAY PACKERS (13-3)

LOS ANGELES RAMS (11-6) Saturday, Jan. 16, 3:35 p.m. CST Lambeau Field



ing postseason).

WITH THE CALL The game will be televised to a national audience on FOX with **Kevin Burkhardt** (play-by-play)

Green Bay is the only team in the NFL to win 13-plus regular-season games in both 2019 and 2020.

The Packers have won 19 of their last 22 games (includ-

NFC DIVISIONAL PLAYOFF



Time (CT) TV/Att.

W, 40-14

W. 35-16

0

0

and Daryl Johnston (analyst) calling the action and Pam Oliver reporting from the sidelines.

- ► Milwaukee's WTMJ (620 AM), airing Green Bay games since November 1929, heads up the Packers Radio Network that is made up of 50 stations in four states. Wayne Larrivee (play-by-play), two-time Packers Pro Bowler Larry McCarren (analyst) and three-time Packers Pro Bowler and two-time All-Pro John Kuhn (sideline) will call the action. McCarren first joined the team's broadcasts in 1995 and enters his 25th season calling Packers games. After originally being paired together in 1999, McCarren and Larrivee enter their 22nd season of broadcasts together. They surpassed Jim Irwin and Max McGee for the most regular-season and postseason games broadcast for the Packers with 313 at the 2018 season opener against Chicago.
- ► The broadcast is also available on Sirius Satellite Radio (WTMJ feed), WTMJ.com via desktop computer and on numerous devices through NFL Game Pass.
- Westwood One Sports will air the game on radio across the country. Kevin Kugler (play-by-play) and James Lofton (analyst) will call the action with Scott **Graham** hosting the pregame and halftime shows.

REGULAR SEASON

Opponent

PACKERS HOST RAMS IN DIVISIONAL PLAYOFF

The Packers and Rams will face off this Saturday at Lambeau Field to decide who moves on to the NFC Championship.

► This will be the third postseason meeting between the two franchises, with the Rams winning 45-17, in St. Louis in the 2001 NFC Divisional Playoff and Green Bay winning, 28-7, in Milwaukee in the 1967 Western Conference Championship.

▶ While the Rams won the last matchup between the two teams back in 2018, Green Bay has won five of the last

six contests dating back to 2007. The Packers are 9-3 all-time in playoff games played on a Saturday, including a 6-1 mark at home.

GREEN BAY IN THE DIVISIONAL ROUND

- ▶ The Packers earned a bye week to the divisional round of the playoffs for the seventh time since 1978 and in back-to-back years for only the second time (2019, 2014, 2011, 2007, 1997, 1996). Green Bay is 5-1 in the previous six divisional games after a bye, including a 28-23 win over the Seattle Seahawks last season.
- Overall, the Packers are 10-10 in the divisional round of the playoffs with victories in three of the last four.
- Green Bay is 7-1 at home in the divisional round of the playoffs.
- The Packers' eight appearances in the divisional round of the playoffs since 2010 are the most in the NFC and the second most in the NFL (New England, nine).
- ► QB Aaron Rodgers has started seven divisional playoff games, throwing for 2,062 yards (294.6 per game), 16 touchdowns, four interceptions and a passer rating of 101.5. Dating back to 2008, Rodgers is No. 2 in the NFL in passer rating in divisional playoff games (min. 100 att.), and No. 2 in passing touchdowns, trailing QB Tom Brady (22 TDs in nine games) in both categories. Rodgers has a completion percentage of 64.8 in divisional games that ranks No. 3 in the NFL since 2008 (min. 100 pass att.)
- ► Rodgers has two divisional playoff games with a passer rating of 125-plus. Dating back to 1950, that is tied for the second most in the NFL (min. 15 att.) behind Brett Favre's three (stathead.com).

STACKING WINS

With a win over Philadelphia in Week 13, Green Bay (804) became the first team in NFL history to reach 800 wins (including playoffs)

The past two seasons (2019-20) marked only the second time in team history (1996-97) that the Packers have ended the season on a winning streak of five-plus games in back-to-back years.

▶ With matching 13-3 records in 2019-20, it is just the second time in team history that the Packers have won 13-plus games in back-to-back seasons (13-3 in 1996 and 1997).

at Minnesota Vikings Sun., Sept. 13 W, 43-34 Sun., Sept. 20 DETROIT LIONS W. 42-21 0 Sun., Sept. 27 at New Orleans Saints W. 37-30 748 Mon., Oct. 5 ATLANTA FALCONS W, 30-16 Sun., Oct. 11 RYF Sun., Oct. 18 15.540 at Tampa Bay Buccaneers L, 10-38 Sun., Oct. 25 W. 35-20 12.618 at Houston Texans Sun., Nov. 1 MINNESOTA VIKINGS L, 22-28 n Thu., Nov. 5 at San Francisco 49ers W. 34-17 0 JACKSONVILLE JAGUARS W, 24-20 Sun., Nov. 15 0 Sun., Nov. 22 at Indianapolis Colts L. 31-34 (OT) 12,495 Sun., Nov. 29 W, 41-25 CHICAGO BEARS 0 Sun., Dec. 6 PHILADELPHIA EAGLES W, 30-16 0 Sun., Dec. 13 W. 31-24 at Detroit Lions n Sat., Dec. 19 CAROLINA PANTHERS W, 24-16 0

NFL POSTSEASON DATES

Jan. 16-17 AFC and NFC Divisional Playoffs Jan. 24 AFC and NFC Championship Games Feb. 7 Super Bowl LV, Raymond James Stadium, Tampa Bay

at Chicago Bears

TENNESSEE TITANS



Date

Sun., Dec. 27

Sun., Jan. 3

THE DOPE SHEET

HEAD COACH MATT LAFLEUR

LAFLEUR LEADS THE PACK

Head Coach **Matt LaFleur** (la-flew-er) has led the Packers to back-to-back NFC North titles.

- ► LaFleur is just the **second NFL head coach** since the league went to a divisional format in 1967 to win 13-plus games and a division title in both of his first two seasons, joining George Seifert (1989-90).
- ▶ LaFleur (26-6) has the most regular-season wins by a Packer head coach in his first two seasons (Mike Sherman and Mike McCarthy, 21 each).
- ► LaFleur (26) posted the second-most wins in NFL history by a coach in his first two seasons behind only Seifert (28 in 1989-90).
- ▶ LaFleur has guided the Packers to 26 wins in 2019-20 after the Packers won 13 games in 2017-18. That is the biggest two-season win improvement by a head coach in franchise history from the two seasons prior to him taking over, eclipsing the previous mark held by Vince Lombardi (15 victories in 1959-60 after the Packers won four games in 1957-58).
- ► LaFleur led the biggest one-year win improvement in franchise history last season:

<u>Seasons</u>	Win Improvement
1. 2018 (6) to 2019 (13) +7
2t. 1928 (6) to 1929 (12)	+6
2t. 1958 (1) to 1959 (7)	+6
2t. 1971 (4) to 1972 (10)	+6
2t. 1988 (4) to 1989 (10)	+6

- ► LaFleur is 11-1 in the NFC North, a .917 winning percentage that ties for the best two-season winning percentage in divisional games for the Packers dating back to 1967 (2011-12, 11-1, .917).
- ▶ LaFleur's winning percentage of .917 (11-1) against division opponents is tied for the second best by a coach in his first two seasons as head coach, dating back to 1970 (Mike Tomlin, 11-1, 917 in 2007-08 / Steve Mariucci, 15-1, .938 in 1997-98).
- ▶ LaFleur has not lost back-to-back games as a head coach.
- ▶ Dating back to 2019 (including playoffs), LaFleur has led the Packers to a 14-3 record in games decided by single digits, an .824 winning percentage that ranks No. 1 in the NFL over that span (Sportradar).
- Dating back to 2019, the Packers are tied for the best regular-season record in the NFL:

	Regular-Season
<u>Team</u>	Record (Since 2019)
1t. Green Bay	26-6 (.813)
1t. Kansas City	26-6 (.813)
3t. Baltimore	25-7 (.781)
3t. New Orleans	25-7 (.781)
5t. Buffalo/Seattle	23-9 (.719)

- Dating back to 2019, Green Bay ranks in the top 10 in the NFL in point differential per game (plus-6.3, No. 4), points per game (27.7, No. 6) and points allowed per game (21.3, No. 9), according to Sportradar.
- Under LaFleur, the Packers have had six players register 30-plus receptions each season, marking the first time in franchise history that Green Bay has had six players with 30-plus catches in back-to-back seasons.

► LaFleur is just the sixth head coach in NFL history to win 24 of his first 30 games (Elias Sports Bureau):

	Wins in First 30
Head Coach	Regular-Season Games
 George Seifert 	27
2. Guy Chamberlin	26
3. Paul Brown	25
4t. Matt LaFleur	24
4t. George Halas	24
4t. Steve Mariucci	24

- ▶ LaFleur led Green Bay to a 20-5 record in his first 25 regular-season games, which tied for No. 4 in NFL history for the most wins by a head coach in his first 25 regular-season games (Flias Sports Bureau).
- ▶ LaFleur led Green Bay to seven home wins in 2019, the most by a Packers head coach in his first season. He followed it up with another 7-1 home record in 2020, giving LaFleur the best home winning percentage by a Packers head coach in his first two seasons since 1921:

Head Coach	Home Record
1. Matt LaFleur, 2019-20	14-2 (.875)
2. Mike Sherman, 2000-01	13-3 (.813)
3. Mike Holmgren, 1992-93	12-4 (.750)

- ▶ It was the first time Green Bay won seven-plus games in back-to-back seasons at Lambeau Field since doing it in three straight seasons from 2010-12.
- ► LaFleur (13-3) finished with the most NFL wins by a Packer head coach in their first season:

Head Coach, 1st Season 1. Matt LaFleur, 2019 2t. Mike Holmgren, 1992 2t. Mike Sherman, 2000 4t. Forrest Gregg, 1984	Regular-Season <u>Record</u> 13-3 9-7 9-7 8-8
4t. Forrest Gregg, 1984 4t. Mike McCarthy, 2006 4t. Ray Rhodes, 1999	8-8 8-8 8-8
7. Vince Lombardi, 1959	7-5

- ► LaFleur joined Jim Caldwell and Mariucci as the only head coaches with 13-plus wins to go undefeated in their division in their first season.
- ► LaFleur **tied for the third-most wins** by an NFL head coach in their first season:

Re	qular-Season
Head Coach, First Season	Record
1t. Jim Caldwell, IND, 2009	14-2
1t. George Seifert, SF, 1989	14-2
3t. Matt LaFleur, GB, 2019	13-3
3t. Jim Harbaugh, SF, 2011	13-3
3t. Steve Mariucci, SF, 1997	13-3

- ► LaFleur became the first Packer head coach to start both of his first two seasons 3-0.
- ► LaFleur joined Phil Bengston (1968-69) as the only head coaches in franchise history to win the season opener in their first two seasons.
- LaFleur became the first coach in franchise history to lead his team to a division title in his first season.



Two years after he co-founded the Packers with Curly Lambeau, George Calhoun began writing a piece called The Dope Sheet, which served as the official press release from 1921-24.

DIVISION DOMINANCE

- ► Green Bay started off the 2020 season with continued success in the NFC North, winning three of its first four games against division foes, including the franchise's 100th all-time win against the Bears (including playoffs) in Week 12, and finished with a 5-1 record and second consecutive NFC North title.
- ► The Packers were one of four teams to win five-plus division games this season (Buffalo and New Orleans, 6-0 / Tennessee, 5-1).
- Green Bay is one of three teams (Kansas City, New Orleans) to go 6-0 in road division games over the last two seasons (2019-20).
- ► The Packers scored 43 points at Minnesota in Week 1 and 42 points versus Detroit in Week 2 this season. It was only the third time Green Bay has scored 40-plus points in back-to-back divisional games (1984, 2014).
- ► Green Bay posted 40-plus points three times this season against an NFC North foe (41 vs. Chicago in Week 12). It was the first time in team history that the Packers have posted three 40-point games in a season against divisional opponents since the league went to a divisional format in 1967.
- ► Green Bay led the NFL during the 2020 regular season in points per game (35.7) in division games, scoring 30-plus points in five of six contests.
- ▶ In 2020, Green Bay scored the sixth-most (43 at Minnesota), tied for the seventh-most (42 vs. Detroit) and the ninth-most points (41 vs. Chicago) in a division game dating back to 2002
- ▶ Head Coach Matt LaFleur has led the Packers to divison titles in both of his first two seasons and is one of four NFL head coaches to debut in the Super Bowl era to win his first eight divisional games with a team. All coaches listed below were in their first career headcoaching positions (via the Elias Sports Bureau):

Divisional Wins In a Row To Start **Head Coach Head-Coaching Career** 1. Steve Mariucci, SF, 1997-98 12 2. Chan Gailey, DAL, 1998-99 10 3. Raymond Berry, NE, 1984-85 4. Matt LaFleur, GB, 2019-20 8 5t. Jim Haslett, NO, 2000 5t. Barry Switzer, DAL, 1994

► Green Bay's eight-game divisional winning streak ended in Week 8 this year, but it tied the second longest for the franchise since the league went to a divisional format in 1967:

	Divisional
<u>Seasons</u>	Winning Streak
1. 2010-12	12
2t. 2019-20	8
2t. 1996-97	8
2t. 2001-02	8
5. 1997-98	7

▶ Dating back to 1995, the Packers have the secondmost division titles in the NFL:

<u>Team</u>	Division Titles (Since 1995)
1. New England	19
2. Green Bay	14*
3. Pittsburgh	13*
4t. Indianapolis	10
4t. Seattle	10*
5t. Kansas City	9*
5t. Philadelphia	9
*2020 Division Cha	mpion

Green Bay has won seven division titles with Aaron

Rodgers as the starting quarterback. Rodgers led the league in both passing TDs and passer rating (min. 50 pass att.) in division games this season (Sportradar):

	Passing	TDs Against	
<u>Player</u>	Divisio	n Opp. (2020)	
1. Aaron Rodger	s, GB	20	
2. Deshaun Watson	, HOU	14	
3t. Three players		13	

Passer Rating Against Player Division Opp. (2020) 128.5 1. Aaron Rodgers, GB Drew Brees. NO 1191

► Rodgers' 20 TD passes were the most against his own division in a season without throwing an interception in NFL history, besting the 18/0 ratio Rodgers threw for against the NFC North in 2014.
Dating back to 2002, Rodgers 20 TD passes were the

second most against division opponents in the NFL (Tom Brady, 21 in 2007).

Rodgers owns three of the top-five marks for single-

season passer rating against divisional opponents (min. 100 pass att.) in NFL history:

Passer Rating Against Player, Team, Season Division Opp. 1. Aaron Rodgers, GB, 2014 137.5 Aaron Rodgers, GB, 2011 134.7 3. Tom Brady, NE, 2007 132.1 130.7 4. Matt Ryan, ATL, 2016 Aaron Rodgers, GB, 2020 128.5

- Rodgers threw four-plus TD passes for the fifth time against the Bears in Week 12 and the sixth time in Week 17, the most in NFL history (Fran Tarkenton, four).
- Rodgers posted his seventh career game with a 130-plus rating against Chicago in Week 17, four more than any other NFL quarterback (John Brodie, three). WR **Davante Adams** led the NFL this season in receiv-
- ing TDs against division opponents:

ving TDs Against
sion Opp. (2020)
3 8
6
6

- Dating back to 1967, Adams **tied the franchise record** for TD receptions (eight) against the division in one season (Sterling Sharpe in 1993 and 1994 and Report Breaks in 1995). Robert Brooks in 1995).
 Dating back to 2002, Adams eight TD receptions tied
- for the third most in the NFL against division opponents (Terrell Owens, nine in 2007 / Randy Moss, 11 in 2007). RB **Aaron Jones** registered five rushing TDs against division opponents last year, the most by a Packer since Ahman Green in 2003 (six) and tied for No. 4 in the NEL in 2010, leave anoted four rushing TDs in the NFL in 2019. Jones posted four rushing TDs in five NFC North games this season (tied for No. 9 in the NFL), and his nine since the start of last season rank No. 4 in the NFL:

	ushing TDs Against rision Opp. (2019-20)
1. Derrick Henry, TEN	17
2. Dalvin Cook, MIN	13
3. Josh Jacobs, LV	12
4. Aaron Jones, GE	3 9

- LB Za'Darius Smith is tied for No. 7 in the NFL
- in sacks against division opponents since 2019 (8.5). Dating back to 2019, the Packers have 33.0 sacks against NFC North teams, the most among teams in the NFC North division over that time span (Minnesota, 24.0 / Chicago, 24.0 / Detroit, 17.0).

BACK IN THE POSTSEASON

- Green Bay won the NFC North for the second consecutive season, the 25th division title in team history.
- ► The Packers have won 11 NFC North titles (Chicago and Minnesota have each won four).
- ▶ Dating back to realignment (2002), Green Bay leads the NFL in division titles (11) and is tied for the league lead with 14 playoff appearances (Indianapolis and Seattle).
- ► This is the 34th playoff appearance for the Packers, the most in NFL history:

Team	Postseason Appearances
1. Green Bay	34
2. Dallas	33
3t. N.Y. Giants	32
3t. Pittsburgh	32

- ▶ It is the franchise's 21st playoff appearance in the last 27 seasons (1993-2020).
- ► Green Bay (35) is tied with Dallas for the third-most postseason wins in league history behind New England (37) and Pittsburgh (36).
- ► The Packers have a 35-23 all-time record in the postseason, a .603 winning percentage that ranks No. 4 in the NFL:

<u>Team</u>	Postseason Winning Pct.
1. New England	.638 (37-21)
2. Baltimore	.615 (16-10)
3. San Francisco	.604 (32-21)
4. Green Bay	.603 (35-23)
Pittsburgh	.581 (36-26)
6. Oakland	.568 (25-19)
7. Dallas	.556 (35-28)
8. Denver	.548 (23-19)
9. Washington	.535 (23-20)
10. Carolina	.529 (9-8)

- ► Out of the 14 teams that made the playoffs this season, Green Bay's .603 all-time postseason winning percentage entering the playoffs ranked No. 1.
- ► Green Bay has played the **third-most** postseason games in league history:

<u>Team</u>	Postseason Games
1. Dallas	63
2. Pittsburgh	62
3. Green Bay	58
4. New England	56
5. San Francisco	54

Prior to missing the playoffs in 2017-18, Green Bay made the postseason a franchise-record eight consecutive seasons:

	Consecutive
<u>Seasons</u>	Playoff Berths
1. 2009-16	8
2. 1993-98	6
3. 2001-04	4

QB Aaron Rodgers has thrown multiple TD passes in seven consecutive playoff games (2015-19), the longest active streak and tied for the second-longest streak in NFL history (Joe Flacco, eight, 2011-14)

HOW THEY HAVE FARED

Since the NFL went to a 12-team playoff format in 1990, the Packers have made postseason appearances as all six

- ▶ With a win over Chicago in Week 17, Green Bay clinched the No. 1 seed in the NFC and a first-round bye. It is the third time since 1990 that the Packers have earned the No. 1 seed (2011, 1996).
- ► In 2019, the Packers were the No. 2 seed in the NFC for the fourth time and for the first time since 2014.
- ➤ A breakdown of the Packers' playoff seeds, and their postseason record as that seed, from 1990-2019:

PLAY	OFF SEED 2 times (3-1) 4 times (5-4)		
No. 1	2 times (3-1)	No. 4	5 times (5-4)
No. 2	4 times (5-4)	No. 5	3 times (1-3)
No. 3	4 times (3-4)	No. 6	2 times (5-1)

BIG-TIME PLAYOFF PERFORMANCES IN 2019

WR Davante Adams and RB Aaron Jones had outstanding performances during the 2019 postseason.

- ► Adams recorded 17 receptions for 298 receiving yards (17.5 avg.) and two touchdowns in the 2019 playoffs.
- ▲ Adams joined Arizona Cardinals WR Larry Fitzgerald (2008) as the only two players in NFL history to have back-to-back games with eight-plus receptions and 130-plus receiving yards in a single postseason.
- Adams' two 130-yard receiving games in the 2019 postseason tied for the most in a single postseason in league history with 10 other players.
- ▶ In his first playoff action, Jones registered four total touchdowns, two in each game to join WR Antonio Freeman (1997-98 postseasons) as the only players in team history to have back-to-back two-TD games in the playoffs.

LATE-SEASON DEFENSE

Over the closing stretch of each of the last two regular seasons (Weeks 13-17 in 2019-20), the Packers' defense has been a key component to making Green Bay the **only NFL team** to finish both of the last two regular seasons 5-0.

- ▶ Dating back to last season, the Packers have allowed 24 or fewer points in 10 straight games to finish off the regular season, No. 1 in the NFL (Baltimore and Buffalo, nine games).
- ► The Packers rank near the top of the league in the following categories in Weeks 13-17 in 2019-20:
 - Points allowed per game: 15.7 No. 1
 - Opp. passer rating: 67.5 No. 1
 - Interceptions: 12 No. 4
 - Total yards allowed per game: 300.7 No. 4
 - Def. Sack Percentage: 7.9 pct. No. 5
 - Sacks: 30.0 No. 6
- ► S Darnell Savage is tied for No. 6 in the NFL with three interceptions in Weeks 13-17 in 2019-20.
- ► LB Za'Darius Smith leads the Packers in sacks (seven) in the final five weeks of the past two regular seasons (2019-20) and is tied for No. 8 in the NFL.
- ► In the past two Decembers, the Packers have held opponents to 24 points or less in nine straight games, the longest stretch by Green Bay since a 20-game December streak from 1994-99.

THE DOPE SHEET (Y)

THE BALL

▶ After finishing No. 2 in the NFL in 2019 in giveaways with a franchise-record-tying 13, Green Bay set the franchise record and led the league in giveaways during the 2020 regular season:

<u>Team</u>	<u>Giveaways</u>
1. Green Bay	11
2. Tennessee	12
3. Indianapolis	15
4t. Cleveland	16
4t. Kansas City	16
4t. L.A. Chargers	16

- ► The Packers finished with four giveaways at home this season, the fewest in a season in team history (five in 2014).
- Green Bay finished last season tied for No. 3 in the NFL in turnover differential (+12) and tied for No. 7 in the league this season (+7). The Packers +19 turnover differential in 2019-20 is No. 3 in the NFL over that span.
- ➤ The Packers won the TO margin in 10 games this season, all victories. Green Bay finished ranked No. 1 in the NFL in most games winning the turnover margin this season (stathead.com).

Team (W-L)	Games Winning The Turnover Margin	
1. Green Bay (9-0)	10	
2t. Five teams	9	

- Dating back to 1940, the 2020 season marked just the sixth time Green Bay won the turnover margin in 10-plus games in a single regular season (12 in 2009 and 2011 / 10 in 1962, 1965, 2015 and 2020).
- ➤ The Packers were No. 1 in the NFL with 10 zerogiveaway games in 2020. Dating back to 2019, Green Bay is No. 1 in the NFL in zero-giveaway games with 19 (Tennessee is No. 2 with 13).
- ► Green Bay set a franchise record for the most zerogiveaway games in a season (10), passing the mark the Packers set last year (according to the Elias Sports Bureau):

	Games with
<u>Season</u>	Zero Giveaways
1. 2020	10
2. 2019	9
3t. 2016, 2015, 2009	8

- ► The Packers are the only team in NFL history to have nine-plus zero-takeaway games in back-to-back seasons.
- The Packers' interception rate was the lowest in the NFL this season:

Team	Interception Rate 0.95%
1. Green Bay 2. Kansas City	1.11%
3. Houston	1.28%
4. Tennessee	1.44%
5. New Orleans	1.53%

- In 2019, QB Aaron Rodgers did not throw an interception in eight straight games (Games 7-14) and 277 attempts, the second-longest streak of his career (402 in 2018).
- Rodgers' eight-game streak without an INT was the second-longest streak in team history behind his nine-game streak in 2018 and was the longest streak in the NFL last season (min. 15 pass att.); pro-football-reference com
- pro-football-reference.com.

 ► Since 1932, Rodgers ranks No. 2 in the NFL in touch-down/interception ratio, according to Sportradar (min. 1,500 att.):

Quarterback TD/INT Ratio (Since 1932)

- 1. Patrick Mahomes, KC 4.75 (114/24)
- 2. Aaron Rodgers, GB 4.63 (412/89)
- 3. Russell Wilson, SEA 3.30 (267/81)

ALL-PRO

Green Bay Packers WR Davante Adams, T David Bakhtiari, C Corey Linsley and OB Aaron Rodgers were named first-team All-Pro by The Associated Press while CB Jaire Alexander and LB Za'Darius Smith were named second-team All-Pro by AP.

- ➤ The Packers' four first-team selections were the most since 1967 (six), which was also the last time Green Bay got two offensive linemen on the first team (Jerry Kramer and Forrest Gregg).
- ► Adams was the first Packers WR to earn first-team All-Pro honoers since Antonio Freeman in 1998.
- All-Pro noncers since Antonio Freeman in 1998.
 ▶ Alexander is the first Green Bay CB to earn All-Pro honors since Charles Woodson in 2011.
- ▶ Bakhtiari was named All-Pro for the fifth year in a row (first team in 2018 and 2020 / second team in 2016-17, 2019).
- ► Linsley became the first Green Bay center to earn firstteam All-Pro honors since Jim Ringo in 1963.
- Rodgers earns All-Pro honors for the fourth season (first team in 2011 and 2014, second team in 2012).
- Smith earned his first All-Pro honor and is the first Packers LB to be named All-Pro since Clay Matthews in 2012.

PRO BOWL

Adams, Alexander, Bakhtiari, G Elgton Jenkins, RB Aaron Jones, Rodgers and Smith were named to the Pro Bowl roster.

- ► The Packers' seven selections tied for the most in the NFL this year (Baltimore, Kansas City and Seattle). It is the most original selections for Green Bay since seven players were selected in 2011.
- Six of the players were named starters (all but Jones), giving Green Bay the most starter selections since it had eight in 1967.
- ▶ Dating back to 1938, it is the 11th time that the Packers have had multiple offensive lineman selected to the Pro Bowl (three in 1963, 1962 and two in 2016, 2012, 2003, 1967, 1966, 1961, 1960, 1959).
- ► This marks Adams' fourth straight selection (2017-20), making him only the second Packers WR to make four-plus consecutive Pro Bowls (James Lofton, six in a row from 1980-85). Adams' four career selections are tied for the third most by a WR in franchise history, trailing Sterling Sharpe (five) and Lofton (seven).
- ► Alexander earns his first Pro Bowl honor in his third NFL season, becoming the first Packers cornerback selected since Sam Shields in 2014. He is one of three cornerbacks in franchise history to make the Pro Bowl in his first three seasons, joining Herb Adderley (1963, third season) and Willie Buchanon (1973, second season).
- Bakhtiari earns his third trip to the Pro Bowl and his second straight as an original selection.
- Jenkins earned his first selection and is just the third Packers offensive lineman (Deral Teteak as a rookie in 1952 and Charley Brock in his second year in 1940) to make the Pro Bowl in their first two seasons.
- ▶ Jones earns his first Pro Bowl selection in his fourth season. Dating back to 2000, he is just the third Packer running back to be selected to the Pro Bowl (Ahman Green. 2001-04 and Eddie Lacv. 2013).
- For Rodgers, it marks the ninth Pro Bowl selection of his career (2009, 2011-12, 2014-16, 2018-20), tying QB Brett Favre and T Forrest Gregg for the most Pro Bowl selections by a Packer.
- Smith is making his second career Pro Bowl and first as an original selection after being an injury replacement last season. He is the first Packer defender to earn a selection in consecutive years since LB Clay Matthews in 2014-15.

SOME TEAM HISTORY IN 2020

The Packers set some all-time marks with their performance during the 2020 regular season.

- ► Green Bay's 509 points this season were the **second** most in team history (560 in 2011).
- ▶ Per the Elias Sports Bureau, the Packer's had 11 different players catch a TD pass during the 2020 regular season, the most in a season in team history.
- ► The Packers scored 66 TDs on the season, the second most in a season in franchise annals (70 in 2011).
- ► For the first time in franchise history, the Packers had two different players score 17-plus TDs in backto-back years (Aaron Jones, 19 in 2019; Davante Adams, 18 in 2020).
- ► For the second consecutive year and just the **third time** in **team history**, Green Bay had a pair of 100-point scorers in the same season. The Packers were the only team in the NFL to have a pair of 100-point scorers in both 2019 and 2020 (2020: Adams/K **Mason Crosby**; 2019: Jones/Crosby; 2003: RB Ahman Green/K Ryan Longwell).
- ► For the first time in franchise history, the Packers had a running back (Jones), a wide receiver (Adams) and a tight end (Robert Tonyan) all score 10-plus TDs in the same season.
- Adams and Tonyan were just the third duo in team history with 10-plus receiving TDs in the same season (2014: Nelson and Cobb / 2016: Nelson and Adams).
- ▶ For the first time in franchise history, Green Bay had three different players (Jones in Week 2, Adams in Week 8, Tonyan in Week 4) register three TDs in a game in the same season.
- With Krys Barnes (10 starts) and Kamal Martin (six starts), the 2020 season marked the first time the Packers had a pair of rookie LBs start six-plus games on the season since 2009 (Clay Matthews, 13; Brad Jones, seven).
- ▶ In Week 17 at Chicago, Green Bay ran 44 offensive plays and scored 35 points. It marked just the **second time since 1970 that the Packers** scored 35-plus points on 44 or fewer offensive plays (38 points on 44 plays at Indianapolis, Nov. 16, 1997) and just the **eighth time in happened in the NFL** since 1970.
- ▶ Week 16 was the first time the Packers did not have any penalties and did not punt in the same game since Elias began tracking penalties in 1941.
- ▶ Green Bay scored 30-plus points in four straight games (Weeks 11-14), which tied for the second-longest streak in team history, trailing only a seven-game streak in 1963. The Packers also had a streak of four straight games with 30-plus to start the season (Weeks 1-4). It is the first time in franchise history that the Packers have had two separate streaks of four straight games with 30-plus points in a season.
- The Packers scored 20-plus points in the first half in eight games this season, the most by Green Bay since 2011 (eight).
- ► Green Bay scored 219 points in the second quarter this season, the **most in NFL history** (New England, 199 in 2007), per the Elias Sports Bureau.
- The Packers scored on their opening drive 12 times during the regular season, just the third NFL team to do so since 2000 (New England, 13 in 2007; L.A. Rams, 12 in 2017).
- Green Bay joined the 2007 Patriots as the only NFL teams since 1980 to score on their opening drive in each of the first eight games of the season (Elias).

- ▶ Dating back to 2000, the 73 points that Green Bay scored on opening drives during the 2020 season, ranks No. 1 in the NFL. Also since 2000, Green Bay tied for the most opening drive scores (13) and most opening drive TDs (nine) in a single season (Sportradar).
- ➤ The Packers had 12 games with 30-plus points, the most by Green Bay in a season (2011). Green Bay had nine games with 30-plus points/zero giveaways, tied for the most in NFL history (2010 Patriots).
- Green Bay had four games this season with 40-plus points, tied for No. 2 in team history (six in 2011).
- ► The Packers posted 13 games this season with one sack/ zero sacks allowed, tied for No. 1 in team history (13 in 2004).
- QB Aaron Rodgers was sacked 20 times during the 2020 regular season, the fewest in his career as a starter. Rodgers' previous low for 16 starts in a season was 28 in 2014. The 20 sacks of Rodgers were the fourth fewest among Green Bay QBs who started all 16 games.
- ► It was just the **second time since 1940** that Green Bay had two 230-plus-yard rushing games on fewer than 40 carries in a season (three games in 2003).
- ▶ Green Bay scored TDs on its first three series in Weeks 15-16, the first time in the last 40 seasons that the Packers had scored TDs on each of their opening three drives in back-to-back games.
- ► The Packers scored four first-half touchdowns in Weeks 12-13, just the third time Green Bay has scored four first-half TDs in back-to-back weeks in franchise history (Nov. 12-Nov. 19, 1961; Nov. 9-Nov. 16, 2014).
- Green Bay posted three-plus TD drives in the first half in eight games this season, the most in the NFL (Buffalo had six, Tampa Bay and Tennessee had five). Since 2000 (Sportradar), the eight games are the most by the Packers in a season.
- ▶ Green Bay had three-plus TD drives in the first half in five of its last seven games (Weeks 11-17) and in each of its last three. Since 2000, the only other times the Packers had three-plus TD drives in the first half of three straight games were 2012 (Sept. 30-Oct. 14) and 2003 (Sept. 29-Oct. 12).
- ► The Packers posted a red-zone TD percentage of 75-plus in 12 of 16 games this season, the most by Green Bay in a season since 2000 (Sportradar).
- ▶ Green Bay finished the 2020 regular season with a 75-plus percentage in the red zone in each of the final seven games, the longest single-season streak by the Packers since 2000.
- ► The Packers ranked No. 8 this season in red-zone defense (57.7 percent) after finishing tied for No. 6 in red-zone D in 2019 (50.0 percent). Since Sportradar began tracking in 2000, this is the first time Green Bay has ranked in the top 10 in the NFL in the category in back-to-back seasons. Over the last two seasons, the Packers have limited opponents to a red-zone TD percentage of 50 percent or less in 23 of 32 games.
- Green Bay allowed 39 completions of 20-plus yards (No. 4 in NFL in 2020), fewest in a season by GB since 2005 (36). It was the first time the Packers ranked in the top three in the NFL in the category since 1998 (tied for No. 3 with 43).
- ▶ Dating back to 2000, the 39 completions of 20-plus yards allowed by Green Bay in 2020 were the third fewest in a single season (36 in 2005 and 37 in 2002).

HE DOPE SHE

HISTORY FOR RODGERS IN 2020

▶ QB Aaron Rodgers led the NFL with a 121.5 passer rating, the second-highest single-season mark by a quarterback in NFL history, trailing only his 122.5 rating in 2011

▶ Rodgers became the first QB in league history to throw 40-plus TD passes in three different seasons (45)

in 2011. 40 in 2016 and 48 in 2020).

Rodgers became the first QB in franchise history to post three consecutive 4,000-yard passing seasons. It is the ninth 4,000-yard season of his career.

 Rodgers' 48 TD passes were most in team history, passing his own mark of 45 from 2011. Rodgers tied Dan Marino for the fifth-most TD passes in a single season in NFL history.

▶ Rodgers joined Peyton Manning (2004, 2013) as the only QBs in NFL history to have two seasons with

45-plus passing TDs.

- ▶ Rodgers has posted 40-plus passing TDs and threeplus rushing TDs three times in his career (2011, 2016, 2020). Colts QB Andrew Luck (2014) is the only other NFL guarterback to hit those marks in a single season.
- ▶ Rodgers threw 35 TD passes in the red zone during the 2020 season with no INTs, the most without an interception since Manning (37/0) in 2013.
- ▶ Rodgers set NFL single-season marks for the most games with a 120-plus passer rating (10) and games with a 120-plus rating/four-plus passing TDs (seven).
- ▶ Rodgers became the first QB in NFL history to throw multiple TD passes and post a completion percentage of 70-plus in six straight games (Weeks 9-14).
- Rodgers threw three TD passes in the first half six times this season, passing Manning's mark (five in 2004) for the most games in a season (Elias Sports Bureau).
- ► Rodgers has 17 games with two-plus passing TDs and a rushing TD, tying Steve Young for the second most in NFL history behind Cam Newton (21).
- Rodgers became the first QB in NFL history to have five seasons with 35-plus TD passes (2011-12, 2014, 2016, 2020).
- Rodgers now has seven seasons with 30-plus TD passes, tied for the fourth most in NFL history
- Rodgers (31) passed Tobin Rote (29) for the franchise mark for rushing TDs among quarterbacks.
- With four TD passes in Week 16, Rodgers (218) passed Brett Favre (214) for the most TD passes at Lambeau
- Rodgers threw 25 TD passes in the second quarter in 2020, the most in a season in any quarter in NFL history, surpassing Marino's total of 21 in the second quarter in 1986 (Elias Sports Bureau).
- ▶ Rodgers and WR Davante Adams (497) moved past Favre and Donald Driver (486) as the most prolific duo in team history in terms of receptions.

400

- Rodgers became the seventh quarterback in NFL history to throw 400 TD passes, the fastest to reach that mark in league history by doing so on his 6,462nd attempt (Manning, 7,226).
- ▶ Rodgers also became the fastest to reach 400 TDs in terms of games, doing so in his 193rd career game Brees, 205)
- ▶ Rodgers also set the mark for the fewest INTs at the time of his 400th career TD pass at 88, besting the previous mark held by Brady (143).

▶ Rodgers is the first QB in NFL history with 50,000plus passing yards, 400-plus passing TDs and 3,000-

plus rushing yards.

► Rodgers became the 11th player in NFL history to hit the 50,000-yard passing mark, doing so on his 6,436th career attempt (39-yard TD to Robert Tonyan). the second fastest to 50,000 passing yards in

- NFL history behind only Ben Roethlisberger (6,361
- Rodgers joined John Elway as the only QBs in NFL history with 50,000-plus passing yards and 3,000-plus rushing yards.

HISTORY FOR ADAMS IN 2020

- WR Davante Adams set the franchise record for receptions in a season with 115 and tied Sterling Sharpe (1994) for the most receiving TDs in a season with 18 tied for No. 3 in NFL history)
- Adams became the first player in NFL history to have 15-plus TD receptions and average 95-plus receiving yards and eight-plus receptions per game.
- Adams led the NFL in receiving TDs, receiving yards per game and receptions per game in 2020, the first player to lead the league in all three categories since Sharpe in 1992.
- Adams tied Jerry Rice for the most seasons in NFL history with 110-plus receptions and 13-plus receiving TDs (two).
- ► It was Adams' second career 100-catch season (111 in 2018), joining Sharpe (1992-93) as the only players in team history to record two 100-catch seasons
- Adams posted five games this season with two-plus TD receptions, the second most in a season in team history behind only Don Hutson (six in 1942)
- Adams recorded two games this season with three-plus receiving TDs, matching the single-season team record held by Hutson (1938 and 1942) and Sharpe (1994).
- Adams (546) moved past James Lofton (530) into the No. 4 spot in team history for career receptions. Adams trails former teammate Jordy Nelson (550) for the third most.
- Adams became the first player in NFL history with 100-plus receptions and 18-plus receiving TDs in a season
- Adams had five games with at least 10 receptions, 100 receiving yards and a touchdown catch this season, the second most in a single season in NFL history (Michael Thomas, six games in 2019)
- Adams had four games this season with 10-plus receptions and two-plus receiving TDs, joining WR Cris Carter (four games in 1995) as the only players in NFL history to do so in a season.
- Adams has seven career games with 10-plus receptions/ two-plus TDs, the most in team history ahead of Hutson (three)
- Adams posted a receiving TD in eight straight games (Weeks 7-14), setting the franchise record previously held by Hutson (seven in 1941-42 and 1943-44). Adams (eight) also passed Hutson, Paul Hornung (1960) and Ahman Green (2003) for the most consecutive games with a TD in team annals (seven).
- ▶ It was the first time in team history that two players (Adams, eight / TE Robert Tonyan, five) had streaks of five-plus games with a receiving TD in the same sea-
- Adams had a streak of eight straight games (Weeks 7-14) with six-plus catches and a receiving TD, passing WR Terrell Owens (2007) for the longest streak in league history.
- Adams became the fifth player in team history with 500-plus catches, and reached that mark in his 95th career game, topping Sharpe's team mark (96 games) for the fastest to 500 career receptions.
- Adams became the second Packer (Sharpe) and the sixth player in NFL history to register 540-plus receptions/60-plus TD catches in his first seven seasons.
- In the red-zone this season, Adams recorded 14 receiving TDs (tied for the most in NFL history) and 23 receptions (most in league history).
- Adam's has 43 red-zone TD receptions from 2016-20, marking the second most over a five-season span in NFL history (Carter, 46, 1995-99).

MORE INDIVIDUAL FEATS IN 2020

- ▶ RB Aaron Jones is the first player in franchise history to have three games in a season with 130-plus rushing yards and a rushing TD on 20 or fewer carries. He became just the fourth NFL player since the merger to do so in three games in a season (Garrison Hearst, 1998; Barry Sanders, 1996; Franco Harris, 1972).
- ▶ Jones is **one of two players in NFL history** (Jim Brown, 1957-60) to rush for 3,000-plus yards, 35-plus TDs and average 5-plus yards per carry in their first four seasons in the league.
- ▶ Jones finished the season with 1,104 yards on 201 carries, setting a **franchise record** (min. 200 rush att.) with 5.49 yards per rush attempt. Jones was the first Packer to finish in the top five (No. 4) in the NFL in rushing yards since Ahman Green finished No. 2 in 2003.
- ► Jones (2019-20) joined Green (2000-01) as **the only**Packers with 1,000-plus rushing yards, nine-plus rushing TDs and 45-plus receptions in back-to-back seasons
- ▶ Jones became the **first player in franchise history** to have two TD runs of 75-plus yards in a season (career-long 77-yard TD vs. Philadelphia in Week 13 and a 75-yard TD vs. Detroit in Week 2).
- ▶ Jones posted three runs of 50-plus yards this season (2020), tied with Green (2001 and 2003) for the most by a Packer in the last 40 seasons (Elias).
- ▶ RB Jamaal Williams is tied for the most seasons in the NFL (four) with 450-plus rushing yards and 200-plus receiving yards since 2017 (Ezekiel Elliott and Alvin Kamara).
- ▶ RB AJ Dillon posted a career-high 124 yards rushing and two TDs on 21 carries (5.9 avg.) in Week 16, becoming the youngest player in team history (per Elias) to post 100-plus rushing yards and two-plus rushing TDs in a game. Dillon is the only rookie in franchise history to rush for 120-plus yards and two TDs in a game.
- ▶ K Mason Crosby made all 16 field-goal attempts this season, becoming the first player in franchise history (since 1938) to never miss a field goal in a single regular season (min. two FG att.).
- Crosby has made 18 consecutive field goals (2019-20), the third-longest streak in team history behind his own streaks of 19 in 2013-14 and 23 in 2010-11.
- ► Crosby made a FG of 50-plus yards in Weeks 14-15, marking the fifth time in his career he has hit a 50-plus yard field goal in back-to-back games (2008, 2013, 2015, 2018, 2020). Chris Jacke (twice) is the only other Green Bay kicker to do that more than once.
- ► TE Marcedes Lewis became just the seventh TE in NFL history to play in 200-plus games and register 400-plus receptions (Tony Gonzalez, Antonio Gates, Jason Witten, Shannon Sharpe, Jackie Smith, Ben Watson).
- ▶ Dating back to 1970, G Elgton Jenkins became the first Packer to start games at guard, center and tackle in the same season (Elias).
- ► TE Robert Tonyan became the first TE in team history to register a TD reception in five straight games (Weeks 11-15) and the first NFL TE to do so in a single season since Broncos TE Julius Thomas in 2014.

- ➤ Tonyan posted 11 TD catches on the season, tied for the most in a season by a tight end in team history (Paul Coffman, 11 in 1983).
- ▶ Tonyan also became the **first TE** in **team history** to have a TD catch of 25-plus yards in three straight games (Weeks 11-13). He was the first NFL tight end to do so since Bengals TE Rodney Holman (three straight in 1986-87). Tonyan is only the third Packer (Greg Jennings, 2008; James Lofton, 1984) to post a TD catch of 25-plus yards in three consecutive games since the 1970 merger.
- ➤ Tonyan (50-568-10) became just the second TE in team history to have 45-plus catches, 500-plus receiving yards and nine-plus receiving TDs in a season, joining Coffman (54-814-11 in 1983).
- ▶ LB Za'Darius Smith posted the most sacks by a player in his first two seasons with the Packers (26.0) as he moved past Clay Matthews (23.5 in 2009-10). Smith also became the first Packer with a double-digit sack total in back-to-back seasons since Matthews (2009-10).
- Smith posted a sack in 10 games this season, tying a single-season team record (Tim Harris, 10 games in 1988 and 1989).
- ▶ With 13.5 sacks last season and 12.5 sacks this season, Smith matched the longest streak in team history with back-to-back seasons with 12-plus sacks (four others) and was the first to do so since DE Aaron Kampman (2006-07).
- ▶ WR Marquez Valdes-Scantling led the NFL (min. 10 rec.) with 27.2 yards per reception on third down, the most by a Packer and the fourth-best mark in the NFL in a single-season dating back to 1991.
- ▶ Among players with 32-plus receptions in a season, Valdes-Scantling's average of 20.9 yards per catch in 2020 was the **top mark in the NFL over the last 10 seasons**. It was also the top average by a Packer with 32-plus catches in a single season since James Lofton (22.0) in 1984.
- ▶ Valdes-Scantling **led the NFL** (min. 32 rec.) in yards per reception (20.9) for the 2020 regular season. He became the first Packer since Lofton (1984) to lead the NFL in yards per catch.
- ► Valdes-Scantling posted six catches of 40-plus yards this season (tied for No. 1 in the NFL).
- Valdes-Scantling's six receptions of 40-plus yards were the third most by a Packer in a single season since 2011 (Jordy Nelson: seven in 2011 and eight in 2014).
- Valdes-Scantling registered a reception of 45-plus yards in three straight games (Weeks 9-11), tying Max McGee (1958-59) and Lofton (1984) for third-longest streak by a Packer since 1950 (Elias).
- ► Valdes-Scantling has 15 catches of 40-plus yards in his career, marking the **second-most** 40-yard receptions by a Packer in their first three seasons (WR Greg Jennings, 17) over the last 40 seasons (Elias).
- Valdes-Scantling joined Boyd Dowler and Lofton as the only Packers to average 25-plus receptions and 15-plus yards per catch in each of their first three NFL seasons.

THE DOPE SHEET (1/1)

THE DOPE ON THIS WEEK'S OPPONENT:

Packers vs. Rams:

Regular season, all-time: 45-46-2

All-time, Postseason: 1-1

All-time, at home: 28-19-0 (7-4-0 at Lambeau Field)

All-time, at home in postseason: 1-0-

Streaks: The Packers have won five of the last six meetings between the two teams dating back to 2007

Last meeting, postseason:

Jan. 20, 2002, Edward Jones Dome, Rams won, 45-17

COACHES CAPSULES

Matt LaFleur: 26-6-0, .813; (1-1 postseason); 2nd NFL season **Sean McVay:** 43-21-0, .672 (3-2 postseason); 4th NFL season

Head to Head: LaFleur 0-0 vs. McVay

vs. Opponent: LaFleur 0-0 vs. Rams; McVay 1-0 vs. Packers

MATT LaFLEUR...In his second season as the Packers' 15th head coach.

- ► In his 12th season in the NFL, having previously served as an offensive coordinator for two seasons (Los Angeles Rams, 2017; Tennessee Titans, 2018), a quarterbacks coach for six seasons (Washington Redskins, 2010-13; Atlanta Falcons, 2015-16), and an offensive assistant for two seasons (Houston Texans, 2008-09).
- ▶ Led the Packers to 26 regular-season victories during the 2019-20 seasons, trailing only George Seifert (28 wins) for the most in a head coach's first two seasons in NFL history.
- Became only the fifth coach in NFL history to win 13-plus regularseason games in his first season as a head coach (Jim Caldwell, George Seifert, Jim Harbaugh, Steve Mariucci).
- Guided the Titans' offense in 2018 to a No. 7 league ranking in rushing (126.4 ypg) as Tennessee registered 11 games with 100plus rushing yards, tied for No. 2 in the NFL.
- Helped the Rams lead the league in scoring with an average of 29.9 points per game in 2017, more than doubling their average from 2016 (14.0 ppg).
- Tutored QB Matt Ryan, who led the league in passer rating (117.1) in 2016 on his way to being named NFL Most Valuable Player by The Associated Press, and QB Robert Griffin III, who became the first QB in Washington franchise history to win AP Offensive Rookie of the Year in 2012.

SEAN McVAY...In his fourth season as the Rams' 23rd head coach.

- Led the Rams to a 10-6 regular-season record in 2020, marking the team's fourth consecutive winning season under his guidance.
- Became the youngest head coach in NFL history to lead a team to a Super Bowl berth, doing so in 2018 after posting a 13-3 regularseason record.
- Prior to joining Los Angeles, served as Washington's offensive coordinator (2014-16), tight ends coach (2011-13) and offensive assistant (2010). Also coached tight ends for the Florida Tuskers of the UFL (2009) and was a coaching assistant for the Tampa Bay Buccaneers in 2008.
- Graduated from Miami (Ohio) University, where he played wide receiver from 2004-07.

THE PACKERS-RAMS SERIES

- The two franchises first met in 1937 while the Rams were located in Cleveland. The teams would meet every year from 1937-71 with the exception of 1943, when the Rams didn't field a team.
- Green Bay went 12-1-1 in the first 14 meetings between the teams from 1937-44.
- ► The teams have met twice in the postseason, with the Packers winning the 1967 Western Conference Championship, 28-7, and the Rams taking the 2001 Divisional playoff contest, 45-17.

NOTABLE CONNECTIONS

Packers head coach Matt LaFleur served as the Rams' offensive coordinator in 2017...Rams special teams coordinator John Bonamego held the same role in Green Bay from 2003-05...Rams safeties coach Ejiro Evero was a defensive quality control coach for the Packers in 2016...Green Bay wide receiver Tavon Austin was selected by the Rams with the eighth overall pick in the 2013 NFL Draft and spent five seasons (2013-17) with the team...Packers running backs coach Ben Sirmans held the same position for the Rams from 2012-15...Packers coaching assistant/minority fellowship Ruvell Martin played for the St. Louis Rams in 2009...Green Bay defensive backs coach Jerry Gray was selected by the Los Angeles Rams in the first round of the 1985 NFL Draft and played seven seasons (1985-91) for the team, earning four Pro Bowl selections... Rams OL David Edwards (2015-18) and T Rob Havenstein (2010-14) both played collegiately for the University of Wisconsin... Rams running backs coach Thomas Brown held the same position at Wisconsin in 2014...Rams cornerbacks coach Aubrey Pleasant played at Wisconsin from 2005-08...Rams assistant to the head coach Billy Nayes worked for the Packers from 1997-99. He also attended and later worked at Wisconsin from 2006-09...Members of the Packers' roster that played collegiately in California include Davante Adams (Fresno State), Krys Barnes (UCLA), Aaron Rodgers (California, Chico CC), Marcedes Lewis (UCLA) and Kenny Clark (UCLA)...Southern California natives on the Packers roster include Barnes (Bakersfield), Clark (Rialto), Lewis (Long Beach), Jordan Love (Bakersfield) and Equanimeous St. Brown (Anaheim)... Packers defensive line coach Jerry Montgomery was born in Los Angeles... Rams head coach Sean McVay coached for the Washington Football Team from 2010-16 while Packers LB Preston Smith (2015-16). LaFleur (2010-13), Packers inside linebackers coach Kirk Olivadotti (2010, 2014-16), Rams assistant head coach/linebackers coach Joe Barry (2015-16), tight ends coach Wes Phillips (2014-16), pass game coordinator Shane Waldron (2016) and Pleasant (2013-16) were with the organization...Packers defensive coordinator Mike Pettine served as the Browns' head coach in 2015 when Rams offensive coordinator Kevin O'Connell coached the team's quarterbacks... Pettine, O'Connell and Rams assistant offensive line coach Andy Dickerson also crossed paths with the Jets, when Pettine was the defensive coordinator (2009-12), Dickerson a coaches' assistant (2011) and O'Connell (2009-11) played guarterback for the team... Packers S Adrian Amos and Rams LB Leonard Floyd played together for the Bears from 2016-18, while Rams defensive coordinator Brandon Staley coached the team's outside linebackers (2017-18)... Floyd was a freshman at Georgia in 2013 when Olivadotti coached for the team...Rams QB Blake Bortles (2014-18) and CB Jalen Ramsey (2016-18) both played in Jacksonville while Lewis (2014-17) and offensive coordinator Nathaniel Hackett (2015-18) were with the franchise...Hackett served as the Bills' offensive coordinator in 2013-14 when Rams WR Robert Woods played for the team... Pettine (2013) and wide receivers coach Jason Vrable (2013-16) also coached for the Bills when Woods was on the roster...Packers LB Christian Kirksey and Rams OL Austin Corbett both played for the Browns from 2017-18...Rams LB Ogbonnia Okoronkwo was a DE/ LB at Oklahoma when Montgomery coached the team's defensive line from 2013-14...Packers T Rick Wagner (2017-19), TE Robert Tonyan (2017) and Rams DL A'Shawn Robinson (2016-19) all spent time together with the Lions...Hackett and Evero played together collegiately at UC Davis during the 2001-02 seasons...Former college teammates include: Packers P JK Scott, Rams OLB Terrell Lewis and Robinson (Alabama); Packers CB Josh Jackson, Kirksey and Rams OL Austin Blythe (Iowa); Packers G Ben Braden, LB Rashan Gary, G Jon Runyan and Rams CB David Long (Michigan); Packers C Corey Linsley and Rams LS Jake McQuaide (Ohio State); Amos and Rams S Nick Scott (Penn State); Packers DL Kingsley Keke and Rams WR Josh Reynolds (Texas A&M); Packers S Vernon Scott, LB Ty Summers and Rams OL Joseph Noteboom (TCU); Barnes, Clark and Rams LB Kenny Young (UCLA); Packers CB Kevin King and Rams DT Greg Gaines and OL Coleman Shelton (Washington); Wagner and Havenstein (Wisconsin).

THE DOPE SHEET (194)

2020 SCHEDULE NOTES

NF	L Regular-S Offense	Season Rank <u>Defense</u>
at Minnesota Vikings (7-9)	4	27
Detroit Lions (5-11)	20	32
at New Orleans Saints (12-4)	12	4
Atlanta Falcons (4-12)	18	29
at Tampa Bay Buccaneers (11-	-5) 7	6
at Houston Texans (4-12)	13	30
at San Francisco 49ers (6-10)	15	5
Jacksonville Jaguars (1-15)	28	31
at Indianapolis Colts (11-5)	10	8
Chicago Bears (8-8)	26	11
Philadelphia Eagles (4-11-1)	24t	19
Carolina Panthers (5-11)	21	18
Tennessee Titans (11-5)	2t	28

A LOOK AT THE SCHEDULE

The Green Bay Packers' 2020 NFL regular-season schedule was highlighted by five prime-time contests (subject to flexible scheduling) on the original schedule for the seventh straight year (2014-20).

- ► The Packers opened the season at the Minnesota Vikings for the first time in team history, marking the third straight year that Green Bay faced a divisional foe in Week 1, which last happened in 1996-98 when the Packers were in the NFC Central. The previous time the two teams met in Week 1 was in 2008 on Monday Night Football at Lambeau Field.
- ► For the third consecutive year, Green Bay opened the season with two NFC North games as they hosted the Detroit Lions in Week 2. It was the earliest the Lions had visited Green Bay since 2003 (Week 2).
- ▶ In Week 3, Green Bay traveled to New Orleans to face the Saints in a Sunday night contest, marking the third straight prime-time meeting at the Saints (2008 on MNF, 2014 on SNF). The winning team had scored 34-plus points in seven of the previous nine matchups and that continued this season as Green Bay won, 37-30.
- ► The Packers had another night game in Week 4, this time against the Atlanta Falcons, marking the second time in three years (2018) that Green Bay had a MNF contest going into its bye.
- After the third Week 5 bye (1995, 2009) for the Packers, they will play their only set of back-to-back road games, the fewest in a season for Green Bay since 2013 (zero).
- ▶ The Packers made their first trip to Tampa since a 20-3

- win in 2014 to take on the Buccaneers in Week 6 and then headed to Houston to face the Texans in Week 7. It was the fifth matchup between the Packers and Texans, with Green Bay improving to 4-1 in the series, including a 3-0 mark in Houston.
- ► Green Bay returned home and to an NFC North opponent in Week 8 when it hosted the Vikings, marking the first time since 2009 that Minnesota and Green Bay squared off twice by Week 8.
- ► The Packers faced a long trip on a short turnaround, traveling west to take on the San Francisco 49ers on a Thursday night in Week 9. It was the first-ever Thursday meeting between the teams.
- ► The Packers next took on the first of two straight AFC South teams, hosting the Jacksonville Jaguars in Week 10 before visiting the Indianapolis Colts in Week 11. The Packers improved to 5-2 all-time against the Jaguars, winning for the third straight time (2012 in Green Bay and 2016 in Jacksonville).
- Green Bay returned to Lambeau Field, finishing the regular season with four of its last six games at home for the first time since 1977.
- ► The matchup against Chicago in Week 12 at Lambeau Field marked the 15th consecutive regular season that the Packers and Bears have squared off in primetime. It also was the third and final home game in November, the most for Green Bay in the month of November since 2014
- ► The Packers stayed at home to face the Philadelphia Eagles in Week 13. It was the Eagles' first visit to Lambeau Field in the month of December.
- ► In Week 14, Green Bay went to Detroit to face the Lions.

 The Packers swept the season series for the second straight year and the 10th time in the last 17 years.
- ▶ Week 15 brought a game against the Carolina Panthers that took place on Saturday night. For the second straight year, Green Bay won 24-16 at Lambeau Field. The Packers have a 6-2 mark at home vs. Carolina, scoring 30-plus points in five of those games.
- Green Bay's last regular-season home game was a Sunday night contest versus the Tennessee Titans in Week 16, the second-ever prime-time game against the Titans (MNF in 2004). It was one of two prime-time contests in 2020 for Green Bay against teams that played in the conference championship games last season (San Francisco).
- ▶ For the fourth time in the last five years, Green Bay ended the regular season on the road, traveling to Chicago to take on the Bears. It was the first time since 2013 that the Packers closed out the regular season at Chicago and marked only the second regular-season meeting between the teams at Soldier Field in the month of January (2004 season).

CONSECUTIVE-SELLOUT STREAK ON PAUSE

Due to health-and-safety concerns, the Packers made the decision to not sell tickets to any of the regular season games of the 2020 season, which put a pause to the franchise's sellout streak at 350 regular-season games (not including replacement games).

- ▶ The league's longest-tenured stadium, Lambeau Field is hosting its 64th season of football in 2020. For the victory over Seattle in the Divisional round of the 2019 playoffs, 78,998 Packers fans filled Lambeau Field for the second-highest paid attendance in stadium history (79,704 in the Divisional round of the 2014 playoffs versus Dallas).
- ► Across American professional sports, only Boston's Fenway Park (1912) and Chicago's Wrigley Field (1914) have longer tenures.

BREAKING DOWN THE ROSTER

The Packers enter the Divisional Round of the 2020 postseason with a 53-man active roster that is composed of 25 offensive players, 25 defensive players and three specialists.

- ▶ Of the 53 players on Green Bay's active roster, 30 of them (56.6 percent) were draft picks of the Packers. Green Bay has eight players that were drafted in the first round, including six that were selected by the Packers.
- ► Green Bay has 14 players on the active roster that began their careers as undrafted free agents.
- Over 40 percent of the players (23 of 53, 43.4 percent) on Green Bay's active roster entered the league as a sixth-round or seventh-round pick or as an undrafted player.
- ▶ Of the 53 players on the active roster, 45 of them (84.9 percent) are 28 years old or younger (as of January 16, 2021) and 18 players (34.0 percent) are 24 years old or younger.
- Of the 53 players on the active roster, 14 of them (26.4 percent) played collegiately outside of the "Power Five" conferences (ACC, Big 10, Big 12, Pac-12 and SEC).

GREEN BAY'S ROSTER ...

BY AGE (as of Januar	y 16, 2021
21-24	18 players
25-28	27 players
29-32	5 players
33-plus	3 players

BY EXPERIENCE

R-1	12 players
2-3	21 players
4-5	7 players
6-9	10 players
10-plus	3 players

BY DRAFT ROUND

1st	8 players
2nd/3rd	11 players
4th/5th	11 players
6th/7th	9 players
Undrafted	14 players

BY COLLEGIATE CONFERENCE

BY COLLEGIATE CONF	EKENCE
Big 10	13 players
SEC	10 players
Pac-12	6 players
ACC	5 players
Big 12	5 players
NCAA Division I FCS	4 players
Mountain West	2 players
FBS Independents	2 player
American	1 players
Conference USA	1 player
MAC	1 player
NAIA Division I	1 player
NCAA Division II	1 player
Sun Belt	1 player

PRONUNCIATION GUIDE

<u>PLAYERS</u>	
Montravius Adams	mon-TRAY-vee-us
Jaire Alexander	ji-air
	AY-miss
David Bakhtiari	bock-tee-R-ee
Reggie Begelton	BEG-ul-tin
	duh-gwa-rah
	kay-be-on N-toe
	FUN-chess
Tipa Galeai	tee-puh nah-lee-eye
Ka'dar Hollman	kuh-DARR HOLE-man
Elgton Jenkins	EL-ton
	KEE-KEE
Allen Lazard	luh-ZARD
John Lovett	love-it
Kamal Martin	kuh-MALL
Yosh Nijman	(rhymes with Josh) NY-man
	PREV-ih-lahn
KeiVarae Russell	kee-VAR-ay
Za'Darius Smith	zuh-DARE-ee-us
Equanimeous St. Brown.	eck-wah-nihm-ee-ous
	step-uh-nack
Jace Sternberger	JAYCE
	CHAN-din
	TUN-yin
Marguez Valdes-Scantlin	g mar-KWF7

COACHES

CONCINED
Wendel DavisWEN-de
Ryan Downard
Kevin KogerKO-ge
Matt LaFleur
Mark Lovatluh-VOT
Ruvell Martin ROO-vel
Shawn Mennenga MEN-in-gul
Kirk Olivadottiah-luh-vuh-DOT-ee
Justin Outten OW-ter
Mike PettinePETT-ir
Adam Stenavich STEN-uh-vitch
Rayna Stewartruh-NA\

THE DOPE SHEET (Y)

BRIAN GUTEKUNST INTERVIEWS

One-on-one interviews with Gutekunst should be arranged through Jason Wahlers.

MATT LaFLEUR PRESS CONFERENCES

- During the regular season, LaFleur generally will be available via Zoom on Monday, Wednesday, Thursday, Friday and after games.
- One-on-one interviews with LaFleur should be arranged through Jason Wahlers.

PLAYER INTERVIEWS

- ▶ During the regular season, players will be available via Zoom generally on Monday, Wednesday, Thursday, Friday and following games.
- ► All interviews with players on the practice squad or injured reserve need to be requested and approved through the communications department.
- At the conclusion of all games, players will be made available via following the NFL's standard "cooling-off" period.
- ➤ Any requests to interview players other than on the aforementioned days should be directed to a member of the Packers' communications department.

ASSISTANT COACH AVAILABILITY

- Coordinators Nathaniel Hackett (offense), Mike Pettine (defense) and Shawn Mennenga (special teams) – will continue to serve as primary spokesmen in their respective areas.
- During the regular season, coordinators will be available via Zoom once a week. Position coaches generally will be available via Zoom every week with offensive and defensive assistant alternating weeks. Specific availability will be included in our weekly advisory.
- Following games, LaFleur will be the only coach available to the media.
- Position coaches are available for questions on specific players and their position group only. Broader interview topics need to be directed to the respective coordinators.
- No assistant coach should be contacted directly by telephone (at his desk, home or on his cell phone), or by email. All interviews must be arranged through the communications department.
- Sarah Quick serves as the primary contact for assistant coaches. In her absence, feel free to contact another member of the communications staff.

PRACTICE ACCESS, PHOTOGRAPHY AND SOCIAL-MEDIA GUIDELINES

- ▶ During the regular season, practices will be open to 2M and 3-0A media who regularly cover the team for designated periods during the beginning of each session, similar to previous seasons. Also as in prior years, photo/video opportunities will be limited to the beginning portions of practice.
- The team reserves the right to limit photography/video to certain periods for competitive reasons. This restriction applies to both training-camp and regular-season practices.
- During practice periods in which B-roll and still photography are NOT permitted, the media may not utilize camera phones, either. The communications staff will alert the media of the permissible "shooting" periods before and during each practice.
- Video of practice or Zoom press conferences by an individual or media outlet can be posted on social-media sites in compliance with the NFL online-content policy.
- No live-streaming or live broadcast of practice or Zoom press conferences is permitted by an individual or media outlet at any time on any platform.

- NO entries about specific schemes, personnel groupings or anything that might be related in any way to game planning. If you have ANY questions about this, please ask a member of the Packers' communications staff before posting.
- NO entries regarding "football communications," including specific exchanges between coaches and players that might be overheard. Acknowledgement that the conversation occurred is acceptable, but we ask that the details of the conversation be withheld.
- ▶ NO detailed speculation as to the potential nature or severity of an injury until LaFleur has addressed it following practice. Once again, acknowledging that an injury occurred and providing general details (i.e., "right leg ..." or "left wrist ...") is permitted, but anything beyond that would be purely speculative and possibly inaccurate.
- ▶ Photographers (video and still) are asked to avoid filming, photographing, printing and/or airing any shots of any injury situation, while the injury occurs, while trainers attend to/treat the injured player, and while the player is leaving the field, either on his own or with aid. This includes minor injuries. The team will allow shots of players after they've been treated. For instance, cameras are allowed to shoot a player on the sideline with ice on his knee, after trainers have left. However, cameras are not allowed to film a player on crutches, either on the field or in the locker room. If outlets choose not to respect this policy or any other policy the team will have no choice but to consider limiting access to the field and/or locker room.

ONLINE-CONTENT POLICY

- ► According to the 2020 NFL non-game online-content policy, accredited organizations may distribute online non-game audio and video content, including press conferences, training camp, practice and/or interviews at NFL venues or events, acquired as a result of credentialed access ("Game Information") to games or club/ league facilities provided that such distribution: is 90 seconds maximum per day (180 seconds in two-team markets – 90 seconds per team) which includes postings on the accredited organization's or credential bearer's social-media accounts: is not posted or streamed live or in real time in any form or media; may not be "archived" (i.e., made available for on-demand public access) for more than 24 hours after posting; appears in an editorial context only (no sponsorship, merchandising or advertising integrated with or around the content including digital advertising); and is accompanied by links back to NFL.com and to the club website.
- ► The 90-second limit does not include video/audio material that is composed entirely of a credentialed media employee providing commentary or analysis ("talking head" reporting), including pregame or postgame standup material shot on the field or at another facility location.
- While a game is in progress, any forms of accounts of the game must be sufficiently time-delayed and limited in amount (e.g., score updates with detail given only in quarterly game updates, fewer than 10 photographs during the game) so that the accredited organization's game coverage cannot be used as a substitute for, or otherwise approximate, authorized play-by-play accounts.
- ► The Packers have their own social-media and online-content policies for practice reporting, which will be communicated by the communications staff for both training camp and the regular season. Members of the media are encouraged to contact the communications staff with any questions.



INJURY INFORMATION

All injury information will be issued by Head Coach Matt LaFleur. Please do not address injury questions to another coach or staff member.

CELL PHONES

► The team does not tolerate cell-phone distractions at practice. Please set all phones to off or vibrate. Phone conversations are strongly discouraged, but if necessary, should be conducted well away from the field.

POOL REPORTER

►As assigned by the Professional Football Writers of America (PFWA), the Green Bay pool reporter for the 2020 season is Rob Demovsky of ESPN.com. Pete Dougherty of the *Green Bay Press-Gazette* is the alternate.

MISCELLANFOUS

- ► All items brought to practice (cameras, bags, tripods, equipment, etc.) should be stored against the wall, away from the field, for safety reasons.
- ► Food is not allowed during practice.
- Any equipment not stored should be held at all times; when avoiding oncoming action, it is important that anything in your possession moves as you move.
- No players or coaches may be actively engaged in conversation or interviewed while practice is in progress.

CREDENTIALS

- ► All credential requests may be requested through Sarah Quick, assistant director of communications, via email. Credentials will not be mailed, unless the requesting outlet provides a Federal Express or UPS number, and if scheduled in advance, should be picked up in person at the Packers' corporate offices, located in the Lambeau Field Atrium. Credentials not obtained prior to gameday will be left at Media Will Call on the south side of the stadium near the South Gate. Media Will Call opens three hours prior to kickoff.
- Due to a reduced-capacity press box, 2020 credentials will be issued on a per-game basis and no season credentials will be distributed.

PHOTO CREDENTIALS

▶ Photo credentials will not be issued to freelance photographers unless on a specific assignment from an accredited organization. Credentials are not provided to "grips" due to operational zone space limitations.

PACKERS IN WEEKLY 2020 TEAM RANKINGS

Week Opp. Total Rush Pass Total Rush 1 @MIN 1 4 2 23 21 2 DET 1 5 10 13	
Week Opp. Total Rush Pass Total Rush 1 @MIN 1 4 2 23 21	22
1 @MIN 1 4 2 23 21	22
2 DET 1 1 5 10 13	13
3 @NO 2 2 6 14 14	18
4 ATL 2 4 4 12t 9	18
5 BYE 2 5 3 12 9	19
6 @TB 7 7 14 14 15	14
7 @HOU 8 10 14 11 12	18
8 MIN 9 9 9 11 15	13
9 @SF 7 10 8 11 12	13
10 JAC 6 11 6 9 12	13
11 @IND 7 14 6 12 13	13
12 CHI 4 10 6 13t 13	15
13 PHI 2 8t 5 11 14	11
14 @DET 2 10 2 8 11	12
15 CAR 4 8 8 8 11	9
16 TEN 3 8 9 7 14	6
GB in 2019 18 15 17 18 23	14
GB in 2018 12 22 9 18 22	12
GB in 2017 26 17 25 22 17	23
GB in 2016 8 20 7 22 8	31
GB in 2015 23 12 25t 15 21	6
GB in 2014 6 11 8 15 23	10
GB in 2013 3 7 6 25 25	24
GB in 2012 13 20 9 11 17	11
GB in 2011 3 27 3 32 14	32
GB in 2010 9 24 5 5 18	5
GB in 2009 6 14 7 2 1	5
GB in 2008 8 17 8 20 26	12
GB in 2007 2 21 2 11 14	12
GB in 2006 9 23 8 12 13	17
GB in 2005 18 30 7 7 23	1
GB in 2004 3 10 3 25 14	25
GB in 2003 4 3 16 17 10	23
GB in 2002 12 12 10 12 21	3
GB in 2001 6 21 3 12 16	15
GB in 2000 15 23 8 15 8	19
GB in 1999 9 21 7 19 22	18
GB in 1998 5 25 3 4 4	10
GB in 1997 4 12 3 7 20	8
GB in 1996 5 11 5 1 4	1
GB in 1995 7 26 3 14 7	21
GB in 1994 9 19 9 6 3	15
GB in 1993 19 22 18 2 8	7
GB in 1992 15 21 9 23 16	23

AARON RODGERS

PASSER RATING/SEASON (NFL)		STREAK OF 500-PLUS ATT	./SINGLE-DIGIT INTS (NFL)
Aaron Rodgers, 2011	122.5	Aaron Rodgers, 2014-16	3
Aaron Rodgers, 2020	121.5	Aaron Rodgers, 2018-20	3
Peyton Manning, 2004	121.1	.	
Nick Foles, 2013	119.2	COMPLETION PERCENTAGE	GE/TEAM HISTORY
Ryan Tannehill, 2019	117.5	Aaron Rodgers, 2020	70.72 (372-526)
		Aaron Rodgers, 2011	68.33 (343-502)
GAMES WITH 100-PLUS RATING	G (NFL)	Aaron Rodgers, 2012	67.21 (371-552)
Aaron Rodgers, 2020	14	-	
Aaron Rodgers, 2011	13	GAMES WITH 2-PLUS TD	PASSES/70-PLUS COMP. PCT (NFL)
Patrick Mahomes, 2018	13	Aaron Rodgers, 2020	10
		Drew Brees, 2011	9
GAMES WITH 100-PLUS RATING	G AND 2 TDs (NFL)	Four players	8
Aaron Rodgers, 2020	14	, , , , ,	
Aaron Rodgers, 2011	13	MOST COMPLETIONS/TE	AM HISTORY
Patrick Mahomes, 2018	13	Aaron Rodgers, 2016	401
		Aaron Rodgers, 2020	372
GAMES WITH 100-PLUS RATING	AND 3 TDs (NFL)	Brett Favre, 2005	372
Aaron Rodgers, 2020	12	Aaron Rodgers, 2018	372
Tom Brady, 2007	10	7.d. 6.1. 11.0 dgc. 5, 2020	372
Aaron Rodgers, 2011	10	PACKERS TO LEAD NFL IN	TD PASSES (SINCE 1960)
Patrick Mahomes, 2018	10	Lynn Dickey	1983
		Brett Favre	1995-97, 2003
GAMES WITH 3 PASSING TDs/Z	ERO INTs (NFL)	Aaron Rodgers	2016, 2020
Aaron Rodgers, 2020	10	Auton Rougers	2010, 2020
Aaron Rodgers, 2014	8	SEASONS LEADING NFL IN	I INTERCEPTION PCT
Tom Brady, 2007	8	Aaron Rodgers*	5 (2009, 2014, 2018-20)
Aaron Rodgers, 2016	7	Sammy Baugh	5
Peyton Manning, 2013	7	Tom Brady	4
. cyton manning, 2010	•	-	eague in three straight seasons
GAMES WITH 3-PLUS PASSING	TDS (NFL)	That Wile player to lead in	eague iii tiiree straight seasons
Aaron Rodgers, 2020	12	DACKEDS TO LEAD NEL IN	COMPLETION PERCENTAGE
Tom Brady, 2007	12	Bart Starr	1962, 1968-69
Drew Brees, 2012	11	Brett Favre	1998
Peyton Manning, 2013	11		
Patrick Mahomes, 2018	11	Aaron Rodgers	2020
1 atrick ivianomes, 2016	11		
GAMES WITH 4-PLUS PASSING	TDS (GRP)		
Aaron Rodgers, 2020	7		
Aaron Rodgers, 2011	5		
Brett Favre, 1996	5		
Brett ruvie, 1990	3		
GAMES WITH 4-PLUS PASSING	TDS (NEL)		
Peyton Manning, 2013	9		
Patrick Mahomes, 2018	7		
Aaron Rodgers, 2020	7		
Peyton Manning, 2004	6		
Dan Marino, 1984	6		
Bull Mullio, 1304	· ·		
SEASONS WITH 40-PLUS TD PA	SSES/7< INTS (NFL)		
Aaron Rodgers, 2011	45/6		
Aaron Rodgers, 2016	40/7		
Aaron Rodgers, 2020	48/5		
*Rodgers has only two in NFL hi	•	nd	
six or fewer INTs.	, pius i Ds a	-	

500-PLUS ATTEMPTS/INT. PCT OF 1.00 OR LESS (NFL)

Aaron Rodgers, 2018	597/0.34
Aaron Roders, 2019	569/0.70
Sam Bradford, 2016	552/0.91
Aaron Rodgers, 2020	526/0.95
Aaron Rodgers, 2014	520/0.96
Russell Wilson, 2019	516/0.97
Alex Smith, 2017	505/0.99

DAVANTE ADAMS

100-PLUS RECEPTIONS/17-PLUS REC. TDS (NFL)		
Davante Adams*	115/18	
Cris Carter, 1995	122/17	
Randy Moss, 2003	111/17	
*Adams first in NFL history wit	h 100-plus rec/18 TDs	
DECEIVING TO (SEASON (NEL)		

RECEIVING TDS/SEASON (NFL)		
Randy Moss, 2007	23	
Jerry Rice, 1987	22	
Davante Adams, 2020		
Mark Clayton, 1984	18	
Sterling Sharpe, 1994	18	

RECEIVING TDs/SEASON – TEAM HISTORY		
Davante Adams, 2020	18	
Sterling Sharpe, 1994	18	
Don Hutson, 1942	17	

RECEIVING YARDS PER GA	ME/TEAM HISTORY
Don Hutson, 1942	110.1
Billy Howton, 1952	102.6
Billy Howton, 1956	99.0
Davante Adams, 2020	98.1

CAREER RECEIVING TDs – TEAM HISTORY		
Don Hutson	99	
Jordy Nelson	69	
Sterling Sharpe	65	
Davante Adams	62	

CAREER RECEPTIONS – TEAM HISTORY Donald Driver 743 Sterling Sharpe 595 Jordy Nelson 550

Davante Adams

GAMES WITH 10-PLUS REC./2-P	LUS REC. TDs (NFL)
Cris Carter, 1995	4
Davante Adams 2020	4

546

Davaiit	e Auaiiis, 2020	-	
	14/1711 A4111 TIDLE TO		/ CDD
GAIVIES	WITH MULTIPLE TO	CATCHES/SEASON	IGRP

Don Hutson, 1942	6
Davante Adams, 2020	5

GAMES WITH 10 REC. /100 REC. YARDS/REC. TD (NFL)

Michael Thomas, 2019	6
Davante Adams, 2020	5

GAMES WITH 100-PLUS YARDS/REC. TD (GBP) Davante Adams, 2020 7

Jordy Nelson, 2014 7
Four players 6

SEASONS WITH 110-PLUS REC./13-PLUS REC. TDS (NFL)

Jerry Rice	2 (1994-95)
Davante Adams*	2 (2018, 2020)

AARON JONES

3,000/35 RUSH TDs/5.00 YPC IN FIRST FOUR SEASONS		
Jim Brown, 1957-60	964-5055-49-5.24	
Aaron Jones, 2017-20	651-3364-36-5.17	

YARDS PER ATTEMPT (MIN. 200 CARRIES) – GBP		
5.49 (201-1104)		
5.42 (272-1474)		
5.38 (243-1037)		
5.30 (355-1883)		

ROBERT TONYAN

MOST TD CATCHES BY TIGHT END – TEAM HISTORY		
Robert Tonyan, 2020 11		
Paul Coffman, 1983	11	
Keith Jackson, 1996	10	

MASON CROSBY

MOST CONSECUTIVE FGs MADE (TEAM HISTORY)		
Mason Crosby, 2010-11	23	
Mason Crosby, 2013-14	19	
Mason Crosby, 2019-20	18	
*16 to start season ties the team mark (Crosby, 2011)		

HIGHEST FG PERCENTAGE/SEASON (1 ATT./GAME)		
Mason Crosby, 2020	100.00 (16-16)	
Mason Crosby, 2019	91.67 (22-24)	
Jan Stenerud, 1981	91.67 (22-24)	

MATT LAFLEUR

MOST WINS/FIRST TWO SEASONS (NFL)		
George Seifert, 1989-90	28	
Matt LaFleur, 2019-20	26	
Steve Mariucci, 1997-98	25	

TEAM

MOST POINTS/SEASON – TEAM HISTO		MOST POINTS/SECOND QUARTER (NF	•
	560	2020 Packers	219
2020	509	2007 Patriots	199
2014	486	1980 Chargers	190
MOST TOUCHDOWNS/SEASON - TEAM	и HISTORY	BEST THIRD-DOWN PERCENTAGE (SIN	CF 1970. GBP)
2011	70	2020	49.44 (89-180)
2020	66	1995	49.09 (108-220
2014	58	2011	48.15 (91-189)
		2004	47.34 (98-207)
30-POINT GAMES – TEAM HISTORY		2014	47.21 (93-197)
2020	12	2014	47.21 (33-137)
2011	11	RED-ZONE TD PERCENTAGE (LAST 40 S	EACONC NEIL
2003	9	2020 Packers	80.0
2007	9		80.0 77.8
2007	3	2003 Chiefs	
40-POINT GAMES – TEAM HISTORY		1997 Bengals	77.5
2011	6	2013 Broncos	76.1
2020	4	2019 Titans	75.6
1962	4	POINTS ON ROAD/TEAM HISTORY	
1983	4	2020	256
2014	4	2009	242
		2011	239
BACK-TO-BACK 13-WIN SEASONS – TEA			
1	2019-20	TOTAL NET YARDS/SEASON – TEAM H	ISTORY
1	1996-97	2011	6,482
		2013	6,404
GIVEAWAYS/SEASON – TEAM HISTORY		2004	6,357
11	2020	2020	6,224
13	2014, 2019	2014	6,178
14	2011		
CANACC WITH 20 DIVIS DOINTS /ZEDO C		FIRST DOWNS/SEASON – TEAM HISTO	
GAMES WITH 30-PLUS POINTS/ZERO G		2020	358
Green Bay, 2020	9	2014	356
New England, 2010	9	2004	354
Four teams (2016 GBP)	6	2011	353
		2013	351
FEWEST GIVEAWAYS/TWO-SEASON SP			
New England, 2016-17	23	SACKS ALLOWED BY PACKERS (16-GAN	ΛΕ SEASON)
Green Bay, 2019-20	24	2004	14
New Orleans, 2018-19	24	2007	19
		2003	19
FEWEST GIVEAWAYS/TWO-SEASON SP	PAN (GBP)	2020	21
2019-20	24	2001	22
2018-19	28		
2014-15	30	GAMES WITH ONE/ZERO SACKS ALLOV	NED (GBP)
2011-12	30	2020	13
		2004	13
STREAKS OF 15 OR FEWER GIVEAWAYS	S (NFL)	1971	12
New England, 2014-17	4	2003	12
Green Bay, 2018-20	3	2007	12
ZERO-TURNOVER GAMES – TEAM HIST		FEWEST FUMBLES LOST – TEAM HISTO	
2020	10	2020	6
2019	9	1943	6
2009	8	1995	6
2015	8	2011	6
2016	8		
*GB first with nine or more in back-to-b	oack years.	HIGHEST AVERAGE GAIN RUSHING/SE	ASON
		2003	5.05
500-PLUS POINTS/11 OR FEWER GIVEA	AWAYS (NFL)	2018	5.01
2010 Patriots	518/10	1961	4.96
2020 Packers	509/11	2020	4.78
2016 Falcons	540/11	1962	4.75

FEWEST PUNTS/16-GAME SEASON (PACKERS)			
2020	47		
2014	51		
2011	55		
FEWEST PENALTIES (SINCE 20	10) - PACKERS		
2011	76		
2010	78		
2020	84		
POINTS SCORED/OPENING DI	•		
Green Bay, 2020	73		
New England, 2007	71		
Atlanta, 2016	69		
Kansas City, 2018	69		
Pittsburgh, 2002	66		
OPENING-DRIVE SCORES (SIN	.CE 2000) - NFL		
Green Bay, 2020	13		
New England, 2007	13		
L.A. Rams, 2017	12		
OPENING-DRIVE TOUCHDOW			
Green Bay, 2020	9		

Green Bay, 2020	9
Pittsburgh, 2002	9
Atlanta, 2016	9
San Diego, 2016	9
Kansas City, 2018	9
Green Bay, 2011	8
Several others	8

FINAL 2020 REGULAR-SEASON RANKINGS

TEAM RANKINGS (2020)

POINTS SCORED		
Green Bay	509	
Buffalo	501	
Tampa Bay	492	
TOTAL TOUCHDOWNS		
Green Bay	66	
Tennessee	62	
Buffalo	60	
GIVEAWAYS		
Green Bay	11	
Tennessee	12	
Indianapolis	15	
TOTAL YARDS/GAME		
Kansas City	415.8	
Buffalo	396.4	
Tennessee	396.4	
Minnesota	393.3	
Green Bay	389.0	
*Packers finished No. 9 in p	assing O (256.6) and No. 8 in	
	ind times since 1002 that Cases	

*Packers finished No. 9 in passing O (256.6) and No. 8 in rushing (132.4), only the third time since 1992 that Green Bay finished in the top 10 in both categories (2004, 2013).

TOTAL YARDS/PLAY	
Houston	6.39
Kansas City	6.29
Green Bay	6.29
*KC is ahead of GB by a decimal	

SACKS ALLOWED	
Pittsburgh	14
Green Bay	21
Indianapolis	21

GAMES WITH ZERO SACKS/ONE SACK ALLOWED		
Green Bay	13	
Pittsburgh	12	
Buffalo	11	
Indianapolis	11	

THIRD-DOWN PERCENTAGE

Buffalo	49.7
Green Bay	49.4
Kansas City	49.0

RED-ZONE TD PERCENTAGE

Green Bay	80.0
Tennessee	75.0
Cleveland	73.6

TIME OF POSSESSION

Green Bay	32:29
L.A. Rams	32:01
Buffalo	31:45

TOTAL YA	RDS ALLO	WED/GAME
----------	----------	----------

L.A. Rams	281.9
Washington	304.6
Pittsburgh	305.8
New Orleans	310.9
San Francisco	314.4
Tampa Bay	327.1
Baltimore	329.8
Indianapolis	332.1
Green Bay	334.0

*Packers No. 9 ranking is their first top-10 finish since

OPPONENT RED-ZONE PERCENTAGE

47.5
50.8
51.8
53.5
54.7
55.6
57.4
57.7

*Packers also ranked in the top 10 in the NFL in sacks (41, tied for No. 10) and third-down D (39.5, tied for No. 10).

PUNTS

Buffalo	41
Las Vegas	44
Carolina	45
Green Bay	47
Indianapolis	49

FINAL 2020 REGULAR-SEASON RANKINGS

INDIVIDUAL RANKINGS (2020)

PASSING TOUCHDOWNS		RECEIVING YARDS				
Aaron Rodgers	48	Stefon Diggs	1,535			
Russell Wilson	40	Travis Kelce	1,416			
Tom Brady	40	DeAndre Hopkins	1,407			
·		Justin Jefferson	1,400			
PASSER RATING		Davante Adams	1,374			
Aaron Rodgers	121.5	Calvin Ridley	1,374			
Deshaun Watson	112.4					
Patrick Mahomes	108.2	RECEIVING YARDS PER GAME				
		Davante Adams	98.1			
COMPLETION PERCENTAGE		Stefon Diggs	95.9			
Aaron Rodgers	70.7	Travis Kelce	94.4			
Drew Brees	70.5					
Deshaun Watson	70.2	RECEPTIONS PER GAME				
		Davante Adams	8.2			
INTERCEPTION PERCENTAGE		Stefon Diggs	7.9			
Aaron Rodgers	0.95	DeAndre Hopkins	7.2			
Patrick Mahomes	1.02					
Joe Burrow	1.24	RECEIVING TDs PER GAME Davante Adams 1.3				
(
TD/INT RATIO	0.50	Tyreek Hill	1.0			
Aaron Rodgers Patrick Mahomes	9.60 6.33	Adam Thielen	0.9			
Ryan Tannehill	4.71	POINTS (NON-KICKERS)				
Deshaun Watson	4.71 4.71	Alvin Kamara	126			
Desilauli Watsoli	4./1	Davante Adams	108			
PASSING YARDS/ATTEMPT		Dalvin Cook	108			
Deshaun Watson	8.9	Bulvin Cook	100			
Kirk Cousins	8.3	YARDS PER CATCH (MIN. 32 REC.)				
Aaron Rodgers	8.2	M. Valdes-Scantling*	20.9			
, ia. o.i. iio age.is	·	Nelson Agholor	18.7			
40-YARD PASSES		D.J. Moore	18.1			
Aaron Rodgers	14	*Best by GBP with 32-plus catches since	James Lofton			
Kyler Murray	14	(22.0) in 1984				
Ryan Tannehill	13					
·		RECEPTIONS OF 40-PLUS YARDS				
70-YARD PASSES		M. Valdes-Scantling	6			
Aaron Rodgers	3	DeAndre Hopkins	6			
Four quarterbacks	2	D.J. Moore	6			
THIRD-DOWN PASSER RATING (MIN. 1	•	RECEIVING TDs OF 40-PLUS YARDS				
Patrick Mahomes	116.6	Tyreek Hill	5			
Aaron Rodgers	113.4	M. Valdes-Scantling	4			
Tom Brady	110.4	Three players	3			
RED-ZONE PASSER RATING (MIN. 50 A		RECEIVING TDs OF 70-PLUS YARDS	2			
Aaron Rodgers* Lamar Jackson	119.1 116.3	M. Valdes-Scantling	2			
Drew Brees	116.3	Jalen Guyton Several players	1			
*Best since Manning (120.7) in 2013	114.4	Several players	1			
best since Maining (120.7) in 2013		RECEIVING TDs – TIGHT ENDS				
RECEIVING TOUCHDOWNS		Robert Tonyan	11			
Davante Adams	18	Travis Kelce	11			
Tyreek Hill	15	Darren Waller	9			
Adam Thielen	14		-			
		RECEIVING TDs OF 25-PLUS YARDS (TES	:)			
RECEPTIONS		Robert Tonyan	' 3			
Stefon Diggs	127	Darren Waller	3			
Davante Adams	115	Three players	2			
DeAndre Hopkins	115	•				

FINAL 2020 REGULAR-SEASON RANKINGS

YARDS PER RECEPTION (MIN. 50 REC, TEs)

Mark Andrews Robert Tonvan	12.1 11.3
Mike Gesicki	13.3
Travis Kelce	13.5

RUSHING YARDS

Aaron Jones	1,104
Jonathan Taylor	1,169
Dalvin Cook	1,557
Derrick Henry	2,027

YARDS PER CARRY (MIN. 200 ATTEMPTS)

Aaron Jones*	5.49
Derrick Henry	5.36
Jonathan Taylor	5.04

*Best by an NFL running back with 200-plus carries in a season since Adrian Peterson (6.03) and C.J. Spiller (6.01) in 2012

YARDS PER TD RUN (MIN. 8 RUSHING TDs)

Aaron Jones	20.78
Derrick Henry	15.65
David Montgomery	15.38

SACKS

T.J. Watt	15.0
Aaron Donald	13.5
Trey Hendrickson	13.5
Za'Darius Smith	12.5
Haason Reddick	12.5

GAMES WITH A SACK

Za Darius Smith	10
T.J. Watt	10
Trey Hendrickson	10

FIELD-GOAL PERCENTAGE (MIN. 16 ATT.)

Mason Crosby	100.0
Jason Myers	100.0
Graham Gano	96.9

RUSHING

Most Attempts, Career

- 163 Edgar Bennett (10 games)
- Jim Taylor (7 games)
- 144 Dorsey Levens (14 games)

Most Attempts, Game

- Jim Taylor, at NYG, Dec. 30, 1962
 - Ryan Grant, vs. Sea., Jan. 12, 2008 Jim Taylor, vs. CleB, Jan. 2, 1966 Dorsey Levens, at SF, Jan. 11, 1998 Dorsey Levens, at SF, Jan. 3, 1999

Most Yards Rushing, Career

- Dorsey Levens (14 games)
 - 561 Edgar Bennett (10 games) James Starks (10 games)
- 523

Most Yards Rushing, Game

- Ryan Grant, vs. Sea., Jan. 12, 2008 (27 att.)
- Ahman Green, at Phi., Jan. 11, 2004 (25 att.) 156
- James Starks, at Phi., Jan. 9, 2011 (23 att.) 116 Dorsey Levens, at SF, Jan. 3, 1999 (27 att.)
- 114 Dorsey Levens, at SF, Jan. 11, 1998 (27 att.)

Longest Run From Scrimmage

- James Lofton, at DalC, Jan. 16, 1983 (TD)
- Eddie Lacy, at Ari., Jan. 16, 2016 61
- 49 Ahman Green, at StLR, Jan. 20, 2002

Most Games, 100 or More Yards Rushing, Career

- Dorsey Levens (14 games)
 - Paul Hornung (5 games)
 - Eddie Lacy (5 games)
 - Ryan Grant (6 games)
 - Edgar Bennett (7 games)
 - Ahman Green (7 games) Jim Taylor (7 games)
- James Starks (10 games)

Most Consec. Games, 100 or More Yards Rushing

- Dorsey Levens (1997)
- Seven times (last: Eddie Lacy, 2014)

Most Rushing Touchdowns, Career

- Edgar Bennett (10 games)
- 4 Dorsey Levens (14 games)
- John Kuhn (15 games) Aaron Jones (2 games)
- Paul Hornung (5 games)
- Ryan Grant (6 games)
 - Ahman Green (7 games)
 - Aaron Rodgers (19 games)

Most Rushing Touchdowns, Game

- Ryan Grant, vs. Sea., Jan 12, 2008 2 Elijah Pitts, vs. KC, Jan. 15, 1967
- Travis Williams, vs. LARm, Dec. 23, 1967
- Edgar Bennett, vs. SF, Jan. 4, 1997
 - Ahman Green, vs. Sea., Jan. 4, 2004
 - Ty Montgomery, at DalC, Jan. 15, 2017
 - Aaron Jones, vs. Sea., Jan. 12, 2020

Most Consecutive Games, Rushing for Touchdowns

- Paul Hornung (1965)
 - Edgar Bennett (1994-95)
 - Edgar Bennett (1996)
 - Dorsev Levens (1997)
 - DuJuan Harris (2012)
 - Aaron Jones (2019)

PASSING

Most Passes Completed, Career

- Brett Favre (22 games) 438
- 425 Aaron Rodgers (19 games)
- <u>13</u>0 Bart Starr (10 games)

Most Passes Completed, Game

- Aaron Rodgers, at Atl., Jan. 15, 2011 (36 att.) Aaron Rodgers, at SF, Jan. 19, 2020 (39 att.)
- Brett Favre, at DalC, Jan. 16, 1994 (45 att.) Aaron Rodgers, at Ari., Jan. 10, 2010 (42 att.) Aaron Rodgers, at DalC, Jan. 15, 2017 (43 att.)

Most Passes Attempted, Career

- 721 Brett Favre (22 games)
- Aaron Rodgers (19 games) 213 Bart Starr (10 games)

Most Passes Attempted, Game

- Aaron Rodgers, vs. NYG, Jan. 15, 2012 (26 comp.)
- Brett Favre, at DalC, Jan. 16, 1994 (28 comp.)
- Aaron Rodgers, at Atl., Jan. 22, 2017 (27 comp.)
- Brett Favre, at StLR, Jan. 20, 2002 (26 comp.) Aaron Rodgers, at Ari., Jan. 16, 2016 (24 comp.) Aaron Rodgers, at DalC, Jan. 15, 2017 (28 comp.)

Most Yards Passing, Career

- Brett Favre (22 games) 5.311
- 5.026 Aaron Rodgers (19 games)
- 1.753 Bart Starr (10 games)

Most Yards Passing, Game

- 423 Aaron Rodgers, at Ari., Jan. 10, 2010
- Aaron Rodgers, at Atl., Jan. 15, 2011 366
- 362 Aaron Rodgers, vs. NYG, Jan. 8, 2017 Aaron Rodgers, at DalC, Jan. 15, 2017 355
- 332 Lynn Dickey, at DalC, Jan. 16, 1983

Most Games, 300 or More Yards Passing, Career

- Aaron Rodgers (19 games)
- Brett Favre (22 games)
- Lynn Dickey (2 games) Bart Starr (10 games)

Most Consecutive Games, 300 or More Yards Passing

2 Aaron Rodgers, 2016

Most Touchdown Passes, Career

- Aaron Rodgers (19 games)
- Brett Favre (22 games)

15 Bart Starr (10 games) Most Touchdown Passes, Game

- 4 Bart Starr, at DalC, Jan. 1, 1967 Lvnn Dickey, vs. StLC, Jan. 8, 1983
 - Aaron Rodgers, at Ari., Jan. 10, 2010 Aaron Rodgers, vs. NYG, Jan. 8, 2017
- 11 times (last: Aaron Rodgers, at Atl., Jan. 22, 2017)

Most Consecutive Games, Touchdown Pass *18 Brett Favre (1995-98, 2001-04, 2007) (*NFL record now 20)

- - Aaron Rodgers (2010-16)
- 6 Bart Starr (1965-67) Most Passes Had Intercepted, Career

28 Brett Favre (22 games)

- Aaron Rodgers (19 games) 12
- 4 Arnie Herber (3 games)
- Irv Comp (1 game) Lynn Dickey (2 games)
- Bart Starr (10 games)

Most Passes Had Intercepted, Game

- *6 Brett Favre, at StLR, Jan. 20, 2002 (44 att.)
- Brett Favre, vs. Min., Jan. 9, 2005 (33 att.)
- Arnie Herber, vs. NYG, Dec. 10, 1939 (8 att.) Irv Comp, at NYG, Dec. 17, 1944 (10 att.)

Lynn Dickey, at DalC, Jan. 8, 1983 (36 att.) Longest Pass Completion

- Brett Favre to Donald Driver,
 - vs. NYG. Jan. 20, 2008 (TD)
- Brett Favre to Antonio Freeman,
 - vs. NE. Jan. 26, 1997 (TD)
 - Brett Favre to Robert Brooks,
- at DalC, Jan. 14, 1996 (TD) 66
 - Cecil Isbell to Wayland Becker. at NYG, Dec. 11, 1938
- 66 Brett Favre to Dorsev Levens.
- vs. Car., Jan. 12, 1997
- 65 Aaron Rodgers to Davante Adams, at SF, Jan. 19, 2020
 - Bart Starr to Boyd Dowler,
- vs. Oak., Jan. 14, 1968 (TD) Highest Completion Percentage, Career (Min. 50 att.)
- 64.30% Aaron Rodgers (425-661)
- 61.03% Bart Starr (130-213) 61.02% Lynn Dickey (36-59)

Highest Completion Percentage, Game (Min. 20 att.)

- 86.11% Aaron Rodgers, at Atl, Jan. 15, 2011 (31-36)
- 79.49% Aaron Rodgers, at SF, Jan. 19, 2020 (31-39)
- 78 26% Brett Favre, vs. Sea., Jan. 12, 2008 (18-23)
- 75.86% Brett Favre, vs. SF, Jan. 13, 2002 (22-29) 75.00% Brett Favre, at SF, Jan. 6, 1996 (21-28)
 - * NFL record ** Shares NFL record

RECEIVING

Most Receptions, Career

- Jordy Nelson (13 games)
- 50 Greg Jennings (10 games) 49 Donald Driver (15 games)
- 47 Randall Cobb (11 games)
- Antonio Freeman (14 games)

Most Receptions, Game

- Edgar Bennett, at DalC, Jan. 16, 1994 (53 yds.) Antonio Freeman, vs. Den., Jan. 25, 1998 (126 yds.) Jordy Nelson, vs. Pit., Feb. 6, 2011 (140 yds.) Davante Adams, at SF, Jan. 19, 2020 (138 yds.)
- (10 times, last: Davante Adams vs. Sea, Jan. 12, 2020, 160 vds.) (12 times, last: Jared Cook, at Atl., Jan. 22, 2017,

. 78 vds.) Most Consecutive Games, Reception

- 13 Dorsey Levens (1994-98, 2001)
- Antonio Freeman (1995-98, 2001)
 - Donald Driver (2002-04, 2007, 2009-11) Robert Brooks (1993-95, 1997-98)
- 11 Jordy Nelson (2010-14, 2016)
- 10 Grea Jenninas (2007, 2009-12)
- James Jones (2009-13, 2015) Carroll Dale (1965-67, 1972) 8
- Bubba Franks (2001-04, 2007)

Davante Adams (2014-16, 2019) Most Yards Receiving, Career

- 748 Antonio Freeman (14 games)
- 687 Davante Adams (8 games)
- 675 Donald Driver (15 games)

Most Yards Receiving, Game

- 160 Davante Adams, vs. Sea., Jan. 12, 2020 (8 rec.)
- 159 Jermichael Finley, at Ari., Jan. 10, 2010 (6 rec.)
- John Jefferson, vs. StLC, Jan. 8, 1983 (6 rec.) 148 145
- Jeff Janis, at Ari., Jan. 16, 2016 (7 rec.) 141 Donald Driver, vs. NYG, Jan. 20, 2008 (5 rec.)

Most Games, 100 or More Yards Receiving, Career

- Davante Adams (8 games)
 - 3 Greg Jennings (10 games) Robert Brooks (11 games)
 - Antonio Freeman (14 games)
 - Sterling Sharpe (2 games) Javon Walker (4 games)
 - Carroll Dale (8 games) Randall Cobb (11 games)

Most Consecutive Games, 100 or More Yards Receiving

- Sterling Sharpe (1993) Robert Brooks (1995)
 - Antonio Freeman (1997)

 - Javon Walker (2002-03)
 - Greg Jennings (2010)
 - Davante Adams (2019)
- Most Touchdown Receptions, Career
- Antonio Freeman (14 games)
 - Davante Adams (8 games) 6 Greg Jennings (10 games)
 - Boyd Dowler (10 games)
 - Randall Cobb (11 games)
 - Jordy Nelson (13 games)
 - Sterling Sharpe (2 games)
 - Max McGee (7 games)
 - Robert Brooks (11 games)
 - James Jones (13 games)



Most Touchdown Receptions, Game

- Sterling Sharpe, at Det., Jan. 8, 1994 Randall Cobb. vs. NYG. Jan. 8, 2017
 - Ron Kramer, at Phi., Dec. 26, 1960 Max McGee, vs. KC, Jan. 15, 1967 Boyd Dowler, vs. DalC, Dec. 31, 1967 John Jefferson, vs. StLC, Jan. 8, 1983 Robert Brooks, at DalC, Jan. 14, 1996 Antonio Freeman, vs. Den., Jan. 25, 1998 Antonio Freeman, at SF, Jan. 3, 1999 Antonio Freeman, at StLR, Jan. 20, 2002 Robert Ferguson, at Phi., Jan. 11, 2004 Greg Jennings, vs. Sea., Jan. 12, 2008

Davante Adams, vs. Sea., Jan. 12, 2020 Most Consecutive Games, Touchdown Reception

Greg Jennings, vs. Pit., Feb. 6, 2011

Jeff Janis, at Ari., Jan. 16, 2016

- Antonio Freeman (1997-98, 2001)
- James Jones (2009-10) Carroll Dale (1965-66)
 - Max McGee (1966)

 - Boyd Dowler (1967)
 - James Lofton (1982) Sterling Sharpe (1993)
 - Mark Chmura (1995)
 - Keith Jackson (1995) Antonio Freeman (1996)
 - John Kuhn (2011-12)
 - Randall Cobb (2014-15)
 - Jared Cook (2016)

INTERCEPTIONS BY

Most Interceptions By, Career

- Sam Shields (10 games) Joe Laws (4 games)
 - Eugene Robinson (6 games) Craig Newsome (7 games) Herb Adderley (9 games) Tramon Williams (15 games)
- Ha Ha Clinton-Dix (7 games) Tyrone Williams (10 games) Mike Prior (14 games)

Most Interceptions By, Game

- Joe Laws, at NYG, Dec. 17, 1944
- Charley Brock, vs. NYG, Dec. 10, 1939 Eugene Robinson, vs. SF, Jan. 4, 1997 Tramon Williams, at Atl., Jan. 15, 2011 Sam Shields, at ChiB, Jan. 23, 2011 Ha Ha Clinton-Dix, at Sea., Jan. 18, 2015

Most Consecutive Games, Interception

- Craig Newsome (1996)
 - Herb Adderley (1967) Terrell Buckley (1993) Eugene Robinson (1997)
 - Tramon Williams (2010) Sam Shields (2012) Damarious Randall (2015-16)

Longest Interception Return

- *101 George Teague, at Det., Jan. 8, 1994 (TD) 78 Damarious Randall, vs. NYG, Jan. 8, 2017
 - Tramon Williams, at Atl, Jan. 15, 2011 (TD) 70
 - 60
 - Herb Adderley, vs. Oak., Jan. 14, 1968 (TD) Eugene Robinson, at SF, Jan. 11, 1998

SCORING

Most Points, Career

- Mason Crosby (26 FG, 65 PAT) (20 games)
- Chris Jacke (15 FG, 28 PAT) (10 games)
- Antonio Freeman (12 TD) (14 games)

Most Points, Game

- Paul Hornung, vs. NYG, Dec. 31, 1961 19 (1 TD, 3 FG, 4 PAT)
 - Sterling Sharpe, at Det., Jan. 8, 1994 (3 TD) Ryan Grant, vs. Sea., Jan. 12, 2008 (3 TD) Randall Cobb, vs. NYG, Jan. 8, 2017 (3 TD)
 - Mason Crosby, vs. Sea., Jan. 18, 2015 (5 FG, 1 PAT)
 - ** Shares NFL record * NFI record

Most Consecutive Games Scoring

- Mason Crosby (2007, 2009-16, 2019)
- 10 Chris Jacke (1993-96)
 - Ryan Longwell (1997-98, 2001-04) Don Chandler (1965-67)

Most Touchdowns, Career

- 12 Antonio Freeman (14 games) John Kuhn (15 games)
- 6 Davante Adams (8 games) Greg Jennings (10 games) Dorsey Levens (14 games)

Most Touchdowns, Game

Sterling Sharpe, at Det., Jan. 8, 1994 Ryan Grant, vs. Sea., Jan. 12, 2008 Randall Cobb, vs. NYG, Jan. 8, 2017

Most Consecutive Games Scoring Touchdown

- Antonio Freeman (1997-98, 2001)
 - Antonio Freeman (1996) 3
- 18 times (last: Aaron Jones, 2019)

Most Field Goals Attempted, Career

- 29 Mason Crosby (20 games)
- 22 Chris Jacke (10 games)
- 21 Ryan Longwell (10 games) Most Field Goals Attempted, Game

- Jerry Kramer, at NYG, Dec. 30, 1962 5 Mason Crosby, at Sea., Jan. 18, 2015
- Don Chandler, vs. Oak., Jan. 14, 1968 Chris Jacke, vs. Det., Dec. 31, 1994 Chris Jacke, vs. Car., Jan. 12, 1997 Ryan Longwell, at SF, Jan. 11, 1998
- 3 Nine times (last: Ryan Longwell, vs. Sea, Jan. 4, 2004)

 Most Field Goals, Career

- 26 Mason Crosby (20 games)
- Chris Jacke (10 games) Ryan Longwell (10 games) Don Chandler (7 games)

Most Field Goals, Game

- Mason Crosby, at Sea., Jan. 18, 2015 Don Chandler, vs. Oak., Jan. 14, 1968 **5
- ##4 3 Paul Hornung, vs. NYG, Dec. 31, 1961 Jerry Kramer, at NYG, Dec. 30, 1962
 - Don Chandler, vs. CleB. Jan. 2, 1966 Chris Jacke, vs. Det., Dec. 31, 1994 Chris Jacke, vs. Car., Jan. 12, 1997 Ryan Longwell, at SF, Jan. 11, 1998

Most Consecutive Field Goals

- Mason Crosby (2010-16) *23
- 5 Don Chandler (1965) Chris Jacke (1996)
- Don Chandler (1967) Jan Stenerud (1982) Chris Jacke (1994) Chris Jacke (1995)
 - Ryan Longwell (1997-98) Ryan Longwell (1998-2001)

Longest Field Goal

- Mason Crosby, at DalC, Jan. 15, 2017 56
 - 51 Chris Jacke, vs. Det., Dec. 31, 1994 Mason Crosby, at DalC, Jan. 15, 2017
 - Chris Jacke, at DalC, Jan. 8, 1995 50
 - Mason Crosby, at Sea., Jan. 18, 2015 48 Mason Crosby, at Sea., Jan. 18, 2015

Most (One-Point) Points After Touchdown, Career

- 65 Mason Crosby (20 games)
- Chris Jacke (10 games)
- Don Chandler (7 games)

Most (One-Point) Points After Touchdown, Game

- Mason Crosby, vs. Sea., Jan. 12, 2008 6 Mason Crosby, at Ari., Jan. 10, 2010 Mason Crosby, at Atl., Jan. 15, 2011
- Don Chandler, vs. KC, Jan. 15, 1967 Jan Stenerud, vs. StLC, Jan. 8, 1983 Chris Jacke, vs. SF, Jan. 4, 1997 Mason Crosby, vs. NYG, Jan. 8, 2017
- Paul Hornung, vs. NYG, Dec. 31, 1961 Don Chandler, at DalC, Jan. 1, 1967 Don Chandler, vs. LARm, Dec. 23, 1967 Chris Jacke, at Det., Jan. 8, 1994 Chris Jacke, vs. Atl., Dec. 31, 1995 Mason Crosby, vs. Pit., Feb. 6, 2011 Mason Crosby, at SF, Jan. 12, 2013 Mason Crosby, at DalC, Jan. 15, 2017 Mason Crosby, vs. Sea., Jan. 12, 2020

Safeties

None

KICKOFF RETURNS

Most Kickoff Returns, Career

- Antonio Freeman (14 games) 20
- Randall Cobb (11 games) 12
- 11 Corev Harris (4 games)

Most Kickoff Returns, Game

- Del Rodgers, at DalC, Jan. 16, 1983 (148 vds.) Antonio Freeman, at DalC, Jan. 14, 1996 (148 yds.)
- Roell Preston, at SF, Jan. 3, 1999 (194 vds.) 6 Antonio Freeman, vs. Den., Jan. 25, 1998 (104 yds.)
- Corey Harris, at DalC, Jan. 8, 1995 (132 yds.) Tramon Williams, vs. Sea., Jan. 12, 2008 (111 yds.)

Most Kickoff Return Yards, Career

- Antonio Freeman (14 games)
- 277 Desmond Howard (3 games)
- 253 Corev Harris (4 games)

Most Kickoff Return Yards, Game 194

- Roell Preston, at SF, Jan. 3, 1999 (7 ret.) Desmond Howard, vs. NE. Jan. 26, 1997 (4 ret.)
- Antonio Freeman, at DalC, Jan. 14, 1996 (7 ret.) 148

Highest Average, Career (Min. 10 returns)

- Corey Harris (11-253) (4 games) 23.0
- 20.8 Najeh Davenport (10-208) (3 games)
- 20.7 Antonio Freeman (20-413) (14 games) Highest Average, Game (Min. 3 returns)

Desmond Howard, vs. NE, Jan. 26, 1997 (4-154) 38.5

- 29 7 Corey Harris, at Det., Jan. 8, 1994 (3-89)
- 27.7 Roell Preston, at SF, Jan. 3, 1999 (7-194)

Longest Kickoff Return

- 99 Desmond Howard, vs. NE, Jan. 26, 1997 (TD)
- 51 Corey Harris, at DalC, Jan. 8, 1995
- 49 Desmond Howard, vs. Car., Jan. 12, 1997 Tramon Williams, vs. NYG, Jan. 20, 2008

PUNTING

Most Punts, Game

- Donny Anderson, at DalC, Dec. 31, 1967 Ron Widby, at Was., Dec. 24, 1972
 - Tim Masthay, at ChiB, Jan. 23, 2011
- Tim Masthay, vs. Min., Jan. 5, 2013 Clarke Hinkle, vs. BosR, Dec. 13, 1936
- Craig Hentrich, vs. NE, Jan. 26, 1997 Josh Bidwell, at Phi., Jan. 11, 2004
- Six times (last: Jacob Schum, vs. NYG, Jan. 8, 2017)

Highest Gross Punting Average, Game (Min. 4 punts)

- Tim Masthay, at SF, Jan. 12, 2013 (4-188)
- 45.3 Tim Masthay, at Was., Jan. 10, 2016 (4-181) 45.2 Max McGee, at Phi., Dec. 26, 1960 (5-226)

Longest Punt

- 66 Jacob Schum, at DalC, Jan. 15, 2017
- 65 Tim Masthay, at ChiB, Jan. 23, 2011
- Boyd Dowler, vs. NYG, Dec. 31, 1961

PUNT RETURNS

Most Punt Returns, Career

- Willie Wood (10 games) 19
- 14 Robert Brooks (11 games)
- 11 Micah Hyde (8 games) 10
- Antonio Chatman (3 games) Antonio Freeman (14 games)

Most Punt Returns, Game

- Desmond Howard, vs. NE, Jan. 26, 1997 (90 vds.) Antonio Chatman, at Phi., Jan. 11, 2004 (27 yds.)
- Willie Wood, vs. Oak., Jan. 14, 1968 (35 yds.) Micah Hyde, vs. NYG, Jan. 8, 2017 (50 yds.)
- Irv Comp, at NYG, Dec. 17, 1944 (55 yds.) Willie Wood, vs. DalC, Dec. 31, 1967 (21 yds.) Antonio Freeman, at DalC, Jan. 14, 1996 (54 yds.) Randall Cobb, vs. Min., Jan. 5, 2013 (17 yds.)

* NFL record ** Shares NFL record ## Shares Super Bowl record

Most Punt Return Yards, Career

- 214 Robert Brooks (11 games)
- Desmond Howard (3 games)
- 143 Antonio Freeman (14 games)

Most Punt Return Yards, Game

- 117 Desmond Howard, vs. SF, Jan. 4, 1997 (2 ret.)
- Desmond Howard, vs. NE, Jan. 26, 1997 (6 ret.) Antonio Freeman, vs. Atl., Dec. 31, 1995 (3 ret.) 72
- Highest Punt Return Average, Career (Min. 9 returns)

Desmond Howard (9-210) (3 games) 23.3

- Robert Brooks (14-214) (11 games) 15.3
- 14.3 Antonio Freeman (10-143) (14 games)

Highest Punt Return Average, Game (Min. 3 returns)

- Antonio Freeman, vs. Atl., Dec. 31, 1995 (3-72) 24 በ
- 15.7 Robert Brooks, vs. TB, Jan. 4, 1998 (3-47) 15.0 Desmond Howard, vs. NE, Jan. 26, 1997 (6-90)

Longest Punt Return

- 76 Antonio Freeman, vs. Atl., Dec. 31, 1995 (TD)
- Desmond Howard, vs. SF, Jan. 4, 1997 (TD)
 Desmond Howard, vs. SF, Jan. 4, 1997 71
- 46

MISCELLANEOUS

Most Sacks, Career (Since 1982)

- Clay Matthews (15 games)
 - Reggie White (14 games) 8
 - Nick Perry (8 games)
 - 4.5 Julius Peppers (7 games)
 - Keith McKenzie (7 games) Sean Jones (8 games)

Most Sacks, Game (Since 1982)

Reggie White, vs. NE, Jan. 26, 1997 ##3 Reggie White, at Det., Jan. 8, 1994

Bryce Paup, vs. Det., Dec. 31, 1994 Sean Jones, vs. Atl., Dec. 31, 1995 Keith McKenzie, at SF, Jan. 11, 1998 Aaron Kampman, at Phi., Jan. 11, 2004 Clay Matthews, at Atl., Jan. 15, 2011 Clay Matthews, vs. Min., Jan. 5, 2013 Mike Neal, at Was., Jan. 10, 2016 Nick Perry, at Was., Jan. 10, 2016 Preston Smith, vs. Sea., Jan. 12, 2020

Za'Darius Smith, vs. Sea., Jan. 12, 2020 Blocked Kicks, Game

- Lon Evans, vs. BosR, Dec. 13, 1936 (FG, punt) Gary Lewis, vs. StLC, Jan. 8, 1983 (PAT, FG)
 - Ernie Smith, vs. BosR, Dec. 13, 1936 (punt) Lee McLaughlin, at ChiB, Dec. 14, 1941 (PAT) Henry Jordan, vs. CleB, Jan. 2, 1966 (FG) Dave Robinson, vs. LARm, Dec. 23, 1967 (FG) Bernardo Harris, at DalC, Jan. 14, 1996 (punt) Bob Kuberski, vs. TB, Jan. 4, 1998 (FG) Cletidus Hunt, vs. SF, Jan. 13, 2002 (FG) Brad Jones, vs. NYG, Jan. 15, 2012 (FG) Datone Jones, vs. DalC, Jan. 11, 2015 (FG)

GAMES

- Brett Favre (1993-98, 2001-04, 2007)
- Mason Crosby (2007, 2009-16, 2019) 20
- 19 Aaron Rodgers (2007, 2009-16, 2019)
- 16 William Henderson (1995-98, 2001-04)
- T.J. Lang (2009-16) 15
- Gilbert Brown (1993, 1995-98, 2001-03) Earl Dotson (1993, 1995-98, 2001-02) Donald Driver (2001-04, 2007, 2009-12) John Kuhn (2007, 2009-15) Clay Matthews (2009-16) Tramon Williams (2007, 2009-14, 2019)

TEAM RECORDS

all single-game records

NET YARDS GAINED

Most Yards Gained, Game

- at Arizona, Jan. 10, 2010 (89 ru., 404 pa.)
- 479 vs. Carolina, Jan. 12, 1997 (201 ru., 278 pa.)
 - at Dallas Cowboys, Jan. 16, 1983 (158 ru.. 308 pa.) at Atlanta, Jan. 15, 2011 (96 ru., 346 pa.) 442
- 416
 - vs. Dallas Cowboys, Jan. 11, 2015 (119 ru., 297 pa.)

Fewest Yards Gained, Game

- 195 vs. Dallas Cowbovs, Dec. 31, 1967 (80 ru., 115 pa.) vs. San Francisco, Jan. 4, 1997 (139 ru., 71 pa.) 210
- at Washington, Dec. 24, 1972 (78 ru., 133 pa.) 211

Butler

FIRST DOWNS

Most First Downs, Game

- at Arizona, Jan. 10, 2010 32
 - at Atlanta, Jan. 15, 2011
 - at Dallas Cowboys, Jan. 15, 2017 27 vs. Seattle, Jan. 12, 2008

 - vs. New York Giants, Jan. 15, 2012

Fewest First Downs, Game

- vs. Boston Redskins at New York, Dec. 13, 1936 10 vs. New York Giants. Dec. 10, 1939
- at Washington, Dec. 24, 1972
- at New York Giants. Dec. 17, 1944

RUSHING

Most Yards Gained Rushing, Game

- vs. Seattle, Jan. 12, 2008 (35 att.) 235
 - 223 at Philadelphia, Dec. 26, 1960 (42 att.)
 - 210 at Philadelphia, Jan. 11, 2004 (37 att.)

 - 204 vs. Cleveland Browns, Jan. 2, 1966 (47 att.)
 - vs. Carolina, Jan. 12, 1997 (45 att.) 201

Fewest Yards Gained Rushing, Game

- vs. New York Giants, Jan. 20, 2008 (14 att.)
- 31 at Dallas Cowboys, Jan. 16, 1994 (13 att.)
- at Chicago Bears, Dec. 14, 1941 (33 att.)

Super Bowl record ## Shares Super Bowl record

- vs. New York Giants, Dec. 10, 1939 (131 yds.)
- at New York Giants, Dec. 17, 1944 (162 yds.) vs. Cleveland Browns, Jan. 2, 1966 (204 yds.) 47

Fewest Rushing Attempts, Game

- at Dallas Cowboys, Jan. 14, 1996 (48 yds.)
- at Dallas Cowboys, Jan. 16, 1994 (31 yds.) vs. Pittsburgh, Feb. 6, 2011 (50 vds.)

PASSING

Most Passes Attempted, Game

- at Dallas Cowboys, Jan. 8, 1995 (21 comp.) vs. New York Giants, Jan. 15, 2012 (26 comp.)
 - at Dallas Cowboys, Jan. 16, 1994 (28 comp.) at Atlanta, Jan. 22, 2017 (27 comp.) 45

Fewest Passes Attempted, Game

- 10 vs. New York Giants, Dec. 10, 1939
 - at New York Giants, Dec. 17, 1944
- vs. San Francisco, Jan. 4, 1997

Most Passes Completed, Game

- at Atlanta, Jan. 15, 2011 (36 att.) at San Francisco, Jan. 19, 2020 (39 att.)
- at Dallas Cowboys, Jan. 16, 1994 (45 att.) at Arizona, Jan. 10, 2010 (42 att.)
- at Dallas Cowboys, Jan. 15, 2017 (43 att.)
- Fewest Passes Completed, Game
 - at New York Giants, Dec. 17, 1944
 - vs. New York Giants, Dec. 10, 1939
 - at New York Giants, Dec. 11, 1938

Most Net Yards Gained, Passing, Game

- 404 at Arizona, Jan. 10, 2010 (42-28-1, 4 TD) at Atlanta, Jan. 15, 2011 (36-31-0, 3 TD)
- vs. New York Giants, Jan. 8, 2017 (40-25-0, 4 TD)

Fewest Net Yards Gained, Passing, Game

- vs. San Francisco, Jan. 4, 1997
- at New York Giants, Dec. 17, 1944 at New York Giants, Dec. 30, 1962

Most Touchdowns, Passing, Game

- at Dallas Cowboys, Jan. 1, 1967
 - vs. St. Louis Cardinals, Jan. 8, 1983
 - at Arizona, Jan. 10, 2010
 - vs. New York Giants, Jan. 8, 2017 11 times (last: at Atlanta, Jan. 22, 2017)

Most Passes Had Intercepted, Game

- at St. Louis Rams, Jan. 20, 2002
- vs. Minnesota, Jan. 9, 2005
- vs. New York Giants, Dec. 10, 1939 at New York Giants, Dec. 17, 1944
 - at Dallas Cowboys, Jan. 8, 1983

SCORING

Most Points, Game

- at Atlanta, Jan. 15, 2011 (48-21) 48
- 45 at Arizona, Jan. 10, 2010 (45-51)
- vs. Seattle, Jan. 12, 2008 (42-20)
- vs. St. Louis Cardinals, Jan. 8, 1983 (41-16) 41
- vs. New York Giants, Jan. 8, 2017 (38-13)

Fewest Points, Game

- at Washington, Dec. 24, 1972 (16-3)
- vs. Atlanta, Jan. 4, 2003 (27-7)
- at Dallas Cowboys, Jan. 8, 1995 (35-9)

Largest Margin of Victory

- vs. New York Giants, Dec. 31, 1961 (37-0) vs. New York Giants, Dec. 10, 1939 (27-0)
- at Atlanta, Jan. 15, 2011 (48-21)
- vs. Kansas City, Jan. 15, 1967 (35-10)
- vs. St. Louis Cardinals, Jan. 8, 1983 (41-16)
 - vs. New York Giants, Jan. 8, 2017 (38-13)

Most Overall Touchdowns, Game

- 6 vs. Seattle, Jan. 12, 2008
 - at Arizona, Jan. 10, 2010 at Atlanta, Jan. 15, 2011
 - at Dallas Cowboys, Jan. 1, 1967
 - vs. Kansas City, Jan. 15, 1967
 - vs. St. Louis Cardinals, Jan. 8, 1983
 - vs. Atlanta, Dec. 31, 1995
 - vs. San Francisco, Jan. 4, 1997
 - vs. New York Giants, Jan. 8, 2017 10 times (last; vs. Seattle, Jan. 12, 2020)

Most Field Goals, Game

- at Seattle, Jan. 18, 2015
- ##4 vs. Oakland, Jan. 14, 1968
 - vs. New York Giants, Dec. 31, 1961
 - at New York Giants, Dec. 30, 1962 vs. Detroit. Dec. 31, 1994
 - vs. Carolina, Jan. 12, 1997
 - at San Francisco, Jan. 11, 1998

Most (One-Point) Points After Touchdown, Game

- vs. Seattle, Jan. 12, 2008
 - at Arizona, Jan. 10, 2010
 - at Atlanta, Jan. 15, 2011
- vs. Kansas City, Jan. 15, 1967 vs. St. Louis Cardinals, Jan. 8, 1983
- vs. San Francisco, Jan. 4, 1997
- vs. New York Giants, Jan. 8, 2017
- Nine times (last: vs. Seattle, Jan. 12, 2020)

Most Safeties

No individual safeties (one team safety, 1994)

PUNTING

Most Punts, Game

- at New York Giants, Dec. 17, 1944
- vs. Boston Redskins at New York, Dec. 13, 1936
 - vs. Dallas Cowboys, Dec. 31, 1967 at Washington, Dec. 24, 1972
 - at Chicago Bears, Jan. 23, 2011
- vs. Minnesota, Jan. 5, 2013

Fewest Punts, Game

- **0 at Atlanta, Jan. 15, 2011
 - vs. St. Louis Cardinals, Jan. 8, 1983
 - vs. Atlanta, Jan. 4, 2003
 - at Arizona, Jan. 10, 2010
 - vs. Carolina, Jan. 12, 1997
 - at San Francisco, Jan. 3, 1999
 - vs. New York Giants, Jan. 15, 2012
 - vs. Dallas Cowboys, Jan. 11, 2015
- at Atlanta, Jan. 22, 2017

Highest Gross Average, Game (Min. 4 punts)

- 47.0 at San Francisco, Jan. 12, 2013 (4-188)
- 45.3 at Washington, Jan. 10, 2016 (4-181)
- at Philadelphia, Dec. 26, 1960 (5-226)
 - ** Shares NFL record ## Shares Super Bowl record

PUNT RETURNS

Most Punt Returns, Game

- *8 at New York Giants, Dec. 17, 1944
- vs. Baltimore Colts. Dec. 26, 1965 ##6 vs. New England, Jan. 26, 1997
- at Philadelphia, Jan. 11, 2004
- vs. Boston Redskins at New York, Dec. 13, 1936
 - at Chicago Bears, Dec. 14, 1941
 - at Philadelphia, Dec. 26, 1960
 - vs. Dallas Cowboys, Dec. 31, 1967
 - vs. Oakland, Jan. 14, 1968
 - vs. New York Giants, Jan. 8, 2017

Most Yards, Punt Returns, Game

- 117 vs. San Francisco, Jan. 4, 1997 (3 returns)
 - at New York Giants, Dec. 17, 1944 (8 returns)
- #9n vs. New England, Jan. 26, 1997 (6 returns)

KICKOFF RETURNS

Most Kickoff Returns, Game

- at Dallas Cowboys, Jan. 16, 1983
 - at Dallas Cowbovs, Jan. 14, 1996
 - at San Francisco, Jan. 3, 1999
 - at St. Louis Rams, Jan. 20, 2002
 - at Dallas Cowboys, Jan. 1, 1967
 - at Dallas Cowboys, Jan. 16, 1994
 - at Dallas Cowboys, Jan. 8, 1995
 - vs. Denver, Jan. 25, 1998
 - vs. Seattle, Jan. 4, 2004
- at Arizona, Jan. 10, 2010

Most Yards, Kickoff Returns, Game

- 101 at San Francisco, Jan. 3, 1999 (7 returns)
- vs. New England, Jan. 26, 1997 (4 returns)
- at Dallas Cowboys, Jan. 16, 1983 (7 returns) at Dallas Cowboys, Jan. 14, 1996 (7 returns)
 - **PENALTIES**

Most Penalties, Game

- - at Dallas Cowboys, Jan. 14, 1996 vs. Dallas Cowboys, Jan. 11, 2015
 - at San Francisco, Jan. 11, 1998 9
 - vs. Denver, Jan. 25, 1998

Fewest Penalties, Game

- 1 vs. Oakland, Jan. 14, 1968
- vs. San Francisco, Jan. 4, 1997 at New York Giants, Dec. 11, 1938
- vs. Cleveland Browns, Jan. 2, 1966
- - at Dallas Cowboys, Jan. 1, 1967
 - vs. Dallas Cowboys, Dec. 31, 1967
 - at Philadelphia, Jan. 9, 2011
 - vs. Minnesota, Jan. 5, 2013

 - vs. New York Giants, Jan. 8, 2017

DEFENSIVE RECORDS

TOTAL YARDS ALLOWED

Fewest Net Yards Allowed, Game

- 116 vs. Boston Redskins at New York, Dec. 13, 1936
- vs. New York Giants, Dec. 31, 1961 161 vs. Cleveland Browns, Jan. 2, 1966

Most Net Yards Allowed, Game

- 579 at San Francisco, Jan. 12, 2013
- 531 at Arizona, Jan. 10, 2010 493 at Atlanta, Jan. 22, 2017

FIRST DOWNS

Fewest First Downs Allowed, Game

- 6 vs. New York Giants, Dec. 31, 1961
- 8 vs. Bos. Redskins at New York, Dec. 13, 1936
- vs. Cleveland Browns, Jan. 2, 1966
- vs. New York Giants, Dec. 10, 1939
- vs. Baltimore Colts, Dec. 26, 1965
- vs. Detroit, Dec. 31, 1994
- Most First Downs Allowed, Game

at Arizona, Jan. 10, 2010

- at Atlanta, Jan. 22, 2017
 - at San Francisco, Jan. 12, 2013
- 28 vs. St. Louis Cardinals, Jan. 8, 1983

RUSHING

Fewest Yards Allowed, Rushing, Game

- * -1 vs. Detroit, Dec. 31, 1994 (15 att.)
- 21 vs. Atlanta, Dec. 31, 1995 (10 att.)
- vs. Seattle, Jan. 12, 2008 (18 att.)
- 31 vs. New York Giants, Dec. 31, 1961 (14 att.) Most Yards Allowed, Rushing, Game

at San Francisco, Jan. 12, 2013 (43 att.)

- at San Francisco, Jan. 19, 2020 (42 att.)
- at Chicago Bears, Dec. 14, 1941 (48 att.)

PASSING

Fewest Opponent Passes Attempted, Game

- 8 at San Francisco, Jan. 19, 2020
- at Chicago Bears, Dec. 14, 1941 12 vs. Baltimore Colts, Dec. 26, 1965
- Most Opponent Passes Attempted, Game
 - at San Francisco, Jan. 6, 1996 (32 comp.)
 - vs. Atlanta, Dec. 31, 1995 (30 comp.) vs. St. Louis Cardinals, Jan. 8, 1983 (32 comp.) 51

Fewest Opponent Passes Completed, Game

- at Chicago Bears, Dec. 14, 1941 5 vs. Baltimore Colts, Dec. 26, 1965
 - at San Francisco, Jan. 19, 2020
 - vs. Boston Redskins at New York, Dec. 13, 1936 at Washington, Dec. 24, 1972
- Most Opponent Passes Completed, Game

vs. St. Louis Cardinals, Jan. 8, 1983 (51 att.)

- at San Francisco, Jan. 6, 1996 (65 att.)
- vs. Atlanta, Dec. 31, 1995 (54 att.)
- at Arizona, Jan. 10, 2010 (33 att.) at Washington, Jan. 10, 2016 (46 att.)

Fewest Opponent Net Yards, Passing, Game

- vs. Baltimore Colts, Dec. 26, 1965
 - at Chicago Bears, Dec. 14, 1941
- 69 at San Francisco, Jan. 19, 2020

Most Opponent Net Yards, Passing, Game 392

- at Atlanta, Jan. 22, 2017 at Arizona, Jan. 10, 2010
 - vs. St. Louis Cardinals, Jan. 8, 1983
- Most Opponent Touchdown Passes, Game

at Arizona, Jan. 10, 2010

- vs. Minnesota, Jan. 9, 2005 4
 - at Atlanta, Jan. 22, 2017
 - at Dallas Cowboys, Jan. 16, 1994
 - at San Francisco, Jan. 3, 1999
 - vs. New York Giants, Jan. 15, 2012
 - at Arizona, Jan. 16, 2016
 - at Dallas Cowboys, Jan. 15, 2017

* NFL record # Super Bowl record ## Shares Super Bowl record

Most Opponent Passes Intercepted

- vs. New York Giants. Dec. 10, 1939
- 4 at New York Giants, Dec. 17, 1944
- vs. New York Giants, Dec. 31, 1961
- vs. New England, Jan. 26, 1997
- at Seattle, Jan. 18, 2015
- vs. San Francisco, Jan. 4, 1997 at Chicago Bears, Jan. 23, 2011

SCORING

Most Points Allowed, Game

- at Arizona, Jan. 10, 2010 (51-45)
- at St. Louis Rams, Jan. 20, 2002 (45-17)
 - at San Francisco, Jan. 12, 2013 (45-31) at Atlanta, Jan. 22, 2017 (44-21)

Fewest Points Allowed, Game

- * * N vs. New York Giants. Dec. 10, 1939
 - vs. New York Giants, Dec. 31, 1961
 - vs. Boston Redskins at New York, Dec. 13, 1936
- at New York Giants, Dec. 17, 1944
 - at New York Giants, Dec. 30, 1962
 - vs. Los Angeles Rams, Dec. 23, 1967 vs. Tampa Bay, Jan. 4, 1998

Opponent Largest Margin of Victory

- 28 at St. Louis Rams, Jan. 20, 2002 (45-17)
- at Dallas Cowboys, Jan. 8, 1995 (35-9)
- at Atlanta, Jan. 22, 2017 (44-21)

Most Opponent Touchdowns Scored, Game

- at Arizona, Jan. 10, 2010
- at St. Louis Rams, Jan. 20, 2002
- at San Francisco, Jan. 12, 2013
 - at Atlanta, Jan. 22, 2017
- at Dallas Cowboys, Jan. 8, 1995 at Dallas Cowboys, Jan. 14, 1996
- 7 times (last: at San Francisco, Jan. 19, 2020

Most Opponent Field Goals Scored, Game

- at Washington, Dec. 24, 1972
 - at Dallas Cowboys, Jan. 16, 1983
 - at San Francisco, Jan. 3, 1999
 - vs. New York Giants, Jan. 20, 2008
 - vs. New York Giants, Jan. 15, 2012
 - vs. San Francisco, Jan. 5, 2014
 - at Dallas Cowboys, Jan. 15, 2017
 - at San Francisco, Jan. 19, 2020
- 12 times (last: vs. New York Giants, Jan. 8, 2017)

Most Opponent (One-Point) Points After TD, Game

- at St. Louis Rams, Jan. 20, 2002
 - at Arizona, Jan. 10, 2010
 - at San Francisco, Jan. 12, 2013
 - at Dallas Cowboys, Jan. 8, 1995
 - at Dallas Cowboys, Jan. 14, 1996
 - at Atlanta, Jan. 22, 2017
 - at Dallas Cowboys, Jan. 16, 1983
 - vs. Denver. Jan. 25, 1998
 - vs. Minnesota, Jan. 9, 2005
 - vs. New York Giants, Jan. 15, 2012
- at San Francisco, Jan. 19, 2020

Most Safeties, Game

1 vs. Detroit. Dec. 31, 1994

PUNTING

Most Opponent Punts, Game

- vs. Boston Redskins at New York, Dec. 13, 1936
 - at New York Giants, Dec. 17, 1944
- at Chicago Bears, Jan. 23, 2011 at New York Giants, Dec. 11, 1938
- - vs. Baltimore Colts, Dec. 26, 1965
 - vs. Dallas Cowboys, Dec. 31, 1967
 - vs. Detroit, Dec. 31, 1994
 - vs. New England, Jan. 26, 1997
 - vs. New York Giants, Jan. 8, 2017
 - at New York Giants, Dec. 30, 1962
- vs. Kansas Citv. Jan. 15, 1967
 - at Philadelphia, Jan. 11, 2004

Fewest Opponent Punts, Game

- vs. St. Louis Cardinals, Jan. 8, 1983
- at Arizona, Jan. 10, 2010
- vs. New York Giants, Jan. 15, 2012
 - vs. Dallas Cowboys, Jan. 11, 2015 at Dallas Cowboys, Jan. 15, 2017 at Atlanta, Jan. 22. 2017
 - at San Francisco, Jan. 19, 2020
- at Detroit, Jan. 8, 1994
- at Dallas Cowboys, Jan. 16, 1994
- at San Francisco, Jan. 3, 1999
 - vs. Pittsburgh, Feb. 6, 2011

 - at San Francisco, Jan. 12, 2013 vs. San Francisco, Jan. 5, 2014
 - at Arizona, Jan. 16, 2016
 - vs. Seattle, Jan. 12, 2020

Opponent Highest Gross Average, Game (Min. 4 Punts)

- at Washington, Jan. 10. 2016
 - vs. Minnesota, Jan. 5, 2013
- 46.5 at Washington, Dec. 24, 1972

PUNT RETURNS

Most Opponent Punt Returns, Game

- vs. Baltimore Colts. Dec. 26, 1965
 - vs. Boston Redskins at New York, Dec. 13, 1936
- vs. New England, Jan. 26, 1997 at Philadelphia, Jan. 11, 2004 vs. New York Giants, Jan. 20, 2008
 - at Chicago Bears, Jan. 23, 2011 vs. Pittsburgh, Feb. 6, 2011

Most Yards, Opponent Punt Returns, Game

- at Chicago Bears, Dec. 14, 1941 (3 returns)
- vs. Boston Redskins at New York, Dec. 13, 1936 (5 returns)

at Philadelphia, Jan. 9, 2011 (4 returns)

KICKOFF RETURNS Most Opponent Kickoff Returns, Game

- at Atlanta, Jan. 15, 2011 (232 vds.)
 - vs. Oakland, Jan. 14, 1968 (127 yds.)
 - vs. St. Louis Cardinals, Jan. 8, 1983 (178 vds.)
 - vs. Carolina, Jan. 12, 1997 (86 yds.)
 - vs. Seattle, Jan. 4, 2004 (98 vds.)
 - vs. Seattle, Jan. 12, 2008 (105 yds.) Nine times (last: vs. Pittsburgh, Feb. 6, 2011)

Most Yards, Opponent Kickoff Returns, Game

- 232 at Atlanta, Jan. 15, 2011 (8 returns)
- vs. Detroit. Dec. 31, 1994 (5 returns) 178 vs. St. Louis Cardinals, Jan. 8, 1983 (7 returns)
- **SACKS**

Most Sacks, Game (Since 1963)

- 8 at Philadelphia, Jan. 11, 2004
- vs. Kansas City, Jan. 15, 1967
- at Washington, Jan. 10, 2016 vs. Los Angeles Rams, Dec. 23, 1967
 - vs. St. Louis Cardinals, Jan. 8, 1983
- vs. New England Patriots, Jan. 26, 1997
- at Atlanta, Jan. 15, 2011 at Seattle, Jan. 18, 2015
- vs. Seattle, Jan. 12, 2020

PENALTIES

Most Opponent Penalties, Game

- at Chicago Bears, Dec. 14, 1941
- at New York Giants, Dec. 17, 1944
- 8 at San Francisco, Jan. 6, 1996 at San Francisco, Jan. 12, 2013

at Seattle, Jan. 18, 2015 Fewest Opponent Penalties, Game

- **0 at Philadelphia, Dec. 26, 1960
 - at New York Giants, Dec. 11, 1938
 - vs. New England, Jan. 26, 1997 vs. Seattle, Jan. 4, 2004
 - vs. San Francisco, Jan. 5, 2014
 - at San Francisco, Jan. 19, 2020 11 times (last: vs. New York Giants, Jan. 8, 2017)

PARTICIPATION - PLAYOFFS

Ca	areer	Green	n Bay	Ty Summers	2	0	2	0
Player GP	GS	<u>GP</u>	GS	Robert Tonyan		0	2	0
Davante Adams 8	7	8	7	Billy Turner		2	2	2
Jaire Alexander 2	2	2	2	M. Valdes-Scantling		0	2	0
Adrian Amos 3	2	2	2	: Jamaal Williams		0	2	0
Tavon Austin 3	2	0	0	Totals	129	73	117	64
Hunter Bradley 2	0	2	0	:				
Oren Burks2	0	2	0	:	<u>G</u>	ames	<u> </u>	
Kenny Clark 5	2	5	2	Coach	Career	9	reen E	<u>Bay</u>
Mason Crosby 20	0	20	0	: Matt LaFleur	7		2	
Rashan Gary 2	0	2	0	: Nathaniel Hackett	6		2	
Damon Harrison 1	1	0	0	: Shawn Mennenga	2		2	
Josh Jackson 1	0	1	0	: Mike Pettine	13		2	
Elgton Jenkins 2	2	2	2	Chris Gizzi	9		9	
Aaron Jones	2	2	2	: Luke Butkus	4		2	
Kingsley Keke 2	0	2	0	: Wendel Davis	2		2	
Kevin King 2	2	2	2	: Ryan Downard	2		2	
Tyler Lancaster 2	2	2	2	: Maurice Drayton	2		2	
Allen Lazard 2	2	2	2	Luke Getsy	9		9	
Marcedes Lewis 7	7	2	2	: Jerry Gray	13		0	
Corey Linsley 9	9	9	9	: Kevin Koger	2		2	
Dean Lowry 5	2	5	2	: Jerry Montgomery	7		7	
Lucas Patrick 2	0	2	0	: Kirk Olivadotti	6		2	
Will Redmond 2	0	2	0	: Justin Outten	7		2	
Aaron Rodgers 19	18	19	18	: Christian Parker	2		2	
Darnell Savage 2	2	2	2	: Ben Sirmans	5		5	
JK Scott 2	0	2	0	: Mike Smith	9		2	
Preston Smith 3	2	2	2	: Adam Stenavich	2		2	
Za'Darius Smith 3	3	2	2	: Rayna Stewart	2		2	
Jace Sternberger 2	1	2	1	: Jason Vrable	2		2	
Chandon Sullivan2	1	2	1	Totals	113		62	

PACKERS AMONG THE BEST IN THE POSTSEASON

Highlighted by 20 playoff appearances in the last 27 seasons (second only to New England's 21 trips for the most in the league over that span), including three trips to the Super Bowl, the Packers own the fourth-best postseason winning percentage in National Football League history. They have won 35 of 58 playoff games, starting with their first-ever postseason contest – the 1936 NFL Championship Game, a 21-6 victory over the Boston Redskins. The standings:

Franchise	W	<u>L</u>	<u>Pct</u>	<u>Pts</u>	<u>Орр</u>
*New England Patriots		21	.638	1,416	1202
Baltimore Ravens		10	.615	566	442
San Francisco 49ers		21	.604	1,348	1,108
Green Bay Packers	.35	23	.603	1,455	1,249
Pittsburgh Steelers	. 36	26	.581	1,478	1,349
*Oakland Raiders	. 25	19	.568	1,042	824
Dallas Cowboys	. 35	28	.556	1,477	1,230
Denver Broncos		19	.548	906	1,044
*Washington Redskins	. 23	20	.535	874	797
Carolina Panthers		8	.529	389	367
Philadelphia Eagles	. 23	23	.500	914	848
Jacksonville Jaguars	7	7	.500	337	357
New York Giants	. 24	25	.490	878	927
Miami Dolphins	. 20	21	.488	801	905
Seattle Seahawks	. 17	18	.486	807	762
New York Jets	. 12	13	.480	510	508
*Indianapolis Colts	. 23	25	.479	976	1,030
Buffalo Bills	. 15	17	.469	730	714
Chicago Bears	. 17	20	.459	775	763
*Los Āngeles Rams	. 22	26	.458	872	1,048
New Orleans Saints	. 10	12	.455	544	589
*Arizona Cardinals		9	.438	362	457
Tampa Bay Buccaneers	7	9	.438	261	302
*Tennessee Titans	. 17	22	.436	700	898
Atlanta Falcons	. 10	14	.417	543	592
Minnesota Vikings	. 21	30	.412	991	1,160
*Kansas City Chiefs	. 13	19	.406	657	712
*Los Angeles Chargers	. 12	18	.400	583	684
Houston Texans	4	6	.400	194	253
Cleveland Browns	. 12	20	.375	677	765
Detroit Lions	7	13	.350	419	499
Cincinnati Bengals	5	14	.263	336	433

*— Arizona totals include two games when franchise was in Chicago (won 28-21, lost 7-0) and three games when franchise was in St. Louis (lost 30-14, lost 35-23, lost 41-16); Indianapolis totals include 15 games when franchise was in Baltimore (won 8, lost 7, 264 points scored, 262 points allowed); Kansas Cfty totals include one game while franchise was Dallas Texans (won 20-17); Los Angeles Chargers totals include 27 games when franchise was in San Diego (won 11, lost 16, 516 points scored, 602 points allowed); Los Angeles Rams totals include one game when franchise was in Cleveland (won 15-14) and 10 games when franchise was in St. Louis (won 6, lost 4, 269 points scored, 247 points allowed); New England totals include two games when franchise was in Boston (won 26-8, lost 51-10); Oakland totals include 12 games when franchise was in Houston and known as the Oilers (won 9, lost 13, 371 points scored, 533 points allowed); Washington totals include one game when franchise was in Boston (lost 21-6).

ROSTER/ALPHABETICAL

34 Russell, Kelvárae CB 5-11 194 27 4 Notre Da 46 Samuels, Stanford CB 6-1 187 21 R Florida S 38 Weber, Mike RB 5-10 211 23 1 Ohio State 22 Williams, Dexter RB 5-11 212 24 2 Notre Da 88 Winfree, Juwann WR 6-1 210 24 2 Colorado 7 Winslow, Ryan P 6-5 219 26 1 Pittsburg Reserve/NFIN (1) 27 Taylor, Patrick RB 6-2 217 22 R Memphis Injured Reserve (11) 9 Adams, Montravius DL 6-4 304 25 4 Auburn 9 Adams, Montravius DL 6-4 304 25 4 Auburn 9 Bakhttari, David T 6-4 302 25 4	Charlotte, N.C. D1-
31 Amos, Adrian S 6-0 214 27 6 Penn State	
Barnes, Krys	Baitimore, wd. UFA-19 (UF
Barnes, Krys	
Black, Henry S 6-0 204 24 R Baylor	Bakersfield, Calif. FA-2
Boyle, Tim	Shreveport, La. FA-2
Braden	
Bradley, Hunter	Rockford, Mich. FA-2
Clark, Kenny	oi State Collierville, Tenn. D7b-
Crosby, Mason	
Dafney Dominique	Rialto, Calif. D1-
	Georgetown, Texas D6c-0
Garvin, Jonathan	
Gary, Rashan Gary, Gary	Lake Worth, Fla. D7b-2
Harrison Sr., Damon DL 6-3 339 32 9 William F	Paramus, N.J. D1a-
Hollman, Ka'dar	
Jenkins, Elgiton	Burlington, N.J. D6a-
	Corinth, Texas D2-
Keke, Kingsley	oi State Clarksdale, Miss. D2-
10	
88 Kirksey, Christian LB 6-2 235 28 7 lowa 95 Lancaster, Tyler DL 6-3 313 26 3 Northweit 13 Lazard, Allen WR 6-5 227 25 2 lows Stander 193 Lewis, Marcedes TE 6-6 267 36 15 UCLA 193 Linsley, Corey C 6-3 301 29 7 Olio Stander 10 Love, Jordan DB 6-6 296 26 5 Northweit 14 Lowry, Dean DL 6-6 296 26 5 Northweit 14 Lowry, Dean DL 6-6 296 25 Northweit 15 Patrick, Lucas G 6-3 23 240 22 R Minneso 16 Ramsey, Randy LB 6-3 233 25 1 Arkansas 16 Savage, Damell S 5-11 182 27 5 Mississi 12 Rodgers, Aaron	M Richmond, Texas D5-
Lancasier Tyler	on Oakland, Calif. D2a-
All Lazard, Allen	St. Louis, Mo. FA-2
1	Long Beach, Calif. FA-
Lowry, Dean DL 6-6 296 26 5 Northwest	
Martin, Kamal	
33 Nijman, Yosh T 6-7 3114 25 1 Virginia 1 2 Patrick, Lucas G 6-3 313 27 4 Duke 6 6 Ramsey, Randy LB 6-3 238 25 1 Arkansas 7 1 1 1 1 1 1 1 1 1 1 1 1 1 1 1 1 1 1	
22 Patrick, Lucas G 6-3 313 27 4 Duke	
66 Ramsey, Randy LB 6-3 238 25 1 Arkansas 5 Redmond, Will S 5-11 186 27 5 Mississir 2 Rodgers, Aaron QB 6-2 225 37 16 Callfornie 6 Savage, Darnell S 5-11 198 23 23 Maryland 6 Savage, Darnell S 5-11 198 23 24 Maryland 6 Scott, JK P 6-6 208 25 3 Alabama 6 Scott, JK P 6-6 208 25 3 Alabama 6 Scott, JK P 6-6 208 25 3 Alabama 6 Scott, JK P 6-6 208 25 3 Alabama 6 Scott, JK P 6-6 202 23 A Notreber 9 St. Bristing Med 5-2	Brentwood, N.J. FA-
55 Redmond, Will S 5-11 186 27 5 Mississis 6 Rodgers, Aaron G 6-4 307 23 R Michigan 6 Runyan, Jon G 6-4 307 23 R Michigan 6 Savage, Darnell S 5-11 198 23 2 Maryland 6 Scott, Vernon S 6-2 202 23 R TCU 1 Smith, ZarDarius LB 6-5 255 28 6 Kentucky 5 Smith, ZarDarius LB 6-6 272 28 6 Kentucky 5 Smith, ZarDarius LB 6-6 274 24 3 Indiana 7 Sternberger, Jace TE 6-4 212 28 6 Kentucky 4 Summers, Ty LB 6-1 241 25 2 TCU 5 Tonyan, Robert TE	Fort Lauderdale, Fla. FA-
2 Rodgers, Áaron QB 6-2 225 37 16 Californic G Runyan, Jon G 6-4 307 23 R Michigan 6 Savage, Damell S 5-11 198 23 2 Marylanch 6 Savage, Damell S 5-11 198 23 2 Marylanch 6 Scott, Wrono S 6-2 202 23 R TCU S 5-11 198 24 3 R Michigan 6 Scott, Vernon S 6-2 202 23 R TCU S 5 Smith, Za Darius LB 6-4 272 28 6 Kentucky 9 St. Brown, Equanimeous WR 6-5 265 28 6 Mississip 9 St. Brown, Equanimeous WR 6-5 214 24 3 Notre Da 7 Sternberger, Jace T 6-4 251 24 2 Texas Ab 9 Sullivan, Chandon CB 5-11 198 24 3 Georgia 1 Sullivan, Chandon CB 5-11 198 24 3 Georgia 1 Sullivan, Chandon CB 5-11 189 24 3 Georgia 1 Sullivan, Chandon CB 5-11 189 24 3 Georgia 1 Sullivan, Chandon CB 5-11 189 24 3 Georgia 1 Sullivan, Chandon CB 5-11 189 24 3 Georgia 1 Sullivan, Chandon CB 5-11 189 24 3 Georgia 1 Sullivan, Chandon CB 5-11 189 24 3 Georgia 1 Sullivan, Chandon CB 5-11 189 24 3 Georgia 1 Sullivan, Chandon CB 5-11 189 24 3 Georgia 1 Sullivan, Chandon CB 5-11 189 24 3 Georgia 1 Sullivan, Chandon CB 5-11 189 24 3 Georgia 1 Sullivan, Chandon CB 5-11 189 24 3 Georgia 1 Sullivan, Chandon CB 5-11 189 24 3 Georgia 1 Sullivan, Chandon CB 5-11 189 24 3 Georgia 1 Sullivan, Chandon CB 5-11 189 24 3 Georgia 1 Sullivan, Chandon CB 5-11 189 24 3 Georgia 1 Sullivan, Chandon CB 5-11 189 24 3 Georgia 1 Sullivan, Chandon CB 5-11 189 24 3 Georgia 1 Sullivan, Chandon CB 5-11 180 23 R Utch 180 25 Sullivan, Chandon CB 5-11 180 23 R Utch 180 25 Sullivan, Chandon CB 5-11 180 23 R Utch 180 29 Harris, De'Jon LB 6-5 229 23 R Utah Stat 180 29 Harris, De'Jon LB 6-5 287 23 R Utah Stat 180 29 Previoln, Willington DL 6-5 287 23 R Rutgers 18 Johnson, Zack G 6-6 301 23 R North Da 180 29 Previoln, Willington DL 6-5 287 23 R Rutgers 18 Price, Brian DL 6-3 322 26 S Texas-Sa 19 Rush, Anthony DL 6-4 361 24 2 Alabama 4 Russell, KeiVarae CB 5-11 194 27 A Norte Da 180 28 Williams, Daxter CB 5-11 194 27 A Norte Da 180 28 Williams, Daxter CB 5-11 194 27 A Norte Da 180 28 Williams, Daxter CB 5-10 211 23 D North Da 180 28 Williams, Daxter CB 5-11 212 24 2 Norte Da 180 28 Williams, Daxter CB 5-1	
66 Savage, Darmell S 6-4 307 23 R Michigan 66 Savage, Darmell S 5-11 198 23 2 Maryland 66 Savage, Darmell S 5-21 198 23 2 Maryland 67 Scott, Vernon S 6-2 202 23 R TCU 11 Smith, Preston L8 6-5 265 26 86 Mississis 15 Smith, Za'Darius LB 6-4 272 28 6 Mississis 16 St. Brown, Equanimeous WR 6-2 214 24 Notro 8 18 6-4 272 28 6 Mississis 8 18 18 6-4 272 28 6 Mississis 8 18 18 4 18 6-1 241 2 7 7 20 7 14 18 2 18 6-1 241 <td< td=""><td>Chico, Calif. D1-0</td></td<>	Chico, Calif. D1-0
66 Savage, Darnell S 5-11 198 23 2 Manyland 66 Scott, JK P 6-6 208 25 3 Alabama 66 Scott, Vernon S 6-2 202 23 R TCU 15 Smith, Preston L8 6-2 202 23 R TCU 15 Smith, Preston L8 6-2 272 28 6 Mississity 9 St. Brrown, Equanimeous WR 6-5 214 24 3 Notre Da 16 Stepnberger, Jace TE 6-4 316 23 R Indiana 19 Sullivan, Chandon CB 5-11 189 24 3 Georgia t 10 Sullivan, Robert TE 6-5 237 26 3 10 19 7 North Da 20 25 1 Ferris St. 5 10 20 7 North Da 20	Philadelphia, Pa. D6a-2
Scott, JK	Bear, Del. D1b-
Scott, Vernon S 6-2 202 23 R TCU	Denver, Colo. D5b-1
Smith, Za'Darius	Arlington, Texas D7a-2
9 St. Brown, Equanimeous WR 6-5 214 24 3 Notre Da 22 Stepaniak, Simon	oi State Stone Mountain, Ga. UFA-19 (WA
	Greenville, Ala. UFA-19 (BA
Sterinberger, Jace TE 6-4 25-1 24 2 Texas A8	
Sullivan, Chandon CR S-11 189 24 3 Georgia Summers, Ty LB 6-1 241 25 2 TCU	Hamilton, Ohio D6c-2
Summers, Ty	
Taylor, Malik WR 6-1 220 25 1 Ferris St.	
Tonyan, Robert TE 6-5 237 26 3 Indiana S Tonyan, Robert TT Turner, Billy G/T 6-5 310 29 7 North Da 33 Valdes-Scantling, Marquez WR 6-4 206 26 3 South Fic Wagner, Rick WT 6-6 315 31 8 Wiscons Williams, Jamaal RB 6-0 213 25 4 Brigham Practice Squad (16)	San Antonio, Texas D7-
77 Turner, Billy G/T 6-5 310 29 7 North Da 33 Valdes-Scantling, Marquez WR 6-4 206 26 3 South Flc Wagner, Rick T 6-6 315 31 8 Wiscoms 10 Williams, Jamaal RB 6-0 213 25 4 Brigham Practice Squad (16) Begelton, Reggie WR 6-0 200 27 1 Lamar Begelton, Reggie WR 6-0 200 27 1 Lamar Begelton, Reggie WR 6-0 201 23 R Utah Stat State Squad (16) Begelton, Reggie WR 6-0 201 27 1 Lamar Begelton, Reggie WR 6-0 201 27 1 Lamar Begelton, Reggie WR 6-0 201 23 R Utah Stat State Squad (16) Begelton, WR 6-0 201 27 1 Lamar Begelton, WR 6-6 301 23 R Utah Stat Squad (16) Begelton, WR 6-1 18 6-3 302 2 G Begrig WR 6-1 18 8 23 R Worth Da 18 8 20 R Worth Da 18	
National	
Magner, Rick	
Prectice Squad (16) WR 6-0 213 25 4 Brigham	
34 Begelton, Feggie WR 6-0 200 27 1 Lamar 36 Galeai, Tipa LB 6-5 229 23 R Utah State 39 Harris, De Jon LB 6-6 231 23 R Arkansas 38 Johnson, Zack G 6-6 301 23 R North Da 39 Molson, JJ K 5-11 180 23 R UCLA 30 Molson, JJ K 5-11 180 23 R UCLA 30 Price, Brian DL 6-3 246 23 2 Georgia 30 Price, Brian DL 6-3 322 26 3 Texas-Sa 78 Price, Brian DL 6-3 322 26 3 Texas-Sa 79 Rush, Anthony DL 6-4 361 24 2 Alabama 34 Russell, KelVarae CB 5-11 194 27 4 Notre Da 38 Weber, Mike RB 5-10 211 23 1 Ohio Stat 38 Weber, Mike RB 5-10 211 23 1 Ohio Stat 38 Winfree, Juwann WR 6-1 210 24 2 Notre Da 38 Winfree, Juwann WR 6-2 217 22 R Memphis Reserve/NFIN (1) 27 Taylor, Patrick RB 6-2 217 22 R Memphis Adams, Montravius Bakhtiari, David T 6-4 304 25 4 Auburn	
March Marc	
Samuels, Stanford Cale C	Beaumont, Texas FA-2
Harris, De'Jon LB 6-0 231 23 R Arkansas	
38	Marrero, La. FA-2
Molson, JJ K 5-11 180 23 R UCLA	
Nauta, Isaac TE 6-3 246 23 2 Georgia	Westmount, Quebec FA-2
	Bradenton, Fla. FA-2
1	Orange, N.J. FA-2
9 Rush, Anthony DL 6-4 361 24 2 Alabama 4 4 Russell, KeiVarae CB 5-11 194 27 4 Notre Da 6 Samuels, Stanford CB 6-1 187 21 R Floridas 1 100 1	
4 Russell, KeiVarae CB 5-11 194 27 4 Notre Da 6 Samuels, Stanford CB 6-1 187 21 R Florida S 8 Weber, Mike RB 5-10 211 23 1 Ohio Stat 2 Williams, Dexter RB 5-11 212 24 2 Notre Da 8 Winfree, Juwann WR 6-1 210 24 2 Colorado Winslow, Ryan P 6-5 219 26 1 Pittsburg (Secrete/NFIN (1) Taylor, Patrick RB 6-2 217 22 R Memphis (Secrete/NFIN (1) Taylor, Patrick RB 6-2 217 25 R Memphis (Secrete/NFIN (1) Taylor, Patrick RB 6-2 217 25 R Memphis (Secrete/NFIN (1) Taylor, Patrick RB 6-6 236 25 4 Auburn 19 Bakhtlari, David T 6-4 310 29 8 Colorado 7 Burgess, James LB 6-0 236 26 4 Louisville	
6 Samuels, Stanford CB 6-1 187 21 R Floridas 2 8 Weber, Mike RB 5-10 211 23 1 Ohio State 2 2 Williams, Dexter RB 5-11 212 24 2 Notre Da Winfree, Juwann WR 6-1 210 24 2 Colorado Winslow, Ryan P 6-5 219 26 1 Pittsburg 1 10 Seerve/NFIN (1) RB 6-2 217 22 R Memphis 1 10 Adams, Montravius DL 6-4 304 25 4 Auburn 9 Bakthtiari, David T 6-4 310 29 8 Colorado 7 Burgess, James LB 6-0 236 26 4 Louisville 1 10 Colorado 7 Burgess, James LB 6-0 236 26 4 Louisville 1 10 Colorado 7 Burgess, James LB 6-0 236 26 4 Louisville 1 10 Colorado 7 Burgess, James LB 6-0 236 26 4 Louisville 1 10 Colorado 7 Burgess, James LB 6-0 236 26 4 Louisville 1 10 Colorado 7 Burgess, James LB 6-0 236 26 4 Louisville 1 10 Colorado 7 Burgess, James LB 6-0 236 26 4 Louisville 1 10 Colorado 7	Birmingham Cary, N.C. W (CHI)-2
Weber, Mike RB 5-10 211 23 1 Ohio State	
Williams, Dexter RB 5-11 212 24 2 Notre Da	
8 Winfree, Juwann WR 6-1 210 24 2 Colorado Winslow, Ryan P 6-5 219 26 1 Pittsburg 10	
Winslow, Ryan	
Reserve/NFIN (1) 17 Taylor, Patrick RB 6-2 217 22 R Memphis 18 Faylor, Patrick RB 6-2 217 22 R Memphis 19 Adams, Montravius DL 6-4 304 25 4 Auburn 19 Bakhtiari, David T 6-4 310 29 8 Coloradlo 19 Burgess, James LB 6-0 236 26 4 Louisvalle	Englewood, N.J. FA-2 Wyndmoor, Pa. FA-2
njured Reserve (11) 0 Adams, Montravius DL 6-4 304 25 4 Auburn 9 Bakhtlari, David T 6-4 310 29 8 Colorado 7 Burgess, James LB 6-0 236 26 4 Louisville	Humble, Texas FA-
0 Adams, Montravius DL 6-4 304 25 4 Auburn 19 Bakhtiari, David T 6-4 310 29 8 Colorado 17 Burgess, James LB 6-0 236 26 4 Louisville	HUITIDIE, TEXAS FA-2
9 Bakhtiari, David T 6-4 310 29 8 Colorado 7 Burgess, James LB 6-0 236 26 4 Louisville	Vienna, Ga. D3-
7 Burgess, James LB 6-0 236 26 4 Louisville	San Mateo, Calif. D4a-
	Homestead, Fla. FA-2
	Folsom, Calif. D3-2
8 Ento, Kabion CB 6-1 187 25 1 Colorado	Pine Bluff, Ark. FA-
2 Ervin, Tyler RB 5-10 192 27 5 San Jose	State Colton, Calif. W (JAX)-
4 Greene, Raven S 5-11 197 25 3 James M	dison Virginia Beach, Va. FA-
5 Lovett, John TE 6-2 234 24 2 Princetor	Hyattsville, Md. W (KC)-2
5 Nickerson, Parry CB 5-10 182 26 3 Tulane	Harvey, La. FA-2
55 Taylor, Lane G 6-3 324 31 8 Oklahom	
3 Winn, Billy DL 6-4 305 31 8 Boise Sta	e Las Vegas, Nev. FA-2
teserve/Opt-Out (1) 1 Funchess, Devin WR 6-4 225 26 6 Michigan	

2							COLLEGE	HOMETOWN	HOW AC
6	Mason Crosby JK Scott	K P	6-1 6-6	207 208	36 25	14 3	Colorado Alabama	Georgetown, Texas Denver, Colo.	D6c- D5b-
}	Tim Boyle	QB	6-4	232	26	3	Eastern Kentucky	Middletown, Conn.	FA-
0	Jordan Love	QB		219	22	Ř	Utah State	Bakersfield, Calif.	D1-
2	Aaron Rodgers	QB	6-2	225	37	16	California	Chico, Calif.	D1-
3	Allen Lazard	WR	6-5	227	25	2	Iowa State	Urbandale, Iowa	FA-18 (PS-Ja:
6	Tavon Austin	WR		180	30	8	West Virginia	Baltimore, Md.	FA-
7	Davante Adams	WR		215	28	7	Fresno State	Palo Alto, Calif.	D2-
9	Equanimeous St. Brown	WR	6-5		24	3	Notre Dame	Anaheim, Calif.	D6-
0 3	Kevin King Jaire Alexander	CB CB	6-3 5-10		25 23	4	Washington Louisville	Oakland, Calif.	D2a- D1-
5	Will Redmond	S	5-10		27	5	Mississippi State	Charlotte, N.C. Memphis, Tenn.	FA-
6	Darnell Savage	S	5-11		23	2	Maryland	Bear, Del.	D1b-
8	AJ Dillon	RB	6-0		22	R	Boston College	Groton, Mass.	D2-
9	Ka'dar Hollman	CB	6-0		26	2	Toledo	Burlington, N.J.	D6a-
0	Jamaal Williams	RB	6-0	213	25	4	Brigham Young	Fontana, Calif.	D4b-
1	Adrian Amos	S	6-0		27	6	Penn State	Baltimore, Md.	UFA-19 (CF
3	Aaron Jones	RB	5-9		26	4	Texas-El Paso	El Paso, Texas	D5b-
6	Vernon Scott	S	6-2		23	R	TCU	Arlington, Texas	D7a-
7	Josh Jackson	CB	6-0 5-11		24	3	lowa	Corinth, Texas	D2-
9	Chandon Sullivan	CB			24	3	Georgia State	Winder, Ga.	FA-
1 2	Henry Black Oren Burks	S LB	6-0 6-3		24 25	R 3	Baylor Vanderbilt	Shreveport, La. Lorton, Va.	FA-: D3-
3	Hunter Bradley	LS	6-3		26	3	Mississippi State	Collierville, Tenn.	D7b-
4	Ty Summers	LB	6-1		25	2	TCU	San Antonio, Texas	D7-
9	Dominique Dafney	TE	6-2		23	Ŕ	Indiana State	West Des Moines, Iowa	FA-
1	Krys Barnes	LB	6-2		22	R	UCLA	Bakersfield, Calif.	FA-
2	Rashan Gary	LB	6-5		23	2	Michigan	Paramus, N.J.	D1a-
3	Jonathan Garvin	LB	6-4		21	R	Miami	Lake Worth, Fla.	D7b-
4	Kamal Martin	LB	6-3	240	22	R	Minnesota	Burnsville, Minn.	D5-
5	Za'Darius Smith	LB	6-4		28	6	Kentucky	Greenville, Ala.	UFA-19 (BA
6	Randy Ramsey	LB	6-3		25	1	Arkansas	Fort Lauderdale, Fla.	FA-
В	Christian Kirksey	LB	6-2		28	7	Iowa	St. Louis, Mo.	FA-
2	Lucas Patrick	G	6-3		27	4	Duke	Brentwood, Tenn.	FA-
3	Corey Linsley	C	6-3		29	7	Ohio State	Boardman, Ohio	D5a-
4	Ben Braden	G	6-6		26	2	Michigan	Rockford, Mich. West Allis, Wis.	FA-
1 2	Rick Wagner	T G	6-6 6-4		31 23	R	Wisconsin Indiana		FA-: D6c-:
3	Simon Stepaniak Yosh Nijman	T		314	25	1	Virginia Tech	Hamilton, Ohio Maplewood, N.J.	FA-
4	Elgton Jenkins	Ġ	6-5		25	2	Mississippi State	Clarksdale, Miss.	D2-
6	Jon Runyan	G	6-4		23	R	Michigan	Philadelphia, Pa.	D6a-
7	Billy Turner	G/T	6-5		29	7	North Dakota State	Arden Hills, Minn.	UFA-19 (DE
3	Marquez Valdes-Scantling		6-4		26	3	South Florida	St. Petersburg, Fla.	D5c-
5	Robert Tonyan	TE	6-5		26	3	Indiana State	McHenry, III.	FA-
6	Malik Taylor	WR	6-1	220	25	1	Ferris State	Montrose, Mich.	FA-
7	Jace Sternberger	TE	6-4	251	24	2	Texas A&M	Kingfisher, Okla.	D3-
9	Marcedes Lewis	TE	6-6		36	15	UCLA	Long Beach, Calif.	FA-
1	Preston Smith	LB		265	28	6	Mississippi State	Stone Mountain, Ga.	UFA-19 (WA
4	Dean Lowry	DL DL	6-6 6-3		26 26	5 3	Northwestern	Rockford, III.	D4b-
5 6	Tyler Lancaster Kingsley Keke	DL	6-3		26 24	2	Northwestern Texas A&M	Plainfield, III. Richmond, Texas	FA- D5-
17	Kenny Clark	DL	6-3		25	5	UCLA	Rialto, Calif.	D1-
8	Damon Harrison Sr.	DL	6-3		32	9	William Penn	Lake Charles, La.	W (SEA)-
ractica	Squad (16)								
iaciice	Ryan Winslow	Р	6-5	219	26	1	Pittsburgh	Wyndmoor, Pa.	FA-
	JJ Molson	K	5-11		23	Ř	UCLA	Westmount, Quebec	FA-
1	Seth Roberts	WR	6-2		29	6	West Alabama	Tallahassee, Fla.	FA-
2	Dexter Williams	RB	5-11		24	2	Notre Dame	Winter Garden, Fla.	D6b-
_	KeiVarae Russell	CB	5-11		27	4	Notre Dame	Everett, Wash.	FA-
4	B A*1 147 1			011	~~				
4 8	Mike Weber	RB	5-10		23	1	Ohio State	Detroit, Mich.	FA-
4 8 6	Stanford Samuels	CB	6-1	187	21	R	Florida State	Pembroke Pines, Fla.	FA- FA-
4 8 6 0	Stanford Samuels Tipa Galeai	CB LB	6-1 6-5	187 229	21 23	R R	Florida State Utah State	Pembroke Pines, Fla. Euless, Texas	FA- FA- FA-
4 8 6 0 9	Stanford Samuels Tipa Galeai De'Jon Harris	CB LB LB	6-1 6-5 6-0	187 229 231	21 23 23	R R R	Florida State Utah State Arkansas	Pembroke Pines, Fla. Euless, Texas Marrero, La.	FA-: FA-: FA-:
4 8 6 0 9	Stanford Samuels Tipa Galeai De'Jon Harris Zack Johnson	CB LB LB G	6-1 6-5 6-0 6-6	187 229 231 301	21 23 23 23	R R R	Florida State Utah State Arkansas North Dakota State	Pembroke Pines, Fla. Euless, Texas Marrero, La. Spring Lake Park, Minn.	FA-: FA-: FA-: FA-:
4 8 6 0 9 8	Stanford Samuels Tipa Galeai De'Jon Harris Zack Johnson Brian Price	CB LB LB G DL	6-1 6-5 6-0 6-6 6-3	187 229 231 301 322	21 23 23 23 23 26	R R R R	Florida State Utah State Arkansas North Dakota State Texas-San Antonio	Pembroke Pines, Fla. Euless, Texas Marrero, La. Spring Lake Park, Minn. Lafayette, Ind.	FA-: FA-: FA-: FA-: FA-:
4 8 6 0 9 8 8	Stanford Samuels Tipa Galeai De'Jon Harris Zack Johnson Brian Price Anthony Rush	CB LB LB G DL DL	6-1 6-5 6-0 6-6 6-3 6-4	187 229 231 301 322 361	21 23 23 23 26 24	R R R R 3	Florida State Utah State Arkansas North Dakota State Texas-San Antonio Alabama-Birmingham	Pembroke Pines, Fla. Euless, Texas Marrero, La. Spring Lake Park, Minn. Lafayette, Ind. Cary, N.C.	FA- FA- FA- FA- FA- W (CHI)-
4 8 6 0 9 8 8 8	Stanford Samuels Tipa Galeai De Jon Harris Zack Johnson Brian Price Anthony Rush Isaac Nauta	CB LB LB G DL DL TE	6-1 6-5 6-0 6-6 6-3 6-4 6-3	187 229 231 301 322 361 246	21 23 23 23 26 24 23	R R R R 3 2	Florida State Utah State Arkansas North Dakota State Texas-San Antonio Alabama-Birmingham Georgia	Pembroke Pines, Fla. Euless, Texas Marrero, La. Spring Lake Park, Minn. Lafayette, Ind. Cary, N.C. Bradenton, Fla.	FA- FA- FA- FA- FA- W (CHI)- FA-
4 8 6 0 9 8 8 8 9 2 4	Stanford Samuels Tipa Galeai De'Jon Harris Zack Johnson Brian Price Anthony Rush Isaac Nauta Reggie Begelton	CB LB G DL DL TE WR	6-1 6-5 6-0 6-6 6-3 6-4 6-3 6-0	187 229 231 301 322 361 246 200	21 23 23 23 26 24 23 27	R R R R 3 2 2	Florida State Utah State Arkansas North Dakota State Texas-San Antonio Alabama-Birmingham Georgia Lamar	Pembroke Pines, Fla. Euless, Texas Marrero, La. Spring Lake Park, Minn. Lafayette, Ind. Cary, N.C. Bradenton, Fla. Beaumont, Texas	FA- FA- FA- FA- W (CHI)- FA- FA-
4 8 6 0 9 8 8 8 9 2 4	Stanford Samuels Tipa Galeai De Jon Harris Zack Johnson Brian Price Anthony Rush Isaac Nauta	CB LB LB G DL DL TE	6-1 6-5 6-0 6-6 6-3 6-4 6-3	187 229 231 301 322 361 246 200 210	21 23 23 23 26 24 23	R R R R 3 2	Florida State Utah State Arkansas North Dakota State Texas-San Antonio Alabama-Birmingham Georgia	Pembroke Pines, Fla. Euless, Texas Marrero, La. Spring Lake Park, Minn. Lafayette, Ind. Cary, N.C. Bradenton, Fla.	FA- FA- FA- FA- FA- W (CHI)- FA- FA-
4 8 6 0 9 8 8 8 9 9 eserve	Stanford Samuels Tipa Galeai De'Jon Harris Zack Johnson Brian Price Anthony Rush Isaac Nauta Reggie Begelton Juwann Winfree	CB LB CB DL DL TE WR WR	6-1 6-5 6-0 6-6 6-3 6-4 6-3 6-0 6-1 6-5	187 229 231 301 322 361 246 200 210	21 23 23 23 26 24 23 27 24	R R R R 3 2 2 1	Florida State Utah State Arkansas North Dakota State Texas-San Antonio Alabama-Birmingham Georgia Lamar Colorado	Pembroke Pines, Fla. Euless, Texas Marrero, La. Spring Lake Park, Minn. Lafayette, Ind. Cary, N.C. Bradenton, Fla. Beaumont, Texas Englewood, N.J.	FA- FA- FA- FA- W (CHI)- FA- FA- FA-
4 8 6 0 9 8 8 9 2 4 8 9 eserve 7	Stanford Samuels Tipa Galeai De Jon Harris Zack Johnson Brian Price Anthony Rush Isaac Nauta Reggie Begelton Juwann Winfree Willington Previlon 2/MFIN (1) Patrick Taylor	CB LB G DL DL TE WR WR DL	6-1 6-5 6-0 6-6 6-3 6-4 6-3 6-0 6-1 6-5	187 229 231 301 322 361 246 200 210 287	21 23 23 26 24 23 27 24 23	R R R R 3 2 2 1 2 R	Florida State Utda State Utda State Arkansas North Dakota State Texas-San Antonio Alabama-Birmingham Georgia Colorado Rutgers	Pembroke Pines, Fla. Euless, Texas Marrero, La. Spring Lake Park, Minn. Lafayette, Ind. Cary, N.C. Bradenton, Fla. Beaumont, Texas Englewood, N.J. Orange, N.J.	FA- FA- FA- FA- W (CHI)- FA- FA- FA-
4 8 6 0 9 8 8 8 9 2 4 4 8 8 9 9 6 6 6 7 7	Stanford Samuels Tipa Galeai De'Jon Harris Zack Johnson Brian Price Anthony Rush Isaac Nauta Reggie Begelton Juwann Winfree Willington Previlon PATRIN (1) PATRICK Taylor Reserve (11) Raven Greene	CB LB G DL TE WR WR DL	6-1 6-5 6-0 6-6 6-3 6-4 6-3 6-0 6-1 6-5	187 229 231 301 322 361 246 200 210 287 217	21 23 23 26 24 23 27 24 23 27 24 23	R R R R 3 2 2 1 1 2 R	Florida State Utlah State Utlah State Arkansas North Dakota State Texas-San Antonio Alabama-Birmingham Georgia Lamar Colorado Rutgers Memphis James Madison	Pembroke Pines, Fla. Euless, Texas Marrero, La. Spring Lake Park, Minn. Lafayette, Ind. Cary, N.C. Bradenton, Fla. Beaumont, Texas Englewood, N.J. Orange, N.J. Humble, Texas	FA- FA- FA- FA- FA- W (CHI)- FA- FA- FA- FA-
4 8 6 0 9 8 8 8 9 9 2 4 4 8 8 9 9 6 8 8 9 9 7 7 8 8 8 9 9 9 9 9 9 9 9 9 9 9	Stanford Samuels Tipa Galeai De Jon Harris Zack Johnson Brian Price Anthony Rush Isaac Nauta Reggie Begelton Juwann Winfree Willington Previlon Patrick Taylor Reserve (11) Raven Greene Tyler Ervin	CB LB CB DL DL TE WR WR DL	6-1 6-5 6-0 6-6 6-3 6-4 6-3 6-0 6-1 6-5 6-2	187 229 231 301 322 361 246 200 210 287 217	21 23 23 26 24 23 27 24 23 27 24 23	R R R R R 3 2 2 1 2 R	Florida State Utlah State Utlah State Arkansas North Dakota State Texas-San Antonio Alabama-Birmingham Georgia Lamar Colorado Rutgers Memphis James Madison San Jose State	Pembroke Pines, Fla. Euless, Texas Marrero, La. Spring Lake Park, Minn. Lafayette, Ind. Cary, N.C. Bradenton, Fla. Beaumont, Texas Englewood, N.J. Orange, N.J. Humble, Texas Virginia Beach, Va. Colton, Calif.	FA- FA- FA- FA- FA- W (CHI)- FA- FA- FA- FA- FA- FA- W (JAX)-
4 8 6 0 9 8 8 8 9 2 4 4 8 9 eserve 7 ijured l 4 2	Stanford Samuels Tipa Galeai De Jon Harris Zack Johnson Brian Price Anthony Rush Isaac Nauta Reggie Begelton Juwann Winfree Willington Previlon E/NFIN (1) Patrick Taylor Reserve (11) Raven Greene Tyler Ervin Parry Nickerson	CB LB CB DL TE WR WR DL	6-1 6-5 6-0 6-6 6-3 6-4 6-3 6-0 6-1 6-5 6-2 5-11 5-10 5-10	187 229 231 301 322 361 246 200 210 287 217	21 23 23 26 24 23 27 24 23 27 24 23 27 27 26 27 26 27 26	R R R R R 3 2 2 1 2 R	Florida State Utlah State Utlah State Arkansas North Dakota State Texas-San Antonio Alabama-Birmingham Georgia Lamar Colorado Rutgers Memphis James Madison San Jose State Tullane	Pembroke Pines, Fla. Euless, Texas Marrero, La. Spring Lake Park, Minn. Lafayette, Ind. Cary, N.C. Bradenton, Fla. Beaumont, Texas Englewood, N.J. Orange, N.J. Humble, Texas Virginia Beach, Va. Colton, Calif. Harvey, La.	FA- FA- FA- FA- FA- W (CHI)- FA- FA- FA- FA- FA- W (JAX)- FA-
4 8 6 0 9 9 8 8 9 2 4 4 8 8 9 9 7 reserve 7	Stanford Samuels Tipa Galeai De'Jon Harris Zack Johnson Brian Price Anthony Rush Isaac Nauta Reggie Begelton Juwann Winfree Willington Previlon 2/NFIN (1) Patrick Taylor Reserve (11) Raven Greene Tyler Ervin Parry Nickerson John Lovett	CB LB CB DL TE WR WR DL RB SRB CB TE	6-1 6-5 6-0 6-6 6-3 6-4 6-3 6-0 6-1 6-5 6-2 5-11 5-10 6-2	187 229 231 301 322 361 246 200 210 287 217	21 23 23 23 26 24 23 27 24 23 22 25 27 26 24 23 27 24 23	R R R R R R R R R R R R R R R R R R R	Florida State Utlah State Utlah State Arkansas North Dakota State Texas-San Antonio Alabama-Birmingham Georgia Lamar Colorado Rutgers Memphis James Madison San Jose State Tulane	Pembroke Pines, Fla. Euless, Texas Marrero, La. Spring Lake Park, Minn. Lafayette, Ind. Cary, N.C. Bradenton, Fla. Beaumont, Texas Englewood, N.J. Orange, N.J. Virginia Beach, Va. Colton, Calif. Harvey, La. Hyattsville, Md.	FA- FA- FA- FA- FA- W (CHI)- FA- FA- FA- FA- FA- W (JAX)- FA- W (KC)-
4 4 8 8 6 6 0 9 9 8 8 8 8 8 9 9 2 2 4 4 8 8 8 9 9 9 9 9 9 9 9 9 9 9 9 9 9 9	Stanford Samuels Tipa Galeai De Jon Harris Zack Johnson Brian Price Anthony Rush Isaac Nauta Reggie Begelton Juwann Winfree Willington Previlon //NFIN (1) Patrick Taylor Reserve (11) Raven Greene Tyler Ervin Parry Nickerson John Lovett Kabion Ento	CB LB CDL DL TE WR DL RB SRB CB TE CB	6-1 6-5 6-0 6-6 6-3 6-4 6-3 6-0 6-1 6-5 6-2 5-11 5-10 6-2 6-2	187 229 231 301 322 361 246 200 210 287 217 197 192 182 234 187	21 23 23 23 26 24 23 27 24 23 22 25 27 26 24 23 27 24 23 27 24 23 25 27 24 25 27 27 27 27 27 27 27 27 27 27 27 27 27	R R R R R 3 2 2 1 1 2 R R S 3 2 2 1	Florida State Utlah State Utlah State Arkansas North Dakota State Texas-San Antonio Alabama-Birmingham Georgia Lamar Colorado Rutgers Memphis James Madison San Jose State Tulane Princeton Colorado	Pembroke Pines, Fla. Euless, Texas Marrero, La. Spring Lake Park, Minn. Lafayette, Ind. Cary, N.C. Bradenton, Fla. Beaumont, Texas Englewood, N.J. Orange, N.J. Humble, Texas Virginia Beach, Va. Colton, Calif. Harvey, La. Hyattsville, Md. Pine Bluff, Ark.	FA- FA- FA- FA- FA- W (CHI)- FA- FA- FA- FA- W (JAX)- FA- W (KC)-
4 4 4 8 8 6 6 0 0 9 9 9 8 8 8 8 8 9 9 2 2 4 4 8 8 8 9 9 9 9 9 9 9 9 9 9 9 9 9 9 9	Stanford Samuels Tipa Galeai De'Jon Harris Zack Johnson Brian Price Anthony Rush Isaac Nauta Reggie Begelton Juwann Winfree Willington Previlon Patrick Taylor Reserve (11) Raven Greene Tyler Ervin Parry Nickerson John Lovett Kablon Ento James Burgess	CB LB LB G DL TE WR WR DL RB S RB CB TE CB LB	6-1 6-5 6-0 6-6 6-3 6-4 6-3 6-0 6-1 6-5 6-2 5-10 6-2 6-1 6-2 6-1 6-6	187 229 231 301 322 361 246 200 210 287 217 197 192 182 234 187 236	21 23 23 23 26 24 23 27 24 23 27 24 23 27 26 24 23 27 26 27 26 27 26 27 26 27 26 27 27 26 27 27 27 27 27 27 27 27 27 27 27 27 27	R R R R 3 2 2 1 2 R R S 5 3 2 1 4	Florida State Utlah State Utlah State Arkansas North Dakota State Texas-San Antonio Alabama-Birmingham Georgia Lamar Colorado Rutgers Memphis James Madison San Jose State Tulane Princeton Colorado Louisville	Pembroke Pines, Fla. Euless, Texas Marrero, La. Spring Lake Park, Minn. Lafayette, Ind. Cary, N.C. Bradenton, Fla. Beaumont, Texas Englewood, N.J. Orange, N.J. Humble, Texas Virginia Beach, Va. Colton, Calif. Harvey, La. Hyattsville, Md. Pine Bluff, Ark. Homestead, Fla.	FA-
4 4 8 8 6 6 0 0 9 9 8 8 8 8 8 9 9 9 2 2 4 4 4 4 4 4 4 2 2 5 5 5 5 8 8 8 7 7 5 5	Stanford Samuels Tipa Galeai De Jon Harris Zack Johnson Brian Price Anthony Rush Isaac Nauta Reggie Begelton Juwann Winfree Willington Previlon Patrick Taylor Reserve (11) Raven Greene Tyler Ervin Parry Nickerson John Lovett Kabion Entoes Lame Taylor	CB LB LB G DL TE WR WR DL RB S RB CB TE CB LB G	6-1 6-5 6-0 6-6 6-3 6-4 6-3 6-1 6-5 6-2 5-11 5-10 6-2 6-1 6-0 6-3	187 229 231 301 322 361 246 200 210 287 217 197 192 182 234 187 236 324	21 23 23 23 26 24 23 27 24 23 27 24 23 27 26 24 23 27 26 27 26 27 27 27 27 27 27 27 27 27 27 27 27 27	R R R R 3 2 2 1 2 R R S 5 3 2 1 4 8 8	Florida State Utlah State Utlah State Utlah State Arkansas North Dakota State Texas-San Antonio Alabama-Birmingham Georgia Lamar Colorado Rutgers Memphis James Madison San Jose State Tulane Princeton Colorado Louisville Oklahoma State	Pembroke Pines, Fla. Euless, Texas Marrero, La. Spring Lake Park, Minn. Lafayette, Ind. Cary, N.C. Bradenton, Fla. Beaumont, Texas Englewood, N.J. Orange, N.J. Humble, Texas Virginia Beach, Va. Colton, Calif. Harvey, La. Hyattsville, Md. Pine Bluff, Ark. Homestead, Fla. Arlington, Texas	FA- FA- FA- FA- FA- FA- FA- FA- FA- W (JAX)- FA- W (KC)- FA- FA- FA- FA- FA-
4 4 8 8 6 0 0 9 9 8 8 8 8 8 9 9 2 2 4 4 8 8 8 9 9 2 2 4 4 4 2 5 5 5 5 8 8 7 7 7 5 9 9	Stanford Samuels Tipa Galeai De Jon Harris Zack Johnson Brian Price Anthony Rush Isaac Nauta Reggie Begelton Juwann Winfree Willington Previlon E/NFIN (1) Patrick Taylor Reserve (11) Raven Greene Tyler Ervin Parry Nickerson John Lovett Kabion Ento James Burgess Lane Taylor David Bakhtlari	CB LB LB G DL TE WR WR DL S RB CB TCB LB G T	6-1 6-5 6-0 6-6 6-3 6-4 6-3 6-1 6-5 6-2 5-11 5-10 6-2 6-1 6-3 6-4	187 229 231 301 322 361 246 200 210 287 217 197 192 182 234 187 236 324 310	21 23 23 23 26 24 23 27 24 23 22 25 27 26 24 23 23 22 22 25 26 24 23 23 23 26 24 23 27 27 26 27 27 27 27 27 27 27 27 27 27 27 27 27	R R R R 3 2 2 1 2 R R S 5 3 2 2 1 4 8 8 8	Florida State Utlah State Utlah State Utlah State Arkansas North Dakota State Texas-San Antonio Alabama-Birmingham Georgia Lamar Colorado Rutgers Memphis James Madison San Jose State Tulane Princeton Colorado Louisville Oklahoma State Colorado	Pembroke Pines, Fla. Euless, Texas Marrero, La. Spring Lake Park, Minn. Lafayette, Ind. Cary, N.C. Bradenton, Fla. Beaumont, Texas Englewood, N.J. Orange, N.J. Humble, Texas Virginia Beach, Va. Colton, Calif. Harvey, La. Hyattsville, Md. Pine Bluff, Ark. Homestead, Fla. Arlington, Texas San Mateo, Calif.	FA-
4 8 8 6 6 0 9 9 8 8 8 8 9 9 2 2 4 4 8 8 8 9 9 2 2 4 4 8 8 7 7 1 1 1 1 1 1 1 1 1 1 1 1 1 1 1 1	Stanford Samuels Tipa Galeai De Jon Harris Zack Johnson Brian Price Anthony Rush Isaac Nauta Reggie Begelton Juwann Winfree Willington Previlon Z/NFIN (1) Patrick Taylor Reserve (11) Raven Greene Tyler Ervin Parry Nickerson John Lovett Kabion Ento James Burgess Lane Taylor David Bakhtlari Josiah Deguara	CB LB LB GD DL TE WR DL RB CB TE CB CB TT TE	6-1 6-5 6-0 6-6 6-3 6-0 6-1 6-5 6-2 5-11 5-10 6-2 6-1 6-3 6-4 6-3 6-4 6-3 6-4 6-4 6-3	187 229 231 301 322 361 246 200 287 217 197 192 182 234 187 236 324 310 238	21 23 23 23 26 24 22 27 24 23 27 24 23 27 24 23 27 24 23 3 27 26 26 26 27 27 26 27 27 27 27 27 27 27 27 27 27 27 27 27	R R R R 3 2 2 1 1 2 R R S 5 3 2 1 1 4 8 8 R R	Florida State Utlah State Utlah State Utlah State Arkansas North Dakota State Texas-San Antonio Alabama-Birmingham Georgia Lamar Colorado Rutgers Memphis James Madison San Jose State Tulane Princeton Colorado	Pembroke Pines, Fla. Euless, Texas Marrero, La. Spring Lake Park, Minn. Lafayette, Ind. Cary, N.C. Bradenton, Fla. Beaumont, Texas Englewood, N.J. Orange, N.J. Humble, Texas Virginia Beach, Va. Colton, Calif. Harvey, La. Hyuttsville, Md. Pine Bluff, Ark. Homestead, Fla. Arlington, Texas San Mateo, Calif. Folsom, Calif. Folsom, Calif.	FA- FA- FA- FA- FA- FA- FA- FA- FA- FA-
4 4 8 8 6 0 0 9 9 8 8 8 8 8 9 9 2 2 4 4 8 8 8 9 9 2 2 4 4 4 2 5 5 5 5 8 8 7 7 7 5 9 9	Stanford Samuels Tipa Galeai De Jon Harris Zack Johnson Brian Price Anthony Rush Isaac Nauta Reggie Begelton Juwann Winfree Willington Previlon E/NFIN (1) Patrick Taylor Reserve (11) Raven Greene Tyler Ervin Parry Nickerson John Lovett Kabion Ento James Burgess Lane Taylor David Bakhtlari	CB LB LB G DL TE WR WR DL S RB CB TCB LB G T	6-1 6-5 6-0 6-6 6-3 6-0 6-1 6-5 6-2 5-11 5-10 6-2 6-1 6-3 6-4 6-3 6-4 6-3 6-4 6-3 6-4 6-3 6-4 6-3 6-4 6-5	187 229 231 301 322 361 246 200 210 287 217 197 192 182 234 187 236 324 310	21 23 23 23 26 24 23 27 24 23 22 25 27 26 24 23 23 22 22 25 26 24 23 23 23 26 24 23 27 27 26 27 27 27 27 27 27 27 27 27 27 27 27 27	R R R R 3 2 2 1 2 R R S 5 3 2 2 1 4 8 8 8	Florida State Utlah State Utlah State Utlah State Arkansas North Dakota State Texas-San Antonio Alabama-Birmingham Georgia Lamar Colorado Rutgers Memphis James Madison San Jose State Tulane Princeton Colorado Louisville Oklahoma State Colorado	Pembroke Pines, Fla. Euless, Texas Marrero, La. Spring Lake Park, Minn. Lafayette, Ind. Cary, N.C. Bradenton, Fla. Beaumont, Texas Englewood, N.J. Orange, N.J. Humble, Texas Virginia Beach, Va. Colton, Calif. Harvey, La. Hyattsville, Md. Pine Bluff, Ark. Homestead, Fla. Arlington, Texas San Mateo, Calif. Folsom, Calif. Folsom, Calif. Folsom, Calif. Vienna, Ga.	FA- FA- FA- FA- FA- W (CHI)- FA- FA- FA- FA- W (JAX)- FA- W (KO)- FA- FA- FA- FA- FA- FA- FA- FA- FA- FA
4 4 8 8 6 6 6 6 6 6 6 6 6 6 6 6 6 6 6 6	Stanford Samuels Tipa Galeai De Jon Harris Zack Johnson Brian Price Anthony Rush Isaac Nauta Reggie Begelton Juwann Winfree Willington Previlon //NFIN (1) Patrick Taylor Reserve (11) Raven Greene Tyler Ervin Parry Nickerson John Lovett Kabion Ento James Burgess Lane Taylor David Bakhtiari Josiah Deguara Montravius Adams	CB LB CD DL TE WR DL RB SRB CB TE CB LB G T TE DL	6-1 6-5 6-0 6-6 6-3 6-0 6-1 6-5 6-2 5-11 5-10 6-2 6-1 6-3 6-4 6-3 6-4 6-3 6-4 6-3 6-4 6-3 6-4 6-3 6-4 6-5	187 229 231 301 322 361 246 200 287 217 197 192 182 234 187 236 310 238 304	21 23 23 23 26 24 22 27 24 23 27 24 23 27 24 23 27 26 24 23 27 26 27 26 27 27 26 27 27 27 27 27 27 27 27 27 27 27 27 27	R R R R 3 2 2 1 1 2 R R 8 8 R 4	Florida State Utlah State Utlah State Utlah State Arkansas North Dakota State Texas-San Antonio Alabama-Birmingham Georgia Lamar Colorado Rutgers Memphis James Madison San Jose State Tulane Princeton Colorado Louisville Oklahoma State Colorado Cincinnati Auburn	Pembroke Pines, Fla. Euless, Texas Marrero, La. Spring Lake Park, Minn. Lafayette, Ind. Cary, N.C. Bradenton, Fla. Beaumont, Texas Englewood, N.J. Orange, N.J. Humble, Texas Virginia Beach, Va. Colton, Calif. Harvey, La. Hyuttsville, Md. Pine Bluff, Ark. Homestead, Fla. Arlington, Texas San Mateo, Calif. Folsom, Calif. Folsom, Calif.	FA-

ROSTER/POSITIONAL

QUARTERBACKS (3)			
8 Boyle, Tim 12 Rodgers, Aaron	QB	10 Love, Jordan	QB
12 hougers, Adroit	UD		
RUNNING BACKS (3)			
28 Dillon, AJ		30 Williams, Jamaal	RB
WIDE RECEIVERS (6)	WD	1C Austin Tayon	WD
13 Lazard, Allen 17 Adams. Davante		16 Austin, Tavon 19 St. Brown, Equanimeous	
83 Valdes-Scantling, Marquez		86 Taylor, Malik	
TIGHT ENDS (4)			
49 Dafney, Dominique	TE	85 Tonyan, Robert	TE
87 Sternberger, Jace	TE	89 Lewis, Marcedes	TE
OFFENSIVE LINE (9)			
62 Patrick, Lucas		63 Linsley, Corey	
64 Braden, Ben72 Stepaniak, Simon	G	71 Wagner, Rick73 Nijman, Yosh	
74 Jenkins, Elgton	G	76 Runyan, Jon	
77 Turner, Billy	G/T	•	
LINEBACKERS (10)			
42 Burks, Oren		44 Summers, Ty	
51 Barnes, Krys 53 Garvin, Jonathan		52 Gary, Rashan 54 Martin, Kamal	
55 Smith, Za'Darius	LB	56 Ramsey, Randy	LB
58 Kirksey, Christian	LB	91 Smith, Preston	LB
DEFENSIVE BACKS (10)			
20 King, Kevin		23 Alexander, Jaire	
25 Redmond, Will29 Hollman, Ka'dar		26 Savage, Darnell	
36 Scott, Vernon	S	37 Jackson, Josh	CB
39 Sullivan, Chandon	CB	41 Black, Henry	S
DEFENSIVE LINE (5)			
94 Lowry, Dean		95 Lancaster, Tyler	
96 Keke, Kingsley 98 Harrison Sr., Damon		97 Clark, Kenny	DL
<u> </u>			
SPECIALISTS (3) 2 Crosby, Mason	K	6 Scott, JK	D
43 Bradley, Hunter	LS	0 000tt, dr	Г

ROSTER/HOW BUILT

YEAR	DRAFTEES (30)	FREE AGENTS (14)	COLLEGE FREE AGENTS (7)	TRADES/WAIVERS (1)	PRACTICE SQUAD (1)
2005	QB A. Rodgers (1)				
2007	K M. Crosby (6c)				
2014	WR D. Adams (2) C C. Linsley (5a)				
2016	DL K. Clark (1) DL D. Lowry (4b)		G L. Patrick (FA-16)		
2017	CB K. King (2a) RB J. Williams (4b) RB A. Jones (5b)	TE R. Tonyan (FA-17)			
2018	CB J. Alexander (1) CB J. Jackson (2) LB O. Burks (3) P J. Scott (5b) WR M. Valdes-Scantling (5c) WR E. St. Brown (6) LS H. Bradley (7b)	TE M. Lewis (FA-18) S W. Redmond (FA-18)	QB T. Boyle (FA-18) DL T. Lancaster (FA-18)		WR A. Lazard (FA-18 PS- Jax.)
2019	LB R. Gary (1a) S D. Savage (1b) G E. Jenkins (2) TE J. Sternberger (3) DL K. Keke (5) CB K. Hollman (6a) LB T. Summers (7)	S A. Amos (UFA-19 CHI) LB P. Smith (UFA-19 WAS) LB Z. Smith (UFA-19 BAL) CB C. Sullivan (FA-19) WR M. Taylor (FA-19) G/T B. Turner (UFA-19 DEN)	T Y. Nijman (FA-19) LB R. Ramsey (FA-19)		
2020	QB J. Love (1) RB A. Dillon (2) LB K. Martin (5) G J. Runyan (6a) G S. Stepaniak (6c) S V. Scott (7a) LB J. Garvin (7b)	WR T. Austin (FA-20) G B. Braden (FA-20) TE D. Dafney (FA-20) LB C. Kirksey (FA-20) T R. Wagner (FA-20)	LB K. Barnes (FA-20) S H. Black (FA-20)	DL D. Harrison Sr. (W SEA -20)	

DEPTH CHART

Unofficial, Jan. 12, 2021

OFFENSE

WR:	17	Davante Adams	19	Equanimeous St. Brown	86	Malik Taylor
LT:	77	Billy Turner	73	Yosh Nijman		
LG:	74	Elgton Jenkins	<u>76</u>	Jon Runyan	<u>72</u>	Simon Stepaniak
C:	63	Corey Linsley	74	Elgton Jenkins		
RG:	62	Lucas Patrick	<u>76</u>	Jon Runyan	64	Ben Braden
RT:	71	Rick Wagner	73	Yosh Nijman		
TE:	89	Marcedes Lewis	87	Jace Sternberger		
TE:	85	Robert Tonyan	<u>49</u>	Dominique Dafney		
WR:	13	Allen Lazard	83	Marquez Valdes-Scantling	16	Tavon Austin
QB:	12	Aaron Rodgers	8	Tim Boyle	<u>10</u>	<u>Jordan Love</u>
RB:	33	Aaron Jones	30	Jamaal Williams	<u>28</u>	AJ Dillon
				DEFENSE		
				DEFENSE		
DE:	94	Dean Lowry	95	Tyler Lancaster		
NT:	97	Kenny Clark	98	Damon Harrison		
DE:	96	Kingsley Keke	95	Tyler Lancaster		
OLB:	91	Preston Smith	52	Rashan Gary	<u>53</u>	Jonathan Garvin
ILB:	58	Christian Kirksey	<u>54</u>	Kamal Martin	42	Oren Burks

SPECIAL TEAMS

Ty Summers

Randy Ramsey

Josh Jackson

Will Redmond

Vernon Scott

Chandon Sullivan

29

41

Ka'dar Hollman

Henry Black

K:	2	Mason Crosby				
P:	6	JK Scott				
H:	6	JK Scott				
PR:	16	Tavon Austin	37	Josh Jackson		
KR:	30	Jamaal Williams	86	Malik Taylor	16	Tavon Austin
LS:	43	Hunter Bradley				

44

56

39

37

25

36

COACH LOCATIONS AT LAMBEAU FIELD

- ▶ Coaches' Box: Butch Barry (senior analyst), Luke Butkus (assistant offensive line), Wendel Davis (defensive quality control), Ryan Downard (assistant defensive backs), Nathaniel Hackett (offensive coordinator), Kevin Koger (offensive quality control), Connor Lewis (offensive quality control), Christian Parker (defensive quality control) and Rayna Stewart (special teams quality control).
- ► Sideline: Maurice Drayton (assistant special teams), Luke Getsy (quarterbacks/passing game coordinator), Jerry Gray (defensive backs), Ruvell Martin (coaching assistant - minority fellowship), Shawn Mennenga (special teams coordinator), Jerry Montgomery (defensive line), Kirk Olivadotti (inside linebackers), Justin Outten (tight ends), Mike Pettine (defensive coordinator), Ben Sirmans (running backs), Mike Smith (outside linebackers), Adam Stenavich (offensive line) and Jason Vrable (wide receivers).

*Locations may vary in away stadiums

ILB:

CB:

CB:

S:

S:

OLB: 55

20

31

Rookies are underlined

51 Krys Barnes

Za'Darius Smith

Jaire Alexander

Kevin King

Adrian Amos

Darnell Savage

GAME-BY-GAME STARTERS

	2020 REGULAR SEASON													
						OF	FENSE							
DATE	OPPONENT	WR	TE	LT	LG	С	RG	RT	TE	WR	WR	QB	RB	RB
9/13	at Minnesota	D. Adams	M. Lewis	D. Bakhtiari	L. Patrick	C. Linsley	L. Taylor	E. Jenkins	J. Deguara	A. Lazard		A. Rodgers	A. Jones	
9/20	Detroit	D. Adams	M. Lewis	D. Bakhtiari	E. Jenkins	C. Linsley	L. Patrick	R. Wagner	R. Tonyan	A. Lazard		A. Rodgers	A. Jones	
9/27	at New Orleans	M. Valdes-Scantling	M. Lewis	D. Bakhtiari	E. Jenkins	C. Linsley	L. Patrick	B. Turner	R. Tonyan	A. Lazard		A. Rodgers	A. Jones	
10/5	Atlanta	M. Taylor		D. Bakhtiari	E. Jenkins	C. Linsley	L. Patrick	B. Turner	R. Tonyan	M. Valdes-Scantling		A. Rodgers	A. Jones	J. Williams
10/18	at Tampa Bay	D. Adams	M. Lewis	D. Bakhtiari	E. Jenkins	C. Linsley	L. Patrick	B. Turner	R. Tonyan	M. Valdes-Scantling		A. Rodgers	A. Jones	
10/25	at Houston	D. Adams	M. Lewis	B. Turner	E. Jenkins	C. Linsley	L. Patrick	R. Wagner	R. Tonyan	M. Valdes-Scantling		A. Rodgers	J. Williams	
11/1	Minnesota	D. Adams	M. Lewis	B. Turner	E. Jenkins	C. Linsley	L. Patrick	R. Wagner	R. Tonyan	M. Valdes-Scantling		A. Rodgers	J. Williams	
11/5	at San Francisco	D. Adams	M. Lewis	B. Turner	E. Jenkins	C. Linsley	L. Patrick	R. Wagner	R. Tonyan	M. Valdes-Scantling		A. Rodgers	A. Jones	
11/15	Jacksonville	D. Adams	M. Lewis	D. Bakhtiari	E. Jenkins	C. Linsley	L. Patrick	B. Turner	R. Tonyan	M. Valdes-Scantling		A. Rodgers	A. Jones	
11/22	at Indianapolis	D. Adams	M. Lewis	D. Bakhtiari	E. Jenkins	C. Linsley	L. Patrick	B. Turner		M. Valdes-Scantling	E. St. Brown	A. Rodgers	A. Jones	
11/29	Chicago	D. Adams	M. Lewis	D. Bakhtiari	E. Jenkins	C. Linsley	L. Patrick	B. Turner		M. Valdes-Scantling	A. Lazard	A. Rodgers	A. Jones	
12/6	Philadelphia	D. Adams	M. Lewis	D. Bakhtiari	L. Patrick	E. Jenkins	B. Turner	R. Wagner		M. Valdes-Scantling	A. Lazard	A. Rodgers	A. Jones	
12/13	at Detroit	D. Adams	M. Lewis	D. Bakhtiari	L. Patrick	E. Jenkins	B. Turner	R. Wagner		M. Valdes-Scantling	A. Lazard	A. Rodgers	A. Jones	
12/19	Carolina	D. Adams	M. Lewis	D. Bakhtiari	L. Patrick	E. Jenkins	B. Turner	R. Wagner		M. Valdes-Scantling	A. Lazard	A. Rodgers	A. Jones	
12/27	Tennessee	D. Adams	M. Lewis	D. Bakhtiari	E. Jenkins	C. Linsley	B. Turner	R. Wagner	D. Dafney	-	A. Lazard	A. Rodgers	A. Jones	
1/3	at Chicago	D. Adams	M. Lewis	B. Turner	E. Jenkins	C. Linsley	L. Patrick	R. Wagner	D. Dafney		A. Lazard	A. Rodgers	A. Jones	

						2020 RF	GULAR SFASI	אר						
							EFENSE							
DATE	OPPONENT	DE	NT	DE	OLB	OLB	ILB	ILB	OLB	СВ	СВ	СВ	s	s
9/13	at Minnesota	D. Lowry	K. Clark	K. Keke		P. Smith	C. Kirksey	K. Barnes	Z. Smith	J. Alexander	K. King		A. Amos	D. Savage
9/20	Detroit	D. Lowry	T. Lancaster	K. Keke		P. Smith	C. Kirksey		Z. Smith	J. Alexander	K. King	C. Sullivan	A. Amos	D. Savage
9/27	at New Orleans	D. Lowry	T. Lancaster		R. Gary	P. Smith	C. Kirksey	K. Barnes	Z. Smith	J. Alexander	K. King		A. Amos	D. Savage
10/5	Atlanta	D. Lowry	T. Lancaster	K. Keke		P. Smith	K. Barnes	T. Summers	Z. Smith	J. Alexander	K. King		A. Amos	D. Savage
10/18	at Tampa Bay	D. Lowry	K. Clark	K. Keke		P. Smith	K. Barnes		Z. Smith	J. Alexander	J. Jackson	C. Sullivan	A. Amos	D. Savage
10/25	at Houston	D. Lowry	K. Clark			P. Smith	K. Barnes	K. Martin	Z. Smith	J. Alexander	J. Jackson	C. Sullivan	A. Amos	W. Redmond
11/1	Minnesota	D. Lowry	K. Clark	K. Keke		P. Smith	K. Barnes	K. Martin	Z. Smith	J. Alexander	J. Jackson		A. Amos	D. Savage
11/5	at San Francisco	D. Lowry	K. Clark	K. Keke		P. Smith	K. Barnes		Z. Smith	J. Alexander	J. Jackson	C. Sullivan	A. Amos	D. Savage
11/15	Jacksonville	D. Lowry	K. Clark	K. Keke		P. Smith	C. Kirksey		Z. Smith	C. Sullivan	J. Jackson	K. Hollman	A. Amos	D. Savage
11/22	at Indianapolis	D. Lowry	K. Clark			P. Smith	C. Kirksey	K. Martin	Z. Smith	J. Alexander	K. King	C. Sullivan	A. Amos	D. Savage
11/29	Chicago	D. Lowry	K. Clark			R. Gary	C. Kirksey	K. Martin	Z. Smith	J. Alexander	K. King	C. Sullivan	A. Amos	D. Savage
12/6	Philadelphia	D. Lowry	K. Clark			R. Gary	C. Kirksey	K. Martin	Z. Smith	J. Alexander	K. King	C. Sullivan	A. Amos	D. Savage
12/13	at Detroit	D. Lowry	K. Clark	K. Keke		P. Smith	C. Kirksey	K. Martin	Z. Smith	J. Alexander	K. King		A. Amos	D. Savage
12/19	Carolina	D. Lowry	K. Clark			R. Gary	C. Kirksey	K. Barnes	Z. Smith	J. Alexander	K. King	C. Sullivan	A. Amos	D. Savage
12/27	Tennessee	D. Lowry	K. Clark	K. Keke		P. Smith	C. Kirksey	K. Barnes	Z. Smith	J. Alexander	K. King		A. Amos	D. Savage
1/3	at Chicago	D. Lowry	K. Clark			P. Smith	C. Kirksey	K. Barnes	Z. Smith	J. Alexander	K. King	C. Sullivan	A. Amos	D. Savage

Rookies underlined.

PLAYER PARTICIPATION

Absolution Abs				2020 5	ECHI	AD OF	ACCH.	ODEE	DAY	DACKE	ne n	AVED	DARTI	NIDAT!	ON						
M. Adamost			DET	@ NO	ATL	@ TB	@ H0U	MIN	@ SF	JAX	@ IND	CHI	PHI	@ DET	CAR						
M. Adamost																		GP	GS	DNP	IN
Alexander Cat					41.141.																
A. American S. S. S. S. S. S. S. S																					2
T. Austins																					0
D. Sabrimer LT LT LT LT LT LT LT L		-	-	-	-	-	-	-	-	-	-	-	-	-	-	-	-				
K. Barneston B. B. P. B.																				-	1
R. Bagelfrom PS																					0
H. Black PS PS PS PS PS PP PP PR PS PS																					0
In Engles	K. Begelton																				0
																					0
No Bradeley																					
																					0
O. Burks																					0
Marcaley																					
M. Oresty																					0
Departs																					3
J.Degulara																					0
A Dillon P P P P P P P P P P P P P P P P P P P																					0
K. Efficial III. III. III. III. III. III. III. II	J. Deguara																			-	2
T.F. P. P. P. P. D. D. D. D																				_	0
Table																				-	0
																					4
R. Cargy											, , ,										0
A. Greene CASC P																					8
J. Haerson																			4		1
D. Harriss																				-	2
D. Harriss	J. Hanson																				0
0. Field Stands 3. 1. More St	D. Harris	PS	PS	PS		PS	PS	PS	PS	PS	PS		PS	PS	PS	PS	PS	2	0	0	0
K. Hollman P P P P P P P P P P P P P P P P P P P	D. Harrison Sr.			Λ					Λ												0
J.Jackson		P	P	Р	P	Р	Р	Р	Р	CB	GXGI	Р	P	N	P	P	Р	14	1	0	2
ELPHANISS RT LG LG LG LG LG LG LG L		Р	Р	Р	Р	CB	CB	CB	CB	CB	Р	GXGI	GXGI	Р	N	Р	N	12	5	0	4
Z. Johnson		RT	LG	LG	LG						LG			С		LG					0
A. Jones												PS	PS								0
K. Keke DE				RB	RB			GXGI	RB			RB	RB		RB	RB	RB			0	2
K. King C. B. CB. CB. CB. CB. CAG CAGI C		DE	DE	Р	DE	DE	Р	DE	DE	DE	Р	Р	Р	DE	Р	DE	GXGI	15	9	0	1
C. Kirksey ILB ILB ILB ILB ILB ILB ILB IL																					5
T. Lancaster P NT NT NT NT P OXGI P P P P P P P P P P P P P P P 15 3 0 OA A A A A A A A A A A A A A A A A A							ee			41141										-	0
A Leard WR WR WR WR WR IS IN																					1
M. Lewiss TE TE TE TE COLINION TO C.		WR	WR			IR.		IR.	IR.	IR.	P	WR	WR	WR	WR	WR	WR			0	0
C. Lineley C. C																					1
J. Lovet N.		C	C	C	C	C	C	C	C	C	C	C	IR	IR	IR	C	C			0	0
J. Lovett																					16
D. Lowry DE DE DE DE DE DE DE D				P		P		P		IR		IR		IR	IR	IR	IR				0
K. Martin		DF	DF	DF	DF	DF	DF	DF	DF												0
P. Nickerson P. N. N. N. N. N. N. N. P. P. JR. JR. JR. JR. JR. JR. JR. JR. JR. JR																					0
Y. Nijiman																					4
Learlick Learli																					0
W. Pevillon	I Datrick	I G	RG	RG	RG.	RG	RG	C	RG	RG	RG	RG	I.G	I.G.	I.G.	P	RG				0
B Price A																DC					0
R. Ramsey	D Drice	Λ.	Λ	Λ	۸.		Λ	۸ .	Λ	Λ.	۸.	Λ	۸.	^							0
W. Redmond		CVCI	CVCI	CVCI	D	D	D	A/	D	D	D	D	D	D							4
A. Rodgers OB OB OB OB OB OB OB OB OB O																					3
A. Rusyan P P P P P P P P P																					0
A. Russell NOT NOT NOT NOT NOT NOT NOT N																					0
K. Russell NOT NOT NOT NOT NOT NOT NOT NOT PS PS PS P PS PS PS PS PS PS PS PS PS P			Λ	Λ		۲		۲													
S. Samuels			NOT	MOT		NOT		De				"									0
D. Savagae S S S S S S S S S S S S S S S S S S S																					
D. Scott PS																					0
J. Scott							4			-		-		-		-	-				1
V. Scott																					0
V. South OLB																					0
Z. Smith																					1
E.St. Brown GXG IR IR IR P P P P P WR P P P P P P P P P																					0
S. Stepaniak R.NIFIN												OLB			OLB						0
J. Sternberger P P P P P P P P P P P P P P P P P P P	E. St. Brown											P									1
C. Sullivan P CB P P CB P CB 16 10 0 T. Summers P P P P ILB P P P P P P P P P P P P P P P P P P P	S. Stepaniak																				4
T. Summers P P P P ILB P P P P P P P P P P P P P P P P P P P																					4
T. Summers P P P P ILB P P P P P P P P P P P P P P P P P P P	C. Sullivan					CB			CB	CB	CB	CB					СВ	16	10	0	0
M. Taylor P P P WR P P P P P P P P P P P P P P P	T. Summers				ILB													16	1		0
M. Taylor P P P WR P P P P P P P P P P P P P P P	L. Taylor		GXGI	IR			IR			IR		1	1		1						
P. Taylor RAIFIN RA					WR													15	1		1
R. Tonyan P TE		R/NFIN	R/NFIN	R/NFIN	R/NFIN	R/NFIN	R/NFIN	R/NFIN	R/NFIN	R/NFIN	R/NFIN	R/NFIN	R/NFIN	R/NFIN	R/NFIN	R/NFIN	R/NFIN	0	0	0	0
B. Turner																					0
M. Valdes-Scantling P P WR		GXGI	X	RT	RT	RT	LT	RT	LT	RT	RT	RT	RG	RG	RG	RG	RG	14		1	1
R. Wagner P RT P P P RT RT RT RT P P P RT RT RT RT RT P P P RT																					0
M. Weber NOT				••••		••••	••••	••••	••••			••••		••••	••••						0
D. Williams PS PS PS PS PS PS PS P PS P PS PS PS PS																					0
Note																					0
Note																					1
B. Winn NOT PS P P PS P N N P P P IR IR IR 6 0 0	u. Willidilib																				0
D. WILL	I Winfroo																				
LEGEND:																					3

LEGEND:


CAPS=Starter, GXGI=Game Inactive/Injury, P=Player was a substitution, N=On Inactive List, X=Did Not Play (Non-injury), IR=Injured Reserve, RIC19=Reserve/COVID-19, NOT=Not on Roster, PS=Practice Squad, PSIR=Practice Squad/Injured Reserve, R/NFIN=Reserve/NFIN, #=Roster Exemption, ^=With Other Team

WEEKLY INACTIVES

9/13	at	Minnesota:	M. Adams, R. Greene, J. Love, P. Nickerson, R. Ramsey, E. St. Brown, B. Turner
9/20		Detroit:	K. Clark, J. Deguara, J. Love, P. Nickerson, R. Ramsey, L. Taylor
9/27	at	New Orleans:	D. Adams, K. Clark, J. Deguara, J. Love, P. Nickerson, R. Ramsey
10/5		Atlanta:	D. Adams, K. Clark, R. Gary, J. Love, M. Lewis, P. Nickerson
10/18	at	Tampa Bay:	T. Ervin, K. King, J. Love
10/25	at	Houston:	D. Bakhtiari, T. Ervin, A. Jones, K. King, T. Lancaster, J. Love, D. Savage
11/1		Minnesota:	D. Bakhtiari, R. Greene, A. Jones, K. King, J. Love, R. Ramsey, B. Winn
11/5	at	San Francisco:	D. Bakhtiari, K. King, J. Love, W. Redmond, V. Scott, B. Winn
11/15		Jacksonville:	J. Alexander, J. Garvin, K. King, J. Love, W. Redmond, D. Shepherd, B. Winn
11/22	at	Indianapolis:	M. Adams, T. Ervin, J. Garvin, K. Hollman, D. Kaser, J. Love
11/29		Chicago:	T. Ervin, J. Garvin, J. Jackson, J. Love
12/6		Philadelphia:	T. Austin, J. Garvin, J. Jackson, J. Love, A. Rush
12/13	at	Detroit:	J. Garvin, K. Hollman, J. Love, S. Stepaniak, J. Sternberger, M. Taylor
12/19 or 12/20		Carolina:	J. Garvin, J. Jackson, J. Love, S. Stepaniak, J. Sternberger
12/27		Tennessee:	J. Garvin, J. Love, W. Redmond, A. Rush, S. Stepaniak, J. Sternberger, J. Williams
1/3/21	at	Chicago:	

SEASON TOTALS: D. Adams, (2), M. Adams (2), J. Alexander (1), T. Austin (1), D. Bakhtiari (3), K. Clark (3),

- J. Deguara (2), T. Ervin (4), J. Garvin (7), R. Gary (1), R. Greene (2), K. Hollman (2), J. Jackson (3),
- A. Jones (2), D. Kaser (1), K. King (5), T. Lancaster (1), M. Lewis (1), J. Love (15), P. Nickerson (4),
- R. Ramsey (4), W. Redmond (3), A. Rush (2), D. Savage (1), V. Scott (1), D. Shepherd (1),
- E. St. Brown (1), S. Stepaniak (3), J. Sternberger (3), L. Taylor (1), M. Taylor (1), B. Turner (1),
- J. Williams (1), B. Winn (3)



Supplemental Stats



GREEN BAY PACKERS / REGULAR SEASON WEEK 17 / THROUGH SUNDAY, JANUARY 3, 2021

1993 W 43-93 at Minnescria 1993 W 43-93 D 41 at Monascria 1993 W 43-94 At Manager	WON 13, LOST 3		MATT	LAFLEUR	(16 GAMES)	RUSHING	NO. 201	YDS 1,10	AVE	LONG 77t	TD
1078 1.098 1.596		34 at N			(10 0111112)	A. Jones	201 119	1,10- 505	4 5.5 4 2	//t 25	9
1078 1.098 1.596	09/20 W 42-2	21 Detr	oit			A. Dillon	46	242	5.3	30t	2
1078 1.098 1.596											3
11.00 L 22-28					15.540				5.2	21	0
11.00 L 22-28	10/25 W 35-2					A. Lazaro M. Valdes-Scantling	4		3.3	9	0
11.05	11/01 L 22-2	28 Min	nesota		,	M. Taylor	1			9	Ö
11.02 M			an Francisco	0		D. Williams	2	8	4.0	5	0
11/29 W 41-25 Chicago To Apple 13 9 -0,7 0			csonville		40.405			7		7	0
1205 W 30-16 Philadeliphia FEMM 443 2.118 4.5 577 171 17213 W 24-19 Carolina Philadeliphia Philade		34 (UI) - AT II	idianapolis		12,495			6		7 0	
12/13 W 31-24 Carolina	12/06 W 30-	16 Phil	adelphia			TFAM					
12/19 W 24-16 Carolina Ca	12/13 W 31-2	24 at D	etroit			OPPONENTS					16
DAMPS										4110	
PRIST DOWNS S. S.							148	NU. 115	1.374	11.9 56	18
Passing 15 164 17 17 17 17 17 17 17 1	U1/U3 W 33-						59	52	586	11.3 45	11
Passing 15 164 17 17 17 17 17 17 17 1		2020 TEAM STA	TISTICS	OB	ODD						2
Rushing	FIRST DOWNS							33		13.7 72	. 3
Passing 216 184 J. Stemburger 15 12 114 9.5 27 Third Down-Made/All 89/180 73/185 M. Lewis 17 10 107 10.7 36 Third Down-Made/All 89/180 73/185 M. Lewis 17 10 107 10.7 36 Third Down-Made/All 89/180 73/185 M. Lewis 17 10 107 10.7 36 Third Down-Edicinety 61.9% 58.3% M. Lewis 17 10 107 10.7 36 Third Down-Edicinety 61.9% 58.3% M. Lewis 17 10 107 10.7 36 Third Down-Edicinety 61.9% 58.3% M. Lewis 17 10 107 10.7 36 Third Down-Edicinety 61.9% 58.3% M. Lewis 17 10 107 10.7 36 Total Plays 99 97.4 5.3% D. Shephard 8 5 46 9.2 19 Total Plays 99 97.4 D. Shephard 8 5 46 9.2 19 Total Plays 99 97.4 D. Shephard 8 5 46 9.2 19 Total Plays 99 97.4 D. Shephard 8 5 46 9.2 19 Total Plays 99 97.4 D. Shephard 8 5 46 9.2 19 Total Plays 99 97.4 D. Shephard 8 5 46 9.2 19 Total Plays 99 97.4 D. Shephard 8 5 46 9.2 19 Total Plays 99 97.4 D. Shephard 8 5 46 9.2 19 Total Plays 99 97.4 D. Shephard 8 5 60 37 2 4.299 10.1 D. 10 10 10 10 10 10 10 10 10 10 10 10 10				114	332 119						
Penalty Third Down-Made/Att Third Down-Made/At											i
Third Down-Hades/Att	Penalty			28		T. Ervin	15		84	7.6 24	Ċ
Fourth Dover-Made/Art 13/21 14/24 T. Austin 5 5 20 4.0 7 7 7 7 7 7 7 7 7	Third Down	n-Made/Att					17	10		10.7 36	3
Fourth Down Efficiency							13	7		16.7 24	1
TOTAL NET YARDS 6,224 5,344 M. Taylor 6 5 66 13.2 26 13.0 13t	Fourth Dov	vn Efficiency				I. AUSTIII D. Shenherd	8	5			
Avg. Per Game Total Plays 909 974 Avg. Per Play 6,3 5,5 Avg. Per Play 6,3 5,5 Avg. Per Blay 6,3 6,3 5,5 Avg. Per Blay 6,3 6,3 5,5 Avg. Per Blay 6,4 12,8 Avg. Per Blay 6,3 6,3 5,5 Avg. Per Blay 6,4 12,8 Avg. Per Blay 6,4 14,8 Avg. Per Blay 6,4 16,8 Avg. Per Blay 6,5 1,4 Avg. Per Blay 6,5 6,2 21,2 Avg. Per Blay 6,6 24,2 Avg. Per Blay 6,7 16,2 4,2 4,2 4,2 4,4 4,4 4,4 4,4 4,4 4,4 4	TOTAL NET YARDS			6,224	5,344	M. Taylor	6	5			
Total Plays 900 974 A. Dillori 2 2 2 21 10.5 16 of MET YARDS PRET Play 6 6.3 5.5 1. Deguara 2 1 12 12.0 16 of MET YARDS PRES RUSHING 12.4 112.3 1. Bloom 12.4 112.3 1.	Avn Per G	ame		389.0	334.0	D. Dafney	2	ź	26	13.0 13	1
NET YARDS RUSHING	Total Plays					A. Dillon	2				(
Avg. Per Game Total Rushes Avg. Per Rush Avg	AVG. Per P	ay		6.3 2 110	5.5 1 805				12	12.0 12	(
Total Rushes		ame		132.4	112.8						
Avg. Per Rush Avg. Per Game Avg. Per Carre	Total Rush	es		443	397						93
Sacked/Yards Lost	Ava. Per R	ush		4.8	4.5						
Sacked/Yards Lost							NO.	YDS 13	AVG	LONG	IL
Gross Varids Attempts/Compeletions Attempts/Compeletions Attempts/Compeletions Pct. of Compeletion Pct. of	Avg. Per G	ame					2	47	23.5	24	(
Attempts/Completions	Gross Yard	ls		4.299	3.793		2		9.0	10	Č
PCL of Completion PUNTS/AVERAGE PUNTS/AVERAGE 46/45,5 56/44.8 TEAM 11 98 8.9 24 PUNT RETURN/AVE. 11/4.8 17/17.1 KICKOFF RETURN/AVE. 37.0 42.0 PUNT RETURN/AVE. 37.0 42.0 PUNT RETURN/AVE. 37.0 14.6 377 KICKOFF RETURN/AVE. 37.0 11/8.8 17/17.1 KICKOFF RETURN/AVE. 37.0 11/8.9 5/14.6 NTERCEPTION RETURN/AVE. 11/8.9 5/14.6 10.0 NAMINES ARROWS 1.0 NAM				526/372	536/346	R. Greene					(
PUNT RETURNAYO. Net Punting Average 37.0 Net Punting Average 37.0 Net Punting Average 37.0 Net Punting Average 37.0 42.0 37.0 42.0 37.7 42.0 37.7 42.0 37.7 42.0 37.7 42.0 4	Pct. of Con	npletion		70.7%		C. Sullivan					1
Net Punting Average 137.0 42.0		epted									0
PUNT RETURN/AVG. 11/4.8 17/17.1 INTERCEPTION RETURN/AVG. 11/8.9 5/14.6 11/8.0 11/		n Averane									1
NICKORF RETURNAVG. 33/18.9 45/23.9	PUNT RETURN/AVG.	g Avolago									
FUNDLES/BALL LOST 11/6. 15/7 FUNDLES/BALL LOS	KICKOFF RETURN/AVG.				45/23.9	Δ Rodgers	4	VI LO	0	HEU 1	0
FUNDLES/BAIL LOST	INTERCEPTION RETURN	I/AVG.		11/8.9	5/14.6				0	0	0
TOUCHDOWNS 66	PENALIIES/YAKUS			84/684		M. Valdes-Scantling		1			0
Rushing 16 16 16 16 17. Boyles 1 1 0 0 1 1 1						T. Austin			0	0	0
PASSING 48 23 3,	Duchic~				16				0		
RETURN POLITICAL POLITIC	riusiiiilg			16	10	T Deule					Ĺ
TIMO POINT CONVERSION/ATT. 16/16 24/27 1	Passing				23	T. Boyle	1	Ċ	0	1	(
FIELD GOALS/ATTEMPTS 406. TIME OF POSSESSION 32:30 27:30 32:30 27:30 32:30 27:30 TEAM 46 2,092 45.5 37.0 3 15 62 TEAM 56 2,506 44.8 42.0 5 21 67 TEAM 57 20 4.0 171 (1) 000 00 00 00 108 T. Austin 3 3 14 4.7 7 1 (1) 000 00 00 00 108 T. Austin 3 3 14 4.7 7 7 (1) 000 00 00 00 00 00 00 00 00 00 00 00 0	Passing Returns			48	23	T. Boyle A. Jones	1 2	Ċ	0	1 1	(
AVG. TIME OF POSSESSION 32:30 27:30 SCERE BY CIT 02 03 04 0T PTS FERIODS 01 02 03 04 0T PTS FERIODS 01 02 03 04 0T PTS FERIODS 01 02 03 04 0T PTS FERIODS 71 92 82 121 3 369 FUNT RETURNS 71 92 82 121 3 369 FUNT RETURNS 71 92 82 121 3 369 FUNT RETURNS 72 04 40 11 1 T. Ervin 73 1 8 6 6 0 0 0 0 0 0 0 0 0 0 0 0 0 0 0 0 0	Passing Returns EXTRA POINTS/ATTEMP	PTS		48 2 59/63	23 3 35/37	T. Boyle A. Jones TEAM	1 2 11	0	0	1 1 3	0
TEAM	Passing Returns Extra Points/Attemp Two Point Conversion	DN/ATT.		48 2 59/63 2/3	23 3 35/37 5/5	T. Boyle A. Jones TEAM OPPONENTS	1 2 11 16	6 6	0 0 0	1 1 3 6	0
TEAM 80 219 103 107 0 509 PURT RETURNS RET FC YDS AVG LONG TO POPONENTS 71 92 82 121 3 369 T. Ervin 5 7 20 4.0 11 11 11 10 10 10 10	Passing Returns Extra points/attemp Two point conversio Field goals/attempt	ON/ATT. S		48 2 59/63 2/3 16/16	23 3 35/37 5/5 24/27	T. Boyle A. Jones TEAM OPPONENTS PUNTING J. Scott	1 2 11 16 NO. 46	YDS 2,092	0 0 0 0 AVG NE	1 1 3 6 T TB IN 0 3 15	0 0 0 0 LG B 62 1
DPPONENTS	Passing Returns Extra Points/Attemp Two Point Conversio Field Goals/Attempt Avg. Time of Possess	ON/ATT. S Sion		48 2 59/63 2/3 16/16 32:30	23 3 35/37 5/5 24/27 27:30	T. Boyle A. Jones TEAM OPPONENTS PUNTING J. SCOtt TEAM	1 2 11 16 NO. 46 46	YDS 2,092 2,092	0 0 0 0 45.5 37.1 15.5 37.1	1 1 3 6 T TB IN 0 3 15 0 3 15	LG B 62 1 62 1
SCORING TORUPARTIC-PAT FG PPTS PTS T. Austin 3 3 14 4.7 7	Passing Returns EXTRA POINTS/ATTEMP TWO POINT CONVERSIO FIELD GOALS/ATTEMPT AVG. TIME OF POSSESS SCORE BY PERIODS	ON/ATT. S Sion		48 2 59/63 2/3 16/16 32:30	23 3 35/37 5/5 24/27 27:30	T. Boyle A. Jones TEAM OPPONENTS PUNTING J. Scott TEAM OPPONENTS	1 2 11 16 NO. 46 46	YDS 2,092 2,092	0 0 0 0 45.5 37.1 15.5 37.1	1 1 3 6 T TB IN 0 3 15 0 3 15	LG B 62 1 62 1 67 0
D. Adams 18 0 18 0 00 00 0 0 108 0 108 0 107 0 108 108 0 107 0 108 108 0 107 0 108 108 0 107 0 108 108 0 107 0 108 108 0 107 0 108 108 109 109 109 109 109 109 109 109 109 109	Passing Returns EXTRA POINTS/ATTEMP TWO POINT CONVERSIG FIELD GOALS/ATTEMPT AVG. TIME OF POSSESS SCORE BY PERIODS TEAM	ON/ATT. S SION Q1 Q2 80 219	103	48 2 59/63 2/3 16/16 32:30	23 3 35/37 5/5 24/27 27:30 OT PTS 0 509	T. Boyle A. Jones TEAM OPPONENTS PUNTING J. SCOUT TEAM OPPONENTS PUNT RETURNS	1 2 11 16 NO. 46 46 56	YDS 2,092 2,092 2,506	0 0 0 0 0 0 0 0 0 0 0 0 0 0 15.5 37.4 15.5 37.4 14.8 42.4	1 1 3 6 F 1 1 1 1 1 1 1 1 1 1 1 1 1 1 1 1 1 1	62 1 67 0
M. Crosby	Passing Returns EXTRA POINTS/ATTEMPT TWO POINT CONVERSIG FIELD GOALS/ATTEMPT AVG. TIME OF POSSESS SCORE BY PERIODS TEAM OPPONENTS	ON/ATT. S SION Q1 Q2 80 219	103 82	48 2 59/63 2/3 16/16 32:30 04 107 121	23 3 35/37 5/5 24/27 27:30 OT PTS 0 509 3 369	T. Boyle A. Jones TEAM OPPONENTS PUNTING J. SCOIL TEAM OPPONENTS PUNTINE TEAM OPPONENTS PUNT RETURNS T. Ervin	1 2 11 16 NO. 46 46 56 RET 5	YDS 2,092 2,092 2,506 FC 7	0 0 0 0 0 0 0 0 0 0 0 0 15.5 37.1 15.5 37.1 14.8 42.1	1 1 3 6 T TB IN 0 3 15 0 3 15 0 5 21 AVG LON 4.0 11	LG E 62 1 67 C G TD C
A Jones 11 9 2 0 0/0 0/0 0 0 0 6 6	Passing Returns EXTRA POINTS/ATTEMPT TWO POINT CONVERSIC FIELD GOALS/ATTEMPT AVG. TIME OF POSSESS SCORE BY PERIODS TEAM OPPONENTS SCORING	ON/ATT. S SION Q1 Q2 80 219 71 92	103 82 ARTK-PAT	48 2 59/63 2/3 16/16 32:30 04 107 121	23 3 35/37 5/5 24/27 27:30 OT PTS 0 509 3 369	T. Boyle A. Jones TEAM OPPONENTS PUNTING J. Scott TEAM OPPONENTS PUNT RETURNS T. Ervin T. Austin	1 2 11 16 NO. 46 46 56 RET 5 3	YDS 2,092 2,092 2,506 FC 7	0 0 0 0 0 0 0 0 0 0 0 0 0 0 0 0 0 0 0	1 1 1 3 3 6 6 1 1 1 1 1 1 1 1 1 1 1 1 1	62 1 62 1 67 C
R. Tonyan 11 0 11 0 0/0 0/0 0 0 0 66 TEAM 11 19 53 4.8 11 Waldes-Scattling	Passing Returns EXTRA POINTS/AITEMP TWO POINT CONVERS EIELD GOALS/ATTEMP AVG. TIME OF POSSESS SCORE BY PERIODS IEAM DPPONENTS SCORING D. Adams	DN/ATT. S SION 01	103 82 ARTK-PAT 3 0 0/0	48 2 59/63 2/3 16/16 32:30 04 107 121 FG 0/0	23 3 35/37 5/5 24/27 27:30 OT PTS 0 509 3 369 2PTS PTS 0 0 108	T. Boyle A. Jones TEAM OPPONENTS PUNTING J. Scott TEAM OPPONENTS PUNT RETURNS T. Ervin T. Austin J. Jackson	1 2 11 16 NO. 46 46 56 RET 5 3 2	YDS 2,092 2,092 2,506 FC 7 3	0 0 0 0 0 0 0 0 0 0 0 0 0 0 0 0 0 0 0	1 1 1 3 6 6 7 TB IN 0 3 15 0 5 21 AVG LON 4.0 11 4.7 7 6.5 7	LG E 62 1 67 C G TD
M. Valdes-Scantling 6 0 6 0 0/0 0/0 0/0 36 OPPONENTS 17 10 291 17.1 91t : J. Williams 3 2 1 0 0/0 0/0 0 2 0 22 C 2	Passing Returns EXTRA POINTS/ATTEMP ITWO POINT CONVETTELLO GOALS/ATTEMP AVG. TIME OF POSSESS SCORE BY PERIODS IEAM OPPONENTS SCORING D. Adams M. Crosby	DN/ATT. S SION	103 82 ARTK-PAT 0 0/0 0 59/63	48 2 59/63 2/3 16/16 32:30 04 107 121 FG 0/0 16/16	23 3 35/37 5/5 24/27 27:30 OT PTS 0 509 3 369 2PTS PTS 0 0 108 0 0 107	T. Boyle A. Jones TEAM OPPONENTS PUNTING J. Scott TEAM OPPONENTS PUNT RETURNS T. Ervin T. Austin J. Jackson D. Shepherd	1 2 11 16 NO. 46 46 56 RET 5 3 2 1 0	YDS 2,092 2,092 2,506 FC 7 3 0 8 1	0 0 0 0 45.5 37.1 45.5 37.1 44.8 42.1 20 14 13 6 0	1 1 1 3 6 6 1 1 1 1 1 1 1 1 1 1 1 1 1 1	LG E 62 1 67 C G C C C C C C C C C C C C C C C C C
A. Lazard 3 0 3 0 0/0 0/0 0 0 1 8	Passing Returns EXTRA POINTS/AITEMP ITWO POINT CONVERSITELLO GOALS/ATTEMP AVIG. TIME OF POSSESS SCORE BY PERIODS IEAM DPPONENTS SCORING D. Adams M. Crosby A. Jones B. Tonyan	ON/ATT. S SION 01	103 82 RTK-PAT 3 0 0/0 0 59/63 0 0/0 0 0/0	48 2 59/63 2/33 16/16 32:30 04 107 121 FG 0/0 16/16 0/0 0/0 0/0	23 3 35/37 5/5 24/27 27:30 OT PTS 0 509 3 369 2PTS PTS 0 0 108 0 0 107 0 0 66 0 0 66	T. Boyle A. Jones TEAM OPPONENTS PUNTING J. SCOUT TEAM OPPONENTS PUNT RETURNS T. Ervin T. Austin J. Jackson D. Shepherd C. Sullivan TEAM	1 2 11 16 NO. 46 46 56 RET 5 3 2 1 0 11	7 YDS 2,092 2,506 4 FC 7 3 0 8 1 1 19	0 0 0 0 0 0 0 0 0 0 0 0 0 0 0 0 0 0 0	1 1 1 3 6 6 1 1 1 1 1 1 1 1 1 1 1 1 1 1	LG E 62 1 62 1 67 C
M. Lewis 3 0 0 0 0 0 0 0 0 0 1 8 T. Frivin 10 196 19.6 34 A. A. Rodgers 3 3 0 0 0 0 0 0 0 0 18 M. Taylor 9 167 18.6 24 A. Dillon 2 2 0 0 0 0 0 0 0 0 0 0 12 J. Williams 1 2 0 20.0 20 0 0 0 0 0 0 0 0 0 0 12 J. Williams 1 2 0 20.0 20 0 0 0 0 0 0 0 0 0 0 0 0 0 0	Passing Passing Passing Passing Page Page Page Page Page Page Page Pag	DN/ATT. S SION 01	103 82 RTK-PAT 0 0/0 0 59/63 0 0/0 0 0/0 0 0/0	48 2 59/63 2/3 16/16 32:30 Q4 107 121 FG 0/0 16/16 0/0 0/0 0/0 0/0	23 3 35/37 5/5 24/27 27:30 OT PTS 0 509 3 369 2PTS PTS 0 0 108 0 0 107 0 0 66 0 0 0 66 0 0 0 36	T. Boyle A. Jones TEAM OPPONENTS PUNTING J. Scott TEAM OPPONENTS PUNT RETURNS T. Ervin T. Austin J. Jackson D. Shepherd C. Sullivan TEAM OPPONENTS	1 2 11 16 NO. 46 46 56 RET 5 3 2 1 0 11	7 YDS 2,092 2,506 4 FC 7 3 0 8 1 1 19	0 0 0 0 0 0 0 0 0 0 0 0 0 0 0 0 0 0 0	1 1 1 3 6 6 1 1 1 1 1 1 1 1 1 1 1 1 1 1	62 1 62 1 67 C
A. Rodgers 3 3 0 0 0/0 0/0 0/0 0 18 I. E. F. WIII 10 19 19 19 19 19 19 19 19 19 19 19 19 19	Passing Returns EXTRA POINTS (ATTEMPTIVO POINT CONVERSED FIELD GOAL S/ATTEMPT AVIG. TIME OF POSSESS SCORE BY PERIODS TEAM OPPONENTS SCORING D. Adams M. Crosby A. Jones M. Valdes-Scantling J. Williams	DN/ATT. S SION 01	103 82 ARTK-PAT 0 0/0 0 59/63 0 0/0 0 0/0 0 0/0 0 0/0	48 2 59/63 2/33 16/16 32:30 04 107 121 FG 0/0 16/16 0/0 0/0 0/0 0/0 0/0 0/0 0/0 0/0 0/0 0/	23 3 35/37 5/5 24/27 27:30 OT PTS 0 509 3 369 2PTS PTS 0 0 108 0 0 107 0 0 66 0 0 0 66 0 0 36 2 0 22	T. Boyle A. Jones TEAM OPPONENTS PUNTING J. SCOUT TEAM OPPONENTS PUNT RETURNS T. Ervin T. Austin J. Jackson D. Shepherd C. Sullivan TEAM OFFONENTS KICKOFF RETURNS KICKOFF RETURNS	1 2 11 16 NO. 46 46 56 RET 5 3 2 1 0 11 17 NO.	708 2,092 2,092 2,506 7 3 0 8 1 19	0 0 0 0 0 0 0 0 0 0 0 0 0 0 0 0 0 0 0	1 1 1 3 6 6 7 TB IN 0 3 15 0 5 21 AVG LON 4.0 11 4.7 7 6.5 7 6.0 6 0 0.0 0 4.8 11 17.1 91t	62 1 62 1 67 () () () () () () () () () (
A. Dillon	Passing Returns EXTRA POINTS/ATTEMP ITWO POINT CONVERSIG FIELD GOALS/ATTEMP AVG. TIME OF POSSESS SCORE BY PERIODS TEAM DPPONENTS SCORING D. Adams M. Crosby A. Jones R. Tonyan V. Valdes-Scantling J. Williams A. Lazard	DN/ATT. S SION 01	103 82 ARTK-PAT 0 0/0 0 59/63 0 0/0 0 0/0 0 0/0 0 0/0	48 2 59/63 2/3 16/16 32:30 04 107 121 FG 0/0 16/16 0/0 0/0 0/0 0/0 0/0 0/0 0/0 0/0 0/0 0/	23 3 3 35/37 5/5 24/27 27:30 OT PTS 0 509 3 369 2PTS PTS 0 0 0 108 0 0 0 107 0 0 66 0 0 0 36 2 0 0 22 0 0 18	T. Boyle A. Jones TEAM OPPONENTS PUNTING J. SCOTT TEAM OPPONENTS PUNT RETURNS T. Ervin T. Austin D. Shepherd C. Sullivan TEAM OPPONENTS KICKOFF RETURNS D. Shepherd	1 2 11 16 NO. 46 46 56 RET 5 3 2 1 0 11 17 NO. 11	YDS 2,092 2,092 2,506 4 1 1 1 1 1 1 1 1 1 1 1 1 1 1 1 1 1 1	0 0 0 0 0 0 0 0 0 0 0 0 0 0 0 0 0 0 0	1 1 1 3 6 6 7 T TB IN 10 3 15 0 3 15 0 3 15 0 3 15 4.7 7 6.0 6 0 6.5 7 6.5 6 6 0.0 0 0 4.8 11 17.1 911 17.1 911 15 10 10 10 10 10 10 10 10 10 10 10 10 10	G
D. Dafney 1 0 1 0 0/0 0/0 0 0 6 5 J. Sternberger 1 0 1 0 0/0 0/0 0 0 6 5 J. Sternberger 1 0 1 0 0 0 0/0 0 0 6 5 J. Sternberger 1 0 5 0.0 8 6 J. Sternberger 1 1 0 5 0.0 8 5 J. Sternberger 1 1 0 5 0.0 8 5 J. Sternberger 1 1 0 5 0.0 8 5 J. Sternberger 1 0 1 0 0/0 0/0 0 0 0 6 TEAM 33 623 18.9 34 J. Sternberger 1 0 1 0 0 0/0 0/0 0 0 0 6 TEAM 33 623 18.9 34 J. Sternberger 1 0 1 0 0 0/0 0/0 0 0 0 6 TEAM 33 623 18.9 34 J. Sternberger 1 0 1 0 0 0/0 0/0 0 0 0 6 TEAM 33 623 18.9 34 J. Sternberger 1 0 1 0 0 0/0 0/0 0 0 0 6 TEAM 33 623 18.9 34 J. Sternberger 1 0 1 0 0 0/0 0/0 0 0 0 6 TEAM 33 623 18.9 34 J. Sternberger 1 0 0 1 0/0 0/0 0/0 0 0 0 6 TEAM 33 623 18.9 34 J. Sternberger 1 0 0 0/0 0/0 0/0 0 0 0 6 TEAM 33 623 18.9 34 J. Sternberger 1 0 0 0/0 0/0 0/0 0/0 0/0 0/0 0/0 0/0 0	Passing Passing Passing Paturns EXTRA PDINTS/ATTEMPT EXTRA POINT CONVERTE PAVE, TIME OF POSSESS SCORE BY PERIODS TEAM OPPONENTS SCORE BY DA JAMES A Jones R. Tonyan M. Vaides-Scantling J. Williams A. Lazard M. Lewis	N/ATT. S SION 01 02 80 219 71 92 TDRUPF 18 0 18 0 0 0 11 9 2 11 0 11 6 0 6 3 2 1 3 0 3 3 0 3 3 3 3	103 82 RTK-PAT 8 0 0/0 0 59/63 0 0/0 0 0/0 0 0/0 0 0/0 0 0/0 0 0/0 0 0/0	48 2 59/63 2/3 16/16 32:30 Q4 107 121 FG 0/0 16/16 0/0 0/0 0/0 0/0 0/0 0/0 0/0 0/0 0/0 0/	23 3 35/37 5/5 24/27 27:30 OT PTS 0 509 3 369 2PTS PTS 0 0 108 0 0 107 0 0 66 0 0 36 0 0 36 0 0 18 0 0 18 0 0 18	T. Boyle A. Jones TEAM OPPONENTS PUNTING J. SCOUT TEAM OPPONENTS PUNT RETURNS T. Ervin T. Austin J. Jackson D. Shepherd C. Sullivan TEAM OPPONENTS KICKOFF RETURNS D. Shepherd T. Ervin T. Exp. TEAM OPPONENTS KICKOFF RETURNS D. Shepherd T. Ervin	1 2 11 16 NO. 46 46 56 RET 5 3 2 1 0 11 17 NO. 11 10	YDS 2,092 2,092 2,506 FC 7 3 0 8 1 19 10 YDS 227 196	0 0 0 0 0 0 0 0 0 0 0 0 0 0 0 0 0 0 0	1 1 3 6 6 7 TB IN 0 3 15 0 3 15 0 5 21 44.0 11 14.7 7 6.6 6.5 7 6.0 0 0 0 0 4.8 11 17.1 911 6 10 10 10 10 10 10 10 10 10 10 10 10 10	C C C C C C C C C C C C C C C C C C C
P. Smith P.	Passing Passing Passing Paturns EXTRA PDINTS/ATTEMP TWO POINT CONVERT PAVE. TIME OF POSSESS SCORE BY PERIODS TEAM OPPONENTS SCORE BY PERIODS TO Adams M. Crosby A. Jones R. Tonyan M. Vaides-Scantling J. Williams A. Lazard M. Lewis A. Rodgers A. Dillon	DN/ATT. S SIOON 01	103 82 RTK-PAT 0 0/0 0 59/63 0 0/0 0 0/0	48 2 59/63 2/33 16/16 32:30 04 107 121 FG 0/0 16/16 0/0 0/0 0/0 0/0 0/0 0/0 0/0 0/0 0/0 0/	23 35/37 5/5 24/27 27:30 OT PTS 0 509 3 369 2PTS PTS 0 0 108 0 0 106 0 0 66 0 0 66 0 0 0 66 2 0 22 2 0 22 0 0 18 0 0 18 0 0 18	T. Boyle A. Jones TEAM OPPONENTS PUNTING J. SCOTT TEAM OPPONENTS PUNT RETURNS T. Ervin T. Austin J. Jackson D. Shepherd C. Sullivan TEAM OPPONENTS MCKOFF RETURNS TEAM M. Taylor	1 2 11 16 NO. 46 46 56 SET 5 3 2 1 0 11 17 NO. 11 10 9	705 2,092 2,092 2,506 7 7 3 0 8 1 19 10 705 227 196	0 0 0 0 0 0 0 0 0 0 0 0 0 0 0 0 0 0 0	1 1 3 6 6 7 TB IN 0 3 15 0 3 15 0 5 21 AVG LONG 6.5 7 6.0 6 6.0 0 0 0 4.8 117.1 9118 6.5 30 6.5 34 6.5 24	G TU
E. St. DIWINI E. DIWINI E. St. DIWINI E. DIWINI E. St. DIWINI E. DIWINI	Passing Returns EXTRA POINTS/ATTEMP ITWO POINT CONVERSIG FIELD GOALS/ATTEMP AVG. TIME OF POSSESS SCORE BY PERIODS IEAM OPPONENTS SCORING D. Adams M. Crosby A. Jones R. Tonyan M. Valdes-Scantling J. Williams A. Lazard M. Lewis A. Rodgers A. Dillon D. Dafney	NATT. S SION 01	103 82 RTK-PAT 0 0/0 0 59/63 0 0/0 0 0 0 0/0 0 0 0 0 0/0 0 0 0 0 0 0 0 0 0 0 0 0 0 0 0 0 0 0 0	48 2 59/63 2/3 16/16 32:30 04 107 121 FG 0/0 0/0 0/0 0/0 0/0 0/0 0/0 0/0 0/0 0/	23 3 35/37 5 5/5 5 5/5 5 5/5 5 5/5 5 5/5 5 5/5 5 5/5 5 5/5 5 5/5 5 5/5 5 5/5 5	T. Boyle A. Jones TEAM OPPONENTS PUNTING J. Scott TEAM OPPONENTS PUNT RETURNS T. Ervin T. Austin J. Jackson D. Shepherd C. Sullivan TEAM OPPONENTS MICKOFF RETURNS D. Shepherd TEAM OPPONENTS MICKOFF RETURNS D. Shepherd J. Ervin M. Taylor J. Williams	1 2 11 16 NO. 46 46 56 RET 5 3 2 1 0 0 11 17 NO. 11 10 9 1	YDS 2,092 2,092 2,092 2,506 7 3 0 8 1 19 10 YDS 227 196 167 200	0 0 0 0 0 0 0 0 0 0 0 0 0 0 0 0 0 0 0	1 1 3 6 1 1 1 1 1 1 1 1 1 1 1 1 1 1 1 1	C C C C C C C C C C
C. Sullivan 1 0 0 1 0/0 0/0 0/0 0 6 OPPONENTS 45 1,077 23.9 71 1 0 10 M. Taylor 1 0 1 0 0/0 0/0 0 0 6 FIELD GOLS 1.19 20.29 30.39 40.49 50 1. Alexander 0 0 0 0 0 0/0 0/0 0 1 2 M. Crosby 1/1 1/1 5/5 5/5 4/7 TEAM 1/1 1/1 5/5 5/5 5/5 4/7 TEAM 1/1 5/5 5/5 5/5 4/7 TEAM 1/1 1/1 5/5 5/5 5/5 4/7 TEAM 5/26 5/2 5/2 4/299 7/0.7 8/2 1/1 1/1 1/1 1/1 1/1 1/1 1/1 1/1 1/1 1	Passing Passing Passing Pasuma EXTRA PDINTS/ATTEMP TWO POINT CONVERSING FIELD GOALS/ATTEMP AVG. TIME OF POSSESS SCORE BY PERIODS TEAM OPPONENTS SCORE BY OPPONENTS A Jones A Lazard M. Lewis A. Radgers A. Dillion D. Dafney P. Smith	DIVATT S SION 01	103 82 RTK-PAT 0 0/0 0 59/63 0 0/0 0 0/0 0 0/0 0 0/0 0 0/0 0 0/0 0 0/0 0 0/0 1 0/0 1 0/0	48 2 59/63 2/33 16/16 32:30 04 107 121 FG 0/0 0/0 0/0 0/0 0/0 0/0 0/0 0/0 0/0 0/	23 335/37 55/47 718 71	T. Boyle A. Jones TEAM OPPONENTS PUNTING J. Scott TEAM OPPONENTS PUNT RETURNS T. Ervin T. Austin J. Jackson D. Shepherd C. Sullivan TEAM OPPONENTS KICKOFF RETURNS D. Shepherd T. Ervin M. Taylor J. Williams J. Sternberger	1 2 11 16 NO. 46 46 46 56 RET 5 3 2 1 0 11 17 NO. 11 10 9 1 1 1	YDS 2,092 2,092 2,506 7 3 0 8 1 19 10 YDS 227 196 167 7 20 8 5	0 0 0 0 0 0 0 0 0 0 0 0 0 0 0 0 0 0 0	1 1 3 6 7 TR IN 0 3 15 0 5 21 1 AVG LONG 6.0 6 0.0 0 0 4.8 11 117.1 911 17.1 911 17.1 911 18 1.0 NG 6.5 34 6.0 20 8.8 5 5	C
M. Taylor 1 0 1 0 0/0 0/0 0/0 0 0 1 2 0 M. Crosby 1/1 1/1 5/5 5/5 4/4 IEEM 661648 2 59/63 16/16 2 1 509 M. Crosby 1/1 1/1 5/5 5/5 4/4 DPPONENTS 42:1623 3 35/37 24/27 5 0 369 M. Crosby 1/1 1/1 1/1 5/5 5/5 4/4 DPPONENTS 42:1623 3 35/37 24/27 5 0 369 M. Crosby 1/1 1/1 1/1 5/5 5/5 4/4 DPPONENTS 42:1623 3 35/37 24/27 5 0 369 M. Crosby 3/4 (40) (40) (5/75) (5/16) (6/16) (6/16) (7/7 12/12 2/3 3/4) 2-PI Conv: J. Williams 2, A. Jones 0, TM 2-3, OPP 5-5 M. Crosby 3/4 (40) (40) (5/75) (5/16) (6/16) (Passing Returns EXTRA POINTS/ATTEMP ITWO POINT CONVERSE IELD GOALS/ATTEMP AVG. TIME OF POSSES! SCORE BY PERIODS IEAM DPPONENTS SCORING O. Adams M. Crosby A. Jones R. Tonyan M. Valdes-Scantling J. Williams A. Lazard M. Lewis A. Rodgers A. Dillon D. Dafney P. Smith E. St. Brown	NATT. S SION 01	103 82 IRTK-PAT 0 0/0 0 0 0 0/0 0 0 0/0 0 0 0 0 0 0 0 0 0 0 0 0 0 0 0 0 0 0 0	48 2 59/63 2/3 2/3 16/16 32:30 04 107 121 FG 16/16 0/0 0/0 0/0 0/0 0/0 0/0 0/0 0/0 0/0 0/	23 3 35/37 55/5 57 57 57/5 57/5 57/5 57/5	T. Boyle A. Jones TEAM OPPONENTS PUNTING J. SCOTT TEAM OPPONENTS PUNT RETURNS T. Ervin T. Austin J. Jackson D. Shepherd C. Sullivan TEAM OPPONENTS WICKOFF RETURNS D. Shepherd T. Ervin M. Taylor J. Williams J. Sternberger J. Lovett TEAM	1 2 11 16 NO. 46 46 46 56 RET 5 3 2 1 0 11 17 NO. 11 10 9 1 1 1 33 33	YDS 2,092 2,092 2,506 FC 7 3 0 8 1 19 10 YDS 227 196 167 20 8 8 6 23 6 6 8	0 0 0 0 0 0 0 0 0 0 0 0 0 0 0 0 0 0 0	1 1 3 6 6 7 18 IN 0 3 15 0 5 21 21 4.0 14 0 11 11 7.1 911 7.7 6.5 7 6.5	62 1 62 1 67 C C C C C C C C C C C C C C C C C C
J. Alexander	Passing Passing Passing EXTRA PDINTS.ATTEMP TWO POINT CONVERSIG FIELD GOALS/ATTEMP TAVG. TIME OF POSSESS SCORE BY PERIODS TEAM OPPONENTS SCORE BY LEAM OPPONENTS LEAM	NATT. S SION 01	103 82 IRTK-PAT 60 0/0 0 59/63 0 0/0 0 0/0 0 0/0 0 0/0 0 0/0 0 0/0 0 0/0 0 0/0 0 0/0 0 0/0 1 0/0 0 0/0 0 0/0 1 0/0 1 0/0	48 2 59/63 2/3 16/16 32:30 04 107 121 FG 0/0 0/0 0/0 0/0 0/0 0/0 0/0 0/0 0/0 0/	23 35/37 55/5 57/	T. Boyle A. Jones TEAM OPPONENTS PUNTING J. SCOTT TEAM OPPONENTS PUNT RETURNS T. Ervin T. Austin J. Jackson D. Shepherd C. Sullivan TEAM OPPONENTS WICKOFF RETURNS D. Shepherd T. Ervin M. Taylor J. Williams J. Sternberger J. Lovett TEAM	1 2 11 16 NO. 46 46 46 56 RET 5 3 2 1 0 11 17 NO. 11 10 9 1 1 1 33 33	YDS 2,092 2,092 2,506 FC 7 3 0 8 1 19 10 YDS 227 196 167 20 8 8 6 23 6 6 8	0 0 0 0 0 0 0 0 0 0 0 0 0 0 0 0 0 0 0	1 1 3 6 6 7 18 IN 0 3 15 0 5 21 21 4.0 14 0 11 11 7.1 911 7.7 6.5 7 6.5	C C C C C C C C C C C C C C C C C C C
OPPONENTS 42 16 23 3 35,37 24,27 5 0 369	Passing Passing Passing Passing Passing Paturns Passing Passin	DIVATT. S SION 01	103 8 8 107 107 107 107 107 107 107 107 107 107	48 2 59/63 2/3 16/16 32:30 04 107 121 FG 0/0 0/0 0/0 0/0 0/0 0/0 0/0 0/0 0/0 0/	23 3 35,37 5,24/27 27:30 OT PIS 0 509 3 369 2PIS PIS 0 0 107 0 0 08 6 0 0 66 0 0 66 0 0 18 0 0 0 18 0 0 0 18 0 0 0 18 0 0 0 66 0 0 66 0 0 66 0 0 66 0 0 66 0 0 66 0 0 66 0 0 66 0 0 66 0 0 66 0 0 66 0 0 66 0 0 66 0 0 66	T. Boyle A. Jones TEAM OPPONENTS PUNTING J. SCOTT TEAM OPPONENTS PUT RETURNS T. Ervin T. Austin J. Jackson D. Shepherd C. Sullivan TEAM OPPONENTS MCKOFF RETURNS J. Stepherd T. Ervin M. Taylor J. Williams J. Sternberger J. Lovett TEAM OPPONENTS	1 2 1116 NO. 146 446 456 SET 5 3 2 1 0 11 17 NO. 11 1 10 9 1 1 1 1 333 45	YDS 2,092 2,092 2,506 FC 7 3 0 8 1 19 10 YDS 227 196 167 20 8 8 5 5 6 23 1,07	0 0 0 0 0 0 0 0 0 0 0 0 0 0 0 0 0 0 0	1 1 3 6 6 7 18 IN 0 3 15 0 5 21 1 1 1 1 1 1 1 1 1 1 1 1 1 1 1 1 1	G 10 C C C C C C C C C C C C C C C C C C
PASSING ATT CMP VDS CMP% VDS/ATT TID TD% INT INT% LONG SACK LOST RATING A. Rodgers 526 372 4,299 70.7 8.2 48 9.1 5 1.0 781 20/ 182 121.5 T. Boyle 0 0 0 0 0 0 1/ 15 1.0 781 21/ 193 121.5 TEAM 526 372 4,299 70.7 8.2 48 9.1 5 1.0 781 21/ 193 121.5 1.5 0 0 781 21/ 193 121.5 1.5 0 0 781 21/ 193 121.5 1.5 0 0 781 21/ 193 121.5 1.5 0 0 781 21/ 193 121.5 1.5 0 0 781 21/ 193 121.5 1.5 0 0 781 21/ 193 121.5 1.5 0 0 781 21/ 193 121.5 1.5 0 0 781 21/ 193 121.5 1.5 0 0 0 0 0 0 0 0 0 0 0 0 0 0 0 0 0 0 0	Passing Returns EXTRA POINTS (ATTEMPTIVE OP POINT CONVERSE STELLO GOAL S/ATTEMPTAVIG. TIME OF POSSESS SCORE BY PERIODS EARM DEPARTMENT OF POSSESS SCORE BY PERIODS EARM D. Adams M. Crosby A. Jones M. Crosby A. Jones M. Valdes-Scantling J. Williams A. Lazard M. Lewis A. Bodgers A. Dillon D. Dafney P. Smith E. St. Brown J. Sternberger G. Sullivan M. Taylor J. Alexander	NATT. S SION 01	103 82 IRTK-PAT 6 0 0/0 0 59/63 0 0/0 0 0/0 0 0/0 0 0/0 0 0/0 0 0/0 0 0/0 1 0/0 0 0/0 1 0/0 0 0/0 1 0/0 0 0/0 0 0/0 0 0/0 0 0/0 0 0/0 0 0/0 0 0/0 0 0/0 0 0/0 0 0/0 0 0/0	48 2 59/63 2/33 16/16 32:30 04 107 121 FG 0/0 16/16 0/0 0/0 0/0 0/0 0/0 0/0 0/0 0/0 0/0 0/	23 35,87 55,5 524/27 27:30 PTS 20 20 20 20 20 20 20 2	T. Boyle A. Jones TEAM OPPONENTS PUNTING J. SCOTT TEAM OPPONENTS PUNT RETURNS T. Ervin T. Austin J. Jackson D. Shepherd C. Sullivan TEAM OPPONENTS WICKOFF RETURNS D. Shepherd TEAM OPPONENTS MICKOFF RETURNS J. Stemberger J. Lovett TEAM OPPONENTS HELD GOALS M. Crosby	1 2 11 16 NO. 46 46 46 56 RET 1 0 11 17 NO. 11 1 1 33 45 1-19 1/1	YDS 2,092 2,092 2,506 FC 7 3 0 8 1 19 10 YDS 227 196 167 20 0 8 1,07 20 1,07 20 1,07 20 1,09 2,09 2,09 2,09 2,09 2,09 2,09 2,09 2	0 0 0 0 0 0 0 0 0 0 0 0 0 0 0 0 0 0 0	1 1 3 6 6 7 18 IN 0 3 15 0 5 21 21 24 0 1 1 1 1 1 1 1 1 1 1 1 1 1 1 1 1 1 1	C C C C C C C C C C C C C C C C C C C
PASSING ATT CMP VDS CMP% VDS/ATT TD TD% INT INT% LONG SACK/ LOST RATING A, Rodgers 526 372 4,299 70.7 8.2 48 9.1 5 1.0 78t 20/ 182 121.5 I, Boyle 0 0 0 1/ 11 IEBM 526 372 4,299 70.7 8.2 48 9.1 5 1.0 78t 21/ 193 121.5	Passing Passing Passing Passing Passing Page Page Page Page Page Page Page Pag	NATT. S SION 01	103 8 8 107 108 108 108 108 108 108 108 108 108 108	48 2 2 59/63 2/3 16/16 32:30 04 107 121 FG 0/0 0/0 0/0 0/0 0/0 0/0 0/0 0/0 0/0 0/	23 335,37 55,24/27 27:30 7 7 7 7 7 7 7 7 7	T. Boyle A. Jones TEAM OPPONENTS PUNTING J. SCOTT TEAM OPPONENTS PUNT RETURNS T. Ervin T. Austin D. Shepherd C. Sullivan TEAM OPPONENTS MICROFF RETURNS D. Shepherd T. Ervin M. Taylor J. Williams J. Sternberger J. Lovett TEAM OPPONENTS FIELD GOALS M. Grosby TEAM	1 2 11 16 NO. 46 46 46 56 RET 5 3 2 1 0 11 17 NO. 11 1 1 1 3 3 3 4 5 1-19 1/1 1/1 1/1 1/1 1/1 1/1 1/1 1/1 1/1 1	YPS 2,092 2 2,092 2 2,5506 7 3 0 8 1 1 9 10 YPS 2277 20 8 8 5 623 1,077 20-2 1/1	0 0 0 0 0 0 0 0 0 0 0 0 0 0 0 0 0 0 0	1 1 1 3 6 6 7 18 IN 0 3 15 0 5 21 10 10 10 10 10 10 10 10 10 10 10 10 10	C C C C C C C C C C C C C C C C C C C
PASSING ATT CMP YDS CMP% YDS/ATT TD TD% INT INT% LONG SACK/ LOST RATING A. Rodgers 526 372 4,299 70.7 8.2 48 9.1 5 1.0 78t 20/ 182 121.5 I. Boyle 0 0 0 1/ 11 IEAM 526 372 4,299 70.7 8.2 48 9.1 5 1.0 78t 21/ 193 121.5	Passing Passing Passing Passing Passing Paturns EXTRA PDINTS/ATTEMPT WO POINT CONVERSIGNED POSSESS SCORE BY PERIODS TEAM OPPONENTS SCORE MO D. Adams D. Adams D. Adams M. Crosby A. Jones R. Tonyan M. Levis A. Jones A. Lazard M. Levis A. Rodgers A. Lillion D. Dafney P. Smith E. St. Brown J. Sternberger C. Sullivan M. Taylor J. Alexander TEAM OPPONENTS	NATT S SION 01	103 8 8 103 8 104 105 105 105 105 105 105 105 105 105 105	48 48 2/3 16/16 32:30 04 107 121 FG 0/0 0/0 0/0 0/0 0/0 0/0 0/0 0/0 0/0 0/	23 335,37 55,24/27 27:30 7 7 7 7 7 7 7 7 7	T. Boyle A. Jones TEAM OPPONENTS PUNTING J. SCOTT TEAM OPPONENTS PUNT RETURNS T. Ervin T. Austin J. Jackson D. Shepherd C. Sullivan TEAM OPPONENTS MICROFF RETURNS D. Shepherd T. Ervin M. Taylor J. Williams J. Sternberger J. Lovett TEAM OPPONENTS FIELD GOALS M. Crosby TEAM OPPONENTS	1 2 2 111 166 NO. 46 46 556 RET 5 3 2 1 0 11 17 NO. 11 1 1 1 1 1 1 1 1 1 1 1 1 1 1 1 1 1	YDS 2,092 2,092 2,506 7 3 0 8 1 1 19 10 YDS 227 196 6623 1,07 200 200 1/1 1/1 1/1 1/1	0 0 0 0 0 0 0 0 0 0 0 0 0 0 0 0 0 0 0	1 1 3 6 6 7 18 IN 0 3 15 5 0 5 21 14 7 7 6 0 6 6 6 7 7 6 0 6 6 6 7 7 7 6 0 6 6 7 7 7 6 0 6 6 7 7 7 6 0 6 6 7 7 7 6 0 6 7 7 7 6 0 7 7 6 0 7 7 7 6 0 7 7 7 6 0 7 7 7 6 0 7 7 7 7	0 0 0 0 0 0 0 0 0 0 0 0 0 0 0 0 0 0 0
$ \begin{array}{cccccccccccccccccccccccccccccccccccc$	Passing Passing Passing Passing Pasums Page Page Page Page Page Page Page Page	NATT S SION 01	103 8 8 103 8 104 105 105 105 105 105 105 105 105 105 105	48 48 2/3 16/16 32:30 04 107 121 FG 0/0 0/0 0/0 0/0 0/0 0/0 0/0 0/0 0/0 0/	23 335,37 55,24/27 27:30 7 7 7 7 7 7 7 7 7	T. Boyle A. Jones TEAM OPPONENTS PUNTING J. SCOTT TEAM OPPONENTS PUNT RETURNS T. Ervin T. Austin J. Jackson D. Shepherd C. Sullivan TEAM OPPONENTS MICROFF RETURNS D. Shepherd T. Ervin M. Taylor J. Williams J. Sternberger J. Lovett TEAM OPPONENTS FIELD GOALS M. Crosby TEAM OPPONENTS	1 2 2 111 166 NO. 46 46 556 RET 5 3 2 1 0 11 17 NO. 11 1 1 1 1 1 1 1 1 1 1 1 1 1 1 1 1 1	YDS 2,092 2,092 2,506 7 3 0 8 1 1 19 10 YDS 227 196 6623 1,07 200 200 1/1 1/1 1/1 1/1	0 0 0 0 0 0 0 0 0 0 0 0 0 0 0 0 0 0 0	1 1 3 6 6 7 18 IN 0 3 15 5 0 5 21 14 7 7 6 0 6 6 6 7 7 6 0 6 6 6 7 7 7 6 0 6 6 7 7 7 6 0 6 6 7 7 7 6 0 6 6 7 7 7 6 0 6 7 7 7 6 0 7 7 6 0 7 7 7 6 0 7 7 7 6 0 7 7 7 6 0 7 7 7 7	Control Cont
T. Boyle 0 0 0 0 0 1/ 11 TEAM 526 372 4,299 70.7 8.2 48 9.1 5 1.0 78t 21/ 193 121.5	Passing Peturns EXTRA POINT SARTEMPT WO POINT CONVERSIT FIELD GOAL SARTEMPT ANG. TIME OF POSSES! SEORE BY PERIODS TEAM OPPONENTS SCORE BY PERIODS A JONES M. Crosby A. Jones M. Carban M. Vaides—Scantling J. Williams A. Lazard M. Lewis A. Rodgers A. Dillon D. Dafney P. Smith E. St. Brown J. Sternberger G. Sullivan M. Taylor J. Alexander TEAM M. Taylor J. Alexander TEAM TEAP TEAP TEAP LOW TO START SARTEMPT TEAP J. Alexander TEAP TEAP TEAP LOW TO START SARTEMPT TEAP J. Alexander TEAP TEAP TEAP LOW TO START SARTEMPT TEAP TO START SARTEMPT TO START SARTEMP	NATT S SION 01	103 82 IRTK-PAT 6 0 0/0 0 59/63 0 0/0 0 0/0 0 0/0 0 0/0 0 0/0 0 0/0 0 0/0 0 0/0 0 0/0 0 0/0 0 0/0 1 0/0 0 0/0 1 0/0 0 0/0 1 0/0 1 0/0 1 259/63	488 2 59/63 2/37 16/16 32:30 04 16/16 0/10 0/10 0/10 0/10 0/10 0/10 0/10 0/10	23 3 35,87 55,5 55,5 524/27 27:30 OT PIS 0 5 0 0 107 0 0 107 0 0 108 0 0 107 0 0 108 0 0 107 0 0 108 0 0 107 0 0 108 0 0 0 108 0 0 0 18 0 0 0 0 18 0 0 0 0 18 0 0 0 0 18 0 0 0 0 18 0 0 0 0 18 0 0 0 0 18 0 0 0 0 0 0 18 0 0 0 0 0 0 18 0 0 0 0 0 18 0 0 0 0 0 0 18 0 0 0 0 0 0 18 0 0 0 0 0 0 18 0 0 0 0 0 0 18 0 0 0 0 0 0 18 0 0 0 0 0 0 18 0 0 0 0 0 0 18 0 0 0 0 0 0 18 0 0 0 0 0 0 18 0 0 0 0 0 0 18 0 0 0 0 0 0 18 0 0 0 0 0 0 0 18 0 0 0 0 0 0 0 18 0 0 0 0 0 0 0 18 0 0 0 0 0 0 0 18 0 0 0 0 0 0 0 18 0 0 0 0 0 0 0 18 0 0 0 0 0 0 0 18 0 0 0 0 0 0 0 0 18 0 0 0 0 0 0 0 0 18 0 0 0 0 0 0 0 0 18 0 0 0 0 0 0 0 0 18 0 0 0 0 0 0 0 0 18 0 0 0 0 0 0 0 0 18 0 0 0	T. Boyle A. Jones TEAM OPPONENTS PUNTING J. SCOTT TEAM OPPONENTS PUT RETURNS T. Ervin T. Austin J. Jackson D. Shepherd C. Sullivan TEAM OPPONENTS WICKSOF PETURNS D. Shepherd TEAM OPPONENTS M. Taylor J. Williams J. Sternberger J. Lovett TEAM OPPONENTS M. Crosby TEAM OPPONENTS M. Grosby TEAM OPPON	1 2 2 11 16 NO. 46 46 556 RET 5 3 2 2 1 0 11 17 NO. 11 1 1 1 3 3 45 5 (1) (4) (4) (4) (5) (4) (5) (4) (5) (6) (6) (6) (6) (6) (6) (7) (7) (7) (7) (7) (7) (7) (7) (7) (7	VDS 2,092 2,092 2,506 77 3 0 8 8 1 19 10 VDS 100 VDS 227 196 167 20 8 8 5 5 6233 1,07 20 2 1/1 1/1 7/7 1/7 1/7 1/7 1/7 1/7 1/7 1/7	00 00 00 00 00 00 00 00 00 00 14.5.5 37.14.8 42. 20 14.13 6 6 6 0 13.3 291 291 20.6 20.6 20.6 20.6 20.6 20.6 20.6 20.6	1 1 3 6 6 7 18 IN 0 3 15 5 0 5 21 2 1 3 1 5 0 5 21 1 4 7 7 7 6 0 6 6 0 6 6 5 7 6 5 7 6 0 0 0 0 0 1 1 1 7 1 9 1 1 1 1 1 1 1 1 1 1 1 1 1 1	C C C C C C C C C C C C C C C C C C C
TEAM 526 372 4,299 70.7 8.2 48 9.1 5 1.0 78t 21/ 193 121.5	Passing Passing EXTRA POINTS/ATTEMP TWO POINT CONVERSIG FIELD GOALS/ATTEMP AVIG. TIME OF POSSESS SCORE BY PERIODS TEAM OPPONENTS SCORE BY FEAM OPPONENTS SCORE BY A. Jones B. Corysh M. Crosby A. Jones R. Tonyan M. Valdes-Scantling J. Williams A. Lazard M. Lewis A. Bodgers A. Dillon D. Dafney P. Smith E. St. Brown J. Sternberger C. Sullivan M. Taylor J. Alexander TEAM OPPONENTS 2-Pt Conv. J. Williams 2	NATT S SION 01	103 82 IRTK-PAT 6 0 0/0 0 59/63 0 0/0 0 0/0 0 0/0 0 0/0 0 0/0 0 0/0 0 0/0 0 0/0 0 0/0 0 0/0 0 0/0 1 0/0 0 0/0 1 0/0 0 0/0 1 0/0 1 0/0 1 259/63	488 2 59/63 2/37 16/16 32:30 04 16/16 0/10 0/10 0/10 0/10 0/10 0/10 0/10 0/10	23	T. Boyle A. Jones TEAM OPPONENTS PUNTING J. SCOTT TEAM OPPONENTS PUT RETURNS T. Ervin T. Austin J. Jackson D. Shepherd C. Sullivan TEAM OPPONENTS WICKSOF PETURNS D. Shepherd TEAM OPPONENTS M. Taylor J. Williams J. Sternberger J. Lovett TEAM OPPONENTS M. Crosby TEAM OPPONENTS M. Grosby TEAM OPPON	1 1 2 11 16 NO. 46 46 46 56 RET 5 3 2 1 1 0 11 1 1 1 1 1 1 1 1 1 1 1 1 1 1	77 YPS 2,092 2,506 7 3 0 8 1 1 19 10 YPS 227 2 1966 187 7 20 8 8 5 5 623 1,077 20-2 1/1 1/1 1/1 1/1 1/1 1/1 1/1 1/1 1/1 1/	0 0 0 0 0 0 0 0 0 0 0 0 0 0 0 0 0 0 0	1 1 3 6 6 7 18 IN 0 3 15 5 0 5 21 2 1 3 1 5 0 5 21 1 4 7 7 7 6 0 6 6 0 6 6 5 7 6 5 7 6 0 0 0 0 0 1 1 1 7 1 9 1 1 1 1 1 1 1 1 1 1 1 1 1 1	0 0 0 0 0 0 0 0 0 0 0 0 0 0 0 0 0 0 0
OPPONENTS 536 346 3,793 64.6 7.1 23 4.3 11 2.1 53 41/ 254 91.1	Passing A Rodgers Passing Passing A Rodgers A Rodgers Passing	NATT S SION 01	103 82 IRTK-PAT 10 0/0 0 59/63 0 0/0 0 0/0 0 0/0 0 0/0 0 0/0 0 0/0 0 0/0 1 0/0 0 0/0 1 0/0 0 0/0 1 0/0 0 0/0 1 0/0 0 0/0 1 0/0 1 0/0 0 0/0 1 0/0	488 23 25 59 63 23 16/16 32:30 16/16 32:30 16/16	23	T. Boyle A. Jones TEAM OPPONENTS PUNTING J. SCOTT TEAM OPPONENTS PUNT RETURNS T. Ervin T. Austin J. Jackson D. Shepherd T. EAM OPPONENTS KICKOFF RETURNS D. Shepherd T. Ervin M. Taylor J. Williams J. Sternberger J. Lovett TEAM OPPONENTS M. Crosby: (316, 436; (196, 536; (3395)) (260, 276, 206) TEAM OPPONENTS M. Crosby: (316, 436; (196, 536; (3395)) (260, 276, 206) TEAM OPPONENTS M. Crosby: (316, 436; (196, 536; (3395)) (260, 276, 206) TEAM OPPONENTS M. Crosby: (316, 436; (196, 536; (3395)) (260, 276, 206) TEAM OPPONENTS M. Crosby: (316, 436; (196, 536; (3395)) (260, 276, 206) TEAM OPPONENTS M. Crosby: (316, 436; (196, 536; (3395)) (260, 276, 206) TEAM OPPONENTS M. Crosby: (316, 436; (196, 536; (3396)) (260, 276, 206) TEAM OPPONENTS M. Crosby: (316, 436; (196, 536; (3396)) (260, 276, 206) TEAM OPPONENTS M. Crosby: (316, 436; (196, 536; (3396)) (260, 276, 206) TEAM OPPONENTS M. Crosby: (316, 436; (336, 276, 206)) TEAM OPPONENTS M. Crosby: (316, 436; (336, 276, 206)) TEAM OPPONENTS M. Crosby: (316, 436; (336, 276, 206)) TEAM OPPONENTS M. Crosby: (316, 436; (336, 276, 206)) TEAM OPPONENTS M. Crosby: (316, 436; (336, 276, 206)) TEAM OPPONENTS M. Crosby: (316, 436; (336, 276, 206)) TEAM OPPONENTS M. Crosby: (316, 436; (336, 276, 206)) TEAM OPPONENTS M. Crosby: (316, 436; (336, 206)) TEAM OPPONENTS	1 1 2 11 16 NO. 46 46 56 RET 1 0 11 17 NO. 11 1 1 1 1 1 1 1 1 1 1 1 1 1 1 1 1 1	77 YPS 2,092 - 2,506	0 0 0 0 0 0 0 0 0 0 0 0 0 0 0 0 0 0 0	1 1 3 6 6 7 18 IN 0 3 15 5 0 5 21 14 14 7 7 6 10 6 6 10 17 17 1 91 18 19 19 19 19 19 19 19 19 19 19 19 19 19	62 1 67 0 0 0 0 0 0 0 0 0 0 0 0 0 0 0 0 0 0 0
	Passing EXTRA POINTS.ATTEMPT WO POINT CONVERSIG FIELD GOALS, ATTEMPT AVG. TIME OF POSSESS SCORE BY PERIODS TEAM OPPONENTS SCORE BY FEAM OPPONENTS SCORE BY A. Jones M. Crosby A. Jones R. Tonyan M. Valdes-Scantling J. Williams A. Lazard M. Lewis A. Lazard M. Lewis A. Dillon D. Dafney P. Smith E. St. Brown J. Sternberger C. Sullivan M. Taylor J. Alexander TEAM TEAM TEAM TEAM TEAM TEAM TEAM TEAM	NATT S SION 01	103 82 IRTK-PAT 1 0 0/0 0 59/63 0 0/0 0 0/0 0 0/0 0 0/0 0 0/0 0 0/0 0 0/0 0 0/0 0 0/0 1 0/0 0 0/0 1 0/0 0 0/0 1 0/0 0 0/0 1 0	488 2 59/63 2/37 16/16 32:30 16/16 32:30 16/16	23 23 35,875 5.05 75,55 75 75,55 75 75,55 75 75,55 75 75,55 75 75,55 75 75 75 75 75 75 75 75 75 75 75 75 7	T. Boyle A. Jones TEAM OPPONENTS PUNTING J. SCOTT TEAM OPPONENTS PUTT RETURNS T. Ervin T. Austin J. Jackson D. Shepherd C. Sullivan TEAM OPPONENTS WICKOFF RETURNS D. Shepherd T. Ervin M. Taylor J. Williams OPPONENTS M. Crosby TEAM OPPONENTS M. Grosby TEAM OPPONENTS M. Grosby TEAM OPPONENTS M. Grosby TEAM OPPONENTS M. Grosby TEAM OPPONENTS M. B. Grosby TEAM OPPONENTS M. B. Grosby TEAM OPPONENTS M. Grosby TEAM OPPON	1 2 11 16 NO 46 46 46 56 Sept. 11 17 NO 11 1 1 1 1 1 1 1 1 1 1 1 1 1 1 1 1	7 YDS 2,092 2,092 2,092 7,506 8 1 19 10 YDS 227 1966 1677 20 8 5 623 1,07 17/7/7/7/7/7/7/7/7/7/7/7/7/7/7/7/7/7/7	0 0 0 0 0 0 0 0 0 0 0 0 0 0 0 0 0 0 0	1 1 3 6 6 7 18 IN 0 3 15 5 0 5 21 21 4 7 7 6 0 6 6 6 5 7 7 6 0 6 6 5 7 7 6 0 6 6 5 7 7 6 0 6 6 5 7 7 6 0 6 6 5 7 7 6 0 6 6 5 7 7 6 0 6 6 5 7 7 6 0 6 6 5 7 7 6 0 0 0 0 0 0 0 0 0 0 0 0 0 0 0 0 0	0 0 0 0 0 0 0 0 0 0 0 0 0 0 0 0 0 0 0

DEFENSIVE STATS

	2020 R	EGULAR S			AY PACKERS DEFENSIV WEEK 17)	E STATS				
PLAYER	SOLO	ASST.	TOTAL	TFL	SACKS/YDS.	QBH	FR	FF	INT./YDS.	PD
A. Amos	66	17	83	4	2.0/12.0	3	1	0	2/47	9
K. Barnes	47	31	78	5	1.0/5.0	1	0	1	0/0	0
C. Kirksey	47	31	78	2	2.0/11.0	2	0	0	2/18	3
D. Savage	56	19	75	3	1.0/10.0	2	1	0	4/13	12
K. King	45	12	57	0	0.0/0.0	1	1	1	0/0	5
Z. Smith	36	15	51	12	12.5/81.5	23	2	4	0/0	2
J. Alexander	39	10	49	2	1.0/4.0	1	0	1	1/-4	13
P. Smith	29	13	42	7	4.0/24.0	11	1	0	0/0	3
K. Clark	28	13	41	3	2.0/12.0	6	0	0	0/0	0
C. Sullivan	30	10	40	0	0.0/0.0	0	0	0	1/7	6
R. Greene	28	12	40	1	1.5/13.5	3	0	1	1/17	5
D. Lowry	14	22	36	2	3.0/19.0	4	0	0	0/0	2
R. Gary	19	15	34	5	5.0/31.0	11	1	0	0/0	1
T. Summers	19	8	27	0	0.0/0.0	0	0	0	0/0	1
J. Jackson	21	3	24	1	0.0/0.0	0	0	0	0/0	2
W. Redmond	18	6	24	0	0.0/0.0	2	0	0	0/0	1
K. Martin	17	6	23	3	1.0/3.0	1	0	0	0/0	0
T. Lancaster	8	15	23	0	0.0/0.0	0	0	0	0/0	1
K. Keke	12	10	22	3	4.0/27.0	8	0	1	0/0	2
O. Burks	8	3	11	1	0.0/0.0	0	0	1	0/0	0
M. Adams	6	5	11	2	0.0/0.0	0	0	0	0/0	0
K. Hollman	7	1	8	0	0.0/0.0	0	0	0	0/0	3
V. Scott	7	0	7	2	1.0/1.0	1	0	0	0/0	0
B. Winn	2	4	6	0	0.0/0.0	0	0	0	0/0	2
J. Garvin	2	3	5	0	0.0/0.0	0	0	0	0/0	0
H. Black	3	0	3	0	0.0/0.0	0	0	1	0/0	0
S. Samuels	2	0	2	0	0.0/0.0	0	0	0	0/0	0
R. Ramsey	1	1	2	0	0.0/0.0	0	0	0	0/0	0
TOTALS	617	285	902	58	41.0/254.0	80	7	11	11/98	73
			DEF	ENSIVE	SCORES					

INT (1) (8:37) M.Stafford pass short left intended for D.Amendola INTERCEPTED by C.Sullivan at DET 7. C.Sullivan for 7 yards. vs. DET (09/20/20)

FR (1) (3:20) (Shotgun) M.Trubisky sacked at CHI 11 for -7 yards (Z.Smith). FUMBLES (Z.Smith) [Z.Smith], RECOVERED by GB-P.Smith at CHI 14. P.Smith for 14 yards. vs. CHI (11/29/20)

Safety (1) (11:43) K.Cousins sacked in End Zone for -4 yards, SAFETY (J.Alexander). @ MIN (09/13/20)

SPECIAL TEAMS BIG PLAYS

FR (0)

Regular Season defensive and special teams statistics are based on press box statistics.

SPECIAL TEAMS STATS

	2020			N SPECIAL TEAL				
PLAYER	TACKLES		ASSISTS	FOR FUMBLES	FUMBLE REC			BLKD PUNT
Ty Summers	12	8	4	0	0	0	0	0
Oren Burks	10	6	4	1	0	0	0	0
Randy Ramsey	9	4	5	0	0	0	0	0
Henry Black	7	4	3	0	0	0	0	0
Vernon Scott	6	4	2	0	0	0	0	0
John Lovett	4	3	1	0	0	0	0	0
Will Redmond	4	3	1	0	0	0	0	0
James Burgess	3	3	0	0	0	0	0	0
Raven Greene	3	1	2	0	0	0	0	0
Malik Taylor	3	2	1	0	0	0	0	0
Krys Barnes	2	2	0	0	0	0	0	0
Dominique Dafney	2	2	0	0	0	0	0	0
Ka'dar Hollman	2	0	2	0	0	0	0	0
Josh Jackson	2	0	2	0	0	0	0	0
Jamaal Williams	2	2	0	0	0	0	0	0
Hunter Bradley	1	0	1	0	0	0	0	0
Equanimeous St. Brown	1	1	0	0	0	0	0	0
Mason Crosby	1	1	0	0	0	0	0	0
Kamal Martin	1	0	1	0	0	0	0	0
Stanford Samuels	1	1	0	0	0	0	0	0
Chandon Sullivan	1	1	0	0	0	0	0	0
Dexter Williams	1	1	0	0	0	0	0	0
2020 TOTALS	78	49	29	1	0	0	0	0
OPPONENTS	56	34	22	2	4	0	0	1

41

OPPONENT STATS

LOS ANGELES RAMS / REGULAR SEASON WEEK 17 / THROUGH SUNDAY, JANUARY 3, 2021

VON 10, LOST						_				RUSHING						0110	
										C. Akers	NO. 145	YD 62		AVG 4.3		ONG 61	
/13	W	20-17		Dalla						D. Henderson Jr.	138	62	4	4.5		40	
/20	W	37-19			hiladelphia	I		69	796	M. Brown	101	41	8	4.1		19	
/27	L	32-35			uffalo					R. Woods	24	15	5	6.5		40	
/04	W	17-9			Giants					J. Goff	51	99	9	1.9		10	
11	W	30-10			ashington/					J. Wolford	6	56	3	9.3		14	
18	L	16-24			an Francis	00				C. Kupp	4	33	3	8.3		16	
26	W	24-10		Chic						J. Reynolds	1	5		5.0		5	
01	L	17-28		at M				12	,397	G. Everett	1	2		2.0		2t	
15	W	23-16		Seat						T. Highee	1	1		1.0		1	
23	W	27-24			ampa Bay			15	,730	V. Jefferson	1	-1		-1.0		-1	
/29	L	20-23		San	Francisco					TEAM	473	2,0		4.3		61	
06	W	38-28		at Ar	rizona						388	1,4		3.8		27	
10	W	24-3		New	England					OPPONENTS	300	1,4	00	3.0	- '	21	
20	L	20-23			Jets					RECEIVING	TAR	NO.	YDS		IVG	LONG	j ,
27	L	9-20		at Se	eattle					C. Kupp	125	92	974		0.6	55t	
03	W	18-7		Arizo	ona					R. Woods	130	90	936	- 1	0.4	56t	
		20	120 TE	ARA ST	ATISTICS					J. Reynolds	81	52	618		1.9	40t	
		20	J2U 1E	AIVI O I	MIIOIIUO		LAR	0	PP.	T. Higbee	60	44	522		1.9	44	
OT DOWNS										G. Everett	61	41	417	1	0.2	40	
ST DOWNS							352		280	V. Jefferson	31	19	220	1	1.6	31	
	Rushing						123		91	M. Brown	33	23	162	7	7.0	30	
	assing						206		170	D. Henderson Jr.	24	16	159		9.9	28	
	enalty		- /8/-				23		19	C. Akers	14	11	123	1	1.2	38	
		wn-Made					98/226	74/		J. Mundt	4	4	53	1	3.3	34	
		wn Efficie					43.4%		4%	TEAM	563	392	4,184		0.7	56t	
		own-Mac					8/17		9/21	OPPONENTS	524	347	3,401		9.8	59t	
		own Effic	ciency				47.1%		.9%								
TAL NET YAR							6,032		511	INTERCEPTIONS	NO.	YD		AVG		ONG	
	lvg. Per						377.0		31.9	D. Williams	4	21		5.3		19	
	otal Play						1,088		989	T. Hill	3	11	-	39.7		84t	
	lvg. Per	Play					5.5		4.6	J. Fuller	3	45		15.0		37	
T YARDS RUS							2,017		460	K. Young	1	79		79.0		79t	
A	lvg. Per	Game					126.1	ç	91.3	J. Ramsey	1	2		2.0		2	
T	otal Rus	hes					473		388	T. Rapp	1	0		0.0		0	
A	lvg. Per	Rush					4.3		3.8	J. Johnson III	1	0		0.0		0	
T YARDS PAS							4,015	3,	051	TEAM	14	26	6	19.0	1	84t	
	lvg. Per	Game					250.9	19	90.7	OPPONENTS	14	12		8.9		27t	
		ards Los	st				25/169	53/									
	ross Ya						4,184	3.	401	FUMBLES	FUM	L	.ST	FF	- 1	REC	
A	Attempts	/Comple	tions			5	90/392	548/		J. Goff	7		4	0		1	
		mpletio				_	66.4%	63	3%	J. Reynolds	2		1	0		2	
	lad Inter						14		14	C. Kupp	1		1	0		0	
INTS/AVERAG	ìE					E	8/45.6	84/4		M. Brown	1		1	0		0	
		ng Avera	ane				39.2	- 1,	13.9	R. Woods	2		1	0		0	
INT RETURN/			-5-				34/6.9	23/1	2 9	C. Akers	1		1	0		0	
CKOFF RETUR							25/20.6	26/2		G. Everett	1		1	0		0	
TERCEPTION		I/AVG					14/19.0		8.9	N. Webster	3		1	0		2	
NALTIES/YAR		i/Avu.					71/655		582	A. Corbett	0		0	0		1	
IMBLES/BALL							19/11		16/8	V. Jefferson	1		0	0		0	
UCHDOWNS	LUSI						43		33		0		0	0		1	
OCHDOMN2									33		U						
D									10	R. Havenstein TEAM			11	-		7	
	Rushing						19		12	TEAM	19		11 8	0		7	
P	assing						19 20		17	TEAM OPPONENTS	19 16		8	0		7	
P R	Passing Returns	1T0					19 20 4		17	TEAM OPPONENTS PUNTING	19 16 NO.	YDS	8 AVG	0 0 NET	ТВ	7 3	LG
P R (Tra Points /	Passing Returns ATTEME						19 20 4 38/42	32	17 4 2/ 32	TEAM OPPONENTS PUNTING J. Hekker	19 16 NO. 68	YDS 3,099	8 AVG 45.6	0 0 NET 39.2	5	7 3 IN 28	63
P R (Tra Points /1 Vo Point Con	Passing Returns ATTEMF NVERSION	ON/ATT.					19 20 4 38/42 1/1		17 4 2/32 0/1	TEAM OPPONENTS PUNTING J. Hekker TEAM	19 16 NO. 68 68	YDS 3,099 3,099	AVG 45.6 45.6	0 0 NET 39.2 39.2	5 5	7 3 IN 28 28	63 63
P R T ra Points / V o Point Con E ld Goals /A	Passing Returns ATTEMF NVERSIO TTEMPT	ON/ATT. 'S					19 20 4 38/42 1/1 24/30	22	17 4 2/32 0/1	TEAM OPPONENTS PUNTING J. Hekker	19 16 NO. 68	YDS 3,099	8 AVG 45.6	0 0 NET 39.2	5	7 3 IN 28	63
P R T ra Points / V o Point Con E ld Goals /A	Passing Returns ATTEMF NVERSIO TTEMPT	ON/ATT. 'S					19 20 4 38/42 1/1	22	17 4 2/32 0/1	TEAM OPPONENTS PUNTING J. Hekker TEAM OPPONENTS	19 16 NO. 68 68 84	YDS 3,099 3,099 4,065	8 45.6 45.6 48.4	0 0 NET 39.2 39.2 43.9	5 5 7	7 3 IN 28 28 35	63 63 72
P R T ra Points / Vo Point Con	Passing Returns Pattemp NVERSIO TTEMPT Possess	ON/ATT. 'S		Q2	Q3	Q4	19 20 4 38/42 1/1 24/30	22	17 4 2/32 0/1	TEAM OPPONENTS PUNTING J. Hekker TEAM OPPONENTS PUNT RETURNS	19 16 NO. 68 68 84 RET	YDS 3,099 3,099 4,065	8 45.6 45.6 45.4 48.4 YDS	0 0 NET 39.2 39.2 43.9	5 5 7 VG	7 3 IN 28 28 35 LONG	63 63 72
P R Tra Points/A Vo Point Con Eld Goals/A G. Time of P Ore by Peri	Passing Returns Pattemp NVERSIO TTEMPT Possess	ON/ATT. 'S Sion	1	Q2 101	Q3 87	Q4 103	19 20 4 38/42 1/1 24/30 32:02	22	17 4 2/32 0/1 2/26 1:58	TEAM OPPONENTS PUNTING J. Hekker TEAM OPPONENTS PUNT RETURNS N. Webster	19 16 NO. 68 68 84 RET 25	YDS 3,099 3,099 4,065 FC	8 45.6 45.6 48.4 YDS 185	0 0 NET 39.2 39.2 43.9	5 5 7 VG :.4	7 3 IN 28 28 28 35 LONG 34	63 63 72
P R RTRA POINTS/A VO POINT COM ELD GOALS/AT IG. TIME OF P CORE BY PERIO	Passing Returns Pattemp NVERSIO TTEMPT Possess	ON/ATT. 'S Sion Q1	<mark>1</mark>				19 20 4 38/42 1/1 24/30 32:02	22 27	17 4 2/32 0/1 2/26 1:58	TEAM OPPONENTS PUNTING J. Hekker TEAM OPPONENTS PUNT RETURNS N. Webster C. Kupp	19 16 NO. 68 68 84 RET 25 9	YDS 3,099 3,099 4,065 FC 17	8 45.6 45.6 48.4 YDS 185 50	0 0 NET 39.2 39.2 43.9	5 7 VG :4 :6	7 3 IN 28 28 35 LONG 34 10	63 63 72
P R TRA POINTS/A VO POINT COM ELD GOALS/A G. TIME OF P CORE BY PERI AM PONENTS	Passing Returns Pattemp NVERSIO TTEMPT Posses:	ON/ATT. 'S Sion Q1 81	1 1 6	101 123	87 47	103 60	19 20 4 38/42 1/1 24/30 32:02	22 27 0 0	17 4 2/32 0/1 2/26 7:58 PTS 372 296	TEAM OPPONENTS PUNTING J. Hekker TEAM OPPONENTS PUNT RETURNS N. Webster C. Kupp TEAM	19 16 NO. 68 68 84 RET 25 9	YDS 3,099 3,099 4,065 FC 17 11 28	8 AVG 45.6 45.6 48.4 YDS 185 50 235	0 0 NET 39.2 39.2 43.9 AV 7. 5	5 7 VG .4 .6	7 3 IN 28 28 28 35 LONG 34 10 34	63 63 72
P R TRA POINTS// O POINT COM ELD GOALS/A 'G. TIME OF P ORE BY PERI AM PONENTS ORING	Passing Returns Pattement Possess Possess Possess	ON/ATT. 'S SION Q1 81 66	1 1 6	101 123 RT	87 47 K-PAT	103 60 FG	19 20 4 38/42 1/1 24/30 32:02	22 27 0 0	17 4 2/32 0/1 2/26 7:58 PTS 372 296 PTS	TEAM OPPONENTS PUNTING J. Hekker TEAM OPPONENTS PUNT RETURNS N. Webster C. Kupp	19 16 NO. 68 68 84 RET 25 9	YDS 3,099 3,099 4,065 FC 17	8 45.6 45.6 48.4 YDS 185 50	0 0 NET 39.2 39.2 43.9 AV 7. 5	5 7 VG :4 :6	7 3 IN 28 28 35 LONG 34 10	63 63 72
P R RTRA POINTS// VO POINT CON ELD GOALS/A IG. TIME OF P CORE BY PERI AM PPONENTS CORING Gay	Passing Returns Pattement Possess Possess Possess Possess Possess Possess Possess Possess	ON/ATT. 'S SION 01 81 66 RU 0	1 1 6 PA 0	101 123 RT 0	87 47 K-PAT 16/16	103 60 FG 14/16	19 20 4 38/42 1/1 24/30 32:02	22 27 0 0 0	17 4 4 2/32 00/1 2/26 2/58 PTS 372 296 PTS 58	TEAM OPPONENTS PUNTING J. Hekker TEAM OPPONENTS PUNT RETURNS N. Webster C. Kupp TEAM	19 16 NO. 68 68 84 RET 25 9	YDS 3,099 3,099 4,065 FC 17 11 28	8 AVG 45.6 45.6 48.4 YDS 185 50 235 297	0 0 NET 39.2 39.2 43.9 AV 7. 5	5 7 VG .4 .6 .9	7 3 IN 28 28 28 35 LONG 34 10 34	63 63 72
P R TRA POINT S// O POINT COM ELD GOALS/AT G. TIME OF P ORE BY PERI AM PONENTS ORING Gay Woods	Passing Returns (ATTEMF NVERSIO TTEMPT POSSESS ODS	ON/ATT. 'S SION 01 81 66 0 RU 0 2	1 1 6 PA 0 6	101 123 RT 0 0	87 47 K-PAT 16/16 0/0	103 60 FG 14/16 0/0	19 20 4 38/42 1/1 24/30 32:02 0	22 27 0 0 0	17 4 2/32 0/1 2/26 7:58 PTS 372 296 PTS 58 48	TEAM OPPONENTS PUNTING J. Hekker TEAM OPPONENTS PUNT RETURNS N. Webster C. Kupp TEAM OPPONENTS	19 16 NO. 68 68 84 RET 25 9 34 23	YDS 3,099 3,099 4,065 FC 17 11 28 20	8 AVG 45.6 45.6 48.4 YDS 185 50 235 297 S	0 0 NET 39.2 39.2 43.9 AV 7 5	5 7 VG .4 .6 .9	7 3 IN 28 28 35 LONG 34 10 34 88t	63 63 72
P R RTRA POINT S// O POINT CO/ CO POINT CO/ G. TIME OF P ORE BY PERI AM PONENTS ORING Gay Woods Sloman	Passing Returns Pattemph Possess Cods	ON/ATT. S SION 81 660 0 RU 0 2 0	1 1 6 PA 0 6 0	101 123 RT 0 0 0	87 47 K-PAT 16/16 0/0 18/21	103 60 FG 14/16 0/0 8/11	19 20 4 38/42 1/1 24/30 32:02 0 2PT 0 0	22 27 0 0 0 0 0	17 4 2/32 0/1 2/26 2:58 PTS 372 296 PTS 58 48 42	TEAM OPPONENTS PUNTING J. Hekker TEAM OPPONENTS PUNT RETURNS N. Webster C. Kupp TEAM OPPONENTS KICKOFF RETURNS N. Webster	19 16 NO. 68 68 84 RET 25 9 34 23 NO.	YDS 3,099 3,099 4,065 FC 17 11 28 20 YD	8 AVG 45.6 45.6 48.4 YDS 185 50 235 297 S	0 0 NET 39.2 39.2 43.9 AV 7 5 6. 12	5 5 7 7 7 84 .6 .9 2.9	7 3 IN 28 28 35 LONG 34 10 34 88t	63 63 72
P R RTRA POINTS/ O POINT COM LD GOALS/A' G. TIME OF P ORE BY PERI AM PONENTS ORING Gay Woods Sloman Henderson Jr	Passing Returns ATTEMP NVERSIO TTEMPT POSSESS ODS	ON/ATT. S SION 81 660 0 2 0 5	PA 0 6 0	101 123 RT 0 0 0	87 47 K-PAT 16/16 0/0 18/21 0/0	103 60 FG 14/16 0/0 8/11 0/0	19 20 4 38/42 1/1 24/30 32:02 0 0 0 0	22 27 0 0 0 0 0 0	17 4 4 2/32 0/1 2/26 58 PTS 372 296 PTS 58 48 42 36	TEAM OPPONENTS PUNTING J. Hekker TEAM OPPONENTS PUNT RETURNS N. Webster C. Kupp TEAM OPPONENTS KICKOFF RETURNS N. Webster R. Calais	19 16 NO. 68 68 84 RET 25 9 34 23	YDS 3,099 3,099 4,065 FC 17 11 28 20	8 AVG 45.6 45.6 48.4 YDS 185 50 235 297 S 7	0 0 NET 39.2 39.2 43.9 AV 7 5 6.	5 5 7 7 VG (.4 .6 .9 2.9	7 3 IN 28 28 35 LONG 34 10 34 88t	63 63 72
P R RTA POINTS/ O POINT COM LD GOALS/A: G. TIME OF P ORE BY PERI AM PONENTS DRING Gay Woods Sloman Henderson Jr ligbee	Passing Returns ATTEMPT NVERSIG TTEMPT POSSES: ODS TE 0 8 0 7. 66	ON/ATT. S SION 01 81 66 0 RU 0 2 0 5 0 0	PA 0 6 0 1 5	101 123 RT 0 0 0 0	87 47 K-PAT 16/16 0/0 18/21 0/0 0/0	103 60 FG 14/16 0/0 8/11 0/0 0/0	19 20 4 38/42 1/1 24/30 32:02 0 0 0 0 0	22 27 0 0 0 0 0 0 0 0	17 4 4 2/32 0/1 2/26 2:58 PTS 372 296 PTS 58 48 42 36 32	TEAM PUNTING J. Hekker TEAM OPPONENTS PUNT RETURNS N. Webster C. Kupp TEAM OPPONENTS KICKOFF RETURNS N. Webster R. Calais V. Jefferson	19 16 NO. 68 68 84 RET 25 9 34 23 NO. 16 7	YDS 3,099 3,099 4,065 FC 17 11 28 20 YD 34 15	8 AVG 45.6 45.6 48.4 YDS 185 50 235 297 S 7	0 0 0 NET 39.2 39.2 43.9 AV 5. 6. 12 AVG 21.7 21.7 13.0	5 5 7 7 VG 3.4 6.6 9 2.9	7 3 IN 28 28 35 LONG 34 10 34 88t ONG 30 41	63 63 72
P R R R R R R R R R R R R R R R R R R R	Passing Returns (ATTEMF NVERSIO TTEMPT POSSES: ODS	ON/ATT. S SION 01 81 66 0 RU 0 2 0 5 0 5	PA 0 6 0 1 5	101 123 RT 0 0 0 0 0	87 47 K-PAT 16/16 0/0 18/21 0/0 0/0 0/0	103 60 FG 14/16 0/0 8/11 0/0 0/0 0/0	19 20 4 38/42 1/1 24/30 32:02 0 0 0 0 0 1	22 27 0 0 0 0 0 0 0	17 4 4 2/32 0/1 2/26 5:58 PTS 372 296 PTS 58 48 42 36 32 30	TEAM OPPONENTS PUNTING J. Hekker TEAM OPPONENTS PUNT RETURNS N. Webster C. Kupp TEAM OPPONENTS N. Webster R. Calais V. Jefferson X. Jones	19 16 NO. 68 68 84 RET 25 9 34 23 NO. 16 7	YDS 3,099 3,099 4,065 FC 17 11 28 20 YD 34 15 13	8 AVG 45.6 45.6 48.4 YDS 185 50 235 297 S	0 0 0 NET 39.2 39.2 43.9 AV 5.6 6.12 AVG 21.7 21.7 13.0 4.0	5 5 7 7 7 8.4 8.6 9 2.9	7 3 IN 28 28 35 LONG 34 10 34 88t ONG 30 41 13 4	63 63 72
P R R R R R R R R R R R R R R R R R R R	Passing Returns (ATTEMF NVERSIO TTEMPT POSSES: ODS TE 0 8 0 7. 6 5 5	ON/ATT. S SION 01 81 66 0 RU 0 2 0 5 0 5 4	PA 0 6 0 1 5	101 123 RT 0 0 0 0 0 0	87 47 K-PAT 16/16 0/0 18/21 0/0 0/0	103 60 FG 14/16 0/0 8/11 0/0 0/0	19 20 4 38/42 1/1 24/30 32:02 0 0 0 0 0 0 0	222 277 0 0 0 0 0 0 0 0 0 0 0 0 0 0 0 0 0 0 0	17 4 4 2/32 0/1 2/26 2:58 PTS 372 296 PTS 58 48 42 36 32	TEAM OPPONENTS PUNTING J. Hekker TEAM OPPONENTS PUNT RETURNS N. Webster C. Kupp TEAM OPPONENTS KICKOFF RETURNS N. Webster R. Calais V. Jefferson X. Jones TEAM	19 16 NO. 68 68 84 RET 25 9 34 23 NO. 16 7 1	YDS 3,099 3,099 4,065 FC 17 11 28 20 YD 34 15 13 4	8 AVG 45.6 45.6 48.4 YDS 185 50 235 297 S 7	0 0 NET 39.2 39.2 43.9 AV 7. 5 6. 12 AVG 21.7 21.7 13.0 4.0	5 5 7 7 7 8 8 8 8 8 8 8 8 8 8 8 8 8	7 3 IN 28 28 35 LONG 34 10 34 88t ONG 30 41 13 4	63 63 72
P R RTRA POINTSO FOR STATE OF POINT COP LID GOALS/A'C G. TIME OF P ORE BY PERI AM PONENTS ORING Gay Woods Sloman Henderson Jr Highee Brown Goff	Passing Returns (ATTEMF NVERSIO TTEMPT POSSES: ODS	ON/ATT. S SION 01 81 66 0 RU 0 2 0 5 0 5 4	PA 0 6 0 1 5	101 123 RT 0 0 0 0 0	87 47 K-PAT 16/16 0/0 18/21 0/0 0/0 0/0	103 60 FG 14/16 0/0 8/11 0/0 0/0 0/0	19 20 4 38/42 1/1 24/30 32:02 0 0 0 0 0 0 0	22 27 0 0 0 0 0 0 0	17 4 4 2/32 0/1 2/26 5:58 PTS 372 296 PTS 58 48 42 36 32 30	TEAM OPPONENTS PUNTING J. Hekker TEAM OPPONENTS PUNT RETURNS N. Webster C. Kupp TEAM OPPONENTS N. Webster R. Calais V. Jefferson X. Jones	19 16 NO. 68 68 84 RET 25 9 34 23 NO. 16 7	YDS 3,099 3,099 4,065 FC 17 11 28 20 YD 34 15 13	8 AVG 45.6 45.6 48.4 YDS 185 50 235 297 S 7	0 0 0 NET 39.2 39.2 43.9 AV 5.6 6.12 AVG 21.7 21.7 13.0 4.0	5 5 7 7 7 8 8 8 8 8 8 8 8 8 8 8 8 8	7 3 IN 28 28 35 LONG 34 10 34 88t ONG 30 41 13 4	63 63 72
P. R. R. R. R. POINTS, OP DOINT COM. P. C. T. M. M. C. T. M. M. C. T. M. M. C. T. M. M. C. T. M. M. C. T. M. M. C. T. M. M. C. T. M. C. T. M.	Passing Returns (ATTEMF NVERSIO TTEMPT POSSES: ODS TE 0 8 0 7. 6 5 5	ON/ATT. S SION 01 81 66 0 RU 0 2 0 5 0 5 4 2	PA 0 6 0 1 5 0 0	101 123 RT 0 0 0 0 0 0	87 47 K-PAT 16/16 0/0 18/21 0/0 0/0 0/0 0/0	103 60 FG 14/16 0/0 8/11 0/0 0/0 0/0 0/0 0/0	19 20 4 38/42 1/1 24/30 32:02 2PT 0 0 0 0 0	222 277 0 0 0 0 0 0 0 0 0 0 0 0 0 0 0 0 0 0 0	17 4 2/32 0/1 2/26 2:58 PTS 372 296 PTS 58 48 42 36 32 30 24 18	TEAM OPPONENTS PUNTING J. Hekker TEAM OPPONENTS PUNT RETURNS N. Webster C. Kupp TEAM OPPONENTS KICKOFF RETURNS N. Webster R. Calais Y. Jefferson X. Jones TEAM OPPONENTS	19 16 NO. 68 68 84 RET 25 9 34 23 NO. 16 7 1	YDS 3,099 3,099 4,065 FC 17 11 28 20 YD 34 15 13 4	8 AVG 45.6 45.6 48.4 YDS 185 50 235 297 S 7 2	0 0 NET 39.2 39.2 43.9 AV 7. 5 6. 12 AVG 21.7 21.7 13.0 4.0	5 5 7 VG .44 .66 .9 2.9	7 3 IN 28 28 35 LONG 34 10 34 88t ONG 30 41 13 4	63 63 72
P R R R R R R R R R R R R R R R R R R R	Passing Returns PATTEMFN POSSESS PODS TEMPT 0 8 0 0 7. 66 5 5 4 4	ON/ATT. S SION 01 81 66 0 RU 0 2 0 5 0 5 4 2	PA 0 6 0 1 5 0 0	101 123 RT 0 0 0 0 0 0 0	87 47 K-PAT 16/16 0/0 18/21 0/0 0/0 0/0 0/0	103 60 FG 14/16 0/0 8/11 0/0 0/0 0/0 0/0	19 20 4 38/42 1/1 24/30 32:02 2PT 0 0 0 0 0 0	222 27 0 0 0 0 0 0 0 0 0 0 0 0 0 0 0 0 0	17 4 2/32 0/1 2/26 2:58 PTS 372 296 PTS 58 48 42 36 32 30 24	TEAM OPPONENTS PUNTING J. Hekker TEAM OPPONENTS PUNT RETURNS N. Webster C. Kupp TEAM OPPONENTS KICKOFF RETURNS N. Webster R. Calais V. Jefferson X. Jones TEAM OPPONENTS FIELD GOALS	19 16 NO. 68 88 84 RET 25 9 34 23 NO. 16 7 1 1 1 25 26	YDS 3,099 3,099 4,065 FC 17 11 28 20 YD 34 15 13 4 51 73	8 AVG 45.6 45.6 48.4 YDS 185 50 235 297 S 7 2 3 6 7	0 0 0 NET 39.2 39.2 43.9 AV 7 5 6. 12 AVG 21.7 21.7 13.0 4.0 20.6 28.3	5 5 7 VG .44 .66 .9 2.9	7 3 IN 28 28 35 LONG 34 10 34 88t 00NG 41 113 4 441 554	63 63 72
P. R. R. R. R. POINTS. IO POINT COME BY PERI AM POINTS ORING Gay Woods Sioman Henderson Jr Higher Brown Goff Akers Hill Kupp	Passing Returns PATTEMFN POSSESS FODS TEMPT 0 8 0 6 5 5 4 3 3	ON/ATT. S SION 01 81 66 0 RU 0 2 0 5 0 5 4 2 0 0	PA 0 6 0 1 5 0 0	101 123 RT 0 0 0 0 0 0 0 0 0 0 0	87 47 K-PAT 16/16 0/0 18/21 0/0 0/0 0/0 0/0 0/0	103 60 FG 14/16 0/0 8/11 0/0 0/0 0/0 0/0 0/0	19 20 4 38/42 1/1 24/30 32:02 2PT 0 0 0 0 0 0	222 27 0 0 0 0 0 0 0 0 0 0 0 0 0 0 0 0 0	17 4 2/32 2/32 1:58 PTS 372 296 PTS 58 48 42 36 32 30 24 18	TEAM OPPONENTS PUNTING J. Hekker TEAM OPPONENTS PUNT RETURNS N. Webster C. Kupp TEAM OPPONENTS KICKOFF RETURNS N. Webster R. Calais V. Jefferson X. Jones TEAM OPPONENTS S. Sloman	19 16 NO. 68 68 84 RET 25 9 34 23 NO. 16 7 1 1 25 26	YDS 3,099 3,099 4,065 FC 17 11 28 20 YD 34 15 13 4 511	8 AVG 45.6 45.6 48.4 YDS 185 50 235 297 S 7 2 3	0 0 0 NET 39.2 39.2 43.9 7 5 6. 12 21.7 21.7 13.0 4.0 20.6 28.3	5 5 7 VG :4 .6 .9 2.9	7 3 1N 28 28 35 10 34 10 34 88t 0NG 0NG 41 11 13 4 41	63 63 72
P R RTRA POINTS/ (O POINT CO) ELD GOALS/A' G. TIME OF P ORE BY PERI AM PONENTS ORING Gay Woods Sloman Henderson Jr Heighee Brown Goff Akkers Hill Kupp Everett	Passing Returns ATTEMF NVERSIG TTEMPT POSSESS IODS TI 0 8 0 0 7. 6 5 5 5 4 4 3 3 3 3 2	DN/ATT. S SION 01 81 66 0 RU 0 2 0 5 0 5 4 2 0 0 1	PA 0 6 0 1 5 0 0 1 0 3 1	101 123 RT 0 0 0 0 0 0 0 0 0 0	87 47 16/16 0/0 18/21 0/0 0/0 0/0 0/0 0/0 0/0 0/0	103 60 FG 14/16 0/0 8/11 0/0 0/0 0/0 0/0 0/0 0/0	19 20 38/42 1/1 24/30 32:02 2PT 0 0 0 0 0 0 0 0	22 27 0 0 0 0 0 0 0 0 0 0 0 0	17 4 2/32 2/0/1 2/26 2:58 PTS 372 296 PTS 58 48 42 36 32 30 24 18 18	TEAM OPPONENTS PUNTING J. Hekker TEAM OPPONENTS PUNT RETURNS N. Webster C. Kupp TEAM OPPONENTS KICKOFF RETURNS N. Webster R. Calais V. Jefferson X. Jones TEAM OPPONENTS FIELD GOALS S. SIOman K. Forbath	19 16 NO. 68 68 84 RET 25 9 34 23 NO. 16 7 1 1 25 26	YDS 3,099 3,099 4,065 FC 17 11 28 20 YD 34 15 13 4 511 73	8 AVG 45.6 45.6 48.4 YDS 185 50 235 297 S 7 2 3 6 7	0 0 0 NET 39.2 39.2 43.9 A17 5 6 6 12 21.7 21.7 21.7 4.0 20.6 28.3 30.39 5/5 0/0	5 5 7 VG :4 .6 .9 2.9 LC 3 4	7 3 IN 28 28 35 LONG 34 10 34 88t 88t 41 13 4 41 15 54	63 63 72
P. R.	Passing Returns ATTEMM NVERSII TOOSESS: 0 8 0 6 5 5 4 3 3 3 3 2 2 2	DN/ATT. \$ SION 01 81 66 0 RU 0 2 0 5 4 2 0 0 1 0	PA 0 6 0 1 5 0 0 1 0 3 1 2	101 123 RT 0 0 0 0 0 0 0 0 0 0 0 0	87 47 K-PAT 16/16 0/0 18/21 0/0 0/0 0/0 0/0 0/0 0/0 0/0 0/0	103 60 FG 14/16 0/0 8/11 0/0 0/0 0/0 0/0 0/0 0/0 0/0 0/0 0/0	19 20 4 38/42 1/1 24/30 32:02 C C C C C C C C C C C C C C C C C C C	222 27 0 0 0 0 0 0 0 0 0 0 0 0 0 0 0 0 0	17 4 2/32 2/0/1 2/26 2/35 2/26 2/36 2/37 2/36 2/36 37 2/36 38 48 42 30 24 18 18 18 12	TEAM OPPONENTS PUNTING J. Hekker TEAM OPPONENTS PUNT RETURNS N. Webster C. Kupp TEAM OPPONENTS KICKOFF RETURNS N. Webster R. Calais V. Jefferson TEAM OPPONENTS TEAM OPPONENTS S. Sloman K. Forbath M. Gay	19 16 NO. 68 84 RET 25 9 34 23 NO. 16 6 7 1 1 1 25 26	YDS 3,099 3,099 4,065 FC 17 11 28 20 YD 34 15 13 4 51 73 20-2/2 2/2	8 AVG 45.6 45.6 48.4 YBS 185 50 235 297 S 7 2 3 6 7 2 2 3 2 2 2 2 2 2 2 2 2 2 2 2 2	0 0 0 NET 39.2 39.2 43.9 A1 7 5 6. 12 21.7 21.7 13.0 4.0 20.6 28.3 30-39 5/5 0/0 5/6	5 5 7 7 7 7 4 6 6 9 2.9 1 1 4 4 4	7 3 IN 28 28 35 LONG 34 10 34 88t 10 34 88t 113 4 441 54 11/2 00/1 6/7	63 63 72
P R R R R R R R R R R R R R R R R R R R	Passing Returns ATTEMP POSSES: 000 S	ON/ATT. S SION 81 66 0 RU 0 2 0 5 0 5 4 2 0 0 1 0 0 0	PA 0 6 0 1 5 0 0 1 0 3 1 2 0	101 123 RT 0 0 0 0 0 0 0 0 0 0 0 0 0 0 0	87 47 K-PAT 16/16 0/0 18/21 0/0 0/0 0/0 0/0 0/0 0/0 0/0 0/0 0/0 0/	103 60 FG 14/16 0/0 8/11 0/0 0/0 0/0 0/0 0/0 0/0 0/0 0/0 0/0	19 200 4 4 38/42 1/1 24/30 32:02 0 0 0 0 0 0 0 0 0 0 0 0 0 0 0 0 0 0	222 27 0 0 0 0 0 0 0 0 0 0 0 0 0 0 0 0 0	17 4 2,732 2,071 2,725 2,732 2	TEAM OPPONENTS PUNTING J. Hekker TEAM OPPONENTS PUNT RETURNS N. Webster C. Kupp TEAM OPPONENTS KICKOFF RETURNS N. Webster R. Calais Y. Jefferson X. Jones TEAM OPPONENTS FIELD GOALS S. Sloman K. Forbath M. Gay TEAM	19 16 NO. 68 68 84 RET 25 9 34 23 NO. 16 7 1 1 25 26 1-19 0/0 0/0 0/0	YDS 3,099 3,099 4,065 FC 17 11 28 20 YD 344 155 13 4 551 73 20-27 667	AVG 45.6 45.6 48.4 VDS 185 50 235 297 7 2 2 3 3 2 2 7	0 0 0 NET 39.2 39.2 43.9 AVG 21.7 21.7 13.0 4.0 20.6 28.3 30.39 5/5 5/6 10/11	5 5 7 7 WG .4 .6 .6 .9 9 29	7 3 IN 28 28 35 LONG 34 10 34 88t 800 34 41 113 4 41 154 1/2 6/7 7/7/10	63 63 72
P R R RTTRA POINTS/ VO POINT COP ELD GOALS/ G. TIME OF P ONE BY PERI AM PPONENTS CORING Gay Woods Sloman Henderson Jr Highee Brown Goff Akers Hill Kupp Everett Reynolds Forbath	Passing Returns ATTEMM NVERSII TOOSESS: 0 8 0 6 5 5 4 3 3 3 3 2 2 2	ON/ATT. S SION 01 81 66 0 RU 0 2 0 5 0 5 4 2 0 0 1 0 0 0 0	PA 0 6 0 1 5 0 0 1 0 3 1 2 0 1	101 123 RT 0 0 0 0 0 0 0 0 0 0 0 0 0 0 0 0 0 0 0	87 47 K-PAT 16/16 0/0 18/21 0/0 0/0 0/0 0/0 0/0 0/0 0/0 0/0 0/0 0/	103 60 FG 14/16 0/0 8/11 0/0 0/0 0/0 0/0 0/0 0/0 0/0 0/0 0/0	19 20 4 4 38/42 1/1 24/30 32:02 0 0 0 0 0 0 0 0 0 0 0 0 0 0 0 0 0 0	222 27 0 0 0 0 0 0 0 0 0 0 0 0 0 0 0 0 0	17 4 2/32 2/0/1 2/26 296 PTS 58 48 42 36 32 36 32 30 24 18 18 12 12 10 6	TEAM OPPONENTS PUNTING J. Hekker TEAM OPPONENTS PUNT RETURNS N. Webster C. Kupp TEAM OPPONENTS KICKOFF RETURNS N. Webster R. Calais V. Jefferson X. Jones TEAM OPPONENTS FIELD GOALS S. SIOMAN K. FORbath M. Gay TEAM OPPONENTS	19 16 NO. 68 84 RET 25 9 34 23 NO. 16 7 1 1 25 26 1-19 0/0 0/0 0/0	YDS 3,099 3,099 4,065 FC 17 11 28 20 YD 34 4 4 15 15 13 20 20 2/2 2/2 2/2 6/6/64/	AVG 45.6 45.6 45.6 48.4 48.4 48.4 48.4 185 50 235 297 8 8 7 7 2 3 3 2 2 2 7 7 4 4	0 0 0 NET 39.2 39.2 43.9 AV 7 5 6. 21.7 21.7 13.0 4.0 20.6 28.3 30-39 5/5 0/0 5/6 10/11 9/10	5 5 7 7 7 8 8 9 9 2.9 1	7 3 1N 28 28 35 28 35 10 34 10 34 88t 113 4 441 113 4 411 116 6/7 77/10 8/9	63 63 72
P R R R R R R R R R R R R R R R R R R R	### Page 1	DN/ATT. \$ SION 01 81 66 00 02 00 55 00 55 42 00 01 10 00 00 00	PA 0 6 0 1 5 0 0 1 0 3 1 2 0	101 123 RT 0 0 0 0 0 0 0 0 0 0 0 0 0 0 0	87 47 K-PAT 16/16 0/0 18/21 0/0 0/0 0/0 0/0 0/0 0/0 0/0 0/0 0/0 0/	103 60 FG 14/16 0/0 8/11 0/0 0/0 0/0 0/0 0/0 0/0 0/0 0/0 0/0	19 20 4 4 38/42 1/1 24/30 32:02 0 0 0 0 0 0 0 0 0 0 0 0 0 0 0 0 0 0	222 27 0 0 0 0 0 0 0 0 0 0 0 0 0 0 0 0 0	17 4 2,732 2,071 2,725 2,732 2	TEAM OPPONENTS PUNTING J. Hekker TEAM OPPONENTS PUNT RETURNS N. Webster C. Kupp TEAM OPPONENTS KICKOFF RETURNS N. Webster R. Calais Y. Jefferson X. Jones TEAM OPPONENTS FIELD GOALS S. Sloman K. Forbath M. Gay TEAM	19 16 NO. 68 68 84 RET 25 9 34 23 NO. 16 7 1 1 25 26 1-19 0/0 0/0 0/0 0/0 0/0 0/0 0 63 316) (3	YDS 3,099 4,065 FC 17 11 28 20 YD 34 4 15 15 17 3 20 -2 2/2 2/2 6/6 4/	AVG 45.6 45.6 48.4 48.4 48.4 48.4 49.5 50 235 297 297 3 3 2 2 2 7 4	0 0 0 NET 39.2 39.2 43.9 AI 7 5 6 6 12 21.7 21.7 13.0 20.6 28.3 30.39 5/5 0/0 5/6	5 5 7 7 VG 4.6 6.9 9 9 2.9 1 1 1 1 1 1 1 1 1 1 1 1 1 1 1 1 1 1 1	7 3 1N 28 28 35 10 0NG 34 10 34 88t 10 0NG 113 4 4 41 1554	63 63 72

2-Pt Conv: T. Higbee 1, TM 1-1, OPP 0-1

(396, 37LU) (356) (466, 456, 456) (446, 516, 356) (286, 346, 276) **OPP:** (53WR, 33G) (386, 33G) (35G, 37G, 27G) (48G) (49G) (42G) (37G, 61G, 39G) (38G) (50WR, 46G, 44G, 42G) (48WL) (29G) (39G, 25G, 21G) (45G, 49G) (37B)

PASSING	ATT	CMP	YDS	CMP%	YDS/ATT	TD	TD%	INT	INT%	LONG	SACK/	LOST	RATING
J. Goff	552	370	3,953	67.0	7.2	20	3.6	13	2.4	56t	23/	161	90.0
J. Wolford	38	22	231	57.9	6.1	0	0.0	1	2.6	38	2/	8	64.7
TEAM	590	392	4,184	66.4	7.1	20	3.4	14	2.4	56t	25/	169	88.4
OPPONENTS	548	347	3.401	63.3	6.2	17	3.1	14	2.6	59t	53/	350	80.4

OFFENSE - TEAM STATS - GAME-BY-GAME

															_		
	00//0										AME OF		10/10	10/10		0.1.100	
	09/13 @	09/20	09/27 @	10/05	10/18	10/25 @	11/01	11/05 @	11/15	11/22 @	11/29	12/06	12/13 @	12/19	12/27	01/03 @	
	MIN	DET	NO	ATL	TB	HOU	MIN	SF	JAX	IND	CHI	PHI	DET	CAR	TEN	CHI	Totals
FIRST DOWNS																	
Total	31	26	24	22	13	22	24	21	16	21	28	20	26	20	27	17	358
Rushing	11 17	9 13	6 14	4 17	4 9	5 15	5 17	6 13	3 11	7 13	14 13	6 14	10 15	9	12 14	3 13	114 216
Passing	3	4	4	17	0	2	2	2	2	1	1	0	1	3	14	1	28
Penalty	- 0	7								'		- 0	-	- 0			20
THIRD DOWNS Attempts	11	12	11	11	17	12	11	12	13	9	11	12	11	12	8	7	180
Converted	6	6	5	6	7	7	5	6	5	4	6	5	8	5	4	4	89
Percentage	54.5	50.0%	45.5	54.5	41.2	58.3	45.5	50.0%	38.5	44.4	54.5%	41.7%	72.7	41.7	50.0	57.1	49.4%
	%		%	%	%	%	%		%	%			%	%	%	%	
FOURTH DOWNS	2	1	2	2	0	0	5	1	1	1	3	1	0	0	2	0	21
Attempts Converted	1	l i	1	1	0	0	3	1	0	0	3	1	0	0	1	0	13
Percentage	50.0	100.0	50.0	50.0	Õ	0	60.0	100.0	0.0%		100.0	100.0	0	Õ	50.0	0	61.9%
. or contago	%	%	%	%			%	%			%	%			%		
TOT. OFFENSE																	
Net Yards	522	488	369	403	201	379	400	405	395	367	393	437	410	291	448	316	6,224
Plays	76 6.9	66 7.4	59 6.3	60 6.7	61 3.3	61 6.2	66 6.1	63 6.4	60 6.6	57 6.4	68 5.8	61 7.2	64 6.4	61 4.8	63 7.1	44 7.2	990 6.3
Avg./Play	0.9	7.4	0.3	0.7	3.3	0.2	0.1	0.4	0.0	0.4	5.0	1.2	0.4	4.0	7.1	1.2	0.3
RUSHING Net Yards	158	259	98	88	94	96	109	111	80	66	182	149	120	195	234	79	2.118
Rush. Att.	32	35	26	26	21	27	24	31	25	18	39	25	31	27	37	19	443
Avg./Att.	4.9	7.4	3.8	3.4	4.5	3.6	4.5	3.6	3.2	3.7	4.7	6.0	3.9	7.2	6.3	4.2	4.8
PASSING																	
Net Yards	364	229	271	315	107	283	291	294	315	301	211	288	290	96	214	237	4,106
Attempts	44	30 18	32 21	33	35 16	34	41	31 25	34 24	38 27	29	34 25	33	29 20	25	24 19	526
Completions Intercepted	32 0	0	0	27 0	2	23 0	27 0	0	1	1	21 0	0	26 0	0	21	0	372 5
Gross Yards	364	240	283	327	160	283	291	305	325	311	211	295	290	143	231	240	4.299
Sacked	0.0	1.0	1.0	1.0	5.0	0.0	1.0	1.0	1.0	1.0	0.0	2.0	0.0	5.0	1.0	1.0	21.0
Yards Lost	0	11	12	12	53	0	0	11	10	10	0	7	0	47	17	3	193
ADVANCES																	
Rushes	32 32	35 18	26 21	26 27	21 16	27 23	24 27	31 25	25 24	18 27	39 21	25 25	31 26	27 20	37 21	19 19	443 372
Completions	64	53	47	53	37	50	51	56	49	45	60	50 50	26 57	47	58	38	815
Totals Total Drives	10	10	11	9	12	11	8	11	13	13	9	10	8	11	10	8	164
PENALTIES		_		_												_	-
Number	6	8	2	3	6	5	9	5	4	7	3	5	12	5	0	4	84
Yards	63	60	10	30	76	40	85	45	35	45	17	30	68	50	0	30	684
FUMBLES									_	_				_			
Number	1	0	0	0	1	0	1	0	2	3	0	1	0	0	1	1	11
Lost	0	0	0	0	0	0	1	0	1	3	0	0	0	0	0	1	6
PUNTING Yards	40	128	38	81	325	207	38	154	215	117	92	194	101	275	0	87	2,092
Punts	1	3	1	2	7	5	1	3	5	3	2	4	2	6	0	2	47
Net Avg.	40.0	42.7	24.0	30.5	42.1	31.3	38.0	40.3	20.4	36.0	46.0	30.3	40.5	42.5	0.0	43.5	36.3
Gross Avg.	40.0	42.7	38.0	40.5	46.4	41.4	38.0	51.3	43.0	39.0	46.0	48.5	50.5	45.8	0.0	43.5	44.5
<u>SCORING</u>		4.5				0-				٥.		0.0		٥.	4.5	0-	
Points	43 3	42 3	37 3	30 7	10	35 7	22 7	34 7	24 0	31 7	41	30 0	31 7	24 7	40 6	35 0	509 80
Q1 Q2	19	14	10	13	10 0	14	7	14	17	21	6 21	14	7	14	13	21	219
Q3	7	17	14	7	0	7	Ó	10	0	0	14	6	7	0	14	0	103
Q4	14	8	10	3	0	7	8	3	7	3	0	10	10	3	7	14	107
OT	0	0	0	0	0	0	0	0	0	0	0	0	0	0	0	0	0
TD Rushing	1	2	1	0	1	1	0	0	1	1	1	1	1	2	2	1	16
TD Passing TD KO Returns	4	2	3	0	0	0	3	4 0	2	3 0	4 0	3 0	3	1	4 0	0	48 0
TD Punt Returns	0	0	0	0	0	0	0	0	0	0	0	0	0	0	0	0	Ö
TD Sp. Teams	Ö	Ö	Ö	Ö	Ö	Ö	Ö	0	Ö	Ö	Ö	Ö	0	Ö	Ö	Ö	0
TD Def. Returns	0	1	0	0	0	0	0	0	0	0	1	0	0	0	0	0	2
FG Attempts	2	2	3	1	1	0	0	2	1	1	0	1	1	1	0	0	16
	2	2	3	1	1	0	0	2	1	1	0	1	1	1	0	0	16
FG Made			0	0	0	0	Α										
FG Made Safety	1	0	0	0	0	0	0	0	0	0	0	0	0	0	0	0	1 3
FG Made			0 0 0			-		0 0 0		-	0 0 0		0 0	0 0 0		-	1 3 2
FG Made Safety 2-Pt Attempts	1 0 0	0 1 1	0	0	0	0	1	0	0	0	0	0	0	0	1	0	3

DEFENSE - TEAM STATS - GAME-BY-GAME

FIRST DOWNS Total 25	24
FIRST DOWNS Total 25	332 119 184 29 185 73 9.5%
FIRST DOWNS Total 25	332 119 184 29 185 73 9.5%
FIRST DOWNS Total 25	332 119 184 29 185 73 9.5%
Total 25	119 184 29 185 73 9.5%
Penalty	184 29 185 73 9.5%
Penalty	29 185 73 9.5% 24
THIRD DOWNS Attempts 6 12 11 12 12 14 8 10 13 16 10 13 10 12 11 15 16 Converted 3 6 5 3 5 6 4 3 3 4 6 4 4 5 4 5 6 7 Percentage 50.0% 50.0% 45.5% 25.0% 41.7% 42.9% 50.0% 30.0% 30.8% 37.5% 40.0% 30.8% 50.0% 33.3% 45.5% 40.0% 39.8% 50.0% 33.3% 45.5% 40.0% 39.8% 50.0% 30.8% 50.0% 33.3% 45.5% 40.0% 39.8% 50.0% 30.0% 50.0%	185 73 9.5%
Attempts 6 12 11 12 12 14 8 10 13 16 10 13 10 12 11 15 15 15 Converted 3 6 5 3 5 6 4 3 3 4 6 4 5 4 5 6 7 Percentage 50.0% 50.0% 45.5% 25.0% 41.7% 42.9% 50.0% 30.0% 30.8% 37.5% 40.0% 30.8% 50.0% 33.3% 45.5% 40.0% 39.8% 50.0% 30.8% 50.0% 33.3% 45.5% 40.0% 39.8% 50.0% 30.8% 50.0% 30.8% 50.0% 33.3% 45.5% 40.0% 39.8% 50.0% 30.8% 50.0% 30.8% 50.0% 33.3% 45.5% 40.0% 39.8% 50.0% 30.0% 30.8% 50.0% 30.0% 30.0% 30.8% 50.0% 30.0% 30.0% 30.8% 50.0% 30.0% 30.0% 30.8% 50.0% 30.0% 30.0% 30.0% 30.0	73 9.5% 24
Converted Percentage 3 6 5 3 5 6 4 3 4 6 4 4 5 4 5 6 7 7 7 7 8 5 6 7 8 9 8 7 5 4 5 4 5 6 6 7 7 8 9 9 9 8 9 8 3 8	73 9.5% 24
Percentage	9.5% 24
FOURTH DOWNS	
Converted Percentage 0 0 1 2 0 0 1 0 0 2 1 1 0 1 0 5 1 Percentage 0.0% 0.0% 100.0% 50.0% 0 0.0% 100.0% 0.0% 100.0% 100.0% 100.0% 0 0 50.0% 0.0% 83.3% 58. TOT. OFFENSE Net Yards 382 307 397 327 324 365 324 337 260 420 350 278 293 364 260 356 5,3 Plays 49 58 58 68 63 64 49 53 61 74 65 59 59 65 55 74 91 Avg_/Play 7.8 5.3 6.8 4.8 5.1 5.7 6.6 6.4 4.3 5.7 5.4 4.7 5.0 5.6 4.7 4.8 5.	
Percentage 0.0% 0.0% 100.0%50.0% 0 0.0% 100.0% 0.0% 0.0% 100.0%100.0%100.0% 100.0% 0 50.0% 0.0% 83.3% 58. TOT. OFFENSE Net Yards 382 307 397 327 324 365 324 337 260 420 350 278 293 364 260 356 5,3 Plays 49 58 58 68 63 64 49 53 61 74 65 59 59 65 55 74 99 Avg_Play 7.8 5.3 6.8 4.8 5.1 5.7 6.6 6.4 4.3 5.7 5.4 4.7 5.0 5.6 4.7 4.8 5.	
TOT. OFFENSE Net Yards 382 307 397 327 324 365 324 337 260 420 350 278 293 364 260 356 5,3 Plays 49 58 58 68 63 64 49 53 61 74 65 59 59 65 55 74 99 Avg_Play 7.8 5.3 6.8 4.8 5.1 5.7 6.6 6.4 4.3 5.7 5.4 4.7 5.0 5.6 4.7 4.8 5.	14
Net Yards 382 307 397 327 324 365 324 337 260 420 350 278 293 364 260 356 5,3 Plays 49 58 58 68 63 64 49 53 61 74 65 59 59 65 55 74 97 Avg_/Play 7.8 5.3 6.8 4.8 5.1 5.7 6.6 6.4 4.3 5.7 5.4 4.7 5.0 5.6 4.7 4.8 5.	8.3%
Plays 49 58 58 68 63 64 49 53 61 74 65 59 59 65 55 74 97 Avg_/Play 7.8 5.3 6.8 4.8 5.1 5.7 6.6 6.4 4.3 5.7 5.4 4.7 5.0 5.6 4.7 4.8 5.	,344
Avg/Play 7.8 5.3 6.8 4.8 5.1 5.7 6.6 6.4 4.3 5.7 5.4 4.7 5.0 5.6 4.7 4.8 5.	974
	5.5
RUSHING	
Net Yards 134 89 122 78 158 79 173 55 109 140 121 117 51 115 156 108 1,8	,805
THEORY AND THE STATE OF THE STA	397
	4.5
PASSING Net Yards 248 218 275 249 166 286 151 282 151 280 229 161 242 249 104 248 3,5	E20
	536 536
	346
	11
Gross Yards 259 244 288 285 166 309 160 291 169 288 242 188 273 258 121 252 3,7	3,793
	41.0
1.11.12 = 1.11	254
ADVANCES Rushes 22 21 20 25 35 22 34 17 23 37 16 25 15 27 27 31 35	397
	346
	743
Total Drives 10 11 11 9 11 12 7 10 12 14 9 9 8 10 9 9 16	161
PENALTIES PENALTIES	
INGINION TO THE PARTY OF THE PA	79
Turdo	734
FUMBLES Number	15
	7
PUNTING	
	2,506
Punts 2 5 3 3 5 4 3 4 6 2 2 5 3 4 4 1 5	56
[42.0
	44.8
SCORING Points 34 21 30 16 38 20 28 17 20 34 25 16 24 16 14 16 36	369
	71
	92
03 0 0 10 6 10 7 14 0 7 11 0 0 0 7 7 3 8	82
	121
71	3 16
TD Rushing 2 1 0 2 2 0 3 1 0 0 0 0 2 1 1 1 1 1 TD Passing 2 2 3 0 2 2 1 1 1 1 3 3 1 1 0 0 1 0 2	23
	0
TD Punt Returns 0 0 0 0 0 0 0 0 0 0 1 0 0 1 0 0 0 2	2
TD Sp. Teams 0 0 0 0 0 0 0 0 0 0 0 0 0 0 0 0 0 0 0	0
TD Def. Returns 0 0 0 0 1 0 0 0 0 0 0 0 0 0 0 1	1
T & Titterripte	27 24
	24 0
2-Pt Attempts 3 0 0 0 0 0 0 0 0 1 1 0 0 0 0 0 5	
	J
2-Pt Made 3 0 0 0 0 0 0 0 0 0 0 1 1 1 0 0 0 0 0 0	5 5

CKS / QB HITS / PASSES DEFENSED

	2020 REGULAR SEASON
	QUARTERBACK SACKS
ARDS	PLAYERS
11	Jaire Alexander 1.0-4.0, Za'Darius Smith 1.0-7.0
26	Rashan Gary 1.5-12.5, Vernon Scott 1.0-1.0, Za'Darius Smith 1.0-10.0, Preston Smith 0.5-2.5
13	Kingsley Keke 2.0-13.0
36	Za'Darius Smith 3.0-25.0, Raven Greene 1.0-11.0
0	
23	Adrian Amos 1.0-12.0, Krys Barnes 1.0-5.0, Za'Darius Smith 1.0-6.0
9	Dean Lowry 1.0-9.0
9	Za'Darius Smith 1.0-9.0
18	Rashan Gary 1.0-6.0, Preston Smith 1.0-10.0, Za'Darius Smith 1.0-2.0
8	Kenny Clark 1.0-8.0

Kingsley Keke 2.0-14.0, Rashan Gary 1.5-5.5, Za'Darius Smith 1.5-3.5, Dean Lowry 1.0-0.0, Raven

ZA'DARIUS SMITH 12.5-81.5. RASHAN GARY 5.0-31.0. PRESTON SMITH 4.0-24.0. KINGSLEY KEKE 4.0-27.0, DEAN LOWRY 3.0-19.0, CHRISTIAN KIRKSEY 2.0-11.0, KENNY CLARK 2.0-12.0, ADRIAN AMOS 2.0-12.0. RAVEN GREENE 1.5-13.5. VERNON SCOTT 1.0-1.0. KAMAL MARTIN 1.0-3.0. JAIRE

Kenny Clark 1.0-4.0, Rashan Gary 1.0-7.0, Dean Lowry 1.0-10.0, Darnell Savage 1.0-10.0

Kamal Martin 1.0-3.0, Preston Smith 1.0-6.0, Za'Darius Smith 1.0-4.0

Adrian Amos 1.0-0.0, Preston Smith 1.0-4.0, Za'Darius Smith 1.0-5.0

ALEXANDER 1.0-4.0, KRYS BARNES 1.0-5.0, DARNELL SAVAGE 1.0-10.0

2, KEVIN KING 1, JAIRE ALEXANDER 1, KRYS BARNES 1, KAMAL MARTIN 1, VERNON SCOTT 1

Greene 0.5-2.5, Preston Smith 0.5-1.5

Christian Kirksey 1.0-4.0

Christian Kirksey 1.0-7.0, Za'Darius Smith 1.0-10.0

			QUARTERBACK HITS
DATE	OPPONENT	QBH	PLAYERS
09/13	at Minnesota	4	Rashan Gary 2, Jaire Alexander 1, Za'Darius Smith 1
09/20	Detroit	7	Rashan Gary 2, Za'Darius Smith 2, Will Redmond 1, Vernon Scott 1, Preston Smith 1
09/27	at New Orleans	2	Kingsley Keke 2
10/05	Atlanta	7	Za'Darius Smith 5, Adrian Amos 1, Raven Greene 1
10/18	at Tampa Bay	4	Rashan Gary 1, Will Redmond 1, Preston Smith 1, Za'Darius Smith 1
10/25	at Houston	4	Za'Darius Smith 2, Adrian Amos 1, Krys Barnes 1
11/01	Minnesota	1	Dean Lowry 1
11/05	at San Francisco	5	Preston Smith 2, Za'Darius Smith 2, Kingsley Keke 1
11/15	Jacksonville	4	Za'Darius Smith 2, Rashan Gary 1, Preston Smith 1
11/22	at Indianapolis	5	Kenny Clark 2, Za'Darius Smith 2, Rashan Gary 1
11/29	Chicago	6	Za'Darius Smith 3, Preston Smith 2, Kenny Clark 1
12/06	Philadelphia	11	Rashan Gary 2, Raven Greene 2, Kingsley Keke 2, Dean Lowry 2, Darnell Savage 1, Preston Smith 1, Za'Darius Smith 1
12/13	at Detroit	6	Kenny Clark 1, Rashan Gary 1, Kingsley Keke 1, Dean Lowry 1, Kamal Martin 1, Darnell Savage 1
12/19	Carolina	6	Kingsley Keke 2, Adrian Amos 1, Rashan Gary 1, Preston Smith 1, Za'Darius Smith 1
12/27	Tennessee	5	Kenny Clark 1, Kevin King 1, Christian Kirksey 1, Preston Smith 1, Za'Darius Smith 1
01/03	at Chicago	3	Kenny Clark 1, Christian Kirksey 1, Preston Smith 1
TOTAL	S	80	ZA'DARIUS SMITH 23, PRESTON SMITH 11, RASHAN GARY 11, KINGSLEY KEKE 8, KENNY CLARK 6, DEAN Lowry 4, Raven Greene 3, Adrian amos 3, will redmond 2, Darnell Savage 2, Christian Kirksey

			PASSES DEFENSED
DATE	OPPONENT	PD	PLAYERS
09/13	at Minnesota	1	Jaire Alexander 1
09/20	Detroit	4	Chandon Sullivan 2, Josh Jackson 1, Will Redmond 1
09/27	at New Orleans	3	Jaire Alexander 1, Kingsley Keke 1, Billy Winn 1
10/05	Atlanta	4	Ka'dar Hollman 2, Adrian Amos 1, Darnell Savage 1
10/18	at Tampa Bay	0	
10/25	at Houston	4	Raven Greene 2, Jaire Alexander 1, Chandon Sullivan 1
11/01	Minnesota	0	
11/05	at San Francisco	4	Raven Greene 1, Josh Jackson 1, Darnell Savage 1, Preston Smith 1
11/15	Jacksonville	6	Darnell Savage 2, Adrian Amos 1, Raven Greene 1, Ka'dar Hollman 1, Dean Lowry 1
11/22	at Indianapolis	10	Jaire Alexander 2, Adrian Amos 1, Rashan Gary 1, Christian Kirksey 1, Tyler Lancaster 1, Darnell Savage 1, Za'Darius Smith 1, Chandon Sullivan 1, Billy Winn 1
11/29	Chicago	7	Kevin King 3, Darnell Savage 2, Raven Greene 1, Christian Kirksey 1
12/06	Philadelphia	4	Jaire Alexander 2, Darnell Savage 1, Preston Smith 1
12/13	at Detroit	4	Jaire Alexander 1, Adrian Amos 1, Kingsley Keke 1, Za'Darius Smith 1
12/19	Carolina	7	Adrian Amos 3, Jaire Alexander 1, Dean Lowry 1, Darnell Savage 1, Chandon Sullivan 1
12/27	Tennessee	10	Jaire Alexander 3, Darnell Savage 3, Adrian Amos 1, Christian Kirksey 1, Preston Smith 1, Ty Summers 1
01/03	at Chicago	5	Kevin King 2, Jaire Alexander 1, Adrian Amos 1, Chandon Sullivan 1
TOTAL	S	73	JAIRE ALEXANDER 13, DARNELL SAVAGE 12, ADRIAN AMOS 9, CHANDON SULLIVAN 6, KEVIN KING 5, RAVEN GREEME 5, PRESTON SMITH 3, KA'DAR HOLLMAN 3, CHRISTIAN KIRKSEY 3, DEAN LOWRY 2, JOSH JACKSON 2, ZA'DARIUS SMITH 2, KINGSLEY KEKE 2, BILLY WINN 2, TYLER LANCASTER 1, WILL REDMOND 1, RASHAN GARY 1, TY SUMMERS 1

DATE OPPONENT

09/20 Detroit

10/05 Atlanta

09/13 at Minnesota

09/27 at New Orleans

10/18 at Tampa Bay

10/25 at Houston

11/01 Minnesota

11/15 Jacksonville

12/06 Philadelphia

12/13 at Detroit

12/19 Carolina

12/27 Tennessee

01/03 at Chicago

TOTALS

11/22 at Indianapolis 11/29 Chicago

11/05 at San Francisco

SACKS YAR

13

27

31

17

4

254

2 በ

4.0

2 በ

4.0

0.0

3.0

1 0

1.0

3.0

1.0

3.0

7.0

4.0

3.0

2.0

1.0

41.0

INDIVIDUAL GXG STATS: PASSING

	2020 REGULAR SEASON INDIVIDUAL GAME-BY-GAME STATS												
PASSING:					TIM BOYLE								
DATE OPP.	ATT	CMP	YDS	CMP%	Y/A	Y/C	TD	TD%	INT	INT%	LG	SK/YD	RATE
09/13 at Minnesota	0	0	0	0.0%	0.0	0.0	0	0.0%	0	0.0%		0/0	0.0
09/20 Detroit	0	0	0	0.0%	0.0	0.0	0	0.0%	0	0.0%		0/0	0.0
09/27 at New Orleans		DID NOT PLAY (NON-INJURY)											
10/05 Atlanta	0	0	0	0.0%	0.0	0.0	0	0.0%	0	0.0%		0/0	0.0
10/18 at Tampa Bay	0	0	0	0.0%	0.0	0.0	0	0.0%	0	0.0%		1/11	0.0
10/25 at Houston	0	0	0	0.0%	0.0	0.0	0	0.0%	0	0.0%		0/0	0.0
11/01 Minnesota						DID NOT	PLAY (NOI	V-INJURY)					
11/05 at San Francisco	0	0	0	0.0%	0.0	0.0	0	0.0%	0	0.0%		0/0	0.0
11/15 Jacksonville						DID NOT	PLAY (NOI	V-INJURY)					
11/22 at Indianapolis						DID NOT	PLAY (NOI	V-INJURY)					
11/29 Chicago	0	0	0	0.0%	0.0	0.0	0	0.0%	0	0.0%		0/0	0.0
12/06 Philadelphia						DID NOT	PLAY (NOI	V-INJURY)					
12/13 at Detroit						DID NOT	PLAY (NOI	V-INJURY)					
12/19 Carolina						DID NOT	PLAY (NOI	V-INJURY)					
12/27 Tennessee	0	0	0	0.0%	0.0	0.0	0	0.0%	0	0.0%		0/0	0.0
01/03 at Chicago						DID NOT	PLAY (NOI	V-INJURY)					
TOTALS	0	0.0%	0.0	0.0	0	0.0%	0	0.0%	0	1/11	0.0		
CAREER TOTALS	4	3	15	75.0%	3.8	0.0	0	0.0%	0	0.0%	7	1/11	80.2

PASSING	<u>G:</u>						J0	RDAN LO	VE					
DATE 0	PP.	ATT	CMP	YDS	CMP%	Y/A	Y/C	TD	TD%	INT	INT%	LG	SK/YD	RATE
09/13 at	Minnesota							INACTIVE						
09/20 De	etroit							INACTIVE						
09/27 at	New Orleans							INACTIVE						
10/05 At	tlanta							INACTIVE						
10/18 at	Tampa Bay							INACTIVE						
10/25 at	Houston							INACTIVE						
11/01 M	innesota							INACTIVE						
11/05 at	San Francisco							INACTIVE						
11/15 Ja	cksonville							INACTIVE						
11/22 at	Indianapolis							INACTIVE						
11/29 Ch	nicago							INACTIVE						
12/06 Ph	hiladelphia							INACTIVE						
12/13 at	Detroit							INACTIVE						
12/19 Ca	arolina							INACTIVE						
12/27 Te	ennessee							INACTIVE						
01/03 at	Chicago							INACTIVE						
	OTALS	0	0	0	0.0%	0.0	0.0	0	0.0%	0	0.0%		0/0	0.0
CARE	ER TOTALS	0	0	0	0.0%	0.0	0.0	0	0.0%	0	0.0%	0	0/0	0.0

PASSING:							AAR	ON ROI	DGERS					
DATE OPP.		ATT	CMP	YDS	CMP%	Y/A	Y/C	TD	TD%	INT	INT%	LG	SK/YD	RATE
09/13 at Mir	inesota	44	32	364	72.7%	8.3	11.4	4	9.1%	0	0.0%	45t	0/0	127.5
09/20 Detroi	t	30	18	240	60.0%	8.0	13.3	2	6.7%	0	0.0%	41	1/11	107.6
09/27 at Nev	v Orleans	32	21	283	65.6%	8.8	13.5	3	9.4%	0	0.0%	72	1/12	124.9
10/05 Atlant	a	33	27	327	81.8%	9.9	12.1	4	12.1%	0	0.0%	29	1/12	147.5
10/18 at Tan	npa Bay	35	16	160	45.7%	4.6	10.0	0	0.0%	2	5.7%	20	4/42	35.4
10/25 at Hou	ıston	34	23	283	67.6%	8.3	12.3	4	11.8%	0	0.0%	45t	0/0	132.4
11/01 Minne	sota	41	27	291	65.9%	7.1	10.8	3	7.3%	0	0.0%	45	1/0	110.9
11/05 at Sar	Francisco	31	25	305	80.6%	9.8	12.2	4	12.9%	0	0.0%	52t	1/11	147.2
11/15 Jacks	onville	34	24	325	70.6%	9.6	13.5	2	5.9%	1	2.9%	78t	1/10	108.1
11/22 at Ind	ianapolis	38	27	311	71.1%	8.2	11.5	3	7.9%	1	2.6%	47	1/10	110.7
11/29 Chica	go	29	21	211	72.4%	7.3	10.0	4	13.8%	0	0.0%	39t	0/0	132.3
12/06 Philad	lelphia	34	25	295	73.5%	8.7	11.8	3	8.8%	0	0.0%	42	2/7	128.9
12/13 at Det	roit	33	26	290	78.8%	8.8	11.2	3	9.1%	0	0.0%	56t	0/0	133.6
12/19 Caroli	na	29	20	143	69.0%	4.9	7.2	1	3.4%	0	0.0%	22	5/47	91.6
12/27 Tenne	ssee	25	21	231	84.0%	9.2	11.0	4	16.0%	1	4.0%	32	1/17	128.1
01/03 at Chi	cago	24	19	240	79.2%	10.0	12.6	4	16.7%	0	0.0%	72t	1/3	147.9
TOT		526	372	4,299	70.7%	8.2	11.6	48	9.1%	5	1.0%	78t	20/182	121.5
CAREER	TOTALS	6,587	4,285	51.245	65.1%	7.8	0.0	412	6.3%	89	1.4%	93t	468/3.150	103.9

INDIVIDUAL GXG STATS: RUSHING

			2020	REGUI	LAR SE	ASON	INDIV	IDUAL	GAME-	BY-GA	ME ST	ATS				
RUSI	HNG:		TI	M BOY	LE			A.	JDILLO	N			TYI	ER ER	VIN	
DATE	OPP.	NO.	YDS	AVG	LG	TD	NO.	YDS	AVG	LG	TD	NO.	YDS	AVG	LG	TD
09/13	at Minnesota	2	-2	-1.0	-1	0	2	14	7.0	8	0	3	38	12.7	21	0
09/20	Detroit	2	-1	-0.5		0	5	17	3.4	12	0	0	0	0.0		0
09/27	at New Orleans		DID NOT	PLAY (NON	I-INJURY)		0	0	0.0		0	1	5	5.0	5	0
10/05	Atlanta	1	-1	-1.0	-1	0	1	3	3.0	3	0	0	0	0.0		0
10/18	at Tampa Bay	0	0	0.0		0	5	31	6.2	20	0		GAME	INACTIVE/I	NJURY	
10/25	at Houston	2	-1	-0.5		0	5	11	2.2	5	0		GAME	INACTIVE/I	NJURY	
11/01	Minnesota		DID NOT	PLAY (NON	I-INJURY)		5	21	4.2	8	0	0	0	0.0		0
11/05	at San Francisco	1	-1	-1.0	-1	0		RES	ERVE/COVI	D-19		8	24	3.0	8	0
11/15	Jacksonville		DID NOT	PLAY (NON	I-INJURY)			RES	ERVE/COVI	D-19		1	0	0.0		0
11/22	at Indianapolis		DID NOT	PLAY (NON	I-INJURY)			RES	ERVE/COVI	D-19			GAME	INACTIVE/I	NJURY	
11/29	Chicago	2	0	0.0		0		RES	ERVE/COVI	D-19			GAME	INACTIVE/I	NJURY	
12/06	Philadelphia		DID NOT	PLAY (NON	I-INJURY)			RES	ERVE/COVI	D-19		0	0	0.0		0
12/13	at Detroit		DID NOT	PLAY (NON	I-INJURY)		0	0	0.0		0		INJ	URED RESE	RVE	
12/19	Carolina		DID NOT	PLAY (NON	I-INJURY)		1	18	18.0	18	0		INJ	URED RESE	RVE	
12/27	Tennessee	3	-3	-1.0	-1	0	21	124	5.9	30t	2		INJ	URED RESE	RVE	
01/03	at Chicago		DID NOT	PLAY (NON	I-INJURY)		1	3	3.0	3	0		INJ	URED RESE	RVE	
TOTA	LS	13	-9	-0.7	0	0	46	242	5.3	30t	2	13	67	5.2	21	0
CARE	ER TOTALS	18	-16	-0.9	0	0	46	242	5.3	30t	2	19	92	4.8	21	0

RUSHING:		AAR	ON JO	NES			ALL	EN LAZ	ARD			JOH	IN LOV	ETT	
DATE OPP.	NO.	YDS	AVG	LG	TD	NO.	YDS	AVG	LG	TD	NO.	YDS	AVG	LG	TD
09/13 at Minnesota	16	66	4.1	15	1	1	19	19.0	19	0	0	0	0.0		0
09/20 Detroit	18	168	9.3	75t	2	0	0	0.0		0	0	0	0.0		0
09/27 at New Orleans	16	69	4.3	19	1	1	-2	-2.0	-2	0	0	0	0.0		0
10/05 Atlanta	15	71	4.7	23	0		INJ	URED RESE	RVE		0	0	0.0		0
10/18 at Tampa Bay	10	15	1.5	7	1		INJ	URED RESE	RVE		0	0	0.0		0
10/25 at Houston		GAME I	NACTIVE/	INJURY			INJ	URED RESE	RVE		0	0	0.0		0
11/01 Minnesota		GAME I	NACTIVE/	INJURY		INJURED RESERVE						0	0.0		0
11/05 at San Francisco	15	58	3.9	11	0	INJURED RESERVE						6	2.0	4	0
11/15 Jacksonville	13	46	3.5	20	0		INJ	URED RESE	RVE			INJ	JRED RESE	RVE	
11/22 at Indianapolis	10	41	4.1	15	1	0	0	0.0		0		INJU	JRED RESE	RVE	
11/29 Chicago	17	90	5.3	16	0	0	0	0.0		0		INJU	JRED RESE	RVE	
12/06 Philadelphia	15	130	8.7	77t	1	0	0	0.0		0		INJU	JRED RESE	RVE	
12/13 at Detroit	15	69	4.6	11	0	0	0	0.0		0		INJ	JRED RESE	RVE	
12/19 Carolina	20	145	7.3	46	1	0	0	0.0		0		INJU	JRED RESE	RVE	
12/27 Tennessee	10	94	9.4	59	0	0	0	0.0		0		INJU	JRED RESE	RVE	
01/03 at Chicago	11	42	3.8	10	1	0	0	0.0		0		INJ	JRED RESE	RVE	
TOTALS	OTALS 201 1,104 5.5 77t 9						17	8.5	19	0	3	6	2.0	4	0
CAREER TOTALS	651	3,364	5.2	77t	37	3	38	12.7	21	0	3	6	2.0	4	0

RUSH	IING:		AARO	N ROD	GERS		EQL	JANIME	OUS S	T. BRO	OWN		MAL	IK TAY	LOR	
DATE	OPP.	NO.	YDS	AVG	LG	TD	NO.	YDS	AVG	LG	TD	NO.	YDS	AVG	LG	TD
09/13	at Minnesota	1	2	2.0	2	0		GAME	INACTIVE/II	NJURY		0	0	0.0		0
09/20	Detroit	2	12	6.0	8	0		INJ	URED RESE	RVE		0	0	0.0		0
09/27	at New Orleans	2	12	6.0	13	0		INJ	URED RESE	RVE		0	0	0.0		0
10/05	Atlanta	1	5	5.0	5	0		INJ	URED RESE	RVE		0	0	0.0		0
10/18	at Tampa Bay	2	14	7.0	8	0	0	0	0.0		0	0	0	0.0		0
10/25	at Houston	0	0	0.0		0	0	0	0.0		0	0	0	0.0		0
11/01	Minnesota	2	9	4.5	7	0	0	0	0.0		0	0	0	0.0		0
11/05	at San Francisco	1	7	7.0	7	0	0	0	0.0		0	1	9	9.0	9	0
11/15	Jacksonville	3	4	1.3	5t	1	0	0	0.0		0	0	0	0.0		0
11/22	at Indianapolis	3	13	4.3	9	0	0	0	0.0		0	0	0	0.0		0
11/29	Chicago	2	12	6.0	10	0	1	7	7.0	7	0	0	0	0.0		0
12/06	Philadelphia	4	-3	-0.8		0	0	0	0.0		0	0	0	0.0		0
12/13	at Detroit	6	13	2.2	6t	1	0	0	0.0		0		GAME	INACTIVE/I	NJURY	
12/19	Carolina	5	26	5.2	10	1	0	0	0.0		0	0	0	0.0		0
12/27	Tennessee	3	19	6.3	14	0	0	0	0.0		0	0	0	0.0		0
01/03	at Chicago	1	4	4.0	4	0	0	0	0.0		0	0	0	0.0		0
TOTA					3	1	7	7.0	7	0	1	9	9.0	9	0	
CARE	ER TOTALS	652	3,271	5.0	35	31	2	12	6.0	7	0	1	9	9.0	9	0

INDIVIDUAL GXG STATS: RUSHING

RUSH	IING:	MARC	UEZ V	ALDES-	SCAN	TLING		JAMAA	L WIL	LIAMS			DEXT	ER WILI	LIAMS	
DATE	OPP.	NO.	YDS	AVG	LG	TD	NO.	YDS	AVG	LG	TD	NO.	YDS	AVG	LG	TD
09/13	at Minnesota	0	0	0.0		0	7	21	3.0	5	0		PR	ACTICE SQL	IAD	
09/20	Detroit	0	0	0.0		0	8	63	7.9	18	0		PR	ACTICE SQL	IAD	
09/27	at New Orleans	0	0	0.0		0	6	14	2.3	6	0		PR	ACTICE SQL	IAD	
10/05	Atlanta	0	0	0.0		0	8	10	1.3	5	0		PR	ACTICE SQL	IAD	
10/18	at Tampa Bay	0	0	0.0		0	4	34	8.5	25	0		PR	ACTICE SQL	IAD	
10/25	at Houston	1	9	9.0	9	0	19	77	4.1	13	1	0	0	0.0		0
11/01	Minnesota	1	4	4.0	4	0	16	75	4.7	10	0	PRACTICE SQUAD				
11/05	at San Francisco	0	0	0.0		0		RESE	RVE/COVI	ID-19						0
11/15	Jacksonville	0	0	0.0		0	8	30	3.8	7	0	PI	RACTICE S	QUAD/INJUF	RED RESER	îVE
11/22	at Indianapolis	0	0	0.0		0	5	12	2.4	4	0	PI	RACTICE S	QUAD/INJUF	RED RESER	îVE .
11/29	Chicago	0	0	0.0		0	17	73	4.3	17	1	PI	RACTICE S	QUAD/INJUF	RED RESER	îVE .
12/06	Philadelphia	1	-4	-4.0	-4	0	5	26	5.2	18	0	PI	RACTICE S	QUAD/INJUF	RED RESER	îVE
12/13	at Detroit	0	0	0.0		0	10	38	3.8	9	0	PI	RACTICE S	QUAD/INJUF	RED RESER	îVE .
12/19	Carolina	0	0	0.0		0	1	6	6.0	6	0		PR	ACTICE SQL	IAD	
12/27	Tennessee	0	0	0.0		0		GAME I	NACTIVE/	INJURY		PRACTICE SQUAD				
01/03	at Chicago	1	4	4.0	4	0	5	26	5.2	14	0	PRACTICE SQUAD				
TOTA	LS	4	13	3.3	9	0	119	505	4.2	25	2	2 8 4.0 5 0				0
CARE	ER TOTALS	8	51	6.4	21	0	500	1,985	4.0	45	10	7	19	2.7	5	0

INDIVIDUAL GXG STATS: RECEIVING

		20	20 REG	ULAR S	SEASON	INDIV	IDUAL G	AME-E	Y-GAM	E STAT	S				
RECEIVING:		DAVA	NTE AD	DAMS			TAV	ON AUS	STIN			DOMIN	IIQUE D	AFNEY	
DATE OPP.	NO.	YDS	AVG	LG	TD	NO.	YDS	AVG	LG	TD	NO.	YDS	AVG	LG	TD
09/13 at Minnesota	14	156	11.1	40	2			49ers				No	T ON ROST	ER	
09/20 Detroit	3	36	12.0	17	0			49ers				No	T ON ROST	ER	
09/27 at New Orleans		GAME	INACTIVE/I	NJURY				49ers				No	T ON ROST	ER	
10/05 Atlanta		GAME	INACTIVE/I	NJURY				49ers				No	T ON ROST	ER	
10/18 at Tampa Bay	6	61	10.2	18	0			49ers				PR	ACTICE SQL	IAD	
10/25 at Houston	13	196	15.1	45t	2							PR	ACTICE SQL	IAD	
11/01 Minnesota	7	53	7.6	15	3	NOT ON ROSTER						PR	ACTICE SQL	IAD	
11/05 at San Francisco	10	173	17.3	49	1		NO	T ON ROS	TER			PR	ACTICE SQL	IAD	
11/15 Jacksonville	8	66	8.3	22	1		NO	T ON ROS	TER			PR	ACTICE SQL	IAD	
11/22 at Indianapolis	7	106	15.1	33	1		NO	T ON ROS	TER			PR	ACTICE SQL	IAD	
11/29 Chicago	6	61	10.2	15	1		NO	T ON ROS	TER			PR	ACTICE SQL	IAD	
12/06 Philadelphia	10	121	12.1	42	2			INACTIVE			0	0	0.0		0
12/13 at Detroit	7	115	16.4	56t	1	2	8	4.0	5	0	0	0	0.0		0
12/19 Carolina	7	42	6.0	14	0	0	0	0.0		0	0	0	0.0		0
12/27 Tennessee	11	142	12.9	32	3	2 5 2.5 6 0					1	13	13.0	13	0
01/03 at Chicago	6	46	7.7	9	1	1 7 7.0 7 0					1	13	13.0	13t	1
TOTALS	115	. ,.				5	20	4.0	7	0	2	26	13.0	13t	1
CAREER TOTALS	7					220	2,026	9.2	81t	15	2	26	13.0	13t	1

RECEIVING:		JOSI	AH DEG	UARA			Α	J DILLO	N			TY	LER ER	VIN	
DATE OPP.	NO.	YDS	AVG	LG	TD	NO.	YDS	AVG	LG	TD	NO.	YDS	AVG	LG	TD
09/13 at Minnesota	1	12	12.0	12	0	0	0	0.0		0	1	6	6.0	6	0
09/20 Detroit		GAME	INACTIVE/I	NJURY		0	0	0.0		0	1	4	4.0	4	0
09/27 at New Orleans		GAME	INACTIVE/I	NJURY		0	0	0.0		0	2	8	4.0	5	0
10/05 Atlanta	0	0	0.0		0	0	0	0.0		0	1	8	8.0	8	0
10/18 at Tampa Bay		INJ	URED RESE	RVE		0	0	0.0		0		GAME	INACTIVE/I	NJURY	
10/25 at Houston		INJ	URED RESE	RVE		0	0	0.0		0		GAME	INACTIVE/I	NJURY	
11/01 Minnesota		INJURED RESERVE					16	16.0	16	0	1	7	7.0	7	0
11/05 at San Francisco		INJ	URED RESE	RVE			RES	ERVE/COVI	D-19		4	48	12.0	24	0
11/15 Jacksonville		INJ	URED RESE	RVE			RES	ERVE/COVI	D-19		1	3	3.0	3	0
11/22 at Indianapolis		INJ	URED RESE	RVE			RES	ERVE/COVI	D-19			GAME	INACTIVE/I	NJURY	
11/29 Chicago		INJ	URED RESE	RVE			RES	ERVE/COVI	D-19			GAME	INACTIVE/I	NJURY	
12/06 Philadelphia		INJ	URED RESE	RVE			RES	ERVE/COVI	D-19		0	0	0.0		0
12/13 at Detroit		INJ	URED RESE	RVE		0	0	0.0		0		INJ	JRED RESE	RVE	
12/19 Carolina		INJ	URED RESE	RVE		0	0	0.0		0		INJ	JRED RESE	RVE	
12/27 Tennessee		INU	URED RESE	RVE		1	5	5.0	5	0		INJ	JRED RESE	RVE	
01/03 at Chicago		INU	URED RESE	RVE		0	0	0.0		0		INJ	JRED RESE	RVE	
TOTALS	1	1 12 12.0 12 0					21	10.5	16	0	11	84	7.6	24	0
CAREER TOTALS	1 12 1210 12					2	21	10.5	16	0	27	186	6.9	24	0

RECEIVING	<u>ì:</u>		AAR	ON JOI	NES			ALL	EN LAZ	ARD			MARC	EDES L	EWIS	
DATE OPP		NO.	YDS	AVG	LG	TD	NO.	YDS	AVG	LG	TD	NO.	YDS	AVG	LG	TD
09/13 at Mir	nnesota	4	10	2.5	6	0	4	63	15.8	38	1	0	0	0.0		0
09/20 Detro	it	4	68	17.0	30	1	3	45	15.0	25	0	1	4	4.0	4	0
09/27 at Ne	w Orleans	2	17	8.5	12	0	6	146	24.3	72	1	1	18	18.0	18t	1
10/05 Atlant	ta	5	40	8.0	23	1		INJ	URED RESE	RVE			GAME I	NACTIVE/I	NJURY	
10/18 at Tar	mpa Bay	3	26	8.7	20	0		INJ	URED RESE	RVE		0	0	0.0		0
10/25 at Ho	uston		GAME I	NACTIVE/I	NJURY			INJ	URED RESE	RVE		1	9	9.0	9	0
11/01 Minn	esota		GAME I	NACTIVE/I	NJURY			INJ	URED RESE	RVE		0	0	0.0		0
11/05 at Sai	n Francisco	5	21	4.2	15	0		INJ	URED RESE	RVE		1	1	1.0	1t	1
11/15 Jacks	sonville	5	49	9.8	14	0		INJ	URED RESE	RVE		0	0	0.0		0
11/22 at Ind	dianapolis	4	30	7.5	14	0	2	18	9.0	10	0	1	8	8.0	8	0
11/29 Chica	igo	1	0	0.0		0	4	23	5.8	8	1	2	16	8.0	11	1
12/06 Philad	delphia	3	18	6.0	9	0	3	50	16.7	31	0	1	36	36.0	36	0
12/13 at De	troit	2	6	3.0	7	0	2	19	9.5	14	0	1	6	6.0	6	0
12/19 Carol	ina	3	13	4.3	9	0	5	56	11.2	22	0	0	0	0.0		0
12/27 Tenne	essee	2	14	7.0	9	0	2	14	7.0	7	0	0	0	0.0		0
01/03 at Chi	icago	4	43	10.8	17	0	2	17	8.5	14	0	1	9	9.0	9	0
TOTALS	S 47 355 7.6 30 2				2	33	451	13.7	72	3	10	107	10.7	36	3	
CAREER TO	DTALS	131	1,057	8.1	67t	6	69	935	13.6	72	6	403	4,804	11.9	63t	37

INDIVIDUAL GXG STATS: RECEIVING

RECEIVING:			AAR	ON ROD	GERS			DARRI	US SHE	PHERD)	EQ	UANIM	EOUS S	T. BRO	WN
DATE OPP.		NO.	YDS	AVG	LG	TD	NO.	YDS	AVG	LG	TD	NO.	YDS	AVG	LG	TD
09/13 at Minneso	ta	0	0	0.0		0		PR	ACTICE SQL	JAD			GAME	INACTIVE/I	NJURY	
09/20 Detroit		1	-6	-6.0	-6	0		PR	ACTICE SQL	JAD			INU	URED RESE	RVE	
09/27 at New Orle	ans	0	0	0.0		0	0	0	0.0		0		INJ	URED RESE	RVE	
10/05 Atlanta		0	0	0.0		0	2	21	10.5	19	0		INJ	URED RESE	RVE	
10/18 at Tampa B	ay	0	0	0.0		0	1	16	16.0	16	0	0	0	0.0		0
10/25 at Houston		0	0	0.0		0	0	0	0.0		0	0	0	0.0		0
11/01 Minnesota		0	0	0.0		0	. 0 0.0 0					1	12	12.0	12	0
11/05 at San Fran	cisco	0	0	0.0		0	1 3 3.0 3 0				0	0	0.0		0	
11/15 Jacksonvill	е	0	0	0.0		0		GAME	INACTIVE/I	NJURY		0	0	0.0		0
11/22 at Indianap	olis	0	0	0.0		0	0	0	0.0		0	1	23	23.0	23	0
11/29 Chicago		0	0	0.0		0	0	0	0.0		0	2	39	19.5	24	0
12/06 Philadelphi	a	0	0	0.0		0		No	OT ON ROST	ER		1	7	7.0	7	0
12/13 at Detroit		0	0	0.0		0		No	OT ON ROST	ER		1	15	15.0	15	0
12/19 Carolina		0	0	0.0		0		No	OT ON ROST	ER		0	0	0.0		0
12/27 Tennessee		0	0	0.0		0	NOT ON ROSTER					1	21	21.0	21t	1
01/03 at Chicago		0	0	0.0		0	NOT ON ROSTER					0	0	0.0		0
TOTALS		1	-6	-6.0	-6	0	5 46 9.2 19 0					7	117	16.7	24	1
CAREER TOTAL							6	47	7.8	19	0	28	445	15.9	54	1

RECEIVING:		JACE S	STERNB	ERGER	l		MA	LIK TAY	LOR			ROBI	ERT TON	IYAN	
DATE OPP.	NO.	YDS	AVG	LG	TD	NO.	YDS	AVG	LG	TD	NO.	YDS	AVG	LG	TD
09/13 at Minnesota	0	0	0.0		0	0	0	0.0		0	0	0	0.0		0
09/20 Detroit	0	0	0.0		0	0	0	0.0		0	2	25	12.5	14	1
09/27 at New Orleans	3	36	12.0	23	0	0	0	0.0		0	5	50	10.0	16	1
10/05 Atlanta	0	0	0.0		0	1	20	20.0	20	0	6	98	16.3	27	3
10/18 at Tampa Bay	0	0	0.0		0	0	0	0.0		0	3	25	8.3	11	0
10/25 at Houston	1	3	3.0	3t	1	2	6	3.0	5	1	2	32	16.0	31	0
11/01 Minnesota	3	46	15.3	27	0	1	26	26.0	26	0	5	79	15.8	45	0
11/05 at San Francisco	1	1	1.0	1	0	0	0	0.0		0	1	5	5.0	5	0
11/15 Jacksonville	0	0	0.0		0	0	0	0.0		0	3	33	11.0	23	0
11/22 at Indianapolis	3	23	7.7	12	0	0	0	0.0		0	5	44	8.8	25t	1
11/29 Chicago	1	5	5.0	5	0	0	0	0.0		0	5	67	13.4	39t	1
12/06 Philadelphia	0	0	0.0		0	1	14	14.0	14	0	4	39	9.8	25t	1
12/13 at Detroit		GAME	INACTIVE/I	NJURY			GAME	INACTIVE/I	NJURY		5	36	7.2	11	1
12/19 Carolina		GAME	INACTIVE/I	NJURY		0	0	0.0		0	3	18	6.0	10	1
12/27 Tennessee		GAME	INACTIVE/I	NJURY		0	0	0.0		0	1	17	17.0	17	0
01/03 at Chicago		GAME INACTIVE/INJURY					0	0.0		0	2	18	9.0	15	1
TOTALS							66	13.2	26	1	52	586	11.3	45	11
CAREER TOTALS	12 111 111 21						66	13.2	26	1	66	763	11.6	54t	13

RECE	IVING:	MAF	RQUEZ V	ALDES-	-SCANT	LING		JAMA	AL WILI	LIAMS	
DATE	OPP.	NO.	YDS	AVG	LG	TD	NO.	YDS	AVG	LG	TD
09/13	at Minnesota	4	96	24.0	45t	1	4	21	5.3	15	0
09/20	Detroit	3	64	21.3	41	0	0	0	0.0		0
09/27	at New Orleans	1	5	5.0	5	0	1	3	3.0	3	0
10/05	Atlanta	4	45	11.3	17	0	8	95	11.9	29	0
10/18	at Tampa Bay	3	32	10.7	15	0	0	0	0.0		0
10/25	at Houston	0	0	0.0		0	4	37	9.3	17	0
11/01	Minnesota	1	19	19.0	19	0	6	27	4.5	7	0
11/05	at San Francisco	2	53	26.5	52t	2		RES	ERVE/COVI	D-19	
11/15	Jacksonville	4	149	37.3	78t	1	3	25	8.3	12	0
11/22	at Indianapolis	3	55	18.3	47	0	1	4	4.0	4t	1
11/29	Chicago	0	0	0.0		0	0	0	0.0		0
12/06	Philadelphia	0	0	0.0		0	2	10	5.0	5	0
12/13	at Detroit	6	85	14.2	21	1	0	0	0.0		0
12/19	Carolina	0	0	0.0		0	2	14	7.0	12	0
12/27	Tennessee	0	0	0.0		0		GAME	INACTIVE/I	NJURY	
01/03			87	43.5	72t	1	0	0	0.0		0
TOTA	LS	33	690	20.9	78t	6	31	236	7.6	29	1
CARE	ER TOTALS	97	1,723	17.8	78t	10	122	961	7.9	54t	8

INDIVIDUAL GXG STATS: DEFENSIVE

						- 2	202	20	REC	u	AF	S	EAS	102	I IN	D۱۱	/IDU/	AL E	DEF	ΕN	ISI	/E G	A	ΛE-I	BY.	-GA	ME	ST	ATS								Π			=
				ı	VIO	NT									Т							(AN									Α	DR	IAN	AN	108	;	_			٦
DATE	OPP.	S	A	TK	TFI	LTFL	Y S	SK.	SKY	INT	FF	FF	PF	R PE	S	-	A TK	TF	LTF	LY	SK	SKY	INT	FR	FF	PR	PD	S	A	TK	TFL	TFL	SK	SI	KY	INT	FR	FF F	PR F	PD
09/13	at Minnesota				-	GAM	E IN	ACT	IVE/II	WUI	PΥ				4		1 5	1	4	1	1.0	4.0	1	0	0	1	1	2	1	3	0	0	0.0	0	.0	0	0	0	0	0
09/20	Detroit	0	1	1	0	0	0	.0	0.0	0	0	0	0	0 (3		1 4	0	0	0	0.0	0.0	0	0	0	0	0	1	1	2	0	0	0.0	0	.0	0	0	0	0	0
09/27	at New Orleans	0	1	1	0	0	0	.0	0.0	0	0	0	0	0 (3	(0 3	1	2	2 (0.0	0.0	0	0	0	0	1	4	1	5	0	0	0.0	0	.0	0	0	0	0	0
10/05	Atlanta	0	1	1	0	0	0	.0	0.0	0	0	0	0	0	4	- 2	2 6	0	C	0	0.0	0.0	0	0	0	0	0	4	0	4	0	0	0.0	0	.0	0	0	0	1	1
10/18	at Tampa Bay	3	1	4	1	0	0	.0	0.0	0	0	0	0	0 (2	(0 2	0	() (0.0	0.0	0	0	0	0	0	0	3	3	0	0	0.0	0.	.0	0	0	0	0	0
10/25	at Houston	0	1	1	0	0	0	.0	0.0	0	0	0	0	0	0	(0 0	0	C	0	0.0	0.0	0	0	0	0	1	5	1	6	1	12	1.0	112	2.0	0	1	0	1	0
11/01	Minnesota	0	0	0	0	0	0	.0	0.0	0	0	0	0	0 (5	(0 5	0	() (0.0	0.0	0	0	0	0	0	6	1	7	1	2	0.0	0	.0	0	0	0	0	0
11/05	at San Francisco	2	0	2	1	1	0	.0	0.0	0	0	0	0	0	1	(0 1	0	C	0	0.0	0.0	0	0	0	0	0	5	0	5	0	0	0.0	0	.0	0	0	0	0	0
11/15	Jacksonville	1	0	1	0	0	0	.0	0.0	0	0	0	0	0				G	AME	IN/	CTI	E/INJ	URY					2	0	2	0	0	0.0	0	.0	1	0	0	0	1
11/22	at Indianapolis				-	GAM	E IN	ACT	IVE/I	IJUI	?Y				3	- 2	2 5	0	() (0.0	0.0	0	0	0	0	2	4	3	7	1	2	0.0	0	.0	0	0	0	0	1
11/29	Chicago					IN.	JUR	ED F	RESE	RVE					5	_	1 6	0	C	0	0.0	0.0	0	0	0	0	0	6	1	7	0	0	0.0	0	.0	0	0	0	0	0
12/06	Philadelphia					IN.	JUR	ED F	RESE	RVE					1	(0 1	0	() (0.0	0.0	0	0	0	0	2	4	0	4	0	0	0.0	0	.0	0	0	0	0	0
12/13	at Detroit					IN.	JUR	ED F	RESE	RVE					2	-	1 3	0	C	0	0.0	0.0	0	0	0	0	1	6	1	7	1	1	0.0	0.	.0	0	0	0	0	1
12/19	Carolina					IN.	JUR	ED F	RESE	RVE					3	(0 3	0	() (0.0	0.0	0	0	0	0	1	6	1	7	0	0	1.0	0	.0	0	0	0	1	3
12/27	Tennessee					IN.	JUR	ED F	RESE	RVE					1		1 2	0	() (0.0	0.0	0	0	0	0	3	4	1	5	0	0	0.0	0	.0	0	0	0	0	1
01/03	at Chicago					IN.	JUR	ED F	RESE	RVE					2		1 3	0	() (0.0	0.0	0	0	1	0	1	7	2	9	0	0	0.0	0	.0	1	0	0	0	1
TOTA	LS	6	5	11	2	1	0	.0	0.0	0	0	0	0	0	39	1	0 49	2	6	1	1.0	4.0	1	0	1	1	13	66	17	83	4	17	2.0	12	2.0	2	1	0 3	3 9	1
CARE	ER TOTALS	38	23	61	8	4	1	.5	3.5	0	1	1	3	3	14	14	7 18	3 7	3	7 1	1.5	7.0	4	1	2	2	51	374	101	475	23	56	5.0	25	i.0	7	4	3 6	j 3	36

						KR	/S B	ARN	ES									HE	NRY	BL	\CF	(OR	EN	BUR	KS			_	
DATE	OPP.	s	Α	TK	TFL	TFLY	SK	SKY	INT	FR	FF	PR	PD	S	Α	TK	TFL	TFLY	SK	SKY	INT	FR	FF	PR	PD	S	Α	TK	TFL	TFL	SK	SKY	INT	FR	FF	PR	PD
09/13	at Minnesota	4	2	6	2	3	0.0	0.0	0	0	0	0	0					PR	ACTIO	E SQL	JAD					0	0	0	0	0	0.0	0.0	0	0	0	0	0
09/20	Detroit	1	2	3	0	0	0.0	0.0	0	0	0	0	0					PR	ACTIO	E SQL	JAD					0	0	0	0	0	0.0	0.0	0	0	0	0	0
09/27	at New Orleans	3	5	8	0	0	0.0	0.0	0	0	0	0	0					PR	ACTIO	E SQL	JAD					2	0	2	0	0	0.0	0.0	0	0	0	0	0
10/05	Atlanta	4	2	6	0	0	0.0	0.0	0	0	0	0	0					PR	ACTIO	E SQL	JAD					0	0	0	0	0	0.0	0.0	0	0	0	0	0
10/18	at Tampa Bay	7	3	10	0	0	0.0	0.0	0	0	0	0	0					PR	ACTIO	E SQL	JAD					1	0	1	0	0	0.0	0.0	0	0	0	0	0
10/25	at Houston	4	4	8	1	5	1.0	5.0	0	0	0	1	0	2	0	2	0	0	0.0	0.0	0	0	1	0	0	1	1	2	0	0	0.0	0.0	0	0	1	0	0
11/01	Minnesota	1	3	4	0	0	0.0	0.0	0	0	0	0	0	0	0	0	0	0	0.0	0.0	0	0	0	0	0	0	0	0	0	0	0.0	0.0	0	0	0	0	0
11/05	at San Francisco	1	2	3	0	0	0.0	0.0	0	0	0	0	0	1	0	1	0	0	0.0	0.0	0	0	0	0	0	3	2	5	1	1	0.0	0.0	0	0	0	0	0
11/15	Jacksonville					RES	ERVE	COVIL	-19					0	0	0	0	0	0.0	0.0	0	0	0	0	0	0	0	0	0	0	0.0	0.0	0	0	0	0	0
11/22	at Indianapolis					RES	ERVE	COVIL	-19									PR	ACTIO	E SQL	JAD					0	0	0	0	0	0.0	0.0	0	0	0	0	0
11/29	Chicago					RES	ERVE	COVIL	-19									PR	ACTIO	E SQL	JAD					1	0	1	0	0	0.0	0.0	0	0	0	0	0
12/06	Philadelphia	0	0	0	0	0	0.0	0.0	0	0	0	0	0					PR	ACTIO	E SQL	JAD					0	0	0	0	0	0.0	0.0	0	0	0	0	0
12/13	at Detroit	3	0	3	0	0	0.0	0.0	0	0	0	0	0	0	0	0	0	0	0.0	0.0	0	0	0	0	0	0	0	0	0	0	0.0	0.0	0	0	0	0	0
12/19	Carolina	6	0	6	1	6	0.0	0.0	0	0	1	0	0	0	0	0	0	0	0.0	0.0	0	0	0	0	0	0	0	0	0	0	0.0	0.0	0	0	0	0	0
12/27	Tennessee	5	2	7	0	0	0.0	0.0	0	0	0	0	0	0	0	0	0	0	0.0	0.0	0	0	0	0	0	0	0	0	0	0	0.0	0.0	0	0	0	0	0
01/03	at Chicago	8	6	14	1	1	0.0	0.0	0	0	0	0	0	0	0	0	0	0	0.0	0.0	0	0	0	0	0	0	0	0	0	0	0.0	0.0	0	0	0	0	0
TOTA	LS	47	31	78	5	15	1.0	5.0	0	0	1	1	0	3	0	3	0	0	0.0	0.0	0	0	1	0	0	8	3	11	1	1	0.0	0.0	0	0	1	0	0
CARE	ER TOTALS	47	31	78	5	15	1.0	5.0	0	0	1	1	0	3	0	3	0	0	0.0	0.0	0	0	1	0	0	25	10	35	1	1	0.0	0.0	0	0	1	0	0

					_	KFN	NY C	LARK	_	_	_	_			_	_	.IO	NA	THA	N G	AR	/IN	_	_	_		_	_	_	RA	SHA	N G/	ARY	,	_		٦
DATE	OPP.	S	Α	TK	TFL	TFLY	SK	SKY	INT	FR	FF	PR	PD	s	Α	TK	TFL	TFL	Y SK	SKY	INT	FR	FF	PR	PD	s	Α	TK	TFL	TED	SK	SKY	IN		FF	PR PC	ı
09/13	at Minnesota	1	1	2	0	0	0.0	0.0	0	0	0	0	0	0	0	0	0	0	0.0	0.0	0	0	0	0	0	1	1	2	0	0	0.0	0.0	0	0	0	2 0	1
09/20	Detroit				-	GAME I	NACTIV	E/INJURY						0	0	0	0	0	0.0	0.0	0	0	0	0	0	2	2	4	1	10	1.5	12.5	5 0	0	0	2 0	1
09/27	at New Orleans					GAME I	NACTIV	E/INJURY						1	0	1	0	0	0.0	0.0	0	0	0	0	0	0	1	1	0	0	0.0	0.0	0	0	0	0 0	1
10/05	Atlanta					GAME I	NACTIV	E/INJURY						0	0	0	0	0	0.0	0.0	0	0	0	0	0					GAM	INAC	TIVE/I	NJUR	Y			1
10/18	at Tampa Bay	2	2	4	0	0	0.0	0.0	0	0	0	0	0	1	2	3	0	0	0.0	0.0	0	0	0	0	0	1	1	2	0	0	0.0	0.0	0	0	0	1 0	1
10/25	at Houston	1	0	1	0	0	0.0	0.0	0	0	0	0	0	0	0	0	0	0	0.0	0.0	0	0	0	0	0	0	0	0	0	0	0.0	0.0	0	0	0	0 0	1
11/01	Minnesota	4	0	4	0	0	0.0	0.0	0	0	0	0	0	0	0	0	0	0	0.0	0.0	0	0	0	0	0	0	0	0	0	0	0.0	0.0	0	0	0	0 0	1
11/05	at San Francisco	0	0	0	0	0	0.0	0.0	0	0	0	0	0	0	1	1	0	0	0.0	0.0	0	0	0	0	0	1	1	2	0	0	0.0	0.0	0	0	0	0 0	1
11/15	Jacksonville	3	2	5	0	0	0.0	0.0	0	0	0	0	0						INA	CTIVE						2	0	2	1	6	1.0	6.0	0	0	0	1 0	1
11/22	at Indianapolis	5	1	6	1	8	1.0	8.0	0	0	0	2	0						INA	CTIVE						2	1	3	0	0	0.0	0.0	0	0	0	1 1	1
11/29	Chicago	0	1	1	0	0	0.0	0.0	0	0	0	1	0						INA	CTIVE						0	0	0	0	0	0.0	0.0	0	0	0	0 0	1
12/06	Philadelphia	2	1	3	0	0	0.0	0.0	0	0	0	0	0						INA	CTIVE						2	2	4	1	3	1.5	5.5	0	0	0	2 0	1
12/13	at Detroit	4	0	4	1	4	1.0	4.0	0	0	0	1	0						INA	CTIVE						1	0	1	1	7	1.0	7.0	0	0	0	1 0	1
12/19	Carolina	1	2	3	0	0	0.0	0.0	0	0	0	0	0						INA	CTIVE						1	2	3	0	0	0.0	0.0	0	0	0	1 0	1
12/27	Tennessee	3	0	3	1	2	0.0	0.0	0	0	0	1	0						INA	CTIVE						3	2	5	0	0	0.0	0.0	0	0	0	0 0	1
01/03	at Chicago	2	3	5	0	0	0.0	0.0	0	0	0	1	0						INA	CTIVE						3	2	5	1	1	0.0	0.0	0	1	0	0 0	1
TOTA	LS	28	13	41	3	14	2.0	12.0	0	0	0	6	0	2	3	5	0	0	0.0	0.0	0	0	0	0	0	19	15	34	5	27	5.0	31.0	0 (1	0	111	1
CARE	ER TOTALS	179	135	314	32	121	18.5	118.0	0	4	4	51	6	2	3	5	0	0	0.0	0.0	0	0	0	0	0	33	31	64	8	43	7.0	44.0	0 0	2	0	181	1

DATE OPP. SA IN TRITELY SK SKY INT FR FF PR PD S	0 A 14 HEHEL ON ONE HALLS IN 10 10 A 18 HEHEL ON ONE HALLS IN 11
09/20 Defroit 2 0 2 0 <th< td=""><td>$\begin{array}{c ccccccccccccccccccccccccccccccccccc$</td></th<>	$ \begin{array}{c ccccccccccccccccccccccccccccccccccc$
09/27 at New Orleans 0 1 1 0 0 0.0 0.0 0 0 0 0 0 0 0 1 0 1 10/05 Atlanta 4 3 7 1 11 1.0 11.0 10 0 0 0 1 0 1	$\begin{array}{c ccccccccccccccccccccccccccccccccccc$
10/05 Atlanta 4 3 7 1 11 1.0 11.0 0 0 0 1 0 1	$\begin{array}{c ccccccccccccccccccccccccccccccccccc$
1 2 1 1 1 1 1 1 1 1 1 1 1 1 1 1 1 1 1 1	1 0 1 0 0 0.0 0.0 0 0 0 0 5 1 6 0 0 0.0 0.0 0 0 0
10/18 at Tampa Bay 2 0 2 0 0 0.0 0.0 0 0 0 0 1	
10/25 at Houston 5 2 7 0 0 0.0 0.0 0 0 0 0 2 0	0 0 0 0 0 0 0.0 0.0 0 0 0 0 0 0 0 1 1 1 0.0 0.0
11/01 Minnesota GAME INACTIVE/INJURY 0	0 0 0 0 0 0 0.0 0.0 0 0 0 0 0 4 1 5 0 0 0.0 0.0 0 0 0
11/05 at San Francisco 1 0 1 0 0 0.0 0.0 1 0 0 0 1 1	1 1 2 0 0 0.0 0.0 0 0 0 0 4 0 4 0 0 0.0 0.0 0
11/15 Jacksonville 3 0 3 0 0 0.0 0.0 0 0 0 1 4	4 0 4 0 0 0.0 0.0 0 0 0 0 1 2 1 3 0 0 0.0 0.0 0 0 0
11/22 at Indianapolis 7 1 8 0 0 0.0 0.0 0 0 1 0 0	GAME INACTIVE/INJURY 0 0 0 0 0 0.0 0.0 0 0 0
11/29 Chicago 3 4 7 0 0 0.0 0.0 0 0 0 1 0	0 0 0 0 0.0 0.0 0 0 0 0 0 GAME INACTIVE/INJURY
12/06 Philadelphia 1 1 2 0 0 0.5 2.5 0 0 0 2 0 0	0 0 0 0 0 0.0 0.0 0 0 0 0 0 GAME INACTIVE/INJURY
12/13 at Detroit INJURED RESERVE	INACTIVE 0 0 0 0 0 0.0 0.0 0 0 0
12/19 Carolina INJURED RESERVE 0	0 0 0 0 0 0.0 0.0 0 0 0 0 0 0 mactive
12/27 Tennessee INJURED RESERVE 0	0 0 0 0 0 0 0.0 0.0 0 0 0 0 0 0 0 0 0 0
01/03 at Chicago INJURED RESERVE 0	0 0 0 0 0.0 0.0 0 0 0 0 0 0 mactive
TOTALS 28 12 40 1 11 1.5 13.5 1 0 1 3 5 7	7 1 8 0 0 0.00.0 0 0 0 0 3 213 24 1 1 0.00.0 0 0 0 0
CAREER TOTALS 34 16 50 2 23 2.5 25.5 1 0 1 4 7 7	7 1 8 0 0 0.00.0 0 0 0 0 3 602787 2 2 0.00.0 0 0 0

INDIVIDUAL GXG STATS: DEFENSIVE

						KIN	GSL	EY K	EKE									ΚE	VIN	KINO	ì								СНІ	RIST	IAN	KIRK	SEY	7	_	_	
DATE	OPP.	S	A	TK	TFL	TFLY	SK	SKY	INT	FR	FF	PR	PD	s	A	TK	TFL	TFLY	SK	SKY	INT	FR	FF	PR	PD	s	A	TK	TFL	TFLY	SK	SKY	IN	T FR	FF	PR	PD
09/13	at Minnesota	0	0	0	0	0	0.0	0.0	0	0	0	0	0	4	1	5	0	0	0.0	0.0	0	0	0	0	0	6	6	12	0	0	0.0	0.0	0	0 (0	0	0
09/20	Detroit	2	0	2	0	0	0.0	0.0	0	0	0	0	0	3	1	4	0	0	0.0	0.0	0	0	0	0	0	10	2	12	0	0	0.0	0.0	0	0	0	0	0
09/27	at New Orleans	2	0	2	1	7	2.0	13.0	0	0	1	2	1	3	1	4	0	0	0.0	0.0	0	0	0	0	0	3	0	3	0	0	0.0	0.0	0	0	0	0	0
10/05	Atlanta	3	0	3	0	0	0.0	0.0	0	0	0	0	0	2	1	3	0	0	0.0	0.0	0	0	0	0	0					INJU	RED RE	SERVE				_	\neg
10/18	at Tampa Bay	0	6	6	0	0	0.0	0.0	0	0	0	0	0				GA	ME II	VACTI	VE/INJ	URY									INJU	RED RE	SERVE					
10/25	at Houston	0	1	1	0	0	0.0	0.0	0	0	0	0	0				GA	ME II	VACTI	VE/INJ	UR)	_								INJU	RED RE	SERVE					
11/01	Minnesota	0	0	0	0	0	0.0	0.0	0	0	0	0	0				GA	ME II	VACTI	VE/INJ	UR)	_								INJU	RED RE	SERVE					
11/05	at San Francisco	0	1	1	0	0	0.0	0.0	0	0	0	1	0				GA	ME II	VACTI	VE/INJ	UR)	_								INJU	RED RE	SERVE					
11/15	Jacksonville	0	0	0	0	0	0.0	0.0	0	0	0	0	0				GA	ME II	VACTI	VE/INJ	UR)	_				4	3	7	0	0	0.0	0.0	0	0 (0	0	0
11/22	at Indianapolis	2	0	2	0	0	0.0	0.0	0	0	0	0	0	5	2	7	0	0	0.0	0.0	0	0	0	0	0	6	5	11	0	0	0.0	0.0	1	0	0	0	1
11/29	Chicago	0	0	0	0	0	0.0	0.0	0	0	0	0	0	3	1	4	0	0	0.0	0.0	0	0	0	0	3	2	3	5	0	0	0.0	0.0	0	0	0	0	1
12/06	Philadelphia	3	1	4	2	14	2.0	14.0	0	0	0	2	0	5	0	5	0	0	0.0	0.0	0	0	0	0	0	5	2	7	0	0	0.0	0.0	0	0 (0	0	0
12/13	at Detroit	0	0	0	0	0	0.0	0.0	0	0	0	1	1	5	0	5	0	0	0.0	0.0	0	0	0	0	0	1	3	4	0	0	0.0	0.0	0	0	0	0	0
12/19	Carolina	0	0	0	0	0	0.0	0.0	0	0	0	2	0	6	0	6	0	0	0.0	0.0	0	1	1	0	0	5	4	9	0	0	0.0	0.0	0	0	0	0	0
12/27	Tennessee	0	1	1	0	0	0.0	0.0	0	0	0	0	0	2	2	4	0	0	0.0	0.0	0	0	0	1	0	1	0	1	1	7	1.0	7.0	1	0	0	1	1
01/03	at Chicago					GAM	INAC	TIVE/II	JUR	Υ		_		7	3	10	0	0	0.0	0.0	0	0	0	0	2	4	3	7	1	4	1.0	4.0	0	0	0	1	0
TOTA	LS	12	10	22	3	21	4.0	27.0	0	0	1	8	2	45	12	57	0	0	0.0	0.0	0	1	1	1	5	47	31	78	2	11	2.0	11.0) 2	0	0	2	3
CARE	ER TOTALS	19	14	33	3	21	4.0	27.0	0	0	1	9	2	129	9 40	169	6	10	1.0	2.0	6	2	2	1	33	336	205	541	32	107	13.5	60.	5 4	3	4	24	19

		Т			TY	LEF	R L/	ANC	AS	ГЕР	3								DE	AN L	ow.	RY					Π			K	(AM	AL I	MAR	TIN	1	_		
DATE	OPP.	S	A	TK	TFL	TFLY	r Sk	SK	ΥI	NT I	FR	FF I	R	PD	s	Α	TK	TFL	LTFLY	SK	SKY	IN	r FF	FF	PR	PD	s	A	TK	TFL	TFLY	SK	SKY	INT	FR	FF	PR	PD
09/13	at Minnesota	0	0	0	0	0	0.0	0.0	0	0	0	0	0	0	0	0	0	0	0	0.0	0.0	0 0	0	0	0	0					INJU	URED	RESER	₹VE				
09/20	Detroit	0	0	0	0	0	0.0	0.0	0	0	0	0	0	0	1	1	2	0	0	0.0	0.0	0	0	0	0	0					INJU	JRED	RESER	₹VE				П
09/27	at New Orleans	0	2	2	0	0	0.0	0.0	0	0	0	0	0	0	0	0	0	0	0	0.0	0.0	0	0	0	0	0					INJU	JRED	RESER	₹VE				П
10/05	Atlanta	1	3	4	0	0	0.0	0.0	0	0	0	0	0	0	0	1	1	0	0	0.0	0.0	0	0	0	0	0					INJU	JRED	RESER	₹VE				П
10/18	at Tampa Bay	0	0	0	0	0	0.0	0.0	0	0	0	0	0	0	0	5	5	0	0	0.0	0.0	0	0	0	0	0	Г				INJU	JRED	RESER	₹VE				П
10/25	at Houston	Т			e	AME	INAC	TIVE/	INJU	RY					1	1	2	0	0	0.0	0.0	0	0	0	0	0	6	0	6	1	0	0.0	0.0	0	0	0	0	0
11/01	Minnesota	2	2	4	0	0	0.0	0 0.	0	0	0	0	0	0	3	0	3	1	9	1.0	9.0	0	0	0	1	0	1	2	3	0	0	0.0	0.0	0	0	0	0	0
11/05	at San Francisco	1	1	2	0	0	0.0	0.0	0	0	0	0	0	0	2	0	2	0	0	0.0	0.0	0	0	0	0	0					RES	ERVE/	COVID	1-19				П
11/15	Jacksonville	0	2	2	0	0	0.0	0.0	0	0	0	0	0	0	0	0	0	0	0	0.0	0.0	0	0	0	0	1	0	0	0	0	0	0.0	0.0	0	0	0	0	0
11/22	at Indianapolis	1	1	2	0	0	0.0	0.0	0	0	0	0	0	1	1	0	1	0	0	0.0	0.0	0	0	0	0	0	3	1	4	0	0	0.0	0.0	0	0	0	0	0
11/29	Chicago	0	0	0	0	0	0.1	0.0	0	0	0	0	0	0	0	1	1	0	0	0.0	0.0	0	0	0	0	0	2	0	2	1	3	1.0	3.0	0	0	0	0	0
12/06	Philadelphia	1	0	1	0	0	0.1	0.0	0	0	0	0	0	0	2	4	6	0	0	1.0	0.0	0	0	0	2	0	2	0	2	1	2	0.0	0.0	0	0	0	0	0
12/13	at Detroit	0	2	2	0	0	0.1	0.0	0	0	0	0	0	0	2	2	4	1	10	1.0	10.	0 0	0	0	1	0	0	1	1	0	0	0.0	0.0	0	0	0	1	0
12/19	Carolina	0	1	1	0	0	0.0	0.0	0	0	0	0	0	0	0	1	1	0	0	0.0	0.0	0	0	0	0	1	2	2	4	0	0	0.0	0.0	0	0	0	0	0
12/27	Tennessee	2	0	2	0	0	0.0	0.0	0	0	0	0	0	0	0	3	3	0	0	0.0	0.0	0	0	0	0	0	1	0	1	0	0	0.0	0.0	0	0	0	0	0
01/03	at Chicago	0	1	1	0	0	0.0	0.0	0	0	0	0	0	0	2	3	5	0	0	0.0	0.0	0	0	0	0	0	0	0	0	0	0	0.0	0.0	0	0	0	0	0
TOTA	LS	8	15	23	0	0	0.0	0.0	0 0) () () () .	1	14	22	36	2	19	3.0	19.	0	0	0	4	2	17	6	23	3	5	1.0	3.	0	0	0	1	0
																					0												0					
CARE	ER TOTALS	48	44	92	6	13	1.5	5 9.	0 0) 1	1	1 3	} .			87	20	21	96	10.	82.	1	3	1	24	11	17	6	23	3	5	1.0		0	0	0	1	0
															6		3			0	0												0					

						DAI	unv	/ D	A B.4	or.	v								v11 1	DE	DM	ON	n				Т		_	OT/	ANIE	OΒ	n e	Α Β/	4115	10	_	_	_
DATE	000						NDY			-								V	VIL	. KL	DM									-	ANF		_			_		_	_
DATE	OPP.	8	A	TK			Y S					FF	PR	PD		A	TK	TFL	TFLY	SK	SKY					PD	8	A	TK	TFL	TFL					FR F	F F	PR	PD
09/13	at Minnesota					GAM	E INA	CTI	VE/IN	JUF	Y				2	0	2	0	0	0.0	0.0	0	0	0	0	0					PF	RACTI	ICE S	QUA	LD.				
09/20	Detroit					GAM	E INA	CTI	VE/IN	JUF	Υ				1	0	1	0	0	0.0	0.0	0	0	0	1	1					PF	RACTI	ICE S	QUA	ID.				
09/27	at New Orleans					GAM	E INA	CTI	VE/IN	IJUF	Υ				2	1	3	0	0	0.0	0.0	0	0	0	0	0					PF	RACTI	ICE S	QUA	LD.			Т	_
10/05	Atlanta	0	0	0	0	0 (0.	0 (0.0	0	0	0	0	0	3	2	5	0	0	0.0	0.0	0	0	0	0	0	Т				PF	RACTI	ICE S	QUA	LD.			Т	Т
10/18	at Tampa Bay	0	0	0	0	0 (0.	0 (0.0	0	0	0	0	0	0	0	0	0	0	0.0	0.0	0	0	0	1	0					PF	RACTI	ICE S	QUA	ID.				
10/25	at Houston	0	0	0	0	0 (0.	0 (0.0	0	0	0	0	0	3	3	6	0	0	0.0	0.0	0	0	0	0	0					PF	RACTI	ICE S	QUA	LD.				_
11/01	Minnesota				_		IN	ACT	IVE				_		0	0	0	0	0	0.0	0.0	0	0	0	0	0	Т				PF	RACTI	ICE S	QUA	LD.			Т	Т
11/05	at San Francisco	0	0	0	0	0 (0.	0 (0.0	0	0	0	0	0				G	AME	INAC	TIVE/I	VJUI	?Y				2	0	2	0	0	0.0	0.0	.0	0	0 1	0	0	0
11/15	Jacksonville	0	0	0	0	0 (0.	0 (0.0	0	0	0	0	0				G	AME	INAC	TIVE/I	VJUI	?Y				0	0	0	0	0	0.0	0.0	.0	0	0 (0	0	0
11/22	at Indianapolis	0	0	0	0	0 (0.	0 (0.0	0	0	0	0	0	0	0	0	0	0	0.0	0.0	0	0	0	0	0	Т	_			PF	RACTI	ICE S	QUA	ID.				Т
11/29	Chicago	0	0	0	0	0 (0.	0 (0.0	0	0	0	0	0	3	0	3	0	0	0.0	0.0	0	0	0	0	0					PF	RACTI	ICE S	QUA	LD.				
12/06	Philadelphia	0	0	0	0	0	0.	0 (0.0	0	0	0	0	0	0	0	0	0	0	0.0	0.0	0	0	0	0	0					PF	RACTI	ICE S	QUA	LD.				_
12/13	at Detroit	0	1	1	0	0 (0.	0 (0.0	0	0	0	0	0	2	0	2	0	0	0.0	0.0	0	0	0	0	0	Т				PF	RACTI	ICE S	QUA	LD				Т
12/19	Carolina	1	0	1	0	0 (0.	0 (0.0	0	0	0	0	0	0	0	0	0	0	0.0	0.0	0	0	0	0	0					PF	RACTI	ICE S	QUA	LD.				
12/27	Tennessee	0	0	0	0	0 (0.	0 (0.0	0	0	0	0	0				G	AME	INAC	TIVE/I	VJUI	?Y								PF	RACTI	ICE S	QUA	LD.				_
01/03	at Chicago	0	0	0	0	0 (0.	0 (0.0	0	0	0	0	0	2	0	2	0	0	0.0	0.0	0	0	0	0	0	Т				PF	RACTI	ICE S	QUA	LD.			_	_
TOTA	LS	1	1	2	0	0	0.	0 0	0.0	0	0	0	0	0	18	6	24	0	0	0.0	0.0	0	0	0	2	1	2	0	2	0	0	0.0	00.	0 0	0 (0 0) (J	0
CARE	ER TOTALS	1	1	2	0	0	0.	0 0	0.0	0	0	0	0	0	41	13	54	1	2	0.0	0.0	0	0	0	2	2	2	0	2	0	0	0.0	00.	.0 (0 (0 0) ()	0

		_	_		_	_			_	_	_	_	_	_	_	_	_	_			_	_	_	_	_	_			_				_	_	_	
					D.	ARI	IELL	. SAV	AGI	E							_\	/ER	IONS	1 SC	OT	T							F	PRES	TON	SMITH	1_			
DATE	OPP.					TFLY	SK		INT					S				TFL	r sk		INT								TFL		SK		INT			PR PD
09/13	at Minnesota	3	2	5	0	0	0.0	0.0	0	0	0	0	0	0	0	0	0	0	0.0	0.0	0	0	0	0	0	0	0	0	0	0	0.0	0.0	0	0	0	0 0
09/20	Detroit	2	2	4	0	0	0.0	0.0	0	0	0	0	0	2	0	2	1	1	1.0	1.0	0	0	0	1	0	2	1	3	0	0	0.5	2.5	0	0	0	1 0
09/27	at New Orleans	5	2	7	0	0	0.0	0.0	0	0	0	0	0	0	0	0	0	0	0.0	0.0	0	0	0	0	0	1	2	3	0	0	0.0	0.0	0	0	0	0 0
10/05	Atlanta	5	1	6	1	3	0.0	0.0	0	0	0	0	1	0	0	0	0	0	0.0	0.0	0	0	0	0	0	2	0	2	0	0	0.0	0.0	0	0	0	0 0
10/18	at Tampa Bay	3	2	5	0	0	0.0	0.0	0	0	0	0	0	0	0	0	0	0	0.0	0.0	0	0	0	0	0	1	0	1	0	0	0.0	0.0	0	0	0	1 0
10/25	at Houston				- 6	AME	INAC	TIVE/INJ	URY					1	0	1	1	3	0.0	0.0	0	0	0	0	0	2	1	3	1	1	0.0	0.0	0	0	0	0 0
11/01	Minnesota	3	1	4	0	0	0.0	0.0	0	0	0	0	0	0	0	0	0	0	0.0	0.0	0	0	0	0	0	3	0	3	0	0	0.0	0.0	0	0	0	0 0
11/05	at San Francisco	1	0	1	0	0	0.0	0.0	0	0	0	0	1						INA	TIVE						1	1	2	0	0	0.0	0.0	0	0	0	2 1
11/15	Jacksonville	4	1	5	0	0	0.0	0.0	0	0	0	0	2	0	0	0	0	0	0.0	0.0	0	0	0	0	0	4	1	5	2	10	1.0	10.0	0	0	0	1 0
11/22	at Indianapolis	4	2	6	0	0	0.0	0.0	0	1	0	0	1	0	0	0	0	0	0.0	0.0	0	0	0	0	0	3	1	4	1	0	0.0	0.0	0	0	0	0 0
11/29	Chicago	0	1	1	0	0	0.0	0.0	2	0	0	0	2	0	0	0	0	0	0.0	0.0	0	0	0	0	0	2	1	3	1	6	1.0	6.0	0	1	0	2 0
12/06	Philadelphia	2	0	2	0	0	0.0	0.0	1	0	0	1	1	0	0	0	0	0	0.0	0.0	0	0	0	0	0	3	2	5	1	4	0.5	1.5	0	0	0	1 1
12/13	at Detroit	8	0	8	1	10	1.0	10.0	0	0	0	1	0	1	0	1	0	0	0.0	0.0	0	0	0	0	0	2	0	2	0	0	0.0	0.0	0	0	0	0 0
12/19	Carolina	6	0	6	1	1	0.0	0.0	0	0	0	0	1	1	0	1	0	0	0.0	0.0	0	0	0	0	0	1	2	3	1	4	1.0	4.0	0	0	0	1 0
12/27	Tennessee	2	3	5	0	0	0.0	0.0	1	0	0	0	3	2	0	2	0	0	0.0	0.0	0	0	0	0	0	2	1	3	0	0	0.0	0.0	0	0	0	1 1
01/03	at Chicago	8	2	10	0	0	0.0	0.0	0	0	0	0	0	0	0	0	0	0	0.0	0.0	0	0	0	0	0	0	0	0	0	0	0.0	0.0	0	0	0	1 0
TOTA	LS	56	19	75	3	14	1.0	10.0	4	1	0	2	12	7	0	7	2	4	1.0	1.0	0	0	0	1	0	29	13	42	7	25	4.0	24.0	0	1	0	113
CARE	ER TOTALS	97	39	136	4	16	1.0	10.0	6	1	2	3	19	7	0	7	2	4	1.0	1.0	0	0	0	1	0	174	106	280	47	244	40.5	293.5	5	4	4	99 19

INDIVIDUAL GXG STATS: DEFENSIVE

					7	ZA'D	ARIU	S SMIT	ГН							(H	NE	OON	SUI	LI۱	/AN							TY	SU	MMI	ERS	;			
DATE	OPP.								INT								TFL	TFLY	SK		INT						A T			SK	SKY	INT	r FR			PD
09/13	at Minnesota	2	0	2	1	7	1.0	7.0	0	0	0	1	0	1	1	2	0	0	0.0	0.0	0	0	0	0	0	0	0 0	0	0	0.0	0.0	0 0	0	0	0	0
09/20	Detroit	3	1	4	1	10	1.0	10.0	0	0	0	2	0	1	0	1	0	0	0.0	0.0	1	0	0	0	2	0	0 0	0	0	0.0	0.0	0 (0	0	0	0
09/27	at New Orleans	1	1	2	0	0	0.0	0.0	0	1	1	0	0	2	0	2	0	0	0.0	0.0	0	0	0	0	0	6	3 9	0	0	0.0	0.0	0	0	0	0	0
10/05	Atlanta	6	2	8	4	27	3.0	25.0	0	0	0	5	0	0	1	1	0	0	0.0	0.0	0	0	0	0	0	6	1 7	0	0	0.0	0.0	0 (0	0	0	0
10/18	at Tampa Bay	0	1	1	0	0	0.0	0.0	0	0	0	1	0	1	2	3	0	0	0.0	0.0	0	0	0	0	0	2	2 4	0	0	0.0	0.0	0	0	0	0	0
10/25	at Houston	2	1	3	1	6	1.0	6.0	0	0	0	2	0	3	0	3	0	0	0.0	0.0	0	0	0	0	1	2	0 2	0	0	0.0	0.0	0	0	0	0	0
11/01	Minnesota	3	3	6	1	1	0.0	0.0	0	0	0	0	0	1	0	1	0	0	0.0	0.0	0	0	0	0	0	0	0 0	0	0	0.0	0.0	0	0	0	0	0
11/05	at San Francisco	2	0	2	0	0	1.0	9.0	0	1	1	2	0	0	1	1	0	0	0.0	0.0	0	0	0	0	0	3	1 4	0	0	0.0	0.0	0 0	0	0	0	0
11/15	Jacksonville	4	1	5	1	2	1.0	2.0	0	0	0	2	0	6	0	6	0	0	0.0	0.0	0	0	0	0	0	0	0 0	0	0	0.0	0.0	0	0	0	0	0
11/22	at Indianapolis	5	1	6	1	0	0.0	0.0	0	0	0	2	1	4	1	5	0	0	0.0	0.0	0	0	0	0	1	0	1 1	0	0	0.0	0.0	0 0	0	0	0	0
11/29	Chicago	1	1	2	0	0	1.0	4.0	0	0	1	3	0	1	0	1	0	0	0.0	0.0	0	0	0	0	0	0	0 0	0	0	0.0	0.0	0	0	0	0	0
12/06	Philadelphia	2	1	3	1	2	1.5	3.5	0	0	0	1	0	0	0	0	0	0	0.0	0.0	0	0	0	0	0	0	0 0	0	0	0.0	0.0	0	0	0	0	0
12/13	at Detroit	0	0	0	0	0	0.0	0.0	0	0	0	0	1	1	0	1	0	0	0.0	0.0	0	0	0	0	0	0	0 0	0	0	0.0	0.0	0	0	0	0	0
12/19	Carolina	3	0	3	1	5	1.0	5.0	0	0	0	1	0	3	0	3	0	0	0.0	0.0	0	0	0	0	1	0	0 0	0	0	0.0	0.0	0	0	0	0	0
12/27	Tennessee	1	1	2	0	0	1.0	10.0	0	0	1	1	0	3	1	4	0	0	0.0	0.0	0	0	0	0	0	0	0 0	0	0	0.0	0.0	0	0	0	0	1
01/03	at Chicago	1	1	2	0	0	0.0	0.0	0	0	0	0	0	3	3	6	0	0	0.0	0.0	0	0	0	0	1	0	0 0	0	0	0.0	0.0	0 0	0	0	0	0
TOTA	LS	36	15	51	12	60	12.5	81.5	0	2	4	23	2	30	10	40	0	0	0.0	0.0	1	0	0	0	6	198	27	0	0	0.0	0.0	0	0	0	0	ī
CARE	ER TOTALS	151	97	248	55	302	44.5	310.5	0	2	8	126	7	54	23	77	0	0	0.0	0.0	2	0	1	1	15	198	27	0	0	0.0	0.0	0	0	0	0	1

		Г				ВІ	LLY	WINN	_				
DATE	OPP.	S	A	TK	TFL	TFLY	SK	SKY	INT	FR	FF	PR	PD
09/13	at Minnesota					NC	T ON I	ROSTER					
09/20	Detroit					PR	ACTICE	SQUAL)				
09/27	at New Orleans	0	0	0	0	0	0.0	0.0	0	0	0	0	1
10/05	Atlanta	0	1	1	0	0	0.0	0.0	0	0	0	0	0
10/18	at Tampa Bay					PR	ACTICE	SQUAL	5				
10/25	at Houston	1	1	2	0	0	0.0	0.0	0	0	0	0	0
11/01	Minnesota						INAC	TIVE	_				
11/05	at San Francisco						INAC	TIVE					
11/15	Jacksonville					ON	INACT	IVE LIS	Τ				
11/22	at Indianapolis	0	0	0	0	0	0.0	0.0	0	0	0	0	1
11/29	Chicago	1	2	3	0	0	0.0	0.0	0	0	0	0	0
12/06	Philadelphia	0	0	0	0	0	0.0	0.0	0	0	0	0	0
12/13	at Detroit					INJ	URED I	RESERV	Έ				
12/19	Carolina					INJ	URED I	RESERV	Έ				
12/27	Tennessee					INJ	URED I	RESERV	Έ				
01/03	at Chicago					INJ	URED I	RESERV	Έ				
TOTA	LS	2	4	6	0	0	0.0	0.0	0	0	0	0	2
CARE	ER TOTALS	70	47	117	17	38	3.0	19.0	2	5	2	12	7

INDIVIDUAL GXG STATS: FIELD GOALS

			2020	REGULAR SE	ASON INDIVI	DUAL GAME	-BY-GAME ST	ATS			
FIELD	GOALS:					MASON	CROSBY				
DATE	OPP.	0-19	20-29	30-39	40-49	50+	TOTAL	FGM	FGA	PCT	LG
09/13	at Minnesota	0/0	0/0	1/1	1/1	0/0	2/2	2	2	100.0%	43
09/20	Detroit	0/0	0/0	1/1	1/1	0/0	2/2	2	2	100.0%	43
09/27	at New Orleans	0/0	0/0	1/1	1/1	1/1	3/3	3	3	100.0%	52
10/05	Atlanta	0/0	0/0	0/0	1/1	0/0	1/1	1	1	100.0%	48
10/18	at Tampa Bay	0/0	0/0	1/1	0/0	0/0	1/1	1	1	100.0%	39
10/25	at Houston	0/0	0/0	0/0	0/0	0/0	0/0	0	0	0.0%	0
11/01	Minnesota	0/0	0/0	0/0	0/0	0/0	0/0	0	0	0.0%	0
11/05	at San Francisco	1/1	0/0	0/0	0/0	1/1	2/2	2	2	100.0%	53
11/15	Jacksonville	0/0	0/0	1/1	0/0	0/0	1/1	1	1	100.0%	39
11/22	at Indianapolis	0/0	1/1	0/0	0/0	0/0	1/1	1	1	100.0%	26
11/29	Chicago	0/0	0/0	0/0	0/0	0/0	0/0	0	0	0.0%	0
12/06	Philadelphia	0/0	0/0	0/0	1/1	0/0	1/1	1	1	100.0%	40
12/13	at Detroit	0/0	0/0	0/0	0/0	1/1	1/1	1	1	100.0%	57
12/19	Carolina	0/0	0/0	0/0	0/0	1/1	1/1	1	1	100.0%	51
12/27	Tennessee	0/0	0/0	0/0	0/0	0/0	0/0	0	0	0.0%	0
01/03	at Chicago	0/0	0/0	0/0	0/0	0/0	0/0	0	0	0.0%	0
TOTAL	S	1/1	1/1	5/5	5/5	4/4	16/16	16	16	100.0%	57

INDIVIDUAL GXG STATS: PUNTING

		2020 REGUL	AR SEASON IND	IVIDUAL GAME	-BY-GAME STATS	3		
PASSING:				JK S	COTT			
DATE OPP.	NO.	YDS	AVG	ТВ	IN 20	LG	NET	BLK
09/13 at Minnesota	1	40	40.0	0	1	40	40.0	0
09/20 Detroit	3	128	42.7	0	3	54	42.7	0
09/27 at New Orleans	. 1	38	38.0	0	0	38	24.0	0
10/05 Atlanta	2	81	40.5	1	0	44	30.5	0
10/18 at Tampa Bay	7	325	46.4	0	2	55	42.1	0
10/25 at Houston	4	207	51.8	0	1	62	37.6	1
11/01 Minnesota	1	38	38.0	0	1	38	38.0	0
11/05 at San Francisc	:0 3	154	51.3	1	0	57	40.3	0
11/15 Jacksonville	5	215	43.0	0	1	59	20.4	0
11/22 at Indianapolis	3	117	39.0	0	0	40	36.0	0
11/29 Chicago	2	92	46.0	0	1	50	46.0	0
12/06 Philadelphia	4	194	48.5	0	1	54	30.3	0
12/13 at Detroit	2	101	50.5	1	1	57	40.5	0
12/19 Carolina	6	275	45.8	0	2	57	42.5	0
12/27 Tennessee	0	0	0.0	0	0	0	0.0	0
01/03 at Chicago	2	87	43.5	0	1	45	43.5	0
TOTALS	46	2,092	45.5	3	15	62	37.0	1

INDIVIDUAL GXG STATS: KICKOFF RETURNS

				2	020 RE	GULAR	SEASO	N INDI	/IDUAL	GAME-	BY-GAI	ME STA	TS						
KICKO	FF RETURNS:			TYLER	ERVIN					JOHN L	OVETT.				DA	RRIUS S	SHEPHE	RD	
DATE	OPP.	NO.	YDS	AVG	LG	FC	TD	NO.	YDS	AVG	LG	FC	TD	NO.	YDS	AVG	LG	FC	TD
09/13	at Minnesota	1	18	18.0	18	0	0	0	0	0.0		0	0			PRACTIC	E SQUAD		
09/20	Detroit	2	34	17.0	19	0	0	0	0	0.0		0	0			PRACTIC	E SQUAD		
09/27	at New Orleans	2	30	15.0	17	0	0	0	0	0.0		0	0	0	0	0.0		0	0
10/05	Atlanta	2	54	27.0	34	0	0	0	0	0.0		0	0	0	0	0.0		0	0
10/18	at Tampa Bay		GA	ME INAC	TIVE/INJU	JRY		0	0	0.0		0	0	0	0	0.0		0	0
10/25	at Houston		GA	ME INAC	TIVE/INJU	JRY		0	0	0.0		0	0	2	36	18.0	19	0	0
11/01	Minnesota	0	0	0.0		0	0	0	0	0.0		0	0	2	53	26.5	27	0	0
11/05	at San Francisco	0	0	0.0		0	0	1	5	5.0	5	0	0	0	0	0.0		0	0
11/15	Jacksonville	1	5	5.0	5	0	0			INJURED	RESERVE	-			GA	ME INAC	TIVE/INJU	RY	
11/22	at Indianapolis		GA	ME INAC	TIVE/INJU	JRY				INJURED	RESERVE	F		7	138	19.7	30	0	0
11/29	Chicago		GA	ME INAC	TIVE/INJU	JRY				INJURED	RESERVE	-		0	0	0.0		0	0
12/06	Philadelphia	2	55	27.5	33	0	0			INJURED	RESERVE	-				NOT ON	ROSTER		
12/13	at Detroit			INJURED	RESERV	E				INJURED	RESERVE	-				NOT ON	ROSTER		
12/19	Carolina	INJURED RESERVE								INJURED	RESERVE	F				NOT ON	ROSTER		
12/27	Tennessee			INJURED	RESERV	E				INJURED	RESERVE	Ē.				NOT ON	ROSTER		
01/03										INJURED	RESERVE	·				NOT ON	ROSTER		
TOTAL	S	10	196	19.6	34	0	0	1	5	5.0	5	0	0	11	227	20.6	30	0	0

KICKO	FF RETURNS:		JA	E STEF	NBERG	<u>ier</u>				MALIK 1	AYLOF	3			JA	MAAL V	VILLIAI	ЛS	
DATE	OPP.	NO.	YDS	AVG	LG	FC	TD	NO.	YDS	AVG	LG	FC	TD	NO.	YDS	AVG	LG	FC	TD
09/13	at Minnesota	0	0	0.0		0	0	0	0	0.0		0	0	0	0	0.0		0	0
09/20	Detroit	0	0	0.0		0	0	0	0	0.0		0	0	0	0	0.0		0	0
09/27	at New Orleans	0	0	0.0		0	0	0	0	0.0		0	0	0	0	0.0		0	0
10/05	Atlanta	0	0	0.0		0	0	0	0	0.0		0	0	0	0	0.0		0	0
10/18	at Tampa Bay	0	0	0.0		0	0	0	0	0.0		0	0	0	0	0.0		0	0
10/25	at Houston	0	0	0.0		0	0	0	0	0.0		0	0	0	0	0.0		0	0
11/01	Minnesota	0	0	0.0		0	0	0	0	0.0		0	0	0	0	0.0		0	0
11/05	at San Francisco	0	0	0.0		0	0	0	0	0.0		0	0			RESERVE/	COVID-1	9	
11/15	Jacksonville	0	0	0.0		0	0	1	8	8.0	8	0	0	0	0	0.0		0	0
11/22	at Indianapolis	0	0	0.0		0	0	0	0	0.0		0	0	0	0	0.0		0	0
11/29	Chicago	1	8	8.0	8	0	0	0	0	0.0		0	0	0	0	0.0		0	0
12/06	Philadelphia	0	0	0.0		0	0	2	45	22.5	23	0	0	0	0	0.0		0	0
12/13	at Detroit		GA	ME INAC	TIVE/INJL	IRY			GA	ME INACT	IVE/INJU	JRY		1	20	20.0	20	0	0
12/19	Carolina	GAME INACTIVE/INJURY						0	0	0.0		0	0	0	0	0.0		0	0
12/27	Tennessee	GAME INACTIVE/INJURY						2	35	17.5	24	0	0		GA	ME INAC	TIVE/INJL	IRY	
01/03	at Chicago	GAME INACTIVE/INJURY					4	79	19.8	23	0	0	0	0	0.0		0	0	
TOTAL	.S	1	8	8.0	8	0	0	9	167	18.6	24	0	0	1	20	20.0	20	0	0

INDIVIDUAL GXG STATS: PUNT RETURNS

				2	020 RE	GULAR	SEASO	N INDI	/IDUAL	GAME-	BY-GAI	ME STA	TS						
PUNT	RETURNS:			TAVON	AUSTIN	l				TYLER	ERVIN					JOSH J <i>a</i>	CKSO	l	
DATE	OPP.	NO.	YDS	AVG	LG	FC	TD	NO.	YDS	AVG	LG	FC	TD	NO.	YDS	AVG	LG	FC	TD
09/13	at Minnesota			49	ers			1	0	0.0		1	0	0	0	0.0		0	0
09/20	Detroit			49	ers			1	0	0.0		2	0	1	6	6.0	6	0	0
09/27	at New Orleans			49	ers			0	0	0.0		3	0	0	0	0.0		0	0
10/05	Atlanta			49	ers			1	11	11.0	11	1	0	0	0	0.0		0	0
10/18	at Tampa Bay			49	ers				GA	ME INAC	TIVE/INJL	JRY		0	0	0.0		0	0
10/25	at Houston			49	ers				GA	ME INAC	TIVE/INJL	JRY		0	0	0.0		0	0
11/01	Minnesota			NOT ON	ROSTER			1	9	9.0	9	0	0	0	0	0.0		0	0
11/05	at San Francisco			NOT ON	ROSTER			0	0	0.0		0	0	0	0	0.0		0	0
11/15	Jacksonville			NOT ON	ROSTER			0	0	0.0		0	0	1	7	7.0	7	0	0
11/22	at Indianapolis			NOT ON	ROSTER				GA	ME INAC	TIVE/INJL	JRY		0	0	0.0		0	0
11/29	Chicago			NOT ON	ROSTER				GA	ME INAC	TIVE/INJL	JRY			GA	ME INACT	TVE/INJL	IRY	
12/06	Philadelphia			INAC	TIVE			1	0	0.0		0	0		GA	ME INACT	TVE/INJL	IRY	
12/13	at Detroit	1	2	2.0	2	1	0			INJURED	RESERV	E		0	0	0.0		0	0
12/19	Carolina	1	5	5.0	5	2	0			INJURED	RESERVI	E				INAC	TIVE		
12/27	Tennessee	0	0	0.0		0	0			INJURED	RESERV	E		0	0	0.0		0	0
01/03	at Chicago	1 7 7.0 7 0								INJURED	RESERV	E				INAC	TIVE		
TOTAL	S	3	14	4.7	7	3	0	5	20	4.0	11	7	0	2	13	6.5	7	0	0

PUNT I	RETURNS:		DA	RRIUS S	HEPHE	ERD	
DATE	OPP.	NO.	YDS	AVG	LG	FC	TD
09/13	at Minnesota			PRACTIC	E SQUAD)	
09/20	Detroit			PRACTIC	E SQUAD)	
09/27	at New Orleans	0	0	0.0		0	0
10/05	Atlanta	0	0	0.0		0	0
10/18	at Tampa Bay	0	0	0.0		2	0
10/25	at Houston	1	6	6.0	6	2	0
11/01	Minnesota	0	0	0.0		0	0
11/05	at San Francisco	0	0	0.0		2	0
11/15	Jacksonville		GA	ME INACT	TVE/INJL	JRY	
11/22	at Indianapolis	0	0	0.0		0	0
11/29	Chicago	0	0	0.0		2	0
12/06	Philadelphia			NOT ON	ROSTER		
12/13	at Detroit			NOT ON	ROSTER		
12/19	Carolina			NOT ON	ROSTER		
12/27	Tennessee			NOT ON	ROSTER		
01/03	at Chicago			NOT ON	ROSTER		
TOTAL	S	1	6	6.0	6	8	0

INDIVIDUAL SINGLE-GAME HIGHS

2020 REGULAR SEASON PACKERS INDIV			There	10.0
Touchdowns	3	Davante Adams	vs. Titans	12/
		Davante Adams	vs. Vikings	11/
		Robert Tonyan	vs. Falcons	10/
		Aaron Jones	vs. Lions	09/
Passes Attempted	44	Aaron Rodgers	at Vikings	09/
Passes Completed	32	Aaron Rodgers	at Vikings	09/
Completion Percentage	84.0	Aaron Rodgers	vs. Titans	12/
Passing Yards	364	Aaron Rodgers	at Vikings	09/
Yards Per Attempt	10.0	Aaron Rodgers	at Bears	01/
Touchdown Passes	4	Aaron Rodgers	at Bears	01/
		Aaron Rodgers	vs. Titans	12/
		Aaron Rodgers	vs. Bears	11/
		Aaron Rodgers	at 49ers	11/
		Aaron Rodgers	at Texans	10/
		Aaron Rodgers	vs. Falcons	10/
		Aaron Rodgers	at Vikings	09/
Pass Receptions	14	Davante Adams	at Vikings	09/
Receiving Yards	196	Davante Adams	at Texans	10/
Touchdown Receptions	3	Davante Adams	vs. Titans	12/
		Davante Adams	vs. Vikings	11/
		Robert Tonyan	vs. Falcons	10/
Rushing Yards	168	Aaron Jones	vs. Lions	09/
Rushing Attempts	21	AJ Dillon	vs. Titans	12/
Rushing Average	9.4	Aaron Jones	vs. Titans	12/
Rushing Touchdowns	2	AJ Dillon	vs. Titans	12/
		Aaron Jones	vs. Lions	09/
Yards From Scrimmage	236	Aaron Jones	vs. Lions	09/
Combined Net Yards	236	Aaron Jones	vs. Lions	09/
nterceptions Made	2	Darnell Savage	vs. Bears	11/
nterceptions Thrown	2	Aaron Rodgers	at Buccaneers	10/
NT Return Yards	24	Adrian Amos	at Bears	01/
Tackles	14	Krys Barnes	at Bears	01/
Sacks	3.0	Za'Darius Smith	vs. Falcons	10/
Punts	7	JK Scott	at Buccaneers	10/
Punts Inside the 20	3	JK Scott	vs. Lions	09/2
Punting Average	51.8	JK Scott	at Texans	10/3
Punt Returns	1	Tavon Austin	at Bears	01/
		Tavon Austin	vs. Panthers	12/
		Tavon Austin	at Lions	12/
		Tyler Ervin	vs. Eagles	12/
		Josh Jackson	vs. Jaguars	11/
		Tyler Ervin	vs. Vikings	11/
		Darrius Shepherd	at Texans	10/
		Tyler Ervin	vs. Falcons	10/
		Tyler Ervin	vs. Lions	09/
		Josh Jackson	vs. Lions	09/
		Tyler Ervin	at Vikings	09/
Punt Return Yards	11	Tyler Ervin	vs. Falcons	10/
Kickoff Returns	7	Darrius Shepherd	at Colts	11/2
Kickoff Return Yards	138	Darrius Shepherd	at Colts	11/3
Field Goals Attempted	3	Mason Crosby	at Saints	09/
Field Goals Made	3	Mason Crosby	at Saints	09/
				33/
2020 REGULAR SEASON GREEN BAY PAC	KERS LONGEST P	LAYS		
Run From Scrimmage	77	Aaron Jones	vs. Eagles	12/
Touchdown Run	77	Aaron Jones	vs. Eagles	12/
Passing Long	78	Aaron Rodgers	vs. Jaguars	11/
Touchdown Pass Long	78	Aaron Rodgers	vs. Jaguars	11/
Pass Reception	78	Marquez Valdes-Scantling	vs. Jaguars	11/
Touchdown Reception	78	Marquez Valdes-Scantling	vs. Jaguars	11/
Interception Return	24	Adrian Amos	at Bears	01/
Longest INT Return for TD	7	Chandon Sullivan	vs. Lions	01/
Longest NY Return for TD Longest Opponent's Fumble Return	48	Kevin King	vs. Panthers	12/
Punt Return	11	Tyler Ervin	vs. Faltiners	10/
Punt Keturn Kickoff Return	11 34	Tyler Ervin	vs. Falcons vs. Falcons	10/
				10/2
				12/
гівій доді Аттетрт	5/	IVIASON GROSDY	at Lions	12/
Punt Field Goal Field Goal Attempt	62 57 57	JK Scott Mason Crosby Mason Crosby	at Texans at Lions at Lions	

SCORING DRIVES

			PACKE	RS 201	20 RF	GIII AF	SEASON	I SCORING DRIVES	
			DRIVE				FIRST		
	OPPONENT	ACQUIRED	START				DOWNS	SCORING PLAY	GB OPI
09/13	at Minnesota	Kickoff Kickoff	GB 25 GB 44	13 8	63 31	Q1 7:3 Q2 3:3		M. Crosby: 31-yard FG M. Crosby: 43-yard FG	3 0 8 7
		Punt	GB 40	11	60	Q2 5:2	5 4	D. Adams: 24-yard pass from A. Rodgers M. Valdes-Scantling: 45-yard pass from A. Rodgers	15 7 22 7
		Interception Downs	GB 39	2 8	45 61	Q2 0:1 Q3 4:1	1 3	D. Adams: 1-yard pass from A. Rodgers	29 10
		Kickoff Kickoff	GB 25 GB 25	7 8	75 75	Q4 3:5 Q4 4:3		A. Lazard: 4-yard pass from A. Rodgers A. Jones: 5-yard run	36 18 43 26
09/20	Detroit	Kickoff	GB 25	12	50	Q1 4:5	1 3	M. Crosby: 43-yard FG	3 7
		Kickoff	GB 25	9	75	Q1 4:5	5 5	Q2: A. Jones: 7-yard pass from A. Rodgers	10 14 17 14
		Punt Kickoff	GB 38 GB 25	4 1	62 75	Q2 0:4 Q3 0:1		R. Tonyan: 11-yard pass from A. Rodgers A. Jones: 75-yard run	24 14
		Punt Kickoff	GB 14	12	69 74	Q3 6:0	1 4	M. Crosby: 35-yard FG	34 14 42 21
09/27	at New Orleans	Punt	GB 26 GB 31	7 10	35	Q4 5:0 Q1 5:3		A. Jones: 14-yard run M. Crosby: 52-yard FG	3 0
		Kickoff	GB 25	12	60	Q1 5:5	5 4	Q2: M. Crosby: 33-yard FG	6 7
		Punt Kickoff	50 yard line GB 25	3 7	50 75	Q2 1:2 Q3 2:0		A. Lazard: 5-yard pass from A. Rodgers A. Jones: 1-yard run	13 7 20 17
		Kickoff	GB 25	6	75	Q3 3:3	8 4	M. Lewis: 18-yard pass from A. Rodgers	27 20
		Fumble Punt	GB 43 GB 36	7 7	26 64	Q4 3:3 Q4 4:3		M. Crosby: 49-yard FG R. Tonyan: 1-yard pass from A. Rodgers	30 27 37 27
10/05	Atlanta	Punt	GB 27	7	73	Q1 3:3	2 4	A. Jones: 6-yard pass from A. Rodgers	7 0
		Kickoff Punt	GB 25 50 yard line	11 7	75 50	Q2 5:1 Q2 0:5		R. Tonyan: 19-yard pass from A. Rodgers R. Tonyan: 8-yard pass from A. Rodgers	13 3 20 3
		Kickoff	GB 49	4	51	Q3 2:0	2 2	R. Tonyan: 21-yard pass from A. Rodgers	27 9
10/10	at Tampa Bay	Kickoff Kickoff	GB 25 GB 25	10	45 54	Q4 6:5 Q1 4:3		M. Crosby: 48-yard FG M. Crosby: 39-yard FG	30 16
10/10	ат таптра вау	Punt	GB 20	11	80	Q1 7:3		A. Jones: 1-yard run	10 0
10/25	at Houston	Kickoff	GB 25	10	75	Q1 5:3		D. Adams: 3-yard pass from A. Rodgers	7 0 14 0
		Punt Missed FG	GB 12 GB 31	9 9	88 69	Q1 4:3 Q2 2:2		Q2: J. Sternberger: 3-yard pass from A. Rodgers M. Taylor: 1-yard pass from A. Rodgers	21 0
		Kickoff	GB 25	8	75	Q3 4:1	1 3	D. Adams: 45-yard pass from A. Rodgers	28 7 35 13
11/01	Minnesota	Downs Kickoff	HOU 46 GB 25	7	46 75	Q4 3:1 Q1 7:5		J. Williams: 1-yard run D. Adams: 5-yard pass from A. Rodgers	7 0
11/01	www.coota	Kickoff	GB 28	15	72	Q1 8:5	4 7	Q2: D. Adams: 1-yard pass from A. Rodgers	14 7
11/05	at San Francisco	Punt	GB 26 GB 25	9	74 75	Q4 3:0 Q1 3:1		D. Adams: 7-yard pass from A. Rodgers D. Adams: 36-yard pass from A. Rodgers	22 28 7 0
11/03	at Sail Hallelseo	Interception		9	38	Q2 4:4	1 4	M. Lewis: 1-yard pass from A. Rodgers	14 3
		Punt Punt	GB 13 GB 20	8 9	87 80	Q2 3:3 Q3 6:0		M. Valdes-Scantling: 52-yard pass from A. Rodgers M. Valdes-Scantling: 1-yard pass from A. Rodgers	21 3 28 3
		Fumble	SF 47	7	46	Q3 3:2	6 2	M. Crosby: 19-yard FG	31 3
44/45	Jacksonville	Downs	GB 5	12	60	Q4 8:1		M. Crosby: 53-yard FG	34 3
11/15	Jacksonville	Punt Kickoff	GB 9 GB 19	4 13	91 81	Q1 2:0 Q2 7:5		Q2: M. Valdes-Scantling: 78-yard pass from A. Rodgers A. Rodgers: 5-yard run	14 10
		Interception	JAX 26	6	5	Q2 1:2	6 1	M. Crosby: 39-yard FG	17 10 24 20
11/22	at Indianapolis	Kickoff Fumble	GB 25 GB 49	7	75 51	Q4 3:3 Q1 4:0		D. Adams: 6-yard pass from A. Rodgers R. Tonyan: 25-yard pass from A. Rodgers	7 0
		Missed FG	GB 40	6	60	Q2 4:1	4 4	A. Jones: 2-yard run	14 7 21 7
		Interception Kickoff	GB 25	4 6	29 75	Q2 1:5 Q2 1:3		D. Adams: 5-yard pass from A. Rodgers J. Williams: 4-yard pass from A. Rodgers	28 14
		Punt	GB 6	10	86	Q4 1:2	2 3	M. Crosby: 26-yard FG	31 31
11/29	Chicago	Kickoff Kickoff	GB 25 GB 25	14 9	75 75	Q1 7:3 Q1 5:1		D. Adams: 12-yard pass from A. Rodgers Q2: M. Lewis: 5-yard pass from A. Rodgers	6 0 13 3
		Interception	GB 20	13	80	Q2 7:5	0 6	A. Lazard: 2-yard pass from A. Rodgers	20 3
		Interception Punt	GB 47 GB 34	4 9	53 66	Q3 2:1 Q3 4:5		R. Tonyan: 39-yard pass from A. Rodgers J. Williams: 13-yard run	34 10 41 10
12/06	Philadelphia	Punt	GB 12	14	88	Q1 7:4	2 6	Q2: D. Adams: 1-yard pass from A. Rodgers	7 3
		Punt Punt	GB 18 GB 1	7 7	82 99	Q2 3:4 Q3 4:2		R. Tonyan: 25-yard pass from A. Rodgers	14 3 20 3
		Punt	GB 6	14	72	Q3 7:1	6 5	D. Adams: 9-yard pass from A. Rodgers Q4: M. Crosby: 40-yard FG	23 3
10/10	at Detroit	Punt	GB 20	2	80	Q4 0:2		A. Jones: 77-yard run	30 16 7 7
12/13	at Detroit	Kickoff Punt	GB 25 GB 31	3 12	75 69	Q1 1:2 Q1 7:0		D. Adams: 56-yard pass from A. Rodgers Q2: M. Valdes-Scantling: 14-yard pass from A. Rodgers	
		Kickoff	GB 25	14	75	Q3 8:4	96	A. Rodgers: 6-yard run	21 14
		Punt Kickoff	GB 21 GB 25	12 7	79 36	Q3 7:4 Q4 3:0		Q4: R. Tonyan: 4-yard pass from A. Rodgers M. Crosby: 57-yard FG	28 14 31 21
12/19	Carolina	Punt	GB 19	7	81	Q1 3:4	3 4	R. Tonyan: 1-yard pass from A. Rodgers	7 0
		Kickoff Fumble	GB 25 CAR 47	13 7	75 47	Q1 6:4 Q2 3:3		Q2: A. Rodgers: 6-yard run A. Jones: 8-yard run	14 3 21 3
		Kickoff	GB 25	10	42	Q4 5:0	0 3	M. Crosby: 51-yard FG	24 13
12/27	Tennessee	Kickoff Punt	GB 40 GB 20	8 10	60 80	Q1 5:0 Q1 5:5	5 5 6 5	D. Adams: 5-yard pass from A. Rodgers Q2: E. St. Brown: 21-yard pass from A. Rodgers	6 0 12 0
		Interception	TEN 34	6	34	Q2 2:4	4 3	D. Adams: 7-yard pass from A. Rodgers	19 0
		Kickoff Punt	GB 34 GB 26	3 9	66 74	Q3 1:3 Q3 5:4	4 2 8 4	D. Adams: 8-yard pass from A. Rodgers A. Dillon: 30-yard run	26 14 33 14
		Downs	GB 9	9	91	Q4 6:0	3 4	A. Dillon: 7-yard run	40 14
01/03	at Chicago	Kickoff Kickoff	GB 20 GB 22	12 3	80 78	Q1 7:3 Q2 1:3	6 5 7 1	Q2: R. Tonyan: 3-yard pass from A. Rodgers M. Valdes-Scantling: 72-yard pass from A. Rodgers	7 7 14 10
		Kickoff Fumble	CHI 22	6	22	Q2 3:4	0 2	D. Dafney: 13-yard pass from A. Rodgers	21 10
				10	76	Q4 7:3	56	A. Jones: 4-yard run	28 16
		Downs	GB 24	12				D. Adame: 6-vard pace from A. Dodgore	
	AVG			8.3	26 64.7	Q4 0:1 4:24.2	7 2	D. Adams: 6-yard pass from A. Rodgers	35 16

DRIVE CHARTS - OPENING DRIVES

						202	O RE	GULAI	R SEAS	ON							
					PACK	ERS							OPPO	NENT			
		'	FIRS	T HALF		:	SECO	ND HAL	.F		FIRS	ST HALF			SECO	ND HAL	F
DATE	OPPONENT	PLAYS	YDS	TIME	RESULT	PLAYS	YDS	TIME	RESULT	PLAYS	YDS	TIME	RESULT	PLAYS	YDS	TIME	RESULT
09/13	at Minnesota	13	63	7:33	FG	7	32	4:32	Punt	8	75	4:03	TD	6	26	3:03	Punt
09/20	Detroit	12	50	4:51	FG	1	75	0:12	TD	8	75	4:27	TD	3	4	1:39	Punt
09/27	at New Orleans	10	35	5:38	FG	7	75	2:02	TD	3	9	1:52	Punt	12	58	7:03	FG
10/05	Atlanta	3:32	TD	6	9	3:18	Punt	3	4	1:27	Punt	8	67	4:22	TD		
10/18	18 at Tampa Bay 10 54 4:33					3	5	1:37	Punt	3	9	2:07	Punt	6	43	2:46	FG
10/25	at Houston	10	75	5:39	TD	8	75	4:11	TD	3	8	2:06	Punt	11	75	6:05	TD
11/01	Minnesota	13	75	7:59	TD	6	38	2:02	Downs	10	73	6:14	TD	10	85	5:00	TD
11/05	at San Francisco	6	75	3:18	TD	9	80	6:00	TD	3	9	1:34	Punt	4	10	1:43	Punt
11/15	Jacksonville	3	7	1:38	Punt	1	22	0:14	FUM	7	29	2:46	FG	5	14	2:50	Punt
11/22	at Indianapolis	3	40	1:17	FUM	3	6	1:47	Punt	3	12	1:16	FUM	14	56	7:17	FG
11/29	Chicago	14	75	7:38	TD	5	6	2:54	Punt	6	59	2:08	FG	4	10	2:31	Punt
12/06	Philadelphia	3	-4	2:12	Punt	3	3	1:11	Punt	15	41	7:07	FG	4	37	1:49	Punt
12/13	at Detroit	3	75	1:24	TD	14	75	8:49	TD	11	75	5:36	TD	3	4	1:21	Punt
12/19	Carolina	7	81	3:43	TD	3	3	0:55	Punt	3	8	1:23	Punt	5	10	2:53	Punt
12/27	Tennessee	8	60	5:05	TD	3	66	1:34	TD	8	33	4:05	Punt	5	66	2:59	TD
01/03	at Chicago	12	80	7:36	TD	5	16	2:40	Punt	14	60	7:29	TD	11	87	6:50	FG

DRIVE EFFICIENCY - GAME-BY-GAME

			2020	REGULA		GREEN B			S ENDED	ВҮ				
DATE	TEAMS	DRIVES	3/0UT	TD	FGA	FGM	PNT	DWN	TRN	SAF	CLK	POINTS	PTS/DRV	EFF
9/13	Green Bay	10	- 1	5	2	2	1	1	0	- 1	1	41	4.10	0.700
	at Minnesota	10	2	4	1	1	2	1	1	0	0	34	3.40	0.600
9/20	Green Bay	10	1	4	2	2	3	0	0	0	1	35	3.50	0.600
	Detroit	11	5	3	1	0	5	1	1	0	0	21	1.91	0.273
9/27	Green Bay	11	1	4	3	3	1	1	0	0	1	37	3.36	0.636
	at New Orleans	11	4	3	3	3	3	0	1	0	0	30	2.73	0.545
10/5	Green Bay	9	1	4	1	1	2	1	0	0	1	30	3.33	0.556
	Atlanta	9	3	2	1	1	3	2	0	0	1	16	1.78	0.333
10/18	Green Bay	12	7	1	1	1	7	0	2	0	1	10	0.83	0.167
	at Tampa Bay	11	3	4	1	1	5	0	0	0	1	31	2.82	0.455
10/25	Green Bay	11	5	5	0	0	5	0	0	0	1	35	3.18	0.455
	at Houston	12	5	2	3	2	4	1	1	0	1	20	1.67	0.333
11/1	Green Bay	8	1	3	0	0	1	2	1	0	1	22	2.75	0.375
	Minnesota	7	1	4	0	0	3	0	0	0	0	28	4.00	0.571
11/5	Green Bay	11	4	4	2	2	3	0	0	0	2	34	3.09	0.545
	at San Francisco	10	3	2	1	1	4	1	2	0	0	17	1.70	0.300
11/15	Green Bay	13	6	3	1	1	5	1	2	0	1	24	1.85	0.308
	Jacksonville	12	1	1	2	2	6	1	1	0	0	13	1.08	0.250
11/22	Green Bay	13	4	4	1	1	3	1	3	0	0	31	2.38	0.385
	at Indianapolis	14	4	3	5	4	2	0	2	0	1	34	2.43	0.500
11/29	Green Bay	9	1	5	0	0	2	0	0	0	2	34	3.78	0.556
	Chicago	9	3	3	1	1	2	0	3	0	0	25	2.78	0.444
12/6	Green Bay	10	4	4	1	1	4	0	0	0	1	30	3.00	0.500
	Philadelphia	9	0	1	1	1	5	0	1	0	1	10	1.11	0.222
12/13	Green Bay	8	0	4	1	1	2	0	0	0	1	31	3.88	0.625
	at Detroit	8	2	3	1	1	3	0	0	0	1	24	3.00	0.500
12/19	Green Bay	11	5	3	1	1	6	0	0	0	1	24	2.18	0.364
	Carolina	10	3	1	3	3	4	1	1	0	0	16	1.60	0.400
12/27	Green Bay	10	1	6	0	0	0	1	1	0	2	40	4.00	0.600
	Tennessee	9	4	2	0	0	4	1	2	0	0	14	1.56	0.222
1/3	Green Bay	8	1	5	0	0	2	0	0	0	0	35	4.38	0.625
	at Chicago	9	2	1	3	3	1	1	2	0	1	16	1.78	0.444
TOTALS	PACKERS	164	43	64	16	16	47	8	9	1	17	493	3.01	0.488
	OPPONENTS	161	45	39	27	24	56	10	18	0	7	349	2.17	0.398

YARDS GAINED BY DOWN

		PACKERS 2020 REGULAR SEASON YA											S GAI	MED	RV DOI	MM									=
					I AU		PACK		JEAN C	LAGU	14 1	AIID	o uni	NED	טו טט			ΩP	PONE	NT					
		19	ST DOV	/N	21	10 DO			RD DO	MM	41	H DO	าพห	12	ST DOV	MN	21	ID DO			D DO	WW	4 T	H DO	MM
Date	Opponent	Att	Yds	Avg		Yds	Avg		Yds	Avg				Att		Avg	Att	Yds	Avg			Avg			
09/13	at Minnesota	35	215	6.1	28	189	6.8	11	116	10.5	2	2	1.0	28	314	11.2	14	44	3.1	6	24	4.0	1	0	0.0
09/20	Detroit	31	235	7.6	22	151	6.9	12	92	7.7	1	10	10.0	26	158	6.1	19	105	5.5	12	44	3.7	1	0	0.0
09/27	at New Orleans	29	211	7.3	17	31	1.8	11	126	11.5	2	1	0.5	26	211	8.1	20	101	5.1	11	66	6.0	1	19	19.0
10/05	Atlanta	27	145	5.4	20	109	5.5	11	129	11.7	2	20	10.0	31	189	6.1	21	74	3.5	12	39	3.3	4	25	6.3
10/18	at Tampa Bay	24	84	3.5	20	58	2.9	17	59	3.5	0	0	0.0	27	104	3.9	24	161	6.7	12	59	4.9	0	0	0.0
10/25	at Houston	27	138	5.1	22	119	5.4	12	122	10.2	0	0	0.0	29	187	6.4	20	113	5.7	14	66	4.7	1	-1	-1.0
11/01	Minnesota	28	149	5.3	22	148	6.7	11	77	7.0	5	26	5.2	22	118	5.4	18	106	5.9	8	97	12.1	1	3	3.0
11/05	at San Francisco	28	142	5.1	22	140	6.4	12	119	9.9	1	4	4.0	24	121	5.0	18	156	8.7	10	60	6.0	1	0	0.0
11/15	Jacksonville	26	194	7.5	20	119	6.0	13	82	6.3	1	0	0.0	26	117	4.5	21	116	5.5	13	27	2.1	1	0	0.0
11/22	at Indianapolis	29	210	7.2	18	106	5.9	9	51	5.7	1	0	0.0	32	199	6.2	24	106	4.4	16	98	6.1	2	17	8.5
11/29	Chicago	31	142	4.6	23	150	6.5	11	76	6.9	3	25	8.3	33	181	5.5	21	139	6.6	10	21	2.1	1	12	12.0
12/06	Philadelphia	26	140	5.4	22	208	9.5	12	88	7.3	1	1	1.0	26	137	5.3	19	54	2.8	13	57	4.4	1	32	32.0
12/13	at Detroit	30	226	7.5	23	124	5.4	11	60	5.5	0	0	0.0	28	113	4.0	21	117	5.6	10	63	6.3	0	0	0.0
12/19	Carolina	27	103	3.8	22	109	5.0	12	79	6.6	0	0	0.0	28	119	4.3	23	142	6.2	12	91	7.6	2	12	6.0
12/27	Tennessee	31	225	7.3	22	146	6.6	8	64	8.0	2	13	6.5	22	56	2.5	21	120	5.7	11	84	7.6	1	0	0.0
01/03	at Chicago	20	89	4.5	17	120	7.1	7	107	15.3	0	0	0.0	29	102	3.5	24	158	6.6	15	61	4.1	6	35	5.8
	TOTALS	449	2,648	5.9	340	2,027	6.0	180	1,447	8.0	21	102	4.9	437	2,426	5.6	328	1,812	5.5	185	957	5.2	24	154	6.4

THIRD-DOWN EFFICIENCY

			PACK	ERS 2020 F			RD DOWN E	FFICIENCY				
						CKERS						
Date	Opponent	3rd & 1	3rd & 2	3rd & 3	3rd & 4	3rd & 5	3rd & 6	3rd & 7	3rd & 8	3rd & 9	3rd & 10+	Total
09/13	at Minnesota	1/2	0/0	0/0	0/1	2/2	1/2	2/2	0/0	0/0	0/2	6 / 11
09/20	Detroit	0/0	1/1	1/2	1/2	0/0	1/2	0/1	1/1	0/0	1/3	6 / 12
09/27	at New Orleans	1/2	2/2	0/0	0/0	0/2	0/0	0/1	0/1	0/0	2/3	5 / 11
10/05	Atlanta	1/1	0/0	1/2	0/0	0/0	1/1	1/1	0/0	0/1	2/5	6 / 11
10/18	at Tampa Bay	2/2	0/0	1/3	1/1	0/1	0/2	1/1	0/2	0/0	2/5	7 / 17
10/25	at Houston	1/2	0/1	1/1	1/1	1/1	0/0	1/1	0/0	1/1	1/4	7 / 12
11/01	Minnesota	1/1	1/2	0/0	1/1	1/1	0/1	0/0	0/0	0/2	1/3	5 / 11
11/05	at San Francisco	1/2	0/0	2/2	1/2	1/2	0/0	1/1	0/2	0/0	0/1	6 / 12
11/15	Jacksonville	1/2	0/1	1/4	0/0	0/0	1/1	1/1	0/1	1/1	0/2	5 / 13
11/22	at Indianapolis	3/4	0/0	0/1	0/1	0/0	0/0	0/0	0/1	0/1	1/1	4/9
11/29	Chicago	1/1	1/2	0/0	1/2	0/0	0/0	1/1	0/0	0/1	2/4	6 / 11
12/06	Philadelphia	0/1	0/0	2/2	2/2	1/1	0/1	0/1	0/0	0/0	0/4	5 / 12
12/13	at Detroit	2/2	0/0	1/2	2/2	1/1	1/1	0/0	0/0	0/1	1/2	8 / 11
12/19	Carolina	2/2	0/1	0/0	0/2	0/0	1/2	2/3	0/0	0/1	0/1	5 / 12
12/27	Tennessee	1/2	0/0	2/2	0/0	0/0	0/0	0/0	0/1	0/0	1/3	4/8
01/03	at Chicago	0/1	0/0	0/0	2/2	0/1	0/0	1/1	1/1	0/0	0/1	4/7
	TOTALS	18 / 27	5 / 10	12 / 21	12 / 19	7 / 12	6 / 13	11 / 15	2/10	2/9	14 / 44	89 / 180
		66.7%	50.0%	57.1%	63.2%	58.3%	46.2%	73.3%	20.0%	22.2%	31.8%	49.4%
		3RD & 1	-3: 35 / 58	= 60.3%	3RD & 4	-6: 25 / 44	= 56.8%	3RI	0 & 7-10+: 2	29 / 78 = 37	.2%	

			OPPO	NENT 2020	REGULAR S	EASON THI	RD DOWN E	FFICIENCY				
						PONENT						
Date	Opponent	3rd & 1	3rd & 2	3rd & 3	3rd & 4	3rd & 5	3rd & 6	3rd & 7	3rd & 8	3rd & 9	3rd & 10+	Total
09/13	at Minnesota	2/2	0/0	0/0	0/0	0/0	0/0	0/0	1/3	0/0	0/1	3/6
09/20	Detroit	3/4	1/1	0/0	1/1	0/0	0/1	0/0	0/0	0/0	1/5	6 / 12
09/27	at New Orleans	1/1	1/1	0/1	0/1	1/2	1/1	0/0	0/0	0/1	1/3	5/11
10/05	Atlanta	0/0	0/0	0/0	0/2	3/4	0/3	0/0	0/0	0/0	0/3	3 / 12
10/18	at Tampa Bay	0/0	1/3	0/1	0/0	0/1	2/2	2/3	0/1	0/0	0/1	5 / 12
10/25	at Houston	1/2	1/1	1/2	0/1	1/1	2/2	0/1	0/1	0/0	0/3	6/14
11/01	Minnesota	1/2	0/0	0/0	0/0	0/0	0/0	0/1	2/2	1/2	0/1	4/8
11/05	at San Francisco	1/1	1/1	0/0	0/2	0/2	0/1	1/1	0/0	0/0	0/2	3 / 10
11/15	Jacksonville	0/0	2/2	0/1	0/2	1/1	1/1	0/0	0/1	0/2	0/3	4 / 13
11/22	at Indianapolis	1/1	1/2	1/1	1/1	0/1	0/1	0/2	0/0	1/1	1/6	6 / 16
11/29	Chicago	2/2	0/0	0/0	0/0	0/0	2/2	0/1	0/0	0/1	0/4	4 / 10
12/06	Philadelphia	1/1	0/0	0/0	2/2	0/0	1/1	0/1	0/1	0/0	0/7	4 / 13
12/13	at Detroit	0/0	1/1	0/0	1/1	0/0	0/1	0/1	0/0	2/2	1/4	5 / 10
12/19	Carolina	1/1	1/2	0/1	1/1	0/0	0/0	0/0	0/0	1/2	0/5	4 / 12
12/27	Tennessee	1/1	0/0	1/1	1/2	1/1	0/0	1/4	0/0	0/0	0/2	5 / 11
01/03	at Chicago	2/4	1/3	2/3	0/0	1/1	0/1	0/1	0/0	0/0	0/2	6 / 15
	TOTALS	17 / 22	11 / 17	5 / 11	7 / 16	8 / 14	9 / 17	4 / 16	3/9	5 / 11	4 / 52	73 / 185
		77.3%	64.7%	45.5%	43.8%	57.1%	52.9%	25.0%	33.3%	45.5%	7.7%	39.5%
		3RD & 1	-3: 33 / 50	= 66.0%	3RD & 4	-6: 24 / 47	= 51.1%	3RI	0 & 7-10+: 1	6 / 88 = 18	.2%	

FOURTH-DOWN EFFICIENCY

				2020 RE	GULAR SE	ASON FOU	RTH DOWN	LEFFICIEN	CY				
				PACE						OPPO	NENT		
Date	Opponent	4th & 1	4th & 2	4th & 3	4th & 4	4th & 5+	Total	4th & 1	4th & 2	4th & 3	4th & 4	4th & 5+	Total
09/13	at Minnesota	1/2	0/0	0/0	0/0	0/0	1/2	0/0	0/0	0/1	0/0	0/0	0/1
09/20	Detroit	0/0	0/0	0/0	0/0	1/1	1/1	0/0	0/0	0/0	0/0	0/1	0/1
09/27	at New Orleans	1/2	0/0	0/0	0/0	0/0	1/2	1/1	0/0	0/0	0/0	0/0	1/1
10/05	Atlanta	0/1	1/1	0/0	0/0	0/0	1/2	0/0	1/1	1/1	0/0	0/2	2/4
10/18	at Tampa Bay	0/0	0/0	0/0	0/0	0/0	0/0	0/0	0/0	0/0	0/0	0/0	0/0
10/25	at Houston	0/0	0/0	0/0	0/0	0/0	0/0	0/1	0/0	0/0	0/0	0/0	0/1
11/01	Minnesota	2/2	0/0	1/1	0/0	0/2	3/5	1/1	0/0	0/0	0/0	0/0	1/1
11/05	at San Francisco	1/1	0/0	0/0	0/0	0/0	1/1	0/1	0/0	0/0	0/0	0/0	0/1
11/15	Jacksonville	0/0	0/0	0/1	0/0	0/0	0/1	0/0	0/0	0/0	0/0	0/1	0/1
11/22	at Indianapolis	0/1	0/0	0/0	0/0	0/0	0/1	1/1	0/0	0/0	1/1	0/0	2/2
11/29	Chicago	1/1	2/2	0/0	0/0	0/0	3/3	0/0	0/0	0/0	0/0	1/1	1/1
12/06	Philadelphia	1/1	0/0	0/0	0/0	0/0	1/1	0/0	0/0	0/0	0/0	1/1	1/1
12/13	at Detroit	0/0	0/0	0/0	0/0	0/0	0/0	0/0	0/0	0/0	0/0	0/0	0/0
12/19	Carolina	0/0	0/0	0/0	0/0	0/0	0/0	1/1	0/0	0/0	0/1	0/0	1/2
12/27	Tennessee	1/1	0/0	0/1	0/0	0/0	1/2	0/0	0/0	0/0	0/1	0/0	0/1
01/03	at Chicago	0/0	0/0	0/0	0/0	0/0	0/0	3/4	0/0	1/1	0/0	1/1	5/6
	TOTALS	8 / 12	3/3	1/3	0/0	1/3	13 / 21	7 / 10	1/1	2/3	1/3	3/7	14 / 24
		66.7%	100.0%	33.3%	0.0%	33.3%	61.9%	70.0%	100.0%	66.7%	33.3%	42.9%	58.3%

INSIDE THE 20

DATE	OPPONENT	OFFENSE	DEFENSE
09/13	at Minnesota	FG - 31 yards	TD - Run
		Downs	FG - 35 yards
		FG - 43 yards	TD - Run
		TD - Pass	TD - Pass
		TD - Pass	
		TD - Run	
09/20	Detroit	TD - Pass	TD - Run
		TD - Pass	TD - Pass
		Punt	
		FG - 35 yards	
		TD - Run	
09/27	at New Orleans	FG - 33 yards	TD - Pass
		TD - Pass	TD - Pass
		TD - Run	FG - 35 yards
		TD - Pass	FG - 34 yards
		TD - Pass	
10/05	Atlanta	TD - Pass	FG - 23 yards
		Downs	TD - Run
		TD - Pass	TD - Run
		TD - Pass	
10/18	at Tampa Bay	TD - Run	TD - Run
			TD - Pass
			TD - Pass
	1		TD - Run
10/25	at Houston	TD - Pass	TD - Pass
		TD - Pass	FG - 38 yards
		TD - Pass	FG - 29 yards
		TD - Run	TD - Pass
11/01	Minnesota	TD - Pass	TD - Run
		TD - Pass	TD - Run
		TD - Pass	
11/05	at San Francisco	TD - Pass	FG - 22 yards
		TD - Pass	Downs
		FG - 19 yards	TD - Run
11/15	Jacksonville	TD - Run	TD - Pass
		FG - 39 yards	FG - 31 yards
		TD - Pass	
11/22	at Indianapolis	TD - Run	TD - Pass
		TD - Pass	FG - 37 yards
		TD - Pass	TD - Pass
		FG - 26 yards	FG - 32 yards
11/29	Chicago	TD - Pass	FG - 27 yards
		TD - Pass	TD - Pass
		TD - Pass	TD - Pass TD - Pass
		TD - Run End of Game	ID - Pass
40.00	DI 11 1 1 1 1 1 1 1 1 1 1 1 1 1 1 1 1 1		NONE
12/06	Philadelphia	TD - Pass	NONE
		TD - Pass	
12/13	at Detroit	TD - Pass	TD - Pass
		TD - Run	TD - Run
		TD - Pass	TD - Run
10/10	0 "	+	FG - 32 yards
12/19	Carolina	TD - Pass	FG - 36 yards
		TD - Run	Fumble
		TD - Run	TD - Run FG - 22 yards
			FG - 22 yards
12/27	Tonnocooc	TD. Door	TD - Pass
12/27	Tennessee	TD - Pass TD - Pass	Downs
		Downs	DOWIIS
		TD - Pass	
		TD - Run	
01/03	at Chicago	TD - Pass	TD - Run
01/03	at Chicago	TD - Pass TD - Pass	FG - 30 yards
		TD - Pass TD - Run	FG - 30 yards FG - 27 yards
		TD - Pass	FG - 20 yards
		15 1 833	End of Game
	1	<u> </u>	Lina or damo

Ellu di Galile		
	OFFENSE	DEFENSE
Inside the 20	60	52
Scores	55	48
Touchdowns	48	30
Field Goals	7	18
Total Points in 20	355	267
Fumbles	0	1
Interceptions	0	0
Missed Field Goals	0	0
Lost on Downs	3	2
End of Half/Game	1	1
TDs Outside	16	9
Red Zone Percentage	80.0	57.7

GOAL-TO-GO SITUATIONS

DATE	OPPONENT	OFFENSE	DEFENSE
09/13	at Minnesota	Field Goal - 31 yards	TD - Run
		Lost on Downs	TD - Run
		TD - Pass	
		TD - Pass	
		TD - Run	
09/20	Detroit	NONE	TD - Run
			TD - Pass
09/27	at New Orleans	TD - Pass	NONE
		TD - Run	
		TD - Pass	
10/05	Atlanta	TD - Pass	Field Goal - 23 yards
		Lost on Downs	TD - Run
		TD - Pass	TD - Run
10/18	at Tampa Bay	TD - Run	TD - Run
			TD - Pass
			TD - Run
10/25	at Houston	TD - Pass	TD - Pass
		TD - Pass	Field Goal - 29 yards
		TD - Pass	TD - Pass
		TD - Run	
11/01	Minnesota	TD - Pass	TD - Run
		TD - Pass	TD - Run
11/05	at San Francisco	TD - Pass	Field Goal - 22 yards
		TD - Pass	TD - Run
		Field Goal - 19 yards	
11/15	Jacksonville	TD - Run	NONE
		TD - Pass	
11/22	at Indianapolis	TD - Run	Field Goal - 37 yards
		TD - Pass	TD - Pass
		TD - Pass	
11/29	Chicago	TD - Pass	Field Goal - 27 yards
	-	TD - Pass	TD - Pass
			TD - Pass
			TD - Pass
12/06	Philadelphia	TD - Pass	NONE
		TD - Pass	
12/13	at Detroit	TD - Run	TD - Pass
		TD - Pass	TD - Run
			TD - Run
			Field Goal - 32 yards
12/19	Carolina	TD - Pass	Fumble
		TD - Run	Field Goal - 22 yards
12/27	Tennessee	TD - Pass	NONE
		TD - Pass	
		TD - Pass	
		TD - Run	
01/03	at Chicago	TD - Pass	TD - Run
		TD - Pass	Field Goal - 27 yards
		TD - Run	Field Goal - 20 yards
		TD - Pass	End of Game

Lilu di dallie		
	OFFENSE	DEFENSE
Goal-To-Go Situations	42	33
Scores	40	31
Touchdowns	38	22
Field Goals	2	9
Total Points	271	183
Fumbles	0	1
Interceptions	0	0
Missed Field Goals	0	0
Lost on Downs	2	0
End of Half/Game	0	1
Goal to Go Percentage	90.5	66.7

BIG PLAYS OF 20+ YARDS

DATE	OPPONENT	QTR	PACKERS PLAYER	RUN	PASS	DOWN	RESULT	QTR	OPP. PLAYER	RUN	PASS	DOWN	RESU
9/13	at Minnesota	2	Aaron Rodgers -> Davante Adams		24T	2-9-MIN 24	TD	1	Kirk Cousins -> Adam Thielen		25	2-3-MIN 32	TD
		2	Aaron Rodgers -> Marquez Valdes-Scantling		45T	2-10-MIN 45	TD	2	Alexander Mattison run	21		1-10-MIN 25	FG
		3	Aaron Rodgers -> Marquez Valdes-Scantling		39	3-5-MIN 41	TD	2	Kirk Cousins -> Kyle Rudolph		22	1-10-MIN 46	FG
		4	Tyler Ervin run	21		2-2-GB 33	TD	3	Kirk Cousins -> Bisi Johnson		29	1-10-MIN 23	TE
		4	Aaron Rodgers -> Allen Lazard		38	3-7-MIN 43	TD	4	Kirk Cousins -> Adam Thielen		37T	1-10-GB 37	TI
		4	Aaron Rodgers -> Davante Adams		40	1-20-GB 37	TD	4	Kirk Cousins -> Bisi Johnson		22	1-10-GB 25	TI
9/20	Detroit	2	Aaron Rodgers -> Aaron Jones		22	2-5-GB 39	TD	1	Matthew Stafford -> T.J. Hockenson		29	2-5-DET 30	TI
		3	Aaron Jones run	75T		1-10-GB 25	TD	1	Adrian Peterson run	25		2-9-GB 34	TI
		3	Aaron Rodgers -> Aaron Jones		30	2-15-GB 34	Punt	4	Matthew Stafford -> Marvin Hall		24T	1-10-GB 24	TI
		3	Aaron Rodgers -> Allen Lazard		25	3-2-GB 33	FG	4	Matthew Stafford -> Quintez Cephus		36	1-10-DET 10	Dov
		4	Aaron Rodgers -> Marquez Valdes-Scantling		41	3-4-GB 32	TD						
09/27	at New Orleans	2	Aaron Rodgers -> Allen Lazard		48	1-10- 50	TD	1	Alvin Kamara run	49		1-10-NO 33	Т
		3	Aaron Rodgers -> Allen Lazard		72	3-10-GB 25	TD	2	Drew Brees -> Alvin Kamara		21	3-15-NO 20	P
		4	Aaron Rodgers -> Jace Sternberger		23	1-10-GB 36	TD	3	Drew Brees -> Alvin Kamara		52T	1-10-NO 48	Т
0/05	Atlanta	1	Aaron Rodgers -> Robert Tonyan		27	2-10-GB 27	TD	4	Matt Ryan -> Christian Blake		21	1-10-ATL 34	Dov
0,00	7 tiluma	1	Aaron Jones run	23		1-10-ATL 29	TD		mate riyari 2 diribitari batto			1 10 1112 04	501
		1	Aaron Rodgers -> Jamaal Williams	20	29	2-1-GB 43	Downs						
		,	Aaron Rodgers -> Malik Taylor		20	4-2-ATL 28	TD						
		3	Aaron Rodgers -> Aaron Jones		23	1-10-GB 49	TD						
		3	Aaron Rodgers -> Robert Tonyan		21T	3-3-ATI 21	TD						
		4	Aaron Rodgers -> Robert Tonyan		20	3-1-GB 35	Punt						
0/18	at Tampa Bay	1	Aaron Rodgers -> Aaron Jones		20	3-10-GB 25	FG	2	Tom Brady -> Chris Godwin		25	2-8-GB 41	Т
u/10	as Idilipa Day	1	Jamaal Williams run	25	20	1-10-GB 34	TD	3	Tom Brady -> Corns Goodwin Tom Brady -> Rob Gronkowski		31	2-6-TB 29	B
		1 4	Jamaal Williams run A.I Dillon run	25 20		1-10-GB 34 3-1-GB 21	Punt	3	Ronald Jones II run	25	31	2-6-1B 29 1-10-TB 35	T
		_		20				-		25			
0/25	at Houston	1	Aaron Rodgers -> Davante Adams		28	3-9-GB 23	TD	2	Deshaun Watson -> Will Fuller V		24	2-2-H0U 22	Miss
		2	Aaron Rodgers -> Davante Adams		36	2-2-H0U 41	TD	2	Deshaun Watson -> Randall Cobb		28	1-5-GB 49	Miss
		2	Aaron Rodgers -> Robert Tonyan		31	1-10-GB 17	Punt	3	Deshaun Watson -> Duke Johnson		30	2-1-GB 45	F
		3	Aaron Rodgers -> Davante Adams		45T	3-4-H0U 45	TD						
1/01	Minnesota	3	Aaron Rodgers -> Robert Tonyan		45	2-17-GB 18	Downs	1	Dalvin Cook run	21T		1-10-GB 21	TI
		4	Aaron Rodgers -> Malik Taylor		26	3-10- 50	TD	3	Dalvin Cook run	37		1-10-MIN 15	TE
		4	Aaron Rodgers -> Jace Sternberger		27	1-20-MIN 34	TD	3	Kirk Cousins -> Dalvin Cook		50T	3-9-50	TI
1/05	at San	1	Aaron Rodgers -> Davante Adams		36T	2-8-SF 36	TD	1	Nick Mullens -> Richie James		43	2-7-SF 23	FO
	Francisco	2	Aaron Rodgers -> Marquez Valdes-Scantling		52T	1-10-GB 48	TD	3	Nick Mullens -> Richie James		47	2-10-SF 39	Dov
		3	Aaron Rodgers -> Davante Adams		49	3-7-GB 23	TD	4	Nick Mullens -> Ross Dwelley		36	1-10-SF 20	TI
		3	Aaron Rodgers -> Tyler Ervin		24	1-10-SF 47	FG	4	Nick Mullens -> Richie James		41T	3-7-GB 41	TI
		4	Aaron Rodgers -> Davante Adams		34	3-4-GB 11	FG						
1/15	Jacksonville	2	Aaron Rodgers -> Marquez Valdes-Scantling		78T	1-10-GB 22	TD	1	James Robinson run	20		2-4-JAX 11	Pu
		2	Aaron Rodgers -> Marquez Valdes-Scantling		22	3-6-GB 23	TD	3	Jake Luton -> DJ Chark Jr.		21	1-10-JAX 44	FO
		3	Aaron Rodgers -> Davante Adams		22	1-10-GB 2	FUM						
		3	Aaron Rodgers -> Marquez Valdes-Scantling		31	1-10-GB 20	INT						
		4	Aaron Rodgers -> Robert Tonyan		23	3-9-GB 26	TD						
		4	Aaron Jones run	20		2-3-JAX 44	TD						
1/22	at Indiananolis	1	Aaron Rodners -> Davante Adams		33	1-10-GB 21	FIIM	1	Philin Rivers -> Michael Pittman .lr.		45T	1-10-GB 45	т
1/22	at iliulaliapolis	1	Aaron Rodgers -> Davante Adams Aaron Rodgers -> Robert Tonyan		25T	2-9-IND 25	TD	2	Philip Rivers -> Zach Pascal		20	3-9-IND 46	TI
		2	Aaron Rodgers -> Robert Tollyali Aaron Rodgers -> Davante Adams		201	1-10-GB 40	TD	3	Philip Rivers -> Zacii Pascai		23	1-10-GB 29	TI
		2	Aaron Rodgers -> Equanimeous St. Brown		23	1-5-IND 25	TD	4	Philip Rivers -> Zach Pascal		20	1-10-05 29	FC
		4	Aaron Rodgers -> Marquez Valdes-Scantling		47	3-10-GB 6	FG	"	Fillip Rivers -> Zacii Fascal		20	1-10-30	r
							-						_
1/29	Chicago	3	Aaron Rodgers -> Robert Tonyan		39T	2-8-CHI 39	TD	1	David Montgomery run	57		2-7-CHI 35	FO
		3	Aaron Rodgers -> Equanimeous St. Brown		24	3-10-GB 34	TD	2	Mitchell Trubisky -> Allen Robinson II		20	2-2-CHI 29	IN
2/06	Philadelphia	1	Aaron Rodgers -> Davante Adams		24	2-9-GB 13	TD	3	Carson Wentz -> Dallas Goedert		41	1-10-PHI 10	Pu
		2	Aaron Rodgers -> Marcedes Lewis		36	2-9-GB 19	TD	3	Jalen Hurts -> Jalen Reagor		34	3-4-PHI 31	Pu
		2	Aaron Rodgers -> Robert Tonyan		25T	3-4-PHI 25	TD	4	Jalen Hurts -> Zach Ertz		20	3-4-GB 44	TI
		3	Aaron Rodgers -> Davante Adams		42	1-10-GB 1	TD	4	Jalen Hurts -> Greg Ward		32T	4-18-GB 32	TI
		3	Aaron Rodgers -> Allen Lazard		31	3-3-50	TD						
		4	Aaron Jones run	77T		2-7-GB 23	TD						
2/13	at Detroit	1	Aaron Rodgers -> Davante Adams		56T	1-10-GB 44	TD	1	Matthew Stafford -> Mohamed Sanu		21	3-9-DET 26	Т
		3	Aaron Rodgers -> Marquez Valdes-Scantling		21	3-14-DET 42	TD	2	Matthew Stafford -> Adrian Peterson		23	2-10-DET 45	Т
		4	Aaron Rodgers -> Davante Adams		29	1-10-GB 36	FG	4	Chase Daniel -> Marvin Jones Jr.		23	3-9-GB 32	F
2/19	Carolina	1	Aaron Jones run	46		3-1-GB 28	TD	1	Teddy Bridgewater -> DJ Moore		37	2-11-CAR 24	F
		4	Aaron Rodgers -> Allen Lazard		22	3-7-GB 49	FG	2	Teddy Bridgewater -> DJ Moore		20	1-10-CAR 5	Pu
		•				30 -13		4	Teddy Bridgewater -> DJ Moore		40	3-1-CAR 45	FI
2/27	Tennessee	2	Aaron Rodgers -> Equanimeous St. Brown		21T	3-1-TEN 21	TD	3	Ryan Tannehill run	45T	***	3-1-GB 45	
2/2/	i ennessee				211	3-1-1EN 21 1-10-GB 45		3	nyan rannenin run	451		3-1-68 45	- 1
		2	Aaron Rodgers -> Davante Adams Aaron Jones run	59	23	1-10-GB 45 1-10-GB 34	Downs TD						
		-	AAI Dillon run	59 30T		1-10-GB 34 4-1-TEN 30							
		3		301	07		TD						
		4	Aaron Rodgers -> Davante Adams		27	2-1-GB 32	TD						
		4	Aaron Rodgers -> Davante Adams		32	3-10-TEN 41	TD						
								_					
1/03	at Chicago	2	Aaron Rodgers -> Marquez Valdes-Scantling		72T	3-4-GB 28	TD	3	Mitchell Trubisky -> Darnell Mooney		53	2-8-CHI 38	F

BIG PLAYS: RUSH 10+, RECEPTIONS 20+, RETURNS 30+

		RUSHES				RECEPTIONS				RETURNS		
DATE OPPONENT	GAIN	PLAYER	QTR	RESULT	GAIN	PLAYER	QTR	RESULT	GAIN	PLAYER	QTR	RESULT
09/13 at Minnesota	19	Allen Lazard	1	Downs	24t	Davante Adams	2	TD				
	15	Aaron Jones	3	Punt	45t	Marquez Valdes-Scantling	2	TD				
	21	Tyler Ervin	4	TD	39	Marquez Valdes-Scantling	3	TD				
	12	Tyler Ervin	4	TD	38	Allen Lazard	4	TD				
					40	Davante Adams	4	TD				
09/20 Detroit	12	Aaron Jones	1	FG	22	Aaron Jones	2	TD				
	11	Jamaal Williams	2	Punt	30	Aaron Jones	3	Punt				
	13	Jamaal Williams	2	TD	25	Allen Lazard	3	FG				
	75t	Aaron Jones	3	TD	41	Marquez Valdes-Scantling	4	TD				
	18	Jamaal Williams	3	Punt								
	11	Aaron Jones	3	FG								
	14t	Aaron Jones	4	TD								
	12	AJ Dillon	4	Game								
09/27 at New Orleans	13	Aaron Rodgers	1	FG	48	Allen Lazard	2	TD				
	13	Aaron Jones	2	Punt	72	Allen Lazard	3	TD				
	19	Aaron Jones	4	TD	23	Jace Sternberger	4	TD				
10/05 Atlanta	23	Aaron Jones	1	TD	27	Robert Tonyan	1	TD	34	Tyler Ervin (KR)	3	TD
	11	Aaron Jones	4'	FG	29	Jamaal Williams	1	Downs				
	12	Aaron Jones	4	FG	20	Malik Taylor	2	TD				
					23	Aaron Jones	3'	TD				
					21t	Robert Tonyan	3'	TD				
					20	Robert Tonyan	4	Punt				
10/18 at Tampa Bay	25	Jamaal Williams	1	TD	20	Aaron Jones	1	FG				
	20	AJ Dillon	4	Punt								
10/25 at Houston	13	Jamaal Williams	4	TD	28	Davante Adams	1'	TD				
					36	Davante Adams	2'	TD				
					31	Robert Tonyan	2	Punt				
					45t	Davante Adams	3	TD				
11/01 Minnesota	10	Jamaal Williams	1	TD	45	Robert Tonyan	3	Downs	_		+	
11/01 Willingsold		oamaar wiiiams		.5	26	Malik Taylor	4'	TD				
					27	Jace Sternberger	4	TD				
11/05 at San Francisco	11	Aaron Jones	1	TD	36t	Davante Adams	1	TD			+	
11/00 at oall Flalicisco	11	Aaron Jones	2	TD	52t	Marquez Valdes-Scantling	2	TD				
	''	Adion Jones	-	10	49		3	TD				
						Davante Adams						
					24	Tyler Ervin	3	FG FG				
			١.	TD	34	Davante Adams					+	
11/15 Jacksonville	20	Aaron Jones	4	TD	78t	Marquez Valdes-Scantling	2	TD				
			ŀ		22	Marquez Valdes-Scantling	2	TD				
					22	Davante Adams	3	Fumble				
					31	Marquez Valdes-Scantling	3	INT				
					23	Robert Tonyan	4	TD				
11/22 at Indianapolis	15	Aaron Jones	1	INT	33	Davante Adams	1	Fumble	30	Darrius Shepherd (KR)	1	Punt
					25t	Robert Tonyan	1	TD				
					20	Davante Adams	2'	TD				
					23	Equanimeous St. Brown	2'	TD				
					47	Marquez Valdes-Scantling	4	FG				
11/29 Chicago	14	Aaron Jones	1	TD	39t	Robert Tonyan	3	TD				
	10	Aaron Rodgers	1	TD	24	Equanimeous St. Brown	3	TD				
	11	Aaron Jones	3	Punt								
	17	Jamaal Williams	3'	TD								
	13t	Jamaal Williams	3'	TD								
	16	Aaron Jones	4	Punt								
	10	Jamaal Williams	4	Game								
12/06 Philadelphia	18	Jamaal Williams	3	FG	24	Davante Adams	1	TD	33	Tyler Ervin (KR)	3	Punt
	77t	Aaron Jones	4	TD	36	Marcedes Lewis	2'	TD		l		
	1			1	25t	Robert Tonyan	2'	TD				
					42	Davante Adams	3'	TD				
					31	Allen Lazard	3	TD				
12/13 at Detroit	11	Aaron Jones	3	TD	56t	Davante Adams	1	TD			+	
	1		١		21	Marquez Valdes-Scantling	3	TD				
					29	Davante Adams	4	FG				
12/19 Carolina	46	Aaron Jones	1	TD	22	Allen Lazard	4	FG	48	Kevin King (FR)	2	Fumble
12/13 Valviilla	14	Aaron Jones Aaron Jones	1	TD	"	PHIOTI LAZATU	7	1.0	70	INGVIII KIIIY (I N)	-	- uniole
			2'	Punt								
	18	AJ Dillon										
	10	Aaron Rodgers	2'	Punt Punt								
	10	Aaron Jones			041		_	To			+	
12/27 Tennessee	12	Aaron Jones	1	TD	21t	Equanimeous St. Brown	2	TD				
	14	Aaron Rodgers	1	TD	23	Davante Adams	2	Downs				
	14	AJ Dillon	2	TD	27	Davante Adams	4'	TD				
	59	Aaron Jones	3	TD	32	Davante Adams	4	TD				
	30t	AJ Dillon	3	TD								
	10	Aaron Jones	4	INT								
							_				_	
01/03 at Chicago	10	Aaron Jones	1	TD	72t	Marquez Valdes-Scantling	2	TD				

^{&#}x27; - result within the same drive

				*			
		2020 REGULAR SEASON BIG YARDAG 100-yard Pass Receivers					
DATE	OPPONENT	PLAYER	REC.	YDS.	AVG.	LG	TD
9/13	at Minnesota	Davante Adams	14	156	11.1	40	2
9/27	at New Orleans	Allen I azard	6	146	24.3	72	1
0/25	at Houston	Davante Adams	13	196	15.1	45T	2
1/5	at San Francisco	Davante Adams	10	173	17.3	49	1
1/15	vs. Jacksonville	Marguez Valdes-Scantling	4	149	37.3	78T	1
1/22	at Indianapolis	Davante Adams	7	106	15.1	33	1
2/6	vs. Philadelphia	Davante Adams	10	121	12.1	42	2
2/13	at Detroit	Davante Adams	7	115	16.4	56T	1
2/27	vs. Tennessee	Davante Adams	11	142	12.9	32	3
		100-YARD RUSHERS					
DATE	OPPONENT	PLAYER	ATT.	YDS.	AVG.	LG	TD
9/20	vs. Detroit	Aaron Jones	18	168	9.3	75T	2
2/6	vs. Philadelphia	Aaron Jones	15	130	8.7	77T	1
2/19	vs. Carolina	Aaron Jones	20	145	7.3	46	1
2/27	vs. Tennessee	AJ Dillon	21	124	5.9	30T	2
ATE	OPPONENT	300-YARD PASSERS PLAYER					
DATE	OPPONENT		ATT. 44	YDS. 364	COMP. 32	LG 45T	
0/5	at Minnesota vs. Atlanta	Aaron Rodgers	33	327	27	29	4
-, -		Aaron Rodgers	31	305	25	52T	
1/5	at San Francisco	Aaron Rodgers	34	325	25	78T	4
1/15	vs. Jacksonville	Aaron Rodgers	38	311	27	47	3
11/22	at Indianapolis	Aaron Rodgers	30	311	21	4/	3
		2020 OPPONENTS BIG YARDAGE O	SAMES				
		100-YARD PASS RECEIVERS					
DATE	OPPONENT	PLAYER	REC.	YDS.	AVG.	LG	TD
9/13	at Minnesota	Adam Thielen	6	110	18.3	37T	2
/27	at New Orleans	Alvin Kamara	13	139	10.7	52T	2
1/5	at San Francisco	Richie James	9	184	20.4	47	1
2/19	vs. Carolina	DJ Moore	6	131	21.8	40	0
		100-YARD RUSHERS					
ATE	OPPONENT	PLAYER	ATT.	YDS.	AVG.	LG	TD
0/18	at Tampa Bay	Ronald Jones II	23	113	4.9	25	2
1/1	vs. Minnesota	Dalvin Cook	30	163	5.4	37	3
1/15	vs. Jacksonville	James Robinson	23	109	4.7	20	0
1/29	vs. Chicago	David Montgomery	11	103	9.4	57	0
		300-YARD PASSERS					
DATE	OPPONENT	PLAYER	ATT.	YDS.	COMP.	LG	TD
10/25	at Houston	Deshaun Watson	39	309	29	30	2

COMPLETIONS BY DISTANCE

				2020 REG	ULAR SEA	SON			
Date	Opponent	Quarterback	Loss	0-9	10-19	20-29	30-39	40-49	50+
09/13	at Minnesota	Rodgers	2	18 (2)	7	1 (1)	2	2 (1)	
09/20	Detroit	Rodgers	1	5 (1)	7 (1)	3	1	1	
09/27	at New Orleans	Rodgers		12 (2)	6 (1)	1		1	1
10/05	05 Atlanta Rodgers		1	13 (2)	7 (1)	6 (1)			
10/18	at Tampa Bay	Rodgers	1	7	7	1			
10/25	at Houston	Rodgers	1	13 (3)	4	1	3	1 (1)	
11/01	Minnesota	Rodgers		17 (3)	7	2		1	
11/05	at San Francisco	Rodgers	1	15 (2)	4	1	2 (1)	1	1 (1)
11/15	Jacksonville	Rodgers	1	10 (1)	8	3	1		1 (1)
11/22	at Indianapolis	Rodgers	1	15 (2)	6	3 (1)	1	1	
11/29	Chicago	Rodgers		13 (2)	6 (1)	1	1 (1)		
12/06	Philadelphia	Rodgers	1	14 (2)	5	2 (1)	2	1	
12/13	at Detroit	Rodgers	1	13 (1)	9 (1)	2			1 (1)
12/19	Carolina	Rodgers	3	11 (1)	5	1			
12/27	Tennessee	Rodgers	1	13 (3)	3	3 (1)	1		
01/03	at Chicago	Rodgers	1	11 (2)	6 (1)				1 (1)
	PLAYER TOTALS	Rodgers	16	200 (29)	97 (6)	31 (5)	14 (2)	9 (2)	5 (4)
		TEAM TOTALS	16	200 (29)	97 (6)	31 (5)	14 (2)	9 (2)	5 (4)

WEEKLY INDIVIDUAL STATISTICAL LEADERS

								RUSHII											
D. T. T.	OPPONENT	SCORING	_	PASSING YA	_	CARRIE		YARD		RECEPTION		RECEIVING YARD		TACKLE	_	SOLO TACK		SACKS	
	OPPONENT at Minnesota		_	PLAYER A. Rodgers	_	PLAYER A. Jones		PLAYER A. Jones		PLAYER D. Adams				PLAYER C. Kirksey		PLAYER C. Kirksey		PLAYER J.	NO 1.
03/13	at Willingsota	D. Adams	12	A. nougers	304	A. Julies	10	A. Julies	00	D. Audilis		D. Additis	150	U. KIIKSEY	12	G. Kirksey	U	Alexander Z. Smith	1.5
09/20	Detroit	A. Jones	18	A. Rodgers	240	A. Jones	18	A. Jones	168	A. Jones	4			C. Kirksey	12	C. Kirksey	10	R. Gary	1.5
09/27	at New Orleans	M. Crosby	13	A. Rodgers	283	A. Jones	16	A. Jones	69	A. Lazard	6	A. Lazard	146	T. Summers	9	T. Summers	6	K. Keke	2.0
10/05	Atlanta	R. Tonyan	18	A. Rodgers	327	A. Jones	15	A. Jones	71	J. Williams	8	R. Tonyan	98	Z. Smith	8	Z. Smith T. Summers	6	Z. Smith	3.0
10/18	at Tampa Bay	A. Jones	6	A. Rodgers	160	A. Jones	10	J. Williams	34	D. Adams	6	D. Adams	61	K. Barnes	10	K. Barnes	7	-	
10/25	at Houston	D. Adams	12	A. Rodgers	283	J. Williams	19	J. Williams	77	D. Adams	13	D. Adams	196	K. Barnes	8	K. Martin	6	K. Barnes A. Amos Z. Smith	1.0
11/01	Minnesota	D. Adams	18	A. Rodgers	291	J. Williams	16	J. Williams	75	D. Adams	7	R. Tonyan	79	A. Amos	7	A. Amos	6	D. Lowry	1.0
11/05	at San Francisco	M. Valdes- Scantling	12	A. Rodgers	305	A. Jones	15	A. Jones	58	D. Adams	10	D. Adams		A. Amos O. Burks	5	A. Amos	5	Z. Smith	1.0
11/15	Jacksonville	A. Rodgers D. Adams M. Valdes- Scantling M. Crosby	6	A. Rodgers	325	A. Jones	13	A. Jones	46	D. Adams	8	M. Valdes- Scantling	149	C. Kirksey	7	C. Sullivan	6	P. Smith Z. Smith R. Gary	1.0
11/22	at Indianapolis	M. Crosby	7	A. Rodgers	_	A. Jones		A. Jones		D. Adams	7	D. Adams	106	C. Kirksey		R. Greene		K. Clark	1.0
11/29	Chicago	J. Williams D. Adams R. Tonyan M. Lewis A. Lazard P. Smith	6	A. Rodgers		J. Williams A. Jones	17	A. Jones	90	D. Adams	6	R. Tonyan		A. Amos R. Greene	7	A. Amos		P. Smith K. Martin Z. Smith	1.0
12/06	Philadelphia	D. Adams	12	A. Rodgers	295	A. Jones	15	A. Jones	130	D. Adams	10	D. Adams	121	C. Kirksey	7	C. Kirksey K. King	5	K. Keke	2.0
12/13	at Detroit	M. Crosby	7	A. Rodgers	290	A. Jones	15	A. Jones	69	D. Adams	7	D. Adams	115	D. Savage	8	D. Savage	8	D. Savage K. Clark D. Lowry R. Gary	1.0
12/19	Carolina	A. Rodgers A. Jones R. Tonyan M. Crosby	6	A. Rodgers	143	A. Jones	20	A. Jones	145	D. Adams	7	A. Lazard	56	C. Kirksey	9	A. Amos K. Barnes K. King D. Savage	6	A. Amos Z. Smith P. Smith	1.0
12/27	Tennessee	D. Adams	18	A. Rodgers	231	A. Dillon	21	A. Dillon	124	D. Adams	11	D. Adams	142	K. Barnes	7	K. Barnes	5	Z. Smith C. Kirksey	1.0
01/03	at Chicago	A. Jones D. Adams R. Tonyan M. Valdes- Scantling D. Dafney	6	A. Rodgers	240	A. Jones	11	A. Jones	42	D. Adams	6	M. Valdes- Scantling	87	K. Barnes	14	K. Barnes D. Savage	8	C. Kirksey	1.0
	TIMES LED	D. ADAMS	8		16	A. JONES	13	A. JONES			13	D. ADAMS		C.	6	K. BARNES	4	Z. SMITH	8
(INCL	UDING TIES)			RODGERS						ADAMS				KIRKSEY		A. AMOS			

WEEKLY INDIVIDUAL STATISTICAL LEADERS

								OPPONEN	TS										Ξ
		SCORING		PASSING YA	_	CARRIES		RUSHING YA	_	RECEPTION	_	RECEIVIN YARDS		TACKLES		SOLO TACK	_	SACKS	
DATE	OPPONENT	PLAYER	NO.	PLAYER	NO.	PLAYER	NO.	PLAYER	-	PLAYER		PLAYER	-	PLAYER	-		-	PLAYER	NO.
09/13	at Minnesota	D. Cook	16	K. Cousins	259	D. Cook		D. Cook A. Mattison	50	A. Thielen	6	A. Thielen	110	E. Kendricks	11	E. Kendricks H. Hill	7		
09/20	Detroit	K. Johnson M. Jones Jr. M. Hall	6	M. Stafford	244	K. Johnson	8	A. Peterson	41	D. Swift	5	T. Hockenson	62	J. Okudah	7	J. Okudah	7	J. Collins Sr.	1.0
09/27		A. Kamara W. Lutz	12	D. Brees	288	L. Murray		L. Murray A. Kamara	58	A. Kamara	13	A. Kamara	139	M. Jenkins	9	M. Jenkins	7	D. Davis	1.0
10/05	Atlanta	T. Gurley II	12	M. Ryan	285	T. Gurley II	16	T. Gurley II	57	O. Zaccheaus	8	O. Zaccheaus	86	D. Jones F. Oluokun	8	D. Jones K. Sheffield	6	C. Harris	1.0
10/18	at Tampa Bay	R. Jones II	12	T. Brady	166	R. Jones II	23	R. Jones II	113	R. Gronkowski C. Godwin	5	R. Gronkowski	78	D. White	10	D. White		L. David J. Pierre- Paul	1.5
10/25	at Houston	K. Fairbairn	8	D. Watson	309	D. Johnson	14	D. Johnson	42	R. Cobb	8	R. Cobb	95	Z. Cunningham	11	T. Adams	5	-	
11/01	Minnesota	D. Cook	24	K. Cousins	160	D. Cook	30	D. Cook	163	A. Thielen J. Jefferson	3	D. Cook	63	E. Kendricks	12	E. Kendricks	8	D. Wonnum	1.0
11/05	at San Francisco	J. McKinnon R. James	6	N. Mullens	291	J. McKinnon	12	J. McKinnon	52	R. James	9	R. James	184	F. Warner	13	F. Warner	8	J. Willis	1.0
11/15	Jacksonville	K. Cole Sr.	12	J. Luton	169	J. Robinson	23	J. Robinson	109	K. Cole Sr.	5	D. Chark Jr.	56	S. Jones IV J. Schobert	9	S. Jones IV	6	D. Hamilton	1.0
11/22	at Indianapolis	R. Blankenship	14	P. Rivers	288	J. Taylor	22	J. Taylor	90	J. Taylor	4	M. Pittman Jr.	66	K. Moore II	10	K. Moore II	10	J. Houston	1.0
11/29	-	A. Robinson II	12	M. Trubisky	242	D. Montgomery	11	D. Montgomery	103	A. Robinson II	8	A. Robinson	74	B. Skrine	13	B. Skrine	10		
12/06	Philadelphia	G. Ward J. Reagor	6	J. Hurts	109	M. Sanders	10	M. Sanders	31	D. Goedert	5	D. Goedert	66	A. Singleton	12	A. Singleton	8	T. Edwards J. Hargrave	1.0
12/13		K. Johnson D. Swift T. Hockenson M. Prater	6	M. Stafford	244	D. Swift	7	D. Swift	24	D. Amendola T. Hockenson	6	D. Amendola	66	D. Roberts	7	D. Roberts	6		
12/19	Carolina	J. Slye	10	T. Bridgewater	258	M. Davis	14	M. Davis	59	D. Moore	6	D. Moore	131	R. Douglas J. Chinn	7	R. Douglas	6	B. Burns D. Brown	2.0
12/27		R. Tannehill J. Smith	6	R. Tannehill	121	D. Henry	23	D. Henry	98	A. Brown	4	A. Brown	43	D. Long Jr. K. Byard	9	D. Long Jr.	8	W. Ray	1.0
01/03	at Chicago	C. Santos	10	M. Trubisky	252	D. Montgomery	22	D. Montgomery	69	D. Mooney	11	D. Mooney	93	D. Trevathan	8	D. Trevathan J. Woods	4	K. Mack	1.0

TURNOVER CHART

		2000 PECH AD CEACON DEFENCINE TAKEAMAYO				
DATE	OPPONENT	2020 REGULAR SEASON - DEFENSIVE TAKEAWAYS TAKEAWAY	OTD	00005	VD LINE	DEGIU T
			QTR.		YD-LINE	RESULT
09/13	at Minnesota	J. Alexander INT (K. Cousins)	2	15-7	MIN-41	TD
09/20	Detroit	C. Sullivan INT (M. Stafford)	3	10-14	DET-7	TD
09/27	at New Orleans	Z. Smith FR (Z. Smith FF)	4	27-27	GB-43	FG
10/05	Atlanta	None				
10/18	at Tampa Bay	None				
10/25	at Houston	A. Amos FR (H. Black FF)	4	35-20	GB-32	EOG
11/01	Minnesota	None				
11/05	at San Francisco	R. Greene INT (N. Mullens)	2	7-3	GB-45	TD
		Z. Smith FR (Z. Smith FF)	3	28-3	SF-47	FG
11/15	Jacksonville	A. Amos INT (J. Luton)	2	14-10	JAX-49	FG
11/22	at Indianapolis	D. Savage FR (R. Greene FF)	1	0-0	GB-49	TD
		C. Kirksey INT (P. Rivers)	2	14-7	IND-37	TD
11/29	Chicago	D. Savage INT (M. Trubisky: touchback)	2	13-3	GB-(-7)	TD
		P. Smith FR (Z. Smith FF)	2	20-3	CHI-14	TD
		D. Savage INT (M. Trubisky)	3	27-10	GB-47	TD
12/06	Philadelphia	D. Savage INT (J. Hurts)	4	30-16	GB-30	EOG
12/13	at Detroit	None				
12/19	Carolina	K. King FR (K. Barnes FF)	2	14-3	GB-5	TD
12/27	Tennessee	D. Savage INT (R. Tannehill)	2	12-0	TEN-43	TD
		C. Kirksey INT (R. Tannehill)	4	33-14	GB-33	INT
01/03	at Chicago	R. Gary FR (J. Alexander FF)	2	14-10	CHI-23	TD
	•	A. Amos INT (M. Trubisky)	4	28-16	50	TD

		2020 REGULAR SEASON - OFFENSIVE GIVEAWAYS				
DATE	OPPONENT	GIVEAWAY	QTR.	SCORE	YD-LINE	RESULT
9/13	at Minnesota	None				
9/20	Detroit	None				
9/27	at New Orleans	None				
10/5	Atlanta	None				
10/18	at Tampa Bay	A. Rodgers INT (J. Dean)	2	10-7	GB-32	TD
		A. Rodgers INT (M. Edwards)	2	10-31	GB-39	TD
10/25	at Houston	None				
11/1	Minnesota	A. Rodgers fumble (D. Wonnum FF; E. Wilson FR)	4	22-28	MIN-24	EOG
11/5	at San Francisco	None				
11/15	Jacksonville	D. Adams fumble (C. Henderson FF; M. Jack FR)	3	17-10	GB-32	TD
		A. Rodgers INT (S. Jones IV)	3	17-17	JAX-43	FG
11/22	at Indianapolis	A. Rodgers fumble (D. Leonard FR) A. Rodgers INT (R. Ya-Sin)	1	0-0	IND-39	Fumble
		A. Rodgers INT (R. Ya-Sin)	1	7-7	GB-35	Missed FG
		M. Valdes-Scantling fumble (J. Blackmon FF; D. Buckner FR)	5	31-31	GB-29	FG
11/29	Chicago	None				
12/6	Philadelphia	None				
12/13	at Detroit	None				
12/19	Carolina	None				
12/27	Tennessee	A. Rodgers INT (M. Butler)	4	33-14	TEN-34	Downs
1/3	at Chicago	None				

2020 REGULAR SEASON - SPECIAL TEAMS/MISC GIVEAWAYS							
DATE	OPPONENT	GIVEAWAY	QTR.	SCORE	YD-LINE	RESULT	
11/22	at Indianapolis	D. Shepherd fumble (C. Marsh FF; T. Wilson FR)	4	28-28	GB-28	FG	
01/03	at Chicago	T. Austin fumble (D. Harris FF: D. Houston-Carson FR)	2	7-7	GB-20	FG	

	2020 REGULAR SEASON - TURNOVERS						
Offense:	27 Points (3 TD, 2 FG) Ratio						
Defense:	18 Takeaways 93 Points (12 TD, 3 FG)	+7 (18 takes, 11 gives)					
Special Teams:	2 Giveaways 6 Points (0 TD, 2 FG)	Points Off Turnovers Ratio					
	0 Takeaways 0 Points (0 TD, 0 FG)	+60 (93 scored, 33 allowed)					

TAKEAWAY/GIVEAWAY CHART

		GB +/-	GB	POINTS OFF	GB	POINTS OFF	POINTS OFF
DATE	OPPONENT	RATIO	TAKES	TAKES	GIVES	GIVES	TO RATIO
09/13	at Minnesota	+1	1 (0 FUM, 1 INT)	7	0 (0 FUM, 0 INT)	0	+7
09/20	Detroit	+1	1 (0 FUM, 1 INT)	7	0 (0 FUM, 0 INT)	0	+7
09/27	at New Orleans	+1	1 (1 FUM, 0 INT)	3	0 (0 FUM, 0 INT)	0	+3
10/05	Atlanta	0	0 (0 FUM, 0 INT)	0	0 (0 FUM, 0 INT)	0	0
10/18	at Tampa Bay	-2	0 (0 FUM, 0 INT)	0	2 (0 FUM, 2 INT)	14	-14
10/25	at Houston	+1	1 (1 FUM, 0 INT)	0	0 (0 FUM, 0 INT)	0	0
11/01	Minnesota	-1	0 (0 FUM, 0 INT)	0	1 (1 FUM, 0 INT)	0	0
11/05	at San Francisco	+2	2 (1 FUM, 1 INT)	10	0 (0 FUM, 0 INT)	0	+10
11/15	Jacksonville	-1	1 (0 FUM, 1 INT)	3	2 (1 FUM, 1 INT)	10	-7
11/22	at Indianapolis	-2	2 (1 FUM, 1 INT)	14	4 (3 FUM, 1 INT)	6	+8
11/29	Chicago	+3	3 (1 FUM, 2 INT)	20	0 (0 FUM, 0 INT)	0	+20
12/06	Philadelphia	+1	1 (0 FUM, 1 INT)	0	0 (0 FUM, 0 INT)	0	0
12/13	at Detroit	0	0 (0 FUM, 0 INT)	0	0 (0 FUM, 0 INT)	0	0
12/19	Carolina	+1	1 (1 FUM, 0 INT)	7	0 (0 FUM, 0 INT)	0	+7
12/27	Tennessee	+1	2 (0 FUM, 2 INT)	7	1 (0 FUM, 1 INT)	0	+7
01/03	at Chicago	+1	2 (1 FUM, 1 INT)	14	1 (1 FUM, 0 INT)	3	+11
	TOTALS	+7	18 (7 FIIM 11 INT)	92	11 (6 FIIM 5 INT)	33	+59

TEAM HIGHS AND LOWS

IIGH	DATE	OPPONENT	AR SEASON GREEN BAY PACKERS OFFENSIVE HIGH (Through Week 17) Category	OPPONENT	DATE	LOV
43	9/13	at Minnesota	Points	at Tampa Bay	10/18	10
21	11/22	at Indianapolis	Points in a Quarter	at Tampa Bay	10/18	0
				vs. Minnesota	11/1	
				vs. Jacksonville at Indianapolis	11/15 11/22	
				vs. Chicago	11/29	
				vs. Chicago vs. Philadelphia	12/6	
00	44/00	at to diame. "	Balaka / W W	2 more at 0.		_
28	11/22	at Indianapolis	Points in a Half	at Tampa Bay	10/18	0
6 76	11/29 9/13	vs. Chicago at Minnesota	Total Touchdowns Total Plays	at Tampa Bay at Chicago	10/18 1/3	44
522	9/13	at Minnesota	Total Net Yards	at Tampa Bay	10/18	20
31	9/13	at Minnesota	Total First Downs	at Tampa Bay	10/18	1 13
14	11/29	vs. Chicago	First Downs Rushing	vs. Jacksonville	11/15	3
17	0/10	at Minnagata	First Dawns Dassing	at Chicago	1/3	
17	9/13 9/20	at Minnesota vs. Detroit	First Downs Passing First Down Penalties	vs. Carolina at Tampa Bay	12/19 10/18	8
7	3/20	VS. Deli Oil	Tital Down Fellaties	vs. Philadelphia	12/6	"
2.7%	12/13	at Detroit	Third Down Efficiency	vs. Jacksonville	11/15	38.5
7.4 259	9/20	vs. Detroit	Average Yards Per Play	at Tampa Bay	10/18	3.
259	9/20	vs. Detroit	Total Net Yards Rushing	at Indianapolis	11/22	66
39 7.4	11/29 9/20	vs. Chicago vs. Detroit	Rushing Attempts Rushing Average Yards	at Indianapolis vs. Jacksonville	11/22 11/15	3.5
2	9/20 9/20	vs. Detroit	Rushing Touchdowns	vs. Atlanta	10/5	0
				vs. Minnesota	11/1	ľ
20.4	0/40	-4.84in-n-1	T-1-1 N-1 W. 1 T	at San Francisco	11/5	
364	9/13	at Minnesota	Total Net Yards Passing	vs. Carolina	12/19	96
44 32	9/13 9/13	at Minnesota at Minnesota	Passing Attempts	at Chicago at Tampa Bay	1/3 10/18	16
4	9/13	at Minnesota	Passing Completions Passing Touchdowns	l at Tampa Bav	10/18	0
9.5	l 1/3	at Chicago	Passing Yards Average	at Tampa Bay	10/18	2.
2	10/18	at Tampa Bay	Passes Thrown for Interception	at Minnesota	9/13 9/20	0
				vs. Detroit	9/20	
				at New Orleans vs. Atlanta	9/27 10/5	
				at Houston	10/5	
				vs. Minnesota	11/1	
				6 more at 0.		
5	10/18	at Tampa Bay	Times Sacked	at Minnesota	9/13	0
				at Houston	10/25 11/29	
				vs. Chicago at Detroit	12/13	
5	10/18	at Tampa Bay	QB Sacks	at Minnesota	9/13	0
				at Houston	10/25 11/29	
				vs. Chicago	11/29	
53	10/18	at Tamna Pou	Sack Yards Lost	at Detroit at Minnesota	12/13 9/13	0
JJ	10/10	at Tampa Bay	OAUN TATUS LUST	at Houston	10/25	١ "
				vs. Minnesota	11/1	
				vs. Chicago	11/29	
7	10/10	at Tampa Da	Total Pi-	at Detroit	12/13	
7	10/18	at Tampa Bay	Total Punts	vs. Tennessee	12/27	0
325 51.3	10/18 11/5	at Tampa Bay at San Francisco	Total Punt Yards Punt Gross Average Yards	vs. Tennessee at New Orleans	12/27 9/27	38
			· · · · · · · · · · · · · · · · · · ·	vs. Minnesota	11/1	
46	11/29	vs. Chicago	Punt Net Average Yards	vs. Tennessee	12/27	0
2	9/20	vs. Detroit	Punt Returns	at New Orleans	9/27	0
				at Tampa Bay at San Francisco	10/18	
				at Indianapolis	11/5 11/22	
				vs. Chicago	11/29	
				vs. Tennessee	12/27	
11	10/5	vs. Atlanta	Punt Return Yards	at Minnesota	9/13	0
				at New Orleans	9/27	
				at Tampa Bay at San Francisco	10/18 11/5	
				at Indianapolis	11/22	
				vs. Chicago	11/29	
	40:-			2 more at 0.		
11.0	10/5	vs. Atlanta	Punt Return Yards Average	at Minnesota	9/13 9/27	0.
				at New Orleans at Tampa Bay	10/18	
				at San Francisco	11/5	
				at Indianapolis	11/22	
				vs. Chicago	11/29	
7	11/22	at Indianapolis	Kickoff Returns	2 more at 0.0. at Tampa Bay	10/18	0
1	11/22	at mulanapons	RIGRUII MELUTIIS	vs. Carolina	12/19	۱ "
138	11/22	at Indianapolis	Kickoff Return Yards	at Tampa Bay	10/18	0
				vs. Carolina	12/19	
12	12/13	at Detroit	Total Penalties	vs. Tennessee	12/27	0
85	11/1	vs. Minnesota	Penalty Yards	vs. Tennessee	12/27	0
J	11/22	at Indianapolis	Total Fumbles	vs. Detroit at New Orleans	9/20 9/27	ا ا
				vs. Atlanta	10/5	
				at Houston	10/25	
				at San Francisco	11/5	
				vs. Chicago	11/29	
3	11/22	at Indianapolis	Fumbles Lost	2 more at 0.	9/13	0
J	11/22	at mulanapons	Fullibles Fost	at Minnesota vs. Detroit	9/20	"
				at New Orleans	9/20 9/27	
				vs. Atlanta	10/5	
				at Tampa Bay	10/18	
				at Houston	10/25	
		at Minnesota	Time of Possession	6 more at 0. at Chicago	1/3	24:
1:16	0/12	at minimoould	Turnovers	at Minnesota	9/13	0
1:16	9/13 11/22	at indianapolis				
1:16 4	9/13 11/22	at Indianapolis	1011104619	vs. Detroit	9/20	
1:16 4	9/13 11/22	at indianapolis	TUINUVOIO	vs. Detroit at New Orleans	9/20 9/27	
1:16 4	9/13 11/22	at Indianapolis	1411107613	vs. Detroit	9/20	

TEAM HIGHS AND LOWS

HIGH	DATE 10/18	OPPONENT	IR SEASON GREEN BAY PACKERS DEFENSIVE HIGI (THROUGH WEEK 17) Category	I OPPONENT	DATE 12/27	LOV
38 28	10/18 10/18	at Tampa Bay at Tampa Bay	Points Points in a Quarter	vs. Tennessee at Minnesota vs. Detroit vs. Atlanta at Tampa Bay at Houston vs. Minnesota	12/27 9/13 9/20 10/5 10/18 10/25 11/1	14 0
28 5	10/18 10/18	at Tampa Bay at Tampa Bay	Points in a Half Total Touchdowns	7 more at 0. at Houston	10/25 12/19	0
74	11/22	at Indianapolis	Total Plays	vs. Carolina at Chicago at Minnesota vs. Minnesota	1/3 9/13 11/1	49
120	11/22	at Indianapolis	Total Net Yards	vs. Jacksonville vs. Tennessee	11/15 12/27 12/27	26
27 11 19	12/13 11/1 11/29 12/13	at Detroit vs. Minnesota vs. Chicago	Total First Downs First Downs Rushing First Downs Passing	vs. Tennessee at Houston vs. Minnesota	12/27 10/25 11/1 12/27	15 4 6 0
5 0.0%	9/13 9/13	at Detroit at Minnesota at Minnesota	First Down Penalties Third Down Efficiency Average Yards Per Play	vs. Tennessee at Chicago vs. Atlanta vs. Jacksonville	1/3 10/5 11/15	25.0 4.3
7.8 173 37	11/1 11/22 11/29	vs. Minnesota at Indianapolis	Average Yards Per Play Total Net Yards Rushing Rushing Attempts Rushing Average Voyde	at Detroit at Detroit	12/13	51 15 3.
7.6 3	11/1	vs. Chicago vs. Minnesota	Rushing Average Yards Rushing Touchdowns	vs. Atlanta at New Orleans at Houston vs. Jacksonville at Indianapolis vs. Chicago vs. Philadelphia	10/5 9/27 10/25 11/15 11/22 11/29 12/6	0
286 46 33	10/25 11/29 1/3	at Houston vs. Chicago at Chicago	Total Net Yards Passing Passing Attempts Passing Completions	vs. Tennessee vs. Minnesota vs. Minnesota vs. Philadelphia vs. Tennessee	12/27 11/1 11/1 12/6 12/27 10/5	10- 14 11
3	9/27	at New Orleans	Passing Touchdowns	vs. Atlanta vs. Carolina at Chicago	12/10	0
0.1 2	11/1 11/29	vs. Minnesota vs. Chicago	Passing Yards Average Passes Thrown for Interception	vs. Tennessee at New Orleans vs. Atlanta at Tampa Bay at Houston vs. Minnesota at Detroit 1 more at 0.	1/3 12/27 9/27 10/5 10/18 10/25 11/1 12/13	3.7
7 7	12/6 12/6	vs. Philadelphia vs. Philadelphia	Times Sacked QB Sacks	at Tampa Bay at Tampa Bay	10/18 10/18	0
36 6	10/5 11/15	vs. Atlanta vs. Jacksonville	Sack Yards Lost Total Punts	at Tampa Bay at Chicago	10/18 1/3	0
275 4.8	11/15	vs. Jacksonville	Total Punt Yards	at Chicago at Indianapolis	1/3	53
53	9/20	vs. Jacksonville at San Francisco vs. Detroit	Punt Gross Average Yards Punt Net Average Yards	vs. Minnesota	1 11/1	53 35. 34.
4	10/18	at Tampa Bay	Punt Returns	at Minnesota vs. Detroit vs. Atlanta vs. Minnesota vs. Chicago at Detroit2 more at 0.	9/13 9/20 10/5 11/1 11/29 12/13	0
113	11/15	vs. Jacksonville	Punt Return Yards	at Minnesota vs. Detroit vs. Atlanta vs. Minnesota vs. Chicago at Detroit2 more at 0.	9/13 9/20 10/5 11/1 11/29 12/13	0
'3.0	12/6	vs. Philadelphia	Punt Return Yards Average	at Minnesota vs. Detroit vs. Atlanta vs. Minnesota vs. Chicago at Detroit2 more at 0.0.	9/13 9/20 10/5 11/1 11/29 12/13	0.0
6 145	11/5	at San Francisco	Kickoff Returns	at Houston	10/25	0
8	12/27 9/27	vs. Tennessee at New Orleans	Kickoff Return Yards Total Penalties	at Houston at Tampa Bay	10/25 10/18	0
116 3	9/27	at Indianapolis at New Orleans	Penally Yards Total Fumbles	at Tampa Bay at Minnesota vs. Detroit vs. Atlanta at Tampa Bay vs. Minnesota vs. Jacksonville	10/18 9/13 9/20 10/5 10/18 11/1 11/15	0
1	9/27	at New Orleans	Fumbles Lost	1 more at 0. at Minnesota vs. Detroit vs. Atlanta at Tampa Bay vs. Minnesota vs. Jacksonville3 more at 0.	9/13 9/20 10/5 10/18 11/1 11/15	0
5:29 3	1/3 11/29	at Chicago vs. Chicago	Time of Possession Turnovers	at Minnesota vs. Atlanta at Tampa Bay vs. Minnesota	9/13 10/5 10/18 11/1	18:4 0

INDIVIDUAL SINGLE-GAME HIGHS

2020 REGULAR SEASON PACKE	S INDIVID	DITAL SINGLE-GAME HIGHS						
Touchdowns	3	Davante Adams	vs. Titans	12/27	4	Dalvin Cook	vs. Vikings	11/01
		Davante Adams	vs. Vikings	11/01	-			
		Robert Tonyan	vs. Falcons	10/05				
		Aaron Jones	vs. Lions	09/20				
Passes Attempted	44	Aaron Rodgers	at Vikings	09/13	46	Mitchell Trubisky	vs. Bears	11/29
Passes Completed	32	Aaron Rodgers	at Vikings	09/13	33	Mitchell Trubisky	at Bears	01/03
Completion Percentage	84.0	Aaron Rodgers	vs. Titans	12/27	80.5	Drew Brees	at Saints	09/27
Passing Yards	364	Aaron Rodgers	at Vikings	09/13	309	Deshaun Watson	at Texans	10/25
Yards Per Attempt	10.0	Aaron Rodgers	at Bears	01/03	11.4	Kirk Cousins	vs. Vikings	11/01
Touchdown Passes	4	Aaron Rodgers	at Bears vs. Titans	01/03 12/27	3	Mitchell Trubisky	vs. Bears at Colts	11/29
		Aaron Rodgers Aaron Rodgers	vs. Hans	11/29		Philip Rivers Drew Brees	at Saints	09/27
		Aaron Rodgers	at 49ers	11/05		DIEM DIEES	at Janus	09/2/
		Aaron Rodgers	at Texans	10/25				
		Aaron Rodgers	vs. Falcons	10/05				
		Aaron Rodgers	at Vikings	09/13				
Pass Receptions	14	Davante Adams	at Vikings	09/13	13	Alvin Kamara	at Saints	09/27
Receiving Yards	196	Davante Adams	at Texans	10/25	184	Richie James	at 49ers	11/05
Touchdown Receptions	3	Davante Adams	vs. Titans	12/27	2	Allen Robinson II	vs. Bears	11/29
		Davante Adams	vs. Vikings	11/01		Alvin Kamara	at Saints	09/27
		Robert Tonyan	vs. Falcons	10/05		Adam Thielen	at Vikings	09/13
Rushing Yards	168	Aaron Jones	vs. Lions	09/20	163	Dalvin Cook	vs. Vikings	11/01
Rushing Attempts	21	AJ Dillon	vs. Titans	12/27	30	Dalvin Cook	vs. Vikings	11/01
Rushing Average	9.4	Aaron Jones	vs. Titans	12/27	9.4	David Montgomery	vs. Bears	11/29
Rushing Touchdowns	2	AJ Dillon	vs. Titans	12/27	3	Dalvin Cook	vs. Vikings	11/01
		Aaron Jones	vs. Lions	09/20				
Yards From Scrimmage	236	Aaron Jones	vs. Lions	09/20	226	Dalvin Cook	vs. Vikings	11/01
Combined Net Yards	236	Aaron Jones	vs. Lions	09/20	226	Dalvin Cook	vs. Vikings	11/01
Interceptions Made	2	Darnell Savage	vs. Bears	11/29	1	Malcolm Butler	vs. Titans	12/27
						Rock Ya-Sin	at Colts	11/22
						Sidney Jones IV	vs. Jaguars	11/15
						Jamel Dean Mike Edwards	at Buccaneers at Buccaneers	10/18
Interceptions Thrown	2	Anron Rodgaro	at Buccaneers	10/18	2	Ryan Tannehill	vs. Titans	12/27
interceptions rinown		Aaron Rodgers	at buccatieers	10/10	2	Mitchell Trubisky	vs. Bears	11/29
INT Return Yards	24	Adrian Amos	at Bears	01/03	37	Mike Edwards	at Buccaneers	10/18
Tackles	14	Krys Barnes	at Bears	01/03	13	Buster Skrine	vs. Bears	11/29
Idunies	- 14	Kiya bailles	at Deats	01/03	13	Fred Warner	at 49ers	11/05
Sacks	3.0	Za'Darius Smith	vs. Falcons	10/05	2.0	Derrick Brown	vs. Panthers	12/19
Oddino	0.0	La Darido Offici	70. T GIOOTIO	10/00	2.0	Brian Burns	vs. Panthers	12/19
Punts	7	JK Scott	at Buccaneers	10/18	6	Logan Cooke	vs. Jaguars	11/15
Punts Inside the 20	3	JK Scott	vs. Lions	09/20	4	Logan Cooke	vs. Jaguars	11/15
Punting Average	51.8	JK Scott	at Texans	10/25	54.8	Mitch Wishnowsky	at 49ers	11/05
Punt Returns	1	Tavon Austin	at Bears	01/03	4	Jaydon Mickens	at Buccaneers	10/18
		Tavon Austin	vs. Panthers	12/19				
		Tavon Austin	at Lions	12/13				
		Tyler Ervin	vs. Eagles	12/06				
		Josh Jackson	vs. Jaguars	11/15				
		Tyler Ervin	vs. Vikings	11/01				
		Darrius Shepherd	at Texans	10/25				
		Tyler Ervin	vs. Falcons	10/05				
		Tyler Ervin	vs. Lions	09/20				
		Josh Jackson	vs. Lions	09/20				
Don't Datum Vanda		Tyler Ervin	at Vikings	09/13	110	Vaslas Cala Ca	Innues	44/47
Punt Return Yards	11	Tyler Ervin	vs. Falcons	10/05	113	Keelan Cole Sr.	vs. Jaguars	11/15
Kickoff Returns Kickoff Return Yards	7	Darrius Shepherd	at Colts at Colts	11/22	145	Darrynton Evans	vs. Titans vs. Titans	12/27
Field Goals Attempted	3	Darrius Shepherd Mason Crosby	at Saints	09/27	5	Darrynton Evans Rodrigo Blankenship	at Colts	11/22
Field Goals Made	3	Mason Crosby	at Saints	09/27	4	Rodrigo Blankenship	at Colts	11/22
I ICIU UUUIS INIAUE		wasuli Grushy	at Jallits	09/2/	4	moungo biankensnip	di GUILS	11/24
2020 REGULAR SEASON GREEN	BAY PACE	CERS LONGEST PLAYS						
Run From Scrimmage	77	Aaron Jones	vs. Eagles	12/06	57	David Montgomery	vs. Bears	11/29
Touchdown Run	77	Aaron Jones	vs. Eagles	12/06	45	Ryan Tannehill	vs. Titans	12/27
Passing Long	78	Aaron Rodgers	vs. Jaguars	11/15	53	Mitchell Trubisky	at Bears	01/03
	78	Aaron Rodgers	vs. Jaguars	11/15	52	Drew Brees	at Saints	09/27
Touchdown Pass Long	78	Marquez Valdes-Scantling	vs. Jaguars	11/15	53	Darnell Mooney	at Bears	01/03
Touchdown Pass Long Pass Reception	/0		vs. Jaguars	11/15	52	Alvin Kamara	at Saints	09/27
	78	Marquez Valdes-Scantling		01/03	37	Mike Edwards	at Buccaneers	10/18
Pass Reception		Adrian Amos	at Bears	01/03				
Pass Reception Touchdown Reception	78	Adrian Amos Chandon Sullivan	at Bears vs. Lions	09/20	32	Jamel Dean	at Buccaneers	
Pass Reception Touchdown Reception Interception Return Longest INT Return for TD Longest Opponent's Fumble Ret	78 24 7	Adrian Amos Chandon Sullivan Kevin King		09/20 12/19	32 16	Myles Jack		10/18
Pass Reception Touchdown Reception Interception Return Longest INT Return for TD Longest Opponent's Fumble Ret Punt Return	78 24 7 urn 48 11	Adrian Amos Chandon Sullivan Kevin King Tyler Ervin	vs. Lions vs. Panthers vs. Falcons	09/20 12/19 10/05	16 91	Myles Jack Keelan Cole Sr.	at Buccaneers vs. Jaguars vs. Jaguars	10/18 11/15 11/15
Pass Reception Touchdown Reception Interception Return Longest INT Return for TD Longest Opponent's Fumble Ret	78 24 7 urn 48 11 34	Adrian Amos Chandon Sullivan Kevin King	vs. Lions vs. Panthers	09/20 12/19	16	Myles Jack	at Buccaneers vs. Jaguars	10/18 11/15 11/15 12/13
Pass Reception Touchdown Reception Interception Return Longest INT Return for TD Longest Opponent's Fumble Ret Punt Return	78 24 7 urn 48 11	Adrian Amos Chandon Sullivan Kevin King Tyler Ervin	vs. Lions vs. Panthers vs. Falcons	09/20 12/19 10/05	16 91	Myles Jack Keelan Cole Sr. Jamal Agnew Bryan Anger	at Buccaneers vs. Jaguars vs. Jaguars at Lions at Texans	10/18 11/15 11/15 12/13 10/25
Pass Reception Touchdown Reception Interception Return Longest INT Return for TD Longest Opponent's Fumble Ret Punt Return Kickoff Return Punt	78 24 7 urn 48 11 34 62	Adrian Amos Chandon Sullivan Kevin King Tyler Ervin Tyler Ervin JK Scott	vs. Lions vs. Panthers vs. Falcons vs. Falcons at Texans	09/20 12/19 10/05 10/05 10/25	16 91 71 67	Myles Jack Keelan Cole Sr. Jamal Agnew Bryan Anger Jack Fox	at Buccaneers vs. Jaguars vs. Jaguars at Lions at Texans vs. Lions	10/18 11/15 11/15 12/13 10/25 09/20
Pass Reception Touchdown Reception Interception Return Longest INT Return for TD Longest Opponent's Fumble Ret Punt Return Kickoff Return	78 24 7 urn 48 11 34	Adrian Amos Chandon Sullivan Kevin King Tyler Ervin Tyler Ervin	vs. Lions vs. Panthers vs. Falcons vs. Falcons	09/20 12/19 10/05 10/05	16 91 71	Myles Jack Keelan Cole Sr. Jamal Agnew Bryan Anger Jack Fox Jake Elliott	at Buccaneers vs. Jaguars vs. Jaguars at Lions at Texans vs. Lions vs. Eagles	10/18 11/15 11/15 12/13 10/25 09/20 12/06
Pass Reception Touchdown Reception Interception Return Longest INT Return for TD Longest Opponent's Fumble Ret Punt Return Kickoff Return Punt	78 24 7 urn 48 11 34 62	Adrian Amos Chandon Sullivan Kevin King Tyler Ervin Tyler Ervin JK Scott	vs. Lions vs. Panthers vs. Falcons vs. Falcons at Texans	09/20 12/19 10/05 10/05 10/25	16 91 71 67	Myles Jack Keelan Cole Sr. Jamal Agnew Bryan Anger Jack Fox	at Buccaneers vs. Jaguars vs. Jaguars at Lions at Texans vs. Lions	10/18 11/15 11/15 12/13 10/25 09/20

TEAM RECORD WHEN...

	PACK	ERS REGULAR S	EASON RECORD WHEN		
	2020	2110 1120027111 0		2020	
	SEASON	FROM 1992		SEASON	FROM 1992
CATEGORY	W-L-T	W-L-T	CATEGORY	W-L-T	W-L-T
PACKERS AT LAMBEAU FIELD	7-1	175-55-2	ON SUNDAY NIGHT	3-0	30-15
PACKERS ON THE ROAD	6-2	118-114	ON THURSDAY NIGHT	1-0	13-10
PACKERS ON GRASS	9-2	239-101-2	ON MONDAY NIGHT	1-0	28-22
PACKERS ON ARTIFICIAL TURF	4-1	54-68	ON SATURDAY	1-0	5-1
PACKERS IN DOMES	0-0	40-42			
PACKERS OUTDOORS	0-0	240-124-2	KICKOFF AT 12:00 CST	4-1	156-84-2
			KICKOFF AT 3:00/3:05/3:15/3:35 CST	3-2	60-37
PACKERS SCORE FIRST	8-3	193-65-2			
OPPONENT SCORES FIRST	5-0	98-104	VS. NFC	10-2	223-123-2
			VS. NFC NORTH OVERALL	5-1	129-63-2
PACKERS LEAD AFTER 1ST QUARTER	6-1	166-44-1	VS. NFC NORTH AT HOME	2-1	74-21-2
PACKERS TRAIL AFTER 1ST QUARTER	6-0	57-80	VS. NFC NORTH ON THE ROAD	3-0	55-42
PACKERS LEAD AT HALFTIME	11-1	226-42-2	VS. AFC	3-1	70-46
PACKERS TRAIL AT HALFTIME	1-1	53-108-1			
SCORE TIED AT HALFTIME	1-1	14-18	OPPONENTS HAVE 100-YARD RUSHER	2-2	52-56-1
PACKERS LEAD AFTER 3RD QUARTER	11-1	246-29-2	WITH A 300-YARD PASSER	4-1	82-40
PACKERS TRAIL AFTER 3RD QUARTER	0-2	31-132-1	VERSUS A 100-YARD RECEIVER	4-0	91-64-2
GAME GOES TO OVERTIME	0-1	10-9-2	VERSUS A 300-YARD PASSER	1-0	47-32-2
			WITH A 100-YARD RECEIVER	8-1	56-40
PACKERS HAVE 100-YARD RUSHER	4-0	82-20-1	OPPONENTS HAVE 1 100-YARD RECEIVER	4-0	36-45
PACKERS HAVE 300 NET PASSING YARDS	3-1	81-40			
PACKERS HAVE 1 100-YARD RECEIVER	8-1	138-58			

THE LAST TIME

BY PACKERS		BY OPPONENT
	RUSHING	
* Never Has Happened *	300 YARDS RUSHING	* Never Has Happened *
218 yards, Ahman Green vs. Denver, 12/28/03	200 YARDS RUSHING	210 yards, Adrian Peterson vs. Minnesota, 12/02/12
124 yards, AJ Dillon vs. Tennessee, 12/27/20	100 YARDS RUSHING	103 yards, David Montgomery vs. Chicago, 11/29/20
106 yards/106 yards, DeShawn Wynn/Ryan Grant vs. Detroit, 12/28/08	TWO 100-YARD RUSHERS	* Never Has Happened *
* Never Has Happened *	FIVE TOUCHDOWNS RUSHING	* Never Has Happened *
4 tds, Aaron Jones: (18, 3, 5, 1) @ Dallas, 10/06/19	FOUR TOUCHDOWNS RUSHING	4 tds, DeAngelo Williams: (1, 1, 1, 1) vs. Carolina, 11/30/08
3 tds, Aaron Jones: (5, 1, 13) vs. Carolina, 11/10/19	THREE TOUCHDOWNS RUSHING	3 tds, Dalvin Cook: (21, 1, 1) vs. Minnesota, 11/01/20
2 tds, AJ Dillon: (30, 7) vs. Tennessee, 12/27/20	TWO TOUCHDOWNS RUSHING	2 tds, Ronald Jones II: (2, 1) @ Tampa Bay, 10/18/20
Brandon Jackson: (6, 4)/Ryan Grant: (3, 56) vs. Seattle, 12/27/09	TWO PLAYERS WITH TWO TD RUSHING	* Never Has Happened *
* Never Has Happened *	THREE PLAYERS WITH ONE TO RUSHING	* Never Has Happened *
69 yards, Aaron Jones @ Detroit, 12/13/20	50-74 YARD RUSHING	69 yards, David Montgomery @ Chicago, 01/03/21
124 yards/94 yards, AJ Dillon/Aaron Jones vs. Tennessee, 12/27/20	75+ YARD RUSHING	98 yards, Derrick Henry vs. Tennessee, 12/27/20
234 yards, Green Bay 40, Tennessee 14 vs. Tennessee, 12/27/20	200-299 YARDS RUSHING (TEAM)	235 yards, Green Bay 38, Chicago 17 @ Chicago, 09/28/14
234 yards, Green Bay 40, Tennessee 14 vs. Tennessee, 12/27/20	200+ YARDS RUSHING (TEAM)	235 yards, Green Bay 38, Chicago 17 @ Chicago, 09/28/14
* Never Has Happened *	300+ YARDS RUSHING (TEAM) RECEIVING	* Never Has Happened *
132 yards/104/103 yards, Davante Adams/Jimmy Graham/Marquez Valdes-Scantling vs. San Francisco, 10/15/18	TWO 100-YARD RECEIVERS	125 yards/118 yards, Allen Robinson II/Anthony Miller vs. Chicago, 12/15/19
209 yards, Jordy Nelson vs. N.Y. Jets, 09/14/14	200 YARDS RECEIVING	226 yards, Amari Cooper @ Dallas, 10/06/19
142 yards, Davante Adams vs. Tennessee, 12/27/20	100 YARDS RECEIVING	131 yards, DJ Moore vs. Carolina, 12/19/20
* Never Has Happened *	FIVE TOUCHDOWN RECEPTIONS	* Never Has Happened *
* Never Has Happened *	FOUR TOUCHDOWN RECEPTIONS	* Never Has Happened *
3 tds, Davante Adams: (5, 7, 8) vs. Tennessee, 12/27/20	THREE TOUCHDOWN RECEPTIONS	3 tds, Vincent Jackson: (23, 5, 29) @ San Diego, 11/06/11
2 tds, Davante Adams: (1, 9) vs. Philadelphia, 12/06/20	TWO TOUCHDOWN RECEPTIONS	2 tds, Allen Robinson II: (1, 6) vs. Chicago, 11/29/20
Jordy Nelson: (3, 11)/Randall Cobb: (22, 3) @ Chicago, 09/28/14	TWO PLAYERS WITH TWO TD RECEPTIONS	* Never Has Happened *
	PASSING	
* Never Has Happened *	500 YARDS PASSING	503 yards, Philip Rivers vs. San Diego, 10/18/15
41 att., Aaron Rodgers vs. Minnesota, 11/01/20	40+ PASS ATTEMPTS	42 att., Mitchell Trubisky @ Chicago, 01/03/21
55 att., Aaron Rodgers @ Detroit, 12/29/19	50+ PASS ATTEMPTS	53 att., Mitchell Trubisky vs. Chicago, 12/15/19
429 yards, Aaron Rodgers vs. Oakland, 10/20/19	400 YARDS PASSING	463 yards, Dak Prescott @ Dallas, 10/06/19
311 yards, Aaron Rodgers @ Indianapolis, 11/22/20	300 YARDS PASSING	309 yards, Deshaun Watson @ Houston, 10/25/20
* Never Has Happened *	SEVEN TOUCHDOWN PASSES	* Never Has Happened *
6 tds, Aaron Rodgers: (1, 4, 73, 40, 56, 18) vs. Chicago, 11/09/14	SIX TOUCHDOWN PASSES	* Never Has Happened *
5 tds, Aaron Rodgers: (21, 2, 37, 3, 74) vs. Oakland, 10/20/19	FIVE TOUCHDOWN PASSES	5 tds, Matthew Stafford: (8, 13, 2, 5, 12) vs. Detroit, 01/01/12
4 tds, Aaron Rodgers: (3, 72, 13, 6) @ Chicago, 01/03/21	FOUR TOUCHDOWN PASSES	4 tds, Kirk Cousins: (14, 3, 75, 22) vs. Minnesota, 09/16/18
* Never Has Happened *	FOUR OR MORE INTERCEPTION GAME	* Never Has Happened *
3 tds, Aaron Rodgers: (56, 14, 4) @ Detroit, 12/13/20	THREE TOUCHDOWN PASSES	3 tds, Mitchell Trubisky: (1, 6, 3) vs. Chicago, 11/29/20
* Never Has Happened *	THREE INTERCEPTION GAME	* Never Has Happened *
2 int, Darnell Savage vs. Chicago, 11/29/20	TWO INTERCEPTION GAME	2 int, Harrison Smith vs. Minnesota, 12/23/17
4 ints, Brett Favre vs. Chicago, 12/25/05	FOUR INTERCEPTIONS THROWN	4 ints, Nick Foles vs. St. Louis, 10/11/15
3 ints, Aaron Rodgers @ Carolina, 12/17/17	THREE INTERCEPTIONS THROWN	3 ints, Daniel Jones @ N.Y. Giants, 12/01/19
2 ints, Aaron Rodgers @ Tampa Bay, 10/18/20	TWO INTERCEPTIONS THROWN	2 ints, Ryan Tannehill vs. Tennessee, 12/27/20

THE LAST TIME

THE LAST TIME

	THE EAST THEE	
	COMBINED YARDS	
100 yards/323 yards, Aaron Jones/Aaron Rodgers @ Detroit, 12/29/19	100-YARD RUSHER AND 300-YARD PASSER	108 yards/307 yards, Christian McCaffrey/Kyle Allen vs. Carolina, 11/10/19
106 yards/311 yards, Davante Adams/Aaron Rodgers @ Indianapolis, 11/22/20	100-YARD RECEIVER AND 300-YARD PASSER	125/118 yards/334 yards, Allen Robinson II/Anthony Miller/Mitchell Trubisky vs. Chicago, 12/15/19
124 yards/142 yards, AJ Dillon/Davante Adams vs. Tennessee, 12/27/20	100-YARD RUSHER AND 100-YARD RECEIVER	108 yards/120 yards, Christian McCaffrey/DJ Moore vs. Carolina, 11/10/19
120 yards/315 yards/113 yards, Eddie Lacy/Aaron Rodgers Jordy Nelson @ Baltimore, 10/13/13	100-YARD RUSHER, 300-YARD PASSER, 100-YARD RECEIVER	108 yards/307 yards/120 yards, Christian McCaffrey/Kyle Allen DJ Moore vs. Carolina, 11/10/19
	DEFENSE	
7 yards, Chandon Sullivan: (8:37) 9-M.Stafford pass short left intended for 80-D.Amendola INTERCEPTED by 39-C.Sullivan at DET 7. 39-C.Sullivan for 7 yards, TOUCHDOWN. vs. Detroit, 09/20/20	INTERCEPTED PASS RETURNED FOR A TOUCHDOWN	32 yards, Jamel Dean: (12:50) (Shotgun) 12-A.Rodgers pass short left intended for 17-D.Adams INTERCEPTED by 35-J.Dean at GB 32. 35-J.Dean for 32 yards, TOUCHDOWN. @ Tampa Bay, 10/18/20
14 yards, Preston Smith: (3:20) (Shotgun) 10-M:Trubisky sacked at CHI 11 for -7 yards (55-Z.Smith), EUMBLES (55-Z.Smith), E05-Z.Smith), E05-Z.Bmith at CHI 14. 91-P.Smith for 14 yards, TOUCHDOWN. vs. Chicago, 11/29/20	FUMBLE RETURNED FOR A TOUCHDOWN	15 yards, Desmond Trufant: (14:17) (Shotgun) 12- A.Rodgers sacked at 68 21 for -9 yards (44-V.Beasley), FUMBLES: (44-V.Beasley), FL4-V.Beasley), FL6-OVFIED by ATL-21-0 Trufant at 68 15. 21-0.Trufant for 15 yards, T0UDHDOWN. The Repaix Official reviewed the backward pass ruling, and the play was Upheld. The ruling on the field stands. @ Atlanta, 09/17/17
Jaire Alexander: (11:43) 8-K.Cousins sacked in End Zone for -4 yards, SAFETY (23-J.Alexander). @ Minnesota, 09/13/20	SAFETY SCORED	Mark Barron: (2:54) 33-A.Jones up the middle tackled in End Zone for -1 yards, SAFETY (26-M.Barron). @ L.A. Rams, 10/28/18
Green Bay 22, Buffalo 0 vs. Buffalo, 09/30/18	SHUTOUT	Detroit 31, Green Bay 0 Vs. Detroit, 12/30/18
4.0 sk, Kabeer Gbaja-Biamila @ Chicago, 01/02/05	FOUR SACK GAME	4.0 sk, Chris Clemons @ Seattle, 09/24/12
3.0 sk, Za'Darius Smith vs. Atlanta, 10/05/20	THREE SACK GAME	3.0 sk, Ezekiel Ansah @ Detroit, 12/31/17
2.0 sk, Kingsley Keke vs. Philadelphia, 12/06/20	TWO SACK GAME	2.0 sk/2.0 sk, Derrick Brown/Brian Burns vs. Carolina, 12/19/20
51 yards, Green Bay 31, Detroit 24 @ Detroit, 12/13/20	LESS THAN 100 RUSHING YARDS	79 yards, Green Bay 35, Chicago 16 @ Chicago, 01/03/21
104 yards, Green Bay 40, Tennessee 14 vs. Tennessee, 12/27/20	LESS THAN 150 NET PASSING YARDS	96 yards, Green Bay 24, Carolina 16 vs. Carolina, 12/19/20
139 yards, Green Bay 23, Minnesota 10 @ Minnesota, 12/23/19	LESS THAN 200 YARDS NET OFFENSE	198 yards, San Francisco 37, Green Bay 8 @ San Francisco, 11/24/19
260 yards, Green Bay 40, Tennessee 14 vs. Tennessee, 12/27/20	LESS THAN 300 YARDS NET OFFENSE	291 yards, Green Bay 24, Carolina 16 vs. Carolina, 12/19/20
1 to, Green Bay 35, Chicago 16 @ Chicago, 01/03/21	AT LEAST ONE TURNOVER	2 to, Green Bay 35, Chicago 16 @ Chicago, 01/03/21
3 to, Green Bay 41, Chicago 25 vs. Chicago, 11/29/20	FORCED THREE+ TURNOVERS	4 to, Indianapolis 34, Green Bay 31 @ Indianapolis, 11/22/20
	SPECIAL TEAMS	
108 yards, Randall Cobb: 6-T.Morstead kicks 73 yards from NO 35 to GB -8. 18-R.Cobb for 108 yards, TOUCHDOWN. vs. New Orleans, 09/08/11	KICKOFF RETURNED FOR A TOUCHDOWN	99 yards, Andre Roberts: 2-M.Crosby kicks 64 yards from GB 35 to NYJ 1. 19-A.Roberts for 99 yards, TOUCHDOWN. @ N.Y. Jets, 12/23/18
55 yards, Micah Hyde: (5:04) 6-S.Martin punts 45 yards to GB 45, Center-48-D.Muhibach. 33-M.Hyde for 55 yards, TOUCHDOWN. vs. Detroit, 12/28/14	PUNT RETURNED FOR A TOUCHDOWN	73 yards, Jalen Reagor; (6:48) 6-J.Scott punts 52 yards to PHI 27, Center-43-H.Bradley, 18-J.Reagor MUFFS catch, and recovers at PHI 27: 18-J.Reagor for 73 yards, T0UCHDOWN. GB-24-R.Greene was injured during the play. vs. Philadelphia, 12/06/20
* Never Has Happened *	BLOCKED FIELD GOAL RETURNED FOR A TOUCHDOWN	Lamar King: (8:10) 8-R.Longwell 50 yard field goal is BLOCKED (82-L King), Center-60-R.Davis, Holder-11-M.Hasselbeck, RECOVERED by SEA-24-S.Springs at 56.39.2-48-Springs at 56.
Geronimo Allison: (7:33) 6-M.Wile punt is BLOCKED by 81- G.Allison, Center-47-K.McDermott, RECOVERED by GB-37- J.Jackson at MIN -1. TOUCHDOWN. vs. Minnesota, 09/16/18	BLOCKED PUNT RETURNED FOR A TOUCHDOWN	Bryan Braman: (5:35) 8-T.Masthay punt is BLOCKED by 50- B.Braman, Center-61-B.Goode, RECOVERED by HST-11-D.Posey at GB 0. TOUCHDOWN. @ Houston, 10/14/12
51 yards, Mason Crosby: (3:44) 2-M.Crosby 51 yard field goal is G00D, Center-43-H.Bradley, Holder-6-J.Scott. VS. Carolina, 12/19/20	MADE FIELD GOAL OF 50 YARDS OR LONGER	52 yards, Jake Elliott: (7:58) 4-J.Elliott 52 yard field goal is GOOD, Center-45-R.Lovato, Holder-1-C.Johnston. VS. Philadelphia, 12/06/20
38 yards, Mason Crosby: (6:50) 2-M.Crosby 38 yard field goal is BLOCKED (91-A.Robinson), Center-54-D.Hart, Holder-8- J.Vogel. vs. Detroit, 11/06/17	BLOCKED FIELD GOAL	50 yards, Greg Zuerlein: (4:19) 4-G.Zuerlein 50 yard field goal is BLOCKED (95-D.Jones), Center-44-J.McQuaide, Holder-6- J.Hekker. vs. St. Louis, 10/11/15
JK Scott: (12:17) 6-J.Scott punt is BLOCKED by 38-B.Howell, Center-43-H.Bradley, RECOVERED by HST-51-D.Cole at GB 32. PENALTY on GB-29-K.Hollman, Illegal Use of Hands, 10 yards, enforced at GB 32. @ Houston, 10/25/20	BLOCKED PUNT	Matt Wile: (7:33) 6-M.Wile punt is BLOCKED by 81-6.Allison, Center-47-K.McDermott, RECOVERED by 68-37-J.Jackson at MINI -1. TOUCHDOWN. vs. Minnesota, 09/16/18
Mason Crosby: 2-M.Crosby extra point is No Good, Wide Left, Center-43-H.Bradley, Holder-6-J.Scott. vs. Tennessee, 12/27/20	MISSED POINT AFTER TOUCHDOWN ATTEMPT	Jake Elliott: 4-J.Elliott extra point is No Good, Wide Right, Center-45-R.Lovato, Holder-1-C.Johnston. Vs. Philadelphia, 12/06/20

Dan Bailey: 5-D.Bailey extra point is Blocked (28-T.Brown), Center-58-A.Cutting, Holder-2-B.Colquitt. vs. Minnesota, 09/15/19

POINT AFTER TOUCHDOWN ATTEMPT BLOCKED

Mason Crosby: 2-M.Crosby extra point is Blocked (77-R.Hageman), Center-61-B.Goode, Holder-8-T.Masthay. VS. Atlanta, 12/08/14

THE LAST TIME

Jermaine Whitehead: 2-M.Crosby kicks onside 14 yards from GB 35 to GB 49. RECOVERED by GB-35-J.Whitehead. @ Detroit, 12/31/17	SUCCESSFUL ONSIDE KICK	Michael Thomas: 7-K.Fairbaim kicks onside 18 yards from HST 35 to GB 47. RECOVERED by HST-28-M.Thomas. @ Houston, 10/25/20
5 fg, Mason Crosby: (37, 40, 31, 48, 36) vs. Minnesota, 09/16/18	FIVE FIELD GOALS	5 fg, Matt Prater: (26, 22, 41, 51, 54) vs. Detroit, 10/14/19
4 fg, Mason Crosby: (29, 39, 51, 27) vs. San Francisco, 10/15/18	FOUR FIELD GOALS	4 fg, Rodrigo Blankenship: (37, 32, 43, 39) @ Indianapolis, 11/22/20
3 fg, Mason Crosby: (52, 33, 49) @ New Orleans, 09/27/20	THREE FIELD GOALS	3 fg, Cairo Santos: (30, 27, 20) @ Chicago, 01/03/21
	TEAM/MISCELLANEOUS	
522 yards, Green Bay 522, Minnesota 382 @ Minnesota, 09/13/20	500 TOTAL YARDS OF OFFENSE	563 yards, Dallas 563, Green Bay 335 @ Dallas, 10/06/19
448 yards, Green Bay 448, Tennessee 260 vs. Tennessee, 12/27/20	400 TOTAL YARDS OF OFFENSE	420 yards, Indianapolis 420, Green Bay 367 @ Indianapolis, 11/22/20
ST: (10.45) (No Huddle, Shotgun) A.Rodgers pass deep right to J. Melson for 27 yards, TOUCHDOWN.ST: (14.52) (Shotgun) A. Rodgers pass short let to E.Lap of 32 yards, TOUCHDOWN.ST: (14.52) (Shotgun) A. Rodgers pass short let to E.Lap of 32 yards, TOUCHDOWN.ST: (2.04) L.Taylor and J.Treter reported in as eligible. E.Laz ying thackle for 1 yard, TOUCHDOWN.ST: (3.38) (Shotgun) A.Rodgers pass short right to D.Adams for 6 yards, TOUCHDOWN.DF: (6.07) (No Huddle, Shotgun) M. Sanchez pass short right intended for 8.Celek INTERCEPTED by J.Peppers at 68 4. J.Peppers for 25 yards, TOUCHDOWN. PENALTY on PHI-M. Sanchez, Low Block, 15 yards, enforced between downs.DFT: (10.49) (No Huddle, Shotgun) M. Sanchez FUMBLES (Abortel) at 68 39, RECOVERED by GB-C. Hayward at PHI-49. C. Hayward for 49 yards, TOUCHDOWN.OFF: (21.5) Jones punts 50 yards to GB 25. Center-J.Dorenbos. M. Hydie for 75 yards, TOUCHDOWN.	TOUCHDOWN ON OFFENSE, DEFENSE AND SPECIAL TEAMS	ST: (8.52) (Shotgun) J.Freeman pass short right to D.Ward for 6 yards. TOUCHDOWN.ST: (11-44) (Shotgun) J.Freeman pass short left to K.Winsbow for 7 yards, TOUCHDOWN.ST: (420) (Shotgun) J.Freeman pass short right to S.Stroughter for 7 yards. TOUCHDOWN.DEF: (52) (Shotgun) A Rodgers pass deep left intended for D.Driver INTERCEPTED by T.Jackson at 68 35. T.Jackson for 58 yards. TOUCHDOWN.DEF: (120) (Pourt formation) J.Kapinos punt is BLOKED by G. Hayes, Center. B.Goode, R.GOVCRED by TB-Raber at 68 31. Raber for 31 yards, TOUCHDOWN. @ Tampa Bay, 11/08/09
Jamaal Williams: Two-Point Conversion Attempt. 30- J.Williams rushes up the middle. ATTEMPT FAILS. The Replay Official reviewed the short of the goal line ruling, and the play was REVERSED. TWO-POINT CONVERSION ATTEMPT. 30-J.Williams rushes up the middle. ATTEMPT SUCCEEDS. vs. Minnesota, 11/01/20	MADE TWO-POINT CONVERSION	Mitchell Trubisky: TWO-POINT CONVERSION ATTEMPT. 10- M.Trubisky pass to 11-D.Mooney is complete. ATTEMPT SUCCEEDS. VS. Chicago, 11/29/20
Aaron Jones: TWO-POINT CONVERSION ATTEMPT. 33- A.Jones rushes right guard. ATTEMPT FAILS. VS. Tennessee, 12/27/20	FAILED TWO-POINT CONVERSION	Dwayne Haskins Jr.: TWO-POINT CONVERSION ATTEMPT. 7-D.Haskins rushes left tackle. ATTEMPT FAILS. VS. Washington, 12/08/19
Green Bay 53, Philadelphia 20 vs. Philadelphia, 11/16/14	50 POINTS	New Orleans 51, Green Bay 29 @ New Orleans, 11/24/08
Green Bay 40, Tennessee 14 vs. Tennessee, 12/27/20	40 POINTS	Washington 42, Green Bay 24 @ Washington, 11/20/16
Green Bay 44, N.Y. Jets 38 @ N.Y. Jets, 12/23/18	OVERTIME WIN	Indianapolis 34, Green Bay 31 @ Indianapolis, 11/22/20
Indianapolis 34, Green Bay 31 @ Indianapolis, 11/22/20	OVERTIME LOSS	Green Bay 44, N.Y. Jets 38 @ N.Y. Jets, 12/23/18
Minnesota 26, Green Bay 26 vs. Minnesota, 11/24/13	OVERTIME TIE	Minnesota 26, Green Bay 26 vs. Minnesota, 11/24/13
0 to, Green Bay 24, Carolina 16 vs. Carolina, 12/19/20	NO TURNOVERS	0 to, Green Bay 31, Detroit 24 @ Detroit, 12/13/20

		. PLAYER	TRANSACTION	9/5	LB	Delontae Scott	Released
1/6	WR	Reggie Begelton	Signed to a reserve/future contract	9/5	WR	Darrius Shepherd	Released
1/6 1/15	FB CB	Elijah Wellman DaShaun Amos	Signed to a reserve/future contract Signed to a reserve/future contract	9/5	G CB	Simon Stepaniak Will Sunderland	Placed on reserve/non-football injury Waived/injured
1/18	S	Raven Greene	Activated from injured reserve;	9/5	RB	Patrick Taylor	Placed on reserve/non-football injury
			designated for return	9/5	WR	Malik Turner	Released
1/21	TE	Evan Baylis	Signed	9/5	RB	Dexter Williams	Released
1/21	T	Cody Conway	Signed	9/5	LB	Tim Williams	Released
1/21	RB CB	Damarea Crockett Kabion Ento	Signed Signed	9/6	DL	Treyvon Hester	Reverted to injured reserve
1/21	TE	James Looney	Signed	9/6	CB LB	Will Sunderland	Reverted to injured reserve
1/21	LB	Randy Ramsey	Signed	9/6	WR	Krys Barnes Reggie Begelton	Signed to practice squad Signed to practice squad
1/21	WR	Darrius Shepherd	Signed	9/6	S	Henry Black	Signed to practice squad
1/21	WR	Malik Taylor	Signed	9/6	RB	Damarea Crockett	Signed to practice squad
1/21	QB	Manny Wilkins	Signed	9/6	LB	Tipa Galeai	Signed to practice squad
1/21	LB	Tim Williams	Signed Signed contract extension	9/6	С	Jake Hanson	Signed to practice squad
2/24 3/12	K TE	Mason Crosby Jimmy Graham	Signed contract extension Released	9/6	G	Zack Johnson	Signed to practice squad
3/17	LB	Christian Kirksey	Signed	9/6	T/G TE	Alex Light John Lovett	Signed to practice squad Signed to practice squad
3/17	T	Rick Wagner	Signed	9/6	DL	Willington Previlon	Signed to practice squad
3/27	S	Will Redmond	Signed	9/6	LB	Greg Roberts	Signed to practice squad
3/30	RB	Tyler Ervin	Re-signed	9/6	CB	Stanford Samuels	Signed to practice squad
4/2	WR	Devin Funchess	Signed	9/6	DL	Delontae Scott	Signed to practice squad
4/21	LB	Jamal Davis	Claimed off waivers from MIA	9/6	WR	Darrius Shepherd	Signed to practice squad
4/21 4/27	DL QB	Gerald Willis Manny Wilkins	Claimed off waivers from MIA Released	9/7	CB	Kabion Ento	Placed on injured reserve
4/27	LB	Krys Barnes	Signed	9/7	LB	Kamal Martin	Placed on injured reserve
4/29	S	Henry Black	Signed	9/7	CB WR	Parry Nickerson Robert Foster	Signed to practice squad
4/29	T	Travis Bruffy	Signed	9/9	LB	De'Jon Harris	Signed to practice squad
4/29	CB	Marc-Antoine Dequoy	Signed	9/9	CB	Will Sunderland	Released from injured reserve; injury
4/29	LB	Tipa Galeai	Signed				settlement
4/29	S	Frankie Griffin Jordan Jones	Signed	9/10	DL	Treyvon Hester	Released from injured reserve; injury settlement
4/29 4/29	FB QB	Jalen Morton	Signed Signed	9/10	RB	Damarea Crockett	Released from practice squad
4/29	DL	Willington Previlon	Signed	9/10	T/G	Alex Light	Released from practice squad
4/29	CB	Stanford Samuels	Signed	9/10	DL	Daylon Mack	Signed to practice squad
4/29	LB	Delontae Scott	Signed	9/10	RB	Dexter Williams	Signed to practice squad
4/29	CB	Will Sunderland	Signed	9/12	LB	Krys Barnes	Signed to active roster
4/29	RB	Patrick Taylor	Agreed to terms	9/12	LB	Tipa Galeai	Elevated from practice squad to active roster for gameday
5/1	G	Zack Johnson	Signed	9/12	TE	John Lovett	Elevated from practice squad to active
5/1 5/1	WR DL	Darrell Stewart	Signed Signed				roster for gameday
5/26	LB	Treyvon Hester Jonathan Garvin	Signed	9/14	LB	Tipa Galeai	Reverted to practice squad
6/1	G	Simon Stepaniak	Signed	9/14	TE	John Lovett	Reverted to practice squad
6/1	S	Vernon Scott	Signed	9/16	DL T	Daylon Mack	Released from practice squad
6/5	G	Jon Runyan	Signed	9/16	DL	Ryan Pope Billy Winn	Signed to practice squad Signed to practice squad
7/1	QB	Jordan Love	Signed	9/19	TE	John Lovett	Elevated from practice squad to active
7/1	RB	AJ Dillon	Signed				roster for gameday
7/9 7/10	LB C	Kamal Martin Jake Hanson	Signed Signed	9/19	DL	Willington Previlon	Elevated from practice squad to active
7/24	TE	Josiah Deguara	Signed	9/19	WR	Equanimenus St. Brown	roster for gameday Placed on injured reserve
7/27	DL	Gerald Willis	Released	9/21	TE	John Lovett	Reverted to practice squad
7/28	WR	Devin Funchess	Reserve/Opt-Out	9/21	DL	Willington Previlon	Reverted to practice squad
7/31	FB	Jordan Jones	Released	9/22	LB	Greg Roberts	Released from practice squad
7/31	G	Cole Madison	Released	9/22	G	Lane Taylor	Placed on injured reserve
8/3	QB	Jalen Morton	Released	9/23	TE	Nakia Griffin-Stewart	Signed to practice squad
8/3 8/5	FB FB	Elijah Wellman John Lovett	Released Claimed off waivers from KC	9/26	TE	John Lovett	Signed to active roster
8/10	LB	Jamal Davis	Released	9/26	WR DL	Darrius Shepherd Billy Winn	Signed to active roster Elevated from practice squad to active
8/12	S	Frankie Griffin	Released	3/20	DL	Dilly Willin	roster for gameday
8/12	WR	Malik Turner	Signed	9/28	DL	Billy Winn	Reverted to practice squad
8/15	WR	Travis Fulgham	Claimed off waivers from DET	9/30	WR	Caleb Scott	Signed to practice squad
8/15	DL	Kenny Clark	Signed contract extension	10/1	WR	Juwann Winfree	Signed to practice squad
8/15	CB	Marc-Antoine Dequoy	Released	10/3	LB WR	Christian Kirksey	Placed on injured reserve Placed on injured reserve
8/15 8/15	TE WR	James Looney	Released Released	10/3	WR	Allen Lazard Reggie Begelton	Signed to active roster
8/15	T	Darrell Stewart Travis Bruffy	Released	10/5	LB	De'Jon Harris	Elevated from practice squad to active
8/19	WR	Travis Fulgham	Released				roster for gameday
9/5	CB	DaShaun Amos	Released	10/5	DL	Billy Winn	Elevated from practice squad to active
9/5	LB	Krys Barnes	Released	10/6	LB	De'Jon Harris	roster for gameday Reverted to practice squad
9/5	TE	Evan Baylis	Released	10/6	DL	Billy Winn	Reverted to practice squad
9/5	WR	Reggie Begelton	Released	10/6	WR	Reggie Begelton	Released
9/5	S	Henry Black	Released	10/6	LB	Curtis Bolton	Released from reserve/physically unable
9/5	LB	Curtis Bolton	Placed on reserve/physically unable to perform		14.5		to perform
9/5	T	Cody Conway	Released	10/6	WR	Caleb Scott	Released from practice squad
9/5	RB	Damarea Crockett	Released	10/8	WR	Reggie Begelton Dominique Dafney	Signed to practice squad Signed to practice squad
9/5	LB	Tipa Galeai	Released	10/12		Josiah Deguara	Placed on injured reserve
9/5	C	Jake Hanson	Released	10/13		Jake Hanson	Placed on injured reserve - practice
9/5	DL	Treyvon Hester	Waived/injured				squad
9/5 9/5	G WR	Zack Johnson	Released Released	10/13		Kalija Lipscomb	Signed to practice squad
9/5	T	Jake Kumerow John Leglue	Released	10/17	WR	Equanimeous St. Brown	Activated from reserve/injured;
9/5	T/G	Alex Light	Released	10/20	WR	Kalija Lipscomb	designated for return Released from practice squad
9/5	FB	John Lovett	Released	10/20		Parry Nickerson	Placed on injured reserve
9/5	DL	Willington Previlon	Released	10/21		Ben Braden	Signed to practice squad
9/5	LB	Greg Roberts	Released	10/24		Henry Black	Elevated from practice squad to active
9/5	CB	Stanford Samuels	Released				roster for gameday

TRANSACTIONS BY DATE

		TRANSACTION	JIAS I	DATE	
10/24 G 10/24 LB	Ben Braden James Burgess	Signed to active roster Signed to active roster; placed on	11/21 RB	Mike Weber	Elevated from practice squad to active roster for gameday
10/24 20	ourios bargoss	exempt/commissioner permission list	11/23 RB	Mike Weber	Reverted to practice squad
10/24 LB	Kamal Martin	Activated from reserve/injured;	11/23 P	Drew Kaser	Released
		designated for return	11/25 DL	Montravius Adams	Placed on injured reserve
10/24 RB	Dexter Williams	Elevated from practice squad to active	11/25 LB	James Burgess	Placed on injured reserve
		roster for gameday	11/28 LB	De'Jon Harris	Elevated from practice squad to active
10/24 DL	Billy Winn	Signed to active roster			roster for gameday as COVID-19
10/26 S	Henry Black	Reverted to practice squad	44/00 DD	8.611 18/-b	replacement
10/26 RB	Dexter Williams	Reverted to practice squad	11/28 RB	Mike Weber	Elevated from practice squad to active roster for gameday as COVID-19
10/26 G	Ben Braden	Released			replacement
10/26 LB	James Burgess	Moved to active roster from exempt/commissioner permission list	11/30 LB	De'Jon Harris	Reverted to practice squad
10/28 G	Ben Braden	Signed to practice squad	11/30 RB	Mike Weber	Reverted to practice squad
10/28 WR	KeiVarae Russell	Signed to practice squad	11/30 DL	Anthony Rush	Claimed off waivers from CHI
10/20 Wh	Henry Black	Elevated from practice squad to active	12/1 WR	Tavon Austin	Signed to active roster
10/31 3	Helliy Didok	roster for gameday	12/1 WR	Darrius Shepherd	Released
10/31 WR	Seth Roberts	Signed to practice squad	12/2 LB	Krys Barnes	Activated from reserve/COVID-19 list
11/2 S	Henry Black	Reverted to practice squad	12/5 G	Ben Braden	Elevated from practice squad to active
11/2 RB	AJ Dillon	Placed on reserve/COVID-19 list			roster for gameday as COVID-19
11/3 LB	Kamal Martin	Placed on reserve/COVID-19 list			replacement
11/3 RB	Jamaal Williams	Placed on reserve/COVID-19 list	12/5 TE	Dominique Dafney	Elevated from practice squad to active
11/3 TE	Nakia Griffin-Stewart	Released from practice squad	10/5 0		roster for gameday
11/3 TE	Dax Raymond	Signed to practice squad	12/5 C	Corey Linsley	Placed on injured reserve
11/5 S	Henry Black		12/7 G	Ben Braden	Reverted to practice squad
11/3 3	Helliy Didok	Elevated from practice squad to active roster for gameday as COVID-19	12/7 TE	Dominique Dafney	Reverted to practice squad
11/5 G	Dan Dradan	replacement	12/8 S	Henry Black	Signed to active roster from practice squad
11/5 G	Ben Braden	Elevated from practice squad to active roster for gameday	12/8 C	Anthony Fabiano	Signed to practice squad
11/5 CB	Stanford Samuels	Elevated from practice squad to active	12/9 RB	Tyler Ervin	Placed on injured reserve
11/0 00	Ottaliiola Ottiliacio	roster for gameday as COVID-19	12/9 S	Raven Greene	Placed on injured reserve
11/5 RB	Dexter Williams	replacement Elevated from practice squad to active	12/9 G	Simon Stepaniak	Activated from reserve/non-football injury
11/0 110	DOMOI WIIIIIIII	roster for gameday as COVID-19	12/9 DL	Billy Winn	Placed on injured reserve
		replacement	12/10 RB	AJ Dillon	Activated from reserve/COVID-19 list
11/6 S	Henry Black	Reverted to practice squad	12/12 G	Ben Braden	Elevated from practice squad to active
11/6 G	Ben Braden	Reverted to practice squad			roster for gameday
11/6 CB	Stanford Samuels	Reverted to practice squad	12/12 TE	Dominique Dafney	Signed to active roster from practice
11/6 RB	Dexter Williams	Reverted to practice squad	40/40 DD	A I Dill-	squad
11/6 LB	Krys Barnes	Placed on reserve/COVID-19 list	12/12 RB	AJ Dillon	Activated from exempt/COVID-19 list
11/6 QB	Jordan Love	Placed on reserve/COVID-19 list	12/12 TE	Isaac Nauta	Signed to practice squad
11/9 LB	Kamal Martin	Activated from reserve/COVID-19 list	12/12 WR	Juwann Winfree	Elevated from practice squad to active roster for gameday
11/9 RB	Jamaal Williams	Activated from reserve/COVID-19 list	12/14 G	Ben Braden	Reverted to practice squad
11/10 QB	Jordan Love	Activated from reserve/COVID-19 list	12/14 WR	Juwann Winfree	Reverted to practice squad
11/11 RB	Mike Weber	Signed to practice squad	12/15 T	Ryan Pope	Released from practice squad
11/11 RB	Dexter Williams	Placed on injured reserve - practice	12/15 DL	Brian Price	Signed to practice squad
11/11/0		squad	12/15 DL	Delontae Scott	Placed on injured reserve - practice
11/14 S	Henry Black	Elevated from practice squad to active roster for gameday as COVID-19	12/13 DL	Deloniae ocoti	squad
		replacement	12/15 RB	Dexter Williams	Restored to practice squad from injured
11/14 LB	Christian Kirksey	Activated from reserve/injured; designated for return	12/19 G	Zack Johnson	reserve - practice squad Elevated from practice squad to active
11/14 TE	John Lovett	Placed on injured reserve			roster for gameday
11/14 CB	KeiVarae Russell	Elevated from practice squad to active	12/20 G	Zack Johnson	Reverted to practice squad
		roster for gameday	12/22 C	Anthony Fabiano	Released from practice squad
11/14 CB	Stanford Samuels	Elevated from practice squad to active roster for gameday	12/26 C	Corey Linsley	Activated from reserve/injured; designated for return
11/14 WR	Juwann Winfree	Elevated from practice squad to active roster for gameday as COVID-19	12/26 DL	Brian Price	Elevated from practice squad to active roster for gameday
		replacement	12/26 TE	Dax Raymond	Released from practice squad
11/15 T	David Bakhtiari	Signed contract extension	12/26 RB	Dexter Williams	Elevated from practice squad to active
11/16 S	Henry Black	Reverted to practice squad			roster for gameday
11/16 CB	KeiVarae Russell	Reverted to practice squad	12/26 P	Ryan Winslow	Signed to practice squad
11/16 CB	Stanford Samuels	Reverted to practice squad	12/28 DL	Brian Price	Reverted to practice squad
11/16 WR	Juwann Winfree	Reverted to practice squad	12/28 RB	Dexter Williams	Reverted to practice squad
11/17 WR	Allen Lazard	Activated from reserve/injured;	12/31 DL	Damon Harrison Sr.	Claimed off waivers from SEA
11/01 D	Draw Kasar	designated for return	12/31 DL	Anthony Rush	Released
11/21 P	Drew Kaser	Signed			

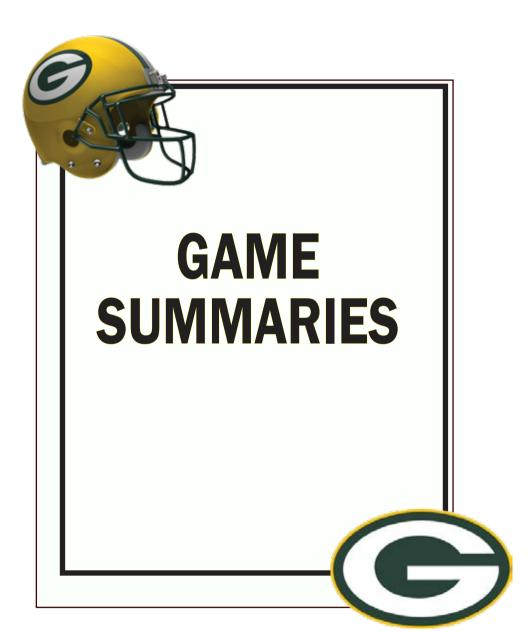
83

TRANSACTIONS BY PLAYER - PAGE 1 OF 2

	avius - DL	Burgess, Jame		Griffin, Frankie	
11/25/20	Placed on injured reserve	10/24/20	Signed to active roster;	4/29/20	Signed
Amos, DaShau			placed on exempt/	8/12/20	Released
1/15/20	Signed to reserve/future	40/00/00	commissioner permission list	Griffin-Stewart	
0/5/00	contract	10/26/20	Moved to active roster	9/23/20	Signed to practice squad
9/5/20	Released		from exempt/commissioner	11/3/20	Released from practice squa
Austin, Tavon		44/05/00	permission list	Hanson, Jake -	
12/1/20	Signed	11/25/20	Placed on injured reserve	7/10/20	Signed
Barnes, Krys -		Clark, Kenny -		9/5/20	Released
4/29/20	Signed	8/15/20	Signed contract extension	9/6/20	Signed to practice squad
9/5/20	Released	Conway, Cody		10/13/20	Placed on injured reserve
9/6/20	Signed to practice squad	1/21/20	Signed		practice squad
9/12/20	Signed to active roster	9/5/20	Released	Harris, De'Jon	
11/6/20	Placed on reserve/COVID-19			9/9/20	Signed to practice squad
	list	1/21/20	Signed	10/5/20	Elevated from practice square
12/2/20	Activated from reserve/	9/5/20	Released	40/0/00	to active roster for gameday
	COVID-19 list	9/6/20	Signed to practice squad	10/6/20	Reverted to practice squad
Baylis, Evan -		9/10/20	Released from practice squad	11/28/20	Elevated from practice square
1/21/20	Signed	Crosby, Mason			to active roster for game
9/5/20	Released	2/24/20	Signed contract extension	44/00/00	as COVID-19 replacement
Begelton, Reg		Dafney, Domin		11/30/20	Reverted to practice squad
1/6/20	Signed to reserve/future	10/12/20	Signed to practice squad	Hester, Treyvo	
0:	contract	12/5/20	Elevated from practice squad	5/1/20	Signed
9/5/20	Released		to active roster for gameday	9/5/20	Waived/injured
9/6/20	Signed to practice squad	12/7/20	Reverted to practice squad	9/6/20	Reverted to injured reserve
10/5/20	Signed to active roster	Davis II, Jama		9/10/20	Released from injured
10/6/20	Released	4/21/20	Claimed off waivers from MIA		reserve; injury settlement
10/8/20	Signed to practice squad	8/10/20	Released	Johnson, Zack	
Black, Henry -		Deguara, Josia		5/1/20	Signed
4/29/20	Signed	7/21/20	Signed	9/5/20	Released
9/5/20	Released	10/13/20	Placed on injured reserve	9/6/20	Signed to practice squad
9/6/20	Signed to practice squad	Dequoy, Marc-		12/19/20	Elevated from practice square
10/24/20	Elevated from practice squad	4/29/20	Signed		to active roster for gameday
	to active roster for gameday	8/15/20	Released	12/20/20	Reverted to practice squad
10/26/20	Reverted to practice squad	Dillon, AJ - RB		Jones, Jordan	- FB
10/31/20	Elevated from practice squad	7/1/20	Signed	4/29/20	Signed
	to active roster for gameday	11/2/20	Placed on reserve/COVID-19	7/31/20	Released
11/2/20	Reverted to practice squad		list	Kaser, Drew - I	•
11/5/20	Elevated from practice squad	12/10/20	Activated from reserve/	11/21/20	Signed
	to active roster for gameday		COVID-19 list	11/23/20	Released
	as COVID-19 replacement	12/12/20	Activated from exempt/	Kirksey, Christi	ian - LB
11/6/20	Reverted to practice squad		COVID-19 list	3/17/20	Signed
11/14/20	Elevated from practice squad	Ento. Kabion -	СВ	10/3/20	Placed on injured reserve
	to active roster for gameday	1/21/20	Signed	11/14/20	Activated from reserve/
	as COVID-19 replacement	9/7/20	Placed on injured reserve		injured; designated for return
11/16/20	Reverted to practice squad	Ervin, Tyler - F		Kumerow, Jake	
12/8/20	Signed to active roster	3/30/20	Re-signed	9/5/20	Released
Bolton, Curtis		12/9/20	Placed on injured reserve	Lazard, Allen -	
9/5/20		Fabiano, Antho		10/3/20	Placed on injured reserve
	unable to perform	12/8/20	Signed to practice squad	11/17/20	Activated from reserve/
4010100	Released from reserve/	12/22/20	Released from practice squad		injured; designated for retur
10/6/20				Leglue, John -	
10/6/20		Foster, Kohert			
	physically unable to perform	Foster, Robert 9/9/20			Released
Braden, Ben -	physically unable to perform ${f G}$	9/9/20	Signed to practice squad	9/5/20	Released G
Braden, Ben - 10/21/20	physically unable to perform G Signed to practice squad	9/9/20 Fulgham, Trav	Signed to practice squad is - WR	9/5/20 Light, Alex - T /	G
Braden, Ben - 10/21/20 10/24/20	physically unable to perform G Signed to practice squad Signed to active roster	9/9/20 Fulgham, Trav 8/15/20	Signed to practice squad is - WR Claimed off waivers from DET	9/5/20 Light, Alex - T / 9/5/20	G Released
Braden, Ben - 10/21/20 10/24/20 10/26/20	physically unable to perform G Signed to practice squad Signed to active roster Released	9/9/20 Fulgham, Trav 8/15/20 8/19/20	Signed to practice squad is - WR Claimed off waivers from DET Released	9/5/20 Light, Alex - T / 9/5/20 9/6/20	G Released Signed to practice squad
Braden, Ben - 10/21/20 10/24/20 10/26/20 10/28/20	physically unable to perform G Signed to practice squad Signed to active roster Released Signed to practice squad	9/9/20 Fulgham, Trav 8/15/20 8/19/20 Funchess, Dev	Signed to practice squad is - WR Claimed off waivers from DET Released in - WR	9/5/20 Light, Alex - T / 9/5/20 9/6/20 9/10/20	G Released Signed to practice squad Released from practice squa
Braden, Ben - 10/21/20 10/24/20 10/26/20	physically unable to perform G Signed to practice squad Signed to active roster Released Signed to practice squad Elevated from practice squad	9/9/20 Fulgham, Trav 8/15/20 8/19/20 Funchess, Dev 4/2/20	Signed to practice squad is - WR Claimed off waivers from DET Released in - WR Signed	9/5/20 Light, Alex - T/ 9/5/20 9/6/20 9/10/20 Linsley, Corey	G Released Signed to practice squad Released from practice squa - C
Braden, Ben - 10/21/20 10/24/20 10/26/20 10/28/20 11/5/20	physically unable to perform G Signed to practice squad Signed to active roster Released Signed to practice squad Elevated from practice squad to active roster for gameday	9/9/20 Fulgham, Trav 8/15/20 8/19/20 Funchess, Dev 4/2/20 7/28/20	Signed to practice squad is - WR Claimed off waivers from DET Released in - WR Signed Placed on reserve/opt-out	9/5/20 Light, Alex - T/ 9/5/20 9/6/20 9/10/20 Linsley, Corey 12/5/20	G Released Signed to practice squad Released from practice squa - C Placed on injured reserve
Braden, Ben - 10/21/20 10/24/20 10/26/20 10/28/20 11/5/20 11/6/20	physically unable to perform G Signed to practice squad Signed to active roster Released Signed to practice squad Elevated from practice squad to active roster for gameday Reverted to practice squad	9/9/20 Fulgham, Trav 8/15/20 8/19/20 Funchess, Dev 4/2/20 7/28/20 Galeai, Tipa -	Signed to practice squad is - WR Claimed off waivers from DET Released in - WR Signed Placed on reserve/opt-out LB	9/5/20 Light, Alex - T/ 9/5/20 9/6/20 9/10/20 Linsley, Corey	G Released Signed to practice squad Released from practice squa -C Placed on injured reserve Activated from reserve/
Braden, Ben - 10/21/20 10/24/20 10/26/20 10/28/20 11/5/20	physically unable to perform G Signed to practice squad Signed to active roster Released Signed to practice squad Elevated from practice squad to active roster for gameday Reverted to practice squad Elevated from practice squad	9/9/20 Fulgham, Trav 8/15/20 8/19/20 Funchess, Dev 4/2/20 7/28/20 Galeai, Tipa - 4/29/20	Signed to practice squad is - WR Claimed off waivers from DET Released in - WR Signed Placed on reserve/opt-out B Signed	9/5/20 Light, Alex - T/ 9/5/20 9/6/20 9/10/20 Linsley, Corey 12/5/20 12/26/20	G Released Signed to practice squad Released from practice squa - C Placed on injured reserve Activated from reserve/ injured; designated for retur
Braden, Ben - 10/21/20 10/24/20 10/26/20 10/28/20 11/5/20 11/6/20	physically unable to perform G Signed to practice squad Signed to active roster Released Signed to practice squad Elevated from practice squad to active roster for gameday Reverted to practice squad to active roster for gameday	9/9/20 Fulgham, Trav 8/15/20 8/19/20 Funchess, Dev 4/2/20 7/28/20 Galeai, Tipa - 4/29/20 9/5/20	Signed to practice squad is - WR Claimed off waivers from DET Released in - WR Signed Placed on reserve/opt-out LB Signed Released	9/5/20 Light, Alex - T/ 9/5/20 9/6/20 9/10/20 Linsley, Corey 12/5/20 12/26/20 Lipscomb, Kali	G Released Signed to practice squad Released from practice squa - C Placed on injured reserve Activated from reserve/ injured; designated for retur ja - WR
Braden, Ben - 10/21/20 10/24/20 10/26/20 10/28/20 11/5/20 11/6/20 12/5/20	physically unable to perform G Signed to practice squad Signed to active roster Released Signed to practice squad Elevated from practice squad to active roster for gameday Reverted to practice squad Elevated from practice squad to active roster for gameday as COVID-19 replacement	9/9/20 Fulgham, Trav 8/15/20 8/19/20 Funchess, Dev 4/2/20 7/28/20 Galeai, Tipa - 4/29/20 9/5/20 9/6/20	Signed to practice squad is - WR Claimed off waivers from DET Released in - WR Signed Placed on reserve/opt-out LB Signed Signed Released Signed to practice squad	9/5/20 Light, Alex - T/ 9/5/20 9/6/20 9/10/20 Linsley, Corey 12/5/20 12/26/20 Lipscomb, Kali 10/13/20	G Released Signed to practice squad Released from practice squa - C Placed on injured reserve Activated from reserve/ injured; designated for retur ja - WR Signed to practice squad
Braden, Ben - 10/21/20 10/24/20 10/26/20 10/28/20 11/5/20 11/6/20 12/5/20	physically unable to perform G Signed to practice squad Signed to active roster Released Signed to practice squad Elevated from practice squad to active roster for gameday Reverted to practice squad to active roster for gameday as COVID-19 replacement Reverted to practice squad	9/9/20 Fulgham, Trav 8/15/20 8/19/20 Funchess, Dev 4/2/20 7/28/20 Galeai, Tipa - 4/29/20 9/5/20	Signed to practice squad is - WR Claimed off waivers from DET Released in - WR Signed Placed on reserve/opt-out LB Signed Released Signed to practice squad Elevated from practice squad	9/5/20 Light, Alex - T/ 9/5/20 9/6/20 9/10/20 Linsley, Corey 12/5/20 12/26/20 Lipscomb, Kali 10/13/20 10/20/20	G Released Signed to practice squad Released from practice squa - C Placed on injured reserve Activated from reserve/ injured; designated for retur ja - WR Signed to practice squad Released from practice squad
Braden, Ben - 10/21/20 10/24/20 10/26/20 10/28/20 11/5/20 11/6/20 12/5/20	physically unable to perform G Signed to practice squad Signed to active roster Released Signed to practice squad Elevated from practice squad to active roster for gameday Reverted to practice squad televated from practice squad to active roster for gameday as COVID-19 replacement Reverted to practice squad Elevated from practice squad	9/9/20 Fulgham, Trav 8/15/20 8/19/20 Funchess, Dev 4/2/20 7/28/20 Galeai, Tipa - 4/29/20 9/5/20 9/6/20 9/12/20	Signed to practice squad is - WR Claimed off waivers from DET Released in - WR Signed Placed on reserve/opt-out B Signed Released Signed to practice squad Elevated from practice squad to active roster for gameday	9/5/20 Light, Alex - T/ 9/5/20 9/6/20 9/10/20 Linsley, Corey 12/5/20 12/26/20 Lipscomb, Kali 10/13/20 10/20/20 Looney, James	G Released Signed to practice squad Released from practice squa - C Placed on injured reserve/ Injured; designated for retur ja - WR Signed to practice squad Released from practice squad - TE
Braden, Ben - 10/21/20 10/24/20 10/26/20 10/26/20 11/5/20 11/6/20 12/5/20 12/7/20 12/12/20	physically unable to perform G Signed to practice squad Signed to active roster Released Signed to practice squad Elevated from practice squad to active roster for gameday Reverted to practice squad to active roster for gameday Reverted to practice squad to active roster for gameday as COVID-19 replacement Reverted to practice squad to active roster for gameday as COVID-19 replacement	9/9/20 Fulgham, Trav 8/15/20 8/19/20 Funchess, Dev 4/2/20 7/28/20 Galeai, Tipa - 4/29/20 9/5/20 9/6/20 9/12/20	Signed to practice squad is - WR Claimed off waivers from DET Released in - WR Signed Placed on reserve/opt-out LB Signed Released Signed to practice squad Elevated from practice squad to active roster for gameday Reverted to practice squad	9/5/20 Light, Alex - T/ 9/5/20 9/6/20 9/10/20 Linsley, Corey 12/5/20 12/26/20 Lipscomb, Kali 10/13/20 10/20/20 Lonney, James 1/21/20	G Released Signed to practice squad Released from practice squa - C Placed on injured reserve Activated from reserve/ Injured; designated for retur ja - WR Signed to practice squad Reseased from practice squad - TE Signed
3raden, Ben - 10/21/20 10/24/20 10/26/20 10/28/20 11/5/20 11/6/20 12/5/20 12/7/20 12/12/20 12/14/20	physically unable to perform G Signed to practice squad Signed to active roster Released Signed to practice squad Elevated from practice squad to active roster for gameday Reverted to practice squad Elevated from practice squad to active roster for gameday as COVID-19 replacement Reverted to practice squad Elevated from practice squad to active roster for gameday as COVID-19 replacement Reverted to practice squad Elevated from practice squad to active roster for gameday Reverted to practice squad	9/9/20 Fulgham, Trav 8/15/20 8/19/20 Funchess, Dev 4/2/20 Galeai, Tipa - 4/29/20 9/5/20 9/12/20 9/14/20 Garvin, Jonath	Signed to practice squad is - WR Claimed off waivers from DET Released in - WR Signed Placed on reserve/opt-out LB Signed Released Signed to practice squad Elevated from practice squad to active roster for gameday Reverted to practice squad an - LB	9/5/20 Light, Alex - T/ 9/5/20 9/6/20 9/10/20 12/5/20 12/26/20 Linsley, Corey 12/5/20 12/26/20 Lipscomb, Kali 10/13/20 10/20/20 Looney, James 1/21/20 8/15/20	G Released Signed to practice squad Released from practice squa C Placed on injured reserve Activated from reserve/ injured; designated for retur ja - WR Signed to practice squad Released from practice squad Released
Bruffy, Travis - Braden, Ben - 10/21/20 10/24/20 10/26/20 10/28/20 11/5/20 11/6/20 12/5/20 12/12/20 12/14/20 Bruffy, Travis -	physically unable to perform G G Signed to practice squad Signed to active roster Released Signed to practice squad Elevated from practice squad to active roster for gameday Reverted to practice squad Elevated from practice squad to active roster for gameday as COVID-19 replacement Reverted to practice squad Elevated from practice squad to active roster for gameday Reverted to practice squad	9/9/20 Fulgham, Trav 8/15/20 8/19/20 Funchess, Dev 4/2/20 7/28/20 Galeai, Tipa - 4/29/20 9/5/20 9/5/20 9/12/20 9/12/20 Garvin, Jonath 5/26/20	Signed to practice squad is - WR Claimed off waivers from DET Released in - WR Signed Placed on reserve/opt-out LB Signed Released Signed to practice squad Elevated from practice squad to active roster for gameday Reverted to practice squad an - LB Signed	9/5/20 Light, Alex - T/ 9/5/20 9/6/20 9/10/20 Linsley, Corey 12/5/20 12/26/20 Lipscomb, Kali 10/13/20 10/20/20 Loney, James 1/21/20 8/15/20 Love, Jordan -	G Released Signed to practice squad Released from practice squa C Placed on injured reserve injured; designated for retur ja - WR Signed to practice squad Released from practice squad Released GB
Braden, Ben - 10/21/20 10/24/20 10/26/20 10/26/20 11/5/20 11/6/20 12/5/20 12/7/20 12/14/20 3ruffly, Travis - 4/29/20	physically unable to perform G Signed to practice squad Signed to active roster Released Signed to practice squad Elevated from practice squad to active roster for gameday Reverted to practice squad to active roster for gameday Reverted to practice squad to active roster for gameday as COVID-19 replacement Reverted to practice squad televated from practice squad to active roster for gameday Reverted to practice squad to active roster for gameday Reverted to practice squad TI	9/9/20 Fulgham, Trav 8/15/20 8/19/20 Funchess, Dev 4/2/20 7/28/20 Galeai, Tipa - 4/29/20 9/5/20 9/6/20 9/12/20 9/12/20 Garvin, Jonath 5/26/20 Graham, Jimm	Signed to practice squad is - WR Claimed off waivers from DET Released in - WR Signed Placed on reserve/opt-out LB Signed Released Signed to practice squad Elevated from practice squad to active roster for gameday Reverted to practice squad an - LB Signed y - TE	9/5/20 Light, Alex - T/ 9/5/20 9/6/20 9/10/20 12/5/20 12/26/20 Linsey, Corey 12/5/20 12/26/20 Lipscomb, Kali 10/13/20 10/20/20 Loney, James 1/21/20 8/15/20 Love, Jordan - 7/1/20	G Released Signed to practice squad Released from practice squa - C Placed on injured reserve Activated from reserve/ injured; designated for retur ja - WR Signed to practice squad Released from practice squad Released OB Signed
3raden, Ben - 10/21/20 10/24/20 10/26/20 10/28/20 11/5/20 11/6/20 12/7/20 12/12/20 3ruffy, Travis	physically unable to perform G G Signed to practice squad Signed to active roster Released Signed to practice squad Elevated from practice squad to active roster for gameday Reverted to practice squad Elevated from practice squad to active roster for gameday as COVID-19 replacement Reverted to practice squad Elevated from practice squad to active roster for gameday Reverted to practice squad	9/9/20 Fulgham, Trav 8/15/20 8/19/20 Funchess, Dev 4/2/20 Galeai, Tipa - 4/29/20 9/6/20 9/6/20 9/12/20 9/14/20 Garvin, Jonath 5/26/20 Graham, Jimm 3/12/20	Signed to practice squad is - WR Claimed off waivers from DET Released in - WR Signed Placed on reserve/opt-out LB Signed Released Signed to practice squad Elevated from practice squad to active roster for gameday Reverted to practice squad an - LB Signed y - TE Released	9/5/20 Light, Alex - T/ 9/5/20 9/6/20 9/10/20 Linsley, Corey 12/5/20 12/26/20 Lipscomb, Kali 10/13/20 10/20/20 Loney, James 1/21/20 8/15/20 Love, Jordan -	G Released Signed to practice squad Released from practice squa C Placed on injured reserve Activated from reserve/ injured; designated for retur jar - WR Signed to practice squad Released from practice squad Released G Signed Released O B Signed Placed on reserve/COVID-
Braden, Ben - 10/21/20 10/24/20 10/26/20 10/28/20 11/5/20 11/6/20 12/5/20 12/7/20 12/12/20 12/14/20 Bruffy, Travis - 4/29/20	physically unable to perform G Signed to practice squad Signed to active roster Released Signed to practice squad Elevated from practice squad to active roster for gameday Reverted to practice squad to active roster for gameday Reverted to practice squad to active roster for gameday as COVID-19 replacement Reverted to practice squad televated from practice squad to active roster for gameday Reverted to practice squad to active roster for gameday Reverted to practice squad TI	9/9/20 Fulgham, Trav 8/15/20 8/19/20 Funchess, Dev 4/2/20 Galeai, Tipa - 4/29/20 9/5/20 9/5/20 9/12/20 9/14/20 Garvin, Jonath 5/26/20 Graham, Jimm 3/12/20 Greene, Raven	Signed to practice squad is - WR Claimed off waivers from DET Released in - WR Signed Placed on reserve/opt-out LB Signed Released Signed to practice squad Elevated from practice squad to active roster for gameday Reverted to practice squad an - LB Signed Y - TE Released - S	9/5/20 Light, Alex - T/ 9/5/20 9/6/20 9/10/20 9/10/20 12/26/20 Linsley, Corey 12/5/20 12/26/20 Lipscomb, Kali 10/13/20 10/20/20 Looney, James 1/21/20 8/15/20 Love, Jordan 7/1/20 11/6/20	G Released Signed to practice squad Released from practice squa - C Placed on injured reserve Activated from reserve/ injured; designated for retun ja - WR Signed to practice squad Released from practice squa - TE Signed Released OB Signed Placed on reserve/COVID list
Braden, Ben - 10/21/20 10/24/20 10/26/20 10/28/20 11/5/20 11/6/20 12/5/20 12/7/20 12/12/20 12/14/20 Bruffy, Travis - 4/29/20	physically unable to perform G Signed to practice squad Signed to active roster Released Signed to practice squad Elevated from practice squad to active roster for gameday Reverted to practice squad to active roster for gameday Reverted to practice squad to active roster for gameday as COVID-19 replacement Reverted to practice squad televated from practice squad to active roster for gameday Reverted to practice squad to active roster for gameday Reverted to practice squad TI	9/9/20 Fulgham, Trav 8/15/20 8/19/20 Funchess, Dev 4/2/20 Galeai, Tipa - 4/29/20 9/6/20 9/6/20 9/12/20 9/14/20 Garvin, Jonath 5/26/20 Graham, Jimm 3/12/20	Signed to practice squad is - WR Claimed off waivers from DET Released in - WR Signed Placed on reserve/opt-out LB Signed Released Signed to practice squad Elevated from practice squad to active roster for gameday Reverted to practice squad an - LB Signed Signed Released Signed	9/5/20 Light, Alex - T/ 9/5/20 9/6/20 9/10/20 12/5/20 12/26/20 Linsey, Corey 12/5/20 12/26/20 Lipscomb, Kali 10/13/20 10/20/20 Loney, James 1/21/20 8/15/20 Love, Jordan - 7/1/20	Released Signed to practice squad Released from practice squad Released from practice squa C Placed on injured reserve Activated from reserve/ injured; designated for retur ja - WR Signed to practice squad Released from practice squad - TE Signed Released OB Signed Placed on reserve/COVID- list Activated from reserve/
Braden, Ben - 10/21/20 10/24/20 10/26/20 10/28/20 11/5/20 11/6/20 12/5/20 12/7/20 12/12/20 12/14/20 Bruffy, Travis - 4/29/20	physically unable to perform G Signed to practice squad Signed to active roster Released Signed to practice squad Elevated from practice squad to active roster for gameday Reverted to practice squad to active roster for gameday Reverted to practice squad to active roster for gameday as COVID-19 replacement Reverted to practice squad televated from practice squad to active roster for gameday Reverted to practice squad to active roster for gameday Reverted to practice squad TI	9/9/20 Fulgham, Trav 8/15/20 8/19/20 Funchess, Dev 4/2/20 Galeai, Tipa - 4/29/20 9/5/20 9/5/20 9/12/20 9/14/20 Garvin, Jonath 5/26/20 Graham, Jimm 3/12/20 Greene, Raven	Signed to practice squad is - WR Claimed off waivers from DET Released in - WR Signed Placed on reserve/opt-out LB Signed Released Signed to practice squad Elevated from practice squad to active roster for gameday Reverted to practice squad an - LB Signed Y - TE Released - S	9/5/20 Light, Alex - T/ 9/5/20 9/6/20 9/10/20 9/10/20 12/26/20 Linsley, Corey 12/5/20 12/26/20 Lipscomb, Kali 10/13/20 10/20/20 Looney, James 1/21/20 8/15/20 Love, Jordan 7/1/20 11/6/20	G Released Signed to practice squad Released from practice squad Released from practice squad C Placed on injured reserve Activated from reserve/ injured; designated for retur ja - WR Signed to practice squad Released from practice squad Released Released GB Signed Placed on reserve/COVID- list

TRANSACTIONS BY PLAYER - PAGE 2 OF 2

	INANOAOTIC		I I LAILN -	IAUL	2012
Lovett, John -		Russell, KeiVa		Weber, Mike -	
8/5/20	Claimed off waivers from KC	10/28/20	Signed to practice squad	11/11/20	Signed to practice squad
9/5/20	Released	11/14/20	Elevated from practice squad	11/21/20	Elevated from practice squad
9/6/20	Signed to practice squad		to active roster for gameday		to active roster for gameday
9/12/20	Elevated from practice squad	11/16/20	Reverted to practice squad	11/23/20	Reverted to practice squad
	to active roster for gameday	Samuels, Star		11/28/20	Elevated from practice squad
9/14/20	Reverted to practice squad	4/29/20	Signed		to active roster for gameday
9/19/20	Elevated from practice squad	9/5/20	Released		as COVID-19 replacement
	to active roster for gameday	9/6/20	Signed to practice squad	11/30/20	Reverted to practice squad
9/21/20	Reverted to practice squad	11/5/20	Elevated from practice squad	Wellman, Elija	
9/26/20	Signed to active roster		to active roster for gameday	1/6/20	Signed to reserve/future
11/14/20	Placed on injured reserve		as COVID-19 replacement		contract
Mack, Daylon		11/6/20	Reverted to practice squad	8/3/2020	Released
9/10/20	Signed to practice squad	11/14/20	Elevated from practice squad	Wilkins, Mann	
9/16/20	Released from practice squad		to active roster for gameday	1/21/20	Signed
Madison, Col	e - G	11/16/20	Reverted to practice squad	4/27/20	Released
7/31/20	Released	Scott, Caleb -		Williams, Dex	
Martin, Kama	I - LB	9/30/20	Signed to practice squad	9/5/20	Released
7/9/20	Signed	10/6/20	Released from practice squad	9/10/20	Signed to practice squad
9/7/20	Placed on injured reserve	Scott, Delonta	e - DL	10/24/20	Elevated from practice squad
10/24/20	Activated from reserve/	4/29/20	Signed		to active roster for gameday
	injured; designated for return	9/5/20	Released	10/26/20	Reverted to practice squad
11/3/20	Placed on reserve/COVID-19	9/6/20	Signed to practice squad	11/5/20	Elevated from practice squad
	list	12/15/20	Placed on injured reserve -		to active roster for gameday
11/9/20	Activated from reserve/		practice squad		as COVID-19 replacement
	COVID-19 list	Scott, Vernon	- S	11/6/20	Reverted to practice squad
Molson, JJ - I	K	6/1/20	Signed	11/11/20	Placed on injured reserve -
12/22/20	Signed to practice squad	Shepherd, Dar			practice squad
Morton, Jalen		1/21/20	Signed	12/15/20	Restored to practice squad
4/29/20	Signed	9/5/20	Released	,,	from injured reserve -
8/3/20	Released	9/6/20	Signed to practice squad		practice squad
Nickerson, Pa		9/26/20	Signed to active roster	12/26/20	Elevated from practice squad
9/7/20	Signed	12/1/20	Released	12/20/20	to active roster for gameday
10/20/20	Placed on injured reserve		ıanimeous - WR	12/28/20	Reverted to practice squad
Pope, Ryan -		9/19/20	Placed on injured reserve	Williams, Jam	
9/16/20	Signed to practice squad	10/17/20	Activated from reserve/	11/3/20	Placed on reserve/COVID-19
12/15/20	Released from practice squad	10/11/20	injured; designated for return	11/0/20	list
Previlon, Will		Stepaniak, Sin		11/9/20	Activated from reserve/
4/29/20	Signed	6/1/20	Signed	11/0/20	COVID-19 list
9/5/20	Released	9/5/20	Placed on reserve/non-	Williams, Tim	
9/6/20	Signed to practice squad	3/3/20	football injury	1/21/20	Signed
9/19/20	Elevated from practice squad	12/9/20	Activated from reserve/non-	9/5/20	Released
3/13/20	to active roster for gameday	12/3/20	football injury	Willis. Gerald	
9/21/20	Reverted to practice squad	Stewart, Darre		4/21/20	Claimed off waivers from MIA
Price, Brian -		5/1/20	Signed	7/27/20	Released
12/15/20	Signed to practice squad	8/15/20	Released	Winfree, Juwa	
12/15/20		Sunderland, W		10/1/20	
12/20/20	Elevated from practice squad				Signed to practice squad
40/00/00	to active roster for gameday	4/29/20	Signed	11/14/20	Elevated from practice squad
12/28/20	Reverted to practice squad	9/5/20	Waived/injured		to active roster for gameday
Ramsey, Ran		9/6/20	Reverted to injured reserve	11/10/00	as COVID-19 replacement
1/21/20	Signed	9/9/20	Released from injured	11/16/20	Reverted to practice squad
Raymond, Da			reserve; injury settlement	12/12/20	Elevated from practice squad
11/3/20	Signed to practice squad	Taylor, Lane -			to active roster for gameday
12/26/20	Reverted to practice squad	9/22/20	Placed on injured reserve	12/14/20	Reverted to practice squad
Redmond, Wi		Taylor, Malik		Winslow, Rya	
3/27/20	Signed	1/21/20	Signed	12/26/20	Signed to practice squad
Roberts, Greg		Taylor, Patrick		Winn, Billy - D	
9/5/20	Released	4/29/20	Agreed to terms	9/16/20	Signed to practice squad
9/6/20	Signed to practice squad	9/5/20	Placed on reserve/non-	9/26/20	Elevated from practice squad
9/22/20	Released from practice squad		football injury		to active roster for gameday
Roberts, Seth	ı - WR	Turner, Malik	- WR	9/28/20	Reverted to practice squad
10/31/20	Signed to practice squad	8/12/20	Signed	10/5/20	Elevated from practice squad
Runyan, Jon	- G	9/5/20	Released		to active roster for gameday
6/5/20	Signed	Wagner, Rick	- T	10/6/20	Reverted to practice squad
Rush, Anthon	y - DL	3/17/20	Signed	10/24/20	Signed to active roster
11/30/20	Claimed off waivers from CHI			12/9/20	Placed on injured reserve





WEEK 1

Green Bay Packers 43, Minnesota Vikings 34 0 👄 U.S. Bank Stadium 🕞 Sep 13, 2020



K Clark K. Keke P. Smith

C Kirken

Z. Smith J. Alexander

D. Savage

Starters DE

23

DE OLB 91 II D

43 34 Green Bay Packers Minnesota Vikings

Mi	nne	esota Viki	ngs Sta	rteı	rs	Gr	een	Bay Pac	:kers St
OFFEN	SE		DEFENSE			OFFEN	SE		DEFE
WR	81	B. Johnson	LE	95	I. Odenigbo	WR	17	D. Adams	DE
LT	71	R. Reiff	NT	93	S. Stephen	TE	89	M. Lewis	NT
LG	78	D. Dozier	DT	94	J. Johnson	LT	69	D. Bakhtiari	DE
C	56	G. Bradbury	DE	90	J. Holmes	LG	62	L. Patrick	OLB
RG	65	P. Elflein	SLB	55	A. Barr	C	63	C. Linsley	ILB
RT	75	B. O'Neill	MLB	54	E. Kendricks	RG	65	L. Taylor	ILB
TE	82	K. Rudolph	WLB	50	E. Wilson	RT	74	E. Jenkins	OLB
WR	19	A. Thielen	CB	27	C. Dantzler	TE	81	J. Deguara	CB
QB	8	K. Cousins	CB	21	M. Hughes	WR	13	A. Lazard	CB
RB	33	D. Cook	S	22	H. Smith	QB	12	A. Rodgers	S
rn.	20	C Ham	FC	44	A Hamin	DD	22	A Janes	c

ch (52), Umpire: Tony Michalek (115), Down Judge: Mike Carr (63), Line Judge: Jeff Seeman (45), Field Judge: David Meslow (118), Side Judge: Don Willard (58), Back Judge: Perry

Scoring Drives

30011	ng Di	1463			
TEAM	QTR	TIME	SCORING PLAY	GB	MIN
Packers	1	07:27	M.Crosby 31 yd. Field Goal (13-63, 7:33)	3	0
Vikings	1	03:24	D.Cook 1 yd. run (D.Bailey kick) (8-75, 4:03)	3	7
Packers	2	11:39	K.Cousins sacked in end zone by J.Alexander for a Safety	5	7
Packers	2	08:08	M.Crosby 43 yd. Field Goal (8-31, 3:31)	8	7
Packers	2	00:39	D.Adams 24 yd. pass from A.Rodgers (M.Crosby kick) (11-60, 5:25)	15	7
Packers	2	00:14	M.Valdes-Scantling 45 yd. pass from A.Rodgers (M.Crosby kick) (2-45, 0:11)	22	7
Vikings	2	00:00	D.Bailey 35 yd. Field Goal (3-58, 0:14)	22	10
Packers	3	00:09	D.Adams 1 yd. pass from A.Rodgers (M.Crosby kick) (8-61, 4:11)	29	10
Vikings	4	13:53	A.Thielen 37 yd. pass from K.Cousins (D.Cook run) (4-77, 1:16)	29	18
Packers	4	10:02	A.Lazard 4 yd. pass from A.Rodgers (M.Crosby kick) (7-75, 3:51)	36	18
Vikings	4	07:55	D.Cook 3 yd. run (D.Cook run) (7-65, 2:07)	36	26
Packers	4	03:19	A.Jones 5 yd. run (M.Crosby kick) (8-75, 4:36)	43	26
Vikings	4	01:21	A.Thielen 19 yd. pass from K.Cousins (K.Cousins-A.Thielen pass) (9-75, 1:58)	43	34

PASSING

Kirk Cousins

TOTAL

Green Bay Packers ATT CP YDS SK/YD TD LG INT

Maruii nuuyers	44	32	304	U/U	4	40	U	127.3
TOTAL	44	32	364	0/0	4	45	0	127.5
RUSHING	A ⁻	TT	YDS	A	VG		LG	TD
Aaron Jones		16	66		4.1		15	1
Tyler Ervin		3	38	1:	2.7		21	0
Jamaal Williams		7	21		3.0		5	0
Allen Lazard		1	19	1	9.0		19	0
AJ Dillon		2	14		7.0		8	0
Aaron Rodgers		1	2		2.0		2	0
Tim Boyle		2	-2	-	1.0		-1	0
TOTAL	;	32	158		4.9		21	1
RECEIVING	N	0	YDS	A۱	/G		LG	TD
Davante Adams	1	4	156	11	.1		40	2
Marguez Valdes-Scantling		4	96	24	n		45t	1

63 15.8 38

10

12 12.0 12 0

6 6.0 6 0

2-2

2-2

11.4 45T 4

100.0

100 0

15 0

0

(31, 43)

TOP DEFENSE	TOT	SOLO	AST	SCK	YDS	INT
Christian Kirksey	12	6	6	0.0	0.0	0
Krys Barnes	6	4	2	0.0	0.0	0
Darnell Savage	5	3	2	0.0	0.0	0
FIFI D GOALS	FGI	M/FGA	PFR	CENT	RES	III TS

MINNEAPOLIS (AP) — Aaron Rodgers took full advantage of the young cornerbacks and the empty building in Minnesota, passing for 364 yards and four touchdowns to lead the Packers past the Vikings, 43-34. Davante Adams thrived all over the field with a franchise-record-tying 14 catches for 156 yards and two touchdowns. Marquez Valdes-Scantling and Allen Lazard each reached the end zone, too, as Green Bay had its way with a new-look Minnesota defense. Aaron Jones rushed for 66 yards and a touchdown for the Packers, who posted their highest score against the Vikings since a 44-31 victory at the Metrodome on Oct. 27, 2013. This was the most points Minnesota has allowed since coach Mike Zimmer was hired in 2014. Dalvin Cook rushed 12 times for 50 yards, two touchdowns and two two-point conversions. Adam Thielen caught six passes for 110 yards, two scores and another two-pointer, but Cousins underthrew him in the final minute of the first half, when Jaire Alexander, who also recorded a safety on an untouched cornerback blitz in the second quarter, made a bobbling interception.

Minnesota Vikings

Kirk Cousins	25 19	259 2	2/11 2	37 1	118.6
TOTAL	25 19	259 2	2/11 2	37 1	118.6
RUSHING	ATT	YDS	AVG	LG	TD
Dalvin Cook	12	50	4.2	12	2
Alexander Matticon	6	50	0.2	21	0

ATT CP YDS SK/YD TD LG INT

134 6 1 0

RECEIVING	NO	YDS	AVG	LG	TD
Adam Thielen	6	110	18.3	37t	2
Alexander Mattison	4	30	7.5	9	0
Bisi Johnson	3	56	18.7	29	0
Kyle Rudolph	2	28	14.0	22	0
Justin Jefferson	2	26	13.0	17	0
Irv Smith Jr.	1	11	11.0	11	0
Dalvin Cook	1	-2	-2.0	-2	0
TOTAL	10	250	49 C	27T	2

TOP DEFENSE	TOT	SOLO	AST	SCK	YDS	INT
Eric Kendricks	11	7	4	0.0	0.0	0
Anthony Harris	8	5	3	0.0	0.0	0
Holton Hill	7	7	0	0.0	0.0	0

FIELD GOALS	FGM/FGA	PERCENT	RESULTS
Dan Bailey	1-1	100.0	(35)
TOTAL	1-1	100.0	

Team Statistics	Packers	Vikings
First Downs	31	25
3rd Down Eff. (Made/Att/Pct)	6/11/55%	3/6/50%
4th Down Eff. (Made/Att/Pct)	1/2/50%	0/1/0%
Total Net Yards	522	382
Total Plays	76	49
Yards Per Play	6.9	7.8
Rushes/Net Yards	32/158	22/134
Net Passing	364	248
Pass Attempts/Completions	44/32	25/19
Had Intercepted	0	1
Sacked/Yards Lost	0/0	2/11
Punts/Average	1/40.0	2/40.0
Penalties/Yards	6/63	5/20
Fumbles/Lost	1/0	0/0
Possession Time	41:16	18:44

Allen Lazard

Aaron Jones

Tyler Ervin

TOTAL

Josiah Deguara

Mason Crosby

TOTAL

Jamaal Williams



WEEK 2 Detroit Lions 21, Green Bay Packers 42



ATT CP YDS SK/YD TD LG INT RTG

30 18 240 1/11 2 41 0 107.6

0 107.6

30 18 240 1/11 2 41

12 6.0 8

21 42

Detroit Lions Green Bay Packers

0 🕞 Lambeau Field 🕞 Sep 20, 2020

ATT CP YDS SK/YD TD LG INT RTG

Detroit Lions Starters

		•	_		
OFFENSE			DEFENS	E	
WR	11	M. Jones Jr.	DE	90	T. Flowers
WR	17	M. Hall	DT	71	D. Shelton
LT	68	T. Decker	DT	93	D. Hand
LG	76	O. Aboushi	LB	58	J. Collins Sr.
C	77	F. Ragnow	LB	40	J. Davis
RG	73	J. Jackson	LB	52	C. Jones
RT	65	T. Crosby	LB	51	J. Tavai
TE	88	T. Hockenson	CB	24	A. Oruwariye
TE	83	J. James	CB	30	J. Okudah
QB	9	M. Stafford	S	26	D. Harmon
DD	22	K Johnson	c	25	W. Harrie

Gr	een	Bay Pac	kers 5ta	rte	rs	
OFFENS	SE		DEFENSI			
WR	17	D. Adams	DE	94	D. Lowry	
TE	89	M. Lewis	NT	95	T. Lancaster	
LT	69	D. Bakhtiari	DE	96	K. Keke	
LG	74	E. Jenkins	OLB	91	P. Smith	
C	63	C. Linsley	ILB	58	C. Kirksey	
RG	62	L. Patrick	OLB	55	Z. Smith	
RT	71	R. Wagner	CB	23	J. Alexander	
TE	85	R. Tonyan	CB	20	K. King	
WR	13	A. Lazard	CB	39	C. Sullivan	
QB	12	A. Rodgers	S	31	A. Amos	
RB	33	A. Jones	S	26	D. Savage	

re: Fred Bryan (11), Down Judge: Mark Hittner (28), Line Judge: Tom Stephan (68), Field Judge: Joe Blubaugh (57), Side Judge: Michael Banks (72), Back Judge: Scott

Scoring Drives

TEAM	QTR	TIME	SCORING PLAY	DET	GB
Lions	1	10:33	K.Johnson 1 yd. run (M.Prater kick) (8-75, 4:27)	7	0
Packers	1	05:42	M.Crosby 43 yd. Field Goal (12-50, 4:51)	7	3
Lions	1	00:04	M.Jones 4 yd. pass from M.Stafford (M.Prater kick) (13-75, 5:38)	14	3
Packers	2	10:09	A.Jones 7 yd. pass from A.Rodgers (M.Crosby kick) (9-75, 4:55)	14	10
Packers	2	00:14	R.Tonyan 11 yd. pass from A.Rodgers (M.Crosby kick) (4-62, 0:46)	14	17
Packers	3	14:48	A.Jones 75 yd. run (M.Crosby kick) (1-75, 0:12)	14	24
Packers	3	08:32	C.Sullivan 7 yd. interception return (M.Crosby kick)	14	31
Packers	3	01:32	M.Crosby 35 yd. Field Goal (12-69, 6:01)	14	34
Lions	4	13:00	M.Hall 24 yd. pass from M.Stafford (M.Prater kick) (8-75, 3:32)	21	34
Packers	4	07:59	A.Jones 14 yd. run (J.Williams run) (7-74, 5:01)	21	42

Detroit Lions

Matthew Stafford	33	20	244	4/26	2 36	- 1	91.0
TOTAL	33	20	244	4/26	2 36	1	91.0
RUSHING	A	TT	YDS	AV	G L	G	TD
Adrian Peterson		7	41	5.	9 2	5	(
Kerryon Johnson		8	32	4.	0	8	- 1
D'Andre Swift		5	12	2.	4	5	(
Matthew Stafford		1	4	4.	0	4	(
TOTAL		21	89	4.	2 2	5	- 1
RECEIVING	N	0	YDS	AVO	ì L	G	TD
D'Andre Swift		5	60	12.0) 1	7	(
T.J. Hockenson		4	62	15.	5 2	9	(
Marvin Jones Jr.		4	23	5.8	3	8	- 1
Quintez Cephus		3	54	18.0) 3	6	(
Danny Amendola		2	21	10.5	5 1	3	(
Marvin Hall		1	24	24.0) 24	1t	- 1
Jamal Agnew		1	0	0.0)	0	(
TOTAL	2	20	244	12.2	2 3	6	2

Jamaai Williams
AJ Dillon
Aaron Rodgers
Tim Boyle
TOTAL

Aaron Rodgers

TOTAL

RUSHING

Aaron Jones

Green Bay Packers

TOTAL	35	259	7.4	75T	2
RECEIVING	NO	YDS	AVG	LG	TD
Aaron Jones	4	68	17.0	30	1
Marquez Valdes-Scantling	3	64	21.3	41	0
Allen Lazard	3	45	15.0	25	0
Davante Adams	3	36	12.0	17	0
Robert Tonyan	2	25	12.5	14	1
Marcedes Lewis	1	4	4.0	4	0
Tyler Ervin	1	4	4.0	4	0
Aaron Rodgers	1	-6	-6.0	-6	0
TOTAL	18	240	13.3	41	2

ATT YNS AVG I G

18 168 9.3 75t 2 0

8 63 79 18 3.4 12 0

TOP DEFENSE	TOT	SOLO	AST	SCK	YDS	INT
Jeff Okudah	7	7	0	0.0	0.0	0
Jahlani Tavai	6	3	3	0.0	0.0	0
Danny Shelton	5	2	3	0.0	0.0	0
FIELD GOALS	FGI	VI/FGA	PER	CENT	RES	ULTS
Matt Prater		0-1		0.0	5	7WR

TOP DEFENSE	TOT	SOLO	AST	SCK	YDS	IN
Christian Kirksey	12	10	2	0.0	0.0	(
Darnell Savage	4	2	2	0.0	0.0	(
Jaire Alexander	4	3	- 1	0.0	0.0	(

FIELD GOALS	FGM/FGA	PERCENT	RESULTS
Matt Prater	0-1	0.0	57WR
TOTAL	0-1	0.0	

FIELD GOALS	FGM/FGA	PERCENT	RESULTS
Mason Crosby	2-2	100.0	(43, 35)
TOTAL	2.2	100 0	

GREEN BAY, Wis. (AP) -- Aaron Jones rushed for a career-high 168 yards and scored three touchdowns, including a 75-yard breakaway, as the Green Bay Packers rallied from an early 11-point deficit to beat the Detroit Lions, Bay Prackers railled from an early 11-point delicit to be dar the Detroit Lions, 42-21, on Stunday, Jones also had a team-high 68 yards receiving on four catches as the Packers (2-0) won their home opener for an eighth consecutive year and improved to 8-0 against NFC North foes during coach Matt LaFleur's tenure. Jones had a 14-yard touchdown run to go along with his 75-yarder. Rodgers was 18 of 30 for 240 yards with touchdown passes to Jones and Robert Tonyan. After winning, 43-34, at Minnesota last week, the Packers are the eighth team in the Super Bowl era to score at least 40 points in each of their first two games. The last two teams to accomplish that feat -- New Orleans in 2009 and Denver on 2013 -- went on to reach the Super Bowl. Green Bay took the lead for good, 17-14, on Rodgers' 11-yard pass to Tonyan with 14 seconds left in the second quarter. Jones then raced through a hole on the right side and scored on the Packers' first play from scrimmage in the second half. Jones' 75-yard burst was the longest touchdown run by a Packer since Ahman Green had a 90-yarder against Dallas in 2004. The Packers extended the lead to 31-14 later in the third quarter when Rashan Gary pressured Matthew Stafford into throwing an interception that Chandon Sullivan returned for a 7-yard touchdown.

Team Statistics	Lions	Packers
First Downs	19	26
3rd Down Eff. (Made/Att/Pct)	6/12/50%	6/12/50%
4th Down Eff. (Made/Att/Pct)	0/1/0%	1/1/100%
Total Net Yards	307	488
Total Plays	58	66
Yards Per Play	5.3	7.4
Rushes/Net Yards	21/89	35/259
Net Passing	218	229
Pass Attempts/Completions	33/20	30/18
Had Intercepted	1	0
Sacked/Yards Lost	4/26	1/11
Punts/Average	5/54.2	3/42.7
Penalties/Yards	7/70	8/60
Fumbles/Lost	0/0	0/0
Possession Time	25:14	34:46



New Orleans Saints

WEEK 3

Green Bay Packers 37, New Orleans Saints 30 0 Mercedes-Benz Superdome Sep 27, 2020



37 30

Green Bay Packers 10 14

New	Orleans	Saints	Starters

OFFER	ISE		DEFEN	SE		
WR	10	T. Smith	DE	91	T. Hendrickson	
G	75	A. Peat	DE	94	C. Jordan	
С	62	N. Easton	DT	90	M. Brown	
C	78	E. McCoy	DT	98	S. Rankins	
TE	89	J. Hill	LB	47	A. Anzalone	
T	71	R. Ramczyk	LB	56	D. Davis	
T	72	T. Armstead	CB	20	J. Jenkins	
QB	7	T. Hill	CB	23	M. Lattimore	
QB	9	D. Brees	S	27	M. Jenkins	
DD.	20	I Marrows .	c	42	M MGEomo	

Green Bay Packers Starters

_		a, . aoo			•	
OFFEN	ISE		DEFENS	E		
WR	83	M. Valdes-Scantling	DE	94	D. Lowry	
TE	89	M. Lewis	NT	95	T. Lancaster	
LT	69	D. Bakhtiari	OLB	52	R. Gary	
LG	74	E. Jenkins	OLB	91	P. Smith	
C	63	C. Linsley	ILB	58	C. Kirksey	
RG	62	L. Patrick	ILB	51	K. Barnes	
RT	77	B. Turner	OLB	55	Z. Smith	
TE	85	R. Tonyan	CB	23	J. Alexander	
WR	13	A. Lazard	CB	20	K. King	
QB	12	A. Rodgers	S	31	A. Amos	
DD	22	A longe	c	26	D. Courses	

Scoring Drives

000111	19 0111				
TEAM	QTR	TIME	SCORING PLAY	GB	NO
Packers	1	07:30	M.Crosby 52 yd. Field Goal (10-35, 5:38)	3	0
Saints	1	05:07	A.Kamara 11 yd. pass from D.Brees (W.Lutz kick) (4-77, 2:23)	3	7
Packers	2	14:12	M.Crosby 33 yd. Field Goal (12-60, 5:55)	6	7
Packers	2	10:32	A.Lazard 5 yd. pass from A.Rodgers (M.Crosby kick) (3-50, 1:27)	13	7
Saints	2	04:28	W.Lutz 45 yd. Field Goal (11-49, 6:04)	13	10
Saints	2	00:06	E.Sanders 10 yd. pass from D.Brees (W.Lutz kick) (11-61, 2:34)	13	17
Packers	3	12:58	A.Jones 1 yd. run (M.Crosby kick) (7-75, 2:02)	20	17
Saints	3	05:55	W.Lutz 35 yd. Field Goal (12-58, 7:03)	20	20
Packers	3	02:17	M.Lewis 18 yd. pass from A.Rodgers (M.Crosby kick) (6-75, 3:38)	27	20
Saints	3	00:33	A.Kamara 52 yd. pass from D.Brees (W.Lutz kick) (3-75, 1:44)	27	27
Packers	4	08:47	M.Crosby 49 yd. Field Goal (7-26, 3:32)	30	27
Packers	4	02:00	R.Tonyan 1 yd. pass from A.Rodgers (M.Crosby kick) (7-64, 4:36)	37	27
Saints	4	00:32	W.Lutz 34 yd. Field Goal (9-59, 1:28)	37	30

INT

Green Bay Packers ATT CP YDS SK/YD TD LG INT RTG

PASSING

TOP DEFENSE

Ty Summers

Aaron Rougers	32 Z	283	1/12 3	/2 U	124.9
TOTAL	32 2	283	1/12 3	72 0	124.9
RUSHING	ATT	YDS	AVG	LG	TD
Aaron Jones	16	69	4.3	19	1
Jamaal Williams	6	14	2.3	6	0
Aaron Rodgers	2	12	6.0	13	0
Tyler Ervin	1	5	5.0	5	0
Allen Lazard	1	-2	-2.0	-2	0
TOTAL	26	98	3.8	19	1
RECEIVING	NO	YDS	AVG	LG	TD
Allen Lazard	6	146	24.3	72	1
Robert Tonyan	5	50	10.0	16	1
Jace Sternberger	3	36	12.0	23	0
Aaron Jones	2	17	8.5	12	0
Tyler Ervin	2	8	4.0	5	0
Marcedes Lewis	1	18	18.0	18t	1
Marquez Valdes-Scantling	1	5	5.0	5	0
Jamaal Williams	1	3	3.0	3	0
TOTAL	21	283	13.5	72	3

Niya Darrica	0	0		0.0	0.0	U
Darnell Savage	7	5	2	0.0	0.0	0
FIELD GOALS	FGM/FG	iΑ	PERCE	NT	RESU	LTS
Mason Crosby	3	-3	100	0.0	(52, 33,	49)
TOTAL	3	-3	100	1.0		

SOLO AST

SCK YDS

0.0 0.0

NEW ORLEANS (AP) — Aaron Rodgers passed for 283 yards and three touchdowns, and the Packers scored 10 points in the final nine minutes to pull out a 37-30 victory over the New Orleans Saints on Sunday night. With receiver Davante Adams unable to play because of a hamstring injury, Rodgers nonetheless found ways to attack New Orleans (1-2) with a variety of passes, short and long. Allen Lazard caught six passes for 146 yards for Green Bay (3-0), including gains of 48 and 72 yards on throws deep downfield that each set up touchdowns. Saints running back Alvin Kamara built on a sensational start to the season, gaining 197 yards from scrimmage and scoring twice on short passes from Drew Brees, with shifty, tackle-slipping runs after the catch. The game featured a quick sequence of defensive highlights while the game was tied at 27 early in the fourth quarter. Just two plays after Malcolm Jenkins and Marshon Lattimore combined to stop running back Aaron Jones short on fourth-and-1, Za'Darius Smith stripped Taysom Hill on a read-option run and recovered the fumble to give Green Bay possession again near midfield. The Packers parlayed the turnover into a go-ahead, 49-yard field goal by Mason Crosby with 8:47 to play.

New Orlea	ns Saints							
PASSING	ATT	CP	YDS	SK/YD	TD	LG	INT	RTG

TOTAL 36 29 288 2/13 3 52 0 127	.8
	.8
RUSHING ATT YDS AVG LG	TD
Latavius Murray 12 58 4.8 10	0
Alvin Kamara 6 58 9.7 49	0
Taysom Hill 2 6 3.0 8	0
TOTAL 20 122 6.1 49	0

RECEIVING	NO	YDS	AVG	LG	TD
Alvin Kamara	13	139	10.7	52t	2
Emmanuel Sanders	4	56	14.0	18	- 1
Tre'Quan Smith	4	42	10.5	19	0
Jared Cook	2	21	10.5	13	0
Adam Trautman	2	17	8.5	10	0
Deonte Harris	2	5	2.5	3	0
Latavius Murray	1	7	7.0	7	0
Taysom Hill	1	1	1.0	1	0
TOTAL	29	288	9.9	52T	3

TOP DEFENSE	TOT	SOLO	AST	SCK	YDS	IN
Malcolm Jenkins	9	7	2	0.0	0.0	
C.J. Gardner-Johnson	7	6	1	0.0	0.0	-
Demario Davis	7	6	1	1.0	12 0	

FIELD GOALS	FGM/FGA	PERCENT	RESULTS
Wil Lutz	3-3	100.0	(45, 35, 34)
TOTAL	3-3	100.0	

Team Statistics	Packers	Saints
First Downs	24	21
3rd Down Eff. (Made/Att/Pct)	5/11/45%	5/11/45%
4th Down Eff. (Made/Att/Pct)	1/2/50%	1/1/100%
Total Net Yards	369	397
Total Plays	59	58
Yards Per Play	6.3	6.8
Rushes/Net Yards	26/98	20/122
Net Passing	271	275
Pass Attempts/Completions	32/21	36/29
Had Intercepted	0	0
Sacked/Yards Lost	1/12	2/13
Punts/Average	1/38.0	3/38.3
Penalties/Yards	2/10	8/83
Fumbles/Lost	0/0	3/1
Possession Time	31:40	28:20



WEEK 4 Atlanta Falcons 16, Green Bay Packers 30 0 🕞 Lambeau Field 🕞 Oct 5, 2020



16

Atlanta Falcons

Green Bay Packers

Atlanta Falcons Starters

OFFEN:	SE		DEFENS	E		
WR	11	J. Jones	DE	56	D. Fowler Jr.	
WR	18	C. Ridley	DE	55	S. Means	
G	77	J. Carpenter	DT	96	T. Davison	
G	63	C. Lindstrom	DT	97	G. Jarrett	
C	51	A. Mack	LB	54	F. Oluokun	
TE	88	L. Stocker	LB	45	D. Jones	
T	70	J. Matthews	LB	43	M. Walker	
T	76	K. McGary	CB	26	I. Oliver	
QB	2	M. Ryan	CB	20	K. Sheffield	
RB	21	T. Gurley II	S	32	J. Hawkins	
FB	40	K. Smith	S	27	D. Kazee	

Green Bay Packers Starters

	,,,,,,,,,,,,,,,,,,,,,,,,,,,,,,,,,,,,,,,			•.•	
OFFENSE			DEFENSI		
WR	86	M. Taylor	DE	94	D. Lowry
LT	69	D. Bakhtiari	NT	95	T. Lancaster
LG	74	E. Jenkins	DE	96	K. Keke
C	63	C. Linsley	OLB	91	P. Smith
RG	62	L. Patrick	ILB	51	K. Barnes
RT	77	B. Turner	ILB	44	T. Summers
TE	85	R. Tonyan	OLB	55	Z. Smith
WR	83	M. Valdes-Scantling	CB	23	J. Alexander
QB	12	A. Rodgers	CB	20	K. King
RB	33	A. Jones	S	31	A. Amos
DD	20	I Williams	c	26	D Causes

Scoring Drives

TEAM	QTR	TIME	SCORING PLAY	ATL	GB
Packers	1	10:01	A.Jones 6 yd. pass from A.Rodgers (M.Crosby kick) (7-73, 3:32)	0	7
Falcons	2	07:38	E.Fry 23 yd. Field Goal (20-94,10:36)	3	7
Packers	2	02:28	R.Tonyan 19 yd. pass from A.Rodgers (kick failed, wl) (11-75, 5:10)	3	13
Packers	2	00:46	R.Tonyan 8 yd. pass from A.Rodgers (M.Crosby kick) (7-50, 0:51)	3	20
Falcons	3	07:20	T.Gurley 5 yd. run (kick failed, wr) (8-67, 4:22)	9	20
Packers	3	05:18	R.Tonyan 21 yd. pass from A.Rodgers (M.Crosby kick) (4-51, 2:02)	9	27
Falcons	4	12:52	T.Gurley 3 yd. run (E.Fry kick) (13-75, 7:26)	16	27
Packers	4	05:55	M.Crosby 48 yd. Field Goal (10-45, 6:57)	16	30

Atlanta Falcons

Atlanta Falcons								
PASSING	ATT	CP	YDS	SK/YD	TD	LG	INT	RTG
Matt Ryan	39	28	285	4/36	0	21	0	92.4
TOTAL	39	28	285	4/36	0	21	0	92.4
RUSHING	F	TT	YI	os i	AVG		LG	TD
Todd Gurley II		16		57	3.6		13	2
Brian Hill		4		10	2.5		6	0
Matt Ryan		2		10	5.0		6	0
Ito Smith		2		3	1.5		3	0
Russell Gage		1		-2	-2.0		-2	0
TOTAL		25		78	3.1		13	2
RECEIVING	- 1	10	YD	S I	AVG		LG	TD
Olamide Zaccheaus		8	8	6 1	8.01		16	0
Hayden Hurst		4	5	1 1	12.8		18	0
Julio Jones		4	3	2	8.0		19	0
Christian Blake		3	4	7 1	15.7		21	0
Ito Smith		3	2	4	8.0		11	0
Russell Gage		2	2	2 1	11.0		13	0
Brian Hill		2	1	3	6.5		9	0
Todd Gurley II		1		6	6.0		6	0
Keith Smith		1		4	4.0		4	0
TOTAL		28	28	5 1	0.2		21	0

Green	Bay	Pac	ke	re

PASSING	ATT	CP	YDS	SK/YD	TD	LG	INT	RTG
Aaron Rodgers	33	27	327	1/12	4	29	0	147.5
TOTAL	33	27	327	1/12	4	29	0	147.5
RUSHING	1	ATT	Y	DS	AVG		LG	TD
Aaron Jones		15		71	4.7		23	0
Jamaal Williams		8		10	1.3		5	0
Aaron Rodgers		1		5	5.0		5	0
AJ Dillon		1		3	3.0		3	0
Tim Boyle		1		-1	-1.0		-1	0
TOTAL		26		88	3.4		23	0
RECEIVING		NO	YE	S	AVG		LG	TD
Jamaal Williams		8		95	11.9		29	0
Robert Tonyan		6		98	16.3		27	3
Aaron Jones		5		40	8.0		23	- 1
Marquez Valdes-Scantling		4		45	11.3		17	0
Darrius Shepherd		2	- :	21	10.5		19	0
Malik Taylor		1	- :	20	20.0		20	0
Tyler Ervin		1		8	8.0		8	0
TOTAL		27	3	27	12.1		29	4

TOP DEFENSE	TOT	SOLO	AST	SCK	YDS	INT
Deion Jones	8	6	2	0.0	0.0	0
Foyesade Oluokun	8	5	3	0.0	0.0	0
Kendall Sheffield	6	6	0	0.0	0.0	0

FIELD GOALS	FGM/FGA	PERCENT	RESULTS
Elliott Fry	1-1	100.0	(23)
TOTAL	1.1	100.0	

TOP DEFENSE	TOT	SOLO	AST	SCK	YDS	INT
Za'Darius Smith	8	6	2	3.0	25.0	0
Raven Greene	7	4	3	1.0	11.0	0
Ty Summers	7	6	1	0.0	0.0	0

FIELD GOALS	FGM/FGA	PERCENT	RESULTS
Mason Crosby	1-1	100.0	(48
TOTAL	1-1	100.0	

GREEN BAY, Wis. (AP) — Tight End Robert Tonyan caught three of Aaron Rodgers' four touchdown passes, Za'Darius Smith recorded three sacks and the Packers remained unbeaten with a 30-16 victory over the winless Atlanta Falcons on Monday night. The Packers (4-0) have opened a season by scoring at least 30 points in four straight games for the first time in franchise history. Star receiver Davante Adams sat out a second straight game with a hamstring injury, receiver Allen Lazard is on injured reserve with a core problem, and a knee injury sidelined veteran tight end Marcedes Lewis. Yet that didn't slow down Rodgers, who capitalized on Atlanta's depleted secondary to finish 27 of 33 for 327 yards and four touchdowns. Tonyan had touchdown receptions of 19 and 8 yards to cap the Packers' final two first-half possessions before adding a 21-yard touchdown reception midway through the third quarter. Todd Gurley's two touchdown runs couldn't stop the Falcons from their first 0-4 start since 1999. Atlanta already was playing without safeties Ricardo Allen (elbow) and Keanu Neal (hamstring) as well as cornerback A.J. Terrell (COVID-19 reserve). That beleaguered secondary took more hits when Damontae Kazee got carted off the field and Jaylinn Hawkins left with a concussion in the second quarter. Green Bay capitalized by scoring touchdowns on three of its four first-half possessions to build a 20-3 halftime lead. The Packers' other first-half series ended less than a yard away from the end zone when Deion Jones stuffed Jamaal Williams on fourth-and-goal.

Team Statistics	Falcons	Packers
First Downs	24	22
3rd Down Eff. (Made/Att/Pct)	3/12/25%	6/11/55%
4th Down Eff. (Made/Att/Pct)	2/4/50%	1/2/50%
Total Net Yards	327	403
Total Plays	68	60
Yards Per Play	4.8	6.7
Rushes/Net Yards	25/78	26/88
Net Passing	249	315
Pass Attempts/Completions	39/28	33/27
Had Intercepted	0	0
Sacked/Yards Lost	4/36	1/12
Punts/Average	3/40.7	2/40.5
Penalties/Yards	3/23	3/30
Fumbles/Lost	0/0	0/0
Possession Time	30:22	29:38



WEEK 6

Green Bay Packers 10, Tampa Bay Buccaneers 38 15,540 Raymond James Stadium Coct 18, 2020



10 38

Green Bay Packers Tampa Bay Buccaneers ...

Tampa Bay Buccaneers Starters

OFFENS	E		DEFEN	SE	
WR	13	M. Evans	DL	92	W. Gholston
WR	14	C. Godwin	DL	56	R. Nuñez-Roches
WR	18	T. Johnson	DL	93	N. Suh
G	65	A. Cappa	CB	24	C. Davis III
G	74	A. Marpet	CB	23	S. Murphy-Bunting
C	66	R. Jensen	S	31	A. Winfield Jr.
TE	87	R. Gronkowski	S	33	J. Whitehead
T	76	D. Smith			
T	78	T. Wirfs			
QB	12	T. Brady			
RB	27	R. Jones II			

Green Bay Packers Starters

28

_		a, . aoo			_	
OFFEN	ISE		DEFENS	Ε		
WR	17	D. Adams	DE	94	D. Lowry	
TE	89	M. Lewis	NT	97	K. Clark	
LT	69	D. Bakhtiari	DE	96	K. Keke	
LG	74	E. Jenkins	OLB	91	P. Smith	
C	63	C. Linsley	ILB	51	K. Barnes	
RG	62	L. Patrick	OLB	55	Z. Smith	
RT	77	B. Turner	CB	23	J. Alexander	
TE	85	R. Tonyan	CB	37	J. Jackson	
WR	83	M. Valdes-Scantling	CB	39	C. Sullivan	
QB	12	A. Rodgers	S	31	A. Amos	
DD	22	A James		0.0	D. Courses	

10

Scoring Drives

TEAM	QTR	TIME	SCORING PLAY	GB	TB
Packers	1	10:27	M.Crosby 39 yd. Field Goal (10-54, 4:33)	3	0
Packers	1	00:48	A.Jones 1 yd. run (M.Crosby kick) (11-80, 7:32)	10	0
Buccaneers	2	12:42	J.Dean 32 yd. interception return (R.Succop kick)	10	7
Buccaneers	2	11:02	R.Jones 2 yd. run (R.Succop kick) (1-2, 0:03)	10	14
Buccaneers	2	04:35	T.Johnson 7 yd. pass from T.Brady (R.Succop kick) (11-65, 6:05)	10	21
Buccaneers	2	01:02	R.Gronkowski 12 yd. pass from T.Brady (R.Succop kick) (7-62, 1:40)	10	28
Buccaneers	3	12:14	R.Succop 50 yd. Field Goal (6-43, 2:46)	10	31
Buccaneers	3	02:40	R.Jones 1 yd. run (R.Succop kick) (7-85, 2:47)	10	38

Green Bay Packers ATT CP YDS SK/YD TD LG INT RTG

Aaron Rodgers

Mason Crosby

TOTAL

Tim Boyle	0	0	0	1/11	0	0	0.0
TOTAL	35	16	160	5/53	0 2	0	2 35.4
RUSHING	A	TT	YDS	AV	G	LG	TD
Jamaal Williams		4	34	8	.5	25	0
AJ Dillon		5	31	6	.2	20	0
Aaron Jones		10	15	1	.5	7	1
Aaron Rodgers		2	14	7	.0	8	0
TOTAL		21	94	4	.5	25	1
RECEIVING	N	10	YDS	AV	G	LG	TD
Davante Adams		6	61	10	.2	18	0
Marquez Valdes-Scantling		3	32	10	.7	15	0
Aaron Jones		3	26	8	.7	20	0
Robert Tonyan		3	25	8	.3	-11	0
Darrius Shepherd		1	16	16	.0	16	0
TOTAL		16	160	10.	.0	20	0

35 16 160 4/42 0 20 2 35.4

100.0

100.0

(39)

Tampa	Bay	y Buccaneers							
PASSING		ATT	CP	YDS	SK/YD	TD	LG	INT	RTG

i Addina	AII	O.	100	OIL/ I D	10	Lu		mu
Tom Brady	27	17	166	0/0	2	31	0	104.9
Blaine Gabbert	- 1	0	0	0/0	0	0	0	39.6
TOTAL	28	17	166	0/0	2	31	0	101.2
RUSHING	- 1	lΤΤ	YI	os	AVG		LG	TD
Ronald Jones II		23		13	4.9		25	2
Ke'Shawn Vaughn		5		42	8.4		19	0
Blaine Gabbert		3		2	0.7		2	0
LeSean McCoy		4		1	0.3		2	0
TOTAL		35	1	58	4.5		25	2
RECEIVING	- 1	00	YD		AVG		LG	TD
Rob Gronkowski		5	7	78	15.6		31	1
Chris Godwin		5	4	18	9.6		25	0
Ronald Jones II		2		8	4.0		6	0
Mike Evans		1	- 1	0	10.0		10	0
Tyler Johnson		1		7	7.0		7t	1
LeSean McCoy		1		6	6.0		6	0
Scotty Miller		1		6	6.0		6	0
Cameron Brate		1		3	3.0		3	0
TOTAL		17	16	66	9.8		31	2
TOP DEFENSE	T0	T	SOLO	AST	SC	CK	YDS	INT
Devin White	1	0	9	- 1	- 1	.0	11.0	0
Lavonte David		8	6	2	1	.5	15.0	0
Carlton Davis III		6	5	- 1	0	.0	0.0	0

TOP DEFENSE	TOT	SOLO	AST	SCK	YDS	INT
Krys Barnes	10	7	3	0.0	0.0	(
Josh Jackson	6	5	1	0.0	0.0	(
Kingsley Keke	6	0	6	0.0	0.0	(
FIELD GOALS	FGI	W/FGA	PER	CENT	RES	ULTS

TAMPA, Fla. (AP) - A stingy Buccaneers defense turned a rare meeting

1-1

between Tom Brady and Aaron Rodgers into a mismatch. Brady outplayed
Rodgers, however a young Bucs secondary was equally impressive in setting
the tone for a 38-10 rout of the previously unbeaten Packers, who unraveled
after taking a 10-0 lead thanks to a Mason Crosby field goal and Aaron Jones
rushing touchdown and limiting Tampa Bay to just five offensive plays in the
first quarter. Rodgers threw two interceptions — Green Bay's first turnovers
of the season — within a three-pass span of the second quarter to turn the
10-point lead into a 14-10 deficit. Cornerback Jamel Dean returned the first
pick 32 yards for a touchdown, while safety Mike Edwards ran the other back
38 yards to the Packers 2 to set up another TD. Brady got his favorite target
from his days with the Patriots into the mix, throwing a 12-yard touchdown
pass to Rob Gronkowski for a 28-10 halftime lead. Brady also threw a 7-yard
TD pass to rookie Tyler Johnson and Ronald Jones rushed for 113 yards and
a pair of TDs for Tampa Bay, which didn't turn the ball over, allow a sack or
commit a single penalty after being flagged 11 times in a one-point loss to
Chicago in its previous game. Both of Rodgers' interceptions — his first with
multiple picks since throwing three in a loss to Carolina on Dec. 17, 2017 —
came on throws intended for Davante Adams, who had a team-leading six

came on throws intended for Davanite Adams, who note a team-leading six catches for 61 yards in his return from a hamstring injury that sidelined him two games. Rodgers finished 16 of 35 for 160 yards and no touchdowns after completing 70.5 percent of his passes and throwing for 13 TDs and no interceptions in Green Bay's first four games.

FIELD GOALS	FGM/FGA	PERCENT	RESULT
Ryan Succop	1-1	100.0	(50
TOTAL	1-1	100.0	

Team Statistics	Packers Bu	ccaneers
First Downs	13	21
3rd Down Eff. (Made/Att/Pct)	7/17/41%	5/12/42%
4th Down Eff. (Made/Att/Pct)	0/0/0%	0/0/0%
Total Net Yards	201	324
Total Plays	61	63
Yards Per Play	3.3	5.1
Rushes/Net Yards	21/94	35/158
Net Passing	107	166
Pass Attempts/Completions	35/16	28/17
Had Intercepted	2	0
Sacked/Yards Lost	5/53	0/0
Punts/Average	7/46.4	5/38.4
Penalties/Yards	6/76	0/0
Fumbles/Lost	1/0	0/0
Possession Time	31:37	28:23



Green Bay Packers

Houston Texans ...

WEEK 7

Green Bay Packers 35, Houston Texans 20
12,618 NRG Stadium Houston, Texas Cot 25, 2020



20

35 20

Harratan	T	Startors

OFFEN	OFFENSE			DEFENSE				
C	73	Z. Fulton	DT	96	P. Hall			
C	66	N. Martin	DT	92	B. Dunn			
TE	87	D. Fells	DE	91	C. Watkins			
TE	85	P. Brown	DE	99	J. Watt			
QB	4	D. Watson	CB	26	V. Hargreaves III			
RB	31	D. Johnson	CB	21	B. Roby			
WR	13	B. Cooks	S	23	E. Murray			
WR	15	W. Fuller V	S	20	J. Reid			

Green Bay Packers Starters

OFFEN	SE		DEFENS	E		
WR	17	D. Adams	DE	94	D. Lowry	
TE	89	M. Lewis	NT	97	K. Clark	
LT	77	B. Turner	OLB	91	P. Smith	
LG	74	E. Jenkins	ILB	51	K. Barnes	
С	63	C. Linsley	ILB	54	K. Martin	
RG	62	L. Patrick	OLB	55	Z. Smith	
RT	71	R. Wagner	CB	23	J. Alexander	
TE	85	R. Tonyan	CB	37	J. Jackson	
WR	83	M. Valdes-Scantling	CB	39	C. Sullivan	
QB	12	A. Rodgers	S	31	A. Amos	
DD.	20	I Millianna	c	oc.	W Dadmand	

OFFICIALS: Releree: Clay Martin (19), Umpire: Tony Michalek (115), Down Judge: Derick Bowers (74), Field Judge: Mike Weatherford (116), Side Judge: Eugene Hall (103), Back Judge: Steve Patrick (17), Replay Assistant: Kevin Stine, Replay Assistant: Younda Levis

Scoring Drives

TEAM	QTR	TIME	SCORING PLAY	GB	HOU
Packers	1	09:21	D.Adams 3 yd. pass from A.Rodgers (M.Crosby kick) (10-75, 5:39)	7	0
Packers	2	13:33	J.Sternberger 3 yd. pass from A.Rodgers (M.Crosby kick) (9-88, 4:37)	14	0
Packers	2	00:14	M.Taylor 1 yd. pass from A.Rodgers (M.Crosby kick) (9-69, 2:24)	21	0
Texans	3	08:55	Da.Johnson 3 yd. pass from D.Watson (K.Fairbairn kick) (11-75, 6:05)	21	7
Packers	3	04:44	D.Adams 45 yd. pass from A.Rodgers (M.Crosby kick) (8-75, 4:11)	28	7
Texans	4	14:12	K.Fairbairn 38 yd. Field Goal (7-47, 3:36)	28	10
Texans	4	09:56	K.Fairbairn 29 yd. Field Goal (7-11, 2:12)	28	13
Packers	4	03:40	J.Williams 1 yd. run (M.Crosby kick) (7-46, 3:18)	35	13
Texans	4	01:33	W.Fuller 6 yd. pass from D.Watson (K.Fairbairn kick) (9-75, 2:07)	35	20

Green Bay Packers

PASSING	ATT	CP	YDS	SK/Y	D T	D LO	INT	RTG
Aaron Rodgers	34	23	283	0	0	4 45	5 0	132.4
TOTAL	34	23	283	0	0	4 4	5 0	132.4
RUSHING	ı	ATT	Υ	DS	ΑV	G	LG	TD
Jamaal Williams		19		77	4	.1	13	1
AJ Dillon		5		11	2	.2	5	0
Marquez Valdes-Scantling		1		9	9	.0	9	0
Tim Boyle		2		-1	-0	.5	0	0
TOTAL		27		96	3	6	13	1
RECEIVING		10	YD	S	AV	ì	LG	TD
Davante Adams		13	19	16	15.	1	45t	2
Jamaal Williams		4	3	7	9.	3	17	0
Robert Tonyan		2	3	12	16.)	31	0
Malik Taylor		2		6	3.	0	5	1
Marcedes Lewis		1		9	9.	0	9	0
Jace Sternberger		1		3	3.)	3t	1
TOTAL		23	28	13	12.	3	45T	4
TOP DEFENSE	TO	T	SOLO	AS	T	SCK	YDS	INT
Krys Barnes		8	4		4	1.0	5.0	0
Raven Greene		7	5		2	0.0	0.0	0
Adrian Amos		6	5		1	1.0	12.0	0

Houston	Texans								
PASSING		ATT	CP	YDS	SK/YD	TD	LG	INT	RTG
Deshaun Watson		39	29	309	3/23	2	30	0	114.2
TOTAL		39	29	309	3/23	2	30	0	114.2
RUSHING			ATT	Υ	DS	AVG		LG	TD
David Johnson			14		42	3.0		13	0
Deshaun Watson			7		38	5.4		14	0
Duke Johnson			-1		-1	-1.0		-1	0
TOTAL			22		79	3.6		14	0
RECEIVING		- 1	NO	YI	S	AVG		LG	TD
Randall Cobb			8		95	11.9		28	0
Brandin Cooks			7	-	60	8.6		12	0
Duke Johnson			5		43	8.6		30	0
David Johnson			4		42	10.5		16	1
Will Fuller V			3		35	11.7		24	1
Kenny Stills			2		34	17.0		18	0
TOTAL			29	3	09	10.7		30	2
TOP DEFENSE		T0	Т	SOLO	AST	SI	CK	YDS	INT
Zach Cunningham		1	1	4	7	0	0.0	0.0	0
Tyrell Adams		- 1	0	5	5	0	0.0	0.0	0
Eric Murray			6	4	2	C	0.0	0.0	0
FIFI D GOALS		Fſ	SM/F	GΔ	PERCI	NT		RF	SHIE

FIELD GOALS FGM/FGA PERCENT RESULTS
NO Field Goals

HOUSTON (AP) — Aaron Rodgers threw for 283 yards and four touchdowns to lead the Packers to a 35-20 victory over the Texans. Rodgers played a near-flawless game and tied his season high for TD passes, despite being without leading rusher Aaron Jones and left tackle David Bakhtlair. Green Bay's strong day on offense was aided by a career-high 196 yards receiving by Davante Adams, who had touchdown receptions of 3 and 45 yards. The Packers took an early lead when Adams grabbed a 3-yard touchdown reception on the first possession. They made it 14-0 when Jace Sternberger caught a 3-yard To pass early in the second quarter, a play that was set up by a 36-yard reception by Adams two playe seriler. Malik Taylor scored his first career touchdown on a 1-yard reception late in the second quarter that put the Packers up 21-0 at halfitime. The Texans finally got on the board when Watson threw a 3-yard pass to Johnson to cut the lead to 21-7 early in the third quarter, but Green Bay pushed its advantage to 21 again later in the third when Adams got in front of the defense to grab a 45-yard reception. It marked the second game for Adams this season with at least 150 yards receiving and two touchdowns, making him just the third player in franchise history to have two such manses in one year and the first since Adminish.
and got another one following a blocked punt that got them within 28-13 with about 10 minutes left, before Green Bay made it 35-13 when Jamaal
Williams scored on a 1-yard run with about four minutes to go. Deshaun Watson threw a 6-yard touchdown pass to Will Fuller with about 90 seconds left before the Texans recovered an onside kick. But David Johnson fumbled after a reception on the next play and the Packers ran out the clock.

Team Statistics Packers Texans First Downs 3rd Down Eff. (Made/Att/Pct) 20 22 6/14/43% 7/12/58% 4th Down Eff. (Made/Att/Pct) 0/0/0% 0/1/0% Total Net Yards 379 365 Total Plays 61 64 Yards Per Play 5.7 22/79 6.2 Rushes/Net Yards Net Passing 27/96 283 286 Pass Attempts/Completions Had Intercepted 34/23 39/29 3/23 Sacked/Yards Lost 0/0

2-3

2-3

66.7

66.7

5/41.4 5/40

28:54

41WL (38, 29)

4/51.3 6/55 2/1 31:06

Ka'imi Fairbairn

TOTAL

Punts/Average Penalties/Yards

Possession Time



WEEK 8

Minnesota Vikings 28, Green Bay Packers 22 0 🕞 Lambeau Field 🕞 Nov 1, 2020



28 22

Green Bay Packers

Minnesota Vikings Starters

OFFEN:	SE		DEFEN	SE		
C	56	G. Bradbury	DT	94	J. Johnson	
TE	82	K. Rudolph	DT	93	S. Stephen	
WR	18	J. Jefferson	DE	90	J. Holmes	
WR	19	A. Thielen	DE	95	I. Odenigbo	
QB	8	K. Cousins	CB	27	C. Dantzler	
RB	33	D. Cook	CB	20	J. Gladney	
FB	30	C. Ham	S	41	A. Harris	
			S	22	H. Smith	

Green Bay Packers Starters

OFFEN	SE		DEFENS	E		
WR	17	D. Adams	DE	94	D. Lowry	
TE	89	M. Lewis	NT	97	K. Clark	
LT	77	B. Turner	DE	96	K. Keke	
LG	74	E. Jenkins	OLB	91	P. Smith	
C	63	C. Linsley	ILB	51	K. Barnes	
RG	62	L. Patrick	ILB	54	K. Martin	
RT	71	R. Wagner	OLB	55	Z. Smith	
TE	85	R. Tonyan	CB	23	J. Alexander	
WR	83	M. Valdes-Scantling	CB	37	J. Jackson	
QB	12	A. Rodgers	S	31	A. Amos	
RR	20	.I Williams	8	26	D Caucion	

Scoring Drives

TEAM	QTR	TIME	SCORING PLAY	MIN	GB
Packers	1	07:01	D.Adams 5 yd. pass from A.Rodgers (M.Crosby kick) (13-75, 7:59)	0	7
Vikings	1	00:47	D.Cook 21 yd. run (D.Bailey kick) (10-73, 6:14)	7	7
Packers	2	06:53	D.Adams 1 yd. pass from A.Rodgers (M.Crosby kick) (15-72, 8:54)	7	14
Vikings	2	00:31	D.Cook 1 yd. run (D.Bailey kick) (12-67, 6:22)	14	14
Vikings	3	10:00	D.Cook 1 yd. run (D.Bailey kick) (10-85, 5:00)	21	14
Vikings	3	05:52	D.Cook 50 yd. pass from K.Cousins (D.Bailey kick) (4-63, 2:06)	28	14
Packers	4	02:42	D.Adams 7 yd. pass from A.Rodgers (J.Williams run) (9-74, 3:05)	28	22

Tuckers Tuckers	D.Audino	ı yu. pı	233 11011	17.1101	iguia (c	,. ** 11110.11	13 1411) (3 74, 0.00)							
Minnesota Vikin	gs						Green Bay Pac	kers						
PASSING	ATT CP	YDS	SK/YD	TD L	G INT	RTG	PASSING	ATT	CP	YDS SI	K/YD T	D LO	G INT	RTG
Kirk Cousins	14 11	160	1/9	1.5	0 0	138.1	Aaron Rodgers	41	27	291	1/0	3 4	5 0	110.9
TOTAL	14 11	160	1/9	1.5	0 0	138.1	TOTAL	41	27	291	1/0	3 4	5 0	110.9
RUSHING	ATT	YI	os	AVG	LG	TD	RUSHING	A.	IT	YDS	A۱	G	LG	TD
Dalvin Cook	30	10	63	5.4	37	3	Jamaal Williams		16	75	4	.7	10	0
Alexander Mattison	3		8	2.7	3	0	AJ Dillon		5	21	4	.2	8	0
C.J. Ham	- 1		2	2.0	2	0	Aaron Rodgers		2	9	4	.5	7	0
TOTAL	34	- 1	73	5.1	37	3	Marquez Valdes-Scantling		1	4	4	.0	4	0
							TOTAL		24	109	4	.5	10	0
RECEIVING	NO	YD	S I	AVG	LG	TD	RECEIVING	N	0	YDS	A۷	G	LG	TD
Adam Thielen	3	2	7	9.0	12	0	Davante Adams		7	53	7	.6	15	3
Justin Jefferson	3	2	6	8.7	12	0	Jamaal Williams		6	27	4	.5	7	0
Dalvin Cook	2	6	3 3	31.5	50t	- 1	Robert Tonyan		5	79	15	.8	45	0
Chad Beebe	1	1	6 1	6.0	16	0	Jace Sternberger		3	46	15	.3	27	0
Irv Smith Jr.	1	1	6 1	6.0	16	0	Malik Taylor		1	26	26	.0	26	0
Kyle Rudolph	1	1	2 1	2.0	12	0	Marquez Valdes-Scantling		1	19	19	.0	19	0
TOTAL	11	16	0 1	4.5	50T	1	AJ Dillon		1	16	16	.0	16	0
							Equanimeous St. Brown		1	12	12	.0	12	0
							Tyler Ervin		1	7		.0	7	0
							Darrius Shepherd		1	6	6	.0	6	0
							TOTAL	2	7	291	10	.8	45	3
TOP DEFENSE	TOT	SOLO	AST	SCK	YDS	S INT	TOP DEFENSE	TOT	S	OLO	AST	SCK	YDS	INT
Eric Kendricks	12	8	4	0.0	0.0	0 (Adrian Amos	7		6	1	0.0	0.0	0
Harrison Smith	8	5	3	0.0	0.0	0 (Za'Darius Smith	6		3	3	0.0	0.0	0
Jeff Gladney	8	6	2	0.0	0.0) 0	Jaire Alexander	5		5	0	0.0	0.0	0
FIELD GOALS	FGN	I/FGA	PEF	CENT	RI	ESULTS	FIELD GOALS	F	GM/F	GA	PERCI	NT	RE	SULTS

GREEN BAY, Wis. (AP) — Dalvin Cook gained 226 yards from scrimmage and became the first Minnesota Viking in over four decades to score four and became the first Minnesota Viking in over four decades to score four touchdowns in a single game as Minnesota defeated the Green Bay Packers 28-22. Cook rushed for 163 yards on 30 carries and had two catches for 63 yards, as his presence gave the Vikings a edge on a day when winds started out at 23 mph and occasionally got stronger, making it difficult to throw downfield. Each of the Vikings first four possessions ended with Cook touchdowns. He had two 1-yard touchdown bursts plus a touchdown run from 21 yards out. He also caught a third-and-9 pass behind the line of scrimmage and turned it into a 50-yard score that put Minnesota ahead 28-14. Minnesota withstood a three-touchdown performance from Green Bay's Davante Adams, who had seven catches for 53 yards. Green Bay didn't have leading rusher Aaron Jones, who missed a second straight game with a calf injury. The Packers were able to cut the lead to 28-22 when Adams caught a 7-yard touchdown pass and Jamaal Williams ran in a two-point conversion with 2:42 left. Williams was initially ruled down shy of the goal line before replays determined he had scored. Green Bay got the ball back and reached Minnesota's 41-yard line with 12 seconds and no timeouts left, but rookie D.J. Wonnum sacked Aaron Rodgers and knocked the ball loose. Eric Wilson recovered at the 24 as time expired.

No Field Goals

Team Statistics	Vikings	Packers
First Downs	20	24
3rd Down Eff. (Made/Att/Pct)	4/8/50%	5/11/45%
4th Down Eff. (Made/Att/Pct)	1/1/100%	3/5/60%
Total Net Yards	324	400
Total Plays	49	66
Yards Per Play	6.6	6.1
Rushes/Net Yards	34/173	24/109
Net Passing	151	291
Pass Attempts/Completions	14/11	41/27
Had Intercepted	0	0
Sacked/Yards Lost	1/9	1/0
Punts/Average	3/37.7	1/38.0
Penalties/Yards	7/36	9/85
Fumbles/Lost	0/0	1/1
Possession Time	27:48	32:12

No Field Goals



WEEK 9

Green Bay Packers 34, San Francisco 49ers 17 0 E Levi's Stadium Nov 5, 2020



D. Savage

Green Bay Packers 34 17 San Francisco 49ers

Ja		TallCiSCO	43612	J	aite	71 3	
OFFEN	SE			DEFE	NSE		
WR	13	R. James		DT	99	J. Kinlaw	
WR	15	T. Taylor		DL	92	K. Hyder Jr.	
WR	86	R. Cracraft		DL	91	A. Armstead	
0L	60	D. Brunskill		DL	93	D. Jones	
0L	66	T. Compton		LB	51	A. Al-Shaair	
0L	67	J. Skule		LB	57	D. Greenlaw	
0L	75	L. Tomlinson		LB	54	F. Warner	
TE	82	R. Dwelley		CB	41	E. Moseley	
-	60	M McClinches		OD	00	1.17	

San Francisco /Qure Startors

Green Bay Packers Starters M Lewis 07 K Clark K. Keke P. Smith B. Turner E. Jenkins LG 74 OLB 91 II D V Parner L. Patrick Z. Smith J. Alexande OLB R. Wagner R. Tonyan M. Valdes-S A. Rodgers СВ 23

CB 37 J. Jackson C. Sulliva A. Amos

Scoring Drives

TEAM	QTR	TIME	SCORING PLAY	GE	В	SF
Packers	1	11:42	D.Adams 36 yd. pass from A.Rodgers (M.Crosby kick) (6-75, 3:18)	7	7	0
49ers	1	00:47	R.Gould 22 yd. Field Goal (11-76, 6:11)	7	7	3
Packers	2	07:01	M.Lewis 1 yd. pass from A.Rodgers (M.Crosby kick) (9-38, 4:41)	14	4	3
Packers	2	01:53	M.Valdes-Scantling 52 yd. pass from A.Rodgers (M.Crosby kick) (8-87, 3:33)	21	1	3
Packers	3	07:17	M.Valdes-Scantling 1 yd. pass from A.Rodgers (M.Crosby kick) (9-80, 6:00)	28	8	3
Packers	3	02:01	M.Crosby 19 yd. Field Goal (7-46, 3:26)	31	1	3
Packers	4	06:15	M.Crosby 53 yd. Field Goal (12-60, 8:14)	34	4	3
49ers	4	05:00	R.James 41 yd. pass from N.Mullens (R.Gould kick) (4-80, 1:15)	34	4	10
49ers	4	00:04	J.McKinnon 1 yd. run (R.Gould kick) (10-75, 2:35)	34	4	17

85

A. Jones

49ers 4 0	00:04 J.McKinno	n 1 yd. ru	n (R.Gou	ıld kic	k) (10-	75, 2:35								34	17
Green Bay P	ackers						San Francisco 49	9ers							
PASSING	ATT C	P YDS	SK/YD 1	TD LO	INT	RTG	PASSING	ATT	CP	YDS	SK/YD	TD	LG I	INT	RTG
Aaron Rodgers	31 2	5 305	1/11	4 52	2 0	147.2	Nick Mullens	35	22	291	1/9	1	47	1	86.7
TOTAL	31 2	5 305	1/11	4 52	2 0	147.2	TOTAL	35	22	291	1/9	1	47	1	86.7
RUSHING	AT	г үр	S A	VG	LG	TD	RUSHING	Α	TT	YD	S I	AVG	L	G	TD
Aaron Jones	15	5 5	8 :	3.9	11	0	Jerick McKinnon		12	5	2	4.3	- 1	1	- 1
Tyler Ervin	8	3 2	4	3.0	8	0	JaMycal Hasty		4		3	8.0		4	0
Malik Taylor	1		9 !	9.0	9	0	Nick Mullens		1		0	0.0		0	0
Dexter Williams	2	2	8 .	4.0	5	0	TOTAL		17	5	5	3.2	1	1	1
Aaron Rodgers			7	7.0	7	0									
John Lovett	3	3	6	2.0	4	0									
Tim Boyle	1	١ -	1 -	1.0	-1	0									
TOTAL	31	l 11	1 :	3.6	11	0									
RECEIVING	NO.	YDS	A\	/G	LG	TD	RECEIVING	N	10	YD	S /	IVG	L	G	TD
Davante Adams	10	173	17	7.3	49	1	Richie James		9	18	4 2	0.4	4	7	- 1
Aaron Jones	5	21	4	1.2	15	0	Ross Dwelley		3	5	2 1	7.3	3	6	0
Tyler Ervin	4	48	12	2.0	24	0	Jerick McKinnon		3	1	6	5.3		8	0
Marquez Valdes-Scantling	2	53	26	6.5	52t	2	River Cracraft		2	- 13	3	6.5		8	0
Robert Tonyan	1	5		5.0	5	0	JaMycal Hasty		2	1		5.0		7	0
Darrius Shepherd	1	3		3.0	3	0	Trent Taylor		1		9	9.0		9	0
Jace Sternberger	1	1		.0	- 1	0	Kyle Juszczyk		1		4	4.0		4	0
Marcedes Lewis	1	1		.0	1t	1	Jordan Reed		1		3	3.0		3	0
TOTAL	25	305	12	.2	52T	4	TOTAL	2	22	29	1 1	3.2	4	7	1
TOP DEFENSE	TOT	SOLO	AST	SCK	YDS		TOP DEFENSE	T01		0L0	AST	SCK		DS	INT
Adrian Amos	5	5	0	0.0	0.0	0	Fred Warner	13	3	8	5	0.0) (0.0	0
Oren Burks	5	3	2	0.0	0.0	0	Dre Greenlaw	8	3	4	4	0.0) (0.0	0
Josh Jackson	4	4	0	0.0	0.0	0	Jaquiski Tartt	7	7	3	4	0.0) (0.0	0
FIELD GOALS	FG	M/FGA	PERC	ENT	RE	SULTS	FIELD GOALS	F	GM/I	GA	PER	CENT		RES	ULTS
Mason Crosby		2-2		0.00	(19, 53)	Robbie Gould			1-1		0.00			(22)
TOTAL		2-2	- 1	0.00			TOTAL			1-1	1	00.0			

SANTA CLARA, Calif. (AP) - Aaron Rodgers threw for 305 yards and four touchdowns as the Packers overwhelmed the depleted 49ers 34-17 on Thursday Night Football. Rodgers connected on deep shots to Davante Adams and Marquez Valdes-Scantling, and a short toss to Marcedes Lewis in the first half to get the Packers (6-2) out to a 21-3 lead over the Niners (4-5). The game looked little like the two meetings between the teams during the 2019 season, as San Francisco was without several prominant players, including quarterback Jimmy Garoppolo and All-Pro tight end George Kittle. The Packers, who were missing three players on the COVID-19 list, took advantage of the opportunity. Rodgers capped the opening drive with a 36yard shot to Adams, who made an acrobatic catch in the end zone for his league-leading eighth TD reception of the season. Nick Mullens had an apparent TO throw to River Cracraft wiped out on replay for San Francisco and then threw an interception to Raven Greene after backup left tackle Justin Skule got beat for a pressure from Preston Smith. That mistake led to Rodgers' 1-yard throw to Lewis and the Packers took control when Valdes-Scantling got behind the defense for the 52-yard catch late in the first half. Rodgers added a second TD pass to Valdes-Scantling and the rout was on. Adams finished with 10 catches for 173 yards, making him the first Packers player with three 150-yard receiving games since Donald Driver in 2006.

Team Statistics	Packers	49ers
First Downs	21	17
3rd Down Eff. (Made/Att/Pct)	6/12/50%	3/10/30%
4th Down Eff. (Made/Att/Pct)	1/1/100%	0/1/0%
Total Net Yards	405	337
Total Plays	63	53
Yards Per Play	6.4	6.4
Rushes/Net Yards	31/111	17/55
Net Passing	294	282
Pass Attempts/Completions	31/25	35/22
Had Intercepted	0	1
Sacked/Yards Lost	1/11	1/9
Punts/Average	3/51.3	4/54.8
Penalties/Yards	5/45	4/33
Fumbles/Lost	0/0	1/1
Possession Time	36:30	23:30



WEEK 10

Jacksonville Jaquars 20, Green Bay Packers 24 0 🕞 Lambeau Field 🕞 Nov 15, 2020



20 24

Green Bay Packers Jacksonville Januars Starters

			.g			
OFFEN	ISE		DEFE	(SE		
WR	17	D. Chark Jr.	DE	41	J. Allen	
WR	84	K. Cole Sr.	DE	96	A. Gotsis	
WR	18	C. Conley	DT	52	D. Hamilton	
OL	60	A. Cann	DL	90	T. Bryan	
OL	68	A. Norwell	LB	55	K. Correa	
OL	74	C. Robinson	LB	44	M. Jack	
OL	69	T. Shatley	LB	47	J. Schobert	
OL	75	J. Taylor	CB	23	C. Henderson	
TE	80	J. O'Shaughnessy	CB	35	S. Jones IV	
QB	6	J. Luton	S	20	D. Thomas	

J. Wilson

3/18 1 21

Gr	een	Bay Packers	Starte	ers	
OFFEN	SE		DEFENSE		
WR	17	D. Adams	DE	94	D. Lowry
TE	89	M. Lewis	NT	97	K. Clark
LT	69	D. Bakhtiari	DE	96	K. Keke
LG	74	E. Jenkins	OLB	91	P. Smith
C	63	C. Linsley	ILB	58	C. Kirksey
RG	62	L. Patrick	OLB	55	Z. Smith
RT	77	B. Turner	CB	39	C. Sullivan
TE	85	R. Tonyan	CB	37	J. Jackson
WR	83	M. Valdes-Scantling	CB	29	K. Hollman
QB	12	A. Rodgers	S	31	A. Amos
RB	33	A. Jones	S	26	D. Savage

J. Robinson **Scoring Drives**

TEAM	QTR	TIME	SCORING PLAY	JAX	GB
Jaguars	1	10:36	C.McLaughlin 52 yd. Field Goal (7-29, 2:46)	3	0
Packers	2	14:47	M.Valdes-Scantling 78 yd. pass from A.Rodgers (M.Crosby kick) (4-91, 2:00)	3	7
Jaguars	2	10:06	K.Cole Sr. 91 yd. punt return (C.McLaughlin kick)	10	7
Packers	2	02:15	A.Rodgers 5 yd. run (M.Crosby kick) (13-81, 7:51)	10	14
Packers	2	00:02	M.Crosby 39 yd. Field Goal (6-5, 1:26)	10	17
Jaguars	3	10:30	K.Cole Sr. 12 yd. pass from J.Luton (C.McLaughlin kick) (3-16, 1:26)	17	17
Jaguars	4	12:40	C.McLaughlin 31 yd. Field Goal (7-43, 3:36)	20	17
Packers	4	09:03	D.Adams 6 yd. pass from A.Rodgers (M.Crosby kick) (7-75, 3:37)	20	24

Jacksonville Jaguars ATT CP YDS SK/YD TD LG INT RTG

Jake Luton

TOTAL	35 18	169	3/18 1	21 1	62.7
RUSHING	ATT	YDS	AVG	LG	TD
James Robinson	23	109	4.7	20	0
TOTAL	23	109	4.7	20	0

35 18 169

TOTAL		
RUSHII	VG	
Aaron J	lones	
Jamaal	William	S
Aaron F	Rodaers	

PASSING

Tyler Ervin

TOTAL

Aaron Rodgers

Green Bay Packers

34	24	325	1/10	2	78	- 1	108.1
34	24	325	1/10	2	78	- 1	108.1
	ATT	YDS		AVG		LG	TD
	13	46		3.5		20	0
	8	30		3.8		7	0
	3	4		1.3		5t	1

Λ 0.0 Λ 0

ATT CP YDS SK/YD TD LG INT RTG

RECEIVING	NO	YDS		AVG	LG	TD
Keelan Cole Sr.	5	47		9.4	13	- 1
DJ Chark Jr.	4	56		14.0	21	0
Chris Conley	4	43		10.8	18	0
Tyler Eifert	2	15		7.5	8	0
James Robinson	2	3		1.5	2	0
Dare Ogunbowale	- 1	5		5.0	5	0
TOTAL	18	169		9.4	21	1
TOP DEFENSE	TOT	SOLO	AST	SCK	YDS	INT
Joe Schobert	9	4	5	0.0	0.0	0

RECEIVING	NO	YDS	AVG	LG	TD
Davante Adams	8	66	8.3	22	- 1
Aaron Jones	5	49	9.8	14	0
Marquez Valdes-Scantling	4	149	37.3	78t	- 1
Robert Tonyan	3	33	11.0	23	0
Jamaal Williams	3	25	8.3	12	0
Tyler Ervin	1	3	3.0	3	0
TOTAL	24	325	13.5	78T	2

25 80 3.2 20

Joe Schodert	9	4	5	0.0	0.0	U
Sidney Jones IV	9	6	3	0.0	0.0	- 1
Daniel Thomas	8	5	3	0.0	0.0	0
FIELD GOALS	FGM/F	FGM/FGA		ENT	RESU	LTS
Chase McLaughlin		2-2		100.0		31)

2-2

TOP DEFENSE	TOT	SOLO	AST	SCK	YDS	INT
Christian Kirksey	7	4	3	0.0	0.0	0
Chandon Sullivan	6	6	0	0.0	0.0	0
Darnell Savage	5	4	- 1	0.0	0.0	0

GREEN BAY, Wis. (AP) - Aaron Rodgers threw two touchdown passes and ran for a score, but the Packers needed to make a defensive stand in the final rail of a score, but the Packers needed to make a dereinsive stand in the final minute to kee out a 24-20 victory over the slumping Jacksonville Jaguars on Sunday. Rodgers withstood windy conditions and put the Packers (7-2) ahead for good with 9:03 left by throwing a 6-yard TD pass to Davante Adams, who had left with an ankle injury earlier in the second half. Rodgers also had a 5-yard touchdown run and a 78-yard scoring strike to Marquez Valdes. Scantling, who caught four passes for a career-high 149 yards. Green Bay's victory wasn't secure until the final minutes. Jacksonville began its last drive on its own 47-yard line with 2:25 left after a 30-yard punt by JK Scott that followed a third-and-1 stop of Aaron Jones. The Jaguars got as far as Green Bay's 36, but back-to-back sacks by Rashan Gary and Preston Smith pushed them back to their own side of the field before rookie Jake Luton threw incomplete on fourth-and-26 with 1:01 remaining. Luton, who had thrown for 304 yards in his first career start last week, was 18 of 35 for 169 yards Sunday with one touchdown and one interception. Rodgers was 24 of 34 for 325 yards. Keelan Cole scored on a franchise-record 91-yard punt return and a 12-yard reception for Jacksonville (1-8), which lost its eighth

straight. Jacksonville's James Robinson rushed for 109 yards on 23 carries.

FIELD GOALS	FGM/FGA	PERCENT	RESULTS
Mason Crosby	1-1	100.0	(39)
TOTAL	1-1	100.0	

Team Statistics	Jaguars	Packers
First Downs	16	16
3rd Down Eff. (Made/Att/Pct)	4/13/31%	5/13/38%
4th Down Eff. (Made/Att/Pct)	0/1/0%	0/1/0%
Total Net Yards	260	395
Total Plays	61	60
Yards Per Play	4.3	6.6
Rushes/Net Yards	23/109	25/80
Net Passing	151	315
Pass Attempts/Completions	35/18	34/24
Had Intercepted	1	1
Sacked/Yards Lost	3/18	1/10
Punts/Average	6/45.8	5/43.0
Penalties/Yards	7/86	4/35
Fumbles/Lost	0/0	2/1
Possession Time	28:19	31:41



Green Bay Packers

Indianapolis Colts

WEEK 11

Green Bay Packers 31, Indianapolis Colts 34 (OT)



31 34

12,495 Lucas Oil Stadium Nov 22, 2020

Indianapolis Colts Starters

OFFENSE			DEFENSE		
LT	74	A. Castonzo	DE	50	J. Houston
LG	56	Q. Nelson	DT	99	D. Buckner
C	78	R. Kelly	NT	90	G. Stewart
RG	64	M. Glowinski	DE	94	T. Lewis
RT	62	L. Clark	WLB	53	D. Leonard
TE	81	M. Alie-Cox	MLB	54	A. Walker
WR	11	M. Pittman Jr.	FS	32	J. Blackmon
WR	13	T. Hilton	SS	37	K. Willis
WR	14	Z. Pascal	CB	23	K. Moore II
QB	17	P. Rivers	CB	27	X. Rhodes
RB	21	N. Hines	CB	26	R. Ya-Sin

Green Bay Packers Star

11

_		a, . aoo			•	
OFFEN	SE		DEFENSI	E		
WR	17	D. Adams	DE	94	D. Lowry	
TE	89	M. Lewis	NT	97	K. Clark	
LT	69	D. Bakhtiari	OLB	91	P. Smith	
LG	74	E. Jenkins	ILB	58	C. Kirksey	
C	63	C. Linsley	ILB	54	K. Martin	
RG	62	L. Patrick	OLB	55	Z. Smith	
RT	77	B. Turner	CB	23	J. Alexander	
WR	83	M. Valdes-Scantling	CB	20	K. King	
WR	19	E. St. Brown	CB	39	C. Sullivan	
QB	12	A. Rodgers	S	31	A. Amos	
RB	33	A. Jones	S	26	D. Savage	

ge (128), Down Judge: Sarah Thomas (53), Line Judge: Rusty Baynes (59), Field Judge: Tom Hill (97), Side Judge: Chad Hill (125), Back Judge: Rich

Scoring Drives

30011	ng Pi	1463			
TEAM	QTR	TIME	SCORING PLAY	GB	IND
Packers	1	08:21	R.Tonyan 25 yd. pass from A.Rodgers (M.Crosby kick) (7-51, 4:06)	7	0
Colts	1	05:45	M.Pittman 45 yd. pass from P.Rivers (R.Blankenship kick) (5-75, 2:36)	7	7
Packers	2	09:55	A.Jones 2 yd. run (M.Crosby kick) (6-60, 4:14)	14	7
Packers	2	07:48	D.Adams 5 yd. pass from A.Rodgers (M.Crosby kick) (4-29, 1:53)	21	7
Colts	2	01:52	T.Burton 17 yd. pass from P.Rivers (R.Blankenship kick) (12-75, 5:56)	21	14
Packers	2	00:16	J.Williams 4 yd. pass from A.Rodgers (M.Crosby kick) (6-75, 1:36)	28	14
Colts	3	07:43	R.Blankenship 37 yd. Field Goal (14-56, 7:17)	28	17
Colts	3	01:59	J.Doyle 6 yd. pass from P.Rivers (N.Hines run) (10-55, 3:57)	28	25
Colts	4	11:12	R.Blankenship 32 yd. Field Goal (8-50, 3:56)	28	28
Colts	4	08:56	R.Blankenship 43 yd. Field Goal (4-3, 2:06)	28	31
Packers	4	00:03	M.Crosby 26 yd. Field Goal (10-86, 1:22)	31	31
Colts	OT	07:10	R.Blankenship 39 yd. Field Goal (4-8, 2:02)	31	34

Green Bay	Packers						
PASSING	ATT C	P YDS	SK/YD	TD	LG	INT	RTG

Aaron Rodgers	38 .	۷ ،	311	1/10	3	47	1 110.7
TOTAL	38	27 :	311	1/10	3	47	1 110.7
RUSHING	AT	Т	YDS		AVG	L(i TD
Aaron Jones	1	0	41		4.1	15	5 1
Aaron Rodgers		3	13		4.3	9	9 0
Jamaal Williams		5	12		2.4	4	1 0
TOTAL	1	8	66		3.7	15	5 1

mai	am	ap	OII	5 L	,01	เธ
DACCINI	C.					

DeMichael Harris

Jacoby Brissett

Nyheim Hines

PASSING	ATT	CP	YDS	SK/YD	TD	LG	INT	RTG
Philip Rivers	36	24	288	1/8	3	45	- 1	107.2
TOTAL	36	24	288	1/8	3	45	- 1	107.2
RUSHING	- 1	TTA	Y	DS	AVG		LG	TD
Jonathan Taylor		22		90	4.1		18	0
Landau MORdau				0.4	F 0		0	0

9.5

0.3

0

RECEIVING	NO	YDS	AVG	LG	TD
Davante Adams	7	106	15.1	33	- 1
Robert Tonyan	5	44	8.8	25t	1
Aaron Jones	4	30	7.5	14	0
Marquez Valdes-Scantling	3	55	18.3	47	0
Jace Sternberger	3	23	7.7	12	0
Allen Lazard	2	18	9.0	10	0
Equanimeous St. Brown	1	23	23.0	23	0
Marcedes Lewis	1	8	8.0	8	0
Jamaal Williams	1	4	4.0	4t	1
TOTAL	27	311	11.5	47	3

Philip Rivers	1	-1	-1.0	-1	0
TOTAL	37	140	3.8	19	0
RECEIVING	NO	YDS	AVG	LG	TD
Jonathan Taylor	4	24	6.0	9	0
Michael Pittman Jr.	3	66	22.0	45t	1
Zach Pascal	3	54	18.0	20	0
T.Y. Hilton	3	36	12.0	23	0
Nyheim Hines	3	31	10.3	13	0
Trey Burton	2	25	12.5	17t	1
Mo Alie-Cox	2	16	8.0	8	0
Jordan Wilkins	1	15	15.0	15	0
Marcus Johnson	1	14	14.0	14	0
Jack Doyle	1	6	6.0	6t	1
DeMichael Harris	1	1	1.0	1	0
TOTAL	24	288	12.0	45T	3

TOP DEFENSE	TOT	SOLO	AST	SCK	YDS	INT
Christian Kirksey	11	6	5	0.0	0.0	- 1
Raven Greene	8	7	1	0.0	0.0	0
Adrian Amos	7	4	3	0.0	0.0	0
FIFT D COAL C	FO	AR /EOA	DED	OFNIT	DEC	ш то

TOP DEFENSE	TOT	SOLO	AST	SCK	YDS	INT
Kenny Moore II	10	10	0	0.0	0.0	0
Darius Leonard	6	4	2	0.0	0.0	0
Julian Blackmon	5	5	0	0.0	0.0	0

FIELD GOALS	FGM/FGA	PERCENT	RESULTS
Mason Crosby	1-1	100.0	(26)
TOTAL	1-1	100.0	

FIELD GOALS	FGM/FGA PERCEN	IT RESULTS
Rodrigo Blankenship	4-5 80	.0 50CR (37, 32, 43, 39
TOTAL	4-5 80	.0

INDIANAPOLIS (AP) — After allowing 28 first-half points, the Colts held Green Bay to three second-half points, forced a key fumble in overtime and set up K Rodrigo Blankship's decisive 39-yard field goal for a 34-31 win. The Colts certainly lived up to their No. 1 defensive ranking over the final 33 minutes, forcing three fumbles and an interception, holding RB Aaron Jones to 41 yards rushing on 10 carries and limiting Green Bay (7-3) to 18 offensive snaps over the final two-plus quarters. Yet it almost still wasn't enough. Five Colts holding penalties allowed QB Aaron Rodgers to get one more shot in regulation, starting at the 6-yard line with 85 seconds left. On third-and-10 he hit Marquez Valdes-Scantling for 47 yards before Mason Croshy hit a 26-yard field noal to the the score with 3 seconds left. Out Crosby hit a 26-yard field goal to tie the score with 3 seconds left. But after the Packers won the coin toss and took the ball, rookie S Julian Blackmon split two blockers to strip the ball from Valdes Scantling. DT DeForest Buckner recovered and Blankenship won it moments later.

Team Statistics	Packers	Colts
First Downs	21	23
3rd Down Eff. (Made/Att/Pct)	4/9/44%	6/16/38%
4th Down Eff. (Made/Att/Pct)	0/1/0%	2/2/100%
Total Net Yards	367	420
Total Plays	57	74
Yards Per Play	6.4	5.7
Rushes/Net Yards	18/66	37/140
Net Passing	301	280
Pass Attempts/Completions	38/27	36/24
Had Intercepted	1	1
Sacked/Yards Lost	1/10	1/8
Punts/Average	3/39.0	2/35.5
Penalties/Yards	7/45	8/116
Fumbles/Lost	3/3	1/1
Possession Time	27:49	35:01



WEEK 12 Chicago Bears 25, Green Bay Packers 41 0 Lambeau Field Nov 29, 2020



 Chicago Bears
 3
 7
 0
 15
 —
 25

 Green Bay Packers
 6
 21
 14
 0
 —
 41

Chicago I	Bears :	Starters
-----------	---------	----------

				DEFENSE					
WR	12	A. Robinson II	DE	92	B. Urban				
WR	11	D. Mooney	NT	98	B. Nichols				
LT	72	C. Leno Jr.	OLB	52	K. Mack				
LG	65	C. Whitehair	ILB	59	D. Trevathan				
C	67	S. Mustipher	ILB	58	R. Smith				
RG	64	A. Bars	OLB	94	R. Quinn				
RT	74	G. Ifedi	CB	23	K. Fuller				
TE	80	J. Graham	S	39	E. Jackson				
TE	85	C. Kmet	S	38	T. Gipson Sr.				
QB	10	M. Trubisky	CB	33	J. Johnson				
RB	32	D. Montgomery	DB	24	B. Skrine				

Green Bay Packers Starters

OFFEN	ISE		DEFENSI	E		
WR	17	D. Adams	DE	94	D. Lowry	
TE	89	M. Lewis	NT	97	K. Clark	
LT	69	D. Bakhtiari	OLB	52	R. Gary	
LG	74	E. Jenkins	ILB	58	C. Kirksey	
C	63	C. Linsley	ILB	54	K. Martin	
RG	62	L. Patrick	OLB	55	Z. Smith	
RT	77	B. Turner	CB	23	J. Alexander	
WR	83	M. Valdes-Scantling	CB	20	K. King	
WR	13	A. Lazard	CB	39	C. Sullivan	
QB	12	A. Rodgers	S	31	A. Amos	

Scoring Drives

TEAM	QTR	TIME	SCORING PLAY	CHI	GB
Packers	1	07:22	D.Adams 12 yd. pass from A.Rodgers (kick failed, wr) (14-75, 7:38)	0	6
Bears	1	05:14	C.Santos 27 yd. Field Goal (6-59, 2:08)	3	6
Packers	2	14:55	M.Lewis 5 yd. pass from A.Rodgers (M.Crosby kick) (9-75, 5:19)	3	13
Packers	2	04:34	A.Lazard 2 yd. pass from A.Rodgers (M.Crosby kick) (13-80, 7:50)	3	20
Packers	2	03:11	P.Smith 14 yd. fumble return (M.Crosby kick)	3	27
Bears	2	00:19	A.Robinson 1 yd. pass from M.Trubisky (C.Santos kick) (14-87, 2:52)	10	27
Packers	3	06:30	R.Tonyan 39 yd. pass from A.Rodgers (M.Crosby kick) (4-53, 2:15)	10	34
Packers	3	01:12	J.Williams 13 yd. run (M.Crosby kick) (9-66, 4:57)	10	41
Bears	4	11:48	A.Robinson 6 yd. pass from M.Trubisky (C.Santos kick) (13-65, 4:24)	17	41
Bears	4	03:26	D.Montgomery 3 yd. pass from M.Trubisky (M.Trubisky-D.Mooney pass) (15-82, 5:16)	25	41

0

0

0

(27)

100.0

100.0

Chicago Bears

PASSING	ATT	CP	YDS	SK/YD	TD	LG	INT	RTG
Mitchell Trubisky	46	26	242	3/13	3	20	2	74.7
TOTAL	46	26	242	3/13	3	20	2	74.7
RUSHING	l l	TT	YE	os i	AVG		LG	TD
David Montgomery		11	10	03	9.4		57	0
Mitchell Trubisky		3		10	3.3		11	0
Cordarrelle Patterson		2		8	4.0		6	0
TOTAL		16	12	21	7.6		57	0

RECEIVING NO YDS AVG LG Allen Robinson II 8 74 9.3 20 David Montgomery 40 13 5 8.0 Darnell Mooney 13 Jimmy Graham 32 10.7 Anthony Miller Riley Ridley Ryan Nall 16 8.0 10 10 10 10.0 Cole Kmet 8 8.0 8 TOTAL 26 242 9.3 20

TOP DEFENSE	TOT	SOLO	AST	SCK	YDS	INT
Buster Skrine	13	10	3	0.0	0.0	0
Danny Trevathan	10	8	2	0.0	0.0	0
Kyle Fuller	8	5	3	0.0	0.0	0
FIELD GOALS	FG	FGM/FGA		CENT	RES	ULTS

1-1

1-1

GREEN BAY, Wis (AP) — Aaron Rodgers threw four touchdown passes and the Green Bay Packers (8-3) heat the slumping Chicago Bears (5-6) 41-25 to pad their NFC North lead. In his first start since Week 3, Bears quarterback Mitch Trubisky threw three touchdown passes but also committed three turnovers that led to Packers touchdowns. Dannell Savage picked off a pair o Trubisky passes for his first two interceptions of the season. After Za'Darius Smith sacked Trubisky and forced a fumble, Preston Smith picked up the loose ball and ran 14 yards for a touchdown that gave the Packers a 27-3 lead late in the second quarter. Green Bay led 41-10 before the Bears score two fourth-quarter touchdowns. Rodgers capped Green Bay's first series with a 12-yard scoring strike to Davante Adams, who had a touchdown catcl for the sixth straight game. Rodgers threw a 5-yard touchdown pass to Marcedes Lewis and a 2-yarder to Allen Lazard later in the first half. Green Bay finally punted for the first time in its opening series of the second halb but Rodgers followed that up with a 39-yard touchdown pass to Rober Tonyan. Rodgers' final touchdown throw of the night enabled him to become the 11th player in NFL history with at least 50,000 career yards passing Adams' touchdown ass his 500th reception in his 95th career ame
making him the fastest Packer to reach that plateau. Lewis' touchdown was his 400th career catch.

Green Bay Packers

PASSING	ATT	CP	YDS	SK/YD	TD	LG	INT	RTG
Aaron Rodgers	29	21	211	0/0	4	39	0	132.3
TOTAL	29	21	211	0/0	4	39	0	132.3
RUSHING	- 1	TTA	Υ	DS	AVG		LG	TD
Aaron Jones		17		90	5.3		16	0
Jamaal Williams		17		73	4.3		17	1
Aaron Rodgers		2		12	6.0		10	0
Equanimeous St. Brown		1		7	7.0		7	0
Tim Boyle		2		0	0.0		0	0
TOTAL		39	1	82	4.7		17	1
RECEIVING	1	10	YD	S	AVG		LG	TD
Davante Adams		6	6	61	10.2		15	1
Robert Tonyan		5	6	7	13.4		39t	1
Allen Lazard		4	2	23	5.8		8	- 1
Equanimeous St. Brown		2	3	9 '	19.5		24	0
Marcedes Lewis		2	1	6	8.0		11	- 1
Jace Sternberger		1		5	5.0		5	0
Aaron Jones		1		0	0.0		0	0
TOTAL		21	21	1 1	10.0		39T	4

TOP DEFENSE	TOT	SOLO	AST	SCK	YDS	INT
Adrian Amos	7	6	1	0.0	0.0	0
Raven Greene	7	3	4	0.0	0.0	0
Izire Alevander	6	5	- 1	0.0	0.0	Λ

FIELD GOALS	FGM/FGA	PERCENT	RESULTS
	No Field Goals		

Team Statistics	Bears	Packers
First Downs	26	28
3rd Down Eff. (Made/Att/Pct)	4/10/40%	6/11/55%
4th Down Eff. (Made/Att/Pct)	1/1/100%	3/3/100%
Total Net Yards	350	393
Total Plays	65	68
Yards Per Play	5.4	5.8
Rushes/Net Yards	16/121	39/182
Net Passing	229	211
Pass Attempts/Completions	46/26	29/21
Had Intercepted	2	0
Sacked/Yards Lost	3/13	0/0
Punts/Average	2/44.0	2/46.0
Penalties/Yards	5/45	3/17
Fumbles/Lost	3/1	0/0
Possession Time	22:16	37:44

Cairo Santos TOTAL



WEEK 13

Philadelphia Eagles 16, Green Bay Packers 30 0 🕞 Lambeau Field 🕞 Dec 6, 2020



16 30

Philadelphia Eagles

13 Green Bay Packers

Philadelphia Eagles Starters

OFFEN	ISE		DEFEN	SE		
WR	17	A. Jeffery	DE	96	D. Barnett	
WR	18	J. Reagor	DE	55	B. Graham	
C	62	J. Kelce	DT	91	F. Cox	
TE	88	D. Goedert	DT	93	J. Hargrave	
TE	86	Z. Ertz	CB	29	A. Maddox	
T	63	J. Driscoll	CB	21	J. Mills	
T	68	J. Mailata	CB	31	N. Robey-Coleman	
T	71	J. Peters	CB	24	D. Slay	
QB	11	C. Wentz	S	23	R. McLeod	

Green Bay Packers Starters

OFFEN	ISE		DEFENS	E		
WR	17	D. Adams	DE	94	D. Lowry	
TE	89	M. Lewis	NT	97	K. Clark	
LT	69	D. Bakhtiari	OLB	52	R. Gary	
LG	62	L. Patrick	ILB	58	C. Kirksey	
C	74	E. Jenkins	ILB	54	K. Martin	
RG	77	B. Turner	OLB	55	Z. Smith	
RT	71	R. Wagner	CB	23	J. Alexander	
WR	83	M. Valdes-Scantling	CB	20	K. King	
WR	13	A. Lazard	CB	39	C. Sullivan	
QB	12	A. Rodgers	S	31	A. Amos	
RB	33	A Jones	S	26	D Savane	

OFFICIALS: Referee: Bill Vinovich (52), Umpire: Terry Killens Jr. (77), Down Judge: Mike Carr (63), Line Judge: Jeff Seeman (45), Field Judge: David Meslow (118), Side Judge: Don Willard (58), Back Judge: Perry Paganelli (46), Replay Official: Mark Butterworth

Scoring Drives

TEAM	QTR	TIME	SCORING PLAY	PHI	GB
Eagles	1	07:53	J.Elliott 52 yd. Field Goal (15-41, 7:07)	3	0
Packers	2	08:29	D.Adams 1 yd. pass from A.Rodgers (M.Crosby kick) (14-88, 7:42)	3	7
Packers	2	00:57	R.Tonyan 25 yd. pass from A.Rodgers (M.Crosby kick) (7-82, 3:46)	3	14
Packers	3	07:39	D.Adams 9 yd. pass from A.Rodgers (kick failed, hlu) (7-99, 4:21)	3	20
Packers	4	11:19	M.Crosby 40 yd. Field Goal (14-72, 7:16)	3	23
Eagles	4	07:52	G.Ward 32 yd. pass from J.Hurts (J.Elliott kick) (9-73, 3:27)	10	23
Eagles	4	06:30	J.Reagor 73 yd. punt return (kick failed, wr)	16	23
Packers	4	02:36	A.Jones 77 yd. run (M.Crosby kick) (2-80, 0:21)	16	30

Philadelphia Eagles

PASSING

Carson Wentz	15	6	79	4/22	0	41	0	57.4
Jalen Hurts	12	5	109	3/5	1	34	- 1	67.7
TOTAL	27	11	188	7/27	1	41	1	62.0
RUSHING	Α	TT	YDS	A	VG	- 1	LG	TD
Miles Sanders		10	31		3.1		8	0
Jalen Hurts		5	29		5.8		13	0
Jordan Howard		4	19		4.8		11	0
Carson Wentz		3	18		6.0		12	0
Jalen Reagor		1	11	- 1	1.0		11	0
Boston Scott		2	9		4.5		6	0
TOTAL		25	117		4.7		13	0
RECEIVING	N	10	YDS	A	VG	- 1	LG	TD
Dallas Goedert		5	66	10	3.2		41	0
Greg Ward		3	57	19	9.0	3	2t	1
Zach Ertz		2	31	18	5.5		20	0
Jalen Reagor		1	34	34	4.0		34	0
TOTAL	1	11	188	17	7.1		41	1

ATT CP YDS SK/YD TD LG INT RTG

Green Bay Packers

Additio	AII.	O1	100	OIL/ I D	10	Lu		
Aaron Rodgers	34	25	295	2/7	3	42	0	128.9
TOTAL	34	25	295	2/7	3	42	0	128.9
DITCHING		TT	VI	10	OWA		1.0	TI

Aaron Jones	15	130	8.7	77t	- 1
Jamaal Williams	5	26	5.2	18	0
Aaron Rodgers	4	-3	-0.8	0	0
Marquez Valdes-Scantling	1	-4	-4.0	-4	0
TOTAL	25	149	6.0	77T	- 1

NEGELVING	NO	IDO	AVU	Lu	Iυ
Davante Adams	10	121	12.1	42	2
Robert Tonyan	4	39	9.8	25t	- 1
Allen Lazard	3	50	16.7	31	0
Aaron Jones	3	18	6.0	9	0
Jamaal Williams	2	10	5.0	5	0
Marcedes Lewis	1	36	36.0	36	0
Malik Taylor	1	14	14.0	14	0
Equanimeous St. Brown	1	7	7.0	7	0
TOTAL	25	295	11.8	42	3

TOP DEFENSE	TOT	SOLO	AST	SCK	YDS	INT
Alex Singleton	12	8	4	0.0	0.0	0
Avonte Maddox	5	4	- 1	0.0	0.0	0
Jalen Mills	5	4	1	0.0	0.0	0

FIELD GOALS	FGM/FGA	PERCENT	RESULTS
Jake Elliott	1-1	100.0	(52)
TOTAL	1-1	100.0	

GREEN BAY, Wis. (AP) - Aaron Jones rushed for 130 yards and delivered a game-clinching 77-yard touchdown with 2:36 left as the Packers produced seven sacks and withstood a fourth-quarter comeback attempt to defeat Philadelphia 30-16 on Sunday. Aaron Rodgers and Davante Adams provided much of the highlights early in the game as Green Bay (9-3) built a 23-3 lead before the Egglies (3-8-1) scored two touchdowns in a span of just over a minute. Philadelphia's comeback started after rookie quarterback Jalen Hurts took over for an ineffective Carson Wentz. Rodgers connected with Adams on two of his three touchdown passes to increase his career total to 400, becoming the seventh player in NFL history to join that fraternity. Rodgers got to No. 400 in his 193rd career game, faster than any other player. He has 36 touchdown passes this year and is the first player to throw at least 35 in five separate seasons. Rodgers also did it in 2011 (45), 2012 (39), 2014 (38) and 2016 (40). After catching Rodgers' 400th touchdown pass, Adams made sure the two-time MVP got the ball back. Adams, who caught 10 passes for 121 yards, has scored in seven straight games to tie Hall of Famer Don Hutson's franchise record. Hutson had a pair of seven-game TD reception streaks in 1941-42 and 1943-44.

TOP DEFENSE SOLO AST SCK YDS INT Christian Kirksey 0.0 0.0 Dean Lowry 1.0 0.0 0 Kevin King

FIELD GOALS	FGM/FGA	PERCENT	RESULTS
Mason Crosby	1-1	100.0	(40)
TOTAL	1-1	100.0	

Team Statistics	Eagles	Packers
First Downs	17	20
3rd Down Eff. (Made/Att/Pct)	4/13/31%	5/12/42%
4th Down Eff. (Made/Att/Pct)	1/1/100%	1/1/100%
Total Net Yards	278	437
Total Plays	59	61
Yards Per Play	4.7	7.2
Rushes/Net Yards	25/117	25/149
Net Passing	161	288
Pass Attempts/Completions	27/11	34/25
Had Intercepted	1	0
Sacked/Yards Lost	7/27	2/7
Punts/Average	5/42.2	4/48.5
Penalties/Yards	4/40	5/30
Fumbles/Lost	1/0	1/0
Possession Time	28:21	31:39



WEEK 14 Green Bay Packers 31, Detroit Lions 24 0 Ford Field Dec 13, 2020



31 24

Green Bay Packers

Detroit Lions ..

Detroit Lions Starters

WR	87	Q. Cephus	DT	97	N. Williams	
WR	11	M. Jones Jr.	DT	91	J. Penisini	
WR	12	M. Sanu	DT	95	R. Okwara	
LT	68	T. Decker	LB	58	J. Collins Sr.	
LG	73	J. Jackson	LB	51	J. Tavai	
C	77	F. Ragnow	LB	52	C. Jones	
RG	76	O. Aboushi	CB	29	D. Roberts	
RT	67	M. Nelson	CB	27	J. Coleman	
TE	88	T. Hockenson	CB	24	A. Oruwariye	
TE	83	J. James	S	26	D. Harmon	
QB	9	M. Stafford	S	42	J. Kearse	
RB	28	A. Peterson				

Green Bay Packers Starters

OFFEN	SE		DEFENSI		
WR	17	D. Adams	DE	94	D. Lowry
TE	89	M. Lewis	NT	97	K. Clark
LT	69	D. Bakhtiari	DE	96	K. Keke
LG	62	L. Patrick	OLB	91	P. Smith
C	74	E. Jenkins	ILB	58	C. Kirksey
RG	77	B. Turner	ILB	54	K. Martin
RT	71	R. Wagner	OLB	55	Z. Smith
WR	83	M. Valdes-Scantling	CB	23	J. Alexander
WR	13	A. Lazard	CB	20	K. King
QB	12	A. Rodgers	S	31	A. Amos
RB	33	A. Jones	S	26	D. Savage

Scoring Drives

000:	9	1463			
TEAM	QTR	TIME	SCORING PLAY	GB	DET
Lions	1	09:24	T.Hockenson 1 yd. pass from M.Stafford (M.Prater kick) (11-75, 5:36)	0	7
Packers	1	08:00	D.Adams 56 yd. pass from A.Rodgers (M.Crosby kick) (3-75, 1:24)	7	7
Packers	2	14:11	M.Valdes-Scantling 14 yd. pass from A.Rodgers (M.Crosby kick) (12-69, 7:01)	14	7
Lions	2	01:27	D.Swift 3 yd. run (M.Prater kick) (11-80, 4:14)	14	14
Packers	3	06:11	A.Rodgers 6 yd. run (M.Crosby kick) (14-75, 8:49)	21	14
Packers	4	12:01	R.Tonyan 4 yd. pass from A.Rodgers (M.Crosby kick) (12-79, 7:49)	28	14
Lions	4	06:30	K.Johnson 2 yd. run (M.Prater kick) (13-75, 5:31)	28	21
Packers	4	03:30	M.Crosby 57 yd. Field Goal (7-36, 3:00)	31	21
Lions	4	01:49	M.Prater 32 yd. Field Goal (7-19, 1:41)	31	24

Green Bay Packers

Darnell Savage

Adrian Amos

Green Bay Paci	kers							
PASSING	ATT	CP	YDS	SK/YD	TD	LG	INT	RTG
Aaron Rodgers	33	26	290	0/0	3	56	0	133.6
TOTAL	33	26	290	0/0	3	56	0	133.6
RUSHING	I	TT	YI	os	AVG		LG	TD
Aaron Jones		15		69	4.6		11	0
Jamaal Williams		10		38	3.8		9	0
Aaron Rodgers		6		13	2.2		6t	- 1
TOTAL		31	1	20	3.9		11	- 1
RECEIVING	,	10	YD	s i	AVG		LG	TD
Davante Adams		7	11		16.4		56t	1
Marquez Valdes-Scantling		6	8	5 1	14.2		21	1
Robert Tonyan		5	3	6	7.2		11	1
Allen Lazard		2	1	9	9.5		14	0
Tavon Austin		2		8	4.0		5	0
Aaron Jones		2		6	3.0		7	0
Equanimeous St. Brown		1	1	5 1	15.0		15	0
Marcedes Lewis		1		6	6.0		6	0
TOTAL	26		29	0 1	11.2		56T	3
TOP DEFENSE	TO	T	SOLO	AST	SC	K	YDS	INT

Detroit Lions

Jamie Collins Sr.

Jayron Kearse

FIELD GOALS

Matt Prater

PASSING	ATT	CP	YDS	SK/YD	TD	LG	INT	RTG	
Matthew Stafford	34	24	244	4/31	- 1	23	0	100.6	
Chase Daniel	6	3	29	0/0	0	23	0	63.9	
TOTAL	40	27	273	4/31	1	23	0	95.1	
RUSHING	- 1	TT	Υ	DS	AVG		LG	TD	
D'Andre Swift		7		24	3.4		5	1	
Jamal Agnew		1		11	11.0		11	0	
Adrian Peterson		4		7	1.8		3	0	
Matthew Stafford		1		6	6.0		6	0	
Kerryon Johnson		2		3	1.5		2t	1	
TOTAL		15		51	3.4		11	2	
RECEIVING	- 1	NO.	YE	S	AVG		LG	TD	
Danny Amendola		6	- (66	11.0		16	0	
T.J. Hockenson		6		43	7.2		16	1	
Marvin Jones Jr.		4	4	48	12.0		23	0	
D'Andre Swift		4	- :	26	6.5		17	0	
Mohamed Sanu		2		37	18.5		21	0	
Quintez Cephus		2		16	8.0		8	0	
Adrian Peterson		1	- :	23	23.0		23	0	
Kerryon Johnson		1		10	10.0		10	0	
Jamal Agnew		1		4	4.0		4	0	
TOTAL		27	27	73	10.1		23	1	
TOP DEFENSE	TO	T	SOLO	AST	SC	K	YDS	INT	
Darryl Roberts		7	6	- 1	Λ	Λ	0.0	Λ	

Kevin King	5	5	0	0.0	0.0	0
FIELD GOALS	FGM/F	GA	PERC	CENT	RESU	LTS
Mason Crosby		1-1	1	0.00		(57)
TOTAL		1-1	1	0.00		

0 1.0 10.0 0

0.0 0.0 0

0

DETROIT (AP) — Aaron Rodgers ran for a score and threw three touchdown passes to lift the Packers to a 31-24 win over the the Detroit Lions to clinch the NFC North tile. Green Bay (10-3) also moved into the top spot in the NFC and repeated as division champion with its win and Minnesota's loss to Tampa Bay. The Lions (5-8) loss Matthew Stafford in the fourth quarter with a rib injury, but their loss was tied to their inability to stop Rodgers, who finished 26 of 33 for 290 yards, three TDs and did not throw an interception for a third straight game. He also ran 6 yards untouched for his 30th career rushing TD to break Tobin Rote's team record for a QB. Davante Adams also broke a Tranchise record by extending his touchdown reception streak to eight games, turning a short pass from Rodgers into a 56-yard touchdown in the first quarter. Rodgers also threw a 14-yard TD pass to Marquez Valdes-Scantling's back shoulder to put the Packers ahead 14-7 in the opening minute of the second quarter. Robert Tonyan made his ninth TD reception erly in the fourth quarter. Green Bay made it a two-score game with 3:30 remaining on Mason Crosby's 57-yard field goal. Chase Daniel replaced Stafford and led a drive that ended with Matt Prater's 32-yard field goal with

TOTAL 1-1 100.0 **Team Statistics Packers** Lions First Downs 3rd Down Eff. (Made/Att/Pct) 27 5/10/50% 26 8/11/73% 4th Down Eff. (Made/Att/Pct) 0/0/0% 0/0/0%

FGM/FGA

Total Net Yards	410	293
Total Plays	64	59
Yards Per Play	6.4	5.0
Rushes/Net Yards	31/120	15/51
Net Passing	290	242
Pass Attempts/Completions	33/26	40/27
Had Intercepted	0	0
Sacked/Yards Lost	0/0	4/31
Punts/Average	2/50.5	3/44.7
Penalties/Yards	12/68	4/30
Fumbles/Lost	0/0	0/0
Possession Time	35:30	24:30

0.0 0.0 0

PERCENT

100.0

0.0 0

RESULTS

(32)



WEEK 15

Carolina Panthers 16, Green Bay Packers 24 0 👄 Lambeau Field 👄 Dec 19, 2020



16 24

Carolina Panthers Green Bay Packers

Carolina Panthers Starters

OFFENS	E		DEFENSE		
LT	73	T. Scott	DE	53	B. Burns
LG	64	C. Reed	DT	93	B. Roy
C	61	M. Paradis	DT	95	D. Brown
RG	67	J. Miller	DE	97	Y. Gross-Matos
RT	72	T. Moton	WILL	54	S. Thompson
TE	82	C. Manhertz	MIKE	56	J. Carter Jr.
TE	86	C. Thompson	SAM	21	J. Chinn
WR	11	R. Anderson	CB	26	D. Jackson
WR	16	B. Zylstra	CB	25	T. Pride Jr.
RB	28	M. Davis	SS	31	J. Burris

Green Bay Packers Starters

OFFEN	SE		DEFENS	E		
WR	17	D. Adams	DE	94	D. Lowry	
TE	89	M. Lewis	NT	97	K. Clark	
LT	69	D. Bakhtiari	OLB	52	R. Gary	
LG	62	L. Patrick	ILB	58	C. Kirksey	
С	74	E. Jenkins	ILB	51	K. Barnes	
RG	77	B. Turner	OLB	55	Z. Smith	
RT	71	R. Wagner	CB	23	J. Alexander	
WR	83	M. Valdes-Scantling	CB	20	K. King	
WR	13	A. Lazard	CB	39	C. Sullivan	
QB	12	A. Rodgers	S	31	A. Amos	
RR	33	A lones	S	26	D Causage	

: Alex Kemp (55), Umpire: Carl Paganelli (124), Down Judge: Dana McKenzie (8), Line Judge: Greg Bradley (98), Field Judge: Terry Brown (43), Side Judge: Jabir Walker (26), Back Judge: Matt Edwards

Scoring Drives

TEAM	QTR	TIME	SCORING PLAY	CAR	GB
Packers	1	09:54	R.Tonyan 1 yd. pass from A.Rodgers (M.Crosby kick) (7-81, 3:43)	0	7
Panthers	1	05:57	J.Slye 36 yd. Field Goal (8-57, 3:57)	3	7
Packers	2	14:09	A.Rodgers 6 yd. run (M.Crosby kick) (13-75, 6:48)	3	14
Packers	2	03:58	A.Jones 8 yd. run (M.Crosby kick) (7-47, 3:31)	3	21
Panthers	3	05:15	T.Bridgewater 13 yd. run (J.Slye kick) (7-51, 3:53)	10	21
Panthers	4	08:39	J.Slye 22 yd. Field Goal (16-76, 8:44)	13	21
Packers	4	03:39	M.Crosby 51 yd. Field Goal (10-42, 5:00)	13	24
Panthers	4	02:04	J.SIve 33 vd. Field Goal (6-61, 1:35)	16	24

Carolina Panthers

ATT	CP		SK/YD	TD	LG	INT	RTG
35	21	258	3/9	0	40	0	82.8
35	21	258	3/9	0	40	0	82.8
A	TT	YD	S A	AVG		LG	TD
	14	5	9	4.2		12	0
	4	2	6	6.5		13t	1
	4	2	3	5.8		12	0
	2		6	3.0		5	0
	1		1	1.0		1	0
	1		1	1.0		1	0
	1	-	1 -	1.0		-1	0
	27	11	5	4.3	- 1	3T	1
1	10	YD	S I	AVG		LG	TD
	6	13	1 2	21.8		40	0
	4	4:	2 1	10.5		16	0
	3	2	9	9.7		15	0
	3	2	4	8.0		11	0
	2	2	1 1	10.5		15	0
	2		2	1.0		8	0
	1		9	9.0		9	0
	21	25	B 1	12.3		40	0
TO	Τ	SOLO	AST	SC	K	YDS	INT
		5	2	0.	0	0.0	0
	7	6	1	0.	0	0.0	0
	6	2	4	0.	0	0.0	0
	35 35 A	35 21 35 21 ATT 14 4 4 2 1 1 1 1 27 NO 6 4 4 3 3 2 2 2 1 1 27	35 21 258 35 21 258 ATT VD 14 52 4 2 2 1 1 1 1 - 27 11 NO YB: 6 13 3 2: 2 2 2 2 1 1 25 TOT SOLO 7 5 7 6	35 21 258 3/9 35 21 258 3/9 ATT YOS 4 14 59 4 26 4 23 2 6 1 1 1 1 1-1 27 115 NO YOS 6 131 4 4 22 3 29 3 24 2 21 2 2 1 9 21 258 1 TOT SOLO AST 7 5 2 7 6 1	35 21 258 3/9 0 35 21 258 3/9 0 ATT YDS AVG 14 59 4.2 4 26 6.5 4 23 5.8 2 6 3.0 1 1 1 1.0 1 1 -1 -1.0 27 115 4.3 NO YDS AVG 6 131 21.8 4 42 10.5 3 29 9.7 3 24 8.0 2 21 10.5 2 2 1 10.5 2 2 1 10.5 2 2 2 1.0 1 9 9.0 21 258 12.3 TOT SOLO AST SC 7 5 2 0.0 6 1 0.0	35 21 258 3/9 0 40 ATT YOS AVG 14 59 42 4 26 6.5 4 23 5.8 2 6 3.0 1 1 1 1.0 1 1 1.0 27 115 4.3 1 NO YDS AVG 6 131 21.8 4 42 10.5 3 29 9.7 3 24 8.0 2 2 1 10.5 2 2 1.0 1 9 9.0 21 258 12.3 TOT SOLO AST SCK 7 5 2 0.0 7 6 1 0.0	35 21 258 399 0 40 0 0 ATT YOS AVG LG 14 59 6.5 131 4 23 5.8 12 2 6 3.0 55 1 1 1 0.0 1 1 1 1.0 1 1 1 -1 -1.0 -1 27 115 4.3 13T NO YOS AVG LG 6 131 21.8 40 4 42 10.5 16 3 29 9.7 15 3 24 8.0 11 2 2 1 10.5 15 2 2 1.0 8 1 9 9.0 9 21 258 12.3 40 TOT SOLO AST SCK YDS 7 5 2 0.0 0.0 7 6 1 0.0 0.0 7 6 1 0.0 0.0

Green E	Bay	Packers							
PASSING		ATT	CP	YDS	SK/YD	TD	LG	INT	RTG

Aaron Rodgers

TOTAL

TOTAL .	29	20	143	5/47	- 1	22	0	91.6
RUSHING	A	TT	YDS	F	AVG	L	.G	TD
Aaron Jones		20	145		7.3	4	16	1
Aaron Rodgers		5	26		5.2		10	1
AJ Dillon		1	18	1	8.0		18	0
In annual MCIII annua			· ·		0.0		c	0

29 20 143 5/47 1 22 0 91.6

7.2

RECEIVING	NO	YDS	AVG	LG	TD
Davante Adams	7	42	6.0	14	0
Allen Lazard	5	56	11.2	22	0
Robert Tonyan	3	18	6.0	10	1
Aaron Jones	3	13	4.3	9	0
Jamaal Williams	2	14	7.0	12	0
TOTAL	00	4.40	7.0	00	

INT	TOP DEFENSE	TOT	SOLO	AST	SCK	YDS	INT
0	Christian Kirksey	9	5	4	0.0	0.0	0
0	Adrian Amos	7	6	1	1.0	0.0	0
0	Darnell Savage	6	6	0	0.0	0.0	0

FIELD GOALS	FGM/FGA	PERCENT	RESULTS
Mason Crosby	1-1	100.0	(51)
TOTAL	1-1	100.0	

GREEN BAY, Wis. (AP) - Aaron Jones rushed for 145 yards and a touchdown as the NFC North champions reached the end zone on their first there series before hanging on to beat the Carolina Panthers 24-16 on Saturday night. Aaron Rodgers threw for 143 yards and produced a touchdown pass — his 40th of the season — and a touchdown run for the Packers. Rodgers is the first player in NFL history to throw at least 40 rackets. Nougers is the lims player in wrt inition to throw at least 40 touchdown passes in three separate seasons; he had 45 during his 2011 MVP campaign and 40 in 2016. Green Bay (11-3) won its fourth straight despite getting outscored 13-3 and outgained 214-49 in the second half. The despite getting outscored 13-3 and outgained 214-49 in the second half. The Packers built a 21-5 halftime lead before withstanding a comeback attempt from a gritty Carolina team playing without injured running back Christian McCaffrey and left tackle Russell Okung. Carolina had a chance to force overtime when it got the ball at its 20-yard line with 55 seconds and no timeouts remaining. But the Panthers only got to the 26 before losing the ball on downs. Carolina's Teddy Bridgewater was 21 of 35 for 258 yards with a touchdown run, but he also had a critical fumble. D.J. Moore caught six paces for 131 yards and here Slow kieled there field poals. passes for 131 yards, and Joey Slye kicked three field goals.

FGM/FGA

3-3

3-3

PERCENT

100.0

100.0

RESULTS.

(36 22 33)

Team Statistics	Panthers	Packers
First Downs	20	20
3rd Down Eff. (Made/Att/Pct)	4/12/33%	5/12/42%
4th Down Eff. (Made/Att/Pct)	1/2/50%	0/0/0%
Total Net Yards	364	291
Total Plays	65	61
Yards Per Play	5.6	4.8
Rushes/Net Yards	27/115	27/195
Net Passing	249	96
Pass Attempts/Completions	35/21	29/20
Had Intercepted	0	0
Sacked/Yards Lost	3/9	5/47
Punts/Average	4/45.8	6/45.8
Penalties/Yards	7/66	5/50
Fumbles/Lost	2/1	0/0
Possession Time	30:51	29:09

FIFI D GOALS

Joey Slye TOTAL



WEEK 16



Tennessee Titans 14, Green Bay Packers 40 0 👄 Lambeau Field 👄 Dec 27, 2020

14 40

Tennessee Titans Green Bay Packers

Tennessee Titans Starters

OFFEN	ISE		DEFENSE			
WR	11	A. Brown	DT	98	J. Simmons	
WR	84	C. Davis	DT	93	T. Tart	
G	76	R. Saffold III	DL	90	D. Jones	
C	60	B. Jones	OLB	58	H. Landry III	
TE	81	J. Smith	OLB	42	B. Reed	
TE	87	G. Swaim	LB	54	R. Evans	
T	71	D. Kelly	LB	51	D. Long Jr.	
QB	17	R. Tannehill	CB	21	M. Butler	
RB	22	D. Henry	CB	25	A. Jackson	
			S	31	K. Byard	

Green Bay Packers Starters

_		_~, . ~	011010	-			
OFFEN	SE			DEFENSE			
WR	17	D. Adams		DE	94	D. Lowry	
TE	89	M. Lewis		NT	97	K. Clark	
LT	69	D. Bakhtiari		DE	96	K. Keke	
LG	74	E. Jenkins		OLB	91	P. Smith	
C	63	C. Linsley		ILB	58	C. Kirksey	
RG	77	B. Turner		ILB	51	K. Barnes	
RT	71	R. Wagner		OLB	55	Z. Smith	
TE	49	D. Dafney		CB	23	J. Alexander	
WR	13	A. Lazard		CB	20	K. King	
QB	12	A. Rodgers		S	31	A. Amos	
RB	33	A Jones		S	26	D Savage	

Scoring Drives

TEAM	QTR	TIME	SCORING PLAY	TEN	GB
Packers	1	09:55	D.Adams 5 yd. pass from A.Rodgers (kick failed, wl) (8-60, 5:05)	0	6
Packers	2	14:54	E.St. Brown 21 yd. pass from A.Rodgers (run failed) (10-80, 5:56)	0	12
Packers	2	10:46	D.Adams 7 yd. pass from A.Rodgers (M.Crosby kick) (6-34, 2:44)	0	19
Titans	2	00:37	J.Smith 12 yd. pass from R.Tannehill (S.Gostkowski kick) (10-71, 3:39)	7	19
Titans	3	12:01	R.Tannehill 45 yd. run (S.Gostkowski kick) (5-66, 2:59)	14	19
Packers	3	10:27	D.Adams 8 yd. pass from A.Rodgers (M.Crosby kick) (3-66, 1:34)	14	26
Packers	3	03:35	A.Dillon 30 yd. run (M.Crosby kick) (9-74, 5:48)	14	33
Packers	4	02:25	A.Dillon 7 yd. run (M.Crosby kick) (9-91, 6:03)	14	40

ATT 24	CP	vne	01/0/0													
24		IDO	SK/YD	TD	LG	INT	RTG	PASSING	ATT	CP	YDS S	K/YD	TD	LG IN	T F	RTG
	11	121	2/17	1	19	2	40.5	Aaron Rodgers	25	21	231	1/17	4	32	1 12	28.1
2	0	0	0/0	0	0	0	39.6	TOTAL	25	21	231	1/17	4	32	1 12	8.1
26	11	121	2/17	1	19	2	37.5									
А	TT	YD	S A	VG	ı	LG	TD	RUSHING		TT	YDS	3 1	AVG	LG	i	TD
	23	9	В	4.3		10	0	AJ Dillon		21	124	1	5.9	30	t	2
	3	5	5 1	8.3	4	5t	1	Aaron Jones		10	94	1	9.4	59)	0
	1		3	3.0		3	0	Aaron Rodgers		3	19	9	6.3	14	ļ	0
	27	15	6	5.8	4	5T	1	Tim Boyle		3	-3	3	1.0	-1		0
								TOTAL		37	234	1	6.3	59)	2
N	10	YDS	S A	VG	L	.G	TD	RECEIVING	1	10	YDS	ı	VG	LG	i	TD
	4	43	3 1	8.0	1	12	0	Davante Adams		11	142	. 1	2.9	32		3
	3	30) 1	0.0	- 1	2t	- 1	Aaron Jones		2	14		7.0	9	1	0
	1	19) 1	9.0	- 1	19	0	Allen Lazard		2	14		7.0	7		0
	1	12	2 1	2.0	- 1	12	0	Tavon Austin		2	5		2.5	6	i	0
	1	11	1 1	1.0	1	11	0	Equanimeous St. Brown		1	21	2	1.0	21		- 1
	1	6	6	6.0		6	0	Robert Tonyan		1	17	1	7.0	17		0
	11	121	1	1.0	- 1	19	- 1	Dominique Dafney		1	13	- 1	3.0	13		0
								AJ Dillon		1	5		5.0	5		0
								TOTAL		21	231	1	1.0	32	!	4
TO	Г :	SOLO	AST	SCI	ΚY	/DS	INT	TOP DEFENSE	TO	T	SOLO	AST	SC	K YE	S	INT
	9	8	1	0.0	0	0.0	0	Krys Barnes		7	5	2	0.	0 0	.0	0
	9	6	3	0.0	0	0.0	0	Adrian Amos		5	4	- 1	0.	0 0	.0	0
	В	3	5	0.0	0	0.0	0	Darnell Savage		5	2	3	0.	0 0	.0	1
F	GM/	FGA	PER	CENT		RES	ULTS	FIELD GOALS		FGM,	FGA	PER	CENT	F	RESU	LTS
	2 2 2 6 A A TO	2 0 26 11 ATT 23 3 1 27 NO 4 4 3 1 1 1 1 1 1 1 1 1 1 1 1 1 1 1 1 1	2 0 0 0 26 11 121 ATT YOU 23 9 3 5 1 1 12 1 1 1 1 1 1 1 1 1 1 1 1 1 1 1	2 0 0 0/0 26 11 121 2/17 ATT YDS A 23 98 3 55 1 1 3 27 156 NO YDS A 4 43 1 1 19 1 1 12 1 1 16 11 12 1 1 16 11 12 1 TOT SOLO AST 9 8 1 9 6 3 8 3 5	2 0 0 0/0 0 26 11 121 2/17 1 ATT YDS AVG 23 98 4.3 3 55 18.3 1 3 3.0 27 156 5.8 NO YDS AVG 4 43 10.8 3 30 10.0 1 19 19.0 1 12 12.0 1 11 11.0 1 6 6.0 11 121 11.0 TOT SOLO AST SCI 9 8 1 0.0 9 6 3 0.0 8 3 5 0.0	2 0 0 0/0 0 0 0 0 26 11 121 2/17 1 19 ATT YDS AVG 1 23 98 4.3 3 55 18.3 4 1 3 3.0 27 156 5.8 4 NO YDS AVG 1 4 43 10.8 3 30 10.0 1 1 19 19.0 1 1 12 12.0 1 1 16 6.0 11 121 11.0 1 6 6.0 1 121 11.0 1 6 6.0 1 121 11.0 1	2 0 0 0 00 0 0 0 0 0 0 0 26 11 121 2/17 1 19 2	2 0 0 0/0 0 0 0 39.6 26 11 121 2/17 1 19 2 37.5 ATT YDS AVG LG TD 23 98 4.3 10 0 3 55 18.3 451 1 1 3 3.0 3 0 27 156 5.8 45T 1 NO YDS AVG LG TD 4 4 43 10.8 12 0 3 3 30 10.0 121 1 1 19 19.0 19 0 1 12 12.0 12 0 1 112 12.0 12 0 1 112 12.0 12 0 1 12 12.0 12 10 1 6 6.0 6 0 11 121 11.0 19 1 TOT SOLO AST SCK YDS INT 9 8 1 0.0 0.0 0 9 6 3 0.0 0.0 0 8 3 5 0.0 0.0 0	2 0 0 0 0/0 0 0 0 39.6 TOTAL	2 0 0 0 0/0 0 0 0 39.6 TOTAL 25	2	2 0 0 0 0/0 0 0 0 39.6 TOTAL 25 21 231	2 0 0 0 00 0 0 0 0 39.6 TOTAL 25 21 231 1/17 26 11 121 2/17 1 19 2 37.5 TOTAL 25 21 231 1/17 26 11 121 2/17 1 19 2 37.5 TOTAL 25 21 231 1/17 27 1 19 2 37.5 TOTAL 27 1 19 2 37.5 TOTAL 27 1 124	2 0 0 0 0/0 0 0 0 39.6 TOTAL 25 21 231 1/17 4	2 0 0 0 00 0 0 0 0 39.6 TOTAL 25 21 231 1/17 4 32 26 11 121 2/17 1 19 2 37.5	2 0 0 0 00 0 0 0 0 39.6 TOTAL 25 21 231 1/17 4 32 1 12 26 11 121 2/17 1 19 2 37.5 TOTAL 25 21 231 1/17 4 32 1 12 26 11 121 2/17 1 19 2 37.5 TOTAL 25 21 231 1/17 4 32 1 12 12 27 1 19 2 37.5 TOT SOLO AST SCK YDS INT TOP DEFENSE TO SAVGE LG TO BUSHING ATT YDS AVG LG LG TO AJDIIIon 21 124 5.9 30t

GREEN BAY, Wis. (AP) — Aaron Rodgers and Davante Adams created a picturesque atmosphere as they connected for three touchdown passes on a snow-covered Lambeau Field. Rodgers, who went 21 for 25 for 231 yards with an interception, threw four touchdown passes as the Packers trounced the Tennessee Titans 40-14 for their fifth consecutive victory Sunday night. This game showcased why the Packers (12-3) want to make sure the playoffs go through Lambeau after losing on the road in three of the last six NFC championship games. With snow falling throughout the first half and continuing to cover much of the field the rest of the game, Green Bay moved the ball at will all night. Green Bay ran wild behind 124 yards and two touchdowns from A.J. Dillon and 94 yards from Aaron Jones. Dillon, a second-round pick from Boston College, had run for just 115 yards all season during a rookie year in which he spent over a month on the COVID-19 reserve list. Adams' three fouchdown catches gave him 17 this season, one off the Packers' single-season record that Sterling Sharpe set in 1994. Adams, who caught 11 passes for 142 yards Sunday, leads the NFL in touchdown receptions despite missing two games with a hamstring injury. The Packers' defense also played well while picking off two passes from Ryan Tannehill, who went 11 of 24 for 121 yards. Tennessee's Derrick Henry rushed for 98 yards on 23 carries, ending his streak of nine consecutive road games in which he'd run for at least 100 yards.

No Field Goals

Team Statistics	Titans	Packers
First Downs	15	27
3rd Down Eff. (Made/Att/Pct)	5/11/45%	4/8/50%
4th Down Eff. (Made/Att/Pct)	0/1/0%	1/2/50%
Total Net Yards	260	448
Total Plays	55	63
Yards Per Play	4.7	7.1
Rushes/Net Yards	27/156	37/234
Net Passing	104	214
Pass Attempts/Completions	26/11	25/21
Had Intercepted	2	1
Sacked/Yards Lost	2/17	1/17
Punts/Average	4/43.5	0/0.0
Penalties/Yards	3/15	0/0
Fumbles/Lost	1/0	1/0
Precession Time	23-23	36:37

No Field Goals



WEEK 17 Green Bay Packers 35, Chicago Bears 16 0 Soldier Field S Jan 3, 2021



35 16

Chicago Bears ...

Green Bay Packers

Chicago Bears Starters 12 A. Robinson II 11 D. Mooney B. Urban WR LT LG B. Urban
B. Nichols
A. Hicks
K. Mack
D. Trevathan
R. Smith C. Leno Jr. C. Whitehair 72 65 DT OLB ILB C RG RT TE TE QB G. Ifedi J. Graham R. Quinn K. Fuller 74 80 OLB CB 23 E. Jackson T. Gipson Sr D. Shelley D. Montgomery

Green Bay Packers Starters

OFFENS	SE .		DEFENSE			
WR	17	D. Adams	DE	94	D. Lowry	
TE	89	M. Lewis	NT	97	K. Clark	
LT	77	B. Turner	OLB	91	P. Smith	
LG	74	E. Jenkins	ILB	58	C. Kirksey	
C	63	C. Linsley	ILB	51	K. Barnes	
RG	62	L. Patrick	OLB	55	Z. Smith	
RT	71	R. Wagner	CB	23	J. Alexander	
TE	49	D. Dafney	CB	20	K. King	
WR	13	A. Lazard	CB	39	C. Sullivan	
QB	12	A. Rodgers	S	31	A. Amos	
RB	33	A. Jones	S	26	D. Savage	

OFFICIALS: Referee: Craig Wrolstad (4), Umpire: Fred Bryan (11), Down Judge: Mark Hittner (28), Line Judge: David Oliver (24), Field Judge: Aaron Santi (50), Field Judge: Davie Hawkshaw (107), Back Judge: Keith Ferguson (61), Replay Official: Terri Valenti, Replay Assistant: Michael Lennie

Scoring Drives

TEAM	QTR	TIME	SCORING PLAY	GB	CHI
Bears	1	07:31	D.Montgomery 2 yd. run (C.Santos kick) (14-60, 7:29)	0	7
Packers	2	14:55	R.Tonyan 3 yd. pass from A.Rodgers (M.Crosby kick) (12-80, 7:36)	7	7
Bears	2	10:08	C.Santos 30 yd. Field Goal (4-8, 2:12)	7	10
Packers	2	08:31	M.Valdes-Scantling 72 yd. pass from A.Rodgers (M.Crosby kick) (3-78, 1:37)	14	10
Packers	2	03:57	D.Dafney 13 yd. pass from A.Rodgers (M.Crosby kick) (6-22, 3:39)	21	10
Bears	2	00:03	C.Santos 27 yd. Field Goal (13-62, 3:54)	21	13
Bears	3	05:30	C.Santos 20 yd. Field Goal (11-87, 6:50)	21	16
Packers	4	03:47	A.Jones 4 yd. run (M.Crosby kick) (12-76, 7:35)	28	16
Packers	4	02:56	D.Adams 6 yd. pass from A.Rodgers (M.Crosby kick) (3-26, 0:17)	35	16

Green Bay Pack	ers							
PASSING	ATT	CP	YDS	SK/YD	TD	LG	INT	RTG
Aaron Rodgers	24	19	240	1/3	4	72	0	147.9
TOTAL	24	19	240	1/3	4	72	0	147.9
RUSHING	ı	ATT	YI	os	AVG		LG	TD
Aaron Jones		11		42	3.8		10	1
Jamaal Williams		5		26	5.2		14	0
Aaron Rodgers		1		4	4.0		4	0
Marquez Valdes-Scantling		1		4	4.0		4	0
AJ Dillon		1		3	3.0		3	0
TOTAL		19		79	4.2		14	1
RECEIVING		00	YD	S .	AVG		LG	TD
Davante Adams		6	4	6	7.7		9	- 1
Aaron Jones		4	4	3	10.8		17	0
Marquez Valdes-Scantling		2	8	7 .	43.5		72t	- 1
Robert Tonyan		2	1	8	9.0		15	1
Allen Lazard		2	1	7	8.5		14	0
Dominique Dafney		1	1	3	13.0		13t	- 1
Marcedes Lewis		1		9	9.0		9	0
Tavon Austin		1		7	7.0		7	0
TOTAL		19	24	0	12.6		72T	4
TOP DEFENSE	TO	T	SOLO	AST	SC	CK	YDS	INT
Krys Barnes	1-	4	8	6	0	.0	0.0	0
Darnell Savage	1	0	8	2	0	.0	0.0	0
Kevin King	1	0	7	3	0	.0	0.0	0

Chicago	Bears
PASSING	

Mitchell Trubisky	42	33	252	1/4	0	53	- 1	81.7
TOTAL	42	33	252	1/4	0	53	1	81.7
RUSHING	F	\TT	YDS	A	VG	L	G	TD
David Montgomery		22	69	;	3.1		8	1
Mitchell Trubisky		4	22		5.5	- 1	3	0
Cordarrelle Patterson		4	18		4.5		7	0
Artavis Pierce		1	-1	-	1.0		-1	0
TOTAL		31	108	3	3.5	1	3	- 1

ATT CP YDS SK/YD TD LG INT RTG

RECEIVING	NO	YDS	AVG	LG	TD
Darnell Mooney	11	93	8.5	53	0
David Montgomery	9	63	7.0	14	0
Cole Kmet	7	41	5.9	11	0
Allen Robinson II	2	37	18.5	23	0
Anthony Miller	2	13	6.5	7	0
Jimmy Graham	2	5	2.5	3	0
TOTAL	33	252	7.6	53	0

Krys Barnes	14	8	6	0.0	0.0	0
Darnell Savage	10	8	2	0.0	0.0	0
Kevin King	10	7	3	0.0	0.0	0
FIFI D GOALS	FGM/I	-CA	PERC	PENT	RESI	27 1

TOP DEFENSE	TOT	SOLO	AST	SCK	YDS	IN1
Danny Trevathan	8	4	4	0.0	0.0	0
Eddie Jackson	4	2	2	0.0	0.0	0
Josh Woods	4	4	0	0.0	0.0	0

FGM/FGA PERCENT


RESULTS

No Field Goals	Cairo Santos TOTAL	3-3 3-3	100.0 100.0	(30, 27, 20)
CAGO (AP) — Aaron Rodgers threw for four touchdowns, breaking his chise record for scoring passes in a season, and Green Bay clinched the	Team Statistics First Downs	Packer	'S	Bears 21

FIELD GOALS

CHICAGO (AP) — Aaron Rodgers threw for four touchdowns, breaking his franchise record for scoring passes in a season, and Green Bay clinched the No. 1 seed in the NFC by beating the playoff-bound Chicago Bears 35-16. The Packers (13-3) earned a bye while winning their sixth in a row and beat Chicago (8-6) for the 19th time in 22 games, counting the postseason. Rodgers joined Peyton Manning (2004 and 2013) as the only players to throw for at least 45 fouchdowns in multiple seasons. He now has 48 surpassing his previous high of 45 in his first MVP season of 2011, and just five interceptions. Rodgers completed 19 of 24 passes for 240 yards without getting picked off and had a 147.9 rating, He also improved to 21-5 against Chicago, counting the postseason. Davante Adams broke Sterling Sharpe's team record for receptions in a season and tied his mark for touchdown catches in a year on Sunday. Adams had six receptions to bump his total to 115 and surpass Sharpe's mark of 112 in 1993. His 6-yard score late in the game gave him 18 TD's, matching Sharpe's team record in 1994. Marquez Valdes-Scanting became the first Packer since Jordy Nelson in 2014 with two touchdown catches of 70 or more yards in a season, catching a 72-yarder in the second quarter. Aaron Jones ran for a score in the closing minutes. Mitchell Trubisky went 33 for 42 with 252 yards and an interception. Rooke barnell Mooney set career highs with 11 catches and 93 yards before leaving early in the fourth period with an ankle injury. David
yards before leaving early in the fourth period with an ankle injury. David Montgomery ran for 69 yards and a touchdown and caught nine passes for
63 yards. Cairo Santos made all three field goals, extending his streak to a franchise-record 27.

Team Statistics	Packers	Bears
First Downs	17	21
3rd Down Eff. (Made/Att/Pct)	4/7/57%	6/15/40%
4th Down Eff. (Made/Att/Pct)	0/0/0%	5/6/83%
Total Net Yards	316	356
Total Plays	44	74
Yards Per Play	7.2	4.8
Rushes/Net Yards	19/79	31/108
Net Passing	237	248
Pass Attempts/Completions	24/19	42/33
Had Intercepted	0	1
Sacked/Yards Lost	1/3	1/4
Punts/Average	2/43.5	1/53.0
Penalties/Yards	4/30	1/16
Fumbles/Lost	1/1	1/1
Possession Time	24:31	35:29





Ht; 6-1 | Wt; 215 | Born; December 24, 1992 | NFL Games Played/Started; 100/93 | Acquired; D2-14

AT A GLANCE ...

- » Leads the NFL in receiving TDs (58), 11 more than any other player over that span, and games with at least one TD catch (43) since
- Is the only player in the league to rank in the top five in the NFL in receiving yards per game and receptions per game in each of the last three seasons. Ranks No. 2 in the NFL in receiving yards per
- game (91.6) and receptions per game (7.5) since 2018.

 Leads the league with four seasons of 10-plus receiving TDs since 2016, with no other player posting more than two seasons over that span.
- Has posted 10-plus receiving TDs four times in his career (2016-18, 2020), tied with WR Sterling Sharpe (1989, 1992-94) for the most in team history
- Has 43 TD catches in the red zone since 2016, the second most in NFL history over a five-season span behind only Cris Carter (46 from 1995-99).
- Was named to his fourth consecutive Pro Bowl this season, becoming just the second Green Bay WR to be honored for four-plus straight years (James Lofton, 1980-85).
- Was the only player in the NFL with 70-plus receptions and 10-plus TD catches each season from 2016-18. Joined Sharpe (1992-94) as the only players in team history to accomplish the feat in three straight seasons.
- Has posted 14 games in his career with 10-plus catches, the most in franchise history (Sharpe and WR Donald Driver, seven each)
- » Has registered 546 receptions since entering the NFL in 2014, the second most in franchise history by a player in his first seven NFL seasons behind only Sharpe (595). Reached 500 catches in his
- 95th career game, the fastest in team history (Sharpe, 96).

 Is one of only six players in league history to register 540-plus receptions and 60-plus receiving TDs in his first seven seasons (Sharpe, Marvin Harrison, Randy Moss, Calvin Johnson, Larry

2020 SEASON: Started all 14 games he played in and posted a franchise-record 115 receptions for 1,374 yards (11.9 avg.) and 18 TDs, matching WR Sterling Sharpe's single-season team record set in 1994 for receiving TDs... NFL history to register 100-plus receptions and 18-plus receiving TDs in a season...Led the NFL in receiving TDs, receiving yards per game (98.1) and receptions per game (8.2), becoming the first NFL player to lead the league in all three categories since Sharpe in 1992...Became the first player in league history to post 15-plus receiving TDs and average 95-plus receiving yards and eight-plus receptions per game...Ranked tied for No. 2 in the league in receptions, tied for No. 5 in receiving yards and tied for league in receptions, teel for No. 5 in receiving yards and teel for No. 2 in 10-yard receiving games (seven) despite missing two games due to injury...Earned first-team All-Pro honors from *The Associated Press*, the first Packers WR to receive first-team recognition since Antonio Freeman in 1998...Was selected to his fourth straight Pro Bowl, joining James Lofton (six straight, 1980-85) as the only WRs in team history to be selected in four-plus consecutive seasons. plus consecutive seasons...Joined Sharpe as the only players in team history with two 100-catch seasons (also 2018)...Posted four games this season with 10-plus receptions and two-plus receiving TDs, tied with WR Cris Carter (1995) for the most by an NFL player in a single season...Registered five games with 10plus catches, the most in a season in team history and tied for the most in the league this season... Had multiple TD catches in five games this season, the second most in franchise annals (Don Hutson, six in 1942)...Posted three TD catches in a game twice this season, tying the franchise mark (Hutson, 1938 and 1942; Sharpe, 1994)...Had five games with 10-plus catches, 100-plus Sharpe, 1994)...had hive games with 10-pius catches, 100-pius receiving yards and a receiving 10 this season, the second most in a season in league history (WR Michael Thomas, six in 2019)...Posted two games on the season with 13-pius catches, 150-pius receiving yards and two-pius receiving TDs (Weeks 1 and 7), tied for the most in NFL history (Anquan Boldin, 2007; Dwayne Bowe, 2010)...Became the first player in team history to have three games with 10-pius catches and 150-pius receiving yards in a season... Had seven games this season with 100-plus receiving yards and a TD, tied with WR Jordy Nelson (2014) for the most in franchise history...Led the NFL in red-zone receptions (23) and TDs (14)...Ranked No. 1 in the NFL in thirddown receiving yards (405), No. 3 in third-down catches (29) and tied for No. 3 in third-down TD receptions (four)...Had a careerhigh 10 receptions of 30-plus yards on the season, tied for No. 5

in the league, and five catches of 40-plus yards (tied career high), tied for No. 4 in the NFL...At Minnesota (Sept. 13): Started and played 70 of 78 snaps, matching Hutson's single-game franchise record (Nov. 22, 1942) for receptions with 14 catches for 156 yards (11.1 avg.) and two TDs. Became just the fourth NFL player in the last 10 seasons (Will Fuller, Antonio Brown, Wes Welker) to in the last to seasolis (will roller, Alliculin of John), we weeker to yost 14-plus receptions for 150-plus yards and two-plus IDs in a game. Had nine catches for 103 yards (11.4 avg.), and a TD in the first half alone, matching his career high for receptions in a half (nine in the first half at Minnesota in 2019). Further extended his franchise record with his 10th game of 10-plus catches and became the first player in team history to register three games with 13-plus catches (Hutson, two). Became the first player in franchise annals to record three consecutive 100-yard games against Minnesota. His first TD came on a 24-yard grab late in the against Millieson and the first half, tapping his feet in bounds on the sideline in front of S Anthony Harris... Vs. Detroit (Sept. 20): Started, but was limited to just 38 snaps after departing the game in the third quarter due to a hamstring injury. Posted three receptions for 36 yards (12.0) avg.)...At New Orleans (Sept. 27): Inactive (hamstring)...Vs. avg.)...At New Unleans (Sept. 27): Inactive (namstring)...vs. Atlanta (Oct. 5): Inactive (hamstring)... At Tampa Bay (Oct. 18): Started and played 52 of 63 snaps, pacing the team with six receptions for 61 yards (10.2 avg.)...At Houston (Oct. 25): Started and played 57 of 62 snaps, finishing with a career-high 196 receiving yards and two TDs on 13 receptions (15.1 avg.) as he joined Hutson (Oct. 18, 1942) as the only players in franchise history to register 13-plus catches, 195-plus receiving yards and two-plus receiving TDs in a game. Accounted for all of Green Bay's third-dawn convergions notific seven receiving for 15. Bay's third-down conversions, posting seven receptions for 125 yards (17.9 avg.) and two TDs on third down, the most receiving yards (17.9 avg.) and two 10 so n third down, the most receiving yards by a Packer on third down since WR Robert Brooks recorded 126 yards on four third-down catches at Chicago on Sept. 11, 1995. Matched his career high with three receptions of 25-plus yards (at Tennessee in 2016), posting a 45-yard TD catch, a 36-yarder and a 28-yarder. Finished the day with a career-high 102 yards after the catch... Vs. Minnesota (Nov. 1): Started and played 71 of 75 snaps, posting a career-high three TD receptions (5, 1, 7 yards). Two of his TD grabs came in the first half, just the second time in his career (2016 at Philadelphia) that he registered two TD catches in a first half. Became the first NFL ne registered two 10 catches in a first hair. Became the first NH-player to have five TD catches against the Vikings in a season and joined Sharpe (five vs. Tampa Bay in 1993) and Hutson (five vs. Cleveland in 1942, six vs. Cleveland in 1938) as the only players in team history to have five-plus receiving TDs against a single opponent in a season. Finished with a team-high seven receptions for 53 yards (7.6 avg.)...At San Francisco (Nov. 5): Started and played 50 of 66 snaps, hauling in 10 passes for 173 yards (17.3 avg.) and a TD. Posted three receptions of 30-plus yards (season-long 49-yarder, 36-yard TD, 34-yarder) in a game for just the second time in his career (Week 10 at Tennessee in 2016). Capped off Green Bay's opening drive with a 36-yard TD catch over CB Emmanuel Moseley. On Green Bay's first possession of the second half, beat CB Jason Verrett down the sideline for a 49-yard catch to the San Francisco 28. Became just the second player in NFL history to have three games in a season with 10-plus receptions, 150-plus receiving yards and a receiving TD (Calvin Johnson, 2012)...**Vs. Jacksonville (Nov. 15)**: Started and played 53 of 65 snaps, missing some time in the second half due to an ankle injury sustained in the third quarter. Led the team with eight receptions for 66 yards (8.3 avg.), highlighted by his leaping 6-vard TD catch with just over nine minutes remaining in the fourth quarter that proved to be the game-winner. It marked his fourth straight game with seven-plus receptions and a receiving TD as he became only the second player in franchise history (Freeman, four-game streak in 1998-99) to accomplish that feat. (Freeman, four-game streak in 1998-99) to accomplish that feat. With his eight catches, brought his career total to 492 as he moved past Hutson (488) for No. 5 in team history. Also moved into a tie with WR Greg Jennings (53) for the No. 6 spot in team history in To catches. At Indianapolis (Nov. 22): Started and played 57 of 60 snaps, leading the team with 106 yards and a TD on seven receptions (15.1 avg.). Posted seven-plus receptions and a receiving TD for the fifth consecutive game, matching the longest streak in NFL history held by three other players (Carter, 1999; T.). Houshmandzadeh, 2007: Adam Thielen, 2018). Registered a 33-yard reception on Green Bay's opening play from scrimmage and added a 20-yard grab early in the second quarter. Scored from 5 yards out on a screen pass midway through the second quarter, his 10th receiving TD of the season as he became just the fourth player in team history (Hutson, Billy Howton, Randall Cobb) to register 10-plus receiving TDs in the first 10 games of a season...Vs. Chicago (Nov. 29): Led the team with six receptions for 61 yards (10.2 avg.) and a TD, his sixth straight game with six-plus catches and a receiving TD, tied for the Second-longest streak in NFL history behind only WR Terrell Owens' seven-game streak in 2007. Caught a 12-yard TD pass Owens' seven-game streak iii 2007. Gaugitt a 12-yard 15 page from Rodgers to cap off Green Bay's opening drive, which was his 500th career reception as he set a franchise mark by reaching it in his 95th career game (Sharpe, 96)...Vs. Philadelphia (Dec. 6): Started and played 54 of 61 snaps, leading the team with 10 receptions for 121 yards (12.1 avg.) and two TDS. Tied franchise record (Hutson; 1941-42, 1943-44) by posting a receiving TD in his seventh straight game. Also matched Owens' NFL mark (2007) by recording six-plus receptions and a receiving TD in his seventh consecutive game. Went over the 1,000-yard mark for the season, the second time he has done so in the Packers' first 12 games (2018), the first Packer to do so twice since Sharpe (1989, 1992). His second TD reception of the game, a 9-yard grab midway through the third quarter, was the 400th TD pass of Rodgers' career. Started the 99-yard drive off with a 42-yard grab down the middle between CBs Darius Slay and Avonte Maddox. At Detroit (Dec. 13): Started and played 62 of 67 snaps, leading the team with seven receptions for 115 yards (16.4 avg.) and a TD, becoming the first player in franchise history to register a TD catch in eight consecutive games. Became the first player in NFL history to post six-plus receptions and a receiving TD in eight straight games. On Green Bay's opening drive, made a

back-shoulder catch near the Detroit 43 on CB Amani Oruwariye before outrunning him and S Duron Harmon for a season-long 56-yard TD, the second-longest TD reception of his career behind only his 66-yarder vs. Seattle on Dec. 11, 2016...**vs. Carolina** (Dec. 19): Started and played 60 of 62 snaps, leading the team with seven receptions for 42 yards (6.0 avg.). Posted at least six receptions in his 10th straight game, the second-longest streak in team history behind only Sharpe (13 games in 1993-94)...**Vs. Tennessee (Dec. 27):** Led the team with 11 receptions for 142 yards (12.9 avg.) and matched his career high with three TD catches (5, 7, 8 yards). Became just the third player in team history to register 17 receiving TDs in a season, joining Sharpe (18 in 1994) and Hutson (17 in 1941). Brought his season total to 52 receptions at Lambeau Field, the most in team history as he surpassed the previous season high held by him (50 in 2018). ...At Chicago (Jan. 3): Started and played 41 of 46 snaps, leading the team with six receptions for 46 yards (7.7 avg.) and a TD. His six catches brought his season total to 115, moving past Sharpe (112 in 1993) for the single-season franchise record. Caught a 6-yard TD pass with 2:56 remaining in the game, his 18th of the season as he tied Sharpe's single-season team mark set in 1994. Posted six-plus receptions in his 12th straight game, the secondlongest streak in team history behind only Sharpe (13 in 1993-94).

REGULAR SEASON COMPARISON: RECEIVING - LOS ANGELES RAMS

DATE OPP	W/L GP/GS	REC	YDS.	AVG.	TD	LG	TGTS	YAC
10/28/18 GB @ LA	L S	5	133	26.6	0	48	7	39
TOTALS	0/1 1/1	5	133	26.6	0	48	7	39

DAV	ANTE ADA	AMS' NFI	L REG	ULAR SEASON	RECEIVING S	STATISTICS		
						RECEIVING		
DATE	TEAM	GP	GS	NO.	YDS.	AVG.	LG	TD
2014	Packers	16	11	38	446	11.7	45	3
2015	Packers	13	12	50	483	9.7	40	1
2016	Packers	16	15	75	997	13.3	66t	12
2017	Packers	14	14	74	885	12.0	55t	10
2018	Packers	15	15	111	1,386	12.5	57	13
2019	Packers	12	12	83	997	12.0	58	5
2020	Packers	14	14	115	1,374	11.9	56t	18
NFL TO	OTALS	100	93	546	6,568	12.0	66t	62

DAV	ANTE ADA	MS' NFI	. POST	TSEASON RECEIV	ING STATISTI	cs		
					REC	EIVING		
DATE	TEAM	GP	GS	NO.	YDS.	AVG.	LG	TD
2014	Packers	2	2	8	124	15.5	46t	1
2015	Packers	1	0	4	48	12.0	20	1
2016	Packers	3	3	16	217	13.6	32	2
2019	Packers	2	2	17	298	17.5	65	2
NFL TO	OTALS	8	7	45	687	15.3	65	6

SINGLE-GAM	E HIGHS: RUSHING/RECEIVING		
Receptions	14 at Minnesota Vikings, Sep 13, 2020 13 at Houston Texans, Oct 25, 2020	All-purpose yards	196 at Houston Texans, Oct 25, 2020 180 vs. Philadelphia Eagles, Sep 26, 2019
	2 more at 13.	Miscellaneous Tackles	1 vs. Minnesota Vikings, Sep 15, 2019
Receiving Yards	196 at Houston Texans, Oct 25, 2020		1 vs. Buffalo Bills, Sep 30, 2018
	180 vs. Philadelphia Eagles, Sep 26, 2019		4 more at 1.
Longest Receptions	66t vs. Seattle Seahawks, Dec 11, 2016	Most TDs	3 vs. Tennessee Titans, Dec 27, 2020
	58 vs. Philadelphia Eagles, Sep 26, 2019		3 vs. Minnesota Vikings, Nov 01, 2020
Receiving TDs	3 vs. Tennessee Titans, Dec 27, 2020		
	3 vs. Minnesota Vikings, Nov 01, 2020		

100-YARD RECEIVING GAMES (23): REGULAR SEASON

DATE	TEAM	NO.	YDS.	AVG.	LG	TD
11/30/14	PATRIOTS	6	121	20.2	45	0
10/20/16	BEARS	13	132	10.2	24	2
11/13/16	at Titans	6	156	26.0	46	0
11/28/16	at Eagles	5	113	22.6	50	2
12/11/16	SEAHAWKS	4	104	26.0	66t	1
11/19/17	RAVENS	8	126	15.8	33	0
10/07/18	at Lions	9	140	15.6	30	1
10/15/18	49ERS	10	132	13.2	38	2
10/28/18	at Rams	5	133	26.6	48	0
11/15/18	at Seahawks	10	166	16.6	57	0
12/16/18	at Bears	8	119	14.9	28	0
09/15/19	VIKINGS	7	106	15.1	39	0
09/26/19	EAGLES	10	180	18.0	58	0
11/10/19	PANTHERS	7	118	16.9	38	0
12/15/19	BEARS	7	103	14.7	34	1
12/23/19	at Vikings	13	116	8.9	18	0
09/13/20	at Vikings	14	156	11.1	40	2
10/25/20	at Texans	13	196	15.1	45t	2
11/05/20	at 49ers	10	173	17.3	49	1
11/22/20	at Colts	7	106	15.1	33	1
12/06/20	EAGLES	10	121	12.1	42	2
12/13/20	at Lions	7	115	16.4	56t	1
12/27/20	TITANS	11	142	12.9	32	3

100-YARD RECEIVING GAMES (4): POSTSEASON

DATE	TEAM	NO.	YDS.	AVG.	LG	TD
01/11/1	5 COWBOYS	7	117	16.7	46t	1
01/08/1	7 GIANTS	8	125	15.6	31	1
01/12/2	0 SEAHAWKS	8	160	20.0	40t	2
01/19/2	0 at 49ers	9	138	15.3	65	0

2020 GAME-BY-GAME REGULAR SEASON STATISTICS (PACKERS)

2020	GAME-BI-G	WINIT I	LOULA	N JEAJ	014 31	AIIJI	103 (PACKE	NJ)					
				REC	EIVING				RUS	HING				
DATE	OPPONENT	P/S	NO.	YDS.	AVG.	LG	TD	NO.	YDS.	AVG.	LG	TD	W/L	SCORE
09/13	at Vikings	S	14	156	11.1	40	2	0	0	0.0	0	0	W	43-34
09/20	Lions	S	3	36	12.0	17	0	0	0	0.0	0	0	W	42-21
09/27	at Saints					GAME I	NACTI	VE/INJUR	Υ				W	37-30
10/05	Falcons					GAME I	NACTI	VE/INJUR	Υ				W	30-16
10/18	at Buccaneers	S	6	61	10.2	18	0	0	0	0.0	0	0	L	10-38
10/25	at Texans	S	13	196	15.1	45t	2	0	0	0.0	0	0	W	35-20
11/01	Vikings	S	7	53	7.6	15	3	0	0	0.0	0	0	L	22-28
11/05	at 49ers	S	10	173	17.3	49	1	0	0	0.0	0	0	W	34-17
11/15	Jaguars	S	8	66	8.3	22	1	0	0	0.0	0	0	W	24-20
11/22	at Colts	S	7	106	15.1	33	1	0	0	0.0	0	0	L	31-34+
11/29	Bears	S	6	61	10.2	15	1	0	0	0.0	0	0	W	41-25
12/06	Eagles	S	10	121	12.1	42	2	0	0	0.0	0	0	W	30-16
12/13	at Lions	S	7	115	16.4	56t	1	0	0	0.0	0	0	W	31-24
12/19	Panthers	S	7	42	6.0	14	0	0	0	0.0	0	0	W	24-16
12/27	Titans	S	11	142	12.9	32	3	0	0	0.0	0	0	W	40-14
01/03	at Bears	S	6 46 7.7 9 1					0	0	0.0	0	0	W	35-16
2020 T	OTALS	14-14	115	1,374	11.9	56t	18	0	0	0.0	0	0	13-3	

^{+ -} Overtime

2019 GAME-BY-GAME POSTSEASON STATISTICS (PACKERS)

	_			(,				
				REC	EIVING				
DATE	OPPONENT	P/S	NO.	YDS.	AVG.	LG	TD	W/L	SCORE
01/12	Seahawks	S	8	160	20.0	40t	2	W	28-23
01/19	at 49ers	S	9	138	15.3	65	0	L	20-37
2019	TOTALS	2-2	17	298	17.5	65	2	1-1	

2020 GAME-BY-GAME REGULAR SEASON STATISTICS (PACKERS)

			l	KICKOFF	RETURI	NS .			Pl						
DATE	OPPONENT	P/S	RET	YDS	AVG	LG	TD	NO	FC	YDS	AVG	LG	TD	W/L	SCORE
09/13	at Vikings	S	0	0	0.0	0	0	0	0	0	0.0	0	0	W	43-34
09/20	Lions	S	0	0	0.0	0	0	0	0	0	0.0	0	0	W	42-21
09/27	at Saints					GAN	1E INA	CTIVE/II	JURY					W	37-30
10/05	Falcons					GAN	1E INA	CTIVE/II	JURY					W	30-16
10/18	at Buccaneers	S	0	0	0.0	0	0	0	0	0	0.0	0	0	L	10-38
10/25	at Texans	S	0	0	0.0	0	0	0	0	0	0.0	0	0	W	35-20
11/01	Vikings	S	0	0	0.0	0	0	0	0	0	0.0	0	0	L	22-28
11/05	at 49ers	S	0	0	0.0	0	0	0	0	0	0.0	0	0	W	34-17
11/15	Jaguars	S	0	0	0.0	0	0	0	0	0	0.0	0	0	W	24-20
11/22	at Colts	S	0	0	0.0	0	0	0	0	0	0.0	0	0	L	31-34+
11/29	Bears	S	0	0	0.0	0	0	0	0	0	0.0	0	0	W	41-25
12/06	Eagles	S	0	0	0.0	0	0	0	0	0	0.0	0	0	W	30-16
12/13	at Lions	S	0	0	0.0	0	0	0	0	0	0.0	0	0	W	31-24
12/19	Panthers	S	0	0	0.0	0	0	0	0	0	0.0	0	0	W	24-16
12/27	Titans	S	0	0	0.0	0	0	0	0	0	0.0	0	0	W	40-14
01/03	at Bears	S	0	0	0.0	0	0	0	0	0	0.0	0	0	W	35-16
2020 T	OTALS	14-14	0	0	0.0	0	0	0	0	0	0.0	0	0	13-3	

^{+ -} Overtime

Ht: 6-4 | Wt: 304 | Born: July 24, 1995 | NFL Games Played/Started: 45/3 | Acquired: D3-17

AT A GLANCE ...

- » Has played in 38 regular-season games with three starts over the past three seasons (2018-20) while appearing in both 2019
- Played in all 16 games with one start in 2018, posting 26 tackles (17 solo), 11/2 sacks, six tackles for a loss, a forced fumble and three quarterback pressures.
- » Earned first-team All-Southeastern Conference honors from The Associated Press as a senior in 2016 after recording 44 tackles (26 solo), 8½ tackles for a loss, 4½ sacks, a forced fumble, two fumble recoveries (one for a TD) and an interception.
- Was named second-team All-America by AP, the American Football Coaches Association and CBS Sports in 2016. Also was a semifinalist for the Rotary Lombardi Award.
- Earned third-team All-SEC honors from AP as a junior in 2015 after posting 44 tackles (16 solo), three tackles for a loss, two sacks and two forced fumbles.
- As a senior at Dooly County High (Vienna, Ga.), registered 127 tackles, 34 tackles for a loss and seven sacks as he helped lead his team to the Class A state title game.

2020 SEASON: Played in eight games, recording 11 tackles (six solo) and two tackles for a loss...Was inactive (toe) for Week 1 and Week 11...Was placed on injured reserve (toe) on Nov. 25...At Minnesota (Sept. 13): Inactive (toe)...Vs. Detroit (Sept. 20): Made his first game appearance of the season, recording one assisted tackle while playing 12 snaps on defense and eight snaps on special teams... At New Orleans (Sept. 27): Appeared on 11 defensive snaps and 13 special teams snaps, recording one defensive snaps and its special teams snaps, recording one assisted tackle on defense...Vs. Atlanta (Oct. 5): Played on 10 defensive snaps and eight special teams snaps, making one assisted tackle on defense...At Tampa Bay (Oct. 18): Recorded a season-high four tackles (three solo) and a tackle for a loss on 28 season-nigh four tackies (three solo) and a tackie for a loss on 2% defensive snaps. Also played eight snaps on special teams. Late in the third quarter, blew past G Alex Cappa to meet RB LeSean McCoy in the backfield for a 3-yard loss... Alt Houston (Oct. 25): Appeared on 23 defensive plays, making one assisted tackle. Also appeared on 10 plays on special teams... Vs. Minnesota (Nov. 1): Played six snaps on defense and six snaps on special teams...At San Francisco (Nov. 5): Notched two solo tackles and a tackle for all radicised (www. 5). Noticel two Soul cackes and a tacker on a loss while appearing on 26 defensive plays. Also appeared on 10 plays on special teams. Late in the first quarter, came unblocked off the left edge to drop RB JaMycal Hasty for a 1-yard loss... Vs. Jacksonville (Nov. 15): Posted a solo tackle while appearing on 14 defensive plays. Also saw action on eight plays on special teams...At Indianapolis (Nov. 22): Inactive (toe).

REGULAR SEASON COMPARISON: DEFENSIVE - LOS ANGELES RAMS

			1	TACKLES								N	/IISC	
DATE OPP	W/L	GP/GS	TOT	SOLO	ASST	SACK	YDS.	INT	TFL	PD	QBH	TD	FF	FR
10/28/18 GB @ LA	L	Р	2	0	2	0.0	0	0	0	0	0	0	0	0
TOTALS	0/1	1/0	2	0	2	0.0	0	0	0	0	0	0	0	0

MON	TRAVIUS	S ADAMS' NF	L R	EG	UL	.AR	SEA	SO	N DI	EFEI	NSI'	VE S	TA	TI	STI	cs									
						TA	CKLE	S			IN	TERC	EPT	ION	S	0.	FU	MB			ST			MI	SC
DATE	TEAM	GP G	TK	S	Α	TFL	YDS	SK	YDS	QBH	NO	YDS	LG	TD	PD	FF	FR	YDS	TK	S	Α	FF	FR	S	Α
2017	Packers	7	5	1	4	0	0	0.0	0.0	1	0	0	0	0	0	0	0	0	0	0	0	0	0	0	0
2018	Packers	16	26	17	9	6	3	1.5	3.5	0	0	0	0	0	0	1	0	0	0	0	0	0	0	0	0
2019	Packers	14	19	14	5	0	0	0.0	0.0	2	0	0	0	0	3	0	1	0	0	0	0	0	0	0	0
2020	Packers	8	11	6	5	2	1	0.0	0.0	0	0	0	0	0	0	0	0	0	0	0	0	0	0	0	0
NFL TO	OTALS	45	61	38	23	8	4	1.5	3.5	3	0	0	0	0	3	1	1	0	0	0	0	0	0	0	0

MON	TRAVIU	S ADAMS'	NFL	. P	08	T:	SEA	102	N DI	EFEI	VISIV	E S	TAT	rist	ΓIC	s										
							T	ACKL	ES			IN	TERC	EPT	ION	S	0.	FU				ST			MI	SC
DATE	TEAM	GP	GS	TK	S	Α	TFL	YDS	SK	YDS	QBH	NO	YDS	LG	TD	PD	FF	FR	YDS	TK	S	Α	FF	FR	S	Α
2019	Packers	2	0	0	0	0	0	0	0.0	0.0	1	0	0	0	0	0	0	0	0	0	0	0	0	0	0	0
NFL T	OTALS	2	0	0	0	0	0	0	0.0	0.0	1	0	0	0	0	0	0	0	0	0	0	0	0	0	0	0

SINGLE-GAME HIGHS: DEFENSIVE

Total Tackles 7 vs. Detroit Lions, Dec 30, 2018 5 at Los Angeles Chargers, Nov 03, 2019 Sacks 1.0 vs. Miami Dolphins, Nov 11, 2018 0.5 at Chicago Bears, Dec 16, 2018 Passes Defensed

1 vs. Carolina Panthers, Nov 10, 2019 1 at Kansas City Chiefs, Oct 27, 2019 ...1 more at 1.

Forced Fumbles **Fumble Recoveries** Tackles For Loss

1 at Chicago Bears, Dec 16, 2018 1 vs. Carolina Panthers, Nov 10, 2019 2 at New York Jets, Dec 23, 2018 2 at Chicago Bears, Dec 16, 2018

					T	ACKL	ES			INT	ERCI	PT	ION	S	0.	FUI	ИB		S	T		MIS	SC		
DATE	OPPONENT	P/S	TK	S A	SK	YDS '	TFL Y	DS ()BH	NO	YDS	LG	TD	PD	FF	FR '	YDS	TK	S A	FF	FR	S	Α	W/L	SCORE
09/13	at Vikings								G/	λME	INAC	TIV	E/IN	IJU	RY									W	43-34
09/20	Lions	Р	1	0 1	0.0	0.0	0	0	0	0	0	0	0	0	0	0	0	0	0 0	0	0	0	0	W	42-21
09/27	at Saints	Р	1	0 1	0.0	0.0	0	0	0	0	0	0	0	0	0	0	0	0	0 0	0	0	0	0	W	37-30
10/05	Falcons	Р	1	0 1	0.0	0.0	0	0	0	0	0	0	0	0	0	0	0	0	0 0	0	0	0	0	W	30-16
10/18	at Buccaneers	Р	4	3 1	0.0	0.0	1	0	0	0	0	0	0	0	0	0	0	0	0 0	0	0	0	0	L	10-38
10/25	at Texans	Р	1	0 1	0.0	0.0	0	0	0	0	0	0	0	0	0	0	0	0	0 0	0	0	0	0	W	35-20
11/01	Vikings	Р	0	0 0	0.0	0.0	0	0	0	0	0	0	0	0	0	0	0	0	0 0	0	0	0	0	L	22-28
11/05	at 49ers	Р	2	2 0	0.0	0.0	1	1	0	0	0	0	0	0	0	0	0	0	0 0	0	0	0	0	W	34-17
11/15	Jaguars	Р	1	1 0	0.0	0.0	0	0	0	0	0	0	0	0	0	0	0	0	0 0	0	0	0	0	W	24-20
11/22	at Colts								G/	AME	INAC	TIV	E/IN	IJŪ	RY									L	31-34+
11/29	Bears									INJ	URED	RE	SEF	RVE										W	41-25
12/06	Eagles									INJ	URED	RE	SEF	RVE										W	30-16
12/13	at Lions									INJ	URED	RE	SEF	RVE										W	31-24
12/19	Panthers									INJ	URED	RE	SEF	RVE										W	24-16
12/27	Titans									INJ	URED	RE	SEF	RVE										W	40-14
01/03	at Bears									INJ	URED	RE	SEF	RVE										W	35-16
2020 T	OTALS	8-0	11	6 5	0.0	0.0	2	1	0	0	0	0	0	0	0	0	0	0	0 0	0	0	0	0	13-3	

^{+ -} Overtime

Ht: 5-10 | Wt: 196 | Born: February 9, 1997 | NFL Games Played/Started: 44/42 | Acquired: D1-18

AT A GLANCE ...

- » Named to his first career Pro Bowl in 2020, making him one of three cornerbacks in franchise history to make the Pro Bowl in his first three seasons (Herb Adderley, 1963, third season; Willie Buchanon, 1973, second season)
- According to Sportradar (min. 700 def. snaps), was tied for No. 1 in the league among cornerbacks (Jalen Ramsey) by only allowing three pass plays of 20-plus yards in the 2020 regular season.
- Among comerbacks that have played at least 700 defensive snaps during the 2020 regular season, was tied for No. 1 in the NFL by only giving up one burn TD (passing TD allowed by a defender when in coverage), according to Sportradar.
 Registered a safety at Minnesota in Week 1 this season, becoming
- the first Packers DB with a safety since Doug Hart in the 1971 season opener at the New York Giants.
- Named a Pro Bowl alternate after starting all 16 games and leading the team with a career-high 23 passes defensed in 2019. Also started both postseason contests and ranked No. 2 on the team with 13 tackles (10 solo)
- » Was named to the PFWA's All-Rookie team after leading Green Bay
- with 15 passes defensed in 2018. Became just the second Packers CB to be honored since 1974 (CB Casey Hayward, 2012). Appeared in 13 games with 11 starts as a rookie and ranked No. 2 on the team with 76 tackles (61 solo) while adding a half-sack, three tackles for a loss, an interception and a QB pressure.
- In Week 8 at the Los Angeles Rams, finished with five passes defensed, the most by a Green Bay defender during the 2018
- Earned second-team All-Atlantic Coast Conference recognition as a sophomore in 2016 after posting a team-high five interceptions (tied for No. 11 in the country) along with a career-best 39 tackles (31 solo) and 14 passes defensed.
- Posted a 9.9-yard average on 44 punt returns during his collegiate career, highlighted by a 10.5-yard average on 20 returns as a sophomore in 2016 that included a 69-yard touchdown return vs. Florida State (Sept. 17).

2020 SEASON: Started all 15 games he appeared in and led the 2020 SEASON: Started all 15 games he appeared in and led the team with 13 passes defensed and lied for No. 4 on the team in interceptions (one), while also registering 49 tackles (39 solo), a sack, two tackles for a loss, a QB hit and a forced fumble...At Minnesota (Sept. 13): Posted five tackles (four solo, tied for No. 2 on the team), a tackle for a loss, a QB hit, a pass defensed, an interception and a sack for a safety. With Minnesota on their own 4-yard line early in the second quarter, blitzed off the left side and went untouched to sack QB Kirk Cousins for a safety. Secame the first Packers DB with a safety since Doug Hart in the 1971 season opener at the New York Giants. According to Sportradar, Alexander and Hart (1971) are the only Packers to register an interception and safety in the same game, dating back to 1948. With :34 seconds left in the first half, picked off Cousins on a deep pass down the right side intended for WR Adam Thielen, giving GB the ball at the MIN 41-yard line. Two plays later, the

Packers scored on a 45-yard pass from QB Aaron Rodgers to WR Marquez Valdes-Scantling to take a 22-7 lead. Became the fifth NFL player to record a sack, interception and a safety in a single NFL player to record a sack, interception and a satety in a single game since 2000, joining Rocky Boiman (Week 4, 2003), Calais Campbell (Week 5, 2016), James Harrison (Week 11, 2008) and Adalius Thomas (Week 2, 2006)...Vs. Detroit (Sept. 20): Finished tied for No. 2 on the team with four tackles (three solo)...At New Orleans (Sept. 27): Played all 61 defensive snaps, recording three solo tackles, a tackle for a loss and a pass defensed. Early in the second quarter, tackled RB Alvin Kamara for a loss of 2 yards to face a "tivid and.10 the Saints dight convert faceign a variety." to force a third-and-10 the Saints didn't convert, forcing a punt. According to NFL Next Gen Stats, he played 38 coverage snaps and allowed just one reception on two targets as the nearest defender...Vs. Atlanta (Oct. 5): Tied for No. 4 on the team with a season high six tackles (four solo). Shadowed WR Calvin Ridley on 23 of his 27 routes and did not allow a catch (NFL Next Gen Stats)...At Tampa Bay (Oct. 18): Played in 60 of the possible 65 defensive snaps and recorded two solo tackles. According to NFL Next Gen Stats, he shadowed WR Mike Evans on 19 of his 24 Next Gen Stats, he shadowed WR Mike Evans on 19 of his 24 croutes (79%) and was only targeted once (0 receptions). Stopped RB Ronald Jones in the flat for a 2-yard reception to force a third-and-six in the second quarter...Alt Houston (Oct. 25): Played all 68 defensive snaps and registered a pass defensed, breaking up a pass intended for WR Will Fuller to force a third-and-six...Vs. Winnesota (Nov. 1): Saw action on 49 defensive snaps and was tied for No. 3 on the team with five tackles (all solo)...Al San Francisco (Nov. 5): Played in 18 snaps on defense, recording a tackle (assisted), and one snap on special teams before a concussion ended his night...Vs. Jacksonville (Nov. 15): Inactive (concussion/hand)...Al Indianapolis (Nov. 22): Led the team with two passes defensed while also recording five tackles (three solo). Early in the fourth quarter, broke up a pass intended for TE solo). Early in the fourth quarter, broke up a pass intended for TE Trey Burton on third-and-7 to force a field goal. .Vs. Chicago (Nov. 29): Finished No. 3 on the team with six tackles (five solo)...Vs. Philadelphia (Dec. 6): Posted a tackle (solo) and led the team with two passes defensed. Brought down RB Miles the team with two passes defensed. Brought down RB Miles Sanders in the open field after a 3-yard gain on third-and-19 in the third quarter, forcing a punt. With the Packers up seven with just over three minutes to play in the game, broke up a pass intened for TE Zach Ertz on third-and-13, forcing a Philadelphia punt...At Detroit (Dec. 13): Tallied three tackles (two solo) and a pass defensed. Broke up a pass to WR Marvin Jones on third-and-6 in the third quarter, forcing a punt...Vs. Carolina (Dec. 19): One of four players to appear on every defensive snap, finishing with three tackles (all solo) and a pass defensed. Vs. Tennessee (Dec. 27): Posted two tackles (one solo) and three passes defensed. With 8:32 left in the name and the Titans at the GB 9defensed. With 8:32 left in the game and the Titans at the GB 9yard line, broke up a pass intended for TE Jonnu Smith on fourthand-4...At Chicago (Jan. 3): Played on 74 of 75 possible defensive snaps, recording three tackles (two solo), a forced fumble and a pass defensed. With under eight minutes to play in the first half, hit TE Cole Kmet after a 1-yard gain and then ripped the ball out as both were falling toward the ground. LB Rashan Gary recovered the fumble at the CHI 23 yard line and GB scored a TD on the ensuing drive to take a 21-10 lead.

REGULAR SEASON COMPARISON: DEFENSIVE - LOS ANGELES RAMS

		-	TACKLES								IV.	MISC	
DATE OPP	W/L GP/GS	TOT	SOLO	ASST	SACK	YDS.	INT	TFL	PD	QBH	TD	FF	FR
10/28/18 GB @ LA	L S	8	7	1	0.0	0	0	0	5	0	0	0	0
TOTALS	0/1 1/1	8	7	1	0.0	0	0	0	5	Ο	n	Π	0

JAIR	E ALEXA	INDER'S N	IFL I	REG	UL	AR	SE	ASO	N I	DEF	ENS	IVE	ST	ATI	ST	ICS	5								
							TAC	KLES				IN	TERC	EPT	ION	S	0.	. FU	MB		5	T		M	IISC
DATE	TEAM	GP	GS	TK	S	Α	TFL	YDS	SK	YDS	QBH	NO	YDS	LG	TD	PD	FF	FR	YDS	TK	S	A F	F F	R	SA
2018	Packers	13	11	76	61	15	3	27	0.5	3.0	1	1	27	27	0	15	0	0	0	2	2	0	0	2 (0 0
2019	Packers	16	16	63	41	22	2	4	0.0	0.0	0	2	37	37	0	23	1	1	0	0	0	0	0	0 (0 0
2020	Packers	15	15	49	39	10	2	6	1.0	4.0	1	1	-4	0	0	13	1	0	0	0	0	0	0	0 (0 0
NFL T	OTALS	44	42	188	141	47	7	37	1.5	7.0	2	4	60	37	0	51	2	1	0	2	2	0	0	2 1	0 0

JAIR	E ALEXA	NDER'S N	FL F	PO:	ST	SE	EAS	он і	DEF	ENS	IVE	ST.	ATIS	STI	cs											
							T/	ACKLE	S			IN	TERC	EPT	ION	S	0.	FU	MB			ST			MI	SC
DATE	TEAM	GP	GS	ΤK	S	Α	TFL	YDS	SK	YDS	QBH	NO	YDS	LG	TD	PD	FF	FR	YDS	TK	S	Α	FF	FR	S	Α
2019	Packers	2	2	13	10	3	0	0	0.0	0.0	0	0	0	0	0	1	0	0	0	0	0	0	0	0	0	0
NFL TO	DTALS	2	2	13	10	3	0	0	0.0	0.0	0	0	0	0	0	1	0	0	0	0	0	0	0	0	0	0

SINGLE-GAME HIGHS: DEFENSIVE

Total Tackles 12 vs. Atlanta Falcons, Dec 09, 2018 Interceptions 1 at Minnesota Vikings, Sep 13, 2020 10 vs. Minnesota Vikings, Sep 16, 2018 1 vs. Chicago Bears, Dec 15, 2019 1.0 at Minnesota Vikings, Sep 13, 2020 0.5 vs. Minnesota Vikings, Sep 16, 2018 5 at Los Angeles Rams, Oct 28, 2018 ...2 more at 1. 37 at Dallas Cowboys, Oct 06, 2019 27 vs. Buffalo Bills, Sep 30, 2018 Sacks Interception Return Yards Passes Defensed 4 vs. Minnesota Vikings, Sep 15, 2019 1 at Chicago Bears, Jan 03, 2021 Safeties 1 at Minnesota Vikings, Sep 13, 2020 1 at Washington, Sep 23, 2018 Forced Fumbles Special Teams Tackles 1 vs. Denver Broncos, Sep 22, 2019 1 vs. Denver Broncos, Sep 22, 2019 1 vs. Minnesota Vikings, Sep 16, 2018 **Fumble Recoveries** Special Teams Fumble Recoveries 2 vs. Atlanta Falcons, Dec 09, 2018 Tackles For Loss 1 at New Orleans Saints, Sep 27, 2020 1 at Minnesota Vikings, Sep 13, 2020 ...5 more at 1.

				TACKLES						INT	ERC	EPT	ION	S	0.	FUMB	Ι	8	Ī		MIS	C		
DATE	OPPONENT	P/S	TK	S	A SK	YDS	TFL	YDS 0	(BH	NO	YDS	LG	TD I	PD	FF	FR YDS	T	KSA	FF	FR	S	Α	W/L	SCORE
09/13	at Vikings	S	5	4	1 1.0	4.0	1	4	1	1	-4	-4	0	1	0	0 ()	000	0	0	0	0	W	43-34
09/20	Lions	S	4	3	1 0.0	0.0	0	0	0	0	0	0	0	0	0	0 ()	000	0	0	0	0	W	42-21
09/27	at Saints	S	3	3	0.0	0.0	1	2	0	0	0	0	0	1	0	0 ()	000	0	0	0	0	W	37-30
10/05	Falcons	S	6	4	2 0.0	0.0	0	0	0	0	0	0	0	0	0	0 ()	000	0	0	0	0	W	30-16
10/18	at Buccaneers	S	2	2	0.0	0.0	0	0	0	0	0	0	0	0	0	0 ()	000	0	0	0	0	L	10-38
10/25	at Texans	S	0	0	0.0	0.0	0	0	0	0	0	0	0	1	0	0 ()	000	0	0	0	0	W	35-20
11/01	Vikings	S	5	5	0.0	0.0	0	0	0	0	0	0	0	0	0	0 ()	000	0	0	0	0	L	22-28
11/05	at 49ers	S	1	1	0.0	0.0	0	0	0	0	0	0	0	0	0	0 ()	000	0	0	0	0	W	34-17
11/15	Jaguars								GAI	ΛE II	NACT	IVE	/IN.	JUF	RΥ								W	24-20
11/22	at Colts	S	5	3	2 0.0	0.0	0	0	0	0	0	0	0	2	0	0 ()	000	0	0	0	0	L	31-34+
11/29	Bears	S	6	5	1 0.0	0.0	0	0	0	0	0	0	0	0	0	0 ()	000	0	0	0	0	W	41-25
12/06	Eagles	S	1	1	0.0	0.0	0	0	0	0	0	0	0	2	0	0 ()	000	0	0	0	0	W	30-16
12/13	at Lions	S	3	2	1 0.0	0.0	0	0	0	0	0	0	0	1	0	0 ()	000	0	0	0	0	W	31-24
12/19	Panthers	S	3	3	0.0	0.0	0	0	0	0	0	0	0	1	0	0 ()	000	0	0	0	0	W	24-16
12/27	Titans	S	2	1	1 0.0	0.0	0	0	0	0	0	0	0	3	0	0 ()	000	0	0	0	0	W	40-14
01/03	at Bears	S	3	2	1 0.0	0.0	0	0	0	0	0	0	0	1	1	0 ()	000	0	0	0	0	W	35-16
2020 T	OTALS	15-15	49	39	10 1.0	4.0	2	6	1	1	-4	-4	0	13	1	0 ()	000	0	0	0	0	13-3	

^{+ -} Overtime

Ht: 6-0 | Wt: 214 | Born: April 29, 1993 | NFL Games Played/Started: 92/88 | Acquired: UFA-19 (CHI)

AT A GLANCE ...

- In his first two years with the Packers (2019-20), has registered 80-plus tackles (87, 83), 60-plus solo tackles (64, 66), eight-plus passes defensed (eight, nine) and multiple interceptions (two, two) each season while starting all 32 contests.
- » Finished the 2020 regular season No. 1 on the team in both tackles (83) and solo tackles (66), tied for No. 2 and tied a career high in interceptions (two) and ranked No. 3 on the team and tied a career high in passes defensed (nine) while also posting career highs in sacks (two) and OB hits (three).
- According to stathead.com, was one of six players listed as a safety or defensive back in 2020 to register 60-plus solo tackles, two-plus interceptions, two-plus sacks and five-plus passes defension (Budda Baker, Malcolm Jenkins, Kenny Moore, Jordan Poyer and Khari Willia.
- » Named an alternate for the Pro Bowl in 2019 after starting all 16 games and finishing No. 3 on the team with 87 tackles (64 solo) in his first season with the Packers. Also started both postseason contects.
- » Played in 60 games with 56 starts for the Chicago Bears over four seasons (2015-18), recording 305 tackles (244 solo), 17 passes defensed, three interceptions, three forced fumbles, three fumble recoveries, 13 tackles for a loss, two sacks and seven tackles on special teams.
- » Started all 16 games for a Chicago defense that finished No. 1 in the NFL in 2018 in points allowed per game (17.7), yards per play (4.78), takeaways (36) and interceptions (27). Set career highs in passes defensed (eight) and interceptions (two).
- » Appeared in one postseason contest for the Bears, recording sitackles (five solo), two passes defensed and an interception.
- » Named to PFWA's All-Rookie team in 2015 after he became the first Bears rookie to lead the team in tackles (based on coaches' review) since LB Brian Urlacher in 2000.
- In 49 career games (38 starts) at Penn State, the three-time All-Big Ten honorable mention safety notched 149 tackles, seven interceptions, 19 pass breakups, three sacks and nine tackles for a loss.

2020 SEASON: Started all 16 games and finished No. 1 on the team in both tackles (83) and solo tackles (66), tied for No. 2 and tied a career high in interceptions (two) and ranked No. 3 on the team and tied a career high in passes defensed (nine) while also posting career highs in sacks (two) and OB hits (three) as well as recovering a fumble...At Minnesota (Sept. 13): Posted two tackles (one solo) and joined LB Christian Kirksey as the only Packers to play all 52 defensive snaps...Vs. Detroit (Sept. 20): Saw action on 54 of a possible 59 defensive snaps and recorded two tackles (one solo)...At New Orleans (Sept. 27): Played all 61 snaps and finished No. 4 on the team with five tackles (four solo)...Vs. Atlanta (Oct. 5): Registered four tackles (all solo), a

QB hit and a pass defensed while playing all 70 defensive snaps With GB up 14 points with under four minutes to play in the with GB up 14 points with inder four infinites to play in the game, broke up a pass in the end zone to WR Calvin Ridley on fourth and 10...At Tampa Bay (Oct. 18): Played every defensive snap (65), recording three tackles (all assisted)...At Houston (Oct. 25): Saw action on every defensive snap (68) for the fifth time this season and tied for the team lead with five solo tackles as part of a six-tackle day while also recording a sack, a tackle for a loss, a QB hit and a fumble recovery. On the first play of the fourth quarter, sacked QB Deshaun Watson for a loss of 12 yards on third-and-three to force a field goal. With under two minutes to play, recovered a fumble at the GB 32-yard line that was forced by S Henry Black. Was the first Packers DB with a sack and a fumble of the 2014 season...Vs. Minnesota (Nov. 1): Played all 52 defensive snaps and led the team in tackles (eight) and solo tackles (six), while also registering a tackle for a loss. Stopped RB Dalvin Cook for a loss of 2 yards on third-and-1 to force a punt with under seven minutes to play in the game. Green Bay scored on the ensuing possession to pull within six points...At San on the ensuing possession to pull within six points...At San Francisco: Saw action on 46 defensive plays (No. 2 on the team) and one special teams play. Posted five tackles on defense, with all five being solo tackles to lead the team...Vs. Jacksonville (Nov. 15): Recorded two tackles (both solo), a pass defensed and intercepted OB Jake Luton with just under two minutes to play in the second quarter, returning it 23 yards to the JAX 26-yard line. The ensuing drive resulted in a FG to give GB a 17-10 lead headed into halftime...At Indianapolis (Nov. 22): Tied for No. 3 on the team with seven tackles (four solo) while also recording a pass defensed and a tackle for a loss when he brought down RB Jonathan Taylor for a loss of yards on third-and-2 to force a field oal on fourth down with just over 11 minutes to play in the ognal on fourth down with just over 11 minutes to play in the game...Vs. Chicago (Nov. 29): Led the team with seven tackles (six solo)...Vs. Philadelphia (Dec. 6): Was one of three players to play all 62 defensive snaps and finished with four tackles (all to play all b2 detensive snaps and finished with four tackles (all solo)...At Detroit (Dec. 13): One of two players to see action on all 68 defensive snaps, recording seven tackles (six solo), a tackle for a loss and a pass defensed. Made three tackles within 3 yards of the line of scrimmage...Vs. Carolina (Dec. 19): One of four players to play all defensive snaps, registering seven tackles (six solo, tied for team lead), a sack, a OB hit and tied career best with three passes defensed. Late in the second quarter, downed a JK Scott punt at the CAR 5-yard line and on the ensuing possession defended a pass on first and 10 intended for TE lan Thomas and two plays later on third and 10 for WR Curtis Samuel, forcing a punt... Vs. Tennessee (Dec. 27): Finished tied for No. 2 on the team with five tackles (four solo) and a pass defensed...At Chicago (Jan. 3): One of two players to play every defensive snap, recording nine tackles (seven solo), an interception and a pass defensed. With just over three minutes left in the game, picked off QB Mitchell Trubisky at the 50-yard line and returned it 24 yards to the CHI 26-yard line. Three plays later, GB scored to take a 35-16 lead.

REGULAR SEASON COMPARISON: DEFENSIVE - LOS ANGELES RAMS

			1	TACKLES								N	/IISC	
DATE OPP	W/L	GP/GS	TOT	SOLO	ASST	SACK	YDS.	INT	TFL	PD	QBH	TD	FF	FR
11/15/15 CHI @ SL	W	S	2	0	2	0.0	0	0	0	0	0	0	0	0
12/9/18 CHI vs. LA	W	S	2	2	0	0.0	0	0	0	0	0	0	0	0
TOTALS	2/0	2/2	4	2	2	0.0	Π	Π	0	Π	Ο	Π	Π	Π

© 2020 GREEN BAY PACKERS

9

ADRI	IAN AMO	S' NFL REC	GUL	LAR	SE	AS	эн і	DEF	EN:	SIVE	ST	ΑTI	STI	cs											
							TAC	KLES				IN	TERC	EPT	ION	S	0.	FU	MB		S	Т		MI	SC
DATE	TEAM	GP	GS	TK	S	Α	TFL	YDS	SK	YDS	QBH	NO	YDS	LG	TD	PD	FF	FR	YDS	ΤK	SA	FF	FR	S	Α
2015	Bears	16	16	108	78	30	2	8	1.0	7.0	1	0	0	0	0	2	0	0	0	0	0 0	0	0	0	0
2016	Bears	15	14	60	50	10	3	8	0.0	0.0	0	0	0	0	0	5	1	1	21	3	3 0	0	0	0	0
2017	Bears	13	10	66	59	7	6	11	0.0	0.0	0	1	90	90t	1	3	2	1	4	2	2 0	0	0	0	0
2018	Bears	16	16	71	57	14	2	4	1.0	2.0	1	2	27	26	0	9	0	1	15	1	1 0	0	0	0	0
2019	Packers	16	16	87	64	23	6	8	1.0	4.0	1	2	12	9	0	8	0	0	0	3	3 0	0	0	0	0
2020	Packers	16	16	83	66	17	4	17	2.0	12.0	3	2	47	24	0	9	0	1	0	0	0 0	0	0	0	0
NFL T	OTALS	92	88	475	374	101	23	56	5.0	25.0	6	7	176	90t	1	36	3	4	40	9	9 0	0	0	0	0

ADRI	IAN AMOS	S' NFL PO	STS	SE/	۱S	OI	N DI	EFEI	NSI	VE S	TAT	IST	ICS													
							Т	ACKL	ES			IN	TERC	EPT	ION	S	0.	. FU	MB			ST			MI	SC
DATE	TEAM	GP	GS	TK	S	Α	TFL	YDS	SK	YDS	QBH	NO	YDS	LG	TD	PD	FF	FR	YDS	TK	S	Α	FF	FR	S	Α
2018	Bears	1	1	6	5	1	0	0	0.0	0.0	0	1	0	0	0	2	0	0	0	0	0	0	0	0	0	0
2019	Packers	2	2	6	3	3	0	0	0.0	0.0	0	0	0	0	0	1	0	0	0	0	0	0	0	0	0	0
NFL TO	OTALS	3	3	12	8	4	0	0	0.0	0.0	0	1	0	0	0	3	0	0	0	0	0	0	0	0	0	0

SINGLE-GAME HIGHS: DEFENSIVE

11 at Minnesota Vikings, Dec 31, 2017 11 vs. Detroit Lions, Oct 02, 2016 Total Tackles

...1 more at 11.

1.0 vs. Carolina Panthers, Dec 19, 2020 Sacks

1.0 at Houston Texans, Oct 25, 2020

..3 more at 1.0.

Passes Defensed 3 vs. Carolina Panthers, Dec 19, 2020 3 at Buffalo Bills, Nov 04, 2018

Forced Fumbles 1 at Philadelphia Eagles, Nov 26, 2017

1 at New Orleans Saints, Oct 29, 2017 ...1 more at 1.

1 at Houston Texans, Oct 25, 2020 1 vs. Detroit Lions, Nov 11, 2018 Fumble Recoveries

...2 more at 1.

Interceptions

Tackles For Loss

...1 more at 2. 1 at Chicago Bears, Jan 03, 2021 1 vs. Jacksonville Jaguars, Nov 15, 2020 .5 more at 1.

2 vs. Minnesota Vikings, Sep 15, 2019 2 at Minnesota Vikings, Dec 31, 2017

Interception Return Yards 90 at Baltimore Ravens, Oct 15, 2017

26 vs. Minnesota Vikings, Nov 18, 2018 2 at Chicago Bears, Sep 05, 2019 1 vs. Minnesota Vikings, Sep 15, 2019 Special Teams Tackles

...6 more at 1.

2020 GAME-BY-GAME REGULAR SEASON STATISTICS (PACKERS)

						T/	ACKLE	S			INT	ERC	EPT	ION	S	0.	FUI	ИB		\$ 1	Γ		MIS	C		
DATE	OPPONENT	P/S	TK	S	Α	SK	YDS	TFL	YDS (QBH	NO.	YDS	LG	TD	PD	FF	FR '	YDS	TK:	S A	FF	FR	S	Α	W/L	SCORE
09/13	at Vikings	S	3	2	1	0.0	0.0	0	0	0	0	0	0	0	0	0	0	0	0	0 0	0	0	0	0	W	43-34
09/20	Lions	S	2	1	1	0.0	0.0	0	0	0	0	0	0	0	0	0	0	0	0	0 0	0	0	0	0	W	42-21
09/27	at Saints	S	5	4	1	0.0	0.0	0	0	0	0	0	0	0	0	0	0	0	0	0 0	0	0	0	0	W	37-30
10/05	Falcons	S	4	4	0	0.0	0.0	0	0	1	0	0	0	0	1	0	0	0	0	0 0	0	0	0	0	W	30-16
10/18	at Buccaneers	S	3	0	3	0.0	0.0	0	0	0	0	0	0	0	0	0	0	0	0	0 0	0	0	0	0	L	10-38
10/25	at Texans	S	6	5	1	1.0	12.0	1	12	1	0	0	0	0	0	0	1	0	0	0 0	0	0	0	0	W	35-20
11/01	Vikings	S	7	6	1	0.0	0.0	1	2	0	0	0	0	0	0	0	0	0	0	0 0	0	0	0	0	L	22-28
11/05	at 49ers	S	5	5	0	0.0	0.0	0	0	0	0	0	0	0	0	0	0	0	0	0 0	0	0	0	0	W	34-17
11/15	Jaguars	S	2	2	0	0.0	0.0	0	0	0	1	23	23	0	1	0	0	0	0	0 0	0	0	0	0	W	24-20
11/22	at Colts	S	7	4	3	0.0	0.0	1	2	0	0	0	0	0	1	0	0	0	0	0 0	0	0	0	0	L	31-34+
11/29	Bears	S	7	6	1	0.0	0.0	0	0	0	0	0	0	0	0	0	0	0	0	0 0	0	0	0	0	W	41-25
12/06	Eagles	S	4	4	0	0.0	0.0	0	0	0	0	0	0	0	0	0	0	0	0	0 0	0	0	0	0	W	30-16
12/13	at Lions	S	7	6	1	0.0	0.0	1	1	0	0	0	0	0	1	0	0	0	0	0 0	0	0	0	0	W	31-24
12/19	Panthers	S	7	6	1	1.0	0.0	0	0	1	0	0	0	0	3	0	0	0	0	0 0	0	0	0	0	W	24-16
12/27	Titans	S	5	4	1	0.0	0.0	0	0	0	0	0	0	0	1	0	0	0	0	0 0	0	0	0	0	W	40-14
01/03	at Bears	S	9	7	2	0.0	0.0	0	0	0	1	24	24	0	1	0	0	0	0	0 0	0	0	0	0	W	35-16
2020 T	OTALS	16-16	83	66	17	2.0	12.0	4	17	3	2	47	24	0	9	0	1	0	0	0 0	0	0	0	0	13-3	

+ - Overtime

Ht: 5-8 | Wt: 180 | Born: March 15, 1990 | NFL Games Played/Started: 100/50 | Acquired: FA-20

AT A GLANCE ...

- » Prior to joining the Packers, played in 96 regular-season games (50 starts) with the Cowboys (2018-19) and the Rams (2013-17), recording 215 receptions for 2,006 yards (9.3 avg.) and 15 touchdowns while also rushing 196 times for 1,340 yards (6.8 avg.) and 10 touchdowns.
- » Has 185 career punt returns for 1,498 yards (8.1 avg.) and three touchdowns as well as 25 kickoff returns for 451 yards (18.0 avg.).
- » Joins Christian McCaffrey and David Johnson as the only NFL players with with 200-plus receptions, 2,000-plus receiving yards, 15-plus receiving TDs, 1,300-plus rushing yards and 10-plus rushing TDs since 2013.
- » Started all 15 games he appeared in with the Rams in 2016, posting career highs in receptions (58) and receiving yards (509) with three TDs while adding one rushing TD on 28 carries for 159 yards
- Named the Big 12 Conference co-Special Teams Player of the Year as a senior at West Virginia in 2012. Also received the Paul Hornung Award, given to the most versatile player in the nation, and was a semi-finalist for the Biletnikoff Award, given to the nation's too receiver.
- » Led the nation with an average of 223.85 all-purpose yards per game and set school and Big 12 season records with a total of 2.910 all-purpose yards. Became the first Mountaineer to score touchdowns in four different ways in a single season (catch, rush, kick and punt return).

2020 SEASON: Appeared in four games and posted five receptions for 20 yards (4.0 avg)...Has returned three punts for 14 yards (4.7 avg.) with three fair catches...At Detroit (Dec. 13): Made his debut in a Green Bay uniform, appearing on four snaps on offense and posting two receptions for 8 yards (4.0 avg.). Also handled punt-return duties, posting one return for 2 yards with one fair catch...Vs. Carolina (Dec. 19): Played on four snaps on offense and five on special teams, returning one punt for 5 yards with two fair catches...Vs. Tennessee (Dec. 27): Appeared on 17 plays on offense, catching two passes for 5 yards (2.5 avg.), and four plays on offense, catching two passes for 5 yards (2.5 avg.), and four plays on offense and one on special teams, recording a 7-yard reception and a 7-yard punt return.

REGULAR SEASON COMPARISON: RECEIVING - LOS ANGELES RAMS

DATE OPP	W/L GP/GS	REC	YDS.	AVG.	TD	LG	TGTS	YAC
12/15/19 DAL vs. LA	W P	1	59	59.0	1	59t	1	35
TOTALS	1/0 1/0	1	59	59.0	1	59T	1	35

POSTSEASON COMPARISON: RECEIVING - LOS ANGELES RAMS

DATE OPP	W/L GP/GS	REC	YDS.	AVG.	TD	LG	TGTS	YAC
1/12/19 DAL @ LA	L P	1	-2	-2.0	0	-2	1	2
TOTALS	0/1 1/0	1	-2	-2.0	0	0	1	2

TAVON AUSTIN'S NFL REGULAR SEASON RUSHING/RECEIVING STATISTICS

					RECI	EIVING				RUS	SHING		
DATE	TEAM	GP	GS	NO.	YDS.	AVG.	LG	TD	NO.	YDS.	AVG.	LG	TD
2013	Rams	13	3	40	418	10.5	81t	4	9	151	16.8	65t	1
2014	Rams	15	8	31	242	7.8	28	0	36	224	6.2	19	2
2015	Rams	16	15	52	473	9.1	66t	5	52	434	8.3	60	4
2016	Rams	15	15	58	509	8.8	43t	3	28	159	5.7	30t	1
2017	Rams	16	9	13	47	3.6	13	0	59	270	4.6	27t	1
2018	Cowboys	7	0	8	140	17.5	64t	2	6	55	9.2	18	0
2019	Cowboys	14	0	13	177	13.6	59t	1	6	47	7.8	20t	1
2020	Packers	4	0	5	20	4.0	7	0	0	0	0.0	0	0
NFL TO	DTALS	100	50	220	2,026	9.2	81t	15	196	1,340	6.8	65t	10

TAVON AUSTIN'S NFL POSTSEASON RUSHING/RECEIVING STATISTICS

					REC	EIVING				RUS	SHING		
DATE	TEAM	GP	GS	NO.	YDS.	AVG.	LG	TD	NO.	YDS.	AVG.	LG	TD
2017	Rams	1	1	0	0	0.0	0	0	0	0	0.0	0	0
2018	Cowboys	2	1	2	5	2.5	7	0	1	-3	-3.0	-3	0
NFL T	OTALS	3	2	2	5	2.5	7	0	1	-3	-3.0	0	0

TAVO	TAVON AUSTIN'S NFL REGULAR SEASON RETURN STATISTICS														
			KICKOFF	RETURNS					PUNT RETU	IRNS					
DATE	TEAM	RET.	YDS.	AVG.	LG	TD	NO.	FC	YDS.	AVG.	LG	TD			
2013	Rams	18	398	22.1	32	0	33	11	280	8.5	98t	1			
2014	Rams	2	19	9.5	11	0	35	23	391	11.2	78t	1			
2015	Rams	3	16	5.3	7	0	34	15	268	7.9	75t	1			
2016	Rams	1	5	5.0	5	0	44	16	364	8.3	47	0			
2017	Rams	1	13	13.0	13	0	12	1	53	4.4	12	0			
2018	Cowboys	0	0	0.0	0	0	10	7	58	5.8	22	0			
2019	Cowboys	0	0	0.0	0	0	17	9	84	4.9	15	0			
2020	Packers	0	0	0.0	0	0	3	3	14	4.7	7	0			

98t

8.0

3

TAV	ON AUSTIN	'S NFL PC	STSEAS	ON RET	URN S	TATIS	STICS								
	KICKOFF RETURNS PUNT RETURNS														
DATE	TEAM	RET.	YDS.	AVG.	LG	TD	NO.	FC	YDS.	AVG.	LG	TD			
2017	Rams	0	0	0.0	0	0	0	0	0	0.0	0	0			
2018	Cowboys	0	0	0.0	0	0	5	0	73	14.6	51	0			
NFL TO	OTALS	0	0	0.0	0	0	5	0	73	14.6	51	0			

32

188

85

1,512

18.0

SINGLE-GAME HIGHS: RUSHING/RECEIVING

25

451

NFL TOTALS

Rush Attempts	10 at Seattle Seahawks, Dec 17, 2017	Kickoff Return Yards	95 at Arizona Cardinals, Dec 08, 2013
	8 at Minnesota Vikings, Nov 08, 2015		79 vs. Seattle Seahawks, Oct 28, 2013
Rushing Yards	66 at Minnesota Vikings, Nov 08, 2015	Longest Kickoff Return	32 at Arizona Cardinals, Dec 08, 2013
	65 vs. Chicago Bears, Nov 24, 2013		32 vs. Seattle Seahawks, Oct 28, 2013
Longest Runs	65t vs. Chicago Bears, Nov 24, 2013		1 more at 32.
	60 at Cincinnati Bengals, Nov 29, 2015	Fair Catches	4 vs. Arizona Cardinals, Dec 11, 2014
Rushing TDs	1 vs. Philadelphia Eagles, Oct 20, 2019		4 at Arizona Cardinals, Nov 09, 2014
	1 vs. Seattle Seahawks, Oct 08, 2017	Punt Return Yards	145 at Indianapolis Colts, Nov 10, 2013
	8 more at 1.		143 at Washington, Dec 07, 2014
Receptions	10 vs. New York Giants, Oct 23, 2016	Longest Punt Return	98t at Indianapolis Colts, Nov 10, 2013
	7 vs. Atlanta Falcons, Dec 11, 2016		78t at Washington, Dec 07, 2014
	1 more at 7.	Punt Returns	7 vs. Atlanta Falcons, Dec 11, 2016
Receiving Yards	138 at Indianapolis Colts, Nov 10, 2013		6 vs. San Francisco 49ers, Sep 26, 2013
	98 vs. San Francisco 49ers, Nov 01, 2015	Punt Return TDs	1 vs. Seattle Seahawks, Sep 13, 2015
Longest Receptions	81t at Indianapolis Colts, Nov 10, 2013		1 at Washington, Dec 07, 2014
	66t vs. San Francisco 49ers, Nov 01, 2015		1 more at 1.
Receiving TDs	2 at Arizona Cardinals, Oct 04, 2015	Special Teams Tackles	1 at San Francisco 49ers, Sep 21, 2017
	2 at Indianapolis Colts, Nov 10, 2013	Miscellaneous Tackles	1 vs. Atlanta Falcons, Dec 11, 2016
	1 more at 2.		1 vs. New York Giants, Oct 23, 2016
All-purpose yards	314 at Indianapolis Colts, Nov 10, 2013		4 more at 1.
	203 at Washington, Dec 07, 2014	Most TDs	3 at Indianapolis Colts, Nov 10, 2013
Kickoff Returns	4 at Arizona Cardinals, Dec 08, 2013		2 vs. Tampa Bay Buccaneers, Dec 17, 2015
	4 at San Francisco 49ers, Dec 01, 2013		4 more at 2.

SINGLE-GAME HIGHS - POSTSEASON: RUSHING/RECEIVING

Rush Attempts	1 vs. Seattle Seahawks, Jan 05, 2019	All-purpose yards	77 vs. Seattle Seahawks, Jan 05, 2019
Receptions	1 at Los Angeles Rams, Jan 12, 2019	Punt Return Yards	73 vs. Seattle Seahawks, Jan 05, 2019
	1 vs. Seattle Seahawks, Jan 05, 2019	Longest Punt Return	51 vs. Seattle Seahawks, Jan 05, 2019
Receiving Yards	7 vs. Seattle Seahawks, Jan 05, 2019		9 vs. Seattle Seahawks, Jan 05, 2019
Longest Receptions	7 vs. Seattle Seahawks, Jan 05, 2019		1 more at 9.
		Punt Returns	5 vs. Seattle Seahawks, Jan 05, 2019

100-YARD RECEIVING GAMES (1): REGULAR SEASON

DATE	TEAM	NO.	YDS.	AVG.	LG	TD
11/10/13	at Colts	2	138	69.0	81t	2

					EIVING		Ì		RUS	HING				
DATE	OPPONENT	P/S	NO.	YDS.	AVG.	LG	TD	NO.	YDS.	AVG.	LG	TD	W/L	SCORE
09/13	Cardinals					INJU	JRED R	ESERVE					L	20-24
09/20	at Jets					INJU	JRED R	ESERVE					W	31-13
09/27	at Giants					INJI	JRED R	ESERVE					W	36-9
10/04	Eagles					INJI	JRED R	ESERVE					L	20-25
10/11	Dolphins					INJI	JRED R	ESERVE					L	17-43
10/18	Rams					INJI	JRED R	ESERVE					W	24-16
10/25	at Patriots					INJI	JRED R	ESERVE					W	33-6
11/01	Vikings					NO	T ON R	OSTER					L	22-28
11/05	at 49ers					NO	T ON R	OSTER					W	34-17
11/15	Jaguars					NO	T ON R	OSTER					W	24-20
11/22	at Colts					NO	T ON R	OSTER					L	31-34+
11/29	Bears					NO	T ON R	OSTER					W	41-25
12/06	Eagles						INACT	IVE					W	30-16
12/13	at Lions	Р	2	8	4.0	5	0	0	0	0.0	0	0	W	31-24
12/19	Panthers	Р	0	0	0.0	0	0	0	0	0.0	0	0	W	24-16
12/27	Titans	Р	2	5	2.5	6	0	0	0	0.0	0	0	W	40-14
01/03	at Bears	Р	1	7	7.0	7	0	0	0	0.0	0	0	W	35-16
2020 T	OTALS	4-0	5	20	4.0	7	0	0	0	0.0	0	0	12-5	

+ - Overtime

2020 GAME-BY-GAME REGULAR SEASON STATISTICS (49ERS/PACKERS)

2020	GAME-DI-	SAIVIE N	LGULA	N JLA	3014 3	IAII	31100	, (43E	NJ/F	HUNLI	13)				
				KICKOFF	RETURI	NS			Pl	JNT RET	URNS				
DATE	OPPONENT	P/S	RET	YDS	AVG	LG	TD	NO	FC	YDS	AVG	LG	TD	W/L	SCORE
09/13	Cardinals					11	NJURED	RESEF	RVE					L	20-24
09/20	at Jets					11	NJURED	RESEF	RVE					W	31-13
09/27	at Giants					11	NJURED	RESEF	RVE					W	36-9
10/04	Eagles					11	NJURED	RESEF	RVE					L	20-25
10/11	Dolphins					11	NJURED	RESEF	RVE					L	17-43
10/18	Rams					11	NJURED	RESEF	RVE					W	24-16
10/25	at Patriots					11	NJURED	RESEF	RVE					W	33-6
11/01	Vikings						NOT ON	ROSTE	R					L	22-28
11/05	at 49ers						NOT ON	ROSTE	R					W	34-17
11/15	Jaguars						NOT ON	ROSTE	R					W	24-20
11/22	at Colts						NOT ON	ROSTE	R					L	31-34+
11/29	Bears						NOT ON	ROSTE	R					W	41-25
12/06	Eagles						INA	CTIVE						W	30-16
12/13	at Lions	Р	0	0	0.0	0	0	1	1	2	2.0	2	0	W	31-24
12/19	Panthers	Р	0	0	0.0	0	0	1	2	5	5.0	5	0	W	24-16
12/27	Titans	Р	0	0	0.0	0	0	0	0	0	0.0	0	0	W	40-14
01/03	at Bears	Р	0	0	0.0	0	0	1	0	7	7.0	7	0	W	35-16
2020 T	OTALS	4-0	0	0	0.0	0	0	3	3	14	4.7	7	0	12-5	

+ - Overtime

Ht: 6-4 | Wt: 310 | Born: September 30, 1991 | NFL Games Played/Started: 118/118 | Acquired: D4a-13

AT A GLANCE ...

- » Last name is pronounced bock-tee-R-ee.
- Earned second-team All-Pro honors from The Associated Press in 2019, joining Chiefs T Mitchell Schwartz as the only tackles in the league to earn AP All-Pro honors each of the last four seasons
- Became just the second Green Bay tackle in team history (Forrest Gregg, 1962-67) to earn AP All-Pro recognition in four-plus consecutive seasons.
- Was selected to his third career Pro Bowl this season (also 2016 and 2019)
- Earned first-team AP All-Pro honors in 2018, the first Packers
- offensive tackle to earn first-team recognition since Gregg in 1967 » Has started all 119 regular-season games he has appeared in at LT since entering the league in 2013. Opened all 16 regular-season games in five of his first seven seasons in the NFL
- In 2013, became the first rookie to start every game at LT for Green Bay since the league went to a 16-game schedule in 1978
- Earned second-team All-Pacific-12 honors from the conference's coaches each of his last two seasons (sophomore and junior) at Colorado

2020 SEASON: Started all 12 games he played in at LT...Earned first-team All-Pro recognition from *The Associated Press*, his second time earning first-team honors in the last three seasons as he became the only tackle in the league to earn first-team or second-team recognition each of the last five seasons... Was selected to his third career Pro Bowl, his second straight season as an original selection...Helped the Packers rank tied for No. 2 in the NFL in sacks allowed (21), the fourth fewest by the Packers in a 16-game season...Part of a line that allowed one sack or zero a 10-gamle 98abon....rati of a line that anowed one sand or zero sacks in a league-best 13 games, tied for the most in team history (2004), including four zero-sack games, the most by Green Bay since 2008 (four)...Helped the Packers rank No. 1 in scoring (31.8 ppg), giveaways (franchise-record 11), red-zone TD percentage (team-record 80.0) and time of possession (32:29), No. 2 in third-down percentage (team-record 49.4), No. 5 in total contents of the processes (32:29), No. 2 in third-down percentage (team-record 49.4), No. 5 in total contents of the processes (32:29), No. 2 in third-down percentage (team-record 49.4), No. 5 in total contents of the processes (32:29), No. 2 in third-down percentage (team-record 49.4), No. 5 in total contents of the processes (32:29), No. 2 in third-down percentage (team-record 49.4), No. 5 in total contents of the processes (32:29), No. 2 in third-down percentage (team-record 49.4), No. 5 in total contents of the processes (32:29), No. 2 in third-down percentage (team-record 49.4), No. 5 in total contents of the processes (32:29), No. 2 in third-down percentage (team-record 49.4), No. 5 in total contents of the processes (32:29), No. 2 in third-down percentage (team-record 49.4), No. 5 in total contents of the processes (32:29), No. 2 in third-down percentage (team-record 49.4), No. 5 in total contents of the processes (32:29), No. 2 in third-down percentage (team-record 49.4), No. 5 in total contents of the processes (32:29), No. 2 in third-down percentage (team-record 49.4), No. 5 in total contents of the processes (32:29), No. 2 in third-down percentage (team-record 49.4), No. 5 in total contents of the processes (32:29), No. 2 in third-down percentage (team-record 49.4), No. 5 in total contents of the processes (32:29), No. 2 in third-down percentage (19:29), No. 2 in third-dow offense (389.0 ypg) and yards per play (6.29), No. 8 in rushing offense (389.0 ypg), No. 9 in passing offense (256.6 ypg) and No. 7 in rushing average (4.78)...Helped protect QB Aaron Rodgers as he led the NFL in passer rating (121.5), passing TDs (teamrecord 48), completion percentage (team-record 70.7) and interception percentage (0.95), the first NFL quarterback to lead the league in all four categories since Steve Young in 1992... Was placed on injured reserve (knee) on Jan. 2 after sustaining the injury during practice on Dec. 31...At Minnesota (Sept. 13): Injury during practice on Dec. 31...At minnesota (3ept. 13): Started at LT and played all 78 snaps, helping the Packers register their first zero-sack game against the Vikings since Oct. 24, 2010, and their first game in franchise history with 40-plus points, 500-plus yards, 30-plus first downs and no turnovers. Blocked for Rodgers as he connected on 32 of 44 passes for 364 yards and four TDs with no INTs for a 127.5 rating... Vs. Detroit (Sept. 20): Started at LT and played 68 of 73 snaps, resting the final series with the Packers leading, 42-21. Helped clear holes for RB Aaron Jones' career-high 168 (sushing vards and two TDs on 18 carries Jones' career-high 168 rushing yards and two TDs on 18 carries (9.3 avg.) as Jones finished with a career-best 236 yards from

scrimmage, the third most in a game in franchise history. Part of an offense that racked up a season-high 259 yards rushing on 35 attempts (7.4 avg.), the top yardage total by Green Bay since Dec. 28, 2003, vs. Denver (262 yards on 34 carries). Also was part of a 28, 2003, vs. Denver (262 yards on 34 carries). Also was part of a line that allowed just one sack of Rodgers on the afternoon. .At New Orleans (Sept. 27): Started at LT and played all 62 snaps as the line allowed just one sack on the evening and protected Rodgers as he connected on 21 of 32 passes for 283 yards and three TDs for a 124.9 rating... Vs. Atlanta (Oct. 5): Started at LT and played all 63 snaps, helping protect Rodgers as he was sacked just once on the evening and completed 27 of 33 passes for 327 yards and four TDs with no INTs for a 147.5 rating... At Tampa Pau (Oct. 18): Started at LT and played the first At Tampa Bay (Oct. 18): Started at LT and played the first 40 offensive snaps before departing the game due to a chest injury he sustained on Green Bay's opening offensive play from scrimmage in the third quarter...At Houston (Oct. 25): Was inactive due to a chest injury, snapping a streak of 48 consecutive regular-season games played dating back to 2017...**Vs. Minnesota (Nov. 1):** Inactive (chest)...**At San Francisco (Nov.** 5): Inactive (chest)... Vs. Jacksonville (Nov. 15): Returned to action after missing three games, starting at LT and playing all 65 snaps. Part of a line that allowed only one sack on the day as Rodgers threw for 325 yards and two TDs with one INT on 24-Hodgers threw for 325 yards and two 102 with one first one 345 passing (108.1 rating)...At Indianapolis (Nov. 22): Stated at LT and played all 60 snaps, helping to protect Rodgers as he was sacked just once and connected on 27 of 38 passes for 311 yards and three TDs with one INT (110.7 rating)...Vs. Chicago yards and three TDs with one INT (110.7 rating)...Vs. Chicago (Nov. 29): Started at LT and played 69 of 71 snaps, coming off the field for two kneel-downs at the end of the game. Part of a line that did not allow a sack as Rodgers posted a 132.3 passer rating (21 of 29 for 211 yards and four TDs with no INTs) and the offense racked up 182 rushing yards and a TD on 39 carries (4.7 avg.)...Vs. Philadelphia (Dec. 6): Started at LT and played all 61 snaps, protecting Rodgers as he threw for 295 yards and three TDs on 25-of-34 passing. Also blocked for Jones, who racked up 130 yards on just 15 carries (8.7 avg.) highlighted by a career. 130 yards on just 15 carries (8.7 avg.), highlighted by a career-long 77-yard TD run in the fourth quarter as Jones became the first player in team history to have two TD runs of 75-plus yards in a season. At Detroit (Dec. 13): Started and played all 67 snaps, part of a line that did not allow a sack as Rodgers connected on 26 of 33 passes for 290 yards and three TDs with no INTs for a 133.6 rating. Helped the offense convert on 8 of 11 third downs. no INTs for a 133.6 rating. Helped the offense convert on 8 of 11 third downs, a 72.7 percentage that was the best in a game by Green Bay since Nov. 23, 1997, vs. Dallas (76.5, 13 of 17)... Vs. Carolina (Dec. 19): Started at LT and played all 62 snaps, helping to clear the way for the Packers' 195 yards and two TDs on 27 carries (7.2 avg.), highlighted by Jones' 145 yards and a score on 20 attempts (7.2 avg.)... Vs. Tennessee (Dec. 27): Started at LT and played all 66 snaps, protecting Rodgers as he completed 21 of 25 passes for 231 yards and four TDs with one INT (128.1 rating). Also helped block for the Packers' 234 rushing yards on 37 carries (6.3 avg.), the first time Green Bay rushed for 195-plus yards and multiple TDs in back-to-back games since 1972 (Dec. 3-10). Helped clear the way for RB Ab Dillon to rack up 124 yards and two TDs on 21 carries (5.9 avg.), the first rookie in franchise history with 120-plus rushing yards and two rushing TDs in a game. 120-plus rushing yards and two rushing TDs in a game. game.120-plus rushing yards and two rushing TDs in a game.

DAVI	D BAKH	TIARI'S N	IFL RE	EGULAR SEASON STATISTICS
DATE	TEAM	GP	GS	
2013	Packers	16	16	
2014	Packers	16	16	
2015	Packers	14	14	
2016	Packers	16	16	
2017	Packers	12	12	
2018	Packers	16	16	
2019	Packers	16	16	
2020	Packers	12	12	
NFL TO	OTALS	118	118	

DAVID BAKHTIARI'S NFL POSTSEASON STATISTICS GP DATE TEAM GS 2013 Packers 1 1 2014 Packers 2 2 2015 Packers 1 1 2016 Packers 3 3 2019 Packers 2 2 NFL TOTALS 9 9

Ht: 6-2 | Wt: 229 | Born: April 2, 1998 | NFL Games Played/Started: 13/10 | Acquired: FA-20

AT A GLANCE ...

- » Led NFL undrafted rookies with 78 total tackles (45 solo) and five tackles for a loss in 2020. Became just the third undrafted player since 2000 to record 75 or more tackles as a rookie (Paul Worrilow and Joolo Bartu. 2013).
- Averaged six tackles per game, ranking No. 3 among NFL undrafted rookies since 2000 (min. 40 tackles).
 Became the first undrafted rookie LB to start a Week 1 contest for
- » Became the first undrafted rookie LB to start a Week 1 contest for the Packers since the 1970 NFL/AFL merger, doing so at Minnesota (Sept. 13, 2020).
- » Played in 43 games with 31 starts in his four seasons at UCLA, recording 212 tackles (139 solo), 21 tackles for a loss, five sacks, a forced fumble, two interceptions and 15 passes defensed.
- » Started all 11 games he played in as a senior in 2019 and recorded 74 tackles (49 solo), 10 tackles for a loss (matched his career high), a career-best four sacks, a forced fumble, an INT and a career-high eight passes defensed.
- Was presented the Kenneth S. Washington Most Outstanding Sonier Award at LICLA's team banquet following the 2010 cases
- Senior Award at UCLA's team banquet following the 2019 season.

 Attended Liberty High School in Bakersfield, Calift, where he was a teammate of Packers 08 Jordan Love. Was named to the PrepStar Dream Team and was selected to the Tacoma News-Tribune's Western 100 as a senior.

2020 SEASON: Appeared in 13 games with 10 starts and led all NFL undrafted rookies with 78 total tackles (45 solo) and five tackles for a loss (league stats)...Was the only undrafted rookie defender in the NFL with 10-plus starts in 2020...Ranked No. 6 among all NFL rookies in total tackles...Also finished the season tied for No. 3 on the team in total tackles...Was placed on the reserve/COVID-19 list on Nov. 6...Activated from reserve/COVID-19 list on Dec. 2...At Minnesota (Sept. 13): Started and appeared on 15 snaps on defense and eight snaps on special teams, becoming the first undrafted rookie LB to start a Week 1 contest for the Packers since the 1970 NFL/AFL merger. Finished the game with six tackles (four solo) and two tackles for

a loss while also notching one special teams tackle. Midway through the third quarter, corralled RB Dalvin Cook for a 2-yard loss on a screen pass... Vs. Detroit (Sept. 20): Played on 15 snaps on defense, finishing with three tackles (one solo). Also played 11 snaps on special teams... At New Orleans (Sept. 27): Started and finished with eight tackles (three solo) on 17 Started and finished with eight tackles (three solo) on 17 defensive snaps and one special teams tackle on 16 special teams snaps...Vs. Atlanta (Oct. 5): Started and appeared on 38 defensive snaps, making six tackles (four solo). Also appeared on four snaps on special teams...At Tampa Bay (Oct. 18): Started and led the team with 10 tackles (seven solo) on 57 defensive snaps while also playing 14 snaps on special teams...At Houston (Oct. 25): Started and made a team-leading eight tackles (four solo) as each a tackle for a less and a quarterback bit before solo), a sack, a tackle for a loss and a quarterback hit before exiting the game with a shoulder injury sustained on the first play of the second half. Late in the second quarter, tracked down a scrambling QB Deshaun Watson for a 5-yard sack, the first of his NFL career, to force a third-and-long...**Vs. Minnesota (Nov. 1)**: Started and played 49 defensive snaps, compiling four tackles (one solo). Also played four snaps on special teams...**At San Francisco (Nov. 5)**: Started and posted three tackles (one solo) on 23 defensive snaps before exiting with a calf injury late in the on 25 defensive snaps before exting with a dail many late in the first half. Also played two snaps on special teams...Vs. Philadelphia (Dec. 6): Saw time on 11 plays on special teams...At Detroit (Dec. 13): Logged three tackles (all solo) while playing 40 defensive snaps. Also got in on eight plays on special teams...Vs. Carolina (Dec. 19): Started and made six teakles (all cels) one adeleted for lose and the first forced fumble. tackles (all solo), one tackle for a loss and the first forced fumble of his career. Midway through the second quarter, met QB Teddy Bridgewater as he tried to go over the top of the line on first-andgoal from the 1-yard line, forcing a fumble that was picked up and returned to the CAR 48 by CB Kevin King. Also played seven snaps on special teams... Vs. Tennessee (Dec. 27). Started and led the team with seven tackles (five solo) while playing 52 defensive snaps. Also got in on one play on special teams...At Chicago (Jan. 3): Started and led the team with a career-high 14 tackles (eight solo) and one tackle for a loss while playing 59 defensive snaps. Also appeared on two special teams plays.

KRYS BARNES' NFL REGULAR SEASON DEFENSIVE STATISTICS

							CKLE					TERC									ST			MI	SC
DATE	TEAM	GP	GS T	KS	Α																				
2020	Packers	13	10 7	8 47	31	5	15	1.0	5.0	1	0	0	0	0	0	1	0	0	2	2	0	0	0	0	0
NFL T	OTALS	13	10 7	B 47	31	5	15	1.0	5.0	1	0	0	0	0	0	1	0	0	2	2	0	0	0	0	0

SINGLE-GAME HIGHS: DEFENSIVE

Total Tackles 14 at Chicago Bears, Jan 03, 2021 10 at Tampa Bay Buccaneers, Oct 18, 2020 Sacks 1.0 at Houston Texans, Oct 25, 2020 1 vs. Carolina Panthers. Dec 19, 2020

Tackles For Loss

2 at Minnesota Vikings, Sep 13, 2020 1 at Chicago Bears, Jan 03, 2021

...2 more at 1.

Special Teams Tackles 1 at New Orleans Saints, Sep 27, 2020 1 at Minnesota Vikings, Sep 13, 2020

					T.	ACKL	ES			INT	ERC	PT	ION	S	0.	FUME	3		\$1	Ī		MIS	C		
DATE	OPPONENT	P/S	TK	S	A SK	YDS	TFL	YDS (QBH	NO	YDS	LG	TD	PD	FF	FR YD	S	TK S	S A	FF	FR	S	Α	W/L	SCORE
09/13	at Vikings	S	6	4	2 0.0	0.0	2	3	0	0	0	0	0	0	0	0	0	1 :	0	0	0	0	0	W	43-34
09/20	Lions	Р	3	1	2 0.0	0.0	0	0	0	0	0	0	0	0	0	0	0	0 (0 (0	0	0	0	W	42-21
09/27	at Saints	S	8	3	5 0.0	0.0	0	0	0	0	0	0	0	0	0	0	0	1 :	0	0	0	0	0	W	37-30
10/05	Falcons	S	6	4	2 0.0	0.0	0	0	0	0	0	0	0	0	0	0	0	0 (0 (0	0	0	0	W	30-16
10/18	at Buccaneers	S	10	7	3 0.0	0.0	0	0	0	0	0	0	0	0	0	0	0	0 (0 (0	0	0	0	L	10-38
10/25	at Texans	S	8	4	4 1.0	5.0	1	5	1	0	0	0	0	0	0	0	0	0 (0 (0	0	0	0	W	35-20
11/01	Vikings	S	4	1	3 0.0	0.0	0	0	0	0	0	0	0	0	0	0	0	0 (0 (0	0	0	0	L	22-28
11/05	at 49ers	S	3	1	2 0.0	0.0	0	0	0	0	0	0	0	0	0	0	0	0 (0 (0	0	0	0	W	34-17
11/15	Jaguars								R	ESE	RVE/	(CO	/ID-	19										W	24-20
11/22	at Colts								R	ESE	RVE/	CO1	/ID-	19										L	31-34+
11/29	Bears								R	ESE	RVE/	CO1	/ID-	19										W	41-25
12/06	Eagles	Р	0	0	0.0	0.0	0	0	0	0	0	0	0	0	0	0	0	0 (0 (0	0	0	0	W	30-16
12/13	at Lions	Р	3	3	0.0	0.0	0	0	0	0	0	0	0	0	0	0	0	0 (0 (0	0	0	0	W	31-24
12/19	Panthers	S	6	6	0.0	0.0	1	6	0	0	0	0	0	0	1	0	0	0 (0 (0	0	0	0	W	24-16
12/27	Titans	S	7	5	2 0.0	0.0	0	0	0	0	0	0	0	0	0	0	0	0 (0 (0	0	0	0	W	40-14
01/03	at Bears	S	14	8	6 0.0	0.0	1	1	0	0	0	0	0	0	0	0	0	0 (0 (0	0	0	0	W	35-16
2020 T	OTALS	13-10	78	47	31 1.0	5.0	5	15	1	0	0	0	0	0	1	0	0	2 2	2 0	0	0	0	0	13-3	

^{+ -} Overtime

Ht: 6-0 | Wt: 204 | Born: January 3, 1997 | NFL Games Played/Started: 8/0 | Acquired: FA-20

AT A GLANCE ...

- » Played in 52 games with 24 starts in four seasons (2016-19) at Baylor after redshirting as a true freshman in 2015. Registered 119 tackles (77 solo), four tackles for a loss, two sacks, two forced fumbles and eight passes defensed for his career.
- Started all 14 contests as a senior in 2019, finishing with a careerhigh 62 tackles (40 solo), a tackle for a loss, a forced fumble, an INT and six passes defensed.

 Appeared in all 13 games with four starts as a junior in 2018,
- opening three contests at linebacker and one at safety. Recorded 24 tackles (18 solo), a career-high three tackles for a loss, a careerbest two sacks and a forced fumble.
- » Earned Class 4A all-state honorable mention at CB as a senior in 2014 at Woodlawn High School (Shreveport, La.). Earned firstteam all-district recognition at CB and second-team honors at WR as a senior.

2020 SEASON: Played in eight games, recording three tackles (all solo) on defense, a forced fumble and seven special teams

tackles...Was signed to the active roster on Dec. 8...Was elevated from the practice squad the day before the Week 7-10 contests...Signed to Green Bay's practice squad on Sept. 6, after contests...signed to Green Bay's practice squad on Sept. 6, after being released on Sept. 5...Originally signed with Green Bay as an undrafted free agent on April 30, 2020... Al Houston (Oct. 25): Played six defensive snaps in his NFL debut, registering two tackles (both solo) and a forced fumble. With 1:30 remaining in the game, came up in pass defense to hit RB David Johnson in the middle of the field, forcing a fumble that sealed the victory. Also appeared on nine plays on special teams... Vs. Minnesota (Nov. 1): Played five snaps on defense and 11 snaps on special (Nov. 1): Played five snaps on defense and 11 snaps on special teams, recording a special teams tackle...**At San Francisco (Nov.** feams, récording a special teams tackle... At San Fràncisco (Nov. 5): Made a solo tackle while playing 13 defensive snaps. Also registered two special teams tackles while splaying 12 special teams snaps... Vs. Jacksonville (Nov. 15): Appeared on 16 special teams plays, downing a punt at the 5-yard line in the first quarter... At Detroit (Dec. 13): Saw time on 17 special teams plays... Vs. Carolina (Dec. 19): Sot in on 16 snaps on special teams... Vs. Tennessee (Dec. 27): Wrapped up two tackles while playing 15 snaps on special teams... Also saw action on three defensive plays... At Chicago (Jan. 3): Appeared on 16 special teams plays, making one tackle.

HENI	RY BLAC	K'S NFL R	EGI	UL	AR	S	EA	SON	DE	FEN	SIVI	E S	TAT	IST	ICS	5										
							T	ACKL	ES			- IN	ITERO	EPT	ION	S	0.	. FU	MB			ST			MI	SC
DATE	TEAM	GP	GS	TK	S	Α	TFL	YDS	SK	YDS	QBH	NO	YDS	LG	TD	PD	FF	FR	YDS	TK	S	Α	FF	FR	S	Α
2020	Packers	8	0	3	3	0	0	0	0.0	0.0	0	0	0	0	0	0	1	0	0	7	4	3	0	0	0	0
NFL TO	OTALS	8	0	3	3	0	0	0	0.0	0.0	0	0	0	0	0	0	1	0	0	7	4	3	0	0	0	0

SINGLE-GAME HIGHS: DEFENSIVE

Total Tackles 2 at Houston Texans, Oct 25, 2020. 1 at San Francisco 49ers, Nov 05, 2020 1 at Houston Texans, Oct 25, 2020 Forced Fumbles

2 vs. Tennessee Titans, Dec 27, 2020. Special Teams Tackles 2 at San Francisco 49ers, Nov 05, 2020

2020 GAME-BY-GAME REGULAR SEASON STATISTICS (PACKERS)

				T.	ACKLE	S		IN	TERCI	EPT	IONS	S	0.	FUN	ИΒ		\$1	Ī		MIS	C		
DATE	OPPONENT	P/S	TK S /	A SK	YDS TI	L YI	OS QBH	NO	YDS	LG	TD F	D	FF	FR۱	/DS	TK S	S A	FF	FR	S	Α	W/L	SCORE
09/13	at Vikings							PR	ACTIO	CE S	QUA	٩D										W	43-34
09/20	Lions							PR	ACTIO	CE S	QUA	٩D										W	42-21
09/27	at Saints							PR	ACTIO	CE S	QUA	٩D										W	37-30
10/05	Falcons							PR	ACTIO	CE S	QUA	٩D										W	30-16
10/18	at Buccaneers							PR	ACTIO	CE S	QUA	٩D										L	10-38
10/25	at Texans	Р	220	0.0	0.0	0	0 0	0	0	0	0	0	1	0	0	0 (0 (0	0	0	0	W	35-20
11/01	Vikings	Р	000	0.0	0.0	0	0 0	0	0	0	0	0	0	0	0	1 1	0	0	0	0	0	L	22-28
11/05	at 49ers	Р	11(0.0	0.0	0	0 0	0	0	0	0	0	0	0	0	2 -	1	0	0	0	0	W	34-17
11/15	Jaguars	Р	000	0.0	0.0	0	0 0	0	0	0	0	0	0	0	0	1 (1	0	0	0	0	W	24-20
11/22	at Colts							PR	ACTIO	CE S	QUA	٩D										L	31-34+
11/29	Bears							PR	ACTIO	CE S	QUA	٩D										W	41-25
12/06	Eagles							PR	ACTIO	CE S	QUA	٩D										W	30-16
12/13	at Lions	Р	000	0.0	0.0	0	0 0	0	0	0	0	0	0	0	0	0 (0 (0	0	0	0	W	31-24
12/19	Panthers	Р	000	0.0	0.0	0	0 0	0	0	0	0	0	0	0	0	0 (0 (0	0	0	0	W	24-16
12/27	Titans	Р	000	0.0	0.0	0	0 0	0	0	0	0	0	0	0	0	2 -	1	0	0	0	0	W	40-14
01/03	at Bears	Р	000	0.0	0.0	0	0 0	0	0	0	0	0	0	0	0	1 .	0	0	0	0	0	W	35-16
2020 T	OTALS	8-0	3 3 (0.0	0.0	0	0 0	0	0	0	0	0	1	0	0	7 4	1 3	0	0	0	0	13-3	

+ - Overtime

Ht: 6-4 | Wt: 232 | Born: October 3, 1994 | NFL Games Played/Started: 11/0 | Acquired: FA-18

AT A GLANCE ...

- » Saw action in three games in 2019, completing 3 of 4 passing attempts (75.0 pct.) for 15 yards and an 80.2 passer rating. Was active but did not play in the other 13 contests.
- » Spent his rookie season in 2018 on the Packers' active roster. Was listed as a gameday inactive for every game with the exception of Week 2 vs. Minnesota (Sept. 16) when he was active but did not play.
- » Signed by Green Bay as an undrafted free agent on May 4, 2018. Started 19 of 36 games played over four seasons at Eastern Kentucky (2017) and Connecticut (2013-15), finishing his career with 3,371 yards and 12 TDs on 334-of-602 passing (55.4 pct.) with 26 interceptions.

2020 SEASON: Played in eight games, taking over at QB for the final series in Weeks 1, 2, 4, 6, 7, 9, 12 and 16, but did not have any passing attempts...At Minnesota (Sept. 13): Took over at QB for the final two snaps of the game (kneel-downs) as the Packers ran out the clock...Vs. Detroit (Sept. 20): Came in at QB for the final series with the Packers leading, 42-21. Handed the ball off to RB AJ Dillon three times and then had two kneel-downs to run out the clock...At New Orleans (Sept. 27): Served as the No. 2 QB, but did not see any action...Vs. Atlanta (Oct. 5): Came in for

a kneel-down on the final snap of the game...At Tampa Bay (Oct. 18): Took over for Green Bay's final series with the Packers trailing, 38-10, and handed the ball off twice...At Houston (Oct. 25): Came in for kneel-downs on the final two snaps of the game...Vs. Minnesota (Nov. 1): Served as the No. 2 QB, but did not see any action...At San Francisco (Nov. 5): Played the final four offensive snaps, handing the ball off three times and taking a knee on the final play...Vs. Jacksonville (Nov. 15): Served as the No. 2 QB, but did not see any action...Vs. Chicago (Nov. 29): Came in for the final two snaps of the game (kneel-downs)...Vs. Philadelphia (Dec. 6): Served as the No. 2 QB, but did not see any action...Vs. Chicago tid not see any action...At Detroit (Dec. 13): Vas the No. 2 QB, but did not see any action...Vs. Carolina (Dec. 19): Served as the No. 2 QB, but did not see any action...Vs. Tennessee (Dec. 27): Came in for the final series (three kneel-downs) in the 40-14 win...At Chicago (Jan. 3): Served as the No. 2 QB, but did not see any action...

TIM	BOYLE'S N	IFL REG	ULAF	R SEAS	ON PAS	SING	STATIS	STICS						
DATE	TEAM	GP	GS	ATT.	CMP.	PCT.	YDS	AVG.	TD	INT.	LG	SK	LST	RATE
2019	Packers	3	0	4	3	75.0	15	3.8	0	0	7	0	0	80.2
2020	Packers	8	0	0	0	0.0	0	0.0	0	0	0	1	11	0.0
TOTAL	.S	11	0	4	3	75.0	15	3.8	0	0	7	1	11	80.2

TIM	BOYLE'S	NFL RE	GULAF	R SEASON RUSHING STATISTICS		
DATE	TEAM	NO.	YDS.	AVG.	LG	TD
2019	Packers	5	-7	-1.4	0	0
2020	Packers	13	-9	-0.7	0	0
TOTAL	.S	18	-16	-0.9	0	0

TIM	BOYLE'S	NFL REGL	JLA	R SE	ASON	PAS	SIN	G/RU	SHI	NG S	TA	TIS	TICS	5					
								PASS	ING							RUS	SHING		
DATE	TEAM	GP	GS	ATT.	CMP.	PCT.	YDS	AVG.	TD	INT.	LG	SK	LST	RATE	NO.	YDS.	AVG.	LG	TD
2019	Packers	3	0	4	3	75.0	15	3.8	0	0	7	0	0	80.2	5	-7	-1.4	0	0
2020	Packers	8	0	0	0	0.0	0	0.0	0	0	0	1	11	0.0	13	-9	-0.7	0	0
TOTAL	S	11	0	4	3	75.0	15	3.8	0	0	7	1	11	80.2	18	-16	-0.9	0	0

SINGLE-GAME HIGHS: QUARTERBACK

 Pass Attempts
 4 at San Francisco 49ers, Nov 24, 2019

 Pass Completions
 3 at San Francisco 49ers, Nov 24, 2019

 Yards Passing
 15 at San Francisco 49ers, Nov 24, 2019

2020 GREEN BAY PACKERS

9

Ht: 6-6 | Wt: 329 | Born: March 9, 1994 | NFL Games Played/Started: 7/0 | Acquired: FA-20

AT A GLANCE ...

- » Has spent the 2020 season on the Packers' practice squad and active roster. Rejoined the Packers on Oct. 21, 2020, after spending part of the 2019 season on Green Bay's practice squad.
- » Spent the majority of the 2017-19 seasons on the Jets' practice squad and active roster, appearing in one game in 2019 and two games in 2018.
- » Öriginally signed with the Jets as an undrafted free agent out of the University of Michigan, where he appeared in 38 games with 36 starts over four seasons.
- Earned second-team All-Big Ten honors as a redshirt senior in 2016 and honorable mention recognition as a redshirt junior in 2015, starting games at both left tackle and left guard.
- Was a two-year starter at right tackle for Rockford (Mich.) High School, earning all-state honors from The Associated Press as a senior in 2011.

2020 SEASON: Appeared in four games, seeing limited action on offense and special teams...Signed to the active roster from the practice squad on Jan. 2, 2021...Was elevated from the practice squad for gameday in Weeks 9, 13 and 14, twice as a standard elevation and once as a COVID-19 replacement...Signed to the active roster on Oct. 24 before being released and re-signing to the practice squad on Oct. 28...Originally signed to the Packers' practice squad on Oct. 21...At Houston (Oct. 25): Was active but did not see game action...At San Francisco (Nov. 5): Made his Packers debut, appearing at RT for the final four offensive snaps and on three special teams plays...Vs. Philadelphia (Dec. 6): Played five snaps on special teams...At Detroit (Dec. 13): Got in for five special teams snaps...At Chicago (Jan. 3): Appeared on five special teams plays...Vs.

BEN BRADEN'S NFL REGULAR SEASON STATISTICS DATE TEAM GP GS

 2018
 Jets
 2
 0

 2019
 Jets
 1
 0

 2020
 Packers
 4
 0

 NFL TOTALS
 7
 0

2020 GAME-BY-GAME REGULAR SEASON STATISTICS (PACKERS)

DATE	OPPONENT	P/S		W/L	SCORE
09/13	at Vikings		NOT ON ROSTER	W	43-34
09/20	Lions		NOT ON ROSTER	W	42-21
09/27	at Saints		NOT ON ROSTER	W	37-30
10/05	Falcons		NOT ON ROSTER	W	30-16
10/18	at Buccaneers		NOT ON ROSTER	L	10-38
10/25	at Texans		DID NOT PLAY (NON-INJURY)	W	35-20
11/01	Vikings		PRACTICE SQUAD	L	22-28
11/05	at 49ers	Р		W	34-17
11/15	Jaguars		PRACTICE SQUAD	W	24-20
11/22	at Colts		PRACTICE SQUAD	L	31-34+
11/29	Bears		PRACTICE SQUAD	W	41-25
12/06	Eagles	Р		W	30-16
12/13	at Lions	Р		W	31-24
12/19	Panthers		PRACTICE SQUAD	W	24-16
12/27	Titans		PRACTICE SQUAD	W	40-14
01/03	at Bears	Р		W	35-16
2020 T	OTALS	4-0		13-3	

+ - Overtime

Ht: 6-3 | Wt: 241 | Born: May 21, 1994 | NFL Games Played/Started: 48/0 | Acquired: D7b-18

AT A GLANCE ...

- » Has handled snapping duties in all 48 regular-season games in his first three seasons (2018-20) while also appearing in two 2019
- » Snapped for K Mason Crosby as he tied the single-season franchise record in 2019 for field-road parcentage (22 of 24, 91 67)
- record in 2019 for field-goal percentage (22 of 24, 91.67).

 As a rookie in 2018, handled snapping duties in all 16 games and had one tackle on special teams.
- » Played in 41 career games for Mississippi State, serving as the primary long snapper since Week 2 of the 2015 season. The Bulldogs went to a bowl game all six seasons he was at MSU.
- Participated in the 2018 East-West Shrine Game.
 Entered college as a tight end, but suffered two knee injuries in his first two years and moved to long snapper.

2020 SEASON: Handled snapping duties in all 16 games as K Mason Crosby became just the sixth NFL player since 1932 to record a perfect FG percentage in a season (min. one FG attempt per team game)...Had one tackle on special teams...At Minnesata (Sept. 13): Handled snapping duties for Crosby's two field goals (31, 43) and five extra points along with P JK Scott's lone punt (40 yards, gross and net)...Vs. Detroit (Sept. 20): Snapped for Scott as he placed all three of his punts inside the 20 (42.7-yard gross and net average). Also snapped for Crosby's two field goals/four extra points...At New Orleans (Sept. 27): Snapped scorby kicked three field goals and four extra points and Scott punted once...Vs. Atlanta (Oct. 5): Snapped for Crosby's 48-yard field goal and three extra points and for Scott's two punts (40.5-yard gross average, 30.5-yard net average)...At

Tampa Bay (Oct. 18): Handled all snapping duties as Crosby kicked a 39-yard field goal and an extra point and Scott punted seven times (46.4-yard gross average, 42.1-yard net average) with two punts inside the 20... At Houston (Oct. 25): Snapped for Crosby's five extra points and Scott's five punts (41.4-yard gross average, 37.6-yard net average), including a season-long punt of 62 yards. Also made a special teams tackle... Vs. Minnesota (Nov. 1): Handled snapping duties as Crosby kicked two extra points and Scott downed his lone punt of the day, a 38-yarder, on Minnesotá's 6-yard line... At San Francisco (Nov. 5): Snapped for Scott's three punts (52.3-yard gross average, 40.3-yard net average) and Crosby's four extra points and two field goals, including a season-long 53-yard kick...Vs. Jacksonville (Nov. 15): Snapped for Scott's five punts and Crosby's 39-yard field goal and three extra points... At Indianapolis (Nov. 22): Handled all snapping duties as Crosby kicked a 26-yard field goal and four extra points and Scott punted twice (46.0-yard average, gross and net) and Crosby's 40-yard field goal and four extra points as well as Scott's four punts... At Detroit (Dec. 13): Handled snapping duties for Scott's two punts (50.5-yard gross average, 40.5-yard net average) as well as Scott's four punts... At Detroit (Dec. 13): Handled snapping duties for Scott's two punts (50.5-yard gross average, 40.5-yard net average) as well as Scott's four punts... At Detroit (Dec. 13): Handled snapping duties for Scott's two punts (50.5-yard gross average, 40.5-yard net average) as well as Crosby's five extra points and 57-yard field goal, which gave the Packers a 10-point fourth quarter lead... Vs. Carolina (Dec. 19): Snapped for Scott's stwo punts (43.5-yard gross average, 42.5-yard net average) and Crosby's five extra-point and net average).

HUN	TER BR	ADLEY'S NF	LF	RE	Gι	JL	AR:	SEA	soı	N DE	FEN	SIV	/E S	TA [.]	TIS	TIC	s									
							T	ACKL	ES			IN	TERC	EPT	ION	S	0.	. FU	MB			ST			MI	SC
DATE	TEAM	GP	GS	TK	S	Α	TFL	YDS	SK	YDS	QBH	NO	YDS	LG	TD	PD	FF	FR	YDS	TK	S	Α	FF	FR	S	Α
2018	Packers	16	0	0	0	0	0	0	0.0	0.0	0	0	0	0	0	0	0	0	0	1	1	0	0	0	0	0
2019	Packers	16	0	0	0	0	0	0	0.0	0.0	0	0	0	0	0	0	0	0	0	1	0	1	0	0	0	0
2020	Packers	16	0	0	0	0	0	0	0.0	0.0	0	0	0	0	0	0	0	0	0	1	0	1	0	0	0	0
NFL TO	OTALS	48	0	0	0	0	0	0	0.0	0.0	0	0	0	0	0	0	0	0	0	3	1	2	0	0	0	0

HUN'	TER BR	ADLEY'S I	NFL I	POS	ST	SE/	ASON	DE	FENS	SIVE	ST	ATI	STI	cs											
	TACKLES INTERCEPTIONS O. FUMB ST N															MIS	SC								
DATE	TEAM	GP	GS	TK	S	A TI	FL YD	SK	YDS	QBH	NO	YDS	LG	TD	PD	FF	FR	YDS	TK	S	Α	FF	FR	S	Α
2019	Packers	2	0	0	0	0	0	0.0	0.0	0	0	0	0	0	0	0	0	0	0	0	0	0	0	0	0
NFL TO	OTALS	0	0	0	0	0	0.0	0.0	0	0	0	0	0	0	0	0	0	0	0	0	0	0	0	0	

			T	ACKL	ES			INT	ERCE	PT	ION	S	0.	FUM	В	8	Т		MIS	C		
DATE	OPPONENT	P/S	TK S A SK	YDS 1	TFL '	YDS 0	(BH	NO	YDS	LG	TD	PD	FF	FR YI	DS	TK S A	FF	FR	S	Α	W/L	SCORE
09/13	at Vikings	Р	0.0 0.0	0.0	0	0	0	0	0	0	0	0	0	0	0	000	0	0	0	0	W	43-34
09/20	Lions	Р	0.0 0 0.0	0.0	0	0	0	0	0	0	0	0	0	0	0	000	0	0	0	0	W	42-21
09/27	at Saints	Р	0.0 0 0.0	0.0	0	0	0	0	0	0	0	0	0	0	0	000	0	0	0	0	W	37-30
10/05	Falcons	Р	0.0 0 0.0	0.0	0	0	0	0	0	0	0	0	0	0	0	000	0	0	0	0	W	30-16
10/18	at Buccaneers	Р	0.0 0 0.0	0.0	0	0	0	0	0	0	0	0	0	0	0	000	0	0	0	0	L	10-38
10/25	at Texans	Р	0.0 0.0	0.0	0	0	0	0	0	0	0	0	0	0	0	101	0	0	0	0	W	35-20
11/01	Vikings	Р	0.0 0 0.0	0.0	0	0	0	0	0	0	0	0	0	0	0	000	0	0	0	0	L	22-28
11/05	at 49ers	Р	0.0 0.0	0.0	0	0	0	0	0	0	0	0	0	0	0	000	0	0	0	0	W	34-17
11/15	Jaguars	Р	0.0 0.0	0.0	0	0	0	0	0	0	0	0	0	0	0	000	0	0	0	0	W	24-20
11/22	at Colts	Р	0.0 0 0.0	0.0	0	0	0	0	0	0	0	0	0	0	0	000	0	0	0	0	L	31-34+
11/29	Bears	Р	0.0 0.0	0.0	0	0	0	0	0	0	0	0	0	0	0	000	0	0	0	0	W	41-25
12/06	Eagles	Р	0.0 0 0.0	0.0	0	0	0	0	0	0	0	0	0	0	0	000	0	0	0	0	W	30-16
12/13	at Lions	Р	0.0 0 0.0	0.0	0	0	0	0	0	0	0	0	0	0	0	000	0	0	0	0	W	31-24
12/19	Panthers	Р	0.0 0 0.0	0.0	0	0	0	0	0	0	0	0	0	0	0	000	0	0	0	0	W	24-16
12/27	Titans	Р	0.0 0 0.0	0.0	0	0	0	0	0	0	0	0	0	0	0	000	0	0	0	0	W	40-14
01/03	at Bears	Р	0.0 0.0	0.0	0	0	0	0	0	0	0	0	0	0	0	000	0	0	0	0	W	35-16
2020 T	OTALS	16-0	0 0 0 0.0	0.0	0	0	0	0	0	0	0	0	0	0	0	101	0	0	0	0	13-3	

^{+ -} Overtime

Ht: 6-0 | Wt: 236 | Born: March 9, 1994 | NFL Games Played/Started: 31/21 | Acquired: FA-20

AT A GLANCE ...

- » Prior to joining the Packers, played in 27 regular-season games (21 starts) with the New York Jets (2019) and Cleveland Browns
- Started the final 10 games of the 2019 season for the Jets after spending the first seven weeks on the team's practice squad. Finished second on the team with a career-high 90 tackles while registering a half-sack, his first career interception, a career-high six passes defensed, a forced fumble and his first career fumble recovery
- Played in 14 games with nine starts in his first season on Cleveland's active roster in 2017, posting 70 tackles and a careerhigh four sacks
- » As a rookie in 2016, spent time on the practice squad of five different teams – Miami, San Diego, Baltimore, Jacksonville and Cleveland – after originally signing with the Dolphins as an undrafted free agent on May 6.
- Was a four-year starter (2012-15) at the University of Louisville. playing in 49 career games with 43 starts, including 42 consecutive starts to finish his career. Finished with 261 tackles (145 solo), four sacks, three fumble recoveries, seven interceptions and 13 pass
- » His father, James Sr., spent two seasons (1997-98) playing linebacker for the San Diego Chargers before spending time in the XFL and Canadian Football League. His mother, Lakeisha, was an all-state basketball player, while his uncle, Willie Middlebrooks, played six seasons (2001-05) as a cornerback for the Denver Broncos and San Francisco 49ers.

2020 SEASON: Appeared in four games, making three tackles on special teams...Signed with Green Bay on Oct. 24 after previously spending one week on Atlanta's practice squad...Spent training camp with the New York Jets before being waived on Sept. 9...Placed on injured reserve on Nov. 15...Vs. Minnesota (Nov. 1): Made his Packers debut, appearing on 11 special teams snaps and making one tackle...At San Francisco (Nov. 5): Saw action on 13 special teams plays...Vs. Jacksonville (Nov. 15): Tied his career high with a team-leading two special teams tackles in 16 snaps of work...At Indianapolis (Nov. 22): Appeared on 11 special teams plays special teams plays.

JAMI	ES BURG	ESS' NFL	. REC	GUL	.AR	SE	AS	ON I	DEF	ENS	IVE	ST	ATI	STI	CS	;										
							TAC	KLES	3			IN	TERC	EPT	ION	S	0.	. FU	МВ			ST			MI	SC
DATE	TEAM	GP	GS	TK	S	Α	TFL	YDS	SK	YDS	QBH	NO	YDS	LG	TD	PD	FF	FR	YDS	TK	s	ΑI	FF	FR	S	Α
2017	Browns	14	9	70	44	26	12	42	4.0	23.0	7	0	0	0	0	3	1	0	0	5	5	0	0	0	0	0
2018	Browns	3	2	7	5	2	1	2	0.0	0.0	0	0	0	0	0	0	0	0	0	1	1	0	0	0	0	0
2019	Jets	10	10	90	68	22	8	12	0.5	5.0	1	1	2	2	0	6	1	1	-4	0	0	0	0	0	0	0
2020	Packers	4	0	0	0	0	0	0	0.0	0.0	0	0	0	0	0	0	0	0	0	3	3	0	0	0	0	0
NFL TO	OTALS	31	21	167	117	50	21	56	4.5	28.0	8	1	2	2	0	9	2	1	-4	9	9	0	0	0	0	0

SINGLE-GAME HIGHS: DEFENSIVE

Total Tackles 15 vs. Jacksonville Jaguars, Nov 19, 2017 12 vs. Miami Dolphins, Dec 08, 2019 Sacks 1.0 at Chicago Bears, Dec 24, 2017

1.0 vs. Jacksonville Jaguars, Nov 19, 2017

2 more at 1.0 Passes Defensed 2 vs. Miami Dolphins, Dec 08, 2019

1 at Buffalo Bills, Dec 29, 2019

...6 more at 1.

Forced Fumbles 1 vs. Miami Dolphins, Dec 08, 2019 1 at Indianapolis Colts, Sep 24, 2017

Fumble Recoveries 1 vs. Oakland Raiders, Nov 24, 2019 Tackles For Loss 3 at Chicago Bears, Dec 24, 2017 3 vs. Jacksonville Jaguars, Nov 19, 2017 Intercentions 1 at Buffalo Bills, Dec 29, 2019 Interception Return Yards 2 at Buffalo Bills, Dec 29, 2019 1 at Miami Dolphins Nov 03 2019 Safeties 2 vs. Jacksonville Jaguars, Nov 15, 2020 Special Teams Tackles 2 vs. Cincinnati Bengals, Oct 01, 2017

2020 GREEN BAY PACKERS

					T	ACKLE	S			INT	ERCE	PTI	ON	S	0.	FUN	1B		S	T		MI	SC		
DATE	OPPONENT	P/S	TK S	S A	SK	YDS T	FL	YDS QB	Н	NO Y	'DS I	G 1	TD I	PD	FF	FR \	'DS	TK	S A	FF	FR	S	Α	W/L	SCORE
09/13	Seahawks									NO.	T ON	R0	STE	R										L	25-38
09/20	at Cowboys									NO.	T ON	R0	STE	R										L	39-40
09/27	Bears									NO.	T ON	R0	STE	R										L	26-30
10/05	at Packers									NO.	T ON	R0	STE	R										L	16-30
10/11	Panthers									NO.	T ON	R0	STE	R										L	16-23
10/18	at Vikings									PRA	CTIC	E S	QU	٩D										W	40-23
10/25	at Texans								1	ROST	ER E	XEN	ИΡТ	101	V									W	35-20
11/01	Vikings	Р	0 (0 0	0.0	0.0	0	0	0	0	0	0	0	0	0	0	0	1	1 0	0	0	0	0	L	22-28
11/05	at 49ers	Р	0 (0 0	0.0	0.0	0	0	0	0	0	0	0	0	0	0	0	0	0 0	0	0	0	0	W	34-17
11/15	Jaguars	Р	0 (0 0	0.0	0.0	0	0	0	0	0	0	0	0	0	0	0	2	2 0	0	0	0	0	W	24-20
11/22	at Colts	Р	0 (0 0	0.0	0.0	0	0	0	0	0	0	0	0	0	0	0	0	0 0	0	0	0	0	L	31-34+
11/29	Bears									INJU	RED	RE	SEF	VĖ										W	41-25
12/06	Eagles									INJU	RED	RE	SEF	VE										W	30-16
12/13	at Lions									INJU	RED	RE	SEF	٧E										W	31-24
12/19	Panthers									INJU	RED	RE	SEF	VE										w	24-16
12/27	Titans									INJU	RED	RE	SEF	VE										w	40-14
01/03	at Bears									INJU	RED	RE	SEF	VE										w	35-16
2020 T	OTALS	4-0	0 (0 0	0.0	0.0	0	0	0	0	0	0	0	0	0	0	0	3	3 0	0	0	0	0	10-7	

^{+ -} Overtime

Ht: 6-3 | Wt: 233 | Born: March 21, 1995 | NFL Games Played/Started: 42/4 | Acquired: D3-18

AT A GLANCE ...

- » Has played in 42 games with four starts in his first three seasons (2018-20) while also appearing in two 2019 playoff games.
- » Has posted 29 tackles on special teams since entering the NFL in 2018, the most on the team over that span.
- Was tied for the team lead for special teams tackles in both the 2019 regular season (nine) and postseason (three) and ranked No. 2 on the team with 10 tackles on special teams as a rookie in 2018.
- 2 on the team with 10 tackles on special teams as a rookle in 2018.

 Played in 45 games with 40 starts in four seasons with the Commodores and registered 237 tackles (136 solo), 15½ tackles for a loss, 4½ sacks, five interceptions, 27 passes defensed, two forced fumbles and three fumble recoveries. Played various positions throughout his collegiate career: inside linebacker in 2017, linebacker/safety hybrid in 2016, free safety in 2015 and safety in 2014.
- » Was named to the Butkus Award watch list in 2017 and went on to post career highs in tackles (82), solo tackles (45) and tackles for a loss (seven) in his first season at inside linebacker.
- » Was a candidate for the Senior CLASS Award in 2017, a finalist for the Wooden Citizenship Cup in 2017 and a member of the Allstate-AFCA Good Works Team in 2016, which honored 12 Division 1-A football players from across the country for their commitment to community service. Also served as president of the Vanderbilt Student-Athlete Advisory Committee in 2016-17.
- Attended South County High School (Lorton, Va.), where he earned first-team all-state honors and was named the district Defensive Player of the Year as a senior after posting 123 tackles, 17 tackles for a loss, 3½ sacks, six forced fumbles and three interceptions.

2020 SEASON: Appeared in all 16 games, totaling 11 tackles (eight solo), a tackle for a loss, a forced fumble, 10 special teams tackles (tying a career high) and a forced fumble on special teams...Ranked No. 2 on the team in special teams tackles...At

Minnesota (Sept. 13): Appeared on three defensive snaps and 18 plays on special teams...Vs. Detroit (Sept. 20): Appeared on 23 plays on special teams...At New Orleans (Sept. 27): Played 13 snaps on defense and 24 snaps on special teams, recording two solo tackles, two special teams tackles and the first forced fumble of his career. On a kickoff midway through the first quarter, punched the ball out from Saints KR Deonte Harris at the NO 23, a fumble that was recovered by New Orleans...Vs. Atlanta (Oct. 5): Played two snaps on defense and 18 snaps on special teams...At Tampa Bay (Oct. 18): Recorded one solo tackle on 14 defensive snaps and one special teams tackle on 25 special teams snaps...At Houston (Oct. 25): Made two tackles (one solo) and orced a fumble while playing five defensive snaps. Also played 25 snaps on special teams. Late in the third quarter, jarred the ball loose while bringing down RB Duke Johnson, a fumble that Houston recovered...Vs. Minnesota (Nov. 1): Appeared on nine plays on defense and 17 plays on special teams...At San Francisco (Nov. 5): Tied for the team lead and set a career high by posting five tackles (three solo) and a tackle for a loss on 34 defensive snaps. Also recorded a special teams...At San defensive snaps. Also played 18 special teams snaps. Early in the third quarter, scraped off the left edge to drop RB JaMycal Hasty for a 1-yard loss...Vs. Jacksonville (Nov. 15): Saw action on five plays on defense and 25 plays on special teams...At Indianapolis (Nov. 22): Led the team with two special teams tackles on 26 snaps of work...Vs. Chicago (Nov. 29): Made a solo tackle in five snaps of work...Vs. Chicago (Nov. 29): Made a solo tackle in five snaps of work...Vs. Chicago (Nov. 29): Made a solo tackle in five snaps of action on defense. Also recorded a tackle while playing 19 snaps on special teams...At Todanapolis (Nov. 22): Led the team with two special teams snaps of work...Vs. Chicago (Nov. 29): Made a solo tackle ams snaps of work...Vs. Chicago (Nov. 29): Made a solo tackle

REGULAR SEASON COMPARISON: DEFENSIVE - LOS ANGELES RAMS

			1	TACKLES								N	/IISC	
DATE OPP	W/L	GP/GS	TOT	SOLO	ASST	SACK	YDS.	INT	TFL	PD	QBH	TD	FF	FR
10/28/18 GB @ LA	L	Р	1	1	0	0.0	0	0	0	0	0	0	0	0
TOTALS	0/1	1/0	1	1	0	0.0	0	Ο	0	Ο	0	Π	Π	Π

ORE	N BURKS	' NFL REGU	LAF	R SI	EA:	SON	I DE	FEN	ISIV	E S	ΓΑΊ	rist	ICS	5											
						TA	CKLE	S			IN	TERC	EPT	ION	S	0.	. FU	MB			ST			MI	SC
DATE	TEAM	GP 0	S T	S	Α	TFL	YDS	SK	YDS	QBH	NO	YDS	LG	TD	PD	FF	FR	YDS	TK	S	Α	FF	FR	S	Α
2018	Packers	14	4 16	13	3	0	0	0.0	0.0	0	0	0	0	0	0	0	0	0	8	6	2	0	0	0	0
2019	Packers	12	0 8	4	4	0	0	0.0	0.0	0	0	0	0	0	0	0	0	0	5	4	1	0	0	0	0
2020	Packers	16	0 11	8	3	1	1	0.0	0.0	0	0	0	0	0	0	1	0	0	10	6	4	1	0	0	0
NFL T	OTALS	42	4 35	25	10	1	1	0.0	0.0	0	0	0	0	0	0	1	0	0	23	16	7	1	0	0	0

OREN BURKS' NFL POSTSEASON DEFENSIVE STATISTICS INTERCEPTIONS DATE TEAM TK S A TFL YDS | SK | YDS | QBH | NO | YDS | LG | TD | PD | FF | FR | YDS | TK | S | 0 0 3 2 1 0 0 0 2019 3 0 3 0 0.0 0 0 0 0 0 0 0 0 Packers 2 0 0.0 **NFL TOTALS** 2 3 0 3 0.0 0.0 0 0 0 0 0 0 0

SINGLE-GAME HIGHS: DEFENSIVE

 Total Tackles
 5 at San Francisco 49ers, Nov 05, 2020

 4 at Detroit Lions, Oct 07, 2018

 Forced Fumbles
 1 at Houston Texans, Oct 25, 2020

 Tackles For Loss
 1 at San Francisco 49ers, Nov 05, 2020

Special Teams Tackles 2 at Indianapolis Colts, Nov 22, 2020 2 at New Orleans Saints, Sep 27, 2020 ...3 more at 2.

Special Teams Forced Fumbles 1 at New Orleans Saints, Sep 27, 2020

			T	ACKL	ES			INT	ERCI	PT	ION	S	0.	FUMI	В	S.	Т		MIS	C		
DATE	OPPONENT	P/S	TK S A SK	YDS 1	TFL '	YDS Q	ВН	NO	YDS	LG	TD	PD	FF	FR Y	os	TK S A	FF	FR	S	Α	W/L	SCORE
09/13	at Vikings	Р	0.0 0.0	0.0	0	0	0	0	0	0	0	0	0	0	0	000	0	0	0	0	W	43-34
09/20	Lions	Р	0.0 0.0	0.0	0	0	0	0	0	0	0	0	0	0	0	000	0	0	0	0	W	42-21
09/27	at Saints	Р	2 2 0 0.0	0.0	0	0	0	0	0	0	0	0	0	0	0	220	1	0	0	0	W	37-30
10/05	Falcons	Р	0 0 0 0.0	0.0	0	0	0	0	0	0	0	0	0	0	0	000	0	0	0	0	W	30-16
10/18	at Buccaneers	Р	1 1 0 0.0	0.0	0	0	0	0	0	0	0	0	0	0	0	110	0	0	0	0	L	10-38
10/25	at Texans	Р	2 1 1 0.0	0.0	0	0	0	0	0	0	0	0	1	0	0	000	0	0	0	0	W	35-20
11/01	Vikings	Р	0.0 0.0	0.0	0	0	0	0	0	0	0	0	0	0	0	000	0	0	0	0	L	22-28
11/05	at 49ers	Р	5 3 2 0.0	0.0	1	1	0	0	0	0	0	0	0	0	0	110	0	0	0	0	W	34-17
11/15	Jaguars	Р	0 0 0 0.0	0.0	0	0	0	0	0	0	0	0	0	0	0	000	0	0	0	0	W	24-20
11/22	at Colts	Р	0.0 0.0	0.0	0	0	0	0	0	0	0	0	0	0	0	2 1 1	0	0	0	0	L	31-34+
11/29	Bears	Р	1 1 0 0.0	0.0	0	0	0	0	0	0	0	0	0	0	0	101	0	0	0	0	W	41-25
12/06	Eagles	Р	0.0 0.0	0.0	0	0	0	0	0	0	0	0	0	0	0	110	0	0	0	0	W	30-16
12/13	at Lions	Р	0.0 0.0	0.0	0	0	0	0	0	0	0	0	0	0	0	000	0	0	0	0	W	31-24
12/19	Panthers	Р	0.0 0.0	0.0	0	0	0	0	0	0	0	0	0	0	0	101	0	0	0	0	W	24-16
12/27	Titans	Р	0.0 0.0	0.0	0	0	0	0	0	0	0	0	0	0	0	101	0	0	0	0	W	40-14
01/03	at Bears	Р	0.0 0.0	0.0	0	0	0	0	0	0	0	0	0	0	0	000	0	0	0	0	W	35-16
2020 T	OTALS	16-0	11 8 3 0.0	0.0	1	1	0	0	0	0	0	0	1	0	0	10 6 4	1	0	0	0	13-3	

^{+ -} Overtime

Ht: 6-3 | Wt: 314 | Born: October 4, 1995 | NFL Games Played/Started: 73/59 | Acquired: D1-16

AT A GLANCE ...

- » Earned his first trip to the Pro Bowl (injury replacement for Rams DT Aaron Donald) after a 2019 season where he started all 16 games, ranked No. 2 on the team with a career-high 89 tackles (52 solo) and tied his career high with six sacks
- » Named a Pro Bowl alternate in 2018 after recording a career-high six sacks (No. 2 on the team) and finishing No. 3 on the team with
- 73 tackles (36 solo) despite missing three games.

 In 2017, started all 15 games he appeared in, leading the Green Bay defensive line in tackles (78) and ranking No. 2 in both sacks (41/2) and solo tackles (39)
- Played in all 16 games with two starts as a rookie (2016) and became the youngest player to appear in a season opener for the Packers since Arnie Herber (20 years old) in 1930.
- Played in all 39 games in his three seasons at UCLA with 29 starts opening the final 29 games of his career for the Bruins. Finished with 164 tackles (96 solo), seven sacks and 201/2 tackles for a loss.
- Farned third-team All-America honors from The Associated Press and first-team All-Pacific-12 recognition from the coaches and media as a junior in 2015.
- Was named the CIF Eastern Division Defensive Player of the Year as a senior in 2012 at Wilmer Amina Carter High School in Rialto, Calif., where he posted 71 tackles, 11 sacks, five forced fumbles and a fumble recovery.

2020 SEASON: Started all 13 games he played in, leading the DL with 41 tackles (28 solo), two sacks, three tackles for a loss and six QB hits...Posted four-plus tackles in seven games...Suffered a groin injury in the season opener and missed Weeks 2-4...At Minnesota (Sept. 13): Recorded two tackles (one solo) in 15

defensive snaps before suffering a groin injury that ended his day late in the second quarter...Vs. Detroit (Sept. 20): Inactive (groin)...4 New Orleans (Sept. 27): Inactive (groin)...Vs. Atlanta (Oct. 5): Inactive (groin)...At Tampa Bay (Oct. 18): Returned (Oct. 5): Inactive (groin)...At Tampa Bay (Oct. 18): Returned from injury to start, and registered four tackles (two solo) while playing 41 defensive snaps and three plays on special teams...At Houston (Oct. 25): Led the defensive line with 43 defensive snaps, recording one solo tackle...Vs. Minnesota (Nov. 1): Saw action on 46 of 52 defensive plays and finished tied for No. 3 on the team with four tackles (all solo)...At San Francisco (Nov. 5): Started and played on 31 defensive plays (No. 2 among Packer DL) and one special teams play...Vs. Jacksonville (Nov. 15): Led the defensive line with 57 snaps played, registering five tackles (three solo)...At Indianapolis (Nov. 22): Posted a season-best six tackles (five solo). two Rb bits a tackle for a loss and sacked OB tackles (five solo), two QB hits, a tackle for a loss and sacked QB Philip Rivers for a loss of 8 yards to force a third-and-19 that the Colts did not convert in the third quarter...Vs. Chicago (Nov. 29): Finished with a assisted tackle and QB hit on 44 defensive snaps...Vs. Philadelphia (Dec. 6): Registered three tackles (two snaps...Vs. Philadelphia (Dec. 6): Registered three tackles (two solo) and led the defensive line with 44 snaps played on defense. Took down RB Miles Sanders after a 2-yard gain on second down to force a third-and-10 the Eagles did not convert, forcing a 52-yard field goal...At Detroit (Dec. 13): Led the DL with 56 defensive snaps played and posted four tackles (all solo), a sack, a tackle for a loss and a OB hit. With Detroit near midfield, took down OB Matthew Stafford for a loss of 4 yards to end the first half...Vs. Carolina (Dec. 19): Led the defensive line with 50 snaps played and recorded four tackles (three solo)...Vs. Tennessee (Dec. 27): Tallied three tackles (all solo), a tackle for a loss and a OB hit. All three tackles were on RB Derrick Henry (-2. loss and a QB hit. All three tackles were on RB Derrick Henry (-2. 3 and 5 yards)...At Chicago (Jan. 3): Tied for the lead on the defensive-line with five tackles (two solo) and tallied a QB hit.

REGULAR SEASON COMPARISON: DEFENSIVE - LOS ANGELES RAMS

					TACKLES									MISC	
DATE	OPP	W/	L GP/GS	TOT	SOLO	ASST	SACK	YDS.	INT	TFL	PD	QBH	TD	FF	FR
10/28/1	8 GB @ LA	L	S	8	5	3	2.0	12	0	4	0	3	0	0	0
TOTALS	3	0/	1 1/1	8	5	3	2.0	12	0	4	0	3	0	0	0

KENI	NY CLAR	K'S NFL R	EGl	JLA	AR S	EΑ	soı	N DI	EFEI	IVIZI	E ST	ΑT	ISTI	CS	•											
							TA	CKLE	S			IN	TERC	EPT	101	S	0.	. FU	MB			ST			MI	SC
DATE	TEAM	GP	GS	TK	S	Α	TFL	YDS	SK	YDS	QBH	NO	YDS	LG	TD	PD	FF	FR	YDS	TK	S	Α	FF	FR	S	Α
2016	Packers	16	2	33	14	19	1	1	0.0	0.0	2	0	0	0	0	2	0	2	2	0	0	0	0	0	0	0
2017	Packers	15	15	78	39	39	6	24	4.5	26.5	6	0	0	0	0	1	2	0	0	0	0	0	0	0	0	0
2018	Packers	13	13	73	46	27	11	48	6.0	43.0	9	0	0	0	0	3	1	2	0	0	0	0	0	0	0	0
2019	Packers	16	16	89	52	37	11	34	6.0	36.5	28	0	0	0	0	0	1	0	0	0	0	0	0	0	0	0
2020	Packers	13	13	41	28	13	3	14	2.0	12.0	6	0	0	0	0	0	0	0	0	0	0	0	0	0	0	0
NFL TO	OTALS	73	59	314	179	135	32	121	18.5	118.0	51	0	0	0	0	6	4	4	2	0	0	0	0	0	0	0

KENI	NY CLAR	K'S NFL P	оѕт	SI	EA:	sc)N [EFE	ENS	IVE	STA	TIS	TIC	s												
							T/	ACKLI	ES			IN	TERC	EPT	ION	8	0.	FU	MB			ST			MI	SC
DATE	TEAM	GP	GS	TK	S	Α	TFL	YDS	SK	YDS	QBH	NO	YDS	LG	TD	PD	FF	FR	YDS	ΤK	S	Α	FF	FR	S	Α
2016	Packers	3	0	9	5	4	1	2	0.0	0.0	0	0	0	0	0	0	0	0	0	0	0	0	0	0	0	0
2019	Packers	2	2	7	5	2	- 1	2	1.0	2.0	3	0	0	0	0	0	0	0	0	0	0	0	0	0	0	0
NFL TO	OTALS	5	2	16	10	6	2	4	1.0	2.0	3	0	0	0	0	0	0	0	0	0	0	0	0	0	0	0

SINGLE-GAME HIGHS: DEFENSIVE

Total Tackles 10 at Washington, Sep 23, 2018

10 at Washington, sep 23, 2018 10 at Minnesota Vikings, Oct 15, 2017 2.0 vs. Chicago Bears, Dec 15, 2019 2.0 at Los Angeles Rams, Oct 28, 2018

Sacks

...1 more at 2.0.

Passes Defensed

1 vs. Arizona Cardinals, Dec 02, 2018 1 at Washington, Sep 23, 2018

...4 more at 1.

Forced Fumbles 1 vs. Minnesota Vikings, Sep 15, 2019 1 vs. Buffalo Bills, Sep 30, 2018

Fumble Recoveries

...2 more at 1. 1 vs. Buffalo Bills, Sep 30, 2018

1 vs. Chicago Bears, Sep 09, 2018 ...2 more at 1.

Tackles For Loss 4 at Los Angeles Rams, Oct 28, 2018

3 vs. Chicago Bears, Dec 15, 2019

					T/	ACKLE	ES			INT	TERC	EPT	ION	S	0.	FUN	1B	8	T		MIS	C		
DATE	OPPONENT	P/S	TK	S	A SK	YDS	TFL	YDS	QBH	NO	YDS	LG	TD	PD	FF	FR Y	DS	TK S A	FF	FR	S	Α	W/L	SCORE
09/13	at Vikings	S	2	1	1 0.0	0.0	0	0	0	0	0	0	0	0	0	0	0	0 0 0	0	0	0	0	W	43-34
09/20	Lions								GAI	/IE I	NACT	IVE	/IN	JUF	lΥ								W	42-21
09/27	at Saints								GAI	ΛE I	NACT	IVE	/IN.	JUF	łΥ								W	37-30
10/05	Falcons								GAI	ΛE I	NACT	IVE	/IN.	JUF	łΥ								W	30-16
10/18	at Buccaneers	S	4	2	2 0.0	0.0	0	0	0	0	0	0	0	0	0	0	0	0 0 0	0	0	0	0	L	10-38
10/25	at Texans	S	1	1	0.0	0.0	0	0	0	0	0	0	0	0	0	0	0	0 0 0	0	0	0	0	W	35-20
11/01	Vikings	S	4	4	0.0	0.0	0	0	0	0	0	0	0	0	0	0	0	0 0 0	0	0	0	0	L	22-28
11/05	at 49ers	S	0	0	0.0	0.0	0	0	0	0	0	0	0	0	0	0	0	0 0 0	0	0	0	0	W	34-17
11/15	Jaguars	S	5	3	2 0.0	0.0	0	0	0	0	0	0	0	0	0	0	0	0 0 0	0	0	0	0	W	24-20
11/22	at Colts	S	6	5	1 1.0	8.0	1	8	2	0	0	0	0	0	0	0	0	0 0 0	0	0	0	0	L	31-34+
11/29	Bears	S	1	0	1 0.0	0.0	0	0	1	0	0	0	0	0	0	0	0	0 0 0	0	0	0	0	W	41-25
12/06	Eagles	S	3	2	1 0.0	0.0	0	0	0	0	0	0	0	0	0	0	0	0 0 0	0	0	0	0	W	30-16
12/13	at Lions	S	4	4	0 1.0	4.0	1	4	1	0	0	0	0	0	0	0	0	0 0 0	0	0	0	0	W	31-24
12/19	Panthers	S	3	1	2 0.0	0.0	0	0	0	0	0	0	0	0	0	0	0	0 0 0	0	0	0	0	W	24-16
12/27	Titans	S	3	3	0.0	0.0	1	2	1	0	0	0	0	0	0	0	0	0 0 0	0	0	0	0	W	40-14
01/03	at Bears	S	5	2	3 0.0	0.0	0	0	1	0	0	0	0	0	0	0	0	0 0 0	0	0	0	0	W	35-16
2020 T	OTALS	13-13	41	28	13 2.0	12.0	3	14	6	0	0	0	0	0	0	0	0	0 0 0	0	0	0	0	13-3	

^{+ -} Overtime

Ht: 6-1 | Wt: 207 | Born: September 3, 1984 | NFL Games Played/Started: 224/0 | Acquired: D6c-07

AT A GLANCE ...

- » With 1,682 career points, ranks No. 1 on the all-time franchise coring list, having surpassed K Ryan Longwell (1,054) in 2015 With 13 points in Week 3 at New Orleans, moved past Hall of Famer Lou Groza (1,608 career points) into No. 20 in NFL history in scoring. Needs six points to surpass Longwell (1,687 career points) for No. 19 on the list.
- Is the all-time franchise leader in field goals (345), 50-vard field goals (39) and extra points (647).
- » Has not missed a game in his career, playing in 224 straight contests in the regular season, the second-longest streak in franchise history (QB Brett Favre, 255). Currently ranks No. 3 among active NFL players in consecutive games played (Louis-Philippe Ladouceur, 253; Philip Rivers, 241)
- » One of six NFL players since 1932 to record a perfect field-goal
- one of skill it played since 152 or bedorf a percentage upon percentage in a single season (min. one field goal attempt per feam game), going 16-for-16 during the 2020 season.

 Has kicked the eight longest field goals in franchise history (58-yarder in 2011, two 57-yarders in 2015 and one 57-yarder in 2020, 56-yarders in 2010, 2011 and 2015, 55-yarder in 2014).
- Tied a single-season franchise record for FG percentage when he connected on 22 of 24 field goals in 2019 (91.67 percent), matching K Jan Stenerud's mark set in 1981 (22 of 24)
- Registered a franchise-record 10 straight 100-point seasons (2007-16), one of only three players in NFL history to register 100plus points in 10-plus consecutive seasons (Jason Elam, 16, 1993-2008; Adam Vinatieri, 13, 1996-2008).
- Set a club record with 23 consecutive field goals made (2010-11), topping K Chris Jacke's mark of 17 straight in 1993
- Is the only player in franchise history to record five FGs in a game three times in his career (Week 5 vs. Detroit in 2013, Week 11 at Minnesota in 2015, Week 2 vs. Minnesota in 2018).
- Holds the NFL postseason record for most consecutive FGs made with 23 straight from 2010-16.
- Has scored 143 points during his career in the postseason, No. 1 in team history and No. 5 in NFL playoff annals.

2020 SEASON: Played in all 16 games for the 14th consecutive season and converted all 16 field-goal attempts and 59 of 63 extra-point attempts...Became just the sixth NFL player since 1932 to record a perfect FG percentage in a season (min. one FG attempt per team game). Was one of only two kickers in the NFL (Jason Myers) to make all of their FG attempts this season (min. 10 attempts)...Finished the season with an active streak of 18 converted FG attempts dating back to the 2019 season, the thirdlongest streak in franchise history. ..Recorded touchbacks on 48 of 82 kickoffs (58.5 pct.)...Also had one special teams tackle...At Minnesota (Sept. 13). Connected on both of his field-goal attempts (31, 43) and all five of his extra-point tries. His 11 points tied Detroit K Matt Prater for first among all NFL kickers in Week

1. Posted touchbacks on six of his eight kickoffs...Vs. Detroit (Sept. 20): Was true on two field-goal attempts (43, 35) and four extra points while recording touchbacks on seven of eight kickoffs...At New Orleans (Sept. 27): Converted all three fieldgoal attempts (52, 33, 49) and all four extra-point attempts to go along with five touchbacks on eight kickoffs. Became the first Packer since 1950 to score 10-plus points in each of the first three games of the season... field goal attempt, a 48-yarder in the fourth quarter, and three of his four extra-point attempts. Also recorded four touchbacks on ins rour extra-point attempts. Also recorded for fourtracks on insix kickoffs...**At Tampa Bay (Oct. 18)**: Kicked a 39-yard field goal and an extra point while recording two touchbacks on three kickoffs...**At Houston (Oct. 25)**: Was true on all five extra-point attempts while recording touchbacks on all six kickoffs...**Vs**. Minnesota (Nov. 1): Converted both of his extra point attempts but did not handle kickoff duties as he battled injuries to his calf and back... At San Francisco (Nov. 5): Converted all four extrapoint attempts and both field goals, including a season-long 53-yarder midway through the fourth quarter...**Vs. Jacksonville** yarder midway through the fourth quarter...Vs. Jacksonville (Nov. 15): Was perfect on the day, converting a 39-yard field goal attempt and three extra points despite windy conditions at Lambeau Field. Alt Indianapolis (Nov. 22): Made all four of his extra point attempts and kicked a 26-yard field goal with three seconds left in regulation to send the game to overtime. Handled kickoff duties for the first time since Week 7 at Houston, notching three touchbacks on six kickoffs...Vs. Chicago (Nov. 29): Connected on five of his six extra-point attempts while kicking off seven times with three touchbacks...Vs. Philadelphia (Dec. 6): Recetad 3.40-yard field goal and was true on 3.64 extra-side. Booted a 40-yard field goal and was true on 3 of 4 extra-point tries, giving him 631 career extra points and moving him past John Carney into No. 10 on the NFL's all-time list. Also recorded two touchbacks on six kickoffs...At Detroit (Dec. 13): Was true on all four of his extra point attempts and kicked a 57-yard field goal, tied for the second-longest made field goal of his career, to give the Packers a 31-21 lead with 3:30 remaining. The kick brought his streak to 17 consecutive FGs made, tied for the thirdlongest streak in team history. Also logged four touchbacks on six kickoffs and made a touchdown-saving special teams tackle SIX KICKOTIS and miage a toucnoown-saving special teams tackies on Detroit's final kickoff return of the game in the fourth quarter...Vs. Carolina (Dec. 19): Was perfect on the day, converting three extra point attempts and his lone field-goal try, a 51-yard kick that gave the Packers a 24-13 lead with 3:39 remaining in regulation. The kick gave Crosby 18 consecutive made field goal attempts dating back to Week 17 of the 2019 season, the third-longest streak in franchise history, and tied a described record for most consecutive made field doubt to teat a franchise record for most consecutive made field goals to start a season, matching Crosby's mark to start the 2011 season. Also registered touchbacks on two of his five kickoffs... Vs. Tennessee (Dec. 27): Converted four of five extra-point attempts and kicked off seven times with one touchback...At Chicago (Jan. 3): Converted all five extra-point attempts while kicking off six times with three touchbacks.

REGULAR SEASON COMPARISON: KICKING - LOS ANGELES RAMS

DATE OPP	W/L	GP/GS	FGA	FGM	PCT	LONG	XPA	XPM	PTS	1-19	20-29	30-39	40-49	50+	KO	TB
12/16/07 GB @ SL	W	Р	4	4	100%	50	3	3	15	0-0	0-0	0-0	1-1	0-0	8	2
9/27/09 GB @ SL	W	Р	3	3	100%	48	4	3	12	0-0	1-1	0-0	0-0	0-0	8	0
10/16/11 GB vs. SL	W	Р	1	1	100%	32	3	3	6	0-0	0-0	1-1	0-0	0-0	5	3
10/21/12 GB @ SL	W	Р	3	4	75%	48	3	3	12	0-0	0-0	0-0	1-1	0-0	7	3
10/11/15 GB vs. SL	W	Р	1	1	100%	35	3	3	6	0-0	0-0	1-1	0-0	0-0	5	4
10/28/18 GB @ LA	L	Р	2	2	100%	53	3	3	9	0-0	0-0	0-0	1-1	0-0	6	3
TOTALS	5/1	6/0	14	15	107.1%	53	19	18	60	0-0	1-1	2-2	3-3	0-0	39	15

MAS	ON CROS	BY'S NF	L REGUL	AR SEAS	SON KICK	(ING S	STATIST	ICS			
DATE	TEAM	GP	FGM	FGA	PCT.	LG	ХР	XPA	PCT.	BLK	PTS
2007	Packers	16	31	39	79.5	53	48	48	100.0	1	141
2008	Packers	16	27	34	79.4	53	46	46	100.0	2	127
2009	Packers	16	27	36	75.0	52	48	49	98.0	0	129
2010	Packers	16	22	28	78.6	56	46	46	100.0	2	112
2011	Packers	16	24	28	85.7	58	68	69	98.6	0	140
2012	Packers	16	21	33	63.6	54	50	50	100.0	0	113
2013	Packers	16	33	37	89.2	57	42	42	100.0	0	141
2014	Packers	16	27	33	81.8	55	53	55	96.4	3	134
2015	Packers	16	24	28	85.7	56	36	36	100.0	1	108
2016	Packers	16	26	30	86.7	53	44	47	93.6	1	122
2017	Packers	16	15	19	78.9	50	33	35	94.3	1	78
2018	Packers	16	30	37	81.1	53	34	36	94.4	0	124
2019	Packers	16	22	24	91.7	54	40	41	97.6	0	106
2020	Packers	16	16	16	100.0	57	59	63	93.7	0	107
NFL TO	DTALS	224	345	422	81.8	58	647	663	97.6	11	1,682

MAS	ON CROS	BY'S NE	L POSTS	EASON	KICKING	STATI	STICS				
DATE	TEAM	GP	FGM	FGA	PCT.	LG	ХР	XPA	PCT.	BLK	PTS
2007	Packers	2	2	2	100.0	37	8	8	100.0	0	14
2009	Packers	1	1	2	50.0	20	6	6	100.0	0	9
2010	Packers	4	3	4	75.0	43	16	16	100.0	0	25
2011	Packers	1	2	2	100.0	47	2	2	100.0	0	8
2012	Packers	2	2	2	100.0	31	7	7	100.0	0	13
2013	Packers	1	2	2	100.0	34	2	2	100.0	0	8
2014	Packers	2	7	7	100.0	48	3	3	100.0	0	24
2015	Packers	2	4	4	100.0	43	5	5	100.0	0	17
2016	Packers	3	3	4	75.0	56	10	10	100.0	0	19
2019	Packers	2	0	0	0.0	0	6	6	100.0	0	6
NFL TO	OTALS	20	26	29	89.7	56	65	65	100.0	0	143

MAS	ON CROS	BY'S NFL	REGULA	AR SEAS	ON FIEL	.D-GOAL A	ACCURA	CY STAT	ISTICS		
DATE	TEAM	1-19	PCT.	20-29	PCT.	30-39	PCT.	40-49	PCT.	50+	PCT.
2007	Packers	1-1	100.0	8-8	100.0	10-11	90.9	9-14	64.3	3-5	60.0
2008	Packers	1-1	100.0	8-8	100.0	10-13	76.9	5-6	83.3	3-6	50.0
2009	Packers	1-1	100.0	13-13	100.0	7-9	77.8	4-7	57.1	2-6	33.3
2010	Packers	1-1	100.0	7-8	87.5	4-5	80.0	8-10	80.0	2-4	50.0
2011	Packers	1-1	100.0	4-5	80.0	14-14	100.0	3-5	60.0	2-3	66.7
2012	Packers	0-0	0.0	5-5	100.0	5-7	71.4	9-12	75.0	2-9	22.2
2013	Packers	1-1	100.0	13-13	100.0	8-8	100.0	6-8	75.0	5-7	71.4
2014	Packers	0-0	0.0	7-7	100.0	11-12	91.7	5-7	71.4	4-7	57.1
2015	Packers	1-1	100.0	7-7	100.0	4-4	100.0	8-11	72.7	4-5	80.0
2016	Packers	1-1	100.0	6-6	100.0	13-15	86.7	5-6	83.3	1-2	50.0
2017	Packers	0-0	0.0	8-8	100.0	2-4	50.0	4-4	100.0	1-3	33.3
2018	Packers	0-0	0.0	4-4	100.0	10-11	90.9	11-15	73.3	5-7	71.4
2019	Packers	1-1	100.0	2-2	100.0	11-11	100.0	7-8	87.5	1-2	50.0
2020	Packers	1-1	100.0	1-1	100.0	5-5	100.0	5-5	100.0	4-4	100.0
NFL TO	TALS	10-10	100.0	93-95	97.9	114-129	88.4	89-118	75.4	39-70	55.7

MAS	ON CROS	BY'S NFL	POSTSE	ASON F	IELD-GO	AL ACCI	JRACY S	STATIST	cs		
DATE	TEAM	1-19	PCT.	20-29	PCT.	30-39	PCT.	40-49	PCT.	50+	PCT.
2007	Packers	0-0	0.0	0-0	0.0	2-2	100.0	0-0	0.0	0-0	0.0
2009	Packers	0-0	0.0	1-1	100.0	0-0	0.0	0-0	0.0	0-1	0.0
2010	Packers	0-0	0.0	1-1	100.0	1-1	100.0	1-1	100.0	0-1	0.0
2011	Packers	0-0	0.0	0-0	0.0	1-1	100.0	1-1	100.0	0-0	0.0
2012	Packers	0-0	0.0	1-1	100.0	1-1	100.0	0-0	0.0	0-0	0.0
2013	Packers	0-0	0.0	1-1	100.0	1-1	100.0	0-0	0.0	0-0	0.0
2014	Packers	2-2	100.0	0-0	0.0	1-1	100.0	4-4	100.0	0-0	0.0
2015	Packers	0-0	0.0	2-2	100.0	1-1	100.0	1-1	100.0	0-0	0.0
2016	Packers	0-0	0.0	0-0	0.0	1-1	100.0	0-1	0.0	2-2	100.0
2019	Packers	0-0	0.0	0-0	0.0	0-0	0.0	0-0	0.0	0-0	0.0
NFL TO	DTALS	2-2	100.0	6-6	100.0	9-9	100.0	7-8	87.5	2-4	50.0

Points

SINGLE-GAME HIGHS: KICKER

Field Goals Made 5 vs. Minnesota Vikings, Sep 16, 2018 5 at Minnesota Vikings, Nov 22, 2015

...1 more at 5. Field Goal Attempts

6 vs. Minnesota Vikings, Sep 16, 2018 5 at Detroit Lions, Oct 07, 2018

..5 more at 5. Longest Field Goals Made 58 at Minnesota Vikings, Oct 23, 2011

57 at Detroit Lions, Dec 13, 2020

...2 more at 57. 7 vs. Chicago Bears, Nov 09, 2014 7 vs. Tennessee Titans, Dec 23, 2012 PATs Made

...1 more at 7.

PAT Attempts

7 vs. Chicago Bears, Nov 09, 2014 7 vs. Tennessee Titans, Dec 23, 2012 ...1 more at 7. 17 vs. Minnesota Vikings, Sep 16, 2018 16 at Minnesota Vikings, Nov 22, 2015

...2 more at 16.

Special Teams Tackles 2 at Dallas Cowboys, Nov 29, 2007 1 at Detroit Lions, Dec 13, 2020

...24 more at 1.

2020 GAME-BY-GAME REGULAR SEASON STATISTICS (PACKERS)

				FIELD GO	ALS			EXT	RA POINTS	;			
DATE	OPPONENT		FGM	FGA	PCT	LG	XP	XPA	PCT	BLK	PTS	W/L	SCORE
09/13	at Vikings	Р	2	2	100.0	43	5	5	100.0	0	11	W	43-34
09/20	Lions	Р	2	2	100.0	43	4	4	100.0	0	10	W	42-21
09/27	at Saints	Р	3	3	100.0	52	4	4	100.0	0	13	W	37-30
10/05	Falcons	Р	1	1	100.0	48	3	4	75.0	0	6	W	30-16
10/18	at Buccaneers	Р	1	1	100.0	39	1	1	100.0	0	4	L	10-38
10/25	at Texans	Р	0	0	0.0	0	5	5	100.0	0	5	W	35-20
11/01	Vikings	Р	0	0	0.0	0	2	2	100.0	0	2	L	22-28
11/05	at 49ers	Р	2	2	100.0	53	4	4	100.0	0	10	W	34-17
11/15	Jaguars	Р	1	1	100.0	39	3	3	100.0	0	6	W	24-20
11/22	at Colts	Р	1	1	100.0	26	4	4	100.0	0	7	L	31-34+
11/29	Bears	Р	0	0	0.0	0	5	6	83.3	0	5	W	41-25
12/06	Eagles	Р	1	1	100.0	40	3	4	75.0	0	6	W	30-16
12/13	at Lions	Р	1	1	100.0	57	4	4	100.0	0	7	W	31-24
12/19	Panthers	Р	1	1	100.0	51	3	3	100.0	0	6	W	24-16
12/27	Titans	Р	0	0	0.0	0	4	5	80.0	0	4	W	40-14
01/03	at Bears	Р	0	0	0.0	0	5	5	100.0	0	5	W	35-16
2020 T	OTALS	16	16	16	100.0	57	59	63	93.7	0	107	13-3	

+ - Overtime

Ht: 6-2 | Wt: 243 | Born: June 3, 1997 | NFL Games Played/Started: 5/2 | Acquired: FA-20

AT A GLANCE ...

- » Joined Indiana State for his final collegiate season in 2019, earning second-team All-MVFC (Missouri Valley Football Conference) and MVFC All-Newcomer honors.
- » Led Indiana State with seven total touchdowns (six rushing, one receiving) and ranked No. 2 on the team with 439 rushing yards while primarily carrying the ball out of the Wildcat package. Also finished the season with 15 catches for 196 yards (13.1 avg.).
- Prior to joining the Sycamores, spent two seasons (2017-18) at the University of Iowa, appearing in 23 games while playing primarily on special teams. Began his collegiate career at Iowa Western Community College, where he played one season in 2015 before transferring to Iowa.
- Earned first-team all-state honors as a senior at West Des Moines High School in lowa, helping the team to three consecutive conference titles and a berth in the state tournament in each of his final three seasons.

2020 SEASON: Appeared in five games with two starts, seeing

time on offense and special teams...Posted two catches for 26 yards (13.0 avg.) and a TD and two tackles on special teams...Was signed to the 53-man roster on Dec. 12...Was a gameday elevation from the practice squad in Week 13 after originally being signed to Green Bay's practice squad on Oct. 12...Ws. Philadelphia (Dec. 6): Made his NFL debut, appearing on six plays on offense and five on special teams...At Detroit (Dec. 13): Played on 12 snaps on offense and eight on special teams...Vs. Carolina (Dec. 19): Appeared on 11 plays on offense and nine on special teams...Vs. Tennessee (Dec. 27): Made his first NFL start as the Packers opened with two tight ends, appearing on a career-high 26 snaps on offense. Made his first NFL start as the Packers opened with two tight ends, appearing on a career-top 12 snaps on offense. Made his first career tackle on special teams...At Chicago (Jan. 3): Started for the second straight week with the Packers opening with two tight ends and appeared on 13 plays on offense. With just under four minutes remaining in the first half, posted his first career TD when he hauled in a 13-yard pass from QB Aaron Rodgers. Followed that up with a tackle of WR Cordarrelle Patterson on the ensuing kickoff at the Chicago 29.

DOMINIQUE DAFNEY'S NFL REGULAR SEASON RUSHING/RECEIVING STATISTICS

					REC	EIVING				RU	SHING		
DATE	TEAM	GP	GS	NO.	YDS.	AVG.	LG	TD	NO.	YDS.	AVG.	LG	TD
2020	Packers	5	2	2	26	13.0	13t	1	0	0	0.0	0	0
NFL T	NFL TOTALS		2	2	26	13.0	13t	1	0	0	0.0	0	0

DOMINIQUE DAFNEY'S NFL REGULAR SEASON RETURN STATISTICS

			KICKOFF	RETURNS					PUNT RETU	JRNS		
DATE	TEAM	RET.	YDS.	AVG.	LG	TD	NO.	FC	YDS.	AVG.	LG	TD
2020	Packers	0	0	0.0	0	0	0	0	0	0.0	0	0
NFL TO	NFL TOTALS 0			0.0	0	0	0	0	0	0.0	0	0

SINGLE-GAME HIGHS: RUSHING/RECEIVING

13 vs. Tennessee Titans, Dec 27, 20
Receiving TDs 1 at Chicago Bears, Jan 03, 2021

All-purpose yards 13 at Chicago Bears, Jan 03, 2021 13 vs. Tennessee Titans, Dec 27, 2020 Special Teams Tackles 1 at Chicago Bears, Jan 03, 2021 1 vs. Tennessee Titans, Dec 27, 2020 Most TDs 1 at Chicago Bears, Jan 03, 2021

				REC	EIVING					HING				
DATE	OPPONENT	P/S	NO.	YDS.	AVG.	LG	TD	NO.	YDS.	AVG.	LG	TD	W/L	SCORE
09/13	at Vikings					NOT	ΓON R	OSTER					W	43-34
09/20	Lions					NO	ΓON R	OSTER					W	42-21
09/27	at Saints					NO	ΓON R	OSTER					W	37-30
10/05	Falcons					NO	ΓON R	OSTER					W	30-16
10/18	at Buccaneers					PRA	CTICE	SQUAD					L	10-38
10/25	at Texans					PRA	CTICE	SQUAD					W	35-20
11/01	Vikings					PRA	CTICE	SQUAD					L	22-28
11/05	at 49ers					PRA	CTICE	SQUAD					W	34-17
11/15	Jaguars					PRA	CTICE	SQUAD					W	24-20
11/22	at Colts					PRA	CTICE	SQUAD					L	31-34+
11/29	Bears					PRA	CTICE	SQUAD					W	41-25
12/06	Eagles	Р	0	0	0.0	0	0	0	0	0.0	0	0	W	30-16
12/13	at Lions	Р	0	0	0.0	0	0	0	0	0.0	0	0	W	31-24
12/19	Panthers	Р	0	0	0.0	0	0	0	0	0.0	0	0	W	24-16
12/27	Titans	S	1	13	13.0	13	0	0	0	0.0	0	0	W	40-14
01/03	at Bears	S	1	13	13.0	13t	1	0	0	0.0	0	0	W	35-16
2020 T	OTALS	5-2	2	26	13.0	13t	1	0	0	0.0	0	0	13-3	

^{+ -} Overtime

Ht: 6-2 | Wt: 238 | Born: February 14, 1997 | NFL Games Played/Started: 2/1 | Acquired: D3-20

AT A GLANCE ...

- » Last name is pronounced duh-gwa-rah.
- » Posted 1,117 receiving yards at the University of Cincinnati, joining Brent Celek (1,135 yards) as the only tight ends in school history to post 1,000-plus receiving yards.
- » Registered 92 career receptions, the most in school history by a tight end, with 77 of those catches coming in his final two seasons.
- » Earned first-team All-American Athletic Conference honors as a senior in 2019 after leading the Bearcats with 39 receptions for 504 yards (12.9 avg.) and seven TDs.
- » His 504 receiving yards in 2019 were the second most in a season by a TE in school annals, trailing only Travis Kelce's 722 yards in 2012.
- Selected by the Packers in the third round (No. 94 overall) of the 2020 NFL Draft, the highest-drafted player out of the University of Cincinnati since Kelce was picked No. 61 overall by Kansas City in 2013.
- » Posted 240 catches for 3,274 yards (13.6 avg.) and 42 TDs at Folsom (Calif.) High School, including 114 receptions for 1,671 yards (14.7 avg.), and 24 TDs as a senior as he earned all-state honors from MaxPrens.

2020 SEASON: Played in two games with one start and had one reception for 12 yards...Was placed on injured reserve (knee) on Oct. 13...At Minnesota (Sept. 13): Started and played 24 snaps in his NFL debut as the Packers opened the game with two tight ends. Became just the second rookie Green Bay TE since the 1970 AFL-NFL merger to start in the season opener (Richard Rodgers, 2014). Helped spring WR Allen Lazard for a 19-yard run late in the first quarter, taking out CB Mike Hughes and S Anthony Harris with a block. Posted his first career catch midway through the second quarter when he hauled in a 12-yarder from QB Aaron Rodgers...Vs. Detroit (Sept. 20): Inactive (ankleyshin)..At New Orleans (Sept. 27): Inactive (ankley)...Vs. Atlanta (Oct. 5): Played seven snaps on offense and one on special teams, but departed late in the fourth quarter with a season-ending knee injury.

JOSIAH DEGUARA'S NFL REGULAR SEASON RUSHING/RECEIVING STATISTICS

					REC	EIVING				RUS	SHING		
DATE	TEAM	GP	GS	NO.	YDS.	AVG.	LG	TD	NO.	YDS.	AVG.	LG	TD
2020	Packers	2	1	1	12	12.0	12	0	0	0	0.0	0	0
NFL T	NFL TOTALS 2			1	12	12.0	12	0	0	0	0.0	0	0

JOSIAH DEGUARA'S NFL REGULAR SEASON RETURN STATISTICS

			KICKOFI	RETURNS	3				PUNT RET	URNS		
DATE	TEAM	RET.	YDS.	AVG.	LG	TD	NO.	FC	YDS.	AVG.	LG	TD
2020	Packers	0	0	0.0	0	0	0	0	0	0.0	0	0
NFL T	NFL TOTALS 0			0.0	0	0	0	0	0	0.0	0	0

SINGLE-GAME HIGHS: RUSHING/RECEIVING

 Receptions
 1 at Minnesota Vikings, Sep 13, 2020
 Longest Receptions
 12 at Minnesota Vikings, Sep 13, 2020

 Receiving Yards
 12 at Minnesota Vikings, Sep 13, 2020
 All-purpose yards
 12 at Minnesota Vikings, Sep 13, 2020

Ht: 6-0 | Wt: 247 | Born: May 2, 1998 | NFL Games Played/Started: 11/0 | Acquired: D2-20

AT A GLANCE ...

- » Was a three-time All-ACC first-team selection and finished his career as Boston College's all-time leader in rushing yards (4,238), rushing touchdowns (38) and all-purpose yards (4,618).
- » Registered 14 career 150-yard rushing games, the most by any ACC player over the last 20 seasons (Lamar Jackson, 13; Dalvin Gook, 12).
- » His four career 200-yard rushing games rank No. 4 in ACC history, while his 20 career 100-yard rushing games are tied for No. 7 in ACC annals and No. 2 in BC history.
- ACC annals and No. 2 in BC history.

 Was one of only two FBS players (Wisconsin RB Jonathan Taylor) to finish in the top 15 in the country in rushing yards per game each of the last three seasons (2017-19).
- » Posted 1,000-plus yards rushing in each of his three seasons with the Eagles, becoming the first player in school history to register 1,000-plus yards in each of his first three seasons.
- Earned third-team All-America recognition from The Associated Press in 2019 after setting career highs in rushing attempts (318) and rushing yards (1,685), and tying his career best with 14 rushing Tbs
- » Attended Lawrence Academy in Groton, Mass., where he was named the 2015 NEPSAC Class B co-Player of the Year after leading his team to the ISL and Wayne Sanborn titles.

2020 SEASON: Appeared in 10 games and had 242 rushing yards on 46 carries (5.3 avg.) and two TDs...Had two receptions for 21 yards (10.5 avg.)...Was placed on the reserve/COVID-19 list on Nov. 2 and was sidelined for Weeks 9-13...At Minnesota (Sept. 13): Carried the ball two times for 14 yards (7.0 avg.) in his NTL darry came in the second quarter as he picked up 6 yards...Vs. Detroit (Sept. 20): Had 17

rushing yards on five carries (3.4 avg.), including a career-long 12-yard run on Green Bay's final possession...At New Orleans (Sept. 27): Appeared on six plays on special teams...Vs. Atlanta (Oct. 5): Played three snaps on offense and six on special teams and posted a 3-yard carry...At Tampa Bay (Oct. 18): Posted a season-high 31 yards on five carries (6.2 avg.), highlighted by a career-long 20-yard run in the fourth quarter...At Houston (Oct. 25): Carried the ball five times for 11 yards (2.2 avg.) in 14 snaps of action on offense....Vs. Minnesota (Nov. 1): Rushed for 21 yards on five carries (4.2 avg.) and posted a 16-yard catch, his first reception in the NFL...At Detroit (Dec. 13): Returned to action after being sidelined for five games, appearing on four plays on special teams...Vs. Carolina (Dec. 19): Picked up 18 yards on his lone carry of the game with just over two minutes remaining in the first half...Vs. Tennessee (Dec. 27): Saw his most significant action as a pro with RB Jamaal Williams (quad) sidelined, posting a career-best 124 yards rushing and a career-high two TDs on 21 carries (5.9 avg.), the first rookie in franchise history to rush for 120-plus yards and two TDs in a game. Became the youngest player in franchise history to rush for 100-plus yards and two TDs in a game. Became the youngest player in franchise history to rush for 103-14. Say and show TDs in a game. Became the youngest player in franchise history to rush for 103-314. Capped off Green Bay's scoring with a 7-yard TD run with 2:25 remaining in the game for his second score of the night. Rushed for seven first downs on the evening and picked up a least 5 yards on 13 of his 21 carries, the most by a Packer since RB Ahman Green had 13 carries of 5-plus yards at Tampa Bay on Nov. 16, 2003, and the most by a Green By rookie since Sportradar began tracking in 1991...At Chicago (Jan. 3): Played ive snaps on offense, carrying the ball once for 3 yards, and appeared on seven plays on special teams.

AJ DILLON'S NFL REGULAR SEASON RUSHING/RECEIVING STATISTICS

					REC	EIVING							
DATE	TEAM	GP	GS	NO.	YDS.	AVG.	LG	TD	NO.	YDS.	AVG.	LG	TD
2020	Packers	11	0	46	242	5.3	30t	2	2	21	10.5	16	0
NFL T	NFL TOTALS 11 0			46	242	5.3	30t	2	2	21	10.5	16	0

SINGLE-GAME HIGHS: RUSHING/RECEIVING

21 vs. Tennessee Titans, Dec 27, 2020 Rush Attempts Receiving Yards 16 vs. Minnesota Vikings, Nov 01, 2020 5 vs. Minnesota Vikings, Nov 01, 2020 5 vs. Tennessee Titans, Dec 27, 2020 ..3 more at 5. **Longest Receptions** 16 vs. Minnesota Vikings, Nov 01, 2020 **Rushing Yards** 124 vs. Tennessee Titans, Dec 27, 2020 5 vs. Tennessee Titans, Dec 27, 2020 31 at Tampa Bay Buccaneers, Oct 18, 2020 All-purpose yards 129 vs. Tennessee Titans, Dec 27, 2020 Longest Runs 30t vs. Tennessee Titans, Dec 27, 2020 37 vs. Minnesota Vikings, Nov 01, 2020 20 at Tampa Bay Buccaneers, Oct 18, 2020 2 vs. Tennessee Titans, Dec 27, 2020 1 vs. Tennessee Titans, Dec 27, 2020 Most TDs 2 vs. Tennessee Titans, Dec 27, 2020. Rushing TDs Receptions

100-YARD RUSHING GAMES (1): REGULAR SEASON

1 vs. Minnesota Vikings, Nov 01, 2020

		` '				
DATE	TEAM	ATT.	YDS.	AVG.	LG	TD
12/27/20	TITANS	21	124	5.9	30t	2

				RUS	SHING				REC	EIVING				
DATE	OPPONENT	P/S	NO.	YDS.	AVG.	LG	TD	NO.	YDS.	AVG.	LG	TD	W/L	SCORE
09/13	at Vikings	Р	2	14	7.0	8	0	0	0	0.0	0	0	W	43-34
09/20	Lions	Р	5	17	3.4	12	0	0	0	0.0	0	0	W	42-21
09/27	at Saints	Р	0	0	0.0	0	0	0	0	0.0	0	0	W	37-30
10/05	Falcons	Р	1	3	3.0	3	0	0	0	0.0	0	0	W	30-16
10/18	at Buccaneers	Р	5	31	6.2	20	0	0	0	0.0	0	0	L	10-38
10/25	at Texans	Р	5	11	2.2	5	0	0	0	0.0	0	0	W	35-20
11/01	Vikings	Р	5	21	4.2	8	0	1	16	16.0	16	0	L	22-28
11/05	at 49ers					RESI	RVE/C	OVID-19					W	34-17
11/15	Jaguars					RESI	RVE/C	OVID-19					W	24-20
11/22	at Colts					RESI	ERVE/C	OVID-19					L	31-34+
11/29	Bears					RESI	RVE/C	OVID-19					W	41-25
12/06	Eagles					RESI	ERVE/C	OVID-19					W	30-16
12/13	at Lions	Р	0	0	0.0	0	0	0	0	0.0	0	0	W	31-24
12/19	Panthers	Р	1	18	18.0	18	0	0	0	0.0	0	0	W	24-16
12/27	Titans	Р	21	124	5.9	30t	2	1	5	5.0	5	0	W	40-14
01/03	at Bears	Р	1	3	3.0	3	0	0	0	0.0	0	0	W	35-16
2020 T	OTALS	11-0	46	242	5.3	30t	2	2	21	10.5	16	0	13-3	

^{+ -} Overtime



Ht: 6-1 | Wt: 187 | Born: January 3, 1996 | Acquired: FA-19

Placed on injured reserve on Sept. 7, 2020...Re-signed by Green Bay on Jan. 21, 2020...Spent his entire rookie season in 2019 on the Packers' practice squad... Was released by Green Bay on Aug. 31 and signed to the Packers' practice squad on Sept.

1...Originally signed with the team as an undrafted free agent on May 3, 2019...A wide receiver in college, he played in 26 games with two starts at Colorado from 2016-18 and totaled 20 receptions for 335 yards (16.8 avg.) and two touchdowns...Began his collegiate career at East Central (Miss.) Community College, where he played for two seasons (2014-15)...Appeared in all 12 games with one start as a redshirt senior in 2018 for the Buffaloes, posting 12 receptions for 161. yards (13.4 avg.) and five special teams tackles...Earned the Derek Singleton Award, an accolade given by the Colorado coaching staff to the player who shows the most spirit, dedication and enthusiasm...Registered season highs with five receptions for 82 yards (16.4 avg.) at Arizona (Nov. 2)...Tallied two catches for 10 yards (5.0 avg.) vs. Utah (Nov. 17) in his lone start...Hauled in a season-long 26-yard reception at California (Nov. 24) in the season finale...Redshirted in 2017 and was awarded the Fred Casotti Award for the most improved offensive back during spring practices by the coaches...Played in all 14 games with one start as a junior in 2016, totaling eight receptions for 174 yards (21.8 avg.) and two TDs and a tackle on special teams...Scored on each of his first two receptions as a Buffalo, a career-long 69-yard TD in the second guarter and a 19-yard TD in the third quarter vs. Idaho State (Sept. 10)...Caught a 16-yard A'Kyre...Name pronounced kay-be-on N-toe...Lives in Pine Bli pass at Michigan (Sept. 17) that moved Colorado to the Ark....Given name Kabion Jaquell Ento; born in Pine Bluff, Ark.

Wolverines' 6-yard line and set up a Buffalo TD...Posted two receptions for 38 yards (19.0 avg.) vs. Utah (Nov. 26) in his lone start...Totaled 59 receptions for 88 yards (15.0 avg.) and 10 TDs in two seasons playing at East Cental (Miss.) Community College... Posted 38 receptions for 607 yards (16.0 avg.) and eight TDs as a sophomore in 2015, earning him first-team South all-state honors from the Mississippi Association of Community and Junior Colleges and first-team honors on the National Junior and Junior Conjeges and instruent motions of the National Junior College Athletic Association All-Region 23 Team...Hauled in five receptions for 132 yards (26.4 avg.) and a TD in a win vs. Coehoma (Sept. 3)...Tallied eight catches for 88 yards (11.0 avg.) and two TDs the following week at Mississippi Gulf Coast (Sept. 10)...Recorded six receptions for 106 yards (17.7 avg.) and two TDs vs. Hinds (Oct. 1)...As a freshman in 2014, posted 21 receptions for 278 yards (13.2 avg.) and two TDs...Graduated from Colorado with a degree in sociology and a minor in ethnic studies...Earned an associate degree from East Central in December 2015...Attended Dollarway High School in Pine Bluff, Ark., where he was an all-state performer in football, basketball Ark., where he was an all-state performer in football, basketball and track... In football, was named the defensive player of the year in the Southeast Arkansas region in 2013 after posting eight INTs with two returned for TDs and 23 passes defensed as a CB...On offense as a WR, hauled in 30 receptions for 650 yards (21.7 avg.) and 12 TDs...Helped the team finish as a 44 state semifinalist with a 13-1 record...Also placed second in the state in the high jump as a senior...Twin brother, Kamaree, played linebacker at Arkansas-Pine Bluff...Has a daughter, A'Kyre...Name pronounced kay-be-on N-toe...Lives in Pine Bluff. Ark Ht: 5-10 | Wt: 192 | Born: October 7, 1993 | NFL Games Played/Started: 43/0 | Acquired: W (JAX)-19

AT A GLANCE ...

- » Appeared in the final four regular-season games and both postseason contests for the Packers last season after being claimed off waivers from Jacksonville on Dec. 3.
- » Had four punt returns for 51 yards (12.8 avg.) vs. Washington (Dec. 8) in his Green Bay debut, the first time a Packer had four punt returns of 10-plus yards in a game since WR Derrick Mayes posted four at Minnesota on Dec. 1, 1997.
- » Before joining the Packers, played in 31 regular-season games with the Houston Texans (2016-18) and the Jacksonville Jaguars (2019)
- » Appeared in 12 games as a rookie for Houston in 2016, finishing No. 3 in the AFC and No. 8 in the NFL with an average of 9.7 yards on punt returns (27 returns for 261 yards).
- » Finished his San Jose State career ranked No. 1 in school history in all-purpose yards (6,146), kickoff return yards (2,374) and kickoff return TDs (three) and No. 2 in rushing yards (2,803).
- As a senior in 2015, ranked No. 11 in the country with a schoolrecord 1,601 rushing yards and No. 2 in the nation with a schoolrecord 2,637 all-purpose yards.

2020 SEASON: Appeared in eight games and had 67 rushing yards on 12 carries (5.6 avg.) and 11 receptions for 84 yards (7.6 avg.)...Returned five punts for 20 yards (4.0 avg.) with seven fair catches and 10 kickoffs for 196 yards (19.6 avg.)...Was inactive for four contests due to injury and was placed on injured reserve on Dec. 9...At Minnesota (Sept. 13): Posted a career-high 38 rushing yards on just three carries (12.7 avg.), highlighted by a career-long 21-yard run early the fourth quarter to the Minnesota

46. Also had a 6-yard reception, a kickoff return for 18 yards and a punt return for zero yards...Vs. Detroit (Sept. 20): Recorded a 4-yard catch and two kickoff returns for 34 yards (17.0 avg.) before departing the game in the fourth quarter (concussion evaluation)...At New Orleans (Sept. 27): Had a 5-yard carry, two receptions for 8 yards (4.0 avg.) and two kickoff returns for 30 yards (15.0 avg.)...Vs. Atlanta (Oct. 5): Posted an 8-yard reception, an 11-yard punt return and two kickoff returns for 54 yards (27.0 avg.), highlighted by a season-long 34-yard return in the third quarter...At Tampa Bay (Oct. 18): Inactive (wrist)...At Houston (Oct. 25): Inactive (wrist)...Vs. Minnesota (Nov. 1): Posted a 7-yard reception and returned one punt for 9 yards...At San Francisco (Nov. 5): Posted a career-best 72 yards from scrimmage, hauling in four passes for a career-high 48 yards (12.0 avg.) with eight carries for 24 yards (3.0 avg.). With just over five minutes remaining in the third quarter, picked up 24 yards on a screen pass from Rodgers, the longest reception of his career...Vs. Jacksonville (Nov. 15): Posted a 3-yard reception and returned one kickoff for 5 yards, but departed the game due injury (ribs) in the second quarter and did not return... At Indianapolis (Nov. 22): Inactive (ribs)...Vs. Chicago (Nov. 29): Inactive (ribs)...Vs. Philadelphia (Dec. 6): Had two kickoff terurs for 55 yards (27.3 avg.), indique 33-yarder to start the second half, but left the game in the third quarter (ankle) and did not return.

TYLE	TYLER ERVIN'S NFL REGULAR SEASON RUSHING/RECEIVING STATISTICS												
					RU	SHING				REC	EIVING		
DATE	TEAM	GP	GS	NO.	YDS.	AVG.	LG	TD	NO.	YDS.	AVG.	LG	TD
2016	Texans	12	0	1	3	3.0	3	0	3	18	6.0	9	0
2017	Texans	4	0	4	12	3.0	6	0	8	38	4.8	7	0
2018	Texans	9	0	0	0	0.0	0	0	3	35	11.7	19	0
2019	Jaguars	6	0	0	0	0.0	0	0	0	0	0.0	0	0
2019	Packers	4	0	1	10	10.0	10	0	2	11	5.5	6	0
2019	TOTAL	10	0	1	10	10.0	10	0	2	11	5.5	6	0
2020	Packers	8	0	13	67	5.2	21	0	11	84	7.6	24	0
NFL TO	DTALS	43	0	19	92	4.8	21	0	27	186	6.9	24	0

TYLE	TYLER ERVIN'S NFL POSTSEASON RUSHING/RECEIVING STATISTICS												
	RUSHING RECEIVING												
DATE	TEAM	GP	GS	NO.	YDS.	AVG.	LG	TD	NO.	YDS.	AVG.	LG	TD
2016	Texans	2	0	0	0	0.0	0	0	0	0	0.0	0	0
2019	Packers	2	0	2	25	12.5	18	0	1	7	7.0	7	0
NFL TO	IFL TOTALS 4 0				25	12.5	18	0	1	7	7.0	7	0

38

TYLER ERVIN'S NFL REGULAR SEASON RETURN STATISTICS KICKOFF RETURNS DATE TEAM RET. YDS. AVG. LG TD NO. FC YDS. AVG. LG Texans 18.8 9.7 18.6 7.5 Texans 2018 Texans 25.3 8.3 Jaguars 21.4 1.8 Packers 26.7 9.6 TOTAL 24.3 7.2 Packers 19.6 4.0 NFL TOTALS 1.072 21.4 8.2

TYLE	TYLER ERVIN'S NFL POSTSEASON RETURN STATISTICS											
			KICKOFF	RETURNS					PUNT RETL	JRNS		
DATE	TEAM	RET.	YDS.	AVG.	LG	TD	NO.	FC	YDS.	AVG.	LG	TD
2016	Texans	1	14	14.0	14	0	4	2	23	5.8	16	0
2019	Packers	3	41	13.7	23	0	1	3	6	6.0	6	0
NFL TO	NFL TOTALS 4 55 1:					0	5	5	29	5.8	16	0

SINGLE-GAME HIGHS: RUSHING/RECEIVING

Rush Attempts	8 at San Francisco 49ers, Nov 05, 2020	Kickoff Return Yards	156 at New England Patriots, Sep 09, 2018
	3 at Minnesota Vikings, Sep 13, 2020		89 at Detroit Lions, Dec 29, 2019
	1 more at 3.	Longest Kickoff Return	45 vs. Chicago Bears, Dec 15, 2019
Rushing Yards	38 at Minnesota Vikings, Sep 13, 2020		36 at New England Patriots, Sep 09, 2018
	24 at San Francisco 49ers, Nov 05, 2020	Fair Catches	5 at New England Patriots, Sep 22, 2016
Longest Runs	21 at Minnesota Vikings, Sep 13, 2020		4 at Minnesota Vikings, Dec 23, 2019
	12 at Minnesota Vikings, Sep 13, 2020		2 more at 4.
Receptions	4 at San Francisco 49ers, Nov 05, 2020	Punt Return Yards	57 at Jacksonville Jaguars, Nov 13, 2016
•	4 vs. Jacksonville Jaguars, Sep 10, 2017		51 vs. Washington, Dec 08, 2019
Receiving Yards	48 at San Francisco 49ers, Nov 05, 2020	Longest Punt Return	57 at Jacksonville Jaguars, Nov 13, 2016
	19 at Jacksonville Jaguars, Oct 21, 2018		27 vs. New York Giants, Sep 23, 2018
Longest Receptions	24 at San Francisco 49ers, Nov 05, 2020	Punt Returns	4 at Minnesota Vikings, Dec 23, 2019
	19 at Jacksonville Jaguars, Oct 21, 2018		4 vs. Washington, Dec 08, 2019
All-purpose yards	188 at New England Patriots, Sep 09, 2018		4 more at 4.
	121 at Detroit Lions, Dec 29, 2019	Special Teams Tackles	1 at New England Patriots, Sep 24, 2017
Kickoff Returns	5 at New England Patriots, Sep 09, 2018	·	1 at Jacksonville Jaguars, Nov 13, 2016
	4 at Detroit Lions, Dec 29, 2019		3 more at 1.
		Miscellaneous Tackles	1 at Minnesota Vikings, Dec 23, 2019

			RUSHING											
DATE	OPPONENT	P/S	NO.	YDS.	AVG.	LG	TD	NO.	YDS.	AVG.	LG	TD	W/L	SCORE
09/13	at Vikings	Р	3	38	12.7	21	0	1	6	6.0	6	0	W	43-34
09/20	Lions	Р	0	0	0.0	0	0	1	4	4.0	4	0	W	42-21
09/27	at Saints	Р	1	5	5.0	5	0	2	8	4.0	5	0	W	37-30
10/05	Falcons	Р	0	0	0.0	0	0	1	8	8.0	8	0	W	30-16
10/18	at Buccaneers		GAME INACTIV					/E/INJUF	RΥ				L	10-38
10/25	at Texans			GAME INACTIVE/INJURY									W	35-20
11/01	Vikings	P	0	0	0.0	0	0	1	7	7.0	7	0	L	22-28
11/05	at 49ers	Р	8	24	3.0	8	0	4	48	12.0	24	0	W	34-17
11/15	Jaguars	Р	1	0	0.0	0	0	1	3	3.0	3	0	W	24-20
11/22	at Colts					GAME	INACTI	/E/INJUF		L	31-34+			
11/29	Bears					GAME	INACTIV	/E/INJUF	RY				W	41-25
12/06	Eagles	P	0	0	0.0	0	0	0	0	0.0	0	0	W	30-16
12/13	at Lions					INJL	JRED R	ESERVE					W	31-24
12/19	Panthers			INJURED RESERVE										24-16
12/27	Titans			INJURED RESERVE									W	40-14
01/03	at Bears					INJU	JRED R	ESERVE	W	35-16				
2020 T	OTALS	8-0	13	67	5.2	21	0	11	84	7.6	24	0	13-3	

^{+ -} Overtime

			ļ	KICKOFF	RETUR	NS			Pl						
DATE	OPPONENT	P/S	RET	YDS	AVG	LG	TD	NO	FC	YDS	AVG	LG	TD	W/L	SCORE
09/13	at Vikings	Р	1	18	18.0	18	0	1	1	0	0.0	0	0	W	43-34
09/20	Lions	Р	2	34	17.0	19	0	1	2	0	0.0	0	0	W	42-21
09/27	at Saints	Р	2	30	15.0	17	0	0	3	0	0.0	0	0	W	37-30
10/05	Falcons	Р	2	54	27.0	34	0	1	1	11	11.0	11	0	W	30-16
10/18	at Buccaneers					GAN	1E INAC	CTIVE/IN	JURY					L	10-38
10/25	at Texans					GAN	1E INAC	CTIVE/IN	JURY					W	35-20
11/01	Vikings	Р	0	0	0.0	0	0	1	0	9	9.0	9	0	L	22-28
11/05	at 49ers	Р	0	0	0.0	0	0	0	0	0	0.0	0	0	W	34-17
11/15	Jaguars	Р	1	5	5.0	5	0	0	0	0	0.0	0	0	W	24-20
11/22	at Colts					GAN	1E INAC	CTIVE/IN	JURY					L	31-34+
11/29	Bears					GAN	1E INAC	CTIVE/IN	JURY					W	41-25
12/06	Eagles	Р	2	55	27.5	33	0	1	0	0	0.0	0	0	W	30-16
12/13	at Lions					IN	JURED	RESER	RVE					W	31-24
12/19	Panthers			INJURED RESERVE											24-16
12/27	Titans			INJURED RESERVE										W	40-14
01/03	at Bears				INJURED RESERVE									W	35-16
2020 TOTALS		8-0	10	196	19.6	34	0	5	7	20	4.0	11	0	13-3	

^{+ -} Overtime

Ht: 6-4 | Wt: 257 | Born: July 28, 1999 | NFL Games Played/Started: 8/0 | Acquired: D7b-20

AT A GLANCE ...

- » Was drafted by the Packers with the second of two selections in the seventh round (No. 242 overall), a pick obtained from Baltimore in 2018 in exchange for RB Ty Montgomery.
- » Appeared in 38 games with 24 starts at defensive end during his three seasons at Miami, recording 106 tackles (46 solo), 29 tackles for a loss, 12½ sacks, four fumble recoveries, four forced fumbles and five passes defensed.
- » Played in 12 games with 11 starts as a junior in 2019 and posted 37 tackles (21 solo), nine tackles for a loss, five sacks and two forced fumbles.
- » Started all 13 games as a sophomore in 2018 and registered a career-high 60 tackles (20 solo), a career-best 17 tackles for a loss and a career-high 5½ sacks.
- » Ranked No. 4 in the Atlantic Coast Conference and No. 2 on the team with the 17 tackles for a loss in 2018.
- » As a senior at Lake Worth (Fla.) Community High School, posted a school-record 18 sacks, 97 tackles and 59 tackles for a loss.
- » Became just the second defensive player from the University of Miami (Fla.) to be drafted by the Packers, joining LB Bob McDougal (ninth round, 1947).

2020 SEASON: Played in eight contests, seeing time on defense and special teams...Was inactive for the final eight games (healthy scratch) of the regular season...At Minnesota (Sept. 13): Played in his first NFL game, seeing action on defense (six snaps) and special teams (two snaps)...Vs. Detroit (Sept. 20): Saw action for two snaps on defense...At New Orleans (Sept. 27): Due to injuries, saw increased action on defense, playing in 16 snaps while also seeing action on one play on special teams. Recorded first career solo tackle on defense...Vs. Atlanta (Oct. 5): Played on a season-high 24 defensive snaps...At Tampa Bay (Oct. 18): Saw action on 16 defensive plays, registering a career-best three tackles (two solo)...At Houston (Oct. 25): Played seven snaps on defense and eight on special teams...Vs. Minnesota (Nov. 1): Saw action on five special teams plays but did not record a statistic...At San Francisco (Nov. 5): Played 14 defensive snaps and five on special teams, posting an assisted tackle on defense.

JON	JONATHAN GARVIN'S NFL REGULAR SEASON DEFENSIVE STATISTICS																									
TACKLES I									INTERCEPTIONS					0.	ST					MIS	SC					
DATE	TEAM	GP	GS	TK	S	Α	TFL	YDS	SK	YDS	QBH	NO	YDS	LG	TD	PD	FF	FR	YDS	TK	S	Α	FF	FR	S	Α
2020	Packers	8	0	5	2	3	0	0	0.0	0.0	0	0	0	0	0	0	0	0	0	0	0	0	0	0	0	0
NFL TOTALS 8 0				5	2	3	0	0	0.0	0.0	0	0	0	0	0	0	0	0	0	0	0	0	0	0	0	0

SINGLE-GAME HIGHS: DEFENSIVE

Total Tackles

3 at Tampa Bay Buccaneers, Oct 18, 2020 1 at San Francisco 49ers, Nov 05, 2020

...1 more at 1.

2020 GAME-BY-GAME REGULAR SEASON STATISTICS (PACKERS)

			TACKLES					INTERCEPTIONS					0.	FUI	MB	ST				MIS	C		
DATE	OPPONENT	P/S	TK S A S	(YD	S TFL	YDS (QBH	NO	YDS	LG	TD	PD	FF	FR	YDS	TK S	S A	FF	FR	S	Α	W/L	SCORE
09/13	at Vikings	Р	0 0 0 0.	0.	0 0	0	0	0	0	0	0	0	0	0	0	0 (0 0	0	0	0	0	W	43-34
09/20	Lions	Р	0 0 0 0.	0.	0 0	0	0	0	0	0	0	0	0	0	0	0 (0 0	0	0	0	0	W	42-21
09/27	at Saints	Р	1100.	0.	0 0	0	0	0	0	0	0	0	0	0	0	0 (0 0	0	0	0	0	W	37-30
10/05	Falcons	Р	0 0 0 0.	0.	0 0	0	0	0	0	0	0	0	0	0	0	0 (0 0	0	0	0	0	W	30-16
10/18	at Buccaneers	Р	3 1 2 0.	0.	0 0	0	0	0	0	0	0	0	0	0	0	0 (0 0	0	0	0	0	L	10-38
10/25	at Texans	Р	0000.	0.	0 0	0	0	0	0	0	0	0	0	0	0	0 (0 0	0	0	0	0	W	35-20
11/01	Vikings	Р	0 0 0 0.	0.	0 0	0	0	0	0	0	0	0	0	0	0	0 (0 0	0	0	0	0	L	22-28
11/05	at 49ers	Р	1010.	0.	0 0	0	0	0	0	0	0	0	0	0	0	0 (0 0	0	0	0	0	W	34-17
11/15	Jaguars								INA	CTI	/E											W	24-20
11/22	at Colts								INA	CTI	/E											L	31-34+
11/29	Bears								INA	CTI	/E											W	41-25
12/06	Eagles								INA	CTI	/E											W	30-16
12/13	at Lions								INA	CTI	/E											W	31-24
12/19	Panthers								INA	CTI	/E											W	24-16
12/27	Titans								INA	CTI	/E											W	40-14
01/03	at Bears								INA	CTI	/E											W	35-16
2020 T	OTALS	8-0	5 2 3 0.	0.	0 0	0	0	0	0	0	0	0	0	0	0	0 (0 0	0	0	0	0	13-3	

+ - Overtime

Ht: 6-5 | Wt: 277 | Born: December 3, 1997 | NFL Games Played/Started: 31/4 | Acquired: D1a-19

AT A GLANCE ...

- » Finished No. 2 on the team with five sacks and tied for No. 2 on the team with 11 QB hits during the 2020 regular season.
- » Played in all 16 games as a rookie and finished No. 5 on the team with 19 QB pressures. Also registered 30 tackles (14 solo), two sacks, three tackles for a loss, a fumble recovery and seven QB
- » Appeared in both 2019 playoff contests and registered two tackles (both assisted) and a QB pressure.
- » Earned first-team All-Big Ten recognition from the league's coaches as a sophomore and as a junior at the University of Michigan, also earning second-team honors from *The Associated Press* in both of those seagns
- Was part of Michigan defenses that ranked in the top five in the country in total defense in all three of his seasons with the Wolverines (No. 2 in 2018, No. 3 in 2017, No. 1 in 2016).
- » Was named the 2015 All-USA Defensive Player of the Year by USA Today following his senior season at Paramus Catholic (N.J.) High School and was rated as the top prospect in the nation by Rivals.com. Scout.com and ESPN.

2020 SEASON: Saw action in 15 games with four starts, registering 34 tackles (19 solo), 11 OB hits (tied for No. 2 on the team), five sackles (so solo), 10 OB hits (tied for No. 2 on the team), five tackles for a loss and a fumble recovery...Missed Week 4 with an ankle injury...At Minnesota (Sept. 13): Posted two tackles (one solo) and two QB hits while playing 32 snaps on defense and one on special teams. Hit OB Kirk Cousins late in the second quarter and with just under 10 minutes to go in the fourth quarter, with both plays resulting in incompletions...Vs. Detroit (Sept. 20): Played 33 snaps on defense and one on special teams, recording four tackles (two solo), a team-high 1.5 sacks, a tackle for a loss and was tied for the team lead with two QB hits. In the third quarter, pressured QB Matt Stafford on a play that resulted in an interception returned 7 yards for a TD. Sacked Stafford in the fourth quarter to force a third-and-30 the Lions did not convert and Detroit punted on fourth down. With just over three minutes to play in the game, split a sack of Stafford with LB Preston Smith to force a fourth-and-16 the Lions did not convert...At New Orleans (Sept. 27): Suffered an ankle injury during the game that limited him to 18

snaps on defense and two on special teams, recording one tackle on defense...Vs. Atlanta (Oct. 5): Inactive (ankle)...At Tampa Bay (Oct. 18): Returned from injury and played 17 snaps on defense, recording two tackles (one solo) and a QB hit, and four snaps on special teams...At Houston (Oct. 25): Saw action on 44 defensive snaps and three special teams plays...Vs. Minnesota (Nov. 1): Played 28 of 52 defensive snaps as well as one play on special teams...At San Francisco (Nov. 5): Registered two tackles (one teams...At San Francisco (Nov. 5): Registered two tackies (one solo) on 24 defensive snaps while also appearing in two plays on special teams. Early in the fourth quarter, brought down WR Richie James after a 9-yard gain on third-and-10 at the GB 5-yard line and then teamed with LB Ty Summers to stop QB Nick Mullens for no gain on fourth-and-1...Vs. Jacksonville (Nov. 15): Saw the field for 31 defensive snaps, recording two tackles (both solo), a tackle for a loss, a QB hit and a sack while also playing six snaps on special teams. With just over a minute and a half to play in the game and GB up by four and JAX at the GB 36-yard line, sacked QB Jake Luton for a loss of 6 yards to force a third-and-16 on a drive that saw the Jaguars turn the ball over on downs two plays later...At Indianapolis (Nov. 22): Played on 35 defensive snaps, finishing with three tackles (two solo), a QB hit and a pass defensed. In the second quarter, hit QB Philip Rivers and a pass detensed. In the second quarter, hit OB Philip Rivers right after he threw a pass that was tipped by DL Billy Winn and picked off by LB Christian Kirksey, giving the Packers the ball at the IND 29-yard line...Vs. Chicago (Nov. 29): Started and played on 43 snaps...Vs. Philadelphia (Dec. 6): Started and played 36 defensive snaps, recording four tackles (two solo), 1.5 sacks, a tackle for a loss and a QB hit...At Detroit (Dec. 13): Played 19 snaps on defense and four on special teams. Finished with one tackle (solo), a sack, a tackle for a loss and a QB hit. Brought Stafford down on third-and-18 to force a punt in the second quarter, giving him 2.5 sacks in two games against Detroit this season...Vs. Carolina (Dec. 19): Started and played on 35 defensive snaps and five on special teams. Posted three tackles (one solo) and a QB hit...Vs. Tennessee (Dec. 27): Finished tied for No. 2´on the team with five tackles (three soló)...**At Chicago** (Jan. 3): Appeared on 30 snaps on defense, recording five tackles (three solo), a tackle for a loss and a fumble recovery, and on four snaps on special teams. In the second quarter, recovered a TE Cole Kmet fumble forced by CB Jaire Alexander, giving GB the ball at the CHI 22-yard line. The ensuing drive resulted in a TD to put the Packers up, 21-10.

RASI	HAN GAF	RY'S NFL REC	UL	AR	S	EAS	ON	DEF	ENS	IVE	ST	ATI	STI	cs											
						T/	CKLE	S			IN	TERC	EPT	ION	S	0.	FU	MB			ST			MI	SC
DATE	TEAM	GP GS	TK	S	Α	TFL	YDS	SK	YDS	QBH	NO	YDS	LG	TD	PD	FF	FR	YDS	TK	S	Α	FF	FR	S	Α
2019	Packers	16 (30	14	16	3	16	2.0	13.0	7	0	0	0	0	0	0	1	0	0	0	0	0	0	0	0
2020	Packers	15	34	19	15	5	27	5.0	31.0	11	0	0	0	0	1	0	1	- 1	0	0	0	0	0	0	0
NFL TO	OTALS	31	64	33	31	8	43	7.0	44.0	18	0	0	0	0	1	0	2	1	0	0	0	0	0	0	0

RASI	HAN GAF	RY'S NFL	POS	TS	EΑ	S	ON	DEF	EN:	SIVE	ST	ATI	STIC	s												
							T	ACKL	ES			IN	TERC	EPT	ION	S	0.	. FU	MB			ST			MIS	SC
DATE	TEAM	GP	GS	TK	S	Α	TFL	YDS	SK	YDS	QBH	NO	YDS	LG	TD	PD	FF	FR	YDS	TK	S	Α	FF	FR	S	Α
2019	Packers	2	0	2	0	2	0	0	0.0	0.0	0	0	0	0	0	0	0	0	0	0	0	0	0	0	0	0
NFL TO	OTALS	2	0	2	0	2	0	0	0.0	0.0	0	0	0	0	0	0	0	0	0	0	0	0	0	0	0	0

SINGLE-GAME HIGHS: DEFENSIVE

Total Tackles 6 vs. Denver Broncos, Sep 22, 2019 5 at Chicago Bears, Jan 03, 2021

...1 more at 5.

 Sacks
 1.5 vs. Philadelphia Eagles, Dec 06, 2020

 1.5 vs. Detroit Lions, Sep 20, 2020

 Passes Defensed
 1 at Indianapolis Colts, Nov 22, 2020

Fumble Recoveries
Tackles For Loss

1 at Chicago Bears, Jan 03, 2021 1 vs. Denver Broncos, Sep 22, 2019

1 at Chicago Bears, Jan 03, 2021 1 at Detroit Lions, Dec 13, 2020

...6 more at 1.

2020 GREEN BAY PACKERS

					T/	ACKLE	S			IN	TERC	EPT	ION	S	0.	FUN	IB		S 1			MIS	C		
DATE	OPPONENT	P/S	TK	S	A SK	YDS	TFL	YDS	QBH	NO	YDS	LG	TD	PD	FF	FR Y	DS	ΤK	S A	FF I	R	S	Α	W/L	SCORE
09/13	at Vikings	Р	2	1	1 0.0	0.0	0	0	2	0	0	0	0	0	0	0	0	0	0 0	0	0	0	0	W	43-34
09/20	Lions	Р	4	2	2 1.5	12.5	1	10	2	0	0	0	0	0	0	0	0	0	0 0	0	0	0	0	W	42-21
09/27	at Saints	S	1	0	1 0.0	0.0	0	0	0	0	0	0	0	0	0	0	0	0	0 0	0	0	0	0	W	37-30
10/05	Falcons								GAI	ΛE I	NACT	IVE	/IN.	JUF	RΥ									W	30-16
10/18	at Buccaneers	Р	2	1	1 0.0	0.0	0	0	1	0	0	0	0	0	0	0	0	0	0 0	0	0	0	0	L	10-38
10/25	at Texans	Р	0	0	0.0	0.0	0	0	0	0	0	0	0	0	0	0	0	0	0 0	0	0	0	0	W	35-20
11/01	Vikings	Р	0	0	0.0	0.0	0	0	0	0	0	0	0	0	0	0	0	0	0 0	0	0	0	0	L	22-28
11/05	at 49ers	Р	2	1	1 0.0	0.0	0	0	0	0	0	0	0	0	0	0	0	0	0 0	0	0	0	0	W	34-17
11/15	Jaguars	Р	2	2	0 1.0	6.0	1	6	1	0	0	0	0	0	0	0	0	0	0 0	0	0	0	0	W	24-20
11/22	at Colts	Р	3	2	1 0.0	0.0	0	0	1	0	0	0	0	1	0	0	0	0	0 0	0	0	0	0	L	31-34+
11/29	Bears	S	0	0	0.0	0.0	0	0	0	0	0	0	0	0	0	0	0	0	0 0	0	0	0	0	W	41-25
12/06	Eagles	S	4	2	2 1.5	5.5	1	3	2	0	0	0	0	0	0	0	0	0	0 0	0	0	0	0	W	30-16
12/13	at Lions	Р	1	1	0 1.0	7.0	1	7	1	0	0	0	0	0	0	0	0	0	0 0	0	0	0	0	W	31-24
12/19	Panthers	S	3	1	2 0.0	0.0	0	0	1	0	0	0	0	0	0	0	0	0	0 0	0	0	0	0	W	24-16
12/27	Titans	Р	5	3	2 0.0	0.0	0	0	0	0	0	0	0	0	0	0	0	0	0 0	0	0	0	0	W	40-14
01/03	at Bears	Р	5	3	2 0.0	0.0	1	1	0	0	0	0	0	0	0	1	1	0	0 0	0	0	0	0	W	35-16
2020 T	OTALS	15-4	34	19	15 5.0	31.0	5	27	11	0	0	0	0	1	0	1	1	0	0 0	0	0	0	0	13-3	

^{+ -} Overtime

Ht: 5-11 | Wt: 197 | Born: February 2, 1995 | NFL Games Played/Started: 20/1 | Acquired: FA-18

AT A GLANCE ...

- » Played in two games with one start last season and posted seven tackles (four solo) and a pass defensed before being placed on injured reserve (ankle) on Sept. 16, 2019. Was activated from injured reserve on Jan. 18, 2020, but was inactive for the NFC Championship Game.
- Played in eight games as a rookie before being placed on injured reserve (ankle) on Dec. 8, 2018. Registered three tackles (two solo), a sack and a pass defensed on defense as well as contributing on special teams with five tackles, a forced fumble and a 26-yard carry on a fake punt.
- » Started 39 of 58 games played in five years for James Madison, amassing 292 tackles (161 solo) and five tackles for a loss. Posted 34 passes defensed as well as 14 interceptions for 258 return yards, both school records.
- Was a first-team All-Colonial Athletic Association honoree as a fifth-year senior in 2017 after posting 82 tackles (44 solo), five interceptions, 12 passes defensed, a forced fumble and a fumble
- » Attended First Colonial (Virginia Beach, Va.) High School, where he lettered at RB, WR, CB and S for one season. Intercepted five passes on defense and had 900 yards of total offense and five TDs as a WR in his lone varsity season, earning first-team All-Beach District honors.

2020 SEASON: Played in 10 games and has posted 40 tackles (28 solo), 1.5 sacks, one tackle for a loss, three quarterback hits, one solo), 1.5 sacks, one tackle for a loss, three quarterback hits, one forced fumble, five passes defensed and one interception returned for 17 yards...Also had three tackles on special teams...Placed on injured reserve (shoulder) on Dec. 9...Was inactive in Week 1 (quadricep) and Week 8 (oblique)...At Minnesota (Sept. 13): Inactive (quadricep)...Vs. Detroit (Sept. 20): Played on 21 snaps on defense and four snaps on special teams in his season debut, making two tackles (both solo) on defense...At New Orleans (Sept. 27): Saw action on six plays on defense and 12 player on special teams making one assisted defense and 12 plays on special teams, making one assisted

tackle on defense... Vs. Atlanta (Oct. 5): Played 50 snaps and tackle on defense...Vs. Atlanta (Oct. 5): Played 50 snaps and registered seven tackles (four solo), a sack, a tackle for a loss and a quarterback hit. Also played 12 snaps on special teams and made a tackle. With 1:55 remaining in the second quarter, ran down OB Matt Ryan for an 11-yard sack...At Tampa Bay (Oct. 18): Recorded two solo tackles while playing 24 snaps on defense. Also played 17 snaps on special teams...At Houston (Oct. 25): Played 34 snaps on defense, coming up with seven total tackles (five solo) while setting a career high with two (Uct. 25). Player 34 Shaps off detense, colling up with severitotal tackles (five solo) while setting a career high with two passes defensed before exiting the game with an oblique injury. Also recorded one tackle on seven special teams snaps...Vs. Minnesota (Nov. 1): Inactive (oblique)...At San Francisco (Nov. 5): Posted one solo tackle, one pass defensed and his first career interception while playing 27 defensive snaps. Also recorded one special teams tackle on 11 snaps. Early in the second quarter, intercepted a pass from QB Nick Mullens that was originally tipped at the line of scrimmage by LB Preston Smith, returning it 17 yards to the San Francisco 38...**Vs. Jacksonville (Nov. 15)**: Tackles (seven solo) recording his first career forced fumble in 42 snaps of action on defense. On Indianapolis' first possession of the game, punched the ball out from TE Mo Alie-Cox to negate a 9-yard gain and force a turnover on third-and-six. Also played nine snaps on special teams... Vs. Chicago (Nov. 29): Tied for the team lead with seven tackles (three solo) and a pass defensed in 51 snaps of action on defense. Also got in on 17 special teams. plays. Late in the first quarter, broke up a pass from QB Mitchell Trubisky intended for WR Allen Robinson in the back of the end zone on third-and-goal from the 9-yard line, forcing a field-goal try...Vs. Philadelphia (Dec. 6): Registered two tackles (one solo), a half-sack and a career-high two QB hits in 32 snaps of work before exiting in the fourth quarter with a shoulder injury. Also got in on 14 special teams plays. On third-and-7 midway through the second quarter, came free on a blitz to split a sack of QB Carson Wentz with LB Rashan Gary and force a punt.

RAV	EN GREE	ENE'S NFL	REG	JUL	LA	R S	SEA	SON	DE	FEN	ISIV	E S	TAT	IST	TIC:	s										
							T/	CKLE	S			IN	TERC	EPT	ION	S	0.	FU	MB			ST			MIS	SC
DATE	TEAM	GP	GS	TK	S	Α	TFL	YDS	SK	YDS	QBH	NO	YDS	LG	TD	PD	FF	FR	YDS	TK	S	Α	FF	FR	S	Α
2018	Packers	8	0	3	2	1	1	12	1.0	12.0	- 1	0	0	0	0	1	0	0	0	2	2	0	1	0	0	0
2019	Packers	2	1	7	4	3	0	0	0.0	0.0	0	0	0	0	0	1	0	0	0	0	0	0	0	0	0	0
2020	Packers	10	0	40	28	12	1	11	1.5	13.5	3	1	17	17	0	5	1	0	0	3	1	2	0	0	0	0
NFL T	OTALS	20	1	50	34	16	2	23	2.5	25.5	4	1	17	17	0	7	1	0	0	5	3	2	1	0	0	0

SINGLE-GAM	E HIGHS: DEFENSIVE
Total Tackles	8 at Indianapolis Colts, Nov 22, 2020 7 vs. Chicago Bears, Nov 29, 2020 2 more at 7.
Sacks	1.0 vs. Atlanta Falcons, Oct 05, 2020 1.0 vs. Miami Dolphins, Nov 11, 2018
Passes Defensed	2 at Houston Texans, Oct 25, 2020 1 vs. Chicago Bears, Nov 29, 2020 4 more at 1.
Forced Fumbles	1 at Indianapolis Colts, Nov 22, 2020
Tackles For Loss	1 vs. Atlanta Falcons, Oct 05, 2020

1 vs. Miami Dolphins, Nov 11, 2018

Interceptions 1 at San Francisco 49ers, Nov 05, 2020 Interception Return Yards 17 at San Francisco 49ers, Nov 05, 2020 1 at San Francisco 49ers, Nov 05, 2020 Special Teams Tackles 1 at Houston Texans, Oct 25, 2020 .3 more at 1. Special Teams Forced Fumbles 1 vs. San Francisco 49ers, Oct 15, 2018

					T	ACKLI	FS			INI	TERC	PΤ	IUN	2	n	FUME	2	S			MIS	C.		
														-			_					-		
DATE	OPPONENT	P/S	TK	S	A SK	YDS	TFL	YDS	QBH	NO	YDS	LG	TD	PD	FF	FR YE	S	TK S A	FF	FR	S	Α	W/L	SCORE
09/13	at Vikings								GAN	ΛE I	NACT	IVE	/IN.	JUF	łΥ								W	43-34
09/20	Lions	Р	2	2	0.0	0.0	0	0	0	0	0	0	0	0	0	0	0	000	0	0	0	0	W	42-21
09/27	at Saints	Р	1	0	1 0.0	0.0	0	0	0	0	0	0	0	0	0	0	0	000	0	0	0	0	W	37-30
10/05	Falcons	Р	7	4	3 1.0	11.0	1	11	1	0	0	0	0	0	0	0	0	110	0	0	0	0	W	30-16
10/18	at Buccaneers	Р	2	2	0.0	0.0	0	0	0	0	0	0	0	0	0	0	0	000	0	0	0	0	L	10-38
10/25	at Texans	Р	7	5	2 0.0	0.0	0	0	0	0	0	0	0	2	0	0	0	101	0	0	0	0	W	35-20
11/01	Vikings								GAN	ΛE I	NACT	IVE	/IN.	JUF	łΥ								L	22-28
11/05	at 49ers	Р	1	1	0.0	0.0	0	0	0	1	17	17	0	1	0	0	0	101	0	0	0	0	W	34-17
11/15	Jaguars	Р	3	3	0.0	0.0	0	0	0	0	0	0	0	1	0	0	0	000	0	0	0	0	W	24-20
11/22	at Colts	Р	8	7	1 0.0	0.0	0	0	0	0	0	0	0	0	1	0	0	000	0	0	0	0	L	31-34+
11/29	Bears	Р	7	3	4 0.0	0.0	0	0	0	0	0	0	0	1	0	0	0	000	0	0	0	0	W	41-25
12/06	Eagles	Р	2	1	1 0.5	2.5	0	0	2	0	0	0	0	0	0	0	0	000	0	0	0	0	W	30-16
12/13	at Lions								li.	NJU	RED	RES	SER\	۷E ٔ									W	31-24
12/19	Panthers								- 11	NJU	RED	RES	SER\	lΕ									W	24-16
12/27	Titans								- 11	NJU	RED	RES	SER\	lΕ									W	40-14
01/03	at Bears								II	NJU	RED	RES	SER\	lΕ									W	35-16
2020 T	OTALS	10-0	40	28	12 1.5	13.5	- 1	-11	3	1	17	17	0	5	1	0	0	312	0	0	0	0	13-3	

^{+ -} Overtime

Ht: 6-3 | Wt: 339 | Born: November 29, 1988 | NFL Games Played/Started: 124/111 | Acquired: W (SEA)-20

AT A GLANCE ...

- » Claimed off waivers from Seattle on Dec 30, 2020, after appearing in six games for the Seahawks during the 2020 season.
- » Prior to joining the Packers, appeared in 123 career games with 111 starts for the Seahawks (2020), Detroit Lions (2018-19), New York Giants (2016-18) and New York Jets (2012-2015).
- From 2016-2018, ranked No. 1 among NFL defensive linemen with 243 total tackles. Was the only defensive lineman in the league to
- record at least 75 total tackles in all three seasons.
 In 2018, became the first NFL defensive lineman since 1930 to appear in 17 games in a single regular season when he played in seven for the Giants before being traded to Detroit and finishing the season with 10 game appearances.
- » Earned first-team All-Pro honors from The Associated Press in 2016 after leading all NFL defensive linemen with 86 total tackles (according to Sportradar). Finished No. 2 among NFL defensive linemen with 76 total tackles in 2017 and No. 1 among NFL defensive linemen with 81 total tackles in 2018 (Sportradar).
- » Originally signed with the Jets as an undrafted free agent out of William Penn University in Oskaloosa, lowa, and is one of only two William Penn alumni to play in the NFL.
- » Started all 44 games he played in at William Penn, finishing with 224 tackles, six sacks, four forced fumbles and four passes defensed

2020 SEASON: Appeared in one game for Green Bay, seeing time on defense...Claimed off waivers from Seattle on Dec. 30...Signed to Seattle's practice squad on Oct. 7 before being promoted to the active roster on Nov. 23...Appeared in six games for the Seahawks from Weeks 10-15, recording nine tackles (three solo) and one forced fumble...At Chicago (Jan. 3): Made his Packers debut, appearing on 12 defensive snaps.

																-		_							
DAM	ON HARR	SON SR.	'5 N	IFL	RE	GUL	.AR	SEA	150	N DE	FER	151	VE :	517	М	51	IG	5							
							TAC	CKLES				IN	TERC	EPT	ION	S	0.	FU	MB		S	T		MI	SC
DATE	TEAM	GP	GS	TK	S	Α	TFL	YDS	SK	YDS	QBH	NO	YDS	LG	TD	PD	FF	FR	YDS	TK	S	FF	FR	S	Α
2012	Jets	5	0	0	0	0	0	0	0.0	0.0	0	0	0	0	0	0	0	0	0	0	0 0	0	0	0	0
2013	Jets	16	16	66	36	30	7	18	1.0	7.0	1	0	0	0	0	2	0	0	0	0	0 0	0	0	0	0
2014	Jets	16	16	55	30	25	0	0	0.0	0.0	2	0	0	0	0	0	0	0	0	0	0 0	0	0	0	0
2015	Jets	16	16	72	39	33	5	17	0.5	2.5	4	0	0	0	0	0	1	0	0	0	0 0	0	0 (0	0
2016	Giants	16	16	86	55	31	6	28	2.5	25.5	4	0	0	0	0	1	1	0	0	0	0 0	0	0 (0	0
2017	Giants	16	16	76	51	25	7	20	1.5	13.5	3	1	9	9	0	3	0	0	0	0	0 0	0	0	0	0
2018	Giants	7	7	31	15	16	4	3	0.0	0.0	1	0	0	0	0	0	1	0	0	0	0 0	0	0	0	0
2018	Lions	10	9	50	37	13	5	14	3.5	15.0	7	0	0	0	0	1	1	1	0	0	0 0	0	0	0	0
2018	TOTAL	17	16	81	52	29	9	17	3.5	15.0	8	0	0	0	0	1	2	1	0	0	0 0	0	0	0	0
2019	Lions	15	15	49	29	20	3	14	2.0	13.0	2	0	0	0	0	3	0	0	0	0	0 0	0	0	0	0
2020	Seahawks	6	0	9	3	6	0	0	0.0	0.0	0	0	0	0	0	0	1	0	0	0	0 0	0	0 (0	0
2020	Packers	1	0	0	0	0	0	0	0.0	0.0	0	0	0	0	0	0	0	0	0	0	0 0	0	0	0	0
2020	TOTAL	7	0	9	3	6	0	0	0.0	0.0	0	0	0	0	0	0	1	0	0	0	0 0	0	0	0	0

DAM	ON HAI	RRISON SR.'S	NF	L	PC	STS	SEAS	ON	DE	ENS	SIVI	E ST	ΑT	IST	TIC:	s									
						1	ACKL	ES			IN	TERC	ЕРТ	ION	S	0.	. FU	MB			ST			MIS	SC
DATE	TEAM	GP G	ST	K	S	TFL	YDS	SK	YDS	QBH	NO	YDS	LG	TD	PD	FF	FR	YDS	TK	S	Α	FF	FR	S	Α
2016	Giants	1	1	5	4	1 0	0	0.0	0.0	0	0	0	0	0	0	0	0	0	0	0	0	0	0	0	0
NFL T	OTALS	1	1	5	4	1 0	0	0.0	0.0	0	0	0	0	0	0	0	0	0	0	0	0	0	0	0	0

24

111 494 295 199 37 114 11.0 76.5

NFL TOTALS

SINGLE-GAME HIGHS: DEFENSIVE

Total Tackles 12 at Houston Texans, Nov 22, 2015 10 vs. Washington, Sep 25, 2016 1.5 vs. Chicago Bears, Nov 22, 2018

Sacks 1.0 at Green Bay Packers, Oct 14, 2019

...7 more at 1.0.

Passes Defensed 2 at Arizona Cardinals, Sep 08, 2019 1 at Philadelphia Eagles, Sep 22, 2019

...7 more at 1.

Forced Fumbles 1 vs. New York Jets, Dec 13, 2020

1 vs. Los Angeles Rams, Dec 02, 2018

...3 more at 1.

SINGLE-GAME HIGHS - POSTSEASON: DEFENSIVE

5 at Green Bay Packers, Jan 08, 2017

2020 GAME-BY-GAME REGULAR SEASON STATISTICS (SEAHAWKS/PACKERS)

				1	ACKL	ES		- II	ITERCI	EPT	IONS		0. F	UMB		\$1	ſ		MIS	C		
DATE	OPPONENT	P/S	TK S	A SK	YDS 1	۲FL ۱	/DS QBI	H NC	YDS	LG	TD P	D	FF F	R YDS	TK	(SA	FF	FR	S	Α	W/L	SCORE
09/13	at Falcons							N	NO TOL	IRC	STE	R									W	38-25
09/20	Patriots							N	NO TOL	IRC	STE	R									W	35-30
09/27	Cowboys							N	NO TOL	IRC	STE	R									W	38-31
10/04	at Dolphins							N	NO TOL	IRC	STE	R									W	31-23
10/11	Vikings							PI	RACTIO	CE S	QUA	۱D									W	27-26
10/25	at Cardinals							PI	RACTIO	CE S	QUA	۱D									L	34-37+
11/01	49ers							PI	RACTIO	CE S	QUA	۱D									W	37-27
11/08	at Bills							. PI	RACTIO	CE S	QUA	۱D									L	34-44
11/15	at Rams	Р	0 0	0.0	0.0	0	0 () (0 0	0	0	0	0	0 () (0 0	0	0	0	0	L	16-23
11/19	Cardinals	Р	11	0.0	0.0	0	0 () (0 0	0	0	0	0	0 () (0 0	0	0	0	0	W	28-21
11/30	at Eagles	Р	0 0	0.0	0.0	0	0 () (0 0	0	0	0	0	0 () (0 0	0	0	0	0	W	23-17
12/06	Giants	Р	11	0.0	0.0	0	0 () (0 0	0	0	0	0	0 () (0 0	0	0	0	0	L	12-17
12/13	Jets	Р	6 0	6 0.0	0.0	0	0 () (0 0	0	0	0	1	0 () (0 0	0	0	0	0	W	40-3
12/20	at Washington	Р	11	0.0	0.0	0	0 () (0 0	0	0	0	0	0 () (0 0	0	0	0	0	W	20-15
12/27	Rams							0	N INAC	TIV	E LIS	ST									W	20-9
01/03	at Bears	Р	0 0	0.0	0.0	0	0 () (0 0	0	0	0	0	0 () (0 0	0	0	0	0	W	35-16
2020 T	OTALS	7-0	9 3	6 0.0	0.0	0	0 (0	0 0	0	0	0	1	0 () (000	0	0	0	0	12-4	

Fumble Recoveries

Interception Return Yards

Tackles For Loss

Interceptions

1 vs. Los Angeles Rams, Dec 02, 2018 2 vs. Seattle Seahawks, Oct 28, 2018

2 at Arizona Cardinals, Dec 24, 2017

1 vs. Kansas City Chiefs, Nov 19, 2017

9 vs. Kansas City Chiefs, Nov 19, 2017

...1 more at 2.

^{+ -} Overtime

Ht: 6-0 | Wt: 196 | Born: September 18, 1994 | NFL Games Played/Started: 18/1 | Acquired: D6a-19

AT A GLANCE ...

- » Appeared in four games as a rookie in 2019, seeing time on special teams and defense
- Played in 42 games with 35 starts at the University of Toledo, totaling 114 tackles (85 solo), two interceptions, 29 passes defensed, a forced fumble and a fumble recovery
- As a senior in 2018, started all 13 games and set career highs in tackles (43), solo tackles (33) and passes defensed (13, tied for No. 1 in the Mid-American Conference)
- » Began his collegiate career as a walk-on, earning a scholarship after the 2016 season. Was awarded the team's Binder Memorial Award as the team's top walk-on in 2016, and was UT's 2018 nominee for the Burlsworth Trophy, awarded annually to the best player in the nation who began his career as a walk-on.
- Earned all-county and all-conference honors in his junior and senior seasons at Burlington Township (N.J.) High School.

2020 SEASON: Played in 14 games with one start and registered eight tackles (seven solo) and three passes defensed...Also made two special teams tackles...Inactive in Week 11 (quadricep) and Week 14 (healthy scratch)...At Minnesota (Sept. 13): Appeared on 10 plays on special teams, notching the first assisted special teams tackle of his NFL career on kickoff coverage at the end of the third quarter...Vs. Detroit (Sept. 20): Played on five plays on

defense and 12 on special teams...At New Orleans (Sept. 27): Saw action on nine snaps on special teams...Vs. Atlanta (Oct. 5): Played 12 snaps on defense, recording his first career tackle and two passes defensed. Late in the fourth quarter, hit WR Olamide Zaccheaus as the pass arrived to force an incompletion and record his first career pass defensed. On the game's final play, punched the ball out of WR Christian Blake's hands to force punched the ball out of WR Christian Blake's hands to force another incompletion. At Tampa Bay (Oet. 18): Saw action on five defensive plays, making a solo tackle. Also appeared on 13 plays on special teams... WH houston (Oet. 25): Appeared on 18 plays on special teams... Ws. Minnesota (Nov. 1): Appeared on 11 snaps on special teams... At San Francisco (Nov. 5): Notched a career-high two tackles (one solo) in 26 snaps of work on defense after stepping in for injured CB Jaire Alexander. Also appeared on 18 plays on special teams. We Leckenville, Miso appeared on 16 plays on special teams...Vs. Jacksonville (Nov. 15): Made his first career start, posting a career-high four tackles (all solo) and a pass defensed while playing 51 defensive snaps. Also saw action on 11 plays on special teams...At Indianapolis (Nov. 22): Inactive (quadricep)...Vs. Chicago (Nov. 29): Played two snaps on defense and four snaps on special teams...Vs. Philadelphia (Dec. 6): Notched a tackle on special teams in 16 Priliadelphia (Uec. 6): Notiched a Tackië on special teams in 16 plays of action. Also saw time on four defensive plays...At Detroit (Dec. 13): Inactive (healthy scratch)...Vs. Carolina (Dec. 19): Played 13 special teams snaps...Vs. Tennessee (Dec. 27): Saw action on defense (three snaps) and special teams (12 snaps)...At Chicago (Jan. 3): Got in on nine special teams plays.

KA'E	AR HOL	LMAN'S NFL	REC	GU	JL/	AR S	SEAS	O	I DE	FEN:	SIV	E S1	ΓΑΊ	'IS	ГIС	S						
						_	ACKI	Ee			IN	TERC	ЕРТ	ION	e	0	. FU	MD			ет	
DATE	TEAM	GP GS	TK	S	Α		YDS		YDS	ОВН									TK	S	A	FF
2019	Packers	4 (0	0	0	0		_	0.0		0		0	_								0

							L	ACKL	ES			IN	TERC	EPT	ION	S	0.	. Fu	MB			ST			MIS	SC
DATE	TEAM	GP	GS	TK	S	Α	TFL	YDS	SK	YDS	QBH	NO	YDS	LG	TD	PD	FF	FR	YDS	TK	S	Α	FF	FR	S	Α
2019	Packers	4	0	0	0	0	0	0	0.0	0.0	0	0	0	0	0	0	0	0	0	0	0	0	0	0	0	0
2020	Packers	14	1	8	7	1	0	0	0.0	0.0	0	0	0	0	0	3	0	0	0	2	0	2	0	0	0	0
NFL TO	DTALS	18	1	8	7	1	0	0	0.0	0.0	0	0	0	0	0	3	0	0	0	2	0	2	0	0	0	0

SINGLE-GAME HIGHS: DEFENSIVE

4 vs. Jacksonville Jaguars, Nov 15, 2020 Total Tackles 2 at San Francisco 49ers, Nov 05, 2020 2 vs. Atlanta Falcons, Oct 05, 2020 Passes Defensed

1 vs. Jacksonville Jaguars, Nov 15, 2020

Special Teams Tackles 1 vs. Philadelphia Fagles, Dec 06, 2020

1 at Minnesota Vikings, Sep 13, 2020.

2020 GAME-BY-GAME REGULAR SEASON STATISTICS (PACKERS)

				TACKL	ES			INT	ERC	PT	ION	S	0.	FUN	1B		ST			MIS	C		
DATE	OPPONENT	P/S	TK S A SK	YDS	TFL \	YDS 0	(BH	NO	YDS	LG	TD	PD	FF	FR 1	'DS	TK S	Α	FF I	FR	S	Α	W/L	SCORE
09/13	at Vikings	Р	0.0 0 0.0	0.0	0	0	0	0	0	0	0	0	0	0	0	1 0	1	0	0	0	0	W	43-34
09/20	Lions	Р	0.0 0 0.0	0.0	0	0	0	0	0	0	0	0	0	0	0	0 0	0	0	0	0	0	W	42-21
09/27	at Saints	Р	0.0 0 0.0	0.0	0	0	0	0	0	0	0	0	0	0	0	0 0	0	0	0	0	0	W	37-30
10/05	Falcons	Р	1 1 0 0.0	0.0	0	0	0	0	0	0	0	2	0	0	0	0 0	0	0	0	0	0	W	30-16
10/18	at Buccaneers	Р	1 1 0 0.0	0.0	0	0	0	0	0	0	0	0	0	0	0	0 0	0	0	0	0	0	L	10-38
10/25	at Texans	Р	0.0 0 0.0	0.0	0	0	0	0	0	0	0	0	0	0	0	0 0	0	0	0	0	0	W	35-20
11/01	Vikings	Р	0.0 0 0.0	0.0	0	0	0	0	0	0	0	0	0	0	0	0 0	0	0	0	0	0	L	22-28
11/05	at 49ers	Р	2 1 1 0.0	0.0	0	0	0	0	0	0	0	0	0	0	0	0 0	0	0	0	0	0	W	34-17
11/15	Jaguars	S	4 4 0 0.0	0.0	0	0	0	0	0	0	0	1	0	0	0	0 0	0	0	0	0	0	W	24-20
11/22	at Colts						G/	٩ME	INAC	TIV	E/IN	IJŪ	RY									L	31-34+
11/29	Bears	Р	0.0 0 0.0	0.0	0	0	0	0	0	0	0	0	0	0	0	0 0	0	0	0	0	0	W	41-25
12/06	Eagles	Р	0.0 0 0.0	0.0	0	0	0	0	0	0	0	0	0	0	0	1 0	1	0	0	0	0	W	30-16
12/13	at Lions								INA	CTI	/E											W	31-24
12/19	Panthers	Р	0.0 0 0.0	0.0	0	0	0	0	0	0	0	0	0	0	0	0 0	0	0	0	0	0	W	24-16
12/27	Titans	Р	0.0 0 0.0	0.0	0	0	0	0	0	0	0	0	0	0	0	0 0	0	0	0	0	0	W	40-14
01/03	at Bears	Р	0.0 0 0.0	0.0	0	0	0	0	0	0	0	0	0	0	0	0 0	0	0	0	0	0	W	35-16
2020 T	OTALS	14-1	8710.0	0.0	0	0	0	0	0	0	0	3	0	0	0	2 0	2	0	0	0	0	13-3	

+ - Overtime

Ht: 6-0 | Wt: 196 | Born: April 3, 1996 | NFL Games Played/Started: 42/15 | Acquired: D2-18

AT A GLANCE ...

- » In 2020, saw action in 12 games (five starts), recording 24 tackles (21 solo), a tackle for a loss and two passes defensed while also posting two special teams tackles
- Played in 14 regular-season games in 2019, posting four tackles (two solo) on defense and six tackles on special teams while also appearing in the NFC Championship Game and registering a tackle on special teams
- » Played in all 16 games with 10 starts as a rookie in 2018 and posted 59 tackles (37 solo), a tackle for a loss, a QB pressure and 13 passes defensed (No. 2 on the team). Added three tackles on special teams and a recovery of a blocked punt for a TD
- » Named a permanent team captain on defense for lowa in 2017 and was a consensus first-team All-American as well as first-team All-Big Ten by the league's coaches and media.
- » Set career highs as a junior in 2017 in games started (13), tackles (48), solo tackles (34), passes defensed (26, No. 1 in the nation), interception return yards (168, No. 2 in the nation) and forced fumbles (one), while his career-best eight interceptions led the nation and tied the single-season school record.
- » Along with football, lettered four times in basketball and three times in track and field at Lake Dallas High School in Corinth, Texas.

2020 SEASON: Played in 12 games (five starts), recording 24 tackles (21 solo), a tackle for a loss and two passes defensed...Missed two contests (Week 12-13) with a concussion and Weeks 15 and 17 (healthy scratch)...At Minnesota (Sept. 13): Saw action on two plays on defense and 14 plays on special

teams, but did not record a statistic... Vs. Detroit (Sept. 20): Played five snaps on defense and 19 on special teams, recording one pass defensed and returning one punt for 6 yards. It was his third career punt return and first since 2018...**At New Orleans** tnird career punt return and nirst since 2018...At New Urleans (Sept. 27). Saw action on 16 snaps on special teams...Vs. Atlanta (Oct. 5): Played in a season high 28 snaps on defense, recording two solo tackles, and saw action on 11 special teams plays...At Tampa Bay (Oct. 18): Was one of two players (Adrian Amos) to play all 65 defensive snaps, finishing tied for No. 2 on the team with six tackles (five solo). Also saw action on 10 plays on special teams. Slashed into the backfield and stopped RB LeSean McCoy for a gain of 1 yard on third-and-2 to force a punt in the first quarter...At Houston (Oct. 25): Played on all 68 defensive snaps as well as nine special teams plays, finishing with four solo tackles and a tackle for a loss. In the first quarter, stopped RB David Johnson for a loss of 1-yard on third-and-1 to force a punt...Vs. Minnesota (Nov. 1): Finished tied for the third-most tackles on the team with five (four solo)...At San Francisco (Nov. 5): Led the team with 56 defensive snaps played while also seeing action on seven special teams plays. Finished tied for No. 3 on the defense with four tackles (all solo)...Vs. Jacksonville (Nov. 15): Started in place of injured CB Kevin King for the fifth straight week and played on 60 snaps on defense, registering three tackles (two solo)...At Indianapolis (Nov. 22): Played 15 special teams snaps, recording an assisted tackle on a punt...At Detroit (Dec. 13): Retruend to action after missing two games due to a concussion and saw action on 13 special teams plays...Vs. Tennessee (Dec. 27): Saw action on defense (three plays) and special teams (13 plays), recording a tackle on kickoff coverage.

JOSE	JACKS	ON'S NFL	REG	U	LA	R S	EA	SON	DE	FEN	ISIV	E S	TAT	IST	ΓIC	S										
							ТА	CKLE	e			IN	TERC	Ерт	ION	e	0	FU	MD			ST			MIS	er.
							1.6	UNLE	<u>ა</u>			IIV	IENU	CT I	-	<u>ه</u>	U.	ΓU	IVID			9 I			IVII	36
DATE	TEAM	GP	GS	TK	S	Α	TFL	YDS	SK	YDS	QBH	NO	YDS	LG	TD	PD	FF	FR	YDS	TK	S	Α	FF	FR	S	Α
2018	Packers	16	10	59	37	22	1	1	0.0	0.0	0	0	0	0	0	13	0	0	0	4	4	0	0	1	0	0
2019	Packers	14	0	4	2	2	0	0	0.0	0.0	0	0	0	0	0	0	0	0	0	5	5	0	0	0	0	0
2020	Packers	12	5	24	21	3	1	1	0.0	0.0	0	0	0	0	0	2	0	0	0	2	0	2	0	0	0	0
NFL TO	OTALS	42	15	87	60	27	2	2	0.0	0.0	0	0	0	0	0	15	0	0	0	11	9	2	0	1	0	0

Josi	1 JACKS	SON'S NFL PO	ST	SE	Α	102	I DE	FEN	ISIV	E ST	ΑT	ISTI	CS												
						T	ACKL	ES			IN	ITERO	EPT	ION	S	0.	. FU	MB			ST			MI	SC
DATE	TEAM	GP G	S TK	S	Α	TFL	YDS	SK	YDS	QBH	NO	YDS	LG	TD	PD	FF	FR	YDS	TK	S	Α	FF	FR	S	Α
2019	Packers	1	0 0	0	0	0	0	0.0	0.0	0	0	0	0	0	0	0	0	0	1	1	0	0	0	0	0
NFL T	OTALS	1	0 0	0	0	0	0	0.0	0.0	0	0	0	0	0	0	0	0	0	1	1	0	0	0	0	0

SINGLE-GAME HIGHS: DEFENSIVE

Total Tackles 9 at Minnesota Vikings, Nov 25, 2018 7 vs. Buffalo Bills, Sep 30, 2018 Passes Defensed 2 vs. Atlanta Falcons, Dec 09, 2018

2 at New England Patriots, Nov 04, 2018

.. 2 more at 2.

Tackles For Loss 1 at Houston Texans, Oct 25, 2020

1 vs. Chicago Bears, Sep 09, 2018

Special Teams Tackles 2 at San Francisco 49ers, Nov 24, 2019 1 vs. Tennessee Titans, Dec 27, 2020

.8 more at 1. Special Teams Fumble Recoveries 1 at Chicago Bears, Dec 16, 2018

				T.	ACKI	.ES		IN	TERC	EPT	ION	S	0.1	FUMB		ST	Г		MIS	C		
DATE	OPPONENT	P/S	TK	S A SK	YDS	TFL Y	YDS QB	H NO	YDS	LG	TD	PD	FF F	R YDS	TK S	S A	FF I	FR	S	Α	W/L	SCORE
09/13	at Vikings	Р	0	0.0 0.0	0.0	0	0	0 0	0	0	0	0	0	0 0	0 (0 0	0	0	0	0	W	43-34
09/20	Lions	Р	0	0.0 0.0	0.0	0	0	0 0	0	0	0	1	0	0 0	0 (0 0	0	0	0	0	W	42-21
09/27	at Saints	Р	0	0.0 0.0	0.0	0	0	0 0	0	0	0	0	0	0 0	0 (0 0	0	0	0	0	W	37-30
10/05	Falcons	Р	2	2 0 0.0	0.0	0	0	0 0	0	0	0	0	0	0 0	0 (0 0	0	0	0	0	W	30-16
10/18	at Buccaneers	S	6	5 1 0.0	0.0	0	0	0 0	0	0	0	0	0	0 0	0 (0 0	0	0	0	0	L	10-38
10/25	at Texans	S	4	4 0 0.0	0.0	1	1	0 0	0	0	0	0	0	0 0	0 (0 0	0	0	0	0	W	35-20
11/01	Vikings	S	5	4 1 0.0	0.0	0	0	0 0	0	0	0	0	0	0 0	0 (0 0	0	0	0	0	L	22-28
11/05	at 49ers	S	4	4 0 0.0	0.0	0	0	0 0	0	0	0	1	0	0 0	0 (0 0	0	0	0	0	W	34-17
11/15	Jaguars	S	3	2 1 0.0	0.0	0	0	0 0	0	0	0	0	0	0 0	0 (0 0	0	0	0	0	W	24-20
11/22	at Colts	Р	0	0.0 0.0	0.0	0	0	0 0	0	0	0	0	0	0 0	1 (1 (0	0	0	0	L	31-34+
11/29	Bears						(AME	INAC	TIVI	E/IN	JU	RY								W	41-25
12/06	Eagles						(AME	INAC	TIVI	E/IN	JU	RY								W	30-16
12/13	at Lions	Р	0	0.0 0.0	0.0	0	0	0 0	0	0	0	0	0	0 0	0 (0 0	0	0	0	0	W	31-24
12/19	Panthers								INA	CTIV	Έ										W	24-16
12/27	Titans	Р	0	0.0 0.0	0.0	0	0	0 0	0	0	0	0	0	0 0	1 (1 (0	0	0	0	W	40-14
01/03	at Bears								INA	CTIV	Æ										W	35-16
2020 T	OTALS	12-5	24	21 3 0.0	0.0	1	1	0 0	0	0	0	2	0	0 0	2 () 2	0	0	0	0	13-3	

^{+ -} Overtime

Ht: 6-5 | Wt: 311 | Born: December 26, 1995 | NFL Games Played/Started: 32/30 | Acquired: D2-19

AT A GLANCE ...

- » Was selected to his first career Pro Bowl this season, becoming just the third offensive lineman in team history to be named to the Pro Bowl within his first two seasons in the NFL (Derel Teteak, 1952: Charley Brock, 1940)
- Played in all 16 games and started the final 14 contests of the season at left guard as a rookie in 2019, taking over for injured G Lane Taylor in Week 3.
- Was named to the PFWA All-Rookie team, only the second Packers
- was named to be selected since 1974 (Daryn Colledge, 2006).
 Helped clear the way for RB Aaron Jones, who posted a career-high 1,084 rushing yards and a career-best 16 rushing TDs, which was tied for the NFL lead in 2019 and was the second most in team history behind only FB Jim Taylor (19 in 1962).
- Selected by the Packers in the second round (No. 44 overall) of the 2019 NFL Draft, becoming just the second Mississippi State offensive lineman since 2000 to be selected in the first two rounds of the draft (Packers T Derek Sherrod, first round, 2011)
- Played in 49 career contests with 34 starts at Mississippi State opening games at four different positions on the offensive line (26 at C. five at LT. two at LG. one at RT).
- Earned first-team All-America honors from The Athletic as a senior and was the recipient of the Kent Hull Trophy, awarded annually to the top offensive lineman in the state of Mississippi

2020 SEASON: Started all 16 games, opening 12 at LG, two at C and one at RT...Was selected to his first career Pro Bowl, becoming just the third offensive lineman in franchise history to make the Pro Bowl in his first two seasons in the NFL (Derel Teteak, 1952 as a rookie; Charley Brock, 1940 in his second season)...Became the first Green Bay offensive lineman to start a game at guard, center and tackle in the same season since the game at guard, center and tackle in the same season since the 1970 AFL-NEL merger. - Has seen action at four different spots on the line this season (LT, LG, C, RT)...Helped the Packers rank tied for No. 2 in the NFL in sacks allowed (21), the fourth fewest by the Packers in a 16-game season...Part of a line that allowed one sack or zero sacks in a league-best 13 games, tied for the most in team history (2004), including four zero-sack games, the most by the sack of the packers of of team instory (2004), including rour zero-sack games, rie most by Green Bay since 2008 (four)...Helped the Packers rank No. 1 in scoring (31.8 ppg), giveaways (franchise-record 11), red-zone TD percentage (team-record 80.0) and time of possession (32.29), No. 2 in third-down percentage (team-record 49.4), No. 5 in total offense (389.0 ypg) and yards per play (6.29), No. 8 in rushing offense (132.4 ypg), No. 9 in passing offense (256.6 ypg) and No. 7 in rushing average (4.78)...Helped protect QB Aaron Rodgers as he led the NFL in passer rating (121.5), passing TDs (team-record 4.8), completion percentage (team-record 7.0.7) and record 48), completion percentage (team-record 70.7) and interception percentage (0.95), the first NFL quarterback to lead the league in all four categories since Steve Young in 1992...At Minnesota (Sept. 13): Started at RT for the first time in his career, appearing on the first 32 snaps of the game there before moving back to LG after an injury to Lucas Patrick (shoulder). Played the final 46 snaps of the game at LG, helping the Packers register their first zero-sack game against the Vikings since Oct. 24, 2010, and their first game in franchise history with 40-plus points, 500-plus yards, 30-plus first downs and no turnovers. Blocked for Rodgers as he connected on 32 of 44 passes for 364 yards and four TDs with no INTs for a 127.5 rating... Vs. Detroit (Sept. 20): Started at LG and played all 73 snaps, helping clear holes for RB Aaron Jones' career-high 168 rushing yards and two TDs on 18 carries (9.3 avg.) as Jones finished with a career-best 236 yards from scrimmage, the third most in a game in franchise history. Part of an offense that racked up a season-high 259 yards rushing on 35 attempts (7.4 avg.), the top yardage total by Green Bay since Dec. 28, 2003, vs. Denver (262 yards on 34 carries). Also was part of a line that allowed just one sack of Rodgers on

the afternoon...At New Orleans (Sept. 27): Started at LG and played all 62 snaps as the line allowed just one sack on the evening and protected Rodgers as he connected on 21 of 32 passes for 283 yards and three TDs for a 124.9 rating. Atlanta (Oct. 5): Started at LG and played all 63 snaps, helping Protect Rodgers as he was sacked just once on the evening and completed 27 of 33 passes for 327 yards and four TDs with no INTs for a 147.5 rating...Al Tampa Bay (Oct. 18): Started at LG and played all 63 snaps...Alt Houston (Oct. 25): Started at LG and played 60 of 62 snaps (not on the field for two kneel-downs). Was part of a line that did not allow a sack as Rodgers connected on 23 of 34 passes for 283 yards and four TDs with no INTs (132.4 rating)... Vs. Minnesota (Nov. 1): Started at LG and played all 75 snaps, part of a line that allowed just one sack as Rodgers completed 27 of 41 passes for 291 yards and three TDs with no INTs (110.9 rating)... At San Francisco (Nov. 5): Started at LG and played all 64 snaps, taking over at LT in the second half with Billy Turner moving to RT in place of an injured Rick Wagner (knee). Played C for the final four snaps of the game, his first NFL Action at the position. Part of a line that allowed just one sack as Rodgers connected on 25 of 31 passes for 305 yards and four TDs with no INTs for a 147.2 rating...Vs. Jacksonville (Nov. 15): IDs with no INTs for a 147.2 rating...Vs. Jacksonville (Nov. 15): Started at LG and played all 65 snaps, part of a line that allowed only one sack on the day as Rodgers threw for 325 yards and two TDs with one INT on 24-of-34 passing (108.1 rating)...At Indianapolis (Nov. 22): Played all 60 snaps, starting at LG and playing the first 10 snaps of the game there before moving to C due to an injury to C Corey Linsley (back). Played the final 50 cases of the game that the start of the snaps of the game at center, the most significant action of his NFL career at the position, and helped to protect Rodgers as he was sacked just once and connected on 27 of 38 passes for 311 yards and three TDs with one INT (110.7 rating)... Vs. Chicago (Nov. 29): Played all 71 snaps, starting at LG and playing there for the first 21 snaps before moving to C late in the first quarter after Linsley sustained a knee injury. Played C for the final 50 snaps, part of a line that did not allow a sack as Rodgers posted a Snaps, part of a line that dud not allow a sack as Hougers pussed a 132.3 passer rating (21 of 29 for 211 yards and four TDs with no INTs) and the offense racked up 182 rushing yards and a TD on 39 carries (4,7 avg.)...Vs. Philadelphia (Dec. 6): Started at C for the first time in his career and played all 61 snaps, protecting Rodgers as he threw for 295 yards and three TDs on 25-of-34 passing. Also blocked for Jones, who racked up 130 yards on just 15 carries (8.7 avg.), highlighted by a career-long 77-yard TD run in the fourth guarter as Jones became the first player in team history to have two TD runs of 75-plus yards in a season...**At** Detroit (Dec. 13): Started at C for the second straight game and appeared on all 67 snaps. Was part of a line that did not allow a sack as Rodgers connected on 26 of 33 passes for 290 yards and three TDs with no INTs for a 133.6 rating. Helped the offense convert on 8 of 11 third downs, a 72.7 percentage that was the best in a game by Green Bay since Nov. 23, 1997, vs. Dallas (76.5, 13 of 17)... Vs. Carolina (Dec. 19): Started at C and played all 62 snaps, helping to clear the way for the Packers' 195 yards an by snaps, helping to clear the way for the Packers' 195 yards and two TDs on 27 carries (7.2 avg.), highlighted by Jones' 145 yards and a score on 20 attempts (7.2 avg.)...Vs. Tennessee (Dec. 27): Started at LG and played all 66 snaps, protecting Rodgers as he completed 21 of 25 passes for 231 yards and four TDs with one INT (128.1 rating). Also helped block for the Packers' 234 rushing yards on 37 carries (6.3 avg.), the first time Green Bay rushed for 195-plus yards and multiple TDs in back-to-back games since 1972 (Dec. 3-10). Helped clear the way for RB AL Dillon to rack up 124 vards and two TDs an 21 carries (5.9 AJ Dillon to rack up 124 yards and two TDs on 21 carries (5.9 avg.), the first rookie in franchise history with 120-plus rushing yards and two rushing TDs in a game. Played C for the final three snaps of the game (kneel-downs)...At Chicago (Jan. 3): Started at LG and played all 46 snaps, protecting Rodgers as he was sacked just once and as he connected on 19 of 24 passes for 240 yards and four TDs with no INTs (147.9 rating)

ELGTON JENKINS' NFL REGULAR SEASON STATISTICS

DATE	TEAM	GP	GS
2019	Packers	16	14
2020	Packers	16	16
NFL TOT	TALS	32	30

ELGTON JENKINS' NFL POSTSEASON STATISTICS

DATE	TEAM	GP	GS
2019	Packers	2	2
NFL TO	TALS	2	2

Ht: 5-9 | Wt: 208 | Born: December 2, 1994 | NFL Games Played/Started: 54/42 | Acquired: D5b-17

AT A GLANCE ...

- » Is one of only two players in league history to post 3,000-plus rushing yards (3,364) and 35-plus rushing TDs (37) with an average of 5.00-plus yards per carry (5.17) in their first four seasons in the NFL, joining Jim Brown (1957-60)
- Among RBs with 600-plus career carries, ranks No. 5 in league history with an average of 5.17 yards per carry. Ranks No. 3 in the NFL in rushing TDs (25) and tied for No. 2 in total TDs (30) since 2019.
- Has rushed for 37 TDs since entering the league in 2017, the most in franchise history by a player in his first four seasons in the NFL
- Was tied for the NFL lead in rushing TDs (16) in 2019, the second most in team history behind only FB Jim Taylor (19 in 1962), and was tied for the league lead with 19 total TDs, which tied for the second most in franchise annals behind only RB Ahman Green (20 in 2003)
- Including playoffs, posted a team-record 23 TDs last season topping Green's single-season franchise high of 22 TDs in 2003.
- Ranked No. 1 in the league in yards per carry (5.47) in 2018, the first Packer to lead the league in the category since the NFL went to a 16-game schedule in 1978.
- » His average of 5.47 yards per carry in 2018 was the second-best single-season mark in franchise history among Packers with 100-
- Single-season flat in indicine misury among reaces with 100-plus carries behind only RB Gerry Ellis (6.4) in 1985). Finished his career at Texas-El Paso ranked No. 1 in school history in rushing yards (4,114) and 100-yard rushing games (17), No. 2 in rushing touchdowns (33) and all-purpose yards (4,760), and No. 3 in rushing attempts (658) and points (240).

2020 SEASON: Started all 14 games he appeared in and ranked No. 4 in the league in rushing yards with a career-high 1,104 yards and nine TDs on 201 carries (5.49 avg.)...Became the first Packer to finish in the top five in the NFL in rushing yards since Packer to finish in the top five in the NFL in rushing yards since RB Ahman Green in 2003 (No. 2). Set a single-season franchise mark for yards per carry among players with 200-plus attempts, surpassing Jim Taylor's mark of 5.42 yards per carry in 1962 (272-1,474)...Led the NFL in yards per carry among players with 200-plus attempts, the top mark by an NFL running back since Adrian Peterson (6.03) and G.J. Spiller (6.01) in 2012...Was selected to his first career Pro Bowl, joining Dorsey Levens (fifth round) as the lowest-drafted Green Bay running backs in the round) as the lowest-drafted Green Bay running backs to be selected to the Pro Bowl...Averaged 20.78 yards on his nine TD selected to the Pro Bowl... Averaged 20.78 yards on his nine TD runs, No. 1 in the NFL among players with eight-plus rushing TDs in 2020, and the top mark by a Packer since Ryan Grant in 2007 (24.75 on eight TD runs)... Had two TD runs of 75-plus yards this season, the first player in franchise history to accomplish that feat in a single season... Had three runs of 50-plus yards on the season, tied with Green (2001 and 2003) for the most by a Packer over the last 40 seasons... Also ranked No. 3 on the team with 47 receptions for 355 yards (7.6 avg.) and two TDs, giving him 11 total TDs on the season... Ranked No. 6 in the league among RBs with 1,459 yards from scrimmage, his second consecutive season with 1,000-plus yards as he became the first Green Bay RB to do so since Eddie Lacy (2013-14)... Among RBs with 175-plus touches, ranked No. 3 in the NFL in yards per touch (5.88 avg.)... Was inactive for two games (calf)... At Minnesota (Sept. 13): Posted 66 rushing yards and a TD on 16 carries (4.1 avg.) along with four receptions for 10 yards (2.5 avg.). Scored from 5 yards out with 3:19 remaining in the game, giving him at least along with four receptions for 10 yards (2.2 avg.). Scored from 5 yards out with 3:19 remaining in the game, giving him at least one rushing TD in each of his last four games against Minnesota as he matched the longest streak against the Vikings in team history (Paul Hornung, Elijah Pitts, Lacy)... vs. Detroit (Sept. 20): Finished with a career-high 168 yards and two TDs on 18 carries (9.3 avg.), and added 68 yards and a TD on four cathes (17.0 avg.), giving him a career-high 236 yards from scrimmage, the third most in a game in team history behind only Billy Howton (257 on Oct. 21. 1965) and Don Hutson (237 on Nov. 21. 1963). (257 on Oct. 21, 1956) and Don Hutson (237 on Nov. 21, 1943). Became the first player in franchise history to have two games with 225-plus yards from scrimmage (226 at Kansas City on Oct. 27, 2019). On the opening play from scrimmage in the second

half, took it up the middle for a 75-yard TD run that was the longest by a Packer since Green's 90-yard TD run vs. Dallas on Oct. 24, 2004. Became the first player in team history to post 150-plus rushing yards, two-plus rushing TDs, 65-plus receiving 13U-plus rushing yards, two-plus rushing IJS, b3-plus receiving yards and a receiving TD in a game. Was just the fifth NFL player since the 1970 AFL-NFL merger to hit those marks in a single game (Delvin Williams, 1976; Franco Harris, 1979; Priest Holmes, 2002; Chris Johnson, 2009). At New Orleans (Sept. 27): Led the team with 69 rushing yards and a TD on 16 carries (4.3 avg.), giving him a rushing TD in each of the first three games, the first Green Bay RB to do since Brent Fullwood in 1989. Added two receptions for 17 yards (8.5 avg.)...Vs. Atlanta (Oct. 5): Posted a team-high 71 rushing yards on 15 carries (4.7 avg.) and added five receptions for 40 yards (8.0 avg.) and a TD. Scored on a 6yard reception in the first quarter, giving him at least one TD in each of the first four games. Became just the fifth Packer since 1950 to score a TD in each of the first four games of the season (Howton, 1952; Donny Anderson, 1971; Bill Schroeder, 2001; Jordy Nelson, 2016). On Green Bay's opening drive, had a 23yard run up the middle to the Atlanta 6 and then hauled in a 6-yard TD pass from QB Aaron Rodgers two plays later...**At Tampa** Bay (Oct. 18): Rushed for 15 yards and a TD on 10 carries (1.5 avg.) and added three receptions for 26 yards (8.7 avg.). Scored on a 1-yard run late in the first quarter, giving him a TD in every game this season as he became the first player in team history to game this season as he became the first player in team history to score a TD in each of the first five games since Howton in 1952...At Houston (Oct. 25): Inactive (calf)...Vs. Minnesota (Nov. 1): Inactive (calf)...At San Francisco (Nov. 5): Returned after missing two games due to injury, starting and appearing on 40 snaps. Posted a team-high 58 rushing yards on 15 carries (3.9 ay.)...Vs. Jacksonville (Nov. 15): Started and led the team with 46 rushing yards on 13 carries (3.5 avg.) along with five receptions for 49 yards (9.8 avg.) At Indiagnalis (Nov. 22): Paced the team with yards (9.8 avg.)...**At Indianapolis (Nov. 22)**: Paced the team with 41 yards rushing and a TD on 10 carries (4.1 avg.) along with 41 yards rushing and a TD on 10 carries (4.1 avg.) along with four receptions for 30 yards (7.5 avg.). Scored on a run up the middle from 2 yards out with just under 10 minutes remaining in the second quarter... Vs. Chicago (Nov. 29): Led the team with 90 rushing yards on 17 carries (5.3 avg.), including 33 yards on five carries (6.6 avg.) on Green Bay's opening possession... Vs. Philadelphia (Dec. 6): Led the team with 130 rushing yards on just 15 carries (8.7 avg.), highlighted by a career-long 77-yard TD run in the fourth quarter as he became the first player in franchise bitters the cent that TD runs of 75-bus yards in a season. history to post two TD runs of 75-plus yards in a season. It marked the second time in his career (145/15 vs. Miami in 2018) marked the second time in his career (145/15 vs. Miami in 2013) that he rushed for 125-plus yards on 15 or fewer attempts, joining QB Tobin Rote as the only Packers to have two such games since 1950. ... At Detroit (Dec. 13): Led the team with 69 rushing yards on 15 carries (4.6 avg.) with two receptions for 6 yards (3.0 avg.)... Vs. Carolina (Dec. 19): Led the team with 145 rushing yards and a TD on 20 carries (7.3 avg.), becoming the first player in team history to have three games in a season with 130-plus rushing yards and a TD on 20 or fewer carries. Joined Garrison Hearst (1998), Barry Sanders (1996) and Franco Harris Garrison Hearst (1998), Barry Sanders (1996) and Franco Harris (1972) as the only NFL players to accomplish that feat in a season since the merger. Registered 114 yards on the ground in the first half, the second most by a Packer in a first half since 2004 behind only Ty Montgomery (123 yards at Chicago on Dec. 18, 2016). Added three receptions for 13 yards (4.3 avg.), giving him 158 yards from scrimmage on the night, his second-best total of the season... Vs. Tennessee (Dec. 27): Started and played 25 snaps, posting 94 rushing yards on just 10 carries (9.4 avg.), the most rushing yards by a Packer in a game on 10 or fewer carries since James Starks (10-112) vs. San Diego on Oct. 18, 2015. Posted a 59-yard run down the left sideline to the Tennessee 7 on the 59-yard run down the left sideline to the Tennessee 7 on the Packers' opening play from scrimmage in the third quarter, setting up a WR Davante Adams 8-yard TD catch two plays later. Added two receptions for 14 yards (7.0 avg.), giving him 100-plus yards from scrimmage for the third time in four games. .At Chicago (Jan. 3): Started and played 32 of 46 snaps, finishing with 42 yards and a TD on 11 carries (3.8 avg.) while adding four receptions for 43 yards (10.8 avg.). Scored from 4 yards out with livest under four mounts remaining in the game to put the Persers just under four minutes remaining in the game to put the Packers up. 28-16.

REGULAR SEASON COMPARISON: RECEIVING - LOS ANGELES RAMS

DATE OPP	W/L GP/GS	REC	YDS.	AVG.	TD	LG	TGTS	YAC
10/28/18 GB @ LA	L S	2	0	0.0	0	1	2	3
TOTALS	0/1 1/1	2	0	0.0	0	1	2	3

REGULAR SEASON COMPARISON: RUSHING - LOS ANGELES RAMS

DATE OPP	W/L GP/GS	CAR	YDS.	AVG.	TD	LG
10/28/18 GB @ LA	L S	12	86	7.2	1	33t
TOTALS	0/1 1/1	12	86	7.2	1	33T

AAR	ON JONE	S' NFL RI	EGUL	AR SE	SON RU	SHING/	RECE	VING	STATIS	STICS			
					RUS	SHING				REC	EIVING		
DATE	TEAM	GP	GS	NO.	YDS.	AVG.	LG	TD	NO.	YDS.	AVG.	LG	TD
2017	Packers	12	4	81	448	5.5	46t	4	9	22	2.4	9	0
2018	Packers	12	8	133	728	5.5	67	8	26	206	7.9	24t	1
2019	Packers	16	16	236	1,084	4.6	56t	16	49	474	9.7	67t	3
2020	Packers	14	14	201	1,104	5.5	77t	9	47	355	7.6	30	2
NFI TO	OTALS	54	42	651	3.364	5.2	77t	37	131	1.057	8.1	67t	6

AARON JONES' NFL POSTSEASON RUSHING/RECEIVING STATISTICS RECEIVING GP LG DATE TEAM GS NO. YDS. AVG. LG TD NO. YDS AVG. TD 2019 Packers 2 2 33 118 3.6 23 3 6 31 5.2 9t 1 2 2 3 6 5.2 9t 1 **NFL TOTALS** 118 3.6 23 31

SINGLE-GA	ME HIGHS: RUSHING/RECEIVING		
Rush Attempts	25 at Detroit Lions, Dec 29, 2019 23 at Minnesota Vikings, Dec 23, 2019	Longest Receptions	67t at Kansas City Chiefs, Oct 27, 2019 50 at Kansas City Chiefs, Oct 27, 2019
	1 more at 23.	Receiving TDs	2 at Kansas City Chiefs, Oct 27, 2019
Rushing Yards	168 vs. Detroit Lions, Sep 20, 2020 154 at Minnesota Vikings, Dec 23, 2019		1 vs. Atlanta Falcons, Oct 05, 2020 3 more at 1.
Longest Runs	77t vs. Philadelphia Eagles, Dec 06, 2020 75t vs. Detroit Lions, Sep 20, 2020	All-purpose yards	236 vs. Detroit Lions, Sep 20, 2020 226 at Kansas City Chiefs, Oct 27, 2019
Rushing TDs	4 at Dallas Cowboys, Oct 06, 2019 3 vs. Carolina Panthers, Nov 10, 2019	Miscellaneous Tackles Most TDs	1 at Minnesota Vikings, Dec 23, 2019 4 at Dallas Cowboys, Oct 06, 2019
Receptions	7 at Kansas City Chiefs, Oct 27, 2019 7 at Dallas Cowboys, Oct 06, 2019		3 vs. Detroit Lions, Sep 20, 2020 1 more at 3.
Receiving Yards	159 at Kansas City Chiefs, Oct 27, 2019 75 at Dallas Cowboys, Oct 06, 2019		

100-YARD RECEIVING GAMES (1): REGULAR SEASON

NO.

	PD PUSHING GAN					
100-YA	ND NOOTHING CAN	IES (11): REGULA	R SEASON			
DATE	TEAM	ATT.	YDS.	AVG.	LG	TD
10/08/17	at Cowboys	19	125	6.6	22	1
10/22/17	SAINTS	17	131	7.7	46t	1
11/11/18	DOLPHINS	15	145	9.7	67	2
09/15/19	VIKINGS	23	116	5.0	15	1
10/06/19	at Cowboys	19	107	5.6	18t	4
12/08/19	WASHINGTON	16	134	8.4	42	1
12/23/19	at Vikings	23	154	6.7	56t	2
12/29/19	at Lions	25	100	4.0	14	0
09/20/20	LIONS	18	168	9.3	75t	2
12/06/20	EAGLES	15	130	8.7	77t	1
12/19/20	PANTHERS	20	145	7.3	46	1

AVG.

				RUS	HING		Ì		REC	EIVING				
DATE	OPPONENT	P/S	NO.	YDS.	AVG.	LG	TD	NO.	YDS.	AVG.	LG	TD	W/L	SCORE
09/13	at Vikings	S	16	66	4.1	15	1	4	10	2.5	6	0	W	43-34
09/20	Lions	S	18	168	9.3	75t	2	4	68	17.0	30	1	W	42-21
09/27	at Saints	S	16	69	4.3	19	1	2	17	8.5	12	0	W	37-30
10/05	Falcons	S	15	71	4.7	23	0	5	40	8.0	23	1	W	30-16
10/18	at Buccaneers	S	10	15	1.5	7	1	3	26	8.7	20	0	L	10-38
10/25	at Texans					GAME I	NACTIV	/E/INJUR	Υ				W	35-20
11/01	Vikings					GAME I	NACTIV	/E/INJUR	Υ				L	22-28
11/05	at 49ers	S	15	58	3.9	11	0	5	21	4.2	15	0	W	34-17
11/15	Jaguars	S	13	46	3.5	20	0	5	49	9.8	14	0	W	24-20
11/22	at Colts	S	10	41	4.1	15	1	4	30	7.5	14	0	L	31-34+
11/29	Bears	S	17	90	5.3	16	0	1	0	0.0	0	0	W	41-25
12/06	Eagles	S	15	130	8.7	77t	1	3	18	6.0	9	0	W	30-16
12/13	at Lions	S	15	69	4.6	11	0	2	6	3.0	7	0	W	31-24
12/19	Panthers	S	20	145	7.3	46	1	3	13	4.3	9	0	W	24-16
12/27	Titans	S	10	94	9.4	59	0	2	14	7.0	9	0	W	40-14
01/03	at Bears	S	11	42	3.8	10	1	4	43	10.8	17	0	W	35-16
2020 T	OTALS	14-14	201	1,104	5.5	77t	9	47	355	7.6	30	2	13-3	

^{+ -} Overtime

Ht: 6-3 | Wt: 288 | Born: September 26, 1996 | NFL Games Played/Started: 29/9 | Acquired: D5-19

AT A GLANCE ...

- » Last name is pronounced kee-kee.
- Played in 14 games as a rookie and posted 11 tackles (seven solo) and a QB pressure. Also saw action in both playoff contests and recorded three tackles (all solo), including a tackle for a loss
- Moved into the starting lineup early in his sophomore campaign and went on to start the final 35 games of his career. Did not miss a game at Texas A&M, appearing in all 52 contests from 2015-18.
- » Started all 13 games for the Aggies as a senior in 2018 and led the team with a career-high seven sacks. Ranked No. 2 on the team with a career-best 11 tackles for a loss
- Earned all-state honors as a senior at George Ranch High School in Richmond, Texas, after recording 60 tackles, 10 tackles for a loss and five sacks

2020 SEASON: Played in 15 games with nine starts, recording 22 tackles (12 solo), four sacks, three tackles for a loss, eight quarterback hits, one forced fumble and two passes .Was inactive in defensed...Tied for No. 3 on the team in sacks. Week 17 (concussion)... At Minnesota (Sept. 13): Made his first NFL start, appearing on 29 snaps on defense and three snaps on special teams... Vs. Detroit (Sept. 20): Started and played on 35 special teams...Vs. Detroit (Sept. 20): Started and played on 35 defensive snaps and three special teams snaps, making two tackles (both solo). Late in the first quarter, shed T Tyrell (rosby's blook to drop RB Adrian Peterson for no gain. Stod up G Oday Aboushi early in the third quarter to again stop Peterson for no gain...At New Orleans (Sept. 27): Played on 28 snaps on defense and seven on special teams, recording two tackles (both solo), one tackle for a loss, one pass defensed, one forced fumble and a team-leading two sacks. Early in the second quarter, ran a stunt with LB Rashan Gary to beat G Andrus Peat and strip-sack. QB Drew Brees, the first sack and first forced fumble of his NFL

career. Late in the second guarter, got past Peat for a second time to drop Brees for a 7-yard sack on first down. Four plays later, got a hand up to deflect a pass from Brees over the middle and record the first pass defensed of his career... Vs. Atlanta (Oct. 5): Started and appeared on 35 defensive snaps, making three tackles (all solo). Also played three snaps on special teams. At Tampa Bay (Oct. 18): Started and recorded a career-high stackles (all assisted) while appearing on 37 defensive plays. Also appeared on eight plays on special teams... At Houston (Oct. 25): Recorded one assisted tackle while appearing on 30 defensive snaps. Also played eight snaps on special teams...Vs. Minnesota (Nov. 1): Started and played 16 snaps on defense and five snaps on special teams...At San Francisco (Nov. 5): Started and appeared on 33 defensive snaps, recording an assisted tackle and a QB hit. Also played five snaps on special teams... Vs. Jacksonville (Nov. 15): Started and played 14 defensive snaps and 10 special teams snaps...At Indianapolis (Nov. 22): Made two tackles (both solo) while appearing on 31 defensive snaps. Also played nine snaps on special teams...**Vs. Chicago (Nov.** 29): Saw action on 19 plays on defense and three plays on special teams...Vs. Philadelphia (Dec. 6): Finished with four tackles (three solo), two QB hits, a career-high two tackles for a loss and à team-leading two sacks, registering his second multi-sack game a tealineauing two sakes, registering in second inflant assessment of the season. Late in the first quarter, blew by G Jason Peters to take down QB Carson Wentz on third-and-long, forcing a punt. On Philadelphia's last drive of the first half, again beat Peters up the middle to drop Wentz for a 6-yard sack...At Detroit (Dec. 13): Started and played 36 defensive snaps, recording a QB hit and a pass defensed. Also got in on four special teams plays... Vs. Carolina (Dec. 19): Played 24 snaps on defense, registering two quarterback hits. Also got in on nine special teams plays... Vs. Tennessee (Dec. 27): Started and played 25 snaps, registering an assisted tackle. Also played 10 snaps on special teams...At Chicago (Jan. 3): Inactive (concussion).

KINGSLEY KEKE'S NFL REGULAR SEASON DEFENSIVE STATISTICS

							CONCE														•				
DATE	TEAM	GP GS	TK	S	Α	TFL	YDS	SK	YDS	QBH	NO	YDS	LG	TD	PD	FF	FR	YDS	TK	S	Α	FF	FR	S	Α
2019	Packers	14 (11	7	4	0	0	0.0	0.0	1	0	0	0	0	0	0	0	0	0	0	0	0	0	0	0
2020	Packers	15 9	22	12	10	3	21	4.0	27.0	8	0	0	0	0	2	1	0	0	0	0	0	0	0	0	0
NFL TO	OTALS	29 9	33	19	14	3	21	4.0	27.0	9	0	0	0	0	2	1	0	0	0	0	0	0	0	0	0

KINGSLEY KEKE'S NFL POSTSEASON DEFENSIVE STATISTICS

							T	ACKL	ES			IN	TERC	EPT	ION	S	0.	. FU	MB			ST			MI	SC
DATE	TEAM	GP	GS	TK	S	Α	TFL	YDS	SK	YDS	QBH	NO	YDS	LG	TD	PD	FF	FR								
2019	Packers	2	0	3	3	0	1	1	0.0	0.0	0	0	0													
NFL TO	OTALS	2	0	3	3	0	- 1	1	0.0	0.0	0	0	0	0	0	0	0	0	0	0	0	0	0	0	0	0

SINGLE-GAME HIGHS: DEFENSIVE

Total Tackles 6 at Tampa Bay Buccaneers, Oct 18, 2020

4 vs. Philadelphia Eagles, Dec 06, 2020

1 more at 4

Sacks 2.0 vs. Philadelphia Eagles, Dec 06, 2020

2.0 at New Orleans Saints, Sep 27, 2020

Passes Defensed 1 at Detroit Lions, Dec 13, 2020

1 at New Orleans Saints, Sep 27, 2020

Forced Fumbles Tackles For Loss

1 at New Orleans Saints, Sep 27, 2020

2 vs. Philadelphia Eagles, Dec 06, 2020 1 at New Orleans Saints, Sep 27, 2020

2020 GREEN BAY PACKERS

					T/	ACKLE	ES			INT	TERC	EPT	ION	S	0.	FUM	IB		\$ 1	Ī		MIS	C		
DATE	OPPONENT	P/S	TK	S	A SK	YDS	TFL	YDS (QBH	NO	YDS	LG	TD	PD	FF	FR Y	DS	TK	S A	FF I	FR	S	Α	W/L	SCORE
09/13	at Vikings	S	0	0	0.0	0.0	0	0	0	0	0	0	0	0	0	0	0	0	0 0	0	0	0	0	W	43-34
09/20	Lions	S	2	2	0.0	0.0	0	0	0	0	0	0	0	0	0	0	0	0	0 0	0	0	0	0	W	42-21
09/27	at Saints	Р	2	2	0 2.0	13.0	1	7	2	0	0	0	0	1	1	0	0	0	0 0	0	0	0	0	W	37-30
10/05	Falcons	S	3	3	0.0	0.0	0	0	0	0	0	0	0	0	0	0	0	0	0 0	0	0	0	0	W	30-16
10/18	at Buccaneers	S	6	0	6 0.0	0.0	0	0	0	0	0	0	0	0	0	0	0	0	0 0	0	0	0	0	L	10-38
10/25	at Texans	Р	1	0	1 0.0	0.0	0	0	0	0	0	0	0	0	0	0	0	0	0 0	0	0	0	0	W	35-20
11/01	Vikings	S	0	0	0.0	0.0	0	0	0	0	0	0	0	0	0	0	0	0	0 0	0	0	0	0	L	22-28
11/05	at 49ers	S	1	0	1 0.0	0.0	0	0	1	0	0	0	0	0	0	0	0	0	0 0	0	0	0	0	W	34-17
11/15	Jaguars	S	0	0	0.0	0.0	0	0	0	0	0	0	0	0	0	0	0	0	0 0	0	0	0	0	W	24-20
11/22	at Colts	Р	2	2	0.0	0.0	0	0	0	0	0	0	0	0	0	0	0	0	0 0	0	0	0	0	L	31-34+
11/29	Bears	Р	0	0	0.0	0.0	0	0	0	0	0	0	0	0	0	0	0	0	0 0	0	0	0	0	W	41-25
12/06	Eagles	Р	4	3	1 2.0	14.0	2	14	2	0	0	0	0	0	0	0	0	0	0 0	0	0	0	0	W	30-16
12/13	at Lions	S	0	0	0.0	0.0	0	0	1	0	0	0	0	1	0	0	0	0	0 0	0	0	0	0	W	31-24
12/19	Panthers	Р	0	0	0.0	0.0	0	0	2	0	0	0	0	0	0	0	0	0	0 0	0	0	0	0	W	24-16
12/27	Titans	S	1	0	1 0.0	0.0	0	0	0	0	0	0	0	0	0	0	0	0	0 0	0	0	0	0	W	40-14
01/03	at Bears								GAI	/IE I	NACT	IVE	/IN.	JUF	RΥ									W	35-16
2020 T	OTALS	15-9	22	12	10 4.0	27.0	3	21	8	0	0	0	0	2	1	0	0	0	0 0	0	0	0	0	13-3	

^{+ -} Overtime

Ht: 6-3 | Wt: 200 | Born: May 5, 1995 | NFL Games Played/Started: 41/36 | Acquired: D2a-17

AT A GLANCE ...

- » Among NFL cornerbacks who played 500-plus snaps during the 2020 regular season, was targeted the sixth-fewest times (51) and had the eighth-fewest burns with 32 (occurs when a targeted defensive player allows a completed pass), according to Sportradar.
- » Appeared in 15 games with 14 starts in 2019 and posted career highs across the board with 59 tackles (45 solo), a sack, a teamleading five interceptions (tied for No. 4 in the NFL) and 18 passes defensed (No. 2 on the team).
- » In 2018, started all six games he appeared in during a season shortened by groin and hamstring injuries. Recorded 22 tackles (16 solo), a tackle for a loss, an interception, a fumble recovery and a pass defensed.
- » Appeared in nine games with five starts as a rookie in 2017, registering 31 tackles (23 solo), a tackle for a loss and eight passes defensed before being placed on injured reserve (shoulder) on Dec. 6
- » Played in all 48 games with 35 starts in his four seasons at Washington and registered 165 tackles (107 sol), 8½ tackles for a loss, six interceptions, 28 passes defensed, two forced fumbles and two fumble recoveries. Earned honorable mention All-Pacific-12 recognition as a lunior and senior.
- » Started all 14 games at cornerback as a senior in 2016 as he helped the Huskies to their first conference title since 2000 and their first College Football Playoff berth.
- Won the Tyee Sports Council Community Service Award at the team's postseason banquet and was an honorable mention Academic All-Pac-12 selection in 2016.

2020 SEASON: Started 11 games and missed five due to injury (quadricep)...Finished with 57 tackles (second most of his career), 45 solo tackles (tied career high from 2019), five passes

defensed, a QB hit, a forced fumble and a fumble recovery...At Minnesota (Sept. 13): Tied for No. 2 on the team with four solo tackles as part of a five-tackle performance and played in 51 of 52 defensive snaps, the third most on the defense and a game high defensive snaps, the third most on the defense and a game high for the secondary...Vs. Detroit (Sept. 20): Played 53 snaps and tied for No. 2 on the team with four tackles (three solo)...At New Orleans (Sept. 27): Saw action on all 61 defensive snaps, registering four tackles (three solo)...Vs. Atlanta (Oct. 5): Saw action on 30 plays and registered three tackles (two solo) before a quadricep injury ended his day after halftime...At Tampa Bay (Oct. 18): Inactive (quadricep)...At Houston (Oct. 25): Inactive (quadricep)...At (Quadricep)...At San Francisco (Nov. 5): Inactive (quadricep)...At Indianapolis (Nov. 22): Played on all 84 defensive snaps, finishing tied for No. 3 on the team with a season-high seven tackles (five solo). Vs. Chicano team with a season-high seven tackles (five solo)... Vs. Chicago (Nov. 29): Played on 66 of a possible 68 defensive snaps and posted four tackles (three solo) and a season-best three passes defensed. Vs. Philadelphia (Dec. 6): Started and played 59 of 62 snaps, finishing with five tackles (all solo). At Detroit (Dec. 13): Finished No. 3 on the team with five tackles (all solo) while playing 66 of 68 possible defensive snaps...Vs. Carolina (Dec. 19): Played all 69 snaps and finished with six tackles (all solo) and for the first time in this carear formed a furnhel and recovered and for the first time in his career forced a fumble and recovered and for the first time in his career forced a fumble and recovered a fumble in the same game. Midway through the second quarter, Carolina was at the GB 1-yard line and LB Krys Barnes forced a fumble on a diving Teddy Bridgewater that King recovered at the 5-yard line and returned 48 yards to the CAR 47-yard line. The Packers took seven plays to go the rest of the way for the TD on the state of the things of the state the ensuing drive to make it a 21-3 game...Vs. Tennessee (Dec. 27): Posted four tackles (two solo) and a QB hit...At Chicago (Jan. 3): Played all but one defensive snap and tied for No. 2 on the team with a career-high 10 tackles (seven solo) while also posting two passes defensed. In the second quarter, broke up a pass on second-and-14 and then tackled RB David Montgomery after a 5-yard gain on third down, forcing a punt.

REGULAR SEASON COMPARISON: DEFENSIVE - LOS ANGELES RAMS

			1	TACKLES								N	VIISC	
DATE OPP	W/L	GP/GS	TOT	SOLO	ASST	SACK	YDS.	INT	TFL	PD	QBH	TD	FF	FR
10/28/18 GB @ LA	L	S	3	2	1	0.0	0	0	0	1	0	0	0	0
TOTALS	0/1	1/1	3	2	1	0.0	0	0	0	1	0	0	0	0

KEVI	IN KING'	S NFL REG	GUL	AR	SE/	S	і ис	DEFI	ENS	SIVE	ST	ATI	STI	cs											ĺ	
							TAC	KLES				IN	TERC	EPT	ION	S	0.	FU	MB			ST			MI	SC
DATE	TEAM	GP	GS	TK	S	Α	TFL	YDS	SK	YDS	QBH	NO	YDS	LG	TD	PD	FF	FR	YDS	TK	S	Α	FF	FR	S	Α
2017	Packers	9	5	31	23	8	1	4	0.0	0.0	0	0	0	0	0	8	0	0	0	1	1	0	0	0	0	0
2018	Packers	6	6	22	16	6	1	2	0.0	0.0	0	1	0	0	0	3	0	1	0	1	1	0	0	0	0	0
2019	Packers	15	14	59	45	14	4	4	1.0	2.0	0	5	54	39	0	17	1	0	0	0	0	0	0	0	0	0
2020	Packers	11	11	57	45	12	0	0	0.0	0.0	1	0	0	0	0	5	1	1	48	0	0	0	0	0	0	0
NFL TO	OTALS	41	36	169	129	40	6	10	1.0	2.0	1	6	54	39	0	33	2	2	48	2	2	0	0	0	0	0

KEV	IN KING'	S NFL POST	SE	١S	0	N DE	FEN	SIV	E S	TATI	ST	ICS													
						1	ACKL	ES			IN	ITERO	EPT	ION	S	0.	. FU	MB			ST			MI	SC
DATE	TEAM	GP (GS T	K	S	TFL	YDS	SK	YDS	QBH	NO	YDS	LG	TD	PD	FF	FR	YDS	TK	S	Α	FF	FR	S	Α
2019	Packers	2	2	7	5 2	0	0	0.0	0.0	0	0	0	0	0	3	0	0	0	0	0	0	0	0	0	0
NFL T	OTALS	2	2	7	5 2	2 0	0	0.0	0.0	0	0	0	0	0	3	0	0	0	0	0	0	0	0	0	0

SINGLE-GAME HIGHS: DEFENSIVE

Total Tackles 10 at Chicago Bears, Jan 03, 2021

8 vs. Denver Broncos, Sep 22, 2019 ...1 more at 8.

1.0 at Chicago Bears, Sep 05, 2019 4 vs. Philadelphia Eagles. Sep 26, 2019 Sacks Passes Defensed 3 vs. Chicago Bears, Nov 29, 2020

...1 more at 3. 1 vs. Carolina Panthers, Dec 19, 2020 Forced Fumbles

1 at Dallas Cowboys, Oct 06, 2019 Fumble Recoveries

1 vs. Carolina Panthers, Dec 19, 2020 1 vs. San Francisco 49ers, Oct 15, 2018

1 at Minnesota Vikings, Dec 23, 2019 Tackles For Loss

1 vs. Carolina Panthers, Nov 10, 2019 ...4 more at 1.

Interceptions 1 at Minnesota Vikings, Dec 23, 2019

1 at New York Giants, Dec 01, 2019

...4 more at 1.

Interception Return Yards 39 at Minnesota Vikings, Dec 23, 2019

15 at Dallas Cowboys, Oct 06, 2019 1 vs. San Francisco 49ers, Oct 15, 2018 Special Teams Tackles 1 vs. Chicago Bears, Sep 28, 2017

						TA	CKLE	S			INT	ERC	EPT	ION	S	0.	FUI	VIB		ST			MIS	C		
DATE	OPPONENT	P/S	TK	S	Α	SK	YDS	TFL	YDS (QBH	NO	YDS	LG	TD	PD	FF	FR۱	YDS	TK :	S A	FF	FR	S	Α	W/L	SCORE
09/13	at Vikings	S	5	4	1 (0.0	0.0	0	0	0	0	0	0	0	0	0	0	0	0	0 0	0	0	0	0	W	43-34
09/20	Lions	S	4	3	1 (0.0	0.0	0	0	0	0	0	0	0	0	0	0	0	0	0 0	0	0	0	0	W	42-21
09/27	at Saints	S	4	3	1 (0.0	0.0	0	0	0	0	0	0	0	0	0	0	0	0	0 0	0	0	0	0	W	37-30
10/05	Falcons	S	3	2	1 (0.0	0.0	0	0	0	0	0	0	0	0	0	0	0	0	0 0	0	0	0	0	W	30-16
10/18	at Buccaneers									GAI	ΛE I	NACT	IVE	/IN	JUF	RΥ									L	10-38
10/25	at Texans									GAI	ΛE I	NACT	IVE	/IN	JUF	RΥ									W	35-20
11/01	Vikings									GAI	ΛE I	NACT	IVE	/IN	JUF	RΥ									L	22-28
11/05	at 49ers									GAI	ΛE I	NACT	IVE	/IN	JUF	RΥ									W	34-17
11/15	Jaguars									GAI	ΛE I	NACT	IVE	/IN	JUF	RΥ									W	24-20
11/22	at Colts	S	7	5	2 (0.0	0.0	0	0	0	0	0	0	0	0	0	0	0	0	0 0	0	0	0	0	L	31-34+
11/29	Bears	S	4	3	1 (0.0	0.0	0	0	0	0	0	0	0	3	0	0	0	0	0 0	0	0	0	0	W	41-25
12/06	Eagles	S	5	5	0 (0.0	0.0	0	0	0	0	0	0	0	0	0	0	0	0	0 0	0	0	0	0	W	30-16
12/13	at Lions	S	5	5	0 (0.0	0.0	0	0	0	0	0	0	0	0	0	0	0	0	0 0	0	0	0	0	W	31-24
12/19	Panthers	S	6	6	0 (0.0	0.0	0	0	0	0	0	0	0	0	1	1	48	0	0 0	0	0	0	0	W	24-16
12/27	Titans	S	4	2	2 (0.0	0.0	0	0	1	0	0	0	0	0	0	0	0	0	0 0	0	0	0	0	W	40-14
01/03	at Bears	S	10	7	3 (0.0	0.0	0	0	0	0	0	0	0	2	0	0	0	0	0 0	0	0	0	0	W	35-16
2020 T	OTALS	11-11	57	45	12 (0.0	0.0	0	0	1	0	0	0	0	5	1	1	48	0	0 0	0	0	0	0	13-3	

^{+ -} Overtime

Ht: 6-2 | Wt: 235 | Born: August 31, 1992 | NFL Games Played/Started: 84/65 | Acquired: FA-20

AT A GLANCE ...

- » Played in 73 games with 54 starts for the Cleveland Browns over six seasons (2014-19) and registered 463 tackles (288 solo), 111/s sacks, two interceptions, 17 passes defensed, four forced fumbles and three fumble recoveries.
- » Voted a Browns defensive captain by teammates for three consecutive seasons (2017-19).
- » Registered the most solo tackles (171) and the second-most tackles (281) in the NFL from 2016-17 (Seattle LB Bobby Wagner, 300), according to Sportradar.
- » According to Sportradar, was the only player in the NFL to rank in the top five in the league in tackles in both 2016 and 2017.
- » Started 38 consecutive games from the beginning of his sophomore year to the end of his senior season at the University of lowa and was named defensive captain for each of his final two seasons

2020 SEASON: Started all 11 games he appeared in, recording 78 tackles (47 sollo), two sacks, two tackles for a loss, two quarterback hits, two interceptions and three passes defensed...Finished tied for No. 3 the team in total tackles...Was placed on injured reserve on Oct. 3... Activated from injured reserve; designated for return on Nov. 14...At Minnesota (Sept. 13): Logged his first start in a Green Bay uniform, leading the Packers with 12 tackles (six solo) while appearing on all 52 defensive plays. Also appeared on three plays on special teams...Vs. Detroit (Sept. 20): Started and played all 59 defensive snaps and five snaps on special teams, finishing with a team-high 12 tackles (10 solo). Marked his third career game with at least 10 solo tackles and first since notching 10 solo tackles at Pittsburgh (Jan. 1, 2017)...At New Orleans (Sept. 27): Started and played on 17 defensive snaps, recording three tackles (all solo) before exiting with a shoulder injury sustained midway through the second quarter. Also played two snaps on special

teams...Vs. Jacksonville (Nov. 15): Returned to action after missing five games, starting and leading the team with seven tackles (four solo) while playing all 64 defensive snaps. Also got in on five snaps on special teams...At Indianapolis (Nov. 22): Started and logged a team-leading 11 tackles (six solo) and his first interception since Oct. 21, 2018. Midway through the second quarter, picked off QB Phillip Rivers at the IND 37, a pass that was tipped at the line by DL Billy Winn, and registered an 8-yard return...Vs. Chicago (Nov. 29): Started and notched five tackles (two solo) and one pass defensed while playing all 68 defensive snaps. Also got in on three special teams plays. Late in the first quarter, got a hand in to break up a QB Mitchell Trubisky pass intended for TE Cole Kmet to prevent a touchdown on second-and-goal...Vs. Philadelphia (Dec. 6): Started and ded the team with seven tackles (five solo) while playing all 62 defensive snaps. Also played three snaps on special teams...At Detroit (Dec. 13): Started and registered four tackles (one solo) in 46 snaps of work on defense. Also got in on four special teams plays...Vs. Carolina (Dec. 19): Started and led the team with nine tackles (five solo) while plays 41 defensive snaps. Also saw time on five special teams plays...Vs. Tennessee (Dec. 27): Started and played 12 defensive snaps, recording one solo tackle, one sack, one tackle for a loss, one pass defensed and his second interception of the season, tying a career high. Marked the first game in his career in which he recorded both a sack and an interception. Early in the second quarter, rushed up the middle to drop QB Ryan Tannehill for a 7-yard sack, his first of the season. On the second play of the fourth quarter, intercepted a Tannehill pass intended for TE Jonnu Smith on the visiting sideline, returning it 10 yards to the GB 43...At Chicago Jan. 3): Started and made seven tackles (four solo) with one sack, one tackle for a loss and one quarterback hit while playing 35 defensive snaps. Also g

REGULAR SEASON COMPARISON: DEFENSIVE - LOS ANGELES RAMS

			1	TACKLES								ľ	MISC	
DATE OPP	W/L	GP/GS	TOT	SOLO	ASST	SACK	YDS.	INT	TFL	PD	QBH	TD	FF	FR
10/25/15 CLV @ SL	L	S	7	5	2	0.0	0	0	0	0	0	0	0	0
TOTALS	0/1	1/1	7	5	2	0.0	0	0	0	0	0	0	0	0

CHR	ISTIAN I	KIRKSEY'S	NF	L R	EGI	JLA	R S	EAS	ON	DEF	ENS	SIV	E ST	ΓΑΊ	ΓIS	TIC	cs									
							TAC	KLE	S			IN	TERC	EPT	ION	S	0.	FU	МВ			ST			MI	SC
DATE	TEAM	GP	GS	TK	S	Α	TFL	YDS	SK	YDS	QBH	NO	YDS	LG	TD	PD	FF	FR	YDS	TK	S	Α	FF	FR	S	Α
2014	Browns	16	8	75	41	34	5	15	2.0	7.0	4	0	0	0	0	2	1	0	0	6	6	0	0	0	0	0
2015	Browns	16	5	53	34	19	5	20	3.5	13.0	5	0	0	0	0	1	1	1	0	10	6	4	0	0	0	0
2016	Browns	16	16	143	93	50	11	36	2.5	16.0	7	0	0	0	0	3	0	0	0	5	3	2	0	0	0	0
2017	Browns	16	16	138	86	52	6	19	3.5	13.5	6	0	0	0	0	5	2	1	0	0	0	0	0	0	0	0
2018	Browns	7	7	43	29	14	1	3	0.0	0.0	0	2	17	13	0	5	0	1	8	0	0	0	0	0	0	0
2019	Browns	2	2	11	6	5	2	3	0.0	0.0	0	0	0	0	0	0	0	0	0	0	0	0	0	0	0	0
2020	Packers	11	11	78	47	31	2	11	2.0	11.0	2	2	18	10	0	3	0	0	0	0	0	0	0	0	0	0
NFL TO	OTALS	84	65	541	336	205	32	107	13.5	60.5	24	4	35	13	0	19	4	3	8	21	15	6	0	0	0	0

SINGLE-GAME HIGHS: DEFENSIVE

Total Tackles 17 vs. Tennessee Titans. Oct 22, 2017 16 vs. New England Patriots, Oct 09, 2016 1.0 at Chicago Bears, Jan 03, 2021

Sacks 1.0 vs. Tennessee Titans, Dec 27, 2020

...10 more at 1.0.

Passes Defensed 2 vs. Los Angeles Chargers, Oct 14, 2018 1 vs. Tennessee Titans, Dec 27, 2020

...16 more at 1. Forced Fumbles

1 vs. Jacksonville Jaguars, Nov 19, 2017 1 vs. Tennessee Titans, Oct 22, 2017

...2 more at 1. Fumble Recoveries 1 at Tampa Bay Buccaneers, Oct 21, 2018

1 at Indianapolis Colts, Sep 24, 2017

...1 more at 1.

Tackles For Loss 3 at Pittsburgh Steelers, Jan 01, 2017

2 vs. Tennessee Titans, Sep 08, 2019 ...1 more at 2.

Interceptions 1 vs. Tennessee Titans, Dec 27, 2020

1 at Indianapolis Colts, Nov 22, 2020

...2 more at 1. Interception Return Yards 13 at Tampa Bay Buccaneers, Oct 21, 2018 10 vs. Tennessee Titans, Dec 27, 2020

Special Teams Tackles

3 vs. Oakland Raiders, Sep 27, 2015 2 vs. Baltimore Ravens, Nov 30, 2015 ...2 more at 2.

					T <i>P</i>	CKLI	ES			INT	ERCE	PT	ION	S	0.	FUN	ИΒ		\$1			MIS	C		
DATE	OPPONENT	P/S	TK	S	A SK	YDS	TFL	YDS Q	ВН	NO	YDS	LG 1	TD I	PD	FF I	FR 1	'DS	TK	S A	FF I	FR	S	Α	W/L	SCORE
09/13	at Vikings	S	12	6	6 0.0	0.0	0	0	0	0	0	0	0	0	0	0	0	0	0 0	0	0	0	0	W	43-34
09/20	Lions	S	12	10	2 0.0	0.0	0	0	0	0	0	0	0	0	0	0	0	0	0 0	0	0	0	0	W	42-21
09/27	at Saints	S	3	3	0.0	0.0	0	0	0	0	0	0	0	0	0	0	0	0	0 0	0	0	0	0	W	37-30
10/05	Falcons								IN	IJU	RED I	RES	ER۱	lΕ										W	30-16
10/18	at Buccaneers								II.	IJU	RED I	RES	ER۱	lΕ										L	10-38
10/25	at Texans								IN	IJU	RED I	RES	ER۱	lΕ										W	35-20
11/01	Vikings								II.	IJU	RED I	RES	ER۱	lΕ										L	22-28
11/05	at 49ers								II.	IJU	RED I	RES	ER۱	۷E ِ										W	34-17
11/15	Jaguars	S	7	4	3 0.0	0.0	0	0	0	0	0	0	0	0	0	0	0	0	0 0	0	0	0	0	W	24-20
11/22	at Colts	S	11	6	5 0.0	0.0	0	0	0	1	8	8	0	1	0	0	0	0	0 0	0	0	0	0	L	31-34+
11/29	Bears	S	5	2	3 0.0	0.0	0	0	0	0	0	0	0	1	0	0	0	0	0 0	0	0	0	0	W	41-25
12/06	Eagles	S	7	5	2 0.0	0.0	0	0	0	0	0	0	0	0	0	0	0	0	0 0	0	0	0	0	W	30-16
12/13	at Lions	S	4	1	3 0.0	0.0	0	0	0	0	0	0	0	0	0	0	0	0	0 0	0	0	0	0	W	31-24
12/19	Panthers	S	9	5	4 0.0	0.0	0	0	0	0	0	0	0	0	0	0	0	0	0 0	0	0	0	0	W	24-16
12/27	Titans	S	1	1	0 1.0	7.0	1	7	1	1	10	10	0	1	0	0	0	0	0 0	0	0	0	0	W	40-14
01/03	at Bears	S	7	4	3 1.0	4.0	1	4	1	0	0	0	0	0	0	0	0	0	0 0	0	0	0	0	W	35-16
2020 T	OTALS	11-11	78	47	31 2.0	11.0	2	11	2	2	18	10	0	3	0	0	0	0	0 0	0	0	0	0	13-3	

^{+ -} Overtime

Ht: 6-3 | Wt: 313 | Born: November 4, 1994 | NFL Games Played/Started: 43/18 | Acquired: FA-18

AT A GLANCE ...

- » Appeared in all 16 games with 10 starts in 2019 and registered 36 tackles (19 solo), 1½ sacks, a forced fumble, a fumble recovery, a QB hit and three QB pressures. Also started both postseason contests and led the defensive line with seven tackles (four solo).
- Started his rookie season on Green Bay's practice squad before being signed to the active roster on Oct. 6. Played in the final 12 games in 2018 with his five starts coming in the final six weeks of the season, posting 35 tackles (21 solo), a tackle for a loss, four QB pressures and two QB his:
- » Played in 40 games over four seasons at Northwestern, starting the final 39 contests for the Wildcats. Racked up 101 tackles (46 solo), 18½ tackles for a loss, 3½ sacks, three passes defensed and two forced fumbles.
- » Started all 13 games at DT as a senior, serving as a captain and earning honorable mention All-Big Ten recognition as he helped the Wildcats rank No. 9 in the NCAA in run defense (107.7 ypg).

2020 SEASON: Played in 15 games with three starts, recording 23 tackles (eight solo) and one pass defensed...Was inactive for one contest (shoulder)...At Minnesota (Sept. 13): Played 23 snaps on defense and 10 snaps on special teams...Vs. Detroit (Sept. 20): Made his first start of the season, seeing action on 33 plays on defense and 11 plays on special teams...At New Orleans (Sept. 27): Started and recorded two tackles (both assisted)

while appearing on 29 defensive snaps and 13 snaps on special teams....vs. Atlanta (Oct. 5): Started and registered four tackles (one solo) while playing 35 defensive snaps. Also played seven snaps on special teams...At Tampa Bay (Oct. 18): Appeared on exiting with a shoulder injury...At Houston (Oct. 25): Inactive (shoulder)...vs. Minnesota (Nov. 1): Posted four tackles (two solo) on 27 defensive snaps. Also played seven snaps on special teams snaps. Also got in on 11 plays on special teams...Vs. Jacksonville (Nov. 15): Recorded two tackles (one solo) while appearing on 22 defensive snaps. Also got in on 11 plays on special teams...Vs. Jacksonville (Nov. 15): Recorded two assisted tackles while playing 22 plays on defense. Also got in on 13 special teams snaps...At Indianapolis (Nov. 22): Posted two tackles (one solo) and a pass defensed while appearing on 38 plays. Also got in on 13 special teams plays....Vs. Chicago (Nov. 29): Saw time on 17 defensive plays and nine plays on special teams snaps...At Detroit (Dec. 13): Got in on 19 defensive plays making two tackles (both assisted). Also played on ine special teams snaps...Vs. Carolina (Dec. 19): Played 21 defensive snaps, recording one assisted hackle. Also played seven snaps on special teams snaps...Vs. Carolina (Dec. 21): Made two tackles (both solo) while playing 20 defensive snaps. Also got in on nine special teams plays....At Chicago (Jan. 3): Appeared on 24 defensive plays, making an assisted tackle. Also played nine snaps on special teams.

REGULAR SEASON COMPARISON: DEFENSIVE - LOS ANGELES RAMS

			1	TACKLES								N	/IISC	
DATE OPP	W/L	GP/GS	TOT	SOLO	ASST	SACK	YDS.	INT	TFL	PD	QBH	TD	FF	FR
10/28/18 GB @ LA	L	Р	0	0	0	0.0	0	0	0	0	1	0	0	0
TOTALS	0/1	1/0	0	0	0	0.0	0	0	0	0	1	0	0	0

TYLE	ER LANC	ASTER'S NFL	RE	Gl	JL/	AR S	SEAS	108	I DE	FEN	SIV	E S	ΓA	ΓIS	TIC	s									
						TA	CKLE	S			IN	TERC	EPT	ION	S	0.	. FU	MB			ST			MI	SC
DATE	TEAM	GP GS	TK	S	Α	TFL	YDS	SK	YDS	QBH	NO	YDS	LG	TD	PD	FF	FR	YDS	TK	S	Α	FF	FR	S	Α
2018	Packers	12 5	33	21	12	2	4	0.0	0.0	2	0	0	0	0	0	0	0	0	0	0	0	0	0	0	0
2019	Packers	16 10	36	19	17	4	9	1.5	9.0	1	0	0	0	0	0	1	1	0	0	0	0	0	0	0	0
2020	Packers	15 3	23	8	15	0	0	0.0	0.0	0	0	0	0	0	1	0	0	0	0	0	0	0	0	0	0
NFL T	OTALS	43 18	92	48	44	6	13	1.5	9.0	3	0	0	0	0	1	1	1	0	0	0	0	0	0	0	0

TYLE	ER LANC	ASTER'S N	NFL	PC	S	TS	EA:	SON	DE	FEN	SIVI	E S'	TAT	IST	ICS	5										
							T	ACKL	ES.			IN	ITERO	EPT	ION	8	0.	. FU	МВ			ST			MI	SC
DATE	TEAM	GP	GS	TK	S	Α	TFL	YDS	SK	YDS	QBH	NO	YDS	LG	TD	PD	FF	FR	YDS	TK	S	Α	FF	FR	S	Α
2019	Packers	2	2	7	4	3	0	0	0.0	0.0	0	0	0	0	0	0	0	0	0	0	0	0	0	0	0	0
NFL T	OTALS	2	2	7	4	3	0	0	0.0	0.0	0	0	0	0	0	0	0	0	0	0	0	0	0	0	0	0

SINGLE-GAME HIGHS: DEFENSIVE

 Total Tackles
 10 at Chicago Bears, Dec 16, 2018

 Sacks
 1.0 vs. Carolina Panthers, Nov 10, 2019

 0.5 at Los Angeles Chargers, Nov 03, 2019

 Passes Defensed
 1 at Indianaoolis Colts. Nov 22, 2020

Forced Fumbles
Fumble Recoveries
Tackles For Loss

1 at Kansas City Chiefs, Oct 27, 2019 1 at Kansas City Chiefs, Oct 27, 2019 1 vs. Washington, Dec 08, 2019 1 vs. Carolina Panthers. Nov 10, 2019

...4 more at 1

				T/	ACKL	.ES		1	NTI	ERCE	PT	ION	S	0.	FUM	IB	S	ſ		MIS	C		
DATE	OPPONENT	P/S	TK S	A SK	YDS	TFL '	YDS QI	BH N	0 Y	'DS I	G	TD	PD	FF	FR Y	DS	TK S A	FF	FR	S	Α	W/L	SCORE
09/13	at Vikings	Р	0 0	0.0	0.0	0	0	0	0	0	0	0	0	0	0	0	000	0	0	0	0	W	43-34
09/20	Lions	S	0 0	0.0	0.0	0	0	0	0	0	0	0	0	0	0	0	000	0	0	0	0	W	42-21
09/27	at Saints	S	2 0	2 0.0	0.0	0	0	0	0	0	0	0	0	0	0	0	000	0	0	0	0	W	37-30
10/05	Falcons	S	4 1	3 0.0	0.0	0	0	0	0	0	0	0	0	0	0	0	000	0	0	0	0	W	30-16
10/18	at Buccaneers	Р	0 0	0.0	0.0	0	0	0	0	0	0	0	0	0	0	0	000	0	0	0	0	L	10-38
10/25	at Texans							GAM	IE II	NACT	IVE	/IN	JU	RY								W	35-20
11/01	Vikings	Р	4 2	2 0.0	0.0	0	0	0	0	0	0	0	0	0	0	0	000	0	0	0	0	L	22-28
11/05	at 49ers	Р	2 1	1 0.0	0.0	0	0	0	0	0	0	0	0	0	0	0	000	0	0	0	0	W	34-17
11/15	Jaguars	Р	2 0	2 0.0	0.0	0	0	0	0	0	0	0	0	0	0	0	000	0	0	0	0	W	24-20
11/22	at Colts	Р	2 1	1 0.0	0.0	0	0	0	0	0	0	0	1	0	0	0	000	0	0	0	0	L	31-34+
11/29	Bears	Р	0.0	0.0	0.0	0	0	0	0	0	0	0	0	0	0	0	000	0	0	0	0	W	41-25
12/06	Eagles	Р	11	0.0	0.0	0	0	0	0	0	0	0	0	0	0	0	000	0	0	0	0	W	30-16
12/13	at Lions	Р	2 0	2 0.0	0.0	0	0	0	0	0	0	0	0	0	0	0	000	0	0	0	0	W	31-24
12/19	Panthers	Р	10	1 0.0	0.0	0	0	0	0	0	0	0	0	0	0	0	000	0	0	0	0	W	24-16
12/27	Titans	Р	2 2	0.0	0.0	0	0	0	0	0	0	0	0	0	0	0	000	0	0	0	0	W	40-14
01/03	at Bears	Р	10	1 0.0	0.0	0	0	0	0	0	0	0	0	0	0	0	000	0	0	0	0	W	35-16
2020 T	OTALS	15-3	23 8	15 0.0	0.0	0	0	0	0	0	0	0	1	0	0	0	000	0	0	0	0	13-3	

^{+ -} Overtime

Ht: 6-5 | Wt: 227 | Born: December 11, 1995 | NFL Games Played/Started: 27/12 | Acquired: FA-18 (PS-Jax.)

AT A GLANCE ...

- » Played in all 16 games with three starts in 2019 and caught 35 passes for 477 yards (13.6 avg.) and three TDs, with all of his receptions coming in the final 11 contests.
- Ranked No. 2 on the team in receiving yards and was tied for No. 3 on the team with seven tackles on special teams last season.
- Registered the first 100-yard receiving game of his career in a victory at the N.Y. Giants in Week 13, pacing the team with a
- career-high 103 yards and a TD on three receptions (34.3 avg.) » Entered the NFL as an undrafted free agent with the Jacksonville Jaguars in May 2018, spending the first 15 weeks of that season on Jacksonville's practice squad before being signed to Green Bay's active roster on Dec. 18, 2018.
- » Appeared in 48 games with 45 starts at lowa State and finished his career as the school's all-time leader in receptions (241), receiving yards (3,360) and 100-yard receiving games (12)
- Became the only player in school history to post 40-plus-receptions and 500-plus receiving yards in four consecutive seasons (2014-17)

2020 SEASON: Appeared in 10 games with nine starts and registered 33 receptions for 451 yards (13.7 avg.) and three TDs...Had 218 yards on nine catches (24.2 avg.) on third down, with all nine receptions picking up first downs...Also had two carries for 17 yards (8.5 avg.)...Was placed on injured reserve (core) on 0ct. 3 and was sidelined for six games (Week 4, Weeks 6-10)...At Minnesota (Sept. 13): Started and played 68 of 78 o-10)...At minimesota (sept. 15). State and played of 0.70 snaps, hauling in four passes for 63 yards (15.8 avg.) and a TD. Early in the fourth quarter, caught a pass down the middle for 38 yards down to the Minnesota 5 on third-and-7. Two plays later, caught a 4-yard TD pass from QB Aaron Rodgers with CB Mike Hughes in tight coverage. Added a 19-yard pickup on an end-

around run late in the first quarter down to the Minnesota 25...**Vs. Detroit (Sept. 20)**: Started and played 61 of 73 snaps, posting three receptions for 45 yards (15.0 avg.), highlighted by a 25-yard gain on a crossing route in the third quarter...At New 25-yard gain on a crossing route in the third quarter...Al New Orleans (Sept. 27): Started and played 59 of 62 snaps, posting a career-high six receptions for a career-best 146 yards (24.3 avg.) and a TD. His 146 receiving yards were the most by a Packer that entered the league as an undrafted player in the Common Draft Era (since 1966). Early in the second quarter, got behind CB Marshon Lattimore to make a diving catch at the New Orleans 2 for a career-long 48-yard catch. Two plays later, scored on a 5-yard TD reception. On the opening drive of the third quarter on a third-and-10, found an opening down the seam for a career-long 72-yard catch to the New Orleans 3, getting past CB P.J. Williams to make the catch near the 30 before taking it down to the 3...At Indianapolis (Nov. 22): Returned to action after missing six Indianapolis (Nov. 22): Returned to action after missing six contests due to injury, appearing on 36 snaps and catching two passes for 18 yards (9.0 avg)...Vs. Chicago (Nov. 29): Started and played 33 snaps, hauling in four passes for 23 yards (5.8 avg.), including a 2-yard TD grab with 4:34 remaining in the first half...Vs. Philadelphia (Dec. 6): Started and played 42 of 61 snaps, hauling in three receptions for 50 yards (16.7 avg.), including a 31-yard grab on a third-and-3 in the third quarter to the Philadelphia 19. At Detroit (Dec. 13): Started and played 46 including a 31-yard grab on a third-and-3 in the third quarter to the Philadelphia 19. At Detroit (Dec. 13): Started and played 46 snaps, hauling in two passes for 19 yards (9.5 avg.)...Vs. Carolina (Dec. 19): Started and played 46 of 62 snaps, posting five receptions for 56 yards (11.2 avg.). Had a key third-down reception in the fourth quarter, picking up 22 yards on third-and-7 on a drive that would be capped off by a 51-yard Mason Crosby field goal to give the Packers a 24-13 lead with 3:44 of yards 19. Started and alvayed 41 of yards 19. Started and yards 41 of yards 19. Started 20. Start remaining... Vs. Tennessee (Dec. 27): Started and played 41 of 66 snaps, hauling in two passes for 14 yards (7.0 avg.)...At Chicago (Jan. 3): Started and played 36 of 46 snaps, posting two receptions for 17 yards (8.5 avg.).

ALLEN LAZARD'S NFL REGULAR SEASON RECEIVING STATISTICS

						RECEIVING		
DATE	TEAM	GP	GS	NO.	YDS.	AVG.	LG	TD
2018	Packers	1	0	1	7	7.0	7	0
2019	Packers	16	3	35	477	13.6	43	3
2020	Packers	10	9	33	451	13.7	72	3
NFL TO	OTALS	27	12	69	935	13.6	72	6

ALLEN LAZARD'S NFL POSTSEASON RECEIVING STATISTICS

						RECEIVING		
DATE	TEAM	GP	GS	NO.	YDS.	AVG.	LG	TD
2019	Packers	2	2	3	36	12.0	19	0
NFL TO	OTALS	2	2	3	36	12.0	19	0

SINGLE-GAME HIGHS: RUSHING/RECEIVING

Rush Attempts 1 at New Orleans Saints, Sep 27, 2020 1 at Minnesota Vikings, Sep 13, 2020

...1 more at 1

21 at San Francisco 49ers, Nov 24, 2019 **Rushing Yards** 19 at Minnesota Vikings, Sep 13, 2020

21 at San Francisco 49ers, Nov 24, 2019 19 at Minnesota Vikings, Sep 13, 2020 6 at New Orleans Saints, Sep 27, 2020

Recentions 5 vs. Carolina Panthers, Dec 19, 2020 ..2 more at 5

Receiving Yards 146 at New Orleans Saints, Sep 27, 2020

103 at New York Giants, Dec 01, 2019

Longest Receptions

Most TDs

72 at New Orleans Saints, Sep 27, 2020 48 at New Orleans Saints, Sep 27, 2020 Receiving TDs 1 vs. Chicago Bears, Nov 29, 2020 1 at New Orleans Saints, Sep 27, 2020

.4 more at 1.

144 at New Orleans Saints, Sep 27, 2020 All-purpose vards 103 at New York Giants, Dec 01, 2019 Special Teams Tackles 2 at New York Giants, Dec 01, 2019

1 vs. Carolina Panthers, Nov 10, 2019 ...3 more at 1.

1 vs. Chicago Bears, Nov 29, 2020 1 at New Orleans Saints, Sep 27, 2020

...4 more at 1.

Longest Runs

100-YARD RECEIVING GAMES (2): REGULAR SEASON

DATE	TEAM	NO.	YDS.	AVG.	LG	TD
12/01/19	at Giants	3	103	34.3	43	1
09/27/20	at Sainte	6	146	24.3	72	1

				REC	EIVING				RU	SHING				
DATE	OPPONENT	P/S	NO.	YDS.	AVG.	LG	TD	NO.	YDS.	AVG.	LG	TD	W/L	SCORE
09/13	at Vikings	S	4	63	15.8	38	1	1	19	19.0	19	0	W	43-34
09/20	Lions	S	3	45	15.0	25	0	0	0	0.0	0	0	W	42-21
09/27	at Saints	S	6	146	24.3	72	1	1	-2	-2.0	-2	0	W	37-30
10/05	Falcons					INJU	JRED R	RESERVE					W	30-16
10/18	at Buccaneers					INJU	JRED R	RESERVE					L	10-38
10/25	at Texans					INJU	JRED R	RESERVE					W	35-20
11/01	Vikings					INJU	JRED R	ESERVE					L	22-28
11/05	at 49ers					INJU	JRED R	RESERVE					W	34-17
11/15	Jaguars					INJU	JRED R	RESERVE					W	24-20
11/22	at Colts	Р	2	18	9.0	10	0	0	0	0.0	0	0	L	31-34+
11/29	Bears	S	4	23	5.8	8	1	0	0	0.0	0	0	W	41-25
12/06	Eagles	S	3	50	16.7	31	0	0	0	0.0	0	0	W	30-16
12/13	at Lions	S	2	19	9.5	14	0	0	0	0.0	0	0	W	31-24
12/19	Panthers	S	5	56	11.2	22	0	0	0	0.0	0	0	W	24-16
12/27	Titans	S	2	14	7.0	7	0	0	0	0.0	0	0	W	40-14
01/03	at Bears	S	2	17	8.5	14	0	0	0	0.0	0	0	W	35-16
2020 T	OTALS	10-9	33	451	13.7	72	3	2	17	8.5	19	0	13-3	

^{+ -} Overtime

Ht: 6-6 | Wt: 267 | Born: May 19, 1984 | NFL Games Played/Started: 217/187 | Acquired: FA-18

AT A GLANCE ...

- » Is one of only seven tight ends in NFL history to play in 200-plus regular-season games and post 400-plus receptions
- Has played in 216 games since entering the NFL in 2006, the second most among tight ends over that span behind only Raiders TE Jason Witten (223)
- Appeared in 170 contests for the Jacksonville Jaguars during his 12 seasons with the team (2006-17), the third most in franchise history. Played in either 15 or 16 regular-season games in nine of his seasons in Jacksonville.
- » Finished his career with the Jaguars ranked No. 3 in team history in receiving yards (4,502) and receptions (375) and No. 2 in receiving TDs (33), tops among tight ends in all three categories
- Was named to the Pro Bowl in 2010, the first tight end in team history to be honored, after posting career highs in receptions (58), receiving yards (700) and receiving TDs (10)
- Ranked No. 1 among NFL tight ends with an average of 16.2 yards per catch in 2009, the top mark by an NFL tight end (min. 32 rec.) since Jaguars TE Ernest Wilford registered a 16.6-yard average in 2005
- » Helped block for the top four single-season rushing-yardage totals in franchise history (2006-07, 2010, 2017). In 2017, helped the Jaguars lead the league in rushing (141.4 ypg) for the first time in franchise history.
- Won the Mackey Award in 2005, given to the nation's top tight end, after catching 59 passes for 741 yards (12.6 avg.) and 10 TDs as a senior at UCLA. Is the only tight end in school history to be selected in the first round of the NFL Draft.

2020 SEASON: Started all 15 games he appeared in and had 10 catches for 107 yards (10.7 avg.) and three TDs...Helped clear holes for an offense that ranked No. 8 in the league in rushing

(132.4 ypg) and No. 7 in yards per carry (4.78)...At Minnesota (Sept. 13): Started and played 32 snaps, helping clear holes for the Packers to rush for 158 yards on 32 carries (4.9 avg)...Vs. Detroit (Sept. 20): Started and played 33 snaps, helping the Packers rack up 259 rushing yards on 35 carries (7.4 avg.), the top yardage total for Green Bay since Dec. 28, 2003, so. Denver (262 yards on 34 carries). Added a 4-yard reception...At New Orleans (Sept. 27): Started and played 20 snaps, hauling in an IR ward TD pace lots in the third guarder bis longest receiving an IR Oreans (Sept. 27). Stated and played 25 staps, faulting in an IB-yard TD pass late in the third quarter, his longest receiving TD since a 30-yarder vs. Baltimore on Sept. 24, 2017, when he was with the Jaguars. Scored on a wheel route, making a leaping grab over S Malcolm Jenkins for the TD...Vs. Atlanta (Oct. 5): Inactive over S Malcolm Jenkins for the ID... Vs. Atlanta (Oct. 5): Inactive (knee), snapping a streak of 51 consecutive regular-season games played... At Tampa Bay (Oct. 18): Started and played 21 snaps... At Houston (Oct. 25): Started and played 31 snaps, hauling in a 9-yard reception... Vs. Minnesota (Nov. 1): Started and appeared on 20 snaps... At San Francisco (Nov. 5): Started and appeared on 20 snaps... At San Francisco (Nov. 5): Started and played 32 snaps, hauling in a 1-yard TD catch midway through the second quarter... Vs. Jacksonville (Nov. 15): Started and appeared on 26 snaps... At Indianapolis (Nov. 22): Started and played 19 snaps. postting an 8-yard grab early in the first and appeared on 26 snaps...At Indianapolis (Nov. 22): Started and played 19 snaps, posting an 8-yard grab early in the first quarter...Vs. Chicago (Nov. 29): Started and played 33 snaps, catching two passes for 16 yards (8.0 avg.) and a TD. Caught a 5-yard TD pass from Rodgers early in the second quarter, which was his 400th career reception...Vs. Philadelphia (Dec. 6): Started and played 35 of 61 snaps, posting a season-long 36-yard reception late in the second quarter to the Philadelphia 45, his longest catch as a Packer...At Detroit (Dec. 13): Started and played 38 snaps, posting a 6-yard reception...Vs. Carolina (Dec. 19): Started and played 30 snaps, helping to block for the Packers' 195 rushing yards and two TDs on 27 carries (7.2 avg.)...Vs. Tennessee (Dec. 27): Started and played 31 of 66 snaps, helping to block rushing snaps, helping to clear the way for the Packers' 234 yards rushing and two TDs on 37 carries (6.3 avg.)...**At Chicago (Jan. 3)**: Started and played 21 of 46 snaps, posting a 9-yard reception.

REGULAR SEASON COMPARISON: RECEIVING - LOS ANGELES RAMS

DATE OPP	W/L GP/GS	REC	YDS.	AVG.	TD	LG	TGTS	YAC
10/18/09 JAX vs. SL	W S	1	5	5.0	0	5	3	0
10/15/17 JAX vs. LA	L S	0	0	0	0	0	2	0
TOTALS	1/1 2/2	1	5	5.0	n	5	5	Π

MAR	CEDES LI	EWIS' NF	L RE	GULAR	SEASON	RUSHI	NG/RE	CEIVI	NG STA	TISTIC	S		
					REC	EIVING				RUS	SHING		
DATE	TEAM	GP	GS	NO.	YDS.	AVG.	LG	TD	NO.	YDS.	AVG.	LG	TD
2006	Jaguars	15	3	13	126	9.7	31	1	0	0	0.0	0	0
2007	Jaguars	16	16	37	391	10.6	25	2	0	0	0.0	0	0
2008	Jaguars	16	16	41	489	11.9	30t	2	0	0	0.0	0	0
2009	Jaguars	15	15	32	518	16.2	47	2	0	0	0.0	0	0
2010	Jaguars	16	16	58	700	12.1	42t	10	0	0	0.0	0	0
2011	Jaguars	15	15	39	460	11.8	62	0	0	0	0.0	0	0
2012	Jaguars	16	15	52	540	10.4	26	4	0	0	0.0	0	0
2013	Jaguars	11	11	25	359	14.4	41	4	0	0	0.0	0	0
2014	Jaguars	8	8	18	206	11.4	63t	2	0	0	0.0	0	0
2015	Jaguars	16	16	16	226	14.1	45	0	0	0	0.0	0	0
2016	Jaguars	10	10	20	169	8.5	37	- 1	0	0	0.0	0	0
2017	Jaguars	16	16	24	318	13.3	37	5	0	0	0.0	0	0
2018	Packers	16	4	3	39	13.0	30	0	0	0	0.0	0	0
2019	Packers	16	11	15	156	10.4	25	1	0	0	0.0	0	0
2020	Packers	15	15	10	107	10.7	36	3	0	0	0.0	0	0
NFL TO	OTALS	217	187	403	4,804	11.9	63t	37	0	0	0.0	0	0

MARCEDES LEWIS' NFL POSTSEASON RUSHING/RECEIVING STATISTICS

					REC	EIVING				RUS	HING		
DATE	TEAM	GP	GS	NO.	YDS.	AVG.	LG	TD	NO.	YDS.	AVG.	LG	TD
2007	Jaguars	2	2	6	90	15.0	34	0	0	0	0.0	0	0
2017	Jaguars	3	3	4	21	5.3	16	1	0	0	0.0	0	0
2019	Packers	2	2	2	14	7.0	11	0	0	0	0.0	0	0
NFL TO	OTALS	7	7	12	125	10.4	34	1	0	0	0.0	0	0

SINGLE-GAME HIGHS: RUSHING/RECEIVING

Receptions 7 at Tennessee Titans, Dec 30, 2012 7 at Cleveland Browns, Nov 20, 2011

Receiving Yards 103 at Tennessee Titans, Dec 30, 2012 77 vs. Tampa Bay Buccaneers, Dec 11, 2011 63t at Washington, Sep 14, 2014 Longest Receptions

62 vs. Tampa Bay Buccaneers. Dec 11, 2011 Receiving TDs 3 vs. Baltimore Ravens, Sep 24, 2017 2 at Houston Texans, Nov 18, 2012

...3 more at 2.

All-purpose yards

103 at Tennessee Titans, Dec 30, 2012 77 vs. Tampa Bay Buccaneers, Dec 11, 2011 Miscellaneous Tackles 1 vs. Philadelphia Eagles, Sep 26, 2019 1 vs. Tennessee Titans, Dec 22, 2013

...10 more at 1. Most TDs

3 vs. Baltimore Ravens, Sep 24, 2017 2 at Houston Texans, Nov 18, 2012

...3 more at 2.

100-YARD RECEIVING GAMES (1): REGULAR SEASON

DATE	TEAM	NO.	YDS.	AVG.	LG	TD
12/30/12	at Titans	7	103	14.7	25	0

				REC	EIVING				RUS	HING				
DATE	OPPONENT	P/S	NO.	YDS.	AVG.	LG	TD	NO.	YDS.	AVG.	LG	TD	W/L	SCORE
09/13	at Vikings	S	0	0	0.0	0	0	0	0	0.0	0	0	W	43-34
09/20	Lions	S	1	4	4.0	4	0	0	0	0.0	0	0	W	42-21
09/27	at Saints	S	1	18	18.0	18t	1	0	0	0.0	0	0	W	37-30
10/05	Falcons					GAME I	NACT	IVE/INJUP	łΥ				W	30-16
10/18	at Buccaneers	S	0	0	0.0	0	0	0	0	0.0	0	0	L	10-38
10/25	at Texans	S	1	9	9.0	9	0	0	0	0.0	0	0	W	35-20
11/01	Vikings	S	0	0	0.0	0	0	0	0	0.0	0	0	L	22-28
11/05	at 49ers	S	1	1	1.0	1t	1	0	0	0.0	0	0	W	34-17
11/15	Jaguars	S	0	0	0.0	0	0	0	0	0.0	0	0	W	24-20
11/22	at Colts	S	1	8	8.0	8	0	0	0	0.0	0	0	L	31-34+
11/29	Bears	S	2	16	8.0	11	1	0	0	0.0	0	0	W	41-25
12/06	Eagles	S	1	36	36.0	36	0	0	0	0.0	0	0	W	30-16
12/13	at Lions	S	1	6	6.0	6	0	0	0	0.0	0	0	W	31-24
12/19	Panthers	S	0	0	0.0	0	0	0	0	0.0	0	0	W	24-16
12/27	Titans	S	0	0	0.0	0	0	0	0	0.0	0	0	W	40-14
01/03	at Bears	S	1	9	9.0	9	0	0	0	0.0	0	0	W	35-16
2020 T	OTALS	15-15	10	107	10.7	36	3	0	0	0.0	0	0	13-3	

^{+ -} Overtime

Ht: 6-3 | Wt: 301 | Born: July 27, 1991 | NFL Games Played/Started: 99/99 | Acquired: D5a-14

AT A GLANCE ...

- » Has started at center in all 99 contests he has played in since entering the league in 2014. Had a streak of 68 consecutive regularseason games started before being placed on injured reserve on
- Has helped the offense average 4.53 yards per carry since entering the NFL in 2014, which ranks No. 4 in the league over that span.
- Was the only player on offense to play every snap for the Packers in 2018, the third time in his career that he played 100 percent of the offensive snaps in a season (2014, 2017
- Started all 16 games in 2018 and was named a Pro Bowl alternate for the first time in his career as he helped the Packers rank No. 2 in the NFL in yards per carry (5.01) and giveaways (15) and No. 1 in rushing first-down percentage (29.4).
- Started every game in 2014, becoming the first rookie center to open every game for the Packers since the league went to a 16game schedule in 1978.
- Was named to the PFWA's All-Rookie team in 2014, the first Green Bay center to be honored since its inception in 1974
- Became the first Green Bay rookie to start at center in the season opener since the 1970 AFL-NFL merger
- Was named first-team All-Big Ten by both the coaches and the media as a senior in 2013, helping Ohio State rank No. 5 in the nation in rushing (308.6 yards per game). Was part of a Buckeyes team that won 24 consecutive games from 2012-13.

2020 SEASON: Started all 13 games he appeared in at C and earned first-team All-Pro honors from The Associated Press, the first Green Bay center to earn first-team recognition since Jim Ringo in 1963...Helped the Packers rank tied for No. 2 in the NFL in sacks allowed (21), the fourth fewest by the Packers in a 16-game season...Part of a line that allowed one sack or zero sacks game season...art of a me ma anowed one sack of zero sacks in a league-best 13 games, tied for the most in team history (2004), including four zero-sack games, the most by Green Bay since 2008 (four)...Helped the Packers rank No. 1 in scoring (31.8 ppg), giveaways (franchise-record 11), red-zone TD percentage (team-record 80.0) and time of possession (32:29), No. 2 in third-down percentage (team-record 49.4), No. 5 in total faces (2000 even) and verds or the (4.20). No. 8 in republic offense (389.0 ypg) and yards per play (6.29), No. 8 in rushing offense (389.0 ypg), No. 9 in passing offense (256.6 ypg) and No. 7 in rushing average (4.78)...Helped protect QB Aaron Rodgers as he led the NFL in passer rating (121.5), passing TDs (teamrecord 48), completion percentage (team-record 70.7) and interception percentage (0.95), the first NFL quarterback to lead the league in all four categories since Steve Young in 1992...Was the league in all nour categories since steev Young in 1992... Was placed on injured reserve (knee) on Dec. 5 and was sidelined for three games (Weeks 13-15)... Alt Minnesota (Sept. 13): Started at C and played all 78 snaps, helping the Packers register their first zero-sack game against the Vikings since Oct. 24, 2010, and their first game in franchise history with 40-plus points, 500-plus yards, 30-plus first downs and no turmovers. Blocked for Rodgers

as he connected on 32 of 44 passes for 364 yards and four TDs with no INTs for a 127.5 rating...**vs. Detroit (Sept. 20):** Started at C and played 65 of 73 snaps, missing the final eight plays due to injury (hand). Helped clear holes for RB Aaron Jones' careerto Hijnly (Hardy), religible to the holds of the Aardin Johns Career-high 168 rushling yards and two TDs on 18 carries (9.3 avg.) as Jones finished with a career-best 236 yards from scrimmage, the third most in a game in franchise history. Part of an offense that racked up a season-high 259 yards rushling on 35 attempts (7.4 avg.), the top yardage total by Green Bay since Dec. 28, 2003, vs. Denver (262 yards on 34 carries). Also, was part of a line that allowed just one sack of Rodgers on the afternoon...At New Orleans (Sept. 27): Started at C and played all 62 snaps as the line allowed just one sack on the evening and protected Rodgers as he connected on 21 of 32 passes for 283 yards and three TDs for a 124.9 rating...Vs. Atlanta (Oct. 5): Started at C and played all 63 snaps, helping protect Rodgers as he was sacked just once on the evening and completed 27 of 33 passes for 327 yards and four TDs with no INTs for a 147.5 rating...At Tampa Bay (Oct. 18): Started and played all 63 snaps...At Houston (Oct. 25): Started at C and played all 62 snaps, part of a line that did not Starred at C and played all 62 snaps, part of a line triat did not allow a sack as Rodgers connected on 23 of 34 passes for 283 yards and four TDs with no INTs (132.4 rating)...Vs. Minnesota (Nov. 1): Started at C and played all 75 snaps, part of a line that allowed just one sack as Rodgers completed 27 of 41 passes for 291 yards and three TDs with no INTs (110.9 rating)...At San Francisco (Nov. 5): Started at C and played 62 of 66 snaps, coming out for the final two drives with the Packers holding a big lead 1921 of a line that allowed just one sack on Packers. lead. Part of a line that allowed just one sack as Rodgers connected on 25 of 31 passes for 305 yards and four TDs with no INTs for a 147.2 rating... Vs. Jacksonville (Nov. 15): Started at C and played all 65 snaps, part of a line that allowed only one sack on the day as Rodgers threw for 325 yards and two TDs with one INT on 24-of-34 passing (108.1 rating)... At Indianapolis (Nov. 22): Started at C, but departed the game after just 10 snaps due to a back injury and did not return... Vs. Chicago (Nov. 29): Started at C, but sustained a knee injury late in the first quarter that sidelined him for the remainder of the game, limiting him to 21 snaps...Vs. Philadelphia (Dec. 6): Was placed on injured reserve (knee) the day before the game, snapping his streak of 68 consecutive regular-season starts...Vs. Tennessee (Dec. 27). Started at C and played 63 of 66 snaps, coming out for the final three plays (kneel-downs) with the Packers holding a 40-14 lead. Helped protect Rodgers as he completed 21 of 25 passes for 231 yards and four TDs with one INT (128.1 rating). Also helped block yards and four 105 with other in (125.1 admig). Also inepted block for the Packers' 234 rushing yards on 37 carries (6.3 avg.), the first time Green Bay rushed for 195-plus yards and multiple TDs in back-to-back games since 1972 (Dec. 3-10). Helped clear the way for RB AJ Dillon to rack up 124 yards and two TDs on 21 carries (5.9 avg.), the first rookie in franchise history with 120plus rushing yards and two rushing TDs in a game...At Chicago (Jan. 3): Started at C and played all 46 snaps, protecting Rodgers as he was sacked just once and as he connected on 19 of 24 passes for 240 yards and four TDs with no INTs (147.9 rating).

COR	EY LINSL	EY'S NFL	. REG
DATE	TEAM	GP	GS
2014	Packers	16	16
2015	Packers	13	13
2016	Packers	9	9
2017	Packers	16	16
2018	Packers	16	16
2019	Packers	16	16
2020	Packers	13	13
NFL T	OTALS	99	99

DATE	TEAM	GP	GS
2014	Packers	2	2
2015	Packers	2	2
2016	Packers	3	3
2019	Packers	2	2
NFL TO	TALS	9	9

Ht: 6-4 | Wt: 219 | Born: November 2, 1998 | Acquired: D1-20

AT A GLANCE ...

- » Finished his career at Utah State ranked No. 2 in school history in passing yards (8,600), completions (689) and attempts (1,125), tied for No. 2 in TD passes (60), and No. 3 in completion percentage (61.2) despite playing just three seasons.
- » Set school career records for total offense (9,003 yards), 300-yard passing games (12) and completions of 80-plus yards (four).
- passing gaines (1/2) and complexions of overprise yatus (cour).

 Earned honorable mention All-Mountain West recognition as a junior in 2019 after setting a single-season school record with 293 completions and posting 3,402 passing yards, the second most in a season in school history.
- » As a sophomore in 2018, set Utah State single-season records for TD passes (32), passing yards (3,567) and 300-yard passing games (seven).
- selections (second).

 Became just the fifth Utah State player in school history to be selected in the first round of the NFL draft, joining Bill Munson (L.A. Rams, 1964, No. 7 overall) as the only QBs in school history to be picked in the first round.
- Became the ninth QB in franchise history and the fourth since the 1970 AFL-NFL merger to be selected in the first round by the Packers.
- » Was named the California Interscholastic Foundation (CIF) Division 1 Valley League Offensive Player of the Year by the Bakersfield Californian and earned all-area co-MVP honors as a senior in 2015 at Liberty High School in Bakersfield, Calif.

2020 SEASON: Has been inactive (third QB) for all 16 games...Was placed on reserve/COVID-19 on Nov. 6 and was activated on Nov. 10.

Ht: 6-2 | Wt: 234 | Born: April 25, 1996 | NFL Games Played/Started: 8/0 | Acquired: W (KC)-20

AT A GLANCE ...

- » Was claimed off waivers from the Kansas City Chiefs on Aug. 5,
- Originally signed with the Chiefs as an undrafted free agent in May 2019 and spent his entire rookie season with Kansas City on injured reserve
- » Played quarterback in college, completing 208 of 313 passes (66.5 pct.) for 2,509 yards and 31 touchdowns with just five interceptions. Added 1,589 rushing yards and 42 TDs on 282 attempts (5.6 avg.) and 42 TDs and also recorded 51 receptions for 553 yards (10.8 avg.) and two TDs.
- » In 2018, became Princeton's first two-time first-team All-American since Keith Elias (1992-93) after leading the Tigers to their first perfect season since 1964.

2020 SEASON: Played in eight games, seeing time on offense and special teams, and rushed for 6 yards on three carries (2.0 avg.)...Also registered four tackles on special teams... Was elevated from the practice squad the day before the Week 1-2 contests and then was signed to the 53-man roster on Sept. 26...Sustained a significant knee injury in practice on Nov. 12

and was placed on injured reserve on Nov. 13...At Minnesota (Sept. 13): Made his NFL debut, appearing on one play on offense and 14 on special teams...Vs. Detroit (Sept. 20): offense and 14 on special teams...Vs. Detroit (Sept. 20): Appeared on 11 plays on offense and seven on special teams 15 on special teams...Vs. Played two snaps on offense and 15 on special teams...Vs. Atlanta (Oct. 5): Played six snaps on offense and 15 on special teams...Vs. Atlanta (Oct. 5): Played six snaps on offense and 15 on special teams...At Tampa Bay (Oct. 18): Played five snaps on offense and 20 on special teams, posting a tackle when he upended WR Cyril Grayson at the Tampa Bay 18 on a first-quarter kickoff return...At Houston (Oct. 25): Played nine snaps on offense and posted a tackle on special teams in 16 snaps of action...Vs. Minnesota (Nov. 1): Appeared on 11 plays on special teams...At San Francisco (Nov. 5): Played 11 snaps on offense and 14 on special teams, posting the first touches of his career on offense with three carries for 6 yards (2.0 avg.), with all career on offense with three carries for 6 yards (2.0 avg.), with all three attempts coming late in the fourth quarter. Also registered a career-high two tackles on special teams.

JOHN LOVETT'S NFL REGULAR SEASON RUSHING/RECEIVING STATISTICS

					REC	EIVING				RUS	SHING		
DATE	TEAM	GP	GS	NO.	YDS.	AVG.	LG	TD	NO.	YDS.	AVG.	LG	TD
2020	Packers	8	0	0	0	0.0	0	0	3	6	2.0	4	0
NFL TO	OTALS	8	0	0	0	0.0	0	0	3	6	2.0	4	0

JOHN LOVETT'S NFL REGULAR SEASON DEFENSIVE STATISTICS

								<u>ackl</u>					TERC						MB			SI			MI	SC
DATE	TEAM	GP G	ST	K	S	Α	TFL	YDS	SK	YDS	QBH	NO	YDS	LG	TD	PD	FF	FR			- 1				-	
2020	Packers	8	0	0	0	0	0	0	0.0	0.0	0	0	0	0	0	0	0	0	0	4	3	1	0	0	0	0
NFL TO	OTALS	8	0	0	0	0	0	0	0.0	0.0	0	0	0	0	0	0	0	0	0	4	3	1	0	0	0	0

SINGLE-GAME HIGHS: RUSHING/RECEIVING

Rush Attempts	3 at San Francisco 49ers, Nov 05, 2020
Rushing Yards	6 at San Francisco 49ers, Nov 05, 2020
Longest Runs	4 at San Francisco 49ers, Nov 05, 2020
	2 at San Francisco 49ers, Nov 05, 2020
All-purpose yards	11 at San Francisco 49ers, Nov 05, 202

Kickoff Returns Kickoff Return Yards Longest Kickoff Return Special Teams Tackles 1 at San Francisco 49ers, Nov 05, 2020 5 at San Francisco 49ers, Nov 05, 2020 5 at San Francisco 49ers, Nov 05, 2020 2 at San Francisco 49ers, Nov 05, 2020 1 at Houston Texans, Oct 25, 2020

...1 more at 1.

				1	ACKI	E\$			INT	ERCI	PT	ON	S	0.	FUN	1B		S	T		MIS	C		
DATE	OPPONENT	P/S	TK	S A SK	YDS	TFL	YDS ()BH	NO	YDS	LG	TD	PD	FF	FR \	'DS	TK	S A	FF	FR	S	Α	W/L	SCORE
09/13	at Vikings	Р	0	0.0 0.0	0.0	0	0	0	0	0	0	0	0	0	0	0	0	0 0	0	0	0	0	W	43-34
09/20	Lions	Р	0	0.0 0	0.0	0	0	0	0	0	0	0	0	0	0	0	0	0 0	0	0	0	0	W	42-21
09/27	at Saints	Р	0	0.0 0.0	0.0	0	0	0	0	0	0	0	0	0	0	0	0	0 0	0	0	0	0	W	37-30
10/05	Falcons	Р	0	0.0 0.0	0.0	0	0	0	0	0	0	0	0	0	0	0	0	0 0	0	0	0	0	W	30-16
10/18	at Buccaneers	Р	0	0.0 0.0	0.0	0	0	0	0	0	0	0	0	0	0	0	1	1 0	0	0	0	0	L	10-38
10/25	at Texans	Р	0	0.0 0.0	0.0	0	0	0	0	0	0	0	0	0	0	0	1	0 1	0	0	0	0	W	35-20
11/01	Vikings	Р	0	0.0 0.0	0.0	0	0	0	0	0	0	0	0	0	0	0	0	0 0	0	0	0	0	L	22-28
11/05	at 49ers	Р	0	0.0 0.0	0.0	0	0	0	0	0	0	0	0	0	0	0	2	2 0	0	0	0	0	W	34-17
11/15	Jaguars								INJ	UREC	RE	SEF	RVE										W	24-20
11/22	at Colts								INJ	UREC	RE	SEF	RVE										L	31-34+
11/29	Bears								INJ	UREC	RE	SEF	RVE										W	41-25
12/06	Eagles								INJ	UREC	RE	SEF	RVE										W	30-16
12/13	at Lions								INJ	UREC	RE	SEF	RVE										W	31-24
12/19	Panthers								INJ	UREC	RE	SEF	RVE										W	24-16
12/27	Titans								INJ	UREC	RE	SEF	RVE										W	40-14
01/03	at Bears								INJ	UREC	RE	SEF	RVE										W	35-16
2020 T	OTALS	8-0	0	0 0 0.0	0.0	0	0	0	0	0	0	0	0	0	0	0	4	3 1	0	0	0	0	13-3	

^{+ -} Overtime

Ht: 6-6 | Wt: 296 | Born: June 9, 1994 | NFL Games Played/Started: 79/51 | Acquired: D4b-16

AT A GLANCE ...

- Has only missed one game in his first five seasons. Ranks No. 2 on the Packers in regular season games played (79) since 2016 (Mason Crosby, 80). His 51 starts are tied for the seventh most on the team over that span.
- » Is one of four players (Adrian Amos, Aaron Rodgers, Za'Darius Smith) to start all 32 regular season games for the Packers over the last two seasons. According to Sportradar, is one of 11 NFL players listed as a DL, DE, Tor or NT to start all 32 games in 2019-20.
 » Started all 16 games for the second consecutive season in 2020,
- » Started all 16 games for the second consecutive season in 2020, finishing No. 2 among GB defensive lineman with 36 tackles (14 solo) and a career high tying three sacks.
- » Starfed all 16 contests for the first time in his career in 2019 and recorded a career-high 62 tackles (33 solo), his first career interception, and also started both playoff games.
- » Saw action in all 16 contests and made eight starts in 2018, setting career highs in solo tackles (39), sacks (three) and passes defensed (four) while also registering the first forced fumble of his career.
- » Played in all 16 games with 11 starts in 2017 and registered 34 tackles (22 solo), two sacks, seven tackles for a loss, a fumble recovery for a touchdown, two passes defensed, eight quarterback hits and six OB pressures.
- » Saw action in 15 games as a rookie in 2016 and registered 14 tackles (eight solo), two sacks, three tackles for a loss, nine OB pressures and three QB hits. Also appeared in all three postseason contests and recorded two tackles (one solo) and a QB pressure.
- Played in 48 games with 33 starts for Northwestern and registered 134 tackles (83 solo), 31½ tackles for a loss, 12½ sacks, three interceptions (one returned for a TD), 21 passes defensed, three fumble recoveries and three forced fumbles.

2020 SEASON: Started all 16 contests, recording 36 tackles (14 solo), a career-high-tying three sacks (No. 5 on the team, No. 2 on the d-line), two tackles for a loss, two passes defensed and four QB hits...At Minnesota (Sept. 13): Saw action on 39

defensive snaps while also appearing on eight plays on special teams...Vs. Detroit (Sept. 20): Played 44 snaps and registered two tackles (one solo) while also playing 11 snaps on special teams...**At New Orleans (Sept. 27)**: Saw action on 32 defensive snaps and recorded one solo tackle while also appearing on seven special teams plays...Vs. Atlanta (Oct. 5): Played 43 defensive snaps and registered a tackle. Also saw action on five plays on special teams. At Tampa Bay (Oct. 18): Saw action on 43 defensive plays, leading the defensive line for the fifth straight week, and tied for No. 4 on the team with five tackles (all assisted)... At Houston (Oct. 25): Played 29 defensive snaps, registering two tackles (one solo), and 10 snaps on special teams. Midway through the second quarter, stuffed RB David Johnson for no gain on the Houston 2-yard line...**Vs. Minnesota** (Nov. 1): Posted three solo tackles, a sack, a tackle for a loss and a QB hit on 37 defensive snaps. Took down QB Kurt Cousins in the second quarter for a loss of 9 yards...At San Francisco (Nov. 5): Played on 25 defensive snaps and nine on special teams. Finished with two tackles (both solo) on defense. Jacksonville (Nov. 15): Played the second-most snaps (39) on Jacksonvine (NOV. 19): Played the second-flost snaps (39) On the defensive line and registered a pass defensed. At Indianapolis (Nov. 22): Played on 44 defensive snaps (No. 2 on the DL) and recorded a tackle (solo)...Vs. Chicago (Nov. 29): Registered an assisted tackle on 30 defensive snaps and saw action on nine special teams plays...Vs. Philadelphia: Finished No. 2 on the team with six tackles (two solo) while also recording a sack and tying for the team lead with two QB hits...At Defroit (Ros. 13): Perset four tackles (two solo) where a steely force (Dec. 13): Posted four tackles (two solo), a sack, a tackle for a loss and a OB hit. On back-to-back plays in the second quarter, stopped RB D'Andre Swift for a gain of 2 yards and sacked OB Matthew Stafford for a loss of 10 yards that forced a third-and-18 and then a punt...Vs. Carolina (Dec. 19): Played on 44 snaps (second most on the DL), recording a tackle and a pass defensed...Vs. Tennessee (Dec. 27): Played on 35 snaps (second most on the DL) and registered three tackles...At Chicago (Jan. 3): Saw action on 53 defensive snaps (second most on the DL) and tied for the lead among DL with five tackles (two solo). Four of his five tackles were within 3 yards of the line of scrimmage.

REGULAR SEASON COMPARISON: DEFENSIVE - LOS ANGELES RAMS

			1	TACKLES								N	/IISC	
DATE OPP	W/L	GP/GS	TOT	SOLO	ASST	SACK	YDS.	INT	TFL	PD	QBH	TD	FF	FR
10/28/18 GB @ LA	L	Р	4	1	3	0.0	0	0	0	0	1	0	0	0
TOTALS	0/1	1/0	4	1	3	0.0	0	0	0	0	1	0	0	0

DEAN LOWRY'S NFL REGULAR SEASON DEFENSIVE STATISTICS O. FU INTERCEPTIONS GS ΤK Α YDS SK YDS QBH NO LG TD PD YDS TK S A FF FR 8 6 3 2 0 0 0 0 0 0 0 0 0 0 0 2016 15 n 14 20 2 0 19 0 n 1 n n Packers 0 0 0 0 2 0 ololol ol ol 0 2017 22 12 2.0 21.0 5 62 n **Packers** 16 11 34 5 28 1 2018 16 57 39 18 6 27 3.0 23.0 4 0 0 0 0 4 0 0 0 0 0 0 0 **Packers** 8 1 2019 **Packers** 16 16 62 33 29 5 2 0.0 0.0 9 1 7 7 0 2 0 1 0 0 0 0 0 0 0 0 0 0 0 0 2 0 0 0 0 0 0 0 0 0 0 2020 Packers 16 16 36 14 22 2 19 3.0 19.0 4 51 203 116 87 7 0 0 0 0 **NFL TOTALS** 21 96 10.0 82.0

DEA	N LOWRY	'S NFL POS	STS	E	AS	0	N D	EFE	NSI	VE S	STAT	ris'	TICS	;												
							T	ACKL	ES			IN	TERC	ЕРТ	ION	S	0.	FU	MB			ST			MI	SC
DATE	TEAM	GP	GS	ГК	S	Α	TFL	YDS	SK	YDS	QBH	NO	YDS	LG	TD	PD	FF	FR	YDS	TK	S	Α	FF	FR	S	Α
2016	Packers	3	0	2	1	1	0	0	0.0	0.0	0	0	0	0	0	0	0	0	0	0	0	0	0	0	0	0
2019	Packers	2	2	5	2	3	0	0	0.0	0.0	0	0	0	0	0	0	0	0	0	0	0	0	0	0	0	0
NFL TO	OTALS	5	2	7	3	4	0	0	0.0	0.0	0	0	0	0	0	0	0	0	0	0	0	0	0	0	0	0

SINGLE-GAME HIGHS: DEFENSIVE

Total Tackles 9 vs. Denver Broncos, Sep 22, 2019

7 at Minnesota Vikings, Dec 23, 2019
1.0 at Detroit Lions, Dec 13, 2020
1.0 vs. Philadelphia Eagles, Dec 06, 2020 Sacks

...7 more at 1.0.

Passes Defensed 2 vs. Detroit Lions, Dec 30, 2018 1 vs. Carolina Panthers, Dec 19, 2020

...8 more at 1.

Forced Fumbles 1 at Chicago Bears, Dec 16, 2018 Fumble Recoveries Tackles For Loss

1 vs. Minnesota Vikings, Sep 15, 2019 1 at Chicago Bears, Dec 16, 2018 ...1 more at 1. 3 vs. Denver Broncos, Sep 22, 2019

2 at Minnesota Vikings, Nov 25, 2018 ...1 more at 2.

Interceptions 1 vs. Chicago Bears, Dec 15, 2019
Interception Return Yards 7 vs. Chicago Bears, Dec 15, 2019

2020	GAIVIE-BI-G	MIVIE I	CEC	,	-	in a	DEM.	301	4 3 1	AII	31	103	(-	MU	N	-17.	"									
						T/	ACKL	ES			IN.	TERC	EPT	ION	IS	0.	FUM	В		T			MIS	SC		
DATE	OPPONENT	P/S	TK	S	Α	SK	YDS	TFL	YDS	QBH	NO	YDS	LG	TD	PD	FF	FR Y	os	TK S	۱F	FF	R	S	Α	W/L	SCORE
09/13	at Vikings	S	0	0	0	0.0	0.0	0	0	0	0	0	0	0	0	0	0	0	0.0)	0	0	0	0	W	43-34
09/20	Lions	S	2	1	1	0.0	0.0	0	0	0	0	0	0	0	0	0	0	0	0.0)	0	0	0	0	W	42-21
09/27	at Saints	S	0	0	0	0.0	0.0	0	0	0	0	0	0	0	0	0	0	0	0.0)	0	0	0	0	W	37-30
10/05	Falcons	S	1	0	1	0.0	0.0	0	0	0	0	0	0	0	0	0	0	0	0.0)	0	0	0	0	W	30-16
10/18	at Buccaneers	S	5	0	5	0.0	0.0	0	0	0	0	0	0	0	0	0	0	0	0.0)	0	0	0	0	L	10-38
10/25	at Texans	S	2	1	1	0.0	0.0	0	0	0	0	0	0	0	0	0	0	0	0.0)	0	0	0	0	W	35-20
11/01	Vikings	S	3	3	0	1.0	9.0	1	9	1	0	0	0	0	0	0	0	0	0.0)	0	0	0	0	L	22-28
11/05	at 49ers	S	2	2	0	0.0	0.0	0	0	0	0	0	0	0	0	0	0	0	0.0)	0	0	0	0	W	34-17
11/15	Jaguars	S	0	0	0	0.0	0.0	0	0	0	0	0	0	0	1	0	0	0	0.0)	0	0	0	0	W	24-20
11/22	at Colts	S	1	1	0	0.0	0.0	0	0	0	0	0	0	0	0	0	0	0	0.0)	0	0	0	0	L	31-34+
11/29	Bears	S	1	0	1	0.0	0.0	0	0	0	0	0	0	0	0	0	0	0	0.0)	0	0	0	0	W	41-25
12/06	Eagles	S	6	2	4	1.0	0.0	0	0	2	0	0	0	0	0	0	0	0	0.0)	0	0	0	0	W	30-16
12/13	at Lions	S	4	2	2	1.0	10.0	1	10	1	0	0	0	0	0	0	0	0	0.0)	0	0	0	0	W	31-24
12/19	Panthers	S	1	0	1	0.0	0.0	0	0	0	0	0	0	0	1	0	0	0	0.0)	0	0	0	0	W	24-16
12/27	Titans	S	3	0	3	0.0	0.0	0	0	0	0	0	0	0	0	0	0	0	0.0)	0	0	0	0	W	40-14
01/03	at Bears	S	5	2	3	0.0	0.0	0	0	0	0	0	0	0	0	0	0	0	0.0)	0	0	0	0	W	35-16
2020 T	OTALS	16-16	36	14	22	3.0	19.0	2	19	4	0	0	0	0	2	0	0	0	0.0	0	0	0	0	0	13-3	

^{+ -} Overtime

Ht: 6-3 | Wt: 240 | Born: June 17, 1998 | NFL Games Played/Started: 10/6 | Acquired: D5-20

AT A GLANCE ...

- » Dating back to 2000, is one of only of six Big Ten players to register at least three interceptions (four), three forced fumbles (four), three fumble recoveries (three) and three sacks (31/2) according to sports-reference.com. He also recorded 177 tackles (106 solo), 13 tackles for a loss and nine passes defensed
- Missed five games due to an injury in 2019 but registered a careerbest 66 tackles (36 solo) in eight games to lead the team with an average of 8.25 tackles per game.
- » Named All-Big Ten honorable mention by the coaches and the media and won the Gary Tinsley Award as a senior, given to the player who best embraced Tinsley's underdog persona.
- Saw action in 12 games with nine starts as a junior in 2018, finishing No. 4 on the Gophers with 59 tackles (34 solo)
- Played in 25 games with one start over his first two seasons
- Played quarterback and safety for Burnsville (Minn.) High School, earning first-team all-state honors from The Associated Press as an all-purpose player while also being selected as a finalist for Mr. Football in the state of Minnesota

2020 SEASON: Played in 10 games with six starts, recording 23 tackles (17 solo), one sack, three tackles for a loss, one quarterback hit and one special teams tackle...Spent the first six weeks of the season on injured reserve before returning to the 53-man roster on Oct. 24...Placed on the reserve/COVID list on Nov. 3...Activated from reserve/COVID list on Nov. 9...At

Houston (Oct. 25): Started and played 29 defensive snaps in his NFL debut, making six tackles (all solo) and a tackle for a loss. On Houston's first drive of the second half, pushed TE Darren Fells into the backfield and met RB David Johnson for a 1-yard loss, into the backfield and met RB David Johnson for a 1-yard loss, marking the first tackle of his NFL career. Also played nine snaps on special teams... Vs. Minnesota (Nov. 1): Started and recorded three tackles (one solo) while appearing on 42 defensive plays. Also appeared on three plays on special teams... Vs. Jacksonville (Nov. 15): Played 13 snaps on defense and 11 snaps on special teams... At Indianapolis (Nov. 22): Started and made four tackles (three solo) while playing 22 defensive snaps. Also got in on 14 plays on special teams... Vs. Chicago (Nov. 29): Started and played nine defensive snaps, posting two tackles (both solo) and his first career sack. Also made a tackle on special teams, the first of his career in 14 plays of work. Early in the third nuarter of his career, in 14 plays of work. Early in the third quarter, pushed QB Mitchell Trubisky out of bounds for a 3-yard sack to force third-and-long...Vs. Philadelphia (Dec. 6): Started and made two tackles and a tackle for a loss in 16 snaps of action on defense. Also played eight special teams snaps. On Philadelphia's first drive of the game, came free up the middle to drop RB Miles Sanders for a 2-yard loss... At Detroit (Dec. 13): Started and Sanders for a 2-yard loss. "Al Detroit (Dec. 13): Started and one played 12 defensive snaps, making one assisted tackle and one quarterback hit. Also played seven snaps on special teams... Vs. Carolina (Dec. 19): Recorded four tackles (two solo) while playing 22 defensive snaps. Also got in on 15 special teams plays... Vs. Tennessee (Dec. 27): Got in on 13 defensive plays and made one solo tackle. Also appeared on 13 special teams plays...**At Chicago (Jan. 3):** Appeared on 11 defensive plays and 12 special teams plays.

KAM	AL MART	IN'S NFL R	EGU	LA	R	SEA	102	l Di	EFEI	NSIV	ΈS	TAT	IS.	TIC	s										
						T/	ACKLI	ES			IN	TERC	EPT	ION	S	0.	. FU	MB			ST			MI	SC
DATE	TEAM	GP (GS TH	S	Α	TFL	YDS	SK	YDS	QBH	NO	YDS	LG	TD	PD	FF	FR	YDS	ΤK	S	Α	FF	FR	S	Α
2020	Packers	10	6 23	17	6	3	5	1.0	3.0	1	0	0	0	0	0	0	0	0	1	0	1	0	0	0	0
NFL TO	OTALS	10	6 23	17	6	3	5	1.0	3.0	1	0	0	0	0	0	0	0	0	1	0	1	0	0	0	0

SINGLE-GAME HIGHS: DEFENSIVE

Total Tackles 6 at Houston Texans, Oct 25, 2020

4 vs. Carolina Panthers, Dec 19, 2020

.1 more at 4. 1.0 vs. Chicago Bears, Nov 29, 2020 Tackles For Loss

1 vs. Philadelphia Eagles, Dec 06, 2020 1 vs. Chicago Bears, Nov 29, 2020

.1 more at 1.

Special Teams Tackles 1 vs. Chicago Bears, Nov 29, 2020

2020 GAME-RY-GAME REGIII AR SEASON STATISTICS (DACKERS)

2020	GAME-DI-G	MIVIE I	LC		LAIN	JLA.	301	131	~ ! !	31	103	(1	AU	N	-K3)									
					T	ACKLE	S			INT	ERCE	PT	ONS	3	0. FI	JMB		ST		ı	VIIS	C		
DATE	OPPONENT	P/S	TK	S	A SK	YDS 1	FL ۱	YDS Q	ВН	NO Y	/DS	LG	TD F	םי	FF FF	YDS	TK S	ΑI	FF F	R	S	Α	W/L	SCORE
09/13	at Vikings								I	NJU	RED	RES	SER	VΕ									W	43-34
09/20	Lions								I	NJU	RED	RES	SER	VΕ									W	42-21
09/27	at Saints								I	NJU	RED	RES	SER	VΕ									W	37-30
10/05	Falcons								I	NJU	RED	RES	SER	VΕ									W	30-16
10/18	at Buccaneers								I	NJU	RED	RES	SER	۷E									L	10-38
10/25	at Texans	S	6	6	0.0	0.0	1	0	0	0	0	0	0	0	0 0	0	0.0	0	0	0	0	0	W	35-20
11/01	Vikings	S	3	1	2 0.0	0.0	0	0	0	0	0	0	0	0	0 0	0	0 0	0	0	0	0	0	L	22-28
11/05	at 49ers								F	ESE	RVE	(CO	VID-	19									W	34-17
11/15	Jaguars	Р	0	0	0.0	0.0	0	0	0	0	0	0	0	0	0 0	0	0 0	0	0	0	0	0	W	24-20
11/22	at Colts	S	4	3	1 0.0	0.0	0	0	0	0	0	0	0	0	0 0	0	0.0	0	0	0	0	0	L	31-34+
11/29	Bears	S	2	2	0 1.0	3.0	1	3	0	0	0	0	0	0	0 0	0	10	1	0	0	0	0	W	41-25
12/06	Eagles	S	2	2	0.0	0.0	1	2	0	0	0	0	0	0	0 0	0	0.0	0	0	0	0	0	W	30-16
12/13	at Lions	S	1	0	1 0.0	0.0	0	0	1	0	0	0	0	0	0 0	0	0.0	0	0	0	0	0	W	31-24
12/19	Panthers	Р	4	2	2 0.0	0.0	0	0	0	0	0	0	0	0	0 0	0	0 0	0	0	0	0	0	W	24-16
12/27	Titans	Р	1	1	0.0	0.0	0	0	0	0	0	0	0	0	0 0	0	0.0	0	0	0	0	0	W	40-14
01/03	at Bears	Р	0	0	0.0	0.0	0	0	0	0	0	0	0	0	0 0	0	0 0	0	0	0	0	0	W	35-16
2020 T	OTALS	10-6	23	17	6 1.0	3.0	3	5	1	0	0	0	0	0	0 0	0	10	1	0	0	0	0	13-3	
± - Over	time																							-

+ - Overtime

Sacke

Ht: 5-10 | Wt: 182 | Born: October 11, 1994 | NFL Games Played/Started: 21/3 | Acquired: FA-20

AT A GLANCE ...

- » Signed with Green Bay on Sept. 7, 2020, suffered a hamstring injury in his Packers debut (Oct. 18 at Tampa Bay) and was placed on injured reserve Oct. 20.
- » Was traded on Aug. 31, 2019, to the Seattle Seahawks and spent part of that season on the practice squads of the Seahawks and Jacksonville Jaguars before being promoted to the Jaguars' active roster, where he went on to play in four games with one start.
- » Originally selected by the New York Jets in the sixth round (No. 179 overall) of the 2018 NFL Draft out of Tulane University. As a rookie, played in 16 games with two starts for the Jets, recording 19 tackles (16 solo) and a pass defensed.

2020 SEASON: Signed with Green Bay on Sept. 7 and was inactive for four of the first five games. Suffered a hamstring injury in his Packers debut and was placed on injured reserve on Oct. 20...At Minnesota (Sept. 13): Inactive (healthy scratch)...Vs. Detroit (Sept. 20): Inactive (healthy scratch)...At New Orleans (Sept. 27): Inactive (healthy scratch)...Vs. Atl Minnesota (Sept. 27): Inactive (healthy scratch)...Vs. Atl Matuat (Oct. 5): Inactive (healthy scratch)...Vs. Quet. (Det. 18): Saw his first action as a Packer, but his day was ended after two plays on special teams due to a hamstring injury.

PARI	RY NICK	ERSON'S I	NFL	RE	Gl	JL	AR	SEA	SO	N DI	FEN	ISI	VE S	TA	TIS	TI	cs									
							T/	ACKLI	S			IN	TERC	EPT	ION	S	0.	FU	MB			ST			MI	SC
DATE	TEAM	GP	GS	TK	S	Α	TFL	YDS	SK	YDS	QBH	NO	YDS	LG	TD	PD	FF	FR	YDS	ΤK	S	Α	FF	FR	S	Α
2018	Jets	16	2	19	16	3	1	7	0.0	0.0	0	0	0	0	0	1	0	0	0	2	2	0	0	0	0	0
2019	Jaguars	4	1	3	2	1	0	0	0.0	0.0	0	0	0	0	0	0	0	0	0	3	2	1	0	0	0	0
2020	Packers	1	0	0	0	0	0	0	0.0	0.0	0	0	0	0	0	0	0	0	0	0	0	0	0	0	0	0
NFL T	OTALS	21	3	22	18	4	- 1	7	0.0	0.0	0	0	0	0	0	1	0	0	0	5	4	1	0	0	0	0

SINGLE-GAME HIGHS: DEFENSIVE

Total Tackles 6 vs. Minnesota Vikings, Oct 21, 2018 6 vs. Denver Broncos, Oct 07, 2018

Passes Defensed 1 vs. Indianapolis Colts, Oct 14, 2018 Tackles For Loss Special Teams Tackles 1 vs. Minnesota Vikings, Oct 21, 2018 2 at Atlanta Falcons, Dec 22, 2019

1 at Oakland Raiders, Dec 15, 2019

...2 more at 1.

2020 GAME-BY-GAME REGULAR SEASON STATISTICS (PACKERS)

09/13 at Vikings																		
09/13 at Vikings					TACKLE	S		INTER	EPTION	S O	. FUM	В	Si	r i	M	IISC		
09/20 Lions	DATE	OPPONENT	P/S	TK S A SK	YDS T	FL YE	S QBH	NO YDS	LG TD	PD FF	FR YI	os	TK S A	FF F	R	S A	W/L	SCORE
10/05 Falcons	09/13	at Vikings						INA	ACTIVE								W	43-34
10/05 Falcons 10/18 at Buccaneers P 10/18 at	09/20	Lions						INA	ACTIVE								W	42-21
10/18 at Buccaneers P 0 0 0 0 0 0 0 0 0 0 0 0 0 0 0 0 0 0	09/27	at Saints						INA	ACTIVE								W	37-30
10/25 at Texans	10/05	Falcons						INA	ACTIVE								W	30-16
11/01 Vikings	10/18	at Buccaneers	Р	0.0 0.0	0.0	0	0 0	0 0	0 0	0 0	0 (0	000	0	0	0 0	L	10-38
11/05 at 49ers INJURED RESERVE W 34-17 11/15 Jaguars INJURED RESERVE W 24-20 11/22 at Colts INJURED RESERVE W 24-20 11/29 Bears INJURED RESERVE W 41-25 12/06 Eagles INJURED RESERVE W 30-16 12/13 at Lions INJURED RESERVE W 30-16 12/14 Panthers INJURED RESERVE W 30-16 12/27 Titans INJURED RESERVE W 34-16 12/27 Titans INJURED RESERVE W 40-14 11/03 at Bears INJURED RESERVE W 35-16 12/20 TOTALS 1-0 0 0 0 0 0 0 0 0 0 0 0 0 0 0 0 0 0 0	10/25	at Texans						INJURE	D RESE	RVE							W	35-20
11/15 Jaguars	11/01	Vikings						INJURE	D RESE	RVE							L	22-28
11/22 at Coits	11/05	at 49ers						INJURE	D RESE	RVE							W	34-17
11/29 Bears	11/15	Jaguars						INJURE	D RESE	RVE							W	24-20
12/06 Eagles INJURED RESERVE W 30-16 12/13 at Lions INJURED RESERVE W 31-24 12/19 Panthers INJURED RESERVE W 24-16 12/27 Titans INJURED RESERVE W 40-14 01/03 at Bears INJURED RESERVE W 35-16 2020 TOTALS 1-0 0 <td< td=""><td>11/22</td><td>at Colts</td><td></td><td></td><td></td><td></td><td></td><td>INJURE</td><td>D RESE</td><td>RVE</td><td></td><td></td><td></td><td></td><td></td><td></td><td>L</td><td>31-34+</td></td<>	11/22	at Colts						INJURE	D RESE	RVE							L	31-34+
12/13 at Lions	11/29	Bears						INJURE	D RESE	RVE							W	41-25
12/19 Panthers INJURED RESERVE W 24-16 12/27 Titans INJURED RESERVE W 40-14 01/03 at Bears INJURED RESERVE W 35-16 2020 TOTALS 1-0 0 0 0 0.0 0 0 0 0.0 0 0 0 0 0 0 0 0 0 0 0 0 0 0 0 0 0 0 0	12/06	Eagles						INJURE	D RESE	RVE							W	30-16
12/27 Titans INJURED RESERVE W 40-14 01/03 at Bears INJURED RESERVE W 35-16 2020 TOTALS 1-0 0 0 0 0 0 0 0 0 0 0 0 0 0 0 0 0 0 0	12/13	at Lions						INJURE	D RESE	RVE							W	31-24
01/03 at Bears INJURED RESERVE W 35-16 2020 TOTALS 1-0 0 0 0 0 0 0 0 0 0 0 0 0 0 0 0 0 0 0	12/19	Panthers						INJURE	D RESE	RVE							W	24-16
2020 TOTALS 1-0 0 0 0 0 0 0 0 0 0 0 0 0 0 0 0 0 0 0	12/27	Titans						INJURE	D RESE	RVE							W	40-14
	01/03	at Bears						INJURE	D RESE	RVE							W	35-16
	2020 T	OTALS	1-0	0 0 0 0.0	0.0	0	0 0	0 0	0 0	0 0	0 0	0	000	0	0	0 0	13-3	

+ - Overtime

Ht: 6-7 | Wt: 314 | Born: January 2, 1996 | NFL Games Played/Started: 16/0 | Acquired: FA-19

AT A GLANCE ...

- » Was inactive for three games for the Packers in 2019 before being placed on injured reserve (elbow) on Dec. 21. Was signed to the active roster from the practice squad on Nov. 26, 2019 after spending the first 11 weeks of the season on the practice squad.
- » Signed by Green Bay as an undrafted free agent on May 3, 2019.
- Played in 45 games with 32 starts over four seasons (2015-18) at Virginia Tech, lining up as a starter at left tackle for two seasons (2016-17) before moving to right tackle for his senior season.

2020 SEASON: Has appeared in all 16 games, seeing limited action on offense and special teams... At Minnesota (Sept. 13): Made his NFL debut, appearing on seven plays on special teams (field goals and extra points)... Vs. Detroit (Sept. 20): Saw his first NFL action from scrimmage, taking over at LT for David Relabilities for the first Hardenge Handward Handwar Bakhtiari for the final five plays of the game with the Packers

leading, 42-21. Also appeared on six plays on special teams...At New Orleans (Sept. 27): Played seven snaps on special teams...Vs. Atlanta (Oct. 5): Appeared on five plays on special teams...At Tampa Bay (Oct. 18): Played two snaps on special teams...At Houston (Oct. 25): Appeared on five plays on special teams...Vs. Minnesota (Nov. 1): Played two snaps on special teams...X San Francisco (Nov. 5): Played LT for the final four snaps of the game with the Packers holding a big lead. Also played six snaps on special teams...X s. Jacksonville (Nov. 15): Appeared on four plays on special teams...X S. Chicago (Nov. 29): Came in at LT for Bakhtiari for the final two snaps of the game (kneel-downs) and also played six snaps on special teams...X. special teams... Vs. Tennessee (Dec. 27): Came in at LT for Bakhtiari for the final three plays of the game (kneel-downs) with the Packers leading, 40-16. Also appeared on six plays on special teams...At Chicago (Jan. 3): Played five snaps on special teams.

YOSH NIJMAN'S NFL REGULAR SEASON STATISTICS

DATE	TEAM	GP	GS
2020	Packers	16	0
NFL TOTALS		16	0

Ht: 6-3 | Wt: 313 | Born: July 30, 1993 | NFL Games Played/Started: 56/21 | Acquired: FA-16

AT A GLANCE ...

- » Matched his career-high with 14 games played last season, seeing significant time at center in relief of an injured Corey Linsley in Week 5 at Dallas (55 snaps) and in Week 17 at Detroit (68 snaps)
- Made a career-best four starts in 2018, opening two games at left guard and two at right guard.
- Played in 12 games with two starts in 2017, opening at LG in Week 4 vs. Chicago and at RG in Week 17 at Detroit.

 Spent the entire 2016 season on Green Bay's practice squad. Was
- originally signed by the Packers as an undrafted free agent on June 1. 2016. after participating in Green Bay's rookie orientation camp that May on a tryout basis
- » Appeared in 44 career games with 26 starts at Duke, closing out his career with 21 consecutive starts at LG
- Earned honorable mention All-Atlantic Coast Conference recognition from the Atlantic Coast Sports Media Association and the conference's coaches as a senior in 2015 after helping pave the way for an offense that averaged 192.9 rushing yards per game.

2020 SEASON: Appeared in all 16 games with 15 starts, opening 11 contests at RG and four at LG...Helped the Packers rank tied for No. 2 in the NFL in sacks allowed (21), the fourth fewest by the Packers in a 16-game season...Part of a line that allowed one sack or zero sacks in a league-best 13 games, tied for the most in sack of zero sacks in a league-tees for games, tied not left flost in team history (2004), including four zero-sack games, the most by Green Bay since 2008 (four)...Helped the Packers rank No. 1 in scoring (31.8 ppg), giveaways (franchise-record 11), red-zone TD scoring (31.8 ppg), giveaways (franchise-record 11), red-zone ID percentage (team-record 80.0) and time of possession (32:29), No. 2 in third-down percentage (team-record 49.4), No. 5 in total offense (389.0 ypg) and yards per play (6.29), No. 8 in rushing offense (132.4 ypg), No. 9 in passing offense (256.6 ypg) and No. 7 in rushing average (4.78)...Helped protect QB Aaron Rodgers as he led the NFL in passer rating (121.5), passing TDs (team-record 4.0). record 48), completion percentage (team-record 70.7) and interception percentage (0.95), the first NFL quarterback to lead the league in all four categories since Steve Young in 1992...At Minnesota (Sept. 13): Started at LG, appearing on the first 32 snaps of the game before departing in the second quarter due to a Shalps of the gaine before deplanting in the second quarter due to a shoulder injury, and did not return. Helped the offense rack up 271 total yards in the first half... Vs. Detroit (Sept. 20): Started at RG and played all 73 snaps with the first 65 snaps at RG and the final eight at C in place of an injured Corey Linsley (hand). Helped clear holes for RB Aaron Jones' career-high 168 rushing yards and two TDs on 18 carries (9.3 avg.) as Jones finished with a career-heat 236 varde from scripmage, the third most in a game career-lest 236 yards from scrimmage, the third most in a game in franchise history. Part of an offense that racked up a seasonhigh 259 yards rushing on 35 attempts (7.4 avg.), the top yardage total by Green Bay since Dec. 28, 2003, vs. Denver (262 yards on 34 carries). Also was part of a line that allowed just one sack of Rodgers on the afternoon...At New Orleans (Sept. 27): Started at RG and played all 62 snaps as the line allowed just one sack on the evening as the Packers became the first team in NFL history to score 35-plus points with no turnovers in each of the first three games of the season. Protected Rodgers as he connected on 21 of 32 passes for 283 yards and three TDs for a 124.9 rating... Vs.

Atlanta (Oct. 5): Started at RG and played all 63 snaps, helping protect Rodgers as he was sacked just once on the evening and completed 27 of 33 passes for 327 yards and four TDs with no INTs for a 147.5 rating...At Tampa Bay (Oct. 18): Started at RG and played all 63 snaps...At Houston (Oct. 25): Started at RG and played all 62 snaps, part of a line that did not allow a sack as Rodgers connected on 23 of 34 passes for 283 yards and four TDs with no INTs (132.4 rating)...**vs. Minnesota (Nov. 1)**: Started at RG and played all 75 snaps, part of a line that allowed just one sack as Rodgers completed 27 of 41 passes for 291 yards and three TDs with no INTs (110.9 rating)... At San Francisco (Nov. 5): Started at RG and played all 66 snaps, helping to protect Rodgers as he was sacked just once on the evening and as he connected on 25 of 31 passes for 305 yards and four TDs with no INTs for a 147.2 rating...Vs. Jacksonville (Nov. 15): Started at RG and played all 65 snaps, part of a line that allowed only one sack on the day as Rodgers threw for 325 yards and two TDs with one INT on 24-of-34 passing (108.1 rating)...**At Indianapolis (Nov. 22):** Started at RG and played all rating)...At Indianapolis (Nov. 22): Started at RG and played all 60 snaps, helping to protect Rodgers as he was sacked just once and connected on 27 of 38 passes for 311 yards and three TDs with one IMT (110.7 rating)...Vs. Chicago (Nov. 29): Started at RG, but departed the game in the fourth quarter (toe). Played 58 of 71 snaps, part of a line that did not allow a sack as Rodgers posted a 132.3 passer rating (21 of 29 for 211 yards and four TDs with no IMTs) and the offense racked up 182 rushing yards and a TD on 39 carries (4.7 avg.)...Vs. Philadelphia (Dec. 6): Started at LG and played all 61 snaps, shifting to the LG spot with Linsley sidelined to a knee injury and Elgton Jenkins moving to C. Protected Rodgers as he threw for 295 yards and three TDs on 25-of-34 passing. Also blocked for Jones, who racked up 130 yards on just 15 carries (8.7 avg.), highlighted by a career-long 77-yard TD run in the fourth guarter as Jones became the first player in team history to have two TD runs of 75-plus yards in a season...At Detroit (Dec. 13): Started at LG and played all 67 snaps, part of a line that did not allow a sack as Rodgers connected on 26 of 33 passes for 290 yards and three TDs with no INTs for a 133.6 rating. Helped the offense convert on 8 of 11 no INIS for a 133.6 rating. Helped the offense coniver on 8 of 11 third downs, a 72.7 percentage that was the best in a game by Green Bay since Nov. 23, 1997, vs. Dallas (76.5, 13 of 17)...Vs. Carolina (Dec. 19): Started at LG and played all 62 snaps, helping to clear the way for the Packers' 195 yards and two TDs on 27 carries (7.2 avg.), highlighted by Jones' 145 yards and a score on 20 attempts (7.2 avg.)...Vs. Tennessee (Dec. 27): Didn't start, but played the final 25 snaps of the game at RG after Billy Turner moved to RT with Rick Wagner departing due to injury (knee). Helped protect Rodgers as he completed 21 of 25 nasses for 231 vards and four TDs with one INT 1/138 Ir cather Injury (Riee). Helped protect nodgets as he completed 21 of 23 passes for 231 yards and four TDs with one INT (128.1 rating). Also helped block for the Packers' 234 rushing yards on 37 carries (6.3 avg.), the first time Green Bay rushed for 195-plus yards and multiple TDs in back-to-back games since 1972 (Dec. 3-10). Helped clear the way for RB AJ Dillon to rack up 124 yards and two TDs on 21 carries (5.9 ays.), the first rookie in franchise history with 120-plus rushing yards and two Tushing TDs in a game... At Chicago (Jan. 3): Started at RG and played all 46 snaps, protecting Rodgers as he was sacked just once and as he connected on 19 of 24 passes for 240 yards and four TDs with no NTS (4.74 ortics). INTs (147.9 rating).

LUC	AS PATRI	ICK'S NFL	. REG	GULAR SEASON STATISTICS
DATE	TEAM	GP	GS	
2017	Packers	12	2	
2018	Packers	14	4	
2019	Packers	14	0	
2020	Packers	16	15	
NFL TO	OTALS	56	21	

LUCAS PATRICK'S NFL POSTSEASON STATISTICS

DATE	TEAM	GP	GS
2019	Packers	2	0
NFL TO	OTALS	2	0

Ht: 6-3 | Wt: 238 | Born: September 7, 1995 | NFL Games Played/Started: 12/0 | Acquired: FA-19

AT A GLANCE ...

- » Spent the entire 2019 season on the Packers' practice squad after originally signing with Green Bay as an undrafted free agent on May 3, 2010
- » Played in 41 games with 22 starts over four seasons at Arkansas (2014, 2016-18), seeing action at linebacker and at defensive end. Totaled 105 tackles (54 solo), 18½ tackles for a loss, 7½ sacks, 16 QB hurries, four forced fumbles, two fumble recoveries and two passes defensed.
- » Attended Dillard High School in Fort Lauderdale, Fla., where he registered 83 tackles, 34 tackles for a loss, 25 sacks and four forced fumbles as a senior in 2013. Saw time at cornerback, safety, LB and DE for the Panthers.
- » His cousin, Darius Butler, played defensive back in the NFL for nine seasons with the New England Patriots (2009-10), Carolina Panthers (2011) and Indianapolis Colts (2012-17).

2020 SEASON: Played in 12 games, recording two tackles (one solo). Also made nine special teams tackles, ranking No. 3 on the team...Was inactive for Weeks 1-3 (groin) and Week 8 (healthy scratch)...Vs. Atlanta (Oct. 5): Made his NFL debut, playing eight

defensive snaps and seven snaps on special teams...At Tampa Bay (Oct. 18): Appeared on 10 plays on defense and 15 plays on special teams...At Houston (Oct. 25): Played seven snaps on special teams...Vs. Minnesota (Nov. 1): Inactive (healthy scratch)...At San Francisco (Nov. 3): Posted a team-high three special teams tackles on 14 snaps while also playing 16 snaps on defense. While covering a punt late in the second quarter, tackled RB Austin Walter at the San Francisco 25 to log the first special teams tackle of his career...Vs. Jacksonville (Nov. 15): Appeared on 25 snaps on special teams...At Indianapolis (Nov. 22): Played three snaps on defense and 26 snaps on special teams...Vs. Procording a special teams tackle. Vs. Chicago (Nov. 29): Got in on nine defensive snaps and 17 snaps on special teams...Vs. Philadelphia (Dec. 6): Notched a special teams tackle in 21 plays of work. Also saw time on flour defensive snaps, logging an assisted tackle, the first tackle of his NFL career. Also registered a tackle while playing 18 snaps on special teams...Vs. Carolina (Dec. 19): Played four defensive snaps, making one solo tackle. Also made two tackles while playing 20 snaps on special teams...Vs. Tennessee (Dec. 27): Played 15 snaps on special teams...Vs. Tennessee (Dec. 27): Played 15 snaps on special teams...Vs. Tennessee (Dec. 27): Played 15 snaps on special teams...Vs. Tennessee (Dec. 27): Played 15 snaps on special teams...Vs. Tennessee (Dec. 27): Played 15 snaps on special teams...Vs. Tennessee (Dec. 27): Played 15 snaps on special teams...Vs. Tennessee (Dec. 27): Played 15 snaps on special teams...Vs. Tennessee (Dec. 27): Played 15 snaps on special teams...Vs. Securiting a tackle. Also got in on six defensive snaps and 18 special teams snaps.

RANI	DY RAM	SEY'S NFL	. RE	GU	L/	٩F	R SE	ASO	N E	EFE	NSI	VE	STA	TIS	TI	cs										
							Ţ	ACKL	ES			IN	TERC	EPT	ION	S	0.	FU	MB			ST			MI	SC
DATE	TEAM	GP	GS	TK	S	Α	TFL	YDS	SK	YDS	QBH	NO	YDS	LG	TD	PD	FF	FR	YDS	TK	S	Α	FF	FR	S	Α
2020	Packers	12	0	2	1	1	0	0	0.0	0.0	0	0	0	0	0	0	0	0	0	9	4	5	0	0	0	0
NFL TO	OTALS	12	0	2	1	1	0	0	0.0	0.0	0	0	0	0	0	0	0	0	0	9	4	5	0	0	0	0

SINGLE-GAME HIGHS: DEFENSIVE

Total Tackles 1 vs. Carolina Panthers, Dec 19, 2020

1 at Detroit Lions, Dec 13, 2020

Special Teams Tackles

3 at San Francisco 49ers, Nov 05, 2020 2 vs. Carolina Panthers, Dec 19, 2020

2020 GAME-BY-GAME REGULAR SEASON STATISTICS (PACKERS)

			T/	ACKLE	S		INT	ERCI	PT	ION	S	0. FU	MB	ST		I	NISC		
DATE	OPPONENT	P/S	TKS A SK	YDS T	FL YD	S QBH	NO '	YDS	LG	TD F	סי	FF FR	YDS	TK S A	FF F	R	S A	W/L	SCORE
09/13	at Vikings					G.	٩ME	INAC	TIV	E/IN	JU	RY						W	43-34
09/20	Lions					G	٩ME	INAC	TIV	E/IN	JU	RY						W	42-21
09/27	at Saints					G	AME	INAC	TIV	E/IN	JU	RY						W	37-30
10/05	Falcons	Р	0.0 0 0.0	0.0	0	0 0	0	0	0	0	0	0 0	0	000	0	0	0 0	W	30-16
10/18	at Buccaneers	Р	0.0 0 0.0	0.0	0	0 0	0	0	0	0	0	0 0	0	000	0	0	0 0	L	10-38
10/25	at Texans	Р	0.0 0 0.0	0.0	0	0 0	0	0	0	0	0	0 0	0	0 0 0	0	0	0 0	W	35-20
11/01	Vikings							INA	CTI	/E								L	22-28
11/05	at 49ers	Р	0.0 0 0.0	0.0	0	0 0	0	0	0	0	0	0 0	0	3 1 2	0	0	0 0	W	34-17
11/15	Jaguars	Р	0.0 0 0.0	0.0	0	0 0	0	0	0	0	0	0 0	0	000	0	0	0 0	W	24-20
11/22	at Colts	Р	0.0 0 0.0	0.0	0	0 0	0	0	0	0	0	0 0	0	1 1 0	0	0	0 0	L	31-34+
11/29	Bears	Р	0.0 0 0.0	0.0	0	0 0	0	0	0	0	0	0 0	0	000	0	0	0 0	W	41-25
12/06	Eagles	Р	0.0 0 0.0	0.0	0	0 0	0	0	0	0	0	0 0	0	101	0	0	0 0	W	30-16
12/13	at Lions	Р	1 0 1 0.0	0.0	0	0 0	0	0	0	0	0	0 0	0	1 1 0	0	0	0 0	W	31-24
12/19	Panthers	Р	1 1 0 0.0	0.0	0	0 0	0	0	0	0	0	0 0	0	2 1 1	0	0	0 0	W	24-16
12/27	Titans	Р	0.0 0 0.0	0.0	0	0 0	0	0	0	0	0	0 0	0	101	0	0	0 0	W	40-14
01/03	at Bears	Р	0.0 0 0.0	0.0	0	0 0	0	0	0	0	0	0 0	0	000	0	0	0 0	W	35-16
2020 T		12-0	2 1 1 0.0	0.0	0	0 0	0	0	0	0	0	0 0	0	9 4 5	0	0	0 0	13-3	

+ - Overtime

Ht: 5-11 | Wt: 186 | Born: December 28, 1993 | NFL Games Played/Started: 31/5 | Acquired: FA-18

AT A GLANCE ...

- » Set career highs in 2019 in games played (13), starts (four), total tackles (30), solo tackles (23) and passes defensed (one). Also tied for the team lead with a career-best nine tackles on special teams.
- » After being released by the Kansas City Chiefs following the 2018 training camp, spent Weeks 2-9 on the Packers' practice squad before being elevated to Green Bay's active roster, where he would go on to play in five games before being placed on injured reserve (shoulder) on Dec. 22, 2018.
- » Spent his entire rookie season (knee) and the first eight games of his second season (ankle) on injured reserve. After being released by the San Francisco 49ers on Oct. 31, 2017, was signed to the Kansas City Chiefs' practice squad on Nov. 9, 2017, where he would finish the season.
- Was selected by the San Francisco 49ers in the third round of the 2016 NFL Draft with the No. 68 overall pick.
- » Played in 27 games with seven starts in three seasons (2013-15) at Mississippi State, totaling 99 tackles (69 solo), 5½ tackles for a loss, five INTs and 13 passes defensed. Missed the second half of his senior season with a knee injury.

2020 SEASON: Played in 13 games with one start, logging 24 tackles (18 solo), two quarterback hits, one pass defensed and four special teams tackles...lnactive in Weeks 9-10 (shoulder) and Week 16 (concussion)...At Minnesota (Sept. 13): Appeared on 24 plays on defense and 18 plays on special teams, logging two tackles (both solo) on defense. Also posted one assisted

special teams tackle...Vs. Detroit (Sept. 20): Played on 12 snaps on defense and 23 snaps on special teams, finishing with one solo tackle, one QB hit and one pass defensed...At New Orleans (Sept. 27): Played on 32 snaps on defense and 24 snaps on special teams, logging three tackles (two solo) and one special teams tackle...Vs. Atlanta (Oct. 5): Appeared on 39 defensive plays, registering five tackles (three solo) before exiting the game in the fourth quarter with an injury. Also appeared on 17 plays on special teams...At Tampa Bay (Oct. 18): Recorded one QB hit while playing 22 defensive snaps. Also played 23 snaps on special teams...At Houston (Oct. 18): Made his first start of the season in place of an injured Darnell Savage and made a season-high six tackles (three solo) while playing all 68 defensive snaps. Also played nine snaps on special teams...Ys. Minnesota (Nov. 1): Appeared on four defensive plays and four plays on special teams...At San Francisco (Nov. 5): Inactive (shoulder)...Vs. Jacksonville (Nov. 15): Inactive (shoulder)...Vs. Chicago (Nov. 29): Posted three tackles (all solo) while getting in on 30 defensive snaps. Also recorded a tackle in 16 plays of work on special teams....Vs. Philadelphia (Dec. 6): Saw time on nine defensive plays and 20 special teams...Vs. Carolina (Dec. 19): Got in on 22 defensive snaps and 19 special teams snaps...Vs. Tennessee (Dec. 27): Inactive (concussion)...At Chicago (Jan. 3): Made two tackles (both solo) in 35 snaps of work on defense. Also played 18 snaps on special teams...Vs. Chroso of the snaps on special teams...Vs. Tennessee (Dec. 27): Inactive (concussion)...At Oncord of the snaps on defense. Also played 20 snaps on special teams...Vs. Carolina oncord of the snaps on defense. Also played 20 snaps on special teams...Vs. Carolina oncord of the snaps on defense. Also played 20 snaps on special teams...Vs. Carolina oncord of the snaps on defense. Also played 20 snaps on special teams...Vs. Carolina oncord of the snaps on special teams...Vs. Carolina oncord o

WILL	REDMO	ND'S NFL R	EGL	JLA	R S	SEA:	SON	DE	FEN	ISIV	E S	TAT	IST	ГІС	s										
						TA	CKLE	S			IN	TERC	EPT	ION	S	0.	. FU	MB			ST			MI	SC
DATE	TEAM	GP (GS T	K S	Α	TFL	YDS	SK	YDS	QBH	NO	YDS	LG	TD	PD	FF	FR	YDS	TK	S	Α	FF	FR	S	Α
2018	Packers	5	0	0 0	0	0	0	0.0	0.0	0	0	0	0	0	0	0	0	0	1	1	0	0	0	0	0
2019	Packers	13	4 3	0 23	7	1	2	0.0	0.0	0	0	0	0	0	1	0	0	0	8	6	2	0	0	0	0
2020	Packers	13	1 2	4 18	6	0	0	0.0	0.0	2	0	0	0	0	1	0	0	0	4	3	1	0	0	0	0
NFL T	OTALS	31	5 5	4 41	13	1	2	0.0	0.0	2	0	0	0	0	2	0	0	0	13	10	3	0	0	0	0

WILL	. REDMON	ID'S NFL	POS	STS	ŝΕ	A	SON	DE	FEN	ISIV	E ST	ΑT	ISTI	cs												
							T	ACKL	ES			IN	ITERC	EPT	ION	S	0.	. FU	MB			ST			MIS	SC
DATE	TEAM	GP	GS	TK	S	Α	TFL	YDS	SK	YDS	QBH	NO	YDS	LG	TD	PD	FF	FR	YDS	TK	S	Α	FF	FR	S	Α
2019	Packers	2	0	1	1	0	0	0	0.0	0.0	0	0	0	0	0	0	0	0	0	1	1	0	0	0	0	0
NFL TO	OTALS	2	0	1	1	0	0	0	0.0	0.0	0	0	0	0	0	0	0	0	0	1	1	0	0	0	0	0

SINGLE-GAME HIGHS: DEFENSIVE

Total Tackles 8 vs. Oakland Raiders, Oct 20, 2019 8 vs. Philadelphia Eagles, Sep 26, 2019 Passes Defensed 1 vs. Detroit Lions, Sep 20, 2020

1 vs. Detroit Lions, Oct 14, 2019

Tackles For Loss Special Teams Tackles 1 at Dallas Cowboys, Oct 06, 2019 3 at Los Angeles Chargers, Nov 03, 2019

3 at Dallas Cowboys, Oct 06, 2019

11

				T.	ACKL	.ES		IN	TERC	EPT	ION	S	0.	FUMB		ST	ī		MIS	C		
DATE	OPPONENT	P/S	TK	S A SK	YDS	TFL \	/DS QBI	NO	YDS	LG	TD I	PD	FF I	R YDS	TK :	S A	FF	FR	S	Α	W/L	SCORE
09/13	at Vikings	Р	2	2 0 0.0	0.0	0	0	0 (0	0	0	0	0	0	0 0	1	0 1	0	0	0	0	W	43-34
09/20	Lions	Р	1	1 0 0.0	0.0	0	0	1 0	0	0	0	1	0	0 0	0	0 0	0	0	0	0	W	42-21
09/27	at Saints	Р	3	2 1 0.0	0.0	0	0	0 (0	0	0	0	0	0	0 0	1	1 0	0	0	0	0	W	37-30
10/05	Falcons	Р	5	3 2 0.0	0.0	0	0	0 (0	0	0	0	0	0	0 0	0	0 0	0	0	0	0	W	30-16
10/18	at Buccaneers	Р	0	0.0 0.0	0.0	0	0	1 0	0	0	0	0	0	0 0	0	0 0	0	0	0	0	L	10-38
10/25	at Texans	S	6	3 3 0.0	0.0	0	0	0 (0	0	0	0	0	0	0 0	0	0 0	0	0	0	0	W	35-20
11/01	Vikings	Р	0	0.0 0.0	0.0	0	0	0 (0	0	0	0	0	0	0 0	0	0 0	0	0	0	0	L	22-28
11/05	at 49ers						G	AME	INAC	TIVI	E/IN	JUI	RY								W	34-17
11/15	Jaguars						G	AME	INAC	TIVI	E/IN	JUI	RY								W	24-20
11/22	at Colts	Р	0	0.0 0.0	0.0	0	0	0 (0	0	0	0	0	0	0 0	1	1 0	0	0	0	0	L	31-34+
11/29	Bears	Р	3	3 0 0.0	0.0	0	0	0 (0	0	0	0	0	0	0 0	1	1 0	0	0	0	0	W	41-25
12/06	Eagles	Р	0	0.0 0.0	0.0	0	0	0 (0	0	0	0	0	0	0 0	0	0 0	0	0	0	0	W	30-16
12/13	at Lions	Р	2	2 0 0.0	0.0	0	0	0 (0	0	0	0	0	0	0 0	0	0 0	0	0	0	0	W	31-24
12/19	Panthers	Р	0	0 0 0.0	0.0	0	0	0 (0	0	0	0	0	0	0 0	0	0 0	0	0	0	0	W	24-16
12/27	Titans						G	AME	INAC	TIVI	E/IN	JUI	RY								W	40-14
01/03	at Bears	Р	2	2 0 0.0	0.0	0	0	0 (0	0	0	0	0	0	0 0	0	0 0	0	0	0	0	W	35-16
2020 T	OTALS	13-1	24	18 6 0.0	0.0	0	0	2 0	0	0	0	1	0	0 0	4	3 1	0	0	0	0	13-3	

^{+ -} Overtime

Ht: 6-2 | Wt: 225 | Born: December 2, 1983 | NFL Games Played/Started: 197/190 | Acquired: D1-05

AT A GLANCE ...

- » Ranks No. 3 in NFL history (min. 1,500 attempts) in career passer rating (103.9), No. 2 in TD/INT ratio (4.63, 412/89) and No. 1 in interception percentage (1.35)
- Was named to the 2010s All-Decade Team by the Pro Football Hall of Fame, one of two QBs (Tom Brady) selected to the team by the HOF's 48-member selection committee.
- Has been selected to the Pro Bowl in nine of the last 12 seasons (2009, 2011-12, 2014-16, 2018-20). His nine career selections are tied for No. 1 in team history with T Forrest Gregg and QB Brett
- Set an NFL single-season record in 2018 with his interception percentage of 0.34 (two INTs on 597 attempts), besting the previous mark held by Chiefs QB Damon Huard (0.41 in 2006) Also set a league record in 2018 for consecutive passing attempts without an INT (402)
- Has posted nine seasons (2009, 2011-12, 2014-16, 2018-20) with 500-plus passing attempts and single-digit INTs, the most in NFL history ahead of Patriots QB Tom Brady (six), Raiders QB Derek Carr (three) and Falcons QB Matt Ryan (three).
- Has the only three seasons in NFL history with 40-plus TD passes and seven or fewer INTs (45/6 in 2011 40/7 in 2016 and 48/5 in
- Has been named the NFL's Most Valuable Player by The Associated Press twice in his career (2011, 2014), one of only eight players in league history to win the award multiple times
- Is one of only two QBs in NFL history with 50,000-plus passing yards and 3,000-plus rushing yards (John Elway)
- In 190 career regular-season starts (since 2008), has posted 65 in 190 career regular-season starts (since 2008), has posted to be games with 300-plus passing yards (Mo. 5 in the NFL over that span), 119 without an interception (Mo. 1, min. 15 attempts) and 104 with a 100-plus passer rating (Mo. 2).

 In the franchise record books, holds eight of the top nine single-season marks for passer rating (2009-14, 2016, 2020), five the top seven for passing TDs (2011-12, 2014, 2016, 2020), seven of
- the top eight for completion percentage (2010-14, 2016, 2020) and five of the top seven for passing yards (2009, 2011, 2014, 2016,
- In 2011, set an NFL single-season record with a 122.5 passer rating and set franchise records for passing yards (4,643), yards per attempt (9.25) and 300-yard games (eight, matched in 2014).

2020 SEASON: Started all 16 games and completed 372 of 526 passes (70.7 pct.) for 4,299 yards and 48 TDs with five INTs...His 121.5 passer rating was the second-best single-season mark in league history behind only his 122.5 rating in 2011...Set single-season franchise records for passing TDs and completion percentage...Ranked No. 1 in the league in passer completion percentage...nainked NO.1 in the league in passer rating, passing TDs, completion percentage and interception percentage (0.95), the first OB to lead the NFL in all four categories since Steve Young in 1992... Posted a 100-plus rating in 14 games on the season, the most in NFL history, and a 120-plus rating in 10 games, also the most in league annals... Set NFL single-season records for the most games with a 100-plus rating and two-plus TD passes (14) and the most games with a 100-plus rating and three-plus TD passes (12)...Registered a singleseason NFL-record 10 games with three-plus passing TDs and no INTs, and his six games with four-plus TD passes/zero INTs tied the NFL mark (Peyton Manning, 2013)...Posted a completion percentage of 70-plus with multiple TD passes in 10 games, the most in a season in NFL history...Became the first QB in league history to lead the NFL in INT percentage in three straight seasons (2018-20), joining Sammy Baugh as the only QBs to lead the league in the category five times...Also led the NFL in TD/INT ratio (9.60), the top mark in league history among QBs with 30-plus TD passes in a season...Ranked No. 3 in the NFL in yards/attempt (8.2)...Earned first-team All-Pro honors from *The* Associated Press for the third time in his career (2011, 2014), joining Brett Favre (1995-97) as the only QBs in franchise history to earn first-team recognition multiple times...Was selected to his ninth career Pro Bowl, matching Favre and T Forrest Gregg for the most selections in team history...Is the only QB in league history to throw 40-plus TD passes in three different seasons (2011, 2016, 2020) and is the only QB to throw 45-plus TD passes in two different seasons (2011, 2020)...Eclipsed the 4,000-yard passing mark for his third straight season, the first QB in franchise history to do so, and in nine seasons overall...Averaged 8-plus yards per passing attempts in a league-high 12 games this

season, the fourth most in a season in league history (he had 13 games in 2011)...Had 25 TD passes in the second quarter this season, four more than any other QB in NFL history in a season in any quarter...Ranked No. 1 in the NFL (min. 50 att.) in red-zone passer rating (119.1), the top mark in the NFL since Manning (120.7 in 2013)...Threw 35 TD passes in the red zone with no (120.7 In 2013). Inflow 35 ID passes in the red 20the with in this, the most without an interception since Manning (37/0) in 2013...Ranked No. 2 in the league (min. 75 att.) with a 113.4 passer rating on third down, completing 86 of 135 passes for 1,328 yards (No. 1 in the NFL) and 12 TDs (No. 3) with four INTS...Ranked No. 1 in the NFL with an average of 9.8 yards per attempt on third down, the second-best average of his career (10.9 in 2009)...Posted a league-best 137.5 rating on play-action passes (103 of 140, 1,160 yards, league-high 19 TDs, zero INTs)...Was tied for No. 1 in the league with 14 passes of 40-plus yards on the season and six TDs of 40-plus yards...Ranked No. 1 in the NFL with three TD passes of 70-plus yards...Threw a TD pass to 11 different players, the most in a season in team history...Rushed for 149 yards and three TDs on 38 carries (3.9 avg.)...At Minnesota (Sept. 13): Completed 32 of 44 passe (72.7 pct.) for 364 yards and four TDs with no INTs for a 127.5 (72.7 pct.) for 364 yards and four 1Ds with no INTs for a 127.5 rating, just the second time in his career that he posted 30-plus completions, 350-plus passing yards, four-plus TDs and no INTs in a game (vs. Washington; Sept. 15, 2013). Became only the second NFL quarterback to hit those marks in a season opener since the 1970 AFL-NFL merger (Andrew Luck, 2016). Connected on four passes of 35-plus yards (45, 40, 39, 38), matching his single-game career high (vs. San Francisco; Dec. 5, 2010). Completed 20 passes for 337 yards and four TDs to WRs Davante Adams. Allen Lazard and Marrius Valdes-Scapting just the Adams, Allen Lazard and Marquez Valdes-Scantling, just the second time since the NFL merger that the Packers have had a WR corps register 20-plus catches for 300-plus yards and four-plus TDs in a single game (vs. Denver; Oct. 2, 2011)...**Vs. Detroit** (Sept. 20): Connected on 18 of 30 passes (60.0 pct.) for 240 (Sept. 20): Connected on 18 of 30 passes (60.0 pct.) for 240 yards and two TDs with no INTs for a 107.6 rating. Posted three completions of 25-plus yards on the afternoon (41-yarder to Valdes-Scantling, 30-yarder to RB Aaron Jones, 25-yarder to Valdes-Scantling, 30-yarder to RB Aaron Jones, 25-yarder to Valdes-Scantling, 20-yarder to RB Aaron Jones, 25-yarder to Lazard)... At New Orleans (Sept. 27): Posted a 124.9 passer rating, completing 21 of 32 passes (65.6 pct.) for 283 yards and three TDs with no INTs. Threw a pair of TD passes to tight ends, an 18-yarder to Marcedes Lewis late in the third quarter and a 1-yarder to Robert Tonyan late in the fourth quarter, his first game with two TD passes to TEs since Nov. 15, 2015, vs. Detroit. Connected with Lazard for a season-long 72-yard completion on the opening drive of the second half down to the New Orleans 3. the opening drive of the second half down to the New Orleans 3. his league-best 21st completion of 70-plus yards since 2008. Added 12 rushing yards on two carries (6.0 avg.), highlighted by a season-long 13-yard pickup on a third-and-12 late in the first quarter...Vs. Atlanta (0ct. 5): Threw for 327 yards and four TDs with no INTs on 27-of-33 passing (81.8 pct.), just the third game with no INTs on 27-of-33 passing (81.8 pct.), just the third game in his career that he posted a completion percentage of 80-plus, 325-plus passing yards, four-plus passing IDs and zero INTs (vs. Washington in 2019). Completed all 20 of his passes targeted for RBs and TEs as those position groups finished with 20 receptions for 241 yards (12.1 avg.) and four TDs, the third-most receiving yards by Green Bay's RBs/TEs in a game since the 1970 merger behind only the 285 yards at Tampa Bay in 1980 and the 269 vs. Washington in 1983. It marked his ninth career game with 325-plus passing yards, four-plus passing TDs and zero INTs as he moved past Manning for the third most all-time behind Drew Brees (17) and Tom Brady (12)...At Tampa Bay (0ct. 18): Completed 16 of 35 passes (45.7 pct.) for 160 yards with two INTs for a 35.4 rating. Threw just his third career pick-six when he was intercepted for a TD by CB Jamel Dean in pick-six when he was intercepted for a TD by CB Jamel Dean in the second quarter on his 6.215th career passing attempt...At Houston (Oct. 25): Connected on 23 of 34 passes (67.6 pct.) 283 yards and four TDs with no INTs for a 132.4 rating, his 21st career game with four-plus TD passes and zero INTs, the third most in NFL history behind only Brees (25) and Brady (21) Posted a 142.0 passer rating on third down, connecting on 7 of To stee a 142.0 passer failing off fill the down, collineting off 7 of 1 passers for 125 yards and two TDs, with all seven of those completions going to Adams... Vs. Minnesota (Nov. 1): Threw for 291 yards and three TDs on 27-of-41 passing (65) pct.) with no INTs, his 51st career game with three-plus TD passes and no INTs, tied with Peyton Manning for the third most in NFL history behind only Brady (60) and Brees (54). All three of his TD passes went to Adams, just the second time in his career (2012, James went to Adams, just the second time in his career (2012, James Jones and Jordy Nelson) that he threw three TD passes in a single game to two different players in the same season (Tonyan in Week 4)...**At San Francisco (Nov. 5)**: Threw for 305 yards and four TDs with no INTs on 25-of-31 passing (80.6 pct.) for a 147.2

passer rating. It was his fourth career game with 300-plus passing yards, four-plus passing TDs, zero INTs and a completion persontage of 80-plus, the second most in NFL history behind only Brees (five). Threw a 52-yard TD pass to Valdes-Scantling with just under two minutes remaining in the first half, his 40th TD pass of 50-plus yards since 2008, the most in the NFL over that span. Threw three TD passes in the first half, the third time unat span. The winder to passes in the first half, the third time this season he has done so, matching his most in a season (2012 and 2016)... Vs. Jacksonville (Nov. 15): Completed 24 of 34 passes (70.6 pct.) for 325 yards and two TDs with one INT for a 108.1 rating. Threw a 78-yard TD pass to Valdes-Scantling on the first play of the second quarter, his longest completion since an 80-yard TD to WR Jordy Nelson vs. the N.Y. Jets on Sept. 14, 2014. It marked his 19th career TD pass of 70-plus yards, tied with Brees for the most in NFL history. Added a 5-yard TD run with just over two minutes remaining in the first half, the 29th of his career as he moved into a tie with Tobin Rote for the most rushing TDs by a quarterback in franchise history...At Indianapolis (Nov. 22): Connected on 27 of 38 passes (71.1 pct.) for 311 yards and three TDs with one INT (110.7 rating), the first time in franchise history that a QB posted three straight games with 300-plus passing yards and a completion percentage of 70-plus percent. Threw three TD passes in the first half for the fourth time on the season, a career high (three games in 2012 and 2016). Completed a 47-yard pass to Valdes-Scantling down the middle of the field on Green Bay's game-tying drive, the fifth straight game he had completed a pass of 45-plus yards, tied for the longest streak of his career (2011). Appeared in his 191st career game in a Green Bay uniform, moving into the top five in franchise history as he moved past LB Ray Nitschke (190)...**Vs. Chicago (Nov. 29):** Threw for four TDs and 211 yards on 21of-29 passing (72.4 pct.), his fifth career game with four-plus TD passes against Chicago, the most in NFL history (Fran Tarkenton, four). Threw three TD passes in the first half for the fifth time on the season, tying Manning (2004) for the most in league history. His fourth TD pass of the game, a 39-yarder down the middle to His fourth TD pass of the game, a 39-yarder down the middle to Tonyan with 6:30 remaining in the third quarter, put him over the 50,000-yard passing mark for his career, just the 11th player in league history to eclipse that total. Reached 50,000 yards on his 6,436th attempt, the second fastest to 50,000 in NFL annals behind only Ben Roethlisberger (6,361). Posted a completion percentage of 70-plus and multiple TD passes in his fourth straight game for the first time in his career. Connected on 15 of 18 passes for 128 yards and three TDs (135.9 rating) on the opening three drives...Vs. Philadelphia (Dec. 6): Completed 24 of 35 passes (68.6 pct.) for 295 yards and three TDs with no INTs for a 128.9 rating. On his third TD pass of the game, a 9-yarder to Adams midway through the third quarter, became the seventh QB in NFL history to throw 400 TD passes in his career. Became the fastest to reach 400 TD passes in terms of attempts (6,462;

previous low was Manning's 7,226) and games (193; previous low was Brees' 205). Also set the NFL mark for fewest INTs at the time of his 400th TD pass with 88 (Brady, 143). Completed 13 of 14 passes in the first half, a career-high 92.9 percentage (min. 10 att.) as he posted a 90-plus completion percentage in a first half for the second time on the season (11 of 12, 91.7 percent vs. Minnesota in Week 8) after never doing so in a first half prior to this season. Threw a 25-yard TD pass to Tonyan in the second quarter, his fifth straight game with a TD pass of 25-plus yards, quarter, his interest streak in team history (his previous high was four-game streaks in 2011 and 2014)...At Detroit (Dec. 13): Threw for 290 yards and three TDs with no INTs on 26-of-33 passing (78.8 pct.) as he set an NFL single-season record for the most games with three-plus TD passes and zero INTs with his ninth of the season. Became the first QB in NFL history to throw multiple TD passes and post a completion percentage of 70-plus in six consecutive games. Found Adams on a back-shoulder throw on the opening drive that went for a 56-yard TD, his sixth straight game with a TD pass of 25-plus yards as he extended his franchise mark and as he became the first NFL quarterback to do so in six straight games since Matt Ryan in 2018. Scored on a 6yard TD run in the third quarter, the 30th rushing TD of his career as he surpassed Rote (29) for the most by a OB in franchise history. It marked the 17th time in his career that he posted twoplus passing TDs and a rushing TD in a game, tied for No. 2 in NFL history behind only Cam Newton (21)...Vs. Carolina (Dec. 19): Connected on 20 of 29 passes (69.0 pct.) for 143 yards and a TD with no INTs for a 91.6 rating. Found Tonyan on a 1-yard TD pass on the opening drive, giving him 40 TD passes in a season for the third time in his career, the first QB in league history to accomplish that feat. Also scored on a 6-yard run early in the second quarter, giving him a rushing TD in back-to-back games for the first time since Weeks 1-2 in 2016... Vs. Tennessee (Dec. 27): Threw for 231 yards and four TDs with one INT on 21-of-25 passing (84.0 pct.) for a 128.1 rating. Threw three TD passes in the first half for the sixth time on the season, breaking Manning's single-season mark (five times in 2004). With his four TD passes, brought his career total to 218 at Lambeau Field, the most in history at the stadium as he moved out of a tie for No. 1 with Favre (214)...**At Chicago (Jan. 3)**: Connected on 19 of 24 passes (79.1 pct.) for 240 yards and four TDs with no INTs for a season-(79.1 ptc.) foll 240 yarus and rour IDS with IO INTS for a Season-high 147.9 passer rating. Midway through the second quarter on third-and-4, found Valdes-Scantling down the middle of the field for a 72-yard TD pass, Rodgers' 46th TD pass of the season as he surpassed the single-season franchise record set by him in 2011 (45). It marked his 20th career TD pass of 70-plus yards, the most in NFL history. Posted three TD passes in the first half alone for the seventh time on the season, further extending his NFL record.

REGULAR SEASON COMPARISON: PASSING - LOS ANGELES RAMS

DATE OPP	W/L	GP/GS	C	ATT	YDS.	AVG.	TD	LG	INT	SK	SKYD	RTG
9/27/09 GB @ SL	W	S	13	23	269	11.7	2	53	0	2	19	126.9
10/16/11 GB vs. SL	W	S	18	29	316	10.9	3	93	1	1	7	119.3
10/21/12 GB @ SL	W	S	30	37	342	9.2	3	52	0	3	10	132.2
10/11/15 GB vs. SL	W	S	19	30	241	8.0	2	65	2	2	5	82.8
10/28/18 GB @ LA	L	S	18	30	286	9.5	1	48	0	3	33	102.9
TOTALS	4/1	5/5	98	149	1.454	9.8	11	93	3	11	74	

AAR	ON RODG	ERS' NF	L REG	ULAR	SEASO	N PAS	SING ST	TATIST	rics					
DATE	TEAR	GP	00	ATT	OMD	PCT.	YDS	AMO	TD	INT.	10	SK	LOT	DATE
DATE	TEAM	-	GS	ATT.	CMP.			AVG.			LG		LST	RATE
2005	Packers	3	0	16	9	56.3	65	4.1	0	1	16	3	28	39.8
2006	Packers	2	0	15	6	40.0	46	3.1	0	0	16	3	18	48.2
2007	Packers	2	0	28	20	71.4	218	7.8	1	0	43	3	24	106.0
2008	Packers	16	16	536	341	63.6	4,038	7.5	28	13	71t	34	231	93.8
2009	Packers	16	16	541	350	64.7	4,434	8.2	30	7	83t	50	306	103.2
2010	Packers	15	15	475	312	65.7	3,922	8.3	28	11	86t	31	193	101.2
2011	Packers	15	15	502	343	68.3	4,643	9.2	45	6	93t	36	219	122.5
2012	Packers	16	16	552	371	67.2	4,295	7.8	39	8	73	51	293	108.0
2013	Packers	9	9	290	193	66.6	2,536	8.7	17	6	83t	21	117	104.9
2014	Packers	16	16	520	341	65.6	4,381	8.4	38	5	80t	28	174	112.2
2015	Packers	16	16	572	347	60.7	3,821	6.7	31	8	65t	46	314	92.7
2016	Packers	16	16	610	401	65.7	4,428	7.3	40	7	66t	35	246	104.2
2017	Packers	7	7	238	154	64.7	1,675	7.0	16	6	72	22	168	97.2
2018	Packers	16	16	597	372	62.3	4,442	7.4	25	2	75t	49	353	97.6
2019	Packers	16	16	569	353	62.0	4,002	7.0	26	4	74t	36	284	95.4
2020	Packers	16	16	526	372	70.7	4,299	8.2	48	5	78t	20	182	121.5
TOTAL	.S	197	190	6,587	4,285	65.1	51,245	7.8	412	89	93t	468	3,150	103.9

AAR	ON RODG	ERS' N	FL PO	STSEAS	SON PA	SSING	STATIS	STICS						
DATE	TEAM	GP	GS	ATT.	CMP.	PCT.	YDS	AVG.	TD	INT.	LG	SK	LST	RATE
2007	Packers	1	0	0	0	0.0	0	0.0	0	0	0	0	0	0.0
2009	Packers	1	1	42	28	66.7	423	10.1	4	1	44	5	19	121.4
2010	Packers	4	4	132	90	68.2	1,094	8.3	9	2	38	8	53	109.8
2011	Packers	1	1	46	26	56.5	264	5.7	2	1	21	4	23	78.5
2012	Packers	2	2	72	49	68.1	531	7.4	3	1	44	4	33	97.6
2013	Packers	1	1	26	17	65.4	177	6.8	1	0	26	4	20	97.8
2014	Packers	2	2	69	43	62.3	494	7.2	4	2	46t	3	26	91.1
2015	Packers	2	2	80	45	56.3	471	5.9	4	1	60	2	15	84.9
2016	Packers	3	3	128	80	62.5	1,004	7.8	9	2	42t	10	79	103.8
2019	Packers	2	2	66	47	71.2	569	8.6	4	2	65	5	38	104.9
TOTAL	.S	19	18	661	425	64.3	5,027	7.6	40	12	65	45	306	100.0

AAR	ON RODG	ERS' NI	FL REG	GULAR SEASON RUSHING STAT	ristics	
DATE	TEAM	NO.	YDS.	AVG.	LG	TD
2005	Packers	2	7	3.5	8	0
2006	Packers	2	11	5.5	6	0
2007	Packers	7	29	4.1	13	0
2008	Packers	56	207	3.7	21	4
2009	Packers	58	316	5.4	35	5
2010	Packers	64	356	5.6	27	4
2011	Packers	60	257	4.3	25	3
2012	Packers	54	259	4.8	27t	2
2013	Packers	30	120	4.0	18	0
2014	Packers	43	269	6.3	19	2
2015	Packers	58	344	5.9	18	1
2016	Packers	67	369	5.5	23	4
2017	Packers	24	126	5.3	18	0
2018	Packers	43	269	6.3	23	2
2019	Packers	46	183	4.0	17	1
2020	Packers	38	149	3.9	14	3
TOTAL	.S	652	3,271	5.0	35	31

AAR	ON RODG	ERS' NF	L POS	TSEASON RUSHING STATISTI	cs	
DATE	TEAM	NO.	YDS.	AVG.	LG	TD
2007	Packers	0	0	0.0	0	0
2009	Packers	3	13	4.3	13	1
2010	Packers	14	54	3.9	25	2
2011	Packers	7	66	9.4	16	0
2012	Packers	5	40	8.0	17	0
2013	Packers	2	11	5.5	9	0
2014	Packers	4	8	2.0	12	0
2015	Packers	3	20	6.7	19	0
2016	Packers	8	62	7.8	28	0
2019	Packers	6	14	2.3	14	0
TOTAL	.S	52	288	5.5	28	3

SINGLE-GAME HIGHS: QUARTERBACK

Pass Attempts 61 vs. Detroit Lions, Nov 15, 2015 56 vs. Chicago Bears, Oct 20, 2016 **Pass Completions** 39 vs. Chicago Bears, Oct 20, 2016 37 at New York Jets, Dec 23, 2018 480 vs. Washington, Sep 15, 2013 442 at New York Jets, Dec 23, 2018 Yards Passing

...1 more at 442. 6 vs. Chicago Bears, Nov 09, 2014 6 at Houston Texans, Oct 14, 2012 TD Passes Long Passes 93t vs. St. Louis Rams, Oct 16, 2011

Completion Percentage 86.4 vs. Carolina Panthers, Oct 19, 2014

86t vs. Miami Dolphins, Oct 17, 2010 84.0 vs. Tennessee Titans, Dec 27, 2020 Passer Rating 158.3 vs. Oakland Raiders, Oct 20, 2019 155.4 at Cleveland Browns, Oct 25, 2009 **Rush Attempts** 12 at Atlanta Falcons, Nov 28, 2010 10 at Detroit Lions, Jan 01, 2017 60 at Atlanta Falcons, Oct 30, 2016 57 at Indianapolis Colts, Oct 07, 2012 35 vs. Minnesota Vikings, Nov 01, 2009 27t vs. Detroit Lions, Dec 09, 2012 **Rushing Yards** Longest Runs

...1 more at 27. Rushing TDs 2 at New York Jets, Dec 23, 2018

2 vs. Denver Broncos, Oct 02, 2011

SINGLE-GAME HIGHS - POSTSEASON: QUARTERBACK

Pass Attempts 46 vs. New York Giants, Jan 15, 2012 Passer Rating 45 at Atlanta Falcons, Jan 22, 2017 31 at San Francisco 49ers, Jan 19, 2020 Pass Completions Rush Attempts 31 at Atlanta Falcons, Jan 15, 2011 Yards Passing 423 at Arizona Cardinals, Jan 10, 2010 Rushing Yards 366 at Atlanta Falcons, Jan 15, 2011 TD Passes 4 vs. New York Giants, Jan 08, 2017 **Longest Runs** 4 at Arizona Cardinals, Jan 10, 2010 Long Passes 65 at San Francisco 49ers, Jan 19, 2020 Rushing TDs

60 at Arizona Cardinals, Jan 16, 2016 86.1 at Atlanta Falcons, Jan 15, 2011 1 at Atlanta Falcons, Jan 15, 2011 Completion Percentage ...1 more at 1.

86

136.8 at Atlanta Falcons, Jan 15, 2011

125.4 vs. Dallas Cowboys, Jan 11, 2015 7 vs. New York Giants, Jan 15, 2012 7 at Chicago Bears, Jan 23, 2011

66 vs. New York Giants, Jan 15, 2012

46 at Atlanta Falcons, Jan 22, 2017

28 at Atlanta Falcons, Jan 22, 2017

25 at Chicago Bears, Jan 23, 2011

1 at Chicago Bears, Jan 23, 2011

79.5 at San Francisco 49ers, Jan 19, 2020

300-YARD PASSING GAMES (65): REGULAR SEASON

300-YAI	RD PASSING G	AMES (65): REGI	ULAR SEASON			
DATE	TEAM	NO.	YDS.	AVG.	LG	TD
09/14/08	at Lions	24	328	13.7	62	3
10/05/08	FALCONS	25	313	12.5	44t	3
11/02/08	at Titans	22	314	14.3	52	1
12/28/08	LIONS	21	308	14.7	71t	3
10/05/09	at Vikings	26	384	14.8	62t	2
10/18/09	LIONS	29	358	12.3	47t	2
11/22/09	49ERS	32	344	10.8	64t	2
11/26/09	at Lions	28	348	12.4	68	3
12/20/09	at Steelers	26	383	14.7	83t	3
09/27/10	at Bears	34	316	9.3	28	1
10/17/10	DOLPHINS	18	313	17.4	86t	1
11/21/10	at Vikings	22	301	13.7	47	4
11/28/10	at Falcons	26	344	13.2	35	1
						4
12/26/10	GIANTS	25	404	16.2	80t	
09/08/11	SAINTS	27	312	11.6	36	3
09/18/11	at Panthers	19	308	16.2	84t	2
10/02/11	BRONCOS	29	408	14.1	61	4
10/09/11	at Falcons	26	396	15.2	70t	2
10/16/11	RAMS	18	316	17.6	93t	3
10/23/11	at Vikings	24	335	14.0	79t	3
11/24/11	at Lions	22	307	14.0	65t	2
12/04/11	at Giants	28	369	13.2	33	4
09/09/12	49ERS	30	303	10.1	49	2
09/30/12	SAINTS	31	319	10.3	20	4
10/14/12	at Texans	24	338	14.1	48t	6
10/21/12	at Rams	30	342	11.4	52	3
12/23/12	TITANS	27	342	12.7	34	3
12/30/12	at Vikings	28	365	13.0	73	4
09/08/13	at 49ers	21	333	15.9	38	3
09/15/13	WASHINGTON	34	480	14.1	57	4
10/13/13	at Ravens	17	315	18.5	64t	1
12/29/13	at Bears	25	318	12.7	48t	2
09/14/14	JETS	25	346	13.8	80t	3
09/28/14	at Bears	22	302	13.7	46	4
10/26/14	at Saints	28	418	14.9	70t	1
11/09/14	BEARS	18	315	17.5	73t	6
11/16/14	EAGLES	22	341	15.5	64	3
11/30/14	PATRIOTS	24	368	15.3	45t	2
12/08/14	FALCONS	24	327	13.6	60t	3
12/21/14	at Buccaneers	31	318	10.3	30	1
09/28/15	CHIEFS	24	333	13.9	52	5
11/08/15	at Panthers	25	369	14.8	53t	4
11/15/15	LIONS	35	333	9.5	32	2
10/20/16	BEARS	39	326	8.4	25	3
11/13/16	at Titans	31	371	12.0	46	2
11/20/16	at Washington	26	351	13.5	47	3
11/28/16	at Eagles	30	313	10.4	50	2
12/24/16	VIKINGS	28	347	12.4	48	4
01/01/17	at Lions	27	300	11.1	39	4
09/10/17	SEAHAWKS	28	311	11.1	32t	1
09/17/17	at Falcons	33	343	10.4	33t	2
09/24/17	BENGALS	28	313	11.2	72	3
10/07/18	at Lions	32	442	13.8	54	3
10/15/18	49ERS	25	425	17.0	60	2

11/15/18	at Seahawks	21	332	15.8	57	2
12/23/18	at Jets	37	442	11.9	49t	2
09/26/19	EAGLES	34	422	12.4	58	2
10/20/19	RAIDERS	25	429	17.2	74t	5
10/27/19	at Chiefs	23	305	13.3	67t	3
12/29/19	at Lions	27	323	12.0	33	2
09/13/20	at Vikings	32	364	11.4	45t	4
10/05/20	FALCONS	27	327	12.1	29	4
11/05/20	at 49ers	25	305	12.2	52t	4
11/15/20	JAGUARS	24	325	13.5	78t	2
11/22/20	at Colts	27	311	11.5	47	3
300-YAI	RD PASSING GAMES (7):	POSTSEASON				
DATE	TEAM	NO.	YDS.	AVG.	LG	TD
01/10/10	at Cardinals	28	423	15.1	44	4
01/15/11	at Falcons	31	366	11.8	34	3

304

316

362

355

326

12.7

13.2

14.5

12.7

10.5

38

46t

42t

35

65

3

3

4

2

31

24

24

25

28

2020	GAME-BY-G	AME F	REGL	JLAR	SEA	SON	STA	TIST	LIC	S (F	AC	KERS)							
							PA	SSINC	ì					F	RUSHI	NG			
DATE	OPPONENT	P/S	ATT	CMP	YDS	PCT	Y/A	Y/C	TD	INT	LG	SK/YD	RATE	ATT	YDS	LG	TD	W/L	SCORE
09/13	at Vikings	S	44	32	364	72.7	8.3	11.4	4	0	45t	0/0	127.5	1	2	2	0	W	43-34
09/20	Lions	S	30	18	240	60.0	8.0	13.3	2	0	41	1/11	107.6	2	12	8	0	W	42-21
09/27	at Saints	S	32	21	283	65.6	8.8	13.5	3	0	72	1/12	124.9	2	12	13	0	W	37-30
10/05	Falcons	S	33	27	327	81.8	9.9	12.1	4	0	29	1/12	147.5	1	5	5	0	W	30-16
10/18	at Buccaneers	S	35	16	160	45.7	4.6	10.0	0	2	20	4/42	35.4	2	14	8	0	L	10-38
10/25	at Texans	S	34	23	283	67.6	8.3	12.3	4	0	45t	0/0	132.4	0	0	0	0	W	35-20
11/01	Vikings	S	41	27	291	65.9	7.1	10.8	3	0	45	1/0	110.9	2	9	7	0	L	22-28
11/05	at 49ers	S	31	25	305	80.6	9.8	12.2	4	0	52t	1/11	147.2	1	7	7	0	W	34-17
11/15	Jaguars	S	34	24	325	70.6	9.6	13.5	2	1	78t	1/10	108.1	3	4	5t	1	W	24-20
11/22	at Colts	S	38	27	311	71.1	8.2	11.5	3	1	47	1/10	110.7	3	13	9	0	L	31-34+
11/29	Bears	S	29	21	211	72.4	7.3	10.0	4	0	39t	0/0	132.3	2	12	10	0	W	41-25
12/06	Eagles	S	34	25	295	73.5	8.7	11.8	3	0	42	2/7	128.9	4	-3	0	0	W	30-16
12/13	at Lions	S	33	26	290	78.8	8.8	11.2	3	0	56t	0/0	133.6	6	13	6t	1	W	31-24
12/19	Panthers	S	29	20	143	69.0	4.9	7.2	1	0	22	5/47	91.6	5	26	10	1	W	24-16
12/27	Titans	S	25	21	231	84.0	9.2	11.0	4	1	32	1/17	128.1	3	19	14	0	W	40-14
01/03	at Bears	S	24	19	240	79.2	10.0	12.6	4	0	72t	1/3	147.9	1	4	4	0	W	35-16
2020 T	OTALS	16-16	526	372	4,299	70.7	8.2	11.6	48	5	78t	20/182	121.5	38	149	14	3	13-3	

88

02/06/11 STEELERS

01/11/15 COWBOYS

01/15/17 at Cowboys

01/08/17 GIANTS

01/19/20 at 49ers

^{+ -} Overtime

Ht: 6-4 | Wt: 307 | Born: August 8, 1997 | NFL Games Played/Started: 16/0 | Acquired: D6a-20

AT A GLANCE ...

- Earned first-team All-Big Ten honors from the conference's coaches as both a junior and a senior, also taking home first-team recognition from the media as a senior in 2019.
- » Was a two-time recipient (2018-19) of the Hugh R. Radar Award as the University of Michigan's top offensive lineman and was named to the watch list for the Outland Trophy in 2019.
- Appeared in 32 career games with 25 starts for the Wolverines, opening 24 contests at left tackle and one at right tackle.
- Was drafted by the Packers with the first of three choices in the sixth round (No. 192 overall), the first offensive lineman selected by the team out of the University of Michigan since G Joe O'Donnell in 1963 (third round, No. 40 overall).
- » Attended St. Joseph's Preparatory School in Philadelphia, Pa., where he helped the Hawks win two straight PIAA Class AAAA state titles.
- » Father, Jon, was an All-Big Ten selection at Michigan in 1995 and went on to play 14 seasons in the NFL as an offensive tackle with the Houston Oilers/Tennessee Titans (1996-99), Philadelphia Eagles (2000-08) and San Diego Chargers (2009).

2020 SEASON: Played in all 16 games, the only Green Bay rookie to appear in every game, seeing time on offense and special teams...At Minnesota (Sept. 13): Made his NFL debut, entering the game at RG early in the fourth quarter in place of an injured Lane Taylor (knee) and appearing on the final 15 snaps of the game. Also played seven snaps on special teams...Vs. Detroit (Sept. 20): Played the final eight snaps of the game at RG with starter Lucas Patrick moving to C in place of an injured Corey Linsley (hand). Also appeared on six plays on special teams...At New Orleans (Sept. 27): Played seven snaps on special teams...Vs. Atlanta (Oct. 5): Appeared on five plays on special teams...At Tampa Bay (Oct. 18): Played two snaps on special

teams...At Houston (Oct. 25): Came in for Elgton Jenkins at LG for the final two snaps of the game (kneel-downs). Also played five snaps on special teams...Vs. Minnesota (Nov. 1): Appeared on two plays on special teams...At San Francisco (Nov. 5): Saw his most extensive action from scrimmage as a pro to that point, taking over at LG for the entire second half as he played all 31 snaps with Jenkins moving to LT and Billy Turner moving to RT in place of an injured Rick Wagner (knee)...Vs. Jacksonville (Nov. 15): Appeared on four plays on special teams...At Indianapolis (Nov. 22): Saw his most significant action as a pro, taking over at LG on the third series with Jenkins moving to C in place of an injured Linsley (back). Played the final 50 snaps, helping to protect OB Aaron Rodgers as he was sacked just once and connected on 27 of 38 passes for 311 yards and three TDs with one INT (110.7 rating)...Vs. Chicago (Nov. 29): Played most of the game for the second straight week, taking over at LG late in the first quarter with Jenkins moving to C again in place of an injured Linsley (knee). Played the final 50 snaps of the game at LG, part of a line that did not allow a sack as Rodgers posted a 132.3 passer rating (21 of 29 for 211 yards and four TDs with no INTs) and the offense racked up 182 rushing yards and a TD on 39 carries (4.7 avg.)...Vs. Philadelphia (Dec. 6): Appeared on five plays on special teams... Ns. Carolina (Dec. 19): Appeared on special teams... Vs. Carolina (Dec. 19): Appeared on special teams... At Chicago (Jan. 3): Played five snaps on special teams... At Chicago (Jan. 3): Played five snaps on special teams... At Chicago (Jan. 3):

JON RUNYAN'S NFL REGULAR SEASON STATISTICS

Ht: 5-11 | Wt: 198 | Born: July 30, 1997 | NFL Games Played/Started: 29/29 | Acquired: D1b-19

AT A GLANCE ...

- » Posted six interceptions in his first two seasons (2019-20), tied for No. 6 among NFL safeties over that span.
- » According to stathead.com, his six interceptions are the most by a Packer safety in their first two seasons since Tom Flynn (10) in 1984-85.
- » Is the first Packer safety to have two-plus interceptions in both of his first two NEL seasons since Aaron Rouse in 2007-08
- his first two NFL seasons since Aaron Rouse in 2007-08.

 Mong NFL safeties, finished the 2020 regular season No. 2 in
- passes defensed (12) and tied for No. 3 with four interceptions. According to Sportradar, tied for No. 5 in the league among safeties (min. 800 def. snaps) with a burn percentage (defensive completions, burns, over defensive targets) of 57.9 pct. (22 burns on 38 targets).
- » Over the final six weeks (12-17) of the 2020 regular season, he registered four interceptions, seven passes defensed, two tackles for a loss, two QB hits and a sack.
- Earned PFWA All-Rookie team honors in 2019 after starting all 14 games he appeared in and recording 61 tackles (41 solo), a tackle for a loss, a team-high two forced fumbles, two interceptions (tied for No. 2 on the team), seven passes defensed, a QB hit and two QB pressures.
- » Was the only NFL rookie to register multiple INTs and multiple forced fumbles in 2019 (according to Sportradar).
- » Became the first rookie safety to start for the Packers in Week 1 since Morgan Burnett in 2010.
- Earned All-Big Ten honors from media and coaches in each of his final two seasons at Maryland, being named honorable mention in 2017 and second team in 2018.
- » Started all 36 games over his final three seasons with the Terrapins.
- » Became the first defensive player from Maryland to be chosen in the first round since LB Shawne Merriman was picked No. 12 overall by the San Diego Chargers in 2005.

2020 SEASON: Started all 15 contests he appeared in during the regular season, leading the team in interceptions (four, t-No. 3 among NFL safeties, Sportradar) and passes defensed (12, No. 2 among NFL safeties)...Finished No. 4 on the team with 75 tackles (56 solo) while also recording three tackles for a loss, a sack, two 0B hits and a fumble recovery, all career highs...Suffered a quadricep injury in Week 6 that forced him to miss Week 7...At Minnesota (Sept. 13): Started the season opener for the second straight year and played in 46 defensive snaps and five on special teams, finishing tied for No. 3 on the team with five tackles (three solo)...Vs. Detroit (Sept. 20): Played in 54 of the 59 defensive snaps, posting four tackles (two solo)...At New Orleans (Sept.

27): Saw action on all 61 snaps and finished with seven tackles. including ranking No. 2 on the team with five solo tackles... Vs. Atlanta (Oct. 5): Finished third on the team with five solo tackles as part of a six-tackle performance, recorded a pass defensed and brought down RB Todd Gurley three yards behind the line of scrimmage in the second quarter for a tackle for a loss...Af Tampa Bay (Oct. 18): Saw action on 43 snaps and tied for No. 4 on the team with five tackles (three solo) but his day was limited due to a quadricep injury suffered in the third quarter...At
Houston (Oct. 25): Inactive (quadricep)...Vs. Minnesota (Nov. 1): Returned to action and was one of two Packers (Adrian Amos) to play all 52 defensive snaps, posting four tackles (two solo)...At San Francisco (Nov. 5): Played the third-most snaps on the defense (44) and also saw action on two special teams plays. Posted a tackle (solo) and pass defensed, breaking up a pass from QB Nick Mullens to TE Jordan Reed on third-and-6 to force a punt in the second quarter...Vs. Jacksonville (Nov. 15): Saw action on 61 snaps on defense (fourth most on the team), leading the team with two passes defensed and tying for No. 3 on the team with five tackles (four solo)...At Indianapolis (Nov. 22): team with five tackles (four solo)...At Indianapolis (Nov. 22): Posted six tackles (four solo), a pass defensed and his first career fumble recovery, giving Green Bay the ball at its own 49-yard line. The Packers scored on the ensuing drive to take a 7-0 lead in the first quarter...Vs. Chicago (Nov. 29): Posted a career-best two interceptions, the first Packer with two INTs in a game since S Ha A Clinton-Dix had two at Chicago on Dec. 18, 2016. According to stathead.com, became the third safety to register two interceptions in a single game this season (PIT Terrell Edmunds and LVR Jeff Heath)...Vs. Philadelphia (Dec. 6): Tallied two tackles (both solo), a OB hit and an interception, marking his third over the last two weeks Picked off OR Ialen Hurts on thirdover the last two weeks. Picked off QB Jalen Hurts on thirdand-10 with just under two minutes to play in the game. It marked the first time a Packer had registered interceptions in back-to-back games since Clinton-Dix recorded an INT in three straight games (Weeks 2-4) in 2018...At Detroit (Dec. 13): Led the defense with eight tackles (all solo), a QB hit, a tackle for a loss and his first career sack. With Detroit at the GB 47-yard line with 20 seconds left in the second quarter, brought down QB Matthew Stafford for a loss of 10 yards. Vs. Carolina (Dec. 19): One of four players to play all 69 defensive snaps while also appearing on three special teams plays. Tied for No. 3 on the team with six tackles (all solo) and added a tackle for a loss and a pass defensed. Vs. Tennessee (Dec. 27): Posted five tackles (two solo), an interception and three passes defensed. User the pass defensed and the passes defensed that the passes defensed t Intercepted Ryan Tannehill in the second quarter, returning it 9 yards to the TEN 34-yard line to set up the Packers for a drive that resulted in a TD to take a 19-0 lead...At Chicago (Jan. 3): Played all 75 defensive snaps and tied for No. 2 on the team with a career-best 10 tackles, while his eight solo tackles tied for the team lead and for a career high.

DARNELL SAVAGE'S NFL REGULAR SEASON DEFENSIVE STATISTICS TK S A TFL YDS SK YDS QBH NO YDS LG TD PD FF FR YDS TK S A FF FR TEAM DATE 61 41 20 2 0.0 0.0 2 37 28 7 2 0 0 0 0 0 0 0 14 0 0 0 2019 **Packers** 14 1 1 2 9 0 12 0 0 0 0 0 0 0 ol 0 **Packers** 15 15 75 56 19 3 14 1.0 10.0 4 13 1 0 19 2 0 0 0 0 0 0 0 NEL TOTALS 29 136 97 39 4 16 1.0 10.0 3 50 28

DAR	NELL SA	VAGE'S NE	L P	05	ŝΤ	SE	EAS	ON I	DEF	ENS	IVE	ST	ATIS	TI	cs											
							Т	ACKL	ES			IN	ITERO	EPT	ION	S	0.	. FU	MB			ST			MI	SC
DATE	TEAM	GP	GS	TK	S	Α	TFL	YDS	SK	YDS	QBH	NO	YDS	LG	TD	PD	FF	FR	YDS	TK	S	Α	FF	FR	S	Α
2019	Packers	2	2	12	9	3	1	4	0.0	0.0	0	0	0	0	0	0	0	0	0	0	0	0	0	0	0	0
NFL T	OTALS	2	2	12	9	3	1	4	0.0	0.0	0	0	0	0	0	0	0	0	0	0	0	0	0	0	0	0

SINGLE-GAME HIGHS: DEFENSIVE

Total Tackles 10 at Chicago Bears, Jan 03, 2021 8 at Detroit Lions, Dec 13, 2020 1.0 at Detroit Lions, Dec 13, 2020

Sacks Passes Defensed 3 vs. Tennessee Titans, Dec 27, 2020

2 vs. Chicago Bears, Nov 29, 2020 ...2 more at 2.

Forced Fumbles 1 vs. Washington, Dec 08, 2019

1 vs. Minnesota Vikings, Sep 15, 2019

Fumble Recoveries Tackles For Loss

1 at Indianapolis Colts, Nov 22, 2020 1 vs. Carolina Panthers, Dec 19, 2020 1 at Detroit Lions, Dec 13, 2020

...2 more at 1.

Interceptions 2 vs. Chicago Bears, Nov 29, 2020 1 vs. Tennessee Titans, Dec 27, 2020

...3 more at 1.

Interception Return Yards 28 at New York Giants, Dec 01, 2019 9 vs. Tennessee Titans, Dec 27, 2020 ...1 more at 9.

			TACKLES				INT	ERCI	PT	ION	S	0.	FUI	ИΒ		ST			MIS	SC					
DATE	OPPONENT	P/S	TK	S	A SK	YDS	TFL	YDS	ОВН	NO	YDS	LG	TD	PD	FF	FR Y	/DS	TK	S A	FF	FR	S	Α	W/L	SCORE
09/13	at Vikings	S	5	3	2 0.0	0.0	0	0	0	0	0	0	0	0	0	0	0	0	0 0	0	0	0	0	W	43-34
09/20	Lions	S	4	2	2 0.0	0.0	0	0	0	0	0	0	0	0	0	0	0	0	0 0	0	0	0	0	W	42-21
09/27	at Saints	S	7	5	2 0.0	0.0	0	0	0	0	0	0	0	0	0	0	0	0	0 0	0	0	0	0	W	37-30
10/05	Falcons	S	6	5	1 0.0	0.0	1	3	0	0	0	0	0	1	0	0	0	0	0 0	0	0	0	0	W	30-16
10/18	at Buccaneers	S	5	3	2 0.0	0.0	0	0	0	0	0	0	0	0	0	0	0	0	0 0	0	0	0	0	L	10-38
10/25	at Texans								GAN	ΛE II	NACT	IVE	/INJ	JUF	Υ									W	35-20
11/01	Vikings	S	4	3	1 0.0	0.0	0	0	0	0	0	0	0	0	0	0	0	0	0 0	0	0	0	0	L	22-28
11/05	at 49ers	S	1	1	0.0	0.0	0	0	0	0	0	0	0	1	0	0	0	0	0 0	0	0	0	0	W	34-17
11/15	Jaguars	S	5	4	1 0.0	0.0	0	0	0	0	0	0	0	2	0	0	0	0	0 0	0	0	0	0	W	24-20
11/22	at Colts	S	6	4	2 0.0	0.0	0	0	0	0	0	0	0	1	0	1	0	0	0 0	0	0	0	0	L	31-34+
11/29	Bears	S	1	0	1 0.0	0.0	0	0	0	2	0	0	0	2	0	0	0	0	0 0	0	0	0	0	W	41-25
12/06	Eagles	S	2	2	0.0	0.0	0	0	1	1	4	4	0	1	0	0	0	0	0 0	0	0	0	0	W	30-16
12/13	at Lions	S	8	8	0 1.0	10.0	1	10	1	0	0	0	0	0	0	0	0	0	0 0	0	0	0	0	W	31-24
12/19	Panthers	S	6	6	0.0	0.0	1	1	0	0	0	0	0	1	0	0	0	0	0 0	0	0	0	0	W	24-16
12/27	Titans	S	5	2	3 0.0	0.0	0	0	0	1	9	9	0	3	0	0	0	0	0 0	0	0	0	0	W	40-14
01/03	at Bears	S	10	8	2 0.0	0.0	0	0	0	0	0	0	0	0	0	0	0	0	0 0	0	0	0	0	W	35-16
2020 T	OTALS	15-15	75	56	19 1.0	10.0	3	14	2	4	13	9	0	12	0	1	0	0	0 0	0	0	0	0	13-3	

^{+ -} Overtime

Ht: 6-6 | Wt: 208 | Born: October 30, 1995 | NFL Games Played/Started: 48/0 | Acquired: D5b-18

AT A GLANCE ...

- » Was tied for No. 9 in the NFL last season with 29 punts placed inside the 20, the most by a Packer since P Tim Masthay posted 30 in 2012
- » Averaged 44.7 yards per punt as a rookie in 2018, the third-best single-season mark (min. 35 punts) in team history behind only Masthay (45.6 in 2011) and Craig Hentrich (45.0 in 1997).
- » Became the first punter in team history to register a punt of 58-plus yards in each of his first three NFL games and was the first NFL punter to do so since Redskins P Tress Way in 2014.
- » Holds University of Alabama records for career punting yards (11,074), attempts (243) and average yards per punt (45.6).
- » Selected to an All-America team in three of his four seasons at Alabama, earning first-team honors in 2014 and second-team recognition in 2016 and 2017.
- » Ranked No. 3 in the nation and No. 2 in the SEC with an average of 47.2 yards per punt as a junior in 2016.
- » Was one of four punters chosen in the 2018 NFL Draft, marking the most selected in one draft since four were picked in 1999. Became the first punter drafted out of Alabama since the N.Y. Giants selected Bryne Diehl in 1995 in the seventh round (No. 225 overall).

2020 SEASON: Appeared in all 16 games and posted a 45.5-yard gross average, the second-best mark in team history (min. 35 punts) behind only Tim Masthay (45.6-yard gross average in 2011), and a 37.0-yard net average on 46 punts, with 15 punts inside the 20.. Also recorded four touchbacks on 16 kickoffs...At Minnesota (Sept. 13): Punted one time for 40 yards, a third-quarter kick that was downed at the Minnesota 19...Vs. Detroit (Sept. 20): Placed all three of his punts inside the 20 while

REGULAR SEASON COMPARISON: PUNTING - LOS ANGELES RAMS

DATE OPP	W/L GP/GS	NO.	YDS.	AVG.	TB	120	LG
10/28/18 GB @ LA	L P	5	214	42.8	1	0	55
TOTALS	0/1 1/0	5	214	42 8	1	П	55

REGULAR SEASON COMPARISON: KICKING - LOS ANGELES RAMS

DATE	OPP	W/L	GP/GS	FGA	FGM	PCT	LONG	XPA	XPM	PTS	1-19	20-29	30-39	40-49	50+	K0	TB
10/28/18	3 GB @ LA	L	Р	0	0	0%	0	0	0	0	0-0	0-0	0-0	0-0	0-0	1	0
TOTALS		0/1	1/0	0	0	0%	0	0	0	0	0-0	0-0	0-0	0-0	0-0	1	0

JK S	COTT'S I	NFL R	EGULA	R SEASC	ON PUN	TING ST	TATIST	ICS					
DATE	TEAM	GP	NO.	YDS.	AVG.	OPP. Ret.	YDS.	NET YDS.	AVG.	ТВ	IN20	LG	ВК
2018	Packers	16	71	3,176	44.7	20	206	2,790	38.8	9	19	67	1
2019	Packers	16	77	3,386	44.0	26	233	3,073	39.9	4	29	66	0
2020	Packers	16	46	2,092	45.5	17	291	1,741	37.0	3	15	62	- 1
NFL T	OTALS	48	194	8,654	44.6	63	730	7,604	38.8	16	63	67	2

JK S	COTT'S I	NFL PC	DSTSE#	SON P	JNTING	STATIS	TICS						
DATE	TEAM	GP	NO.	YDS.	AVG.	OPP. RET.	YDS.	NET YDS.	AVG.	ТВ	IN20	LG	BK
2019	Packers	2	8	345	43.1	2	36	309	38.6	0	2	62	0
NFL TO	OTALS	2	8	345	43.1	2	36	309	38.6	0	2	62	0

SINGLE-GAME HIGHS: PUNTER

Punts 9 at Chicago Bears, Sep 05, 2019

8 vs. Minnesota Vikings, Sep 15, 2019 428 at Chicago Bears, Sep 05, 2019 381 vs. Minnesota Vikings, Sep 15, 2019 Gross Punting Yards Gross Punting Ava 55.3 vs. Oakland Raiders, Oct 20, 2019 53.0 vs. Denver Broncos, Sep 22, 2019

Net Punting Yards 392 at Chicago Bears, Sep 05, 2019 336 vs. Minnesota Vikings, Sep 15, 2019 Net Punting Avg

51.7 vs. Detroit Lions, Oct 14, 2019 47.3 vs. Denver Broncos, Sep 22, 2019 Longest Punts Inside the 20

67 at Seattle Seahawks, Nov 15, 2018 66 vs. Denver Broncos, Sep 22, 2019 5 at Chicago Bears, Sep 05, 2019 3 vs. Detroit Lions, Sep 20, 2020 ...2 more at 3.

Pass Attempts Special Teams Tackles

1 at Washington, Sep 23, 2018 1 at New York Jets, Dec 23, 2018 1 at Chicago Bears, Dec 16, 2018

SINGLE-GAME HIGHS: KICKER

Special Teams Tackles 1 at New York Jets, Dec 23, 2018 1 at Chicago Bears, Dec 16, 2018

						OPP.		NET						W/L/	
DATE	OPPONENT		NO.	YDS.	AVG.	RET.	YDS.	YDS.	AVG	TB	IN20	LG	BK	T	SCORE
09/13	at Vikings	Р	1	40	40.0	0	0	40	40.0	0	1	40	0	W	43-34
09/20	Lions	Р	3	128	42.7	0	0	128	42.7	0	3	54	0	W	42-21
09/27	at Saints	Р	1	38	38.0	1	14	24	24.0	0	0	38	0	W	37-30
10/05	Falcons	Р	2	81	40.5	0	0	61	30.5	1	0	44	0	W	30-16
10/18	at Buccaneers	Р	7	325	46.4	4	30	295	42.1	0	2	55	0	L	10-38
10/25	at Texans	Р	4	207	51.8	2	19	188	37.6	0	1	62	1	W	35-20
11/01	Vikings	Р	1	38	38.0	0	0	38	38.0	0	1	38	0	L	22-28
11/05	at 49ers	Р	3	154	51.3	1	13	121	40.3	1	0	57	0	W	34-17
11/15	Jaguars	Р	5	215	43.0	3	113	102	20.4	0	1	59	0	W	24-20
11/22	at Colts	Р	3	117	39.0	2	9	108	36.0	0	0	40	0	L	31-34+
11/29	Bears	Р	2	92	46.0	0	0	92	46.0	0	1	50	0	W	41-25
12/06	Eagles	Р	4	194	48.5	1	73	121	30.3	0	1	54	0	W	30-16
12/13	at Lions	Р	2	101	50.5	0	0	81	40.5	1	1	57	0	W	31-24
12/19	Panthers	Р	6	275	45.8	3	20	255	42.5	0	2	57	0	W	24-16
12/27	Titans	Р	0	0	0.0	0	0	0	0.0	0	0	0	0	W	40-14
01/03	at Bears	Р	2	87	43.5	0	0	87	43.5	0	1	45	0	W	35-16
2020 T	OTALS	16	46	2,092	45.5	17	291	1,741	37.0	3	15	62	1	13-3	

^{+ -} Overtime

Ht: 6-2 | Wt: 202 | Born: September 11, 1997 | NFL Games Played/Started: 15/0 | Acquired: D7a-20

AT A GLANCE ...

- » Saw action in 46 games with 12 starts in four seasons at TCU and posted 88 tackles (58 solo), two tackles for a loss, a sack, two interceptions, a fumble recovery, two forced fumbles and 12 passes defensed.
- » As a senior in 2019, started all 10 games he played in and ranked No. 4 on the team with 44 tackles (29 solo) and No. 3 with eight passes defensed.
- » Registered a 98-yard interception return for a touchdown at Oklahoma in 2019, 1 yard shy of the school record.
- » Played in 11 games with two starts as a junior and totaled 38 tackles (25 solo), an INT and four passes defensed as part of a defense that led the Big 12 in total defense (338.2 ypg) for the second consecutive season.
- » Appeared in 25 games as a freshman and sophomore, contributing primarily on special teams.
- Selected by the Packers in the seventh round (No. 236 overall) of the 2020 NFL Draft, marking the 19th player from TCU drafted by Green Bay and the second consecutive year that the Packers drafted a Homed Frogs player in the seventh round (LB Ty Summers, No. 226 overall).

2020 SEASON: Appeared in 15 games and registered seven tackles (all solo), one sack, two tackles for a loss, one quarterback hit and six special teams tackles...Was inactive in Week 9 (shoulder)...At Minnesota (Sept. 13): Played in his first NFL game, seeing action on defense (three snaps) and special

teams (six snaps)...Vs. Detroit (Sept. 20): Appeared on five defensive plays, registering two tackles (both solo), one sack, a tackle for a loss and a quarterback hit, all career firsts. Also notched the first special teams tackle of his career while playing 16 snaps. Late in the fourth quarter, tracked down scrambling OB Matthew Stafford, dropping him for a 1-yard sack...At New Orleans (Sept. 27): Got in on 15 special teams snaps, making one tackle...Vs. Atlanta (Oct. 5): Recorded a special teams tackle for the third consecutive game while playing 13 snaps. Also got in 13 defensive plays...At Tampa Bay (Oct. 18): Played on 13 special teams snaps...At Houston (Oct. 25): Made one solo tackle and a tackle for a loss while playing 13 defensive snaps. Also played 14 special teams snaps. Late in the fourth quarter at the GB 8-yard line, came up and dropped RB Duke Johnson for a 3-yard loss on third-and-8, forcing a field goal attempt...Vs. Minnesota (Nov. 1): Appeared on four defensive plays and four special teams plays...At San Francisco (Nov. 5): Inactive (shoulder)...Vs. Jacksonville (Nov. 15): Got in on one defensive snap and 10 special teams snaps, making a career-high two tackles...Vs. Philadelphia (Oec. 13): Made one solo tackle while playing 15 defensive snaps. Also played 13 special teams snaps...Vs. Carolina (Dec. 19): Made one solo tackle in 10 snaps of work on defense. Also played 13 special teams snaps...Vs. Carolina (Dec. 19): Made one solo tackle in 10 snaps of work on defensive snaps. Also played 13 special teams snaps...Vs. Carolina (Dec. 19): Made one solo tackle in 10 snaps of work on defensive snaps. Also played 13 special teams snaps...Vs. Carolina (Dec. 19): Made one solo tackle in 10 snaps of work on defensive snaps. Also played 13 special teams snaps...Vs. Carolina (Dec. 19): Made one solo tackle while playing 26 defensive snaps. Also played 13 special teams snaps...Vs. Carolina (Dec. 19): Made one solo tackle in 10 snaps of work on defensive snaps. Also played 13 special teams snaps...Vs. Ca

VER	NON SC	OTT'S NFL	. RE	GU	LA	R	SE	ASO	N D	EFE	NSI	/E	STA	TIS	TIC	cs										
							T	ACKL	ES			IN	TERC	EPT	ION	S	0.	FU	MB			ST	-		MI	SC
DATE	TEAM	GP	GS	TK	S	Α	TFL	YDS	SK	YDS	QBH	NO	YDS	LG	TD	PD	FF	FR	YDS	TK	S	Α	FF	FR	S	Α
2020	Packers	15	0	7	7	0	2	4	1.0	1.0	1	0	0	0	0	0	0	0	0	6	4	2	0	0	0	0
NFL T	OTALS	15	0	7	7	0	2	4	1.0	1.0	1	0	0	0	0	0	0	0	0	6	4	2	0	0	0	0

SINGLE-GAME HIGHS: DEFENSIVE

| Total Tackles | 2 vs. Tennessee Titans, Dec 27, 2020 | 2 vs. Detroit Lions, Sep 20, 2020 | Sacks | 1.0 vs. Detroit Lions, Sep 20, 2020 |

Tackles For Loss

Special Teams Tackles

1 at Houston Texans, Oct 25, 2020 1 vs. Detroit Lions, Sep 20, 2020 2 vs. Chicago Bears, Nov 29, 2020 1 vs. Tennessee Titans, Dec 27, 2020 ...3 more at 1.

			T	ACKL	ES			INTE	RCE	PTI	ON	S	0.	FUMB	I	S	T		MIS	C		
DATE	OPPONENT	P/S	TK S A SK	YDS	TFL '	YDS QE	H N	O Y	DS I	LG 1	TD I	PD	FF	FR YDS	1	KSA	FF	FR	S	Α	W/L	SCORE
09/13	at Vikings	Р	0.0 0.0	0.0	0	0	0	0	0	0	0	0	0	0 0		0 0 0	0	0	0	0	W	43-34
09/20	Lions	Р	2 2 0 1.0	1.0	1	1	1	0	0	0	0	0	0	0 0		1 1 0	0	0	0	0	W	42-21
09/27	at Saints	Р	0.0 0.0	0.0	0	0	0	0	0	0	0	0	0	0 0		1 1 0	0	0	0	0	W	37-30
10/05	Falcons	Р	0.0 0.0	0.0	0	0	0	0	0	0	0	0	0	0 0		1 1 0	0	0	0	0	W	30-16
10/18	at Buccaneers	Р	0.0 0.0	0.0	0	0	0	0	0	0	0	0	0	0 0		0 0 0	0	0	0	0	L	10-38
10/25	at Texans	Р	1 1 0 0.0	0.0	1	3	0	0	0	0	0	0	0	0 0		0 0 0	0	0	0	0	W	35-20
11/01	Vikings	Р	0.0 0 0.0	0.0	0	0	0	0	0	0	0	0	0	0 0		0 0 0	0	0	0	0	L	22-28
11/05	at 49ers							- 1	INA(CTIV	/E										W	34-17
11/15	Jaguars	Р	0.0 0.0	0.0	0	0	0	0	0	0	0	0	0	0 0		0 0 0	0	0	0	0	W	24-20
11/22	at Colts	Р	0.0 0 0.0	0.0	0	0	0	0	0	0	0	0	0	0 0		0 0 0	0	0	0	0	L	31-34+
11/29	Bears	Р	0.0 0.0	0.0	0	0	0	0	0	0	0	0	0	0 0		2 1 1	0	0	0	0	W	41-25
12/06	Eagles	Р	0.0 0 0.0	0.0	0	0	0	0	0	0	0	0	0	0 0		0 0 0	0	0	0	0	W	30-16
12/13	at Lions	Р	1 1 0 0.0	0.0	0	0	0	0	0	0	0	0	0	0 0		0 0 0	0	0	0	0	W	31-24
12/19	Panthers	Р	1 1 0 0.0	0.0	0	0	0	0	0	0	0	0	0	0 0		0 0 0	0	0	0	0	W	24-16
12/27	Titans	Р	2 2 0 0.0	0.0	0	0	0	0	0	0	0	0	0	0 0		101	0	0	0	0	W	40-14
01/03	at Bears	Р	0.0 0.0	0.0	0	0	0	0	0	0	0	0	0	0 0		0 0 0	0	0	0	0	W	35-16
2020 T	OTALS	15-0	7 7 0 1.0	1.0	2	4	1	0	0	0	0	0	0	0 0		6 4 2	0	0	0	0	13-3	

^{+ -} Overtime

Ht: 6-5 | Wt: 265 | Born: November 17, 1992 | NFL Games Played/Started: 96/79 | Acquired: UFA-19 (WAS)

AT A GLANCE ...

- » For the 2020 season, ranked No. 2 on the team in tackles for a loss (seven), tied for No. 2 in QB hits (11) and tied for No. 3 in sacks
- Was named a Pro Bowl alternate in 2019 in his first season with the Packers after ranking No. 8 in the NFL with a career-best 12 sacks and finishing No. 2 on the team with 29 QB hits and 43 QB
- In 2019, joined LB Za'Darius Smith (13½) as the only duo in NFL history with 12-plus sacks each in their first season as teammates.
- Was the only player in the NFL with 25-plus sacks (36.5), five-plus INTs (five) and five-plus forced fumbles (five) from 2015-19
- Has never missed a game in his NFL career, joining Demario Davis as the only linebackers in the NFL to play all 96 regular season games since 2015
- Played in 64 games with 50 starts for the Washington Redskins (2015-18), including starts in all 48 games over his final three seasons with the team
- Played collegiately at Mississippi State from 2011-14. As a senior, earned first-team All-SEC honors from the league's coaches and became the first player in conference history to be named SEC Defensive Lineman of the Week for three consecutive weeks.

2020 SEASON: Played in all 16 games with 13 starts, recording 42 tackles (29 solo), seven tackles for a loss (No. 2 on the team), 11 QB hits (tied for No. 2 on the team), four sacks (tied for No. 3 on the team), three passes defensed (tied for No. 1 among Packer LBs) and a fumble recovery returned for a touchdown. At Minnesota (Sept. 13): Played on 43 defensive snaps but did not record a statistic. Extended streak of never missing an NFL game in his career with his 81 regular-season games played since 2015, tied with Kansas City LB Damien Wilson and New Orleans. LB Damario Davis for the most among NFL linebackers...Vs.

Detroit (Sept. 20): Played 55 of the possible 59 defensive snaps and recorded three tackles (two solo), a half-sack and a QB hit. With just over three minutes to play in the game, split a sack of QB Matt Stafford with LB Rashan Gary to force a fourth-and-16 the Lions did not convert... At New Orleans (Sept. 27): Saw action on 58 defensive snaps (most for a Green Bay DL or LB) and two special teams plays and tallied three tackles (two solo)... Vs. Atlanta (Oct. 5): Posted two assisted tackles and played on 67 defensive snaps, which tied for the second most on the team...At Tampa Bay (Oct. 18): Registered a solo tackle and OB hit on 43 defensive snaps...At Houston (Oct. 25): Finished second among LBs with 49 snaps played, recording three tackles

(two solo) and a tackle for a loss. Brought QB Deshaun Watson down for a loss of a yard on a run play on fourth-and-1, giving GB the ball at the HOU 46-yard line... Vs. Minnesota (Nov. 1): Saw the ball at the HOU 46-yard line...Vs. Minnesota (Nov. 1): Saw action on 41 defensive plays and tallied three tackles (all solo)...At San Francisco (Nov. 5): Registered two tackles (one solo), a pass defensed and tied for the team lead with two QB hits on 35 defensive snaps. Also appeared on one play on special teams. Put pressure on QB Nick Mullens early in the second quarter, forcing a throw that was intercepted by S Raven Greene and returned to the GB 38-yard line. The Packers would score a TD on the ensuing drive to take a 14-3 lead...Vs. Jacksonville (Nov. 15): Tied for No. 3 on the team with five tackles (four solo) while also registering a scok two textles for a lose and a QB bit With wells of the solo of the registering a sack, two tackles for a loss and a QB hit. With under a minute and half to play and GB protecting a four-point lead, sacked QB Jake Luton for a loss of 10 yards on third-and-16, forcing a fourth-and-26 from the JAX 48-yard line that the Jaguars did not convert... At Indianapolis (Nov. 22): Finished with four tackles (three solo) and a tackle for a loss on 67 defensive snaps...Vs. Chicago (Nov. 29): Played 45 snaps (No. 2 among SIALUS...VS. CHICAGO (NOV. 291): Played 45 SNAPS (NO. 2 AMONG LBs) and registered three tackles (two solo), a sack, two QB hits, a tackle for a loss and returned a QB Mitchell Trubisky fumble caused by LB Za'Darius Smith 14 yards for a TD to give Green Bay a 27-3 lead late in the second quarter...Vs. Philadephia (Dec. 6): Played on 47 defensive snaps (No. 3 among LBs) and was second among LBs with five tackles (three solo), a half-sack, a tackle for a loss a QB bit and a song defeated Basert. was second among LBS with the tacking times boild, a hair-sack, a tackle for a loss, a QB hit and a pass defensed. Brought down RB Miles Sanders for a loss of 4 yards on first-and-10 from the GB 49-yard line and the Eagles didn't gain another yard and punted after a three-and-out in the third quarter. Teamed with LB punted after a three-and-out in the third quarter. Teamed with LB Za'Darius Smith to sack OB Jalen Hurts for a loss of 3 yards on second-and-10 from the PHI 41-yard line with GB up seven with just under four minutes to play in the fourth quarter. The Eagles did not convert the third-and-13 and punted. Green Bay scored a TD on the ensuing drive to go up by 14. With under two minutes and the standard little search that the Charles of the search that Charles are the content of the search that Charles are the charles of the search that the sear To differ the distinguished by the part of the play, tipped a Hurts pass that was intercepted by S Darnell Savage, sealing the victory...At Detroit (Dec. 13): Started and played 56 defensive snaps (No. 2 among LBs) and registered two tackles (both solo)...Vs. Carolina (Dec. 19): Played 52 snaps (No. 2 among LBs) and posted two tackles (one solo), a sack, a tackle for a loss and a QB hit. On the Panthers' second drive of the game scaked QB. Faddy Bridgawater for a loss of A wards. the game, sacked QB Teddy Bridgewater for a loss of 4 yards, forcing a third-and-14 that was not converted as Carolina settled for a field goal...Vs. Tennessee (Dec. 27): Started and played 45 defensive snaps (No. 2 among LBs), recording three tackles (two solo), a OB hit and a pass defensed...At Chicago (Jan. 3): Started and played on 62 defensive snaps (No. 2 among LBs) and registered a QB hit.

REGULAR SEASON COMPARISON: DEFENSIVE - LOS ANGELES RAMS

									_					
			1	TACKLES								I	MISC	
DATE OPP	W/L	GP/GS	TOT	SOLO	ASST	SACK	YDS.	INT	TFL	PD	QBH	TD	FF	FR
9/20/15 WAS vs. SL	W	Р	0	0	0	0.0	0	0	0	1	0	0	0	0
9/17/17 WAS @ LA	W	S	3	2	1	1.0	7	0	1	0	2	0	0	0
TOTALS	2/0	2/1	3	2	- 1	1.0	7	Π	- 1	- 1	2	n	n	n

PRES	STON SMIT	H'S NF	L RE	GU	LAF	R SE	EAS	ON	DEF	ENSI	VE S	ST#	ATIS	TI	cs										
							TA	CKLE	S			IN	TERC	EPT	101	IS	0.	FU	MB		5	T		M	ISC
DATE	TEAM	GP	GS	TK	S	Α	TFL	YDS	SK	YDS	QBH	NO	YDS	LG	TD	PD	FF	FR	YDS	ΤK	S	۱F	F FI	RS	Α
2015	Washington	16	2	30	20	10	6	39	8.0	77.0	10	0	0	0	0	4	2	1	0	5	4	1	1	0 0	0
2016	Washington	16	16	38	22	16	8	37	4.5	31.5	12	1	22	22	0	3	0	0	0	0	0	וכ	0	0 0	0
2017	Washington	16	16	42	31	11	10	48	8.0	40.5	21	2	26	18	0	3	1	1	12	0	0	וכ	0	0 0	0
2018	Washington	16	16	53	30	23	5	26	4.0	32.5	16	1	3	3	0	3	0	1	1	0	0	וכ	0	0 0	0
2019	Packers	16	16	75	42	33	11	69	12.0	88.0	29	1	5	5	0	3	1	0	0	0	0	וס	0	0 0	0
2020	Packers	16	13	42	29	13	7	25	4.0	24.0	11	0	0	0	0	3	0	1	14	0	0	וכ	0	0 0	0
NFL T	OTALS	96	79	280	174	106	47	244	40.5	293.5	99	5	56	22	0	19	4	4	27	5	4	1	1	0 0	0

PRES	STON SMIT	H'S NFI	L PO	ST	SI	E#	4SO	N DE	FE	NSI\	/E S	TAT	rist	ICS	5											
							T	ACKL	ES			IN	TERC	EPT	ION	<u>\$</u>	0.	. FU	MB			ST			MI	SC
DATE	TEAM	GP	GS	TK	S	Α	TFL	YDS	SK	YDS	QBH	NO	YDS	LG	TD	PD	FF	FR	YDS	TK	S	Α	FF	FR	S	Α
2015	Washington	1	0	3	2	1	1	5	1.0	5.0	1	0	0	0	0	0	0	0	0	0	0	0	0	0	0	0
2019	Packers	2	2	7	4	3	1	6	2.0	6.0	3	0	0	0	0	0	0	0	0	0	0	0	0	0	0	0
NFL TO	OTALS	3	2	10	6	4	2	11	3.0	11.0	4	0	0	0	0	0	0	0	0	0	0	0	0	0	0	0

SINGLE-GAME HIGHS: DEFENSIVE

...2 more at 1.

Total Tackles 9 vs. Carolina Panthers, Nov 10, 2019 Tackles For Loss 2 vs. Jacksonville Jaguars, Nov 15, 2020 9 at Los Angeles Chargers, Nov 03, 2019 2 vs. Carolina Panthers, Nov 10, 2019 Sacks 3.0 vs. Denver Broncos, Sep 22, 2019 ...8 more at 2. 1 vs. Minnesota Vikings, Sep 15, 2019 3.0 at Philadelphia Eagles, Dec 26, 2015 Interceptions Passes Defensed 1 vs. Tennessee Titans, Dec 27, 2020 1 vs. Houston Texans, Nov 18, 2018 1 vs. Philadelphia Eagles, Dec 06, 2020 ...3 more at 1. 22 vs. Minnesota Vikings, Nov 13, 2016 Interception Return Yards ...17 more at 1. Forced Fumbles 1 vs. Denver Broncos, Sep 22, 2019 18 vs. Arizona Cardinals. Dec 17, 2017 1 vs. Denver Broncos, Dec 24, 2017 Special Teams Tackles 1 at Dallas Cowboys, Jan 03, 2016

Fumble Recoveries 1 vs. Chicago Bears, Nov 29, 2020 ...3 more at 1.
1 vs. Dallas Cowboys, Oct 21, 2018 ...2 more at 1.
2. 2 more at 1.

Special Teams Forced Fumbles 1 vs. Miami Dolphins, Sep 13, 2015

1 vs. New York Giants, Nov 29, 2015

					Ţ	ACKLI	ES			INT	TERC	EPT	ION	S	0.	FUN	ИΒ	S 1			MIS	C		
DATE	OPPONENT	P/S	TK	S	A SK	YDS	TFL	YDS	QBH	NO	YDS	LG	TD	PD	FF	FR \	/DS	TK S A	FF I	FR	S	Α	W/L	SCORE
09/13	at Vikings	S	0	0	0.0	0.0	0	0	0	0	0	0	0	0	0	0	0	000	0	0	0	0	W	43-34
09/20	Lions	S	3	2	1 0.5	2.5	0	0	1	0	0	0	0	0	0	0	0	000	0	0	0	0	W	42-21
09/27	at Saints	S	3	1	2 0.0	0.0	0	0	0	0	0	0	0	0	0	0	0	000	0	0	0	0	W	37-30
10/05	Falcons	S	2	2	0.0	0.0	0	0	0	0	0	0	0	0	0	0	0	000	0	0	0	0	W	30-16
10/18	at Buccaneers	S	1	1	0.0	0.0	0	0	1	0	0	0	0	0	0	0	0	000	0	0	0	0	L	10-38
10/25	at Texans	S	3	2	1 0.0	0.0	1	1	0	0	0	0	0	0	0	0	0	000	0	0	0	0	W	35-20
11/01	Vikings	S	3	3	0.0	0.0	0	0	0	0	0	0	0	0	0	0	0	000	0	0	0	0	L	22-28
11/05	at 49ers	S	2	1	1 0.0	0.0	0	0	2	0	0	0	0	1	0	0	0	000	0	0	0	0	W	34-17
11/15	Jaguars	S	5	4	1 1.0	10.0	2	10	1	0	0	0	0	0	0	0	0	000	0	0	0	0	W	24-20
11/22	at Colts	S	4	3	1 0.0	0.0	1	0	0	0	0	0	0	0	0	0	0	000	0	0	0	0	L	31-34+
11/29	Bears	Р	3	2	1 1.0	6.0	1	6	2	0	0	0	0	0	0	1	14	000	0	0	0	0	W	41-25
12/06	Eagles	Р	5	3	2 0.5	1.5	1	4	1	0	0	0	0	1	0	0	0	000	0	0	0	0	W	30-16
12/13	at Lions	S	2	2	0.0	0.0	0	0	0	0	0	0	0	0	0	0	0	000	0	0	0	0	W	31-24
12/19	Panthers	Р	3	1	2 1.0	4.0	1	4	1	0	0	0	0	0	0	0	0	000	0	0	0	0	W	24-16
12/27	Titans	S	3	2	1 0.0	0.0	0	0	1	0	0	0	0	1	0	0	0	000	0	0	0	0	W	40-14
01/03	at Bears	S	0	0	0.0	0.0	0	0	1	0	0	0	0	0	0	0	0	000	0	0	0	0	W	35-16
2020 T	OTALS	16-13	42	29	13 4.0	24.0	7	25	11	0	0	0	0	3	0	1	14	000	0	0	0	0	13-3	

^{+ -} Overtime

Ht: 6-4 | Wt: 272 | Born: September 8, 1992 | NFL Games Played/Started: 90/48 | Acquired: UFA-19 (BAL)

AT A GLANCE ...

- » First name is pronounced zuh-DAIR-ee-us
- Named to the Pro Bowl for the second straight season and first as an original selection after tying for No. 4 in the NFL with 12.5 sacks. Is the first Packer defender to earn a selection in consecutive years since LB Clay Matthews in 2014-15
- After recording a total of four forced fumbles in the first five years of his career (2015-19), tied for No. 3 in the NFL with four forced fumbles in 2020
- Posted the most sacks (26.0) by a player in his first two seasons with the Packers.
- Is tied for No. 3 in the NFL with 26.0 sacks since 2019
- With 13.5 sacks in 2019 and 12.5 in 2020, he matched the longest streak in team history with back-to-back seasons with 12-plus sacks (five others) and was the first to do so since DE Aaron Kampman (2006-07
- Is one of three NFL players (Aaron Donald and T.J. Watt) with 12-plus sacks in both 2019 and 2020.
- Led the team and ranked in the top 10 among NFL linebackers this season in sacks (12.5, t-No. 2), QB hits (23, No. 2) and tackles for
- Registered a sack in 10 games during the 2020 regular season, tied for No. 1 in the NFL for the 2020 season and for the most by a Packer in a single season (Tim Harris, 10 games in 1988 and
- » Named NFC Defensive Player of the Week for the second time in his career (2018) after the Week 4 win over Atlanta where he registered three sacks. He is the only player in the league to have a three-sack game in each of the last three seasons
- Registered a sack in each of the first two games of the 2020 season for the first time in his career
- Made his first career Pro Bowl in his first season with the Packers, an injury replacement for Chicago Bears LB Khalil Mack.
- Posted the most sacks in franchise history by a player in his first season with the Packers, with his 13½ sacks ranking No. 6 in the NFL in 2019 and tying for No. 5 for a single season in team history.
- Spent the first four seasons of his career in Baltimore, (2015-18), helping the Ravens rank in the top five in the league in overall defense (No. 3, 319.4 ypg), run defense (No. 2, 96.8 ypg) and scoring defense (No. 5, 20.5 ppg) over that span.
- » Of his 18½ sacks during his time in Baltimore, 12½ of them came on third down, the most on the Ravens from 2015-18.

 Appeared in all 16 games with eight starts in 2018 and posted 45
- tackles (26 solo) and a team-leading 81/2 sacks for a Baltimore defense that finished No. 1 in the NFL in overall defense (292.9 ypg) and No. 2 in scoring defense (17.9 ppg).
- According to Sportradar, ranked No. 3 among NFL linebackers with 25 QB hits and was tied for No. 6 in total pressures sacks/hurries/knockdowns) with 35 in 2018.
- Started all 24 games in his two seasons at Kentucky, recording 120 tackles (50 solo), 14 tackles for a loss, 101/2 sacks, three passes defensed and two fumble recoveries

2020 SEASON: Started all 16 contests and tied for No. 4 in the NFL with 12.5 sacks and tied for No. 3 with a career-best four forced fumbles (most by a Packer since LB Julius Peppers posted four in 2014)...Led the team and ranked in the top 10 among NFL linebackers in QB hits (23, No. 2) and tackles for a loss (12, t-No. 6)...Also posted 51 tackles (36 solo), two passes defensed and two fumble recoveries...Is the first Packer with 12-plus sacks and four-plus forced fumbles in a season since DE Kabeer Gbaja-Biamila...Was one of six NFL players with 12-plus sacks this season...Became the first Packer to have five sacks in the first four games of the season since Clay Matthews (seven in

2012)...At Minnesota (Sept. 13): Started and saw action on 43 snaps on defense, recording two tackles (both solo), a sack, a tackle for a loss and a QB hit. It marked the fourth year in a row he recorded a sack in the season opener. Is one of three players (CHI DT Akiem Hicks and ARI LB Chandler Jones) to register a Ack in Week 1 in each of the last four seasons (2017-20). Midway through the first quarter, sacked OB Kirk Cousins on third-and-eight for a loss of 7 yards, forcing a punt. The Packers ensuing drive started on the GB 40-yard line and resulted in a TD to take an eight-point lead...Vs. Detroit (Sept. 20): Played the second-most snaps (56) on the defense, posting four tackles (three solo), a sack, a tackle for a loss and two QB hits. Took down QB Matt Stafford on second-and-six in the second quarter to force a third-and-16 from the Detroit 1-yard line, and then on third down, tackled RB Adrian Peterson after a 4-yard gain to force a punt. The Packers' ensuing drive resulted in a TD and put Green Bay up, 17-14...**At New Orleans (Sept. 27):** Played on 56 defensive snaps and seven on special teams, recording two tackles (one solo) and forcing and recovering a fumble of QB Taysom Hill at the GB 43-yard line early in the fourth quarter. The ensuing drive finished off with a field goal to give the Packers a 30-27 lead with just under nine minutes to play...**Vs. Atlanta** (Oct. 5): Named NFC Defensive Player of the Week for the second (Uct. 5): Named NFC Detensive Player of the Week for the second time in his career (2018) after leading the team with eight tackles (six solo), three sacks, four tackles for a loss and five QB hits. It was the third three-plus sack game of his career (3.3 at MIN in 2019 and 3.0 at TEN in 2018)...At Tampa Bay (Oct. 25): In 49 defensive plays, recorded a tackle and a QB hit...At Houston (Oct. 25): Posted three tackles (two solo), a sack, a tackle for a loss and two QB hits on 50 defensive plays. Took down QB Deshaun Watson for a loss of 6 yards in the second quarter, forcing a third-and-15 that Houston did not convert...Vs. Minnesota (Nov. 1): Played 47 snaps on defense and registered a tackle for a loss and finished No. 2 on the team with six tackles (three solo)...At San Francisco (Nov. 5): Played on 35 defensive snaps and one on special teams, recording two tackles (both solo), a sack, two QB hits, a forced fumble and a fumble recovery on defense. In the third quarter, forced a fumble he recovered on a sack of QB Nick Mullens to give GB the ball at the SF 47-yard line. The Packers' ensuing drive resulted in a field goal to take a 31-3 lead...**Vs**. Jacksonville (Nov. 15): Posted five tackles (four solo), a sack, a tackle for a loss and two QB hits. Took down QB Jake Luton on third and 8 in the third quarter to force a punt...**At Indianapolis** (Nov. 22): Finished with six tackles (five solo), a tackle for a loss, two QB hits and a pass defensed...Vs. Chicago (Nov. 29): Posted two tackles (one solo), a sack, a forced fumble and three QB hits. Late in the second quarter, forced a fumble on QB Mitchell Trubisky that was picked up and returned 14 yards for TD by LB Preston Smith to give the Packers 27-3 lead... Vs. Philadelphia: Finished with three tackles (two solo), 1.5 sacks, a tackle for a loss and a QB hit. Teamed with LB Preston Smith to sack QB Jalen Hurts for a loss of 3 yards on second-and-10 from the PHI 41-yard line with GB up seven with just under four minutes to 41-yard line with GB up seven with just under four minutes to play in the fourth quarter. The Eagles did not convert the third-and-13 and punted. Green Bay scored a TD on the ensuing drive to go up by 14...At Detroit (Dec. 13): Played on 59 defensive snaps (the most among DL and LBs) and recorded a pass defensed...Vs. Carolina (Dec. 19): Led the front seven with 60 snaps played, finishing with three tackles (all solo), a sack, a tackle for a loss and a QB hit...Vs. Tennessee (Dec. 27): Registered two tackles (one solo), a sack, a QB hit and a forced fumble. In the second negret forced a fumble on a sack of QB. fumble. In the second quarter, forced a fumble on a sack of QB Ryan Tannehill on third-and-17, forcing a punt...At Chicago (Jan. 3): Led Green Bay's LBs with 66 snaps played and finished with two tackles (one solo).

ZA'D	ARIUS S	SMITH'S N	IFL R	EG	ULA	۱R	SEA	150	N D	EFEN	SIVE	E S	TAT	IS'	ГІС	s									
							TA	CKLI	ES			IN	TERC	EPT	ION	S	0.	FU	MB		S	Т		MI	SC
DATE	TEAM	GP	GS	TK	S	Α	TFL	YDS	SK	YDS	QBH	NO	YDS	LG	TD	PD	FF	FR	YDS	TK	SA	FF	FR	S	Α
2015	Ravens	15	0	30	20	10	7	28	5.5	24.5	7	0	0	0	0	1	0	0	0	0	0 0	0	0	0	0
2016	Ravens	13	4	20	10	10	4	16	1.0	9.0	4	0	0	0	0	1	1	0	0	0	0 0	0	0	0	0
2017	Ravens	14	4	24	15	9	3	16	3.5	22.0	16	0	0	0	0	1	1	0	0	0	0 0	0	0	0	0
2018	Ravens	16	8	45	26	19	10	56	8.5	61.0	25	0	0	0	0	2	1	0	0	0	0 0	0	0	0	0
2019	Packers	16	16	78	44	34	19	126	13.5	112.5	51	0	0	0	0	0	1	0	0	0	0 0	0	0	0	0
2020	Packers	16	16	51	36	15	12	60	12.5	81.5	23	0	0	0	0	2	4	2	0	0	0 0	0	0	0	0
NFL TO	OTALS	90	48	248	151	97	55	302	44.5	310.5	126	0	0	0	0	7	8	2	0	0	0 0	0	0	0	0

ZA'D	ARIUS S	MITH'S NF	L P	os	T	SE	AS	ON E	DEF	ENS	IVE	ST	ATIS	TIC	S											
							T	ACKL	ES			IN	TERC	EPT	ION	S	0.	. FU	MB			ST			MI	SC
DATE	TEAM	GP	GS	TK	S	Α	TFL	YDS	SK	YDS	QBH	NO	YDS	LG	TD	PD	FF	FR	YDS	TK	S	Α	FF	FR	S	Α
2018	Ravens	1	1	1	1	0	0	0	0.0	0.0	0	0	0	0	0	0	0	0	0	0	0	0	0	0	0	0
2019	Packers	2	2	9	5	4	1	4	2.0	4.0	3	0	0	0	0	0	0	0	0	0	0	0	0	0	0	0
NFL TO	OTALS	3	3	10	6	4	1	4	2.0	4.0	3	0	0	0	0	0	0	0	0	0	0	0	0	0	0	0

SINGLE-GAME HIGHS: DEFENSIVE

10 at Los Angeles Chargers, Nov 03, 2019 8 vs. Atlanta Falcons, Oct 05, 2020 **Total Tackles**

...1 more at 8.

3.5 at Minnesota Vikings, Dec 23, 2019 3.0 vs. Atlanta Falcons, Oct 05, 2020 Sacks

...1 more at 3.0. 1 at Detroit Lions, Dec 13, 2020

Passes Defensed 1 at Indianapolis Colts, Nov 22, 2020

...5 more at 1.

1 vs. Tennessee Titans, Dec 27, 2020 1 vs. Chicago Bears, Nov 29, 2020 ...6 more at 1. Forced Fumbles

Fumble Recoveries 1 at San Francisco 49ers, Nov 05, 2020

1 at New Orleans Saints, Sep 27, 2020 5 at Minnesota Vikings, Dec 23, 2019 4 vs. Atlanta Falcons, Oct 05, 2020 Tackles For Loss

2020 GAME-BY-GAME REGULAR SEASON STATISTICS (PACKERS)

	-			_		_					_	,	•				,								
						T/	CKLE	S			INT	ERC	EPT	ION	S	0.	FUME	3	S			MIS	C		
DATE	OPPONENT	P/S	TK	S	Α	SK	YDS	TFL	YDS	QBH	NO '	YDS	LG	TD I	PD	FF I	FR YD	S	TK S A	FF	FR	S	Α	W/L	SCORE
09/13	at Vikings	S	2	2	0	1.0	7.0	1	7	1	0	0	0	0	0	0	0	0	000	0	0	0	0	W	43-34
09/20	Lions	S	4	3	1	1.0	10.0	1	10	2	0	0	0	0	0	0	0	0	000	0	0	0	0	W	42-21
09/27	at Saints	S	2	1	1	0.0	0.0	0	0	0	0	0	0	0	0	1	1	0	000	0	0	0	0	W	37-30
10/05	Falcons	S	8	6	2	3.0	25.0	4	27	5	0	0	0	0	0	0	0	0	000	0	0	0	0	W	30-16
10/18	at Buccaneers	S	1	0	1	0.0	0.0	0	0	1	0	0	0	0	0	0	0	0	000	0	0	0	0	L	10-38
10/25	at Texans	S	3	2	1	1.0	6.0	1	6	2	0	0	0	0	0	0	0	0	000	0	0	0	0	W	35-20
11/01	Vikings	S	6	3	3	0.0	0.0	1	1	0	0	0	0	0	0	0	0	0	000	0	0	0	0	L	22-28
11/05	at 49ers	S	2	2	0	1.0	9.0	0	0	2	0	0	0	0	0	1	1	0	000	0	0	0	0	W	34-17
11/15	Jaguars	S	5	4	1	1.0	2.0	1	2	2	0	0	0	0	0	0	0	0	000	0	0	0	0	W	24-20
11/22	at Colts	S	6	5	1	0.0	0.0	1	0	2	0	0	0	0	1	0	0	0	000	0	0	0	0	L	31-34+
11/29	Bears	S	2	1	1	1.0	4.0	0	0	3	0	0	0	0	0	1	0	0	000	0	0	0	0	W	41-25
12/06	Eagles	S	3	2	1	1.5	3.5	1	2	1	0	0	0	0	0	0	0	0	000	0	0	0	0	W	30-16
12/13	at Lions	S	0	0	0	0.0	0.0	0	0	0	0	0	0	0	1	0	0	0	000	0	0	0	0	W	31-24
12/19	Panthers	S	3	3	0	1.0	5.0	1	5	1	0	0	0	0	0	0	0	0	000	0	0	0	0	W	24-16
12/27	Titans	S	2	1	1	1.0	10.0	0	0	1	0	0	0	0	0	1	0	0	000	0	0	0	0	W	40-14
01/03	at Bears	S	2	1	1	0.0	0.0	0	0	0	0	0	0	0	0	0	0	0	000	0	0	0	0	W	35-16
2020 T	OTALS	16-16	51	36	15	12.5	81.5	12	60	23	0	0	0	0	2	4	2	0	000	0	0	0	0	13-3	

+ - Overtime

Ht: 6-5 | Wt: 214 | Born: September 30, 1996 | NFL Games Played/Started: 24/8 | Acquired: D6-18

AT A GLANCE ...

- » First name is pronounced eck-wah-nihm-ee-ous.
- Spent the entire 2019 season on injured reserve due to an ankle injury sustained in the preseason
- Played in 12 games with seven starts in 2018 and posted 21 receptions for 328 yards (15.6 avg.). Ranked No. 5 in the league among rookies (min. 15 rec.) in yards per catch.
- Of his 21 receptions on the season, 13 picked up first downs (58.3 percent) and 12 were for 15-plus yards (52.2 percent).
 Teamed with WR Marquez Valdes-Scantling to become the first
- rookie duo in team history to both register 20-plus receptions with an average of 15.0-plus yards per catch.
- Started 25 of the 32 games he played in over three seasons at Notre Dame, catching 92 passes for 1,484 yards (16.1 avg.) and 13
- » Named Notre Dame's Offensive Player of the Year as a sophomore in 2016 after leading the Irish with 58 receptions for 961 yards (16.5 avg.) and nine TDs. Ranked No. 6 in receiving yards, tied for No. 6 in TD receptions and No. 7 in receiving yards per game (80.1) among FBS freshmen and sophomores.

2020 SEASON: Played in 11 games with one start and was inactive for one contest...Posted seven receptions for 117 yards (16.7 avg.) and a TD, with six picking up first downs, one carry for 7 yards and a tackle on special teams...Was placed on injured reserve (knee) on Sept. 19 and then was activated from injured

reserve on Oct. 17...**At Minnesota (Sept. 13):** Inactive (healthy scratch)...**At Tampa Bay (Oct. 18):** Played 11 snaps on offense and six on special teams...**At Houston (Oct. 25):** Appeared on three plays on offense and nine on special teams, downing a JK Scott punt at the Houston 2-yard line in the second quarter. "Vs. Minnesota (Nov. 1): Played 22 snaps on offense and posted a 12-yard reception. Also appeared on eight plays on special teams and recorded a tackle. "At San Francisco (Nov. 5): Played four and recorded a decker...Al san Francisco (Nov. 9). Played four snaps on offense and five on special teams...Vs. Jacksonville (Nov. 15): Appeared on 31 plays on offense...At Indianapolis (Nov. 22): Started as the third WR for the first time on the season, appearing on 15 snaps on offense. Posted a 23-yard season, appearing on 15 snaps on oriense. Posted a 23-yard reception, taking a screen pass down to the Indianapolis 2-yard line to set up RB Aaron Jones' 2-yard TD run on the next play... Vs. Chicago (Nov. 29): Played 38 snaps and registered a season-high two receptions for 39 yards (19.5 avg.), including a 24-yarder on a third-and-10 in the third quarter, and added a 7-yarder on the Philidelphic (Dec 1). yard run... Vs. Philadelphia (Dec. 6): Appeared on 11 plays on offense and one on special teams and posted a 7-yard reception offense and one on special teams and posted a 7-yard reception before departing the game in the fourth quarter (concussion evaluation)...At Detroit (Dec. 13): Played on 17 snaps on offense and registered a 15-yard reception...Vs. Carollina (Dec. 19): Appeared on 11 plays on offense and one special teams...Vs. Tennessee (Dec. 27): Appeared on 18 plays on offense and three on special teams, posting his first career TD reception when he caught a 21-yarder from OB Aaron Rodgers on the opening play of the second quarter. Came across the field to free himself from CB Deemand Vinn II to make the arch in the and zone. CB Desmond King II to make the grab in the end zone... At Chicago (Jan. 3): Played 15 snaps on offense.

REGULAR SEASON COMPARISON: RECEIVING - LOS ANGELES RAMS

DATE OPP	W/L GP/GS	REC	YDS.	AVG.	TD	LG	TGTS	YAC
10/28/18 GB @ LA	L P	2	31	15.5	0	23	2	9
TOTALS	0/1 1/0	2	31	15.5	0	23	2	9

EQUANIMEOUS ST. BROWN'S NFL REGULAR SEASON RUSHING/RECEIVING STATISTICS

					REC	EIVING				RUS	SHING		
DATE	TEAM	GP	GS	NO.	YDS.	AVG.	LG	TD	NO.	YDS.	AVG.	LG	TD
2018	Packers	12	7	21	328	15.6	54	0	1	5	5.0	5	0
2020	Packers	12	1	7	117	16.7	24	1	1	7	7.0	7	0
NFL T	OTALS	24	8	28	445	15.9	54	1	2	12	6.0	7	0

SINGLE-GAME HIGHS: RUSHING/RECEIVING

Rush Attemnts 1 vs. Chicago Bears, Nov 29, 2020 1 at Minnesota Vikings, Nov 25, 2018 Rushing Yards 7 vs. Chicago Bears, Nov 29, 2020 5 at Minnesota Vikings, Nov 25, 2018 Longest Runs 7 vs. Chicago Bears, Nov 29, 2020 5 at Minnesota Vikings, Nov 25, 2018 5 at New York Jets, Dec 23, 2018 Receptions 3 at Minnesota Vikings, Nov 25, 2018

.1 more at 3.

Receiving Yards 94 at New York Jets. Dec 23, 2018

89 at Detroit Lions, Oct 07, 2018 54 at Detroit Lions, Oct 07, 2018 Longest Receptions 34 at New York Jets, Dec 23, 2018 Receiving TDs All-purpose vards

Special Teams Tackles Miscellaneous Tackles Most TDs

1 vs. Tennessee Titans, Dec 27, 2020 94 at New York Jets. Dec 23, 2018 89 at Detroit Lions, Oct 07, 2018 1 vs. Minnesota Vikings, Nov 01, 2020 1 vs. Tennessee Titans, Dec 27, 2020

1 vs. Tennessee Titans, Dec 27, 2020

				REC	EIVING				RUS	HING				
DATE	OPPONENT	P/S	NO.	YDS.	AVG.	LG	TD	NO.	YDS.	AVG.	LG	TD	W/L	SCORE
09/13	at Vikings					GAME I	INACTIV	/E/INJUR	Υ				W	43-34
09/20	Lions					INJU	JRED RE	ESERVE					W	42-21
09/27	at Saints					INJU	JRED RE	ESERVE					W	37-30
10/05	Falcons					INJU	JRED RE	ESERVE					W	30-16
10/18	at Buccaneers	Р	0	0	0.0	0	0	0	0	0.0	0	0	L	10-38
10/25	at Texans	Р	0	0	0.0	0	0	0	0	0.0	0	0	W	35-20
11/01	Vikings	Р	1	12	12.0	12	0	0	0	0.0	0	0	L	22-28
11/05	at 49ers	Р	0	0	0.0	0	0	0	0	0.0	0	0	W	34-17
11/15	Jaguars	Р	0	0	0.0	0	0	0	0	0.0	0	0	W	24-20
11/22	at Colts	S	1	23	23.0	23	0	0	0	0.0	0	0	L	31-34+
11/29	Bears	Р	2	39	19.5	24	0	1	7	7.0	7	0	W	41-25
12/06	Eagles	Р	1	7	7.0	7	0	0	0	0.0	0	0	W	30-16
12/13	at Lions	Р	1	15	15.0	15	0	0	0	0.0	0	0	W	31-24
12/19	Panthers	Р	0	0	0.0	0	0	0	0	0.0	0	0	W	24-16
12/27	Titans	Р	1	21	21.0	21t	1	0	0	0.0	0	0	W	40-14
01/03	at Bears	Р	0	0	0.0	0	0	0	0	0.0	0	0	W	35-16
2020 T	OTALS	12-1	7	117	16.7	24	1	1	7	7.0	7	0	13-3	

^{+ -} Overtime

Ht: 6-4 | Wt: 316 | Born: May 15, 1997 | Acquired: D6c-20

AT A GLANCE ...

- » Last name is pronounced step-uh-nack.
- » Was drafted by Green Bay with the third of three picks in the sixth round (No. 209 overall), becoming the eighth offensive lineman from the University of Indiana to be selected by the Packers in franchise history.
- » Appeared in 41 career games at Indiana with 31 starts, opening 30 contests at right guard and one at left guard.
- » Earned third-team All-Big Ten honors from the media in 2019 after helping the Hoosiers set a single-season school record with 3,931 passing yards, an average of 302.4 yards per game that ranked No.
- passing yards, an average of the Art Table page 13 in the nation.

 Blocked for an Indiana offense that posted 5,626 total yards and 413 points in 2019, both totals ranking No. 3 in school history.

 Started all 12 games at RG as a junior in 2018 and helped the
- Hoosiers rank No. 3 in the Big Ten in passing offense (257.8 ypg).

 » Earned all-state and all-district honors in 2014 as a senior at Ross
- High School in Hamilton, Ohio.

2020 SEASON: Was inactive (knee) for four contests... Was on reserve/non-football injury for the first 12 games of the season before being activated on Dec. 9... At Detroit (Dec. 13): Inactive (knee)... Vs. Carolina (Dec. 19): Inactive (knee)... Vs. Tennessee (Dec. 27): Inactive (knee)... At Chicago (Jan. 3): Inactive (knee). Ht: 6-4 | Wt: 251 | Born: June 26, 1996 | NFL Games Played/Started: 18/1 | Acquired: D3-19

AT A GLANCE ...

- » Appeared in six games with one start during the regular season in 2019 after spending the first eight games of the season on injured receive (ankla)
- » Played in both playoff contests with one start and caught a 9-yard TD pass in the NFC Championship Game at San Francisco, becoming just the second rookie tight end in team history (Richard Rodgers) to catch a TD pass in the postseason.
- » Selected by the Packers in the third round (No. 75 overall) of the 2019 NFL Draft, becoming the highest-drafted tight end by Green Bay since Bubba Franks in 2000 (No. 14 overall).
- Earned first-team All-America honors from The Associated Press in 2018 after setting Texas A&M records for a tight end with 10 receiving TDs and 832 receiving yards.
- » Finished No. 1 in the country among tight ends in receiving TDs and ranked No. 2 in receiving yards (832) and yards per catch (17.3 avg.) in 2018.

2020 SEASON: Played in 12 games, seeing action on offense and special teams, and had 12 receptions for 114 yards (9.5 avg.) and a TD...Was sidelined for four games (concussion)... At Minnesota (Sept. 13): Appeared on 12 snaps on offense and 13 on special teams...Vs. Detroit (Sept. 20): Played 16 snaps on offense and 16 on special teams... At New Orleans (Sept. 27): Played 20 snaps and posted the first catches of his career in the regular season, hauling in three passes for 36 yards (12.0 avg.). His first grab came early in the fourth quarter as he made a catch in the flat and took it took the sideline for a 12-yard pickup. Later in the quarter, made a back-shoulder catch for a career-long 23-

yard gain to the New Orleans 31 on a scoring drive that would put Green Bay ahead, 37-27...Vs. Atlanta (Oct. 5): Played 14 snaps on offense and four on special teams...At Tampa Bay (Oct. 18): Appeared on 20 plays on offense and two on special teams...At Houston (Oct. 25): Played 20 snaps on offense and posted his first career regular-season TD catch, coming across the field to make a left-handed grab for a 3-yard score early in the second quarter...Vs. Minnesota (Nov. 1): Appeared on 28 plays on offense and posted a career-high 46 receiving yards on three catches (15.3 avg.), including a career-long 27-yarder down to the Minnesota 7 with just under three minutes remaining in the game that set up a WR Davante Adams TD catch on the next play...At San Francisco (Nov. 5): Played 18 snaps and had a 1-yard reception...Vs. Jacksonville (Nov. 15): Played 20 snaps on offense and five on special teams...At Indianapolis (Nov. 22): Played 16 snaps on offense and 10 on special teams, posting three receptions for 23 yards (7.7 avg.)...Vs. Chicago (Nov. 29): Appeared on 16 plays on offense and five on special teams and posted a 5-yard reception. Also recorded his first career kickoff return, an 8-yarder late in the first hali...Vs. Philadelphia (Dec. 6): Played three snaps on offense and one on special teams hefore exiting the game in the second quarter (concussion)...At Chicago (Nov. 3): Inactive (concussion)...Vs. Carolina (Dec. 19): Inactive (concussion)...Ns. Tennessee (Dec. 27): Inactive (concussion)...Ns. Tennessee (Dec. 27): Inactive (concussion)...Ns. Carolina (Dec.

JACE STERNBERGER'S NFL REGULAR SEASON RUSHING/RECEIVING STATISTICS

					REC	EIVING				RU	SHING		
DATE	TEAM	GP	GS	NO.	YDS.	AVG.	LG	TD	NO.	YDS.	AVG.	LG	TD
2019	Packers	6	1	0	0	0.0	0	0	0	0	0.0	0	0
2020	Packers	12	0	12	114	9.5	27	1	0	0	0.0	0	0
NFL T	OTALS	18	1	12	114	9.5	27	1	0	0	0.0	0	0

JACE STERNBERGER'S NFL POSTSEASON RUSHING/RECEIVING STATISTICS

					REC	EIVING				RU	SHING		
DATE	TEAM	GP	GS	NO.	YDS.	AVG.	LG	TD	NO.	YDS.	AVG.	LG	TD
2019	Packers	2	1	3	15	5.0	8t	1	0	0	0.0	0	0
NFL TO	OTALS	2	1	3	15	5.0	8t	1	0	0	0.0	0	0

SINGLE-GAME HIGHS: RUSHING/RECEIVING

Receptions 3 at Indianapolis Colts, Nov 22, 2020 3 vs. Minnesota Vikings, Nov 01, 2020

...1 more at 3.

Receiving Yards 46 vs. Minnesota Vikings, Nov 01, 2020 36 at New Orleans Saints, Sep 27, 2020 Longest Receptions 27 vs. Minnesota Vikings, Nov 01, 2020

Receiving TDs 23 at New Orleans Saints, Sep 27, 2020 1 at Houston Texans, Oct 25, 2020 All-purpose yards 46 vs. Minnesota Vikings, Nov 01, 2020 Kickoff Returns Kickoff Return Yards Longest Kickoff Return Special Teams Tackles Most TDs 1 vs. Chicago Bears, Nov 29, 2020 8 vs. Chicago Bears, Nov 29, 2020 8 vs. Chicago Bears, Nov 29, 2020 1 vs. Carolina Panthers, Nov 10, 2019 1 at Houston Texans, Oct 25, 2020

36 at New Orleans Saints, Sep 27, 2020

				REC	EIVING		Ì		RUS	HING				
DATE	OPPONENT	P/S	NO.	YDS.	AVG.	LG	TD	NO.	YDS.	AVG.	LG	TD	W/L	SCORE
09/13	at Vikings	Р	0	0	0.0	0	0	0	0	0.0	0	0	W	43-34
09/20	Lions	Р	0	0	0.0	0	0	0	0	0.0	0	0	W	42-21
09/27	at Saints	Р	3	36	12.0	23	0	0	0	0.0	0	0	W	37-30
10/05	Falcons	Р	0	0	0.0	0	0	0	0	0.0	0	0	W	30-16
10/18	at Buccaneers	Р	0	0	0.0	0	0	0	0	0.0	0	0	L	10-38
10/25	at Texans	Р	1	3	3.0	3t	1	0	0	0.0	0	0	W	35-20
11/01	Vikings	Р	3	46	15.3	27	0	0	0	0.0	0	0	L	22-28
11/05	at 49ers	Р	1	1	1.0	1	0	0	0	0.0	0	0	W	34-17
11/15	Jaguars	Р	0	0	0.0	0	0	0	0	0.0	0	0	W	24-20
11/22	at Colts	Р	3	23	7.7	12	0	0	0	0.0	0	0	L	31-34+
11/29	Bears	Р	1	5	5.0	5	0	0	0	0.0	0	0	W	41-25
12/06	Eagles	Р	0	0	0.0	0	0	0	0	0.0	0	0	W	30-16
12/13	at Lions					GAME I	NACTI\	/E/INJURY	′				W	31-24
12/19	Panthers					GAME I	NACTI	/E/INJURY	′				W	24-16
12/27	Titans					GAME I	NACTI\	/E/INJURY	′				W	40-14
01/03	at Bears					GAME I	NACTIV	/E/INJURY	′				W	35-16
2020 T	OTALS	12-0	12	114	9.5	27	1	0	0	0.0	0	0	13-3	

^{+ -} Overtime

Ht: 5-11 | Wt: 189 | Born: August 7, 1996 | NFL Games Played/Started: 37/11 | Acquired: FA-19

AT A GLANCE ...

- » Played in all 16 regular-season games for the Packers in 2019, seeing time on defense and special teams, and started one of two playoff games he appeared in.
- In his first season with Green Bay, posted 26 tackles (17 solo), an interception, a forced fumble, a QB hit and eight passes defensed on defense while returning three kickoffs for 48 yards (16.0 avg.) and adding two tackles on special teams
- Originally entered the NFL as an undrafted free agent with Philadelphia in 2018 and spent the first seven weeks of the 2018 season on the Eagles' practice squad before being promoted to the active roster on Oct. 26, where he would appear in five games with one start
- Played in every name for Georgia State from 2014-17, a schoolrecord 49 games, with 44 starts, and earned All-Sun Belt recognition in each of his last three seasons.

2020 SEASON: Appeared in all 16 games with 10 starts and set a new single-season career high with 40 tackles (30 solo)... Also recorded six passes defensed, one special teams tackle and one interception, which he returned 7 yards for a score... At Minnesota (Sept. 13): Played 36 snaps on defense and 11 snaps on special teams... Posted three tackles (two solo) on defense... Vs. Detroit (Sept. 20): Made the second start of his career and first in a Packer uniform, appearing on 43 defensive snaps and 13 snaps on special teams. Registered one solo tackle, two passes defensed and returned an interception for his first career touchdown, intercepting QB Matthew Stafford's pass intended for WR Danny Amendola at the Detroit 7 and returning it for the score. Becamé the first Packer with a pick-six since ČB Bashaud Breeland vs. Atlanta on Dec. 9, 2018... At New Orleans (Sept. 27): Recorded two tackles (both solo) while playing on 44 snaps on defense and 12 snaps on special teams. On a thirdand-4 play midway through the fourth quarter, sniffed out a screen pass to drop RB Alvin Kamara for no gain and force a

punt... Vs. Atlanta (Oct. 5): Played three defensive snaps. registering one assisted tackle before exiting the game with a concussion. Also played two snaps on special teams...At Tampa Bay (Oct. 18): Started and recorded three tackles (one solo) while Bay (Dct. 18): Started and recorded three tackles (one solo) while appearing on 46 defensive plays. Also played seven snaps on special teams... At Houston (Dct. 25): Started and made three tackles (all solo) and one pass defensed on a season-high 63 defensive snaps. Also played one snap on special teams... Vs. Minnesota (Nov. 1): Made one solo tackle while appearing on 13 defensive plays. Also played eight snaps on special teams... At San Francisco (Nov. 5): Started and posted an assisted tackle while appearing on 35 defensive plays. Also appeared on five snaps on special teams... Vs. Jacksonville (Nov. 15): Started and posted an assisted tackle snaps on special teams... Vs. Jacksonville (Nov. 15): Started and posted saw action on all 64 defensive snaps, recording a career-high six tackles (all solo) while playing as a base corner with CBs Kevin King and Jaire Alexander both inactive with injuries. Also played five snaps on special teams... Al Indianapolis (Nov. 22): Started as the third corner and posted five tackles (four solo) and a pass defensed while appearing on 73 defensive plays. Also got in on 12 plays on special teams... Vs. Chicago (Nov. 29): Started as the third corner and notched a solo tackle in 64 plays of action on defense. Also appeared on 13 plays on special teams... Vs. Philadelphia (Dec. 6): Started as the third CB and played 60 snaps on defense and 13 snaps on special teams... Vs. Caroling (Dec. 13): Made one solo tackle while playing 33 defensive snaps. Also got in on eight snaps on special teams... Vs. Carolina (Dec. 19): Started and wrapped up three tackles (all solo) and a pass defensed while playing 58 defensive snaps. Also recorded a tackle while playing 13 special teams snaps... Vs. Tennessee (Dec. 27): Got in for 31 plays on defense, making four tackles (three solo). Also played 10 special teams snaps... Vs. Tennessee (Dec. 27): Got in for 31 plays on defense, making four tackles (three solo). Also played 10 special teams snaps... At Chicago (Jan. 3): Started and matched his career high King and Jaire Alexander both inactive with injuries. Also played snaps...At Chicago (Jan. 3): Started and matched his career high with six tackles (three solo) and a pass defensed. Early in the fourth quarter, broke up a pass from QB Mitchell Trubisky intended for WR Allen Robinson in the right flat on fourth-and-1, forcing a turnover on downs at the GB 25 and protecting the Packers' 21-16 lead.

CHA	NDON SI	JLLIVAN'	s NF	L F	REC	GU	LAR	SE	ASC)N D	EFE	NS	IVE	ST	ATI	ST	IC	5								
							TA	CKLE	S			IN	TERC	EPT	ION	S	0.	FU	MB			ST			MI	SC
DATE	TEAM	GP	GS	TK	S	Α	TFL	YDS	SK	YDS	QBH	NO	YDS	LG	TD	PD	FF	FR	YDS	TK	S	Α	FF	FR	S	Α
2018	Eagles	5	1	11	7	4	0	0	0.0	0.0	0	0	0	0	0	1	0	0	0	0	0	0	0	0	0	0
2019	Packers	16	0	26	17	9	0	0	0.0	0.0	1	1	7	7	0	8	1	0	0	2	1	1	0	0	0	0
2020	Packers	16	10	40	30	10	0	0	0.0	0.0	0	1	7	7t	1	6	0	0	0	1	1	0	0	0	0	0
NFL TO	OTALS	37	11	77	54	23	0	0	0.0	0.0	1	2	14	7t	1	15	1	0	0	3	2	1	0	0	0	0

CHA	NDON SU	JLLIVAN'S	NF	LF	0	Sī	ΓSE	ASO	N E	EFE	NSI	VE	STA	TIS	TI	cs										
							T	ACKL	ES			IN	TERC	ЕРТ	ION	S	0.	. FU	MB			ST			MI	SC
DATE	TEAM	GP	GS	TK	S	Α	TFL	YDS	SK	YDS	QBH	NO	YDS	LG	TD	PD	FF	FR	YDS	TK	S	Α	FF	FR	S	Α
2019	Packers	2	1	1	1	0	0	0	0.0	0.0	0	0	0	0	0	0	0	0	0	0	0	0	0	0	0	0
NFL TO	OTALS	2	1	1	1	0	0	0	0.0	0.0	0	0	0	0	0	0	0	0	0	0	0	0	0	0	0	0

SINGLE-GAME HIGHS: DEFENSIVE

Total Tackles 6 at Chicago Bears, Jan 03, 2021 6 vs. Jacksonville Jaguars, Nov 15, 2020

..1 more at 6.

2 vs. Detroit Lions, Sep 20, 2020

Passes Defensed 2 at Detroit Lions, Dec 29, 2019

Forced Fumbles

1 vs. Chicago Bears, Dec 15, 2019

Interceptions

1 vs. Detroit Lions, Sep 20, 2020

Interception Return Yards

1 at Dallas Cowboys, Oct 06, 2019 7 vs. Detroit Lions, Sep 20, 2020

7 at Dallas Cowboys, Oct 06, 2019 1 vs. Carolina Panthers, Dec 19, 2020 Special Teams Tackles

1 at New York Giants, Dec 01, 2019

...1 more at 1.

					TA	CKLE	S			INT	ERC	EPT	ION	S	0.	FUM	В	S 1			MIS	C		
DATE	OPPONENT	P/S	TK	S	A SK	YDS	TFL	YDS ((BH	NO	YDS	LG	TD	PD	FF	FR YI	วร	TK S A	FF I	FR	S	A	W/L	SCORE
09/13	at Vikings	Р	2	1	1 0.0	0.0	0	0	0	0	0	0	0	0	0	0	0	000	0	0	0	0	W	43-34
09/20	Lions	S	1	1	0.0	0.0	0	0	0	1	7	7	1	2	0	0	0	000	0	0	0	0	W	42-21
09/27	at Saints	Р	2	2	0.0	0.0	0	0	0	0	0	0	0	0	0	0	0	000	0	0	0	0	W	37-30
10/05	Falcons	Р	1	0	1 0.0	0.0	0	0	0	0	0	0	0	0	0	0	0	000	0	0	0	0	W	30-16
10/18	at Buccaneers	S	3	1	2 0.0	0.0	0	0	0	0	0	0	0	0	0	0	0	000	0	0	0	0	L	10-38
10/25	at Texans	S	3	3	0.0	0.0	0	0	0	0	0	0	0	1	0	0	0	000	0	0	0	0	W	35-20
11/01	Vikings	Р	1	1	0.0	0.0	0	0	0	0	0	0	0	0	0	0	0	000	0	0	0	0	L	22-28
11/05	at 49ers	S	1	0	1 0.0	0.0	0	0	0	0	0	0	0	0	0	0	0	000	0	0	0	0	W	34-17
11/15	Jaguars	S	6	6	0.0	0.0	0	0	0	0	0	0	0	0	0	0	0	000	0	0	0	0	W	24-20
11/22	at Colts	S	5	4	1 0.0	0.0	0	0	0	0	0	0	0	1	0	0	0	000	0	0	0	0	L	31-34+
11/29	Bears	S	1	1	0.0	0.0	0	0	0	0	0	0	0	0	0	0	0	000	0	0	0	0	W	41-25
12/06	Eagles	S	0	0	0.0	0.0	0	0	0	0	0	0	0	0	0	0	0	000	0	0	0	0	W	30-16
12/13	at Lions	Р	1	1	0.0	0.0	0	0	0	0	0	0	0	0	0	0	0	000	0	0	0	0	W	31-24
12/19	Panthers	S	3	3	0.0	0.0	0	0	0	0	0	0	0	1	0	0	0	110	0	0	0	0	W	24-16
12/27	Titans	Р	4	3	1 0.0	0.0	0	0	0	0	0	0	0	0	0	0	0	000	0	0	0	0	W	40-14
01/03	at Bears	S	6	3	3 0.0	0.0	0	0	0	0	0	0	0	1	0	0	0	000	0	0	0	0	W	35-16
2020 T	OTALS	16-10	40	30	10 0.0	0.0	0	0	0	1	7	7t	1	6	0	0	0	110	0	0	0	0	13-3	

^{+ -} Overtime

Ht: 6-1 | Wt: 241 | Born: December 31, 1995 | NFL Games Played/Started: 32/1 | Acquired: D7-19

AT A GLANCE ...

- » Played in all 16 regular-season games on special teams as a rookie and registered seven tackles (tied for No. 3 on the team). Also appeared in both playoff contests on special teams and posted two tackles.
- Joined LB Rashan Gary and G Elgton Jenkins as the only Green Bay rookies to play all 16 games and both postseason contests in 2019.
 Played in 51 games with 32 starts for TCU (2014-18) and recorded
- Played in 51 games with 32 starts for TCU (2014-18) and recorded 319 tackles (168 solo), the second most by a Horned Frog in the first 18 seasons of the tenure of head coach Gary Patterson.
 Tallied 14 games with 10-plus tackles from 2015-18, ranking No. 3
- Tallied 14 games with 10-plus tackles from 2015-18, ranking No. 3 in the Big 12 over that time span (Kansas LB Joe Dineen, 22 and TCU LB Travin Howard, 17), according to sports-reference.com.
- Was a dual-threat quarterback and a safety at Reagan High School in San Antonio, Texas, earning unanimous All-District 26-5A honors as a senior.

2020 SEASON: Played in all 16 games with one start, recording 27 tackles (19 solo) and a pass defensed...Led the team with a career-high 12 tackles on special teams, tied for No. 6 in the NFL...At Minnesota (Sept. 13): Appeared on a team-high 19 snaps on special teams...Vs. Detroit (Sept. 20): Appeared on 23 snaps on special teams...At New Orleans (Sept. 27): Stepped in for injured LB Christian Kirksey to record a team-leading nine tackles (six solo) while playing 44 defensive snaps, the first defensive action of his career. With 6:30 remaining in the second quarter, combined with LB Krys Barnes to bring down RB Latavius Murray, the first tackle of his NFL career. Midway through the fourth quarter, made a shoestring tackle of WR

Deonte Harris on a crossing route to negate a big gain. Also played 19 snaps on special teams...Vs. Atlanta (Oct. 5): Made his first career start, registering seven tackles (six solo) on 52 defensive snaps. Also played 18 snaps on special teams...At Tampa Bay (Oct. 18): Recorded four tackles (two solo) while playing 22 defensive snaps. Also recorded one special teams. ackle while playing 25 special teams snaps...At Houston (Oct. 25): Posted two tackles (both solo) on 18 defensive snaps after filling in for an injured Barnes early in the second half. Also made one tackle on 24 special teams snaps...Vs. Minnesota (Nov. 1): Saw action on 17 special teams snaps, making one tackle...As an Francisco (Nov. 5): Stepped in for injured LB Krys Barnes in the second half, recording four tackles (three solo) while playing 34 snaps on defense. Also appeared on 15 special teams snaps. Early in the fourth quarter, combined with LB Rashan Gary to stuff QB Nick Mullens for no gain on fourth-and-1 from the Green Bay 5-yard line, forcing a turnover on downs...Vs. Jacksonville (Nov. 15): Appeared on 25 special teams plays and recorded a tackle. At Indianapolis (Nov. 22): Posted an assisted tackle while playing three defensive snaps. Also played 26 snaps on special teams... recording one tackle...Vs. Chicago (Nov. 29): Appeared on 19 plays on special teams...Vs. Philadelphia (Dec. 6): Set a career high with two tackles in 21 plays of action on special teams...At Otherot (Dec. 19): Logged a career-high threse special teams stakles on 22 snaps on special teams shesses (Dec. 27): Played three defensive snaps on Tennessee's final possession with Green Bay leading, 40-14, and recorded the first bass defensed of his career, breaking up a pass from QB Logan Woodside intended for RB Darrynton Evans. Also made two tackles while playing 15 snaps on special teams...At Chicago (Jan. 3): Got in on 18 special teams plays.

TY S	UMMER	S' NFL REG	ULA	R S	E	ASO	N DE	FE	NSI	VE S	TA	TIST	ΓIC	s											
						T	ACKLI	S			IN	TERC	ЕРТ	ION	S	0.	FU	MB			ST			MIS	SC
DATE	TEAM	GP	GS T	K	S	TFL	YDS	SK	YDS	QBH	NO	YDS	LG	TD	PD	FF	FR	YDS	TK	S	Α	FF	FR	S	Α
2019	Packers	16	0	0	0 0	0	0	0.0	0.0	0	0	0	0	0	0	0	0	0	4	2	2	0	0	0	0
2020	Packers	16	1 2	7 1	9 8	0	0	0.0	0.0	0	0	0	0	0	1	0	0	0	12	8	4	0	0	0	0
NFL T	OTALS	32	1 2	7 1	9 8	0	0	0.0	0.0	0	0	0	0	0	1	0	0	0	16	10	6	0	0	0	0

TY S	UMMER:	S' NFL POS	TSE	AS	01	1 DE	FEN	SIV	E S	ΓΑΤΙ	ST	CS													
	TACKLES INTERCEPTIONS O. FUMB ST MISC															SC									
DATE	TEAM	GP	GS T	K	S A	TFL	YDS	SK	YDS	QBH	NO	YDS	LG	TD	PD	FF	FR	YDS	TK	S	Α	FF	FR	S	Α
2019	Packers	2	0	0	0 0	0	0	0.0	0.0	0	0	0	0	0	0	0	0	0	2	0	2	0	0	0	0
NFL T	OTALS	2	0	0	0 0	0	0	0.0	0.0	0	0	0	0	0	0	0	0	0	2	0	2	0	0	0	0

SINGLE-GAME HIGHS: DEFENSIVE

| Total Tackles | 9 at New Orleans Saints, Sep 27, 2020 | 7 vs. Atlanta Falcons, Oct 05, 2020 | Passes Defensed | 1 vs. Tennessee Titans, Dec 27, 2020 |

Special Teams Tackles

3 vs. Carolina Panthers, Dec 19, 2020 2 vs. Tennessee Titans, Dec 27, 2020

...1 more at 2.

2020 GREEN BAY PACKERS

107

				T	ACKL	.ES		IN.	TERC	EPT	ION	S	0.	FUMB	I	\$T			MIS	C		
DATE	OPPONENT	P/S	TK	S A SK	YDS	TFL \	DS QBH	NO	YDS	LG	TD	PD	FF I	FR YDS	3 1	KSA	FF I	R	S	Α	W/L	SCORE
09/13	at Vikings	Р	0	0 0 0.0	0.0	0	0 0	0	0	0	0	0	0	0 (וכ	000	0	0	0	0	W	43-34
09/20	Lions	Р	0	0.0 0.0	0.0	0	0 0	0	0	0	0	0	0	0 (וכ	000	0	0	0	0	W	42-21
09/27	at Saints	Р	9	6 3 0.0	0.0	0	0 0	0	0	0	0	0	0	0 (וכ	000	0	0	0	0	W	37-30
10/05	Falcons	S	7	6 1 0.0	0.0	0	0 0	0	0	0	0	0	0	0 (וכ	0 0 0	0	0	0	0	W	30-16
10/18	at Buccaneers	Р	4	2 2 0.0	0.0	0	0 0	0	0	0	0	0	0	0 (וכ	1 1 0	0	0	0	0	L	10-38
10/25	at Texans	Р	2	2 0 0.0	0.0	0	0 0	0	0	0	0	0	0	0 (וכ	101	0	0	0	0	W	35-20
11/01	Vikings	Р	0	0.0 0.0	0.0	0	0 0	0	0	0	0	0	0	0 (וכ	1 1 0	0	0	0	0	L	22-28
11/05	at 49ers	Р	4	3 1 0.0	0.0	0	0 0	0	0	0	0	0	0	0 (וכ	0 0 0	0	0	0	0	W	34-17
11/15	Jaguars	Р	0	0 0 0.0	0.0	0	0 0	0	0	0	0	0	0	0 (וכ	101	0	0	0	0	W	24-20
11/22	at Colts	Р	1	0 1 0.0	0.0	0	0 0	0	0	0	0	0	0	0 (וכ	101	0	0	0	0	L	31-34+
11/29	Bears	Р	0	0 0 0.0	0.0	0	0 0	0	0	0	0	0	0	0 (וכ	0 0 0	0	0	0	0	W	41-25
12/06	Eagles	Р	0	0.0 0.0	0.0	0	0 0	0	0	0	0	0	0	0 (וכ	220	0	0	0	0	W	30-16
12/13	at Lions	Р	0	0 0 0.0	0.0	0	0 0	0	0	0	0	0	0	0 (וכ	000	0	0	0	0	W	31-24
12/19	Panthers	Р	0	0 0 0.0	0.0	0	0 0	0	0	0	0	0	0	0 (וכ	3 3 0	0	0	0	0	W	24-16
12/27	Titans	Р	0	0.0 0.0	0.0	0	0 0	0	0	0	0	1	0	0 (וכ	2 1 1	0	0	0	0	W	40-14
01/03	at Bears	Р	0	0.0 0.0	0.0	0	0 0	0	0	0	0	0	0	0 (וכ	000	0	0	0	0	W	35-16
2020 T	OTALS	16-1	27	19 8 0.0	0.0	0	0 0	0	0	0	0	1	0	0 (0 .	12 8 4	0	0	0	0	13-3	

^{+ -} Overtime

Ht: 6-3 | Wt: 324 | Born: November 22, 1989 | NFL Games Played/Started: 79/50 | Acquired: FA-13

AT A GLANCE ...

- » Has opened games at three different spots on the offensive line during his seven-year career (46 at left guard, two at left tackle, two at right guard). Started all 45 games he played in during the 2016-18 seasons, the most by a Green Bay player over that span
- In three seasons as a full-time starter (2016-18), helped the Packers rank No. 1 in the NFL over that span with an average of 4.66 yards per carry, the best three-year mark by the team since 1961-63 (4.72 avg.)
- » Started all 15 games he appeared in during the 2017 season, opening 13 at LG and two at LT, the first starts of his career at LT.
- Started a career-high 16 games at LG in 2016, one of three Green Bay linemen (David Bakhtiari, Bryan Bulaga) to open every game on
- Made his first career starts in 2015, opening at RG at Detroit in Week 13 in place of an injured T.J. Lang and at LG in Week 17 vs. Minnesota with Josh Sitton sliding to LT in place of an injured Bakhtiari.
- A four-year letterman at Oklahoma State, he was a unanimous first-team All-Big 12 selection at RG by the conference's coaches as a senior in 2012 and also earned first-team all-conference recognition from The Associated Press.

2020 SEASON: Started one game before sustaining a significant knee injury...Was placed on injured reserve on Sept. 22...At Minnesota (Sept. 13): Started at RG and played 63 snaps before Minnesota (Sept. 13): Started at RG and played 63 snaps before sustaining a significant knee injury midway through the fourth quarter. Helped the Packers register their first zero-sack game against the Vikings since Oct. 24, 2010, and their first game in franchise history with 40-plus points, 500-plus yards, 30-plus first downs and no turnovers. Blocked for QB Aaron Rodgers as he connected on 32 of 44 passes for 364 yards and four TDs with no INTs for a 127.5 rating...Vs. Detroit (Sept. 20): Inactive (Knee) (knee).

LANE	E TAYLOF	R'S NFL F	REGUI
DATE	TEAM	GP	GS
2013	Packers	10	0
2014	Packers	16	0
2015	Packers	4	2
2016	Packers	16	16
2017	Packers	15	15
2018	Packers	15	14
2019	Packers	2	2
2020	Packers	1	1
NFL TO	OTALS	79	50

LANE	E TAYLOR	R'S NFL P	OSTS	EASON STATISTICS
DATE	TEAM	GP	GS	
2014	Packers	2	0	
2015	Packers	2	0	
2016	Packers	3	3	
NFL TO	DTALS	7	3	

Ht: 6-1 | Wt: 220 | Born: December 21, 1995 | NFL Games Played/Started: 15/1 | Acquired: FA-19

AT A GLANCE ...

- » Spent the entire 2019 season on the Packers' practice squad. Originally signed by Green Bay on July 7, 2019.
- Entered the NFL as an undrafted free agent with the Tampa Bay Buccaneers on May 10, 2019.
- Played in 45 games with 30 starts at Ferris State (2015-18) and posted 121 receptions for 2,091 yards (17.3 avg.) and 12 TDs, finishing his career ranked No. 7 in school history in receiving

2020 SEASON: Appeared in 15 games with one start, seeing time 2020 SEASON: Appeared in 15 games with one start, seeing time on offense and special teams, and posted five receptions for 66 yards (13.2 avg.) and a TD with one carry for 9 yards...Registered two tackles on special teams and returned nine kickoffs for 167 yards (18.6 avg.)...Was inactive for one contest (hamstring)...At Minnesota (Sept. 13): Made his NFL debut appearing an applier on efforce and 14 on pearing the processor. debut, appearing on one play on offense and 14 on special teams... Vs. Detroit (Sept. 20): Appeared on 15 plays on offense and 15 on special teams...At New Orleans (Sept. 27): Played four snaps on offense and 15 on special teams...Vs. Atlanta (Oct. 5): With injuries to WRs Davante Adams and Allen Lazard, made his first career start, appearing on 45 snaps on offense. Posted his first career reception with just under a minute remaining in the first half, hauling in a short pass from QB Aaron Rodgers on fourth-and-2 and then taking it down the left sideline for a 20-yard gain to the Atlanta 8, setting up a TE Robert Tonyan TD catch on the next play to give Green Bay a 20-3 lead at the half...At Tampa Bay (Oct. 18): Played 32 snaps on offense and

nine on special teams...At Houston (Oct. 25): Played 10 snaps on offense and caught two passes for 6 yards (3.0 avg.), highlighted by his first career TD catch, a 1-yarder from QB Aaron Rodgers with 14 seconds remaining in the first half...Vs. Minnesota (Nov. with 14 seconds remaining in the first half...Vs. Minnesota (Nov.)
1): Appeared on 13 plays on offense and posted a career-long 26yard reception over the middle in the fourth quarter to the
Minnesota 24...Al San Francisco (Nov. 5): Played on 26 snaps
and posted his first career carry, picking up 9 yards on a run early
in the fourth quarter...Vs. Jacksonville (Nov. 15): Played eight
snaps on offense and 19 on special teams, recording a tackle and
returning one kickoff for 8 yards...At Indianapolis (Nov. 22):
Appeared on 16 plays on special teams...Vs. Chicago (Nov. 29):
Sangad as the kickoff returner, but did not have any returner. Appeared on 19 pays on special tealists. Vs. Cincayo (www. zs). Served as the kickoff returner, but did not have any returns, and appeared on two plays on offense. Also registered a tackle on special teams...Vs. Philadelphia (Dec. 6): Played five snaps on offense and recorded a 14-yard reception. Also filled in at kickoff offense and recorded a 14-yard reception. Also filled in at kickoff returner for an injured Tyler Ervin in the second half, returning two kickoffs for 45 yards (22.5 avg.)...At Detroit (Dec. 13): Inactive (hamstring)...Vs. Carolina (Dec. 19): Played on one snap on offense and eight on special teams...Vs. Tennessee (Dec. 27): Appeared on four plays on offense and five on special teams, returning two kickoffs for 35 yards (17.5 avg.)...At Chicago (Jan. 3): Played 12 snaps on special teams, posting four kickoff returns for 79 yards (19.8 avg.).

MALIK TAYLOR'S NFL REGULAR SEASON RUSHING/RECEIVING STATISTICS

					REC	EIVING				RUS	SHING		
DATE	TEAM	GP	GS	NO.	YDS.	AVG.	LG	TD	NO.	YDS.	AVG.	LG	TD
2020	Packers	15	1	5	66	13.2	26	1	1	9	9.0	9	0
NFL T	OTALS	15	1	5	66	13.2	26	1	1	9	9.0	9	0

SINGLE-GAME HIGHS: RUSHING/RECEIVING

Rush Attempts 1 at San Francisco 49ers, Nov 05, 2020 Rushing Yards 9 at San Francisco 49ers, Nov 05, 2020 9 at San Francisco 49ers, Nov 05, 2020 Longest Runs Receptions 2 at Houston Texans, Oct 25, 2020 1 vs. Philadelphia Eagles, Dec 06, 2020 .2 more at 1. Receiving Yards 26 vs. Minnesota Vikings, Nov 01, 2020 20 vs. Atlanta Falcons, Oct 05, 2020 Longest Receptions

26 vs. Minnesota Vikings, Nov 01, 2020 20 vs. Atlanta Falcons, Oct 05, 2020

Receiving TDs 1 at Houston Texans, Oct 25, 2020

.1 more at 2. Kickoff Return Yards

All-nurnose vards

Kickoff Returns

79 at Chicago Bears, Jan 03, 2021 45 vs. Philadelphia Eagles, Dec 06, 2020 Longest Kickoff Return 24 vs. Tennessee Titans, Dec 27, 2020 23 at Chicago Bears, Jan 03, 2021

...1 more at 23.

Special Teams Tackles 1 at Chicago Bears, Jan 03, 2021

1 vs. Chicago Bears, Nov 29, 2020

79 at Chicago Bears, Jan 03, 2021

4 at Chicago Bears, Jan 03, 2021

59 vs. Philadelphia Eagles, Dec 06, 2020

2 vs. Tennessee Titans, Dec 27, 2020

...1 more at 1.

Miscellaneous Tackles 1 vs. Minnesota Vikings, Nov 01, 2020 1 at Houston Texans, Oct 25, 2020

Most TDs

2020 GAME-BY-GAME REGULAR SEASON STATISTICS (PACKERS)

				REC	EIVING				RUS	HING				
DATE	OPPONENT	P/S	NO.	YDS.	AVG.	LG	TD	NO.	YDS.	AVG.	LG	TD	W/L	SCORE
09/13	at Vikings	Р	0	0	0.0	0	0	0	0	0.0	0	0	W	43-34
09/20	Lions	Р	0	0	0.0	0	0	0	0	0.0	0	0	W	42-21
09/27	at Saints	Р	0	0	0.0	0	0	0	0	0.0	0	0	W	37-30
10/05	Falcons	S	1	20	20.0	20	0	0	0	0.0	0	0	W	30-16
10/18	at Buccaneers	Р	0	0	0.0	0	0	0	0	0.0	0	0	L	10-38
10/25	at Texans	Р	2	6	3.0	5	1	0	0	0.0	0	0	W	35-20
11/01	Vikings	Р	1	26	26.0	26	0	0	0	0.0	0	0	L	22-28
11/05	at 49ers	Р	0	0	0.0	0	0	1	9	9.0	9	0	W	34-17
11/15	Jaguars	Р	0	0	0.0	0	0	0	0	0.0	0	0	W	24-20
11/22	at Colts	Р	0	0	0.0	0	0	0	0	0.0	0	0	L	31-34+
11/29	Bears	Р	0	0	0.0	0	0	0	0	0.0	0	0	W	41-25
12/06	Eagles	Р	1	14	14.0	14	0	0	0	0.0	0	0	W	30-16
12/13	at Lions					GAME	INACTI	VE/INJUR	Υ				W	31-24
12/19	Panthers	Р	0	0	0.0	0	0	0	0	0.0	0	0	W	24-16
12/27	Titans	Р	0	0	0.0	0	0	0	0	0.0	0	0	W	40-14
01/03	at Bears	Р	0	0	0.0	0	0	0	0	0.0	0	0	W	35-16
2020 T	OTALS	15-1	5	66	13.2	26	1	1	9	9.0	9	0	13-3	
+ - Over	time													

			KICKOFF RETURNS PUNT RETURNS												
DATE	OPPONENT	P/S	RET	YDS	AVG	LG	TD	NO	FC	YDS	AVG	LG	TD	W/L	SCORE
09/13	at Vikings	Р	0	0	0.0	0	0	0	0	0	0.0	0	0	W	43-34
09/20	Lions	Р	0	0	0.0	0	0	0	0	0	0.0	0	0	W	42-21
09/27	at Saints	Р	0	0	0.0	0	0	0	0	0	0.0	0	0	W	37-30
10/05	Falcons	S	0	0	0.0	0	0	0	0	0	0.0	0	0	W	30-16
10/18	at Buccaneers	Р	0	0	0.0	0	0	0	0	0	0.0	0	0	L	10-38
10/25	at Texans	Р	0	0	0.0	0	0	0	0	0	0.0	0	0	W	35-20
11/01	Vikings	Р	0	0	0.0	0	0	0	0	0	0.0	0	0	L	22-28
11/05	at 49ers	Р	0	0	0.0	0	0	0	0	0	0.0	0	0	W	34-17
11/15	Jaguars	Р	1	8	8.0	8	0	0	0	0	0.0	0	0	W	24-20
11/22	at Colts	Р	0	0	0.0	0	0	0	0	0	0.0	0	0	L	31-34+
11/29	Bears	Р	0	0	0.0	0	0	0	0	0	0.0	0	0	W	41-25
12/06	Eagles	Р	2	45	22.5	23	0	0	0	0	0.0	0	0	W	30-16
12/13	at Lions					GAN	IE INAC	CTIVE/IN	JURY					W	31-24
12/19	Panthers	Р	0	0	0.0	0	0	0	0	0	0.0	0	0	W	24-16
12/27	Titans	Р	2	35	17.5	24	0	0	0	0	0.0	0	0	W	40-14
01/03	at Bears	Р	4	79	19.8	23	0	0	0	0	0.0	0	0	W	35-16
2020 T	OTALS	15-1	9	167	18.6	24	0	0	0	0	0.0	0	0	13-3	

^{+ -} Overtime

Ht: 6-5 | Wt: 237 | Born: April 30, 1994 | NFL Games Played/Started: 43/10 | Acquired: FA-17

AT A GLANCE ...

- » Last name is pronounced TUN-yin.
- » Appeared in 11 games with one start in 2019 and posted 10 receptions for 100 yards (10.0 avg.) and a TD.
- » Caught a 54-yard TD pass from QB Aaron Rodgers at Seattle in 2018, becoming the first Packer to post a TD catch of 50-plus yards on his first career reception since WR Jessie Clark (75-yard TD catch) vs. Tampa Bay on Oct. 2, 1983.
- » Joined the Packers in December 2017 and spent the final four weeks that season on Green Bay's practice squad. Originally entered the NFL with the Detroit Lions in May 2017 as an undrafted free agent.
- » Played WR for his final three seasons at Indiana State, where he finished as the school's leader in career TD receptions (20), singleseason TD receptions (10, 2016) and most consecutive games with a reception (21, 2015-16).
- » Earned second-team All-Missouri Valley Football Conference honors as a senior in 2016 after leading the team in receptions (56), receiving yards (699) and receiving TDs (10).

2020 SEASON: Played in all 16 games with eight starts and ranked No. 2 on the team with a career-high 52 receptions for 586 yards (11.3 avg.) and 11 TDs...Tied the single-season franchise record (Paul Coffman, 1983) for the most TD catches by a tight end...Was tied for No. 1 in the league in TD receptions among tight ends (Travis Kelce, 11), becoming the first Packer to rank first in the league among TEs since Bubba Franks (tied for No. 1 in 2002)...Ranked No. 4 among NFL tight ends (min. 50 rec.) with an average of 11.3 yards per catch...Averaged 14.3 yards on his TD receptions, No. 1 in the league among TEs with eight-plus TD grabs...Became only the second TE in franchise annals to register 45-plus catches, 500-plus receiving yards and nine-plus receiving TDs in a season (Coffman, 54-814-11 in 1983)...Had six receptions of 25-plus yards, No. 6 in the league Qarren Waller) with three TD catches of 25-plus yards this season...His six catches of 25-plus yards are tied for the third most by a Green Bay TE in a season since 1991 behind only Jermichael Finley (seven in 2009 and 2011) while his three TD receptions of 25-plus yards are tied with Tom Crabtree (2012) for the most by a Packers TE since 1991...At Minnesota (Sept. 13): Played 48 snaps on offense and 10 on special teams, helping clear holes for the Packers to rush for 158 yards on 32 carries (4.9 avg.)... Vs. Detroit (Sept. 20): Started and played 44 snaps, posting the Packers rack up 259 rushing yards on 35 carries (7.4 avg.), the top yardage total for Garries Bay since Dec. 28, 2003, vs. Denver (262 yards on 37 carries (3.9 avg.)... Vs. Denver (262 yards on 37 carries (3.9 avg.)... Vs. Denver (262 yards on 37 carries (3.9 avg.)... Vs. Denver (262 yards on 37 carries (3.9 avg.)... Vs. Denver (262 yards on 40 carries)... At New Orleans (Sept. 27): Started and played 39 snaps, posting a career-high five receptions for 50 yards (10.0 avg.) and a TD, his second straight game with a TD catch. His TD catch came with just over two minutes remaining in the game,

history to post three receiving TDs in a game (Keith Jackson in 1996, Jermichael Finley in 2011). Registered TD catches of 19, 8 and 21 yards, giving him a TD catch in three straight games as he became the first Green Bay TE to do so since Finley in 2011-12. became the first Green Bay TE to do so since Finley in 2011-12. Became the first undratted player to have three receiving TDs in a game for the Packers since E Bob Mann on Oct. 14, 1951. Posted three receptions of 20-plus yards (27, 21, 20), the most by a Green Bay TE since Richard Rodgers had three at Detroit on Dec. 3, 2015... At Tampa Bay (Oct. 18): Started and played 37 snaps, hauling in three passes for 25 yards (8.3 avg.). At Houston (Oct. 25): Started and appeared on 31 snaps, catching two passes for 32 yards (16.0 avg.). Made a diving grab for 31 yards to the Green Bay 48 early in the second quarter... Vs. Minnesota (Nov. 1): Started and played 46 snaps, pacing the team with 79 yards receiving on five eathers (15.8 avg.). including a season-long 45receiving on five catches (15.8 avg.), including a season-long 45-varder to the Minnesota 37 early in the third guarter... At San Francisco (Nov. 5): Started and appeared on 41 snaps, hauling in a 5-yard reception... Vs. Jacksonville (Nov. 15): Started and played 40 of 65 snaps, posting three receptions for 33 yards played 40 of 65 snaps, posting three receptions for 33 yards (11.0 avg.). Had a 23-yard reception down the right sideline on a third-and-9 out to the Green Bay 49 early in the fourth quarter on what proved to be the Packers' game-winning TD drive. At Indianapolis (Nov. 22): Played 44 snaps and caught five passes for 44 yards (8.8 avg.), highlighted by a 25-yard TD catch down the middle of the field on Green Bay's second possession. .Vs. Chicago (Nov. 29): Played 41 snaps and led the team with 67 receiving yards and a TD on five receptions (13.4 avg.). Caught a 39-yard TD pass down the middle of the field with 6:30 remaining in the third quarter, a pass that nut Pladders our 50 000 passing in the third quarter, a pass that put Rodgers over 50,000 passing yards for his career. Became the first Packers TE with a TD catch of 25-plus yards in back-to-back games since John Hilton (Dec. 6-13, 1970) and the first TE to do so in the NFL this season... Vs. Philadelphia (Dec. 6): Appeared on 38 plays on offense and posted four receptions for 39 yards (9.8 avg.), highlighted by his 25-yard TD catch with just under a minute remaining in the first half. Became the first TE in franchise history to post a TD half. Became the first TE in franchise history to post a TD reception of 25-plus yards in three straight games and became the first NFL tight end to do so since Bengals TE Rodney Holman did so in three consecutive games in 1986-87. Became just the third Green Bay player to register a 25-yard TD catch in three straight games since the 1970 merger (James Lofton, 1984; Greg Jennings, 2008). Alt Detroit (Dec. 13): Played 41 snaps and caught five passes for 36 yards (7.2 avg.), and a TD as he became the first TE in team history to post a TD reception in four consecutive games. Scored on a 4-yard pass early in the fourth quarter and clinched the game with a 6-yard reception on third-and-5 late in the fourth quarter to enable the Packers to run out the clock. Vs. Carolina (Dec. 19): Played 39 spans and caught the clock...Vs. Carolina (Dec. 19): Played 39 snaps and caught three passes for 18 yards (6.0 avg.), including a 1-yard TD catch to cap Green Bay's opening drive as he posted a TD reception in his fifth straight game, further extending the longest streak by a TE in team history. Became the first NFL tight end to register a TD catch in five straight games in a single season since Broncos TE Julius Thomas in 2014. . . Vs. Tennessee (Dec. 27): Played 39 of 66 snaps and posted a 17-yard reception... At Chicago (Jan. 3): Played 28 of 46 snaps and caught two passes for 18 yards (9.0 avg.), highlighted by a 3-yard TD catch on the opening play of the second quarter. The TD grab was his 11th of the season, tying him with Coffman (1983) for the most by a tight end in a season in team history.

REGULAR SEASON COMPARISON: RECEIVING - LOS ANGELES RAMS

DATE OPP	W/L GP/GS	REC	YDS.	AVG.	TD	LG	TGTS	YAC
10/28/18 GB @ LA	L P	0	0	0	0	0	1	0
TOTALS	0/1 1/0	О	О	n	Π	n	1	0

ROBERT TONYAN'S NFL REGULAR SEASON RUSHING/RECEIVING STATISTICS

				RUSHING									
DATE	TEAM	GP	GS	NO.	YDS.	AVG.	LG	TD	NO.	YDS.	AVG.	LG	TD
2018	Packers	16	1	4	77	19.3	54t	1	0	0	0.0	0	0
2019	Packers	11	1	10	100	10.0	28	1	0	0	0.0	0	0
2020	Packers	16	8	52	586	11.3	45	11	0	0	0.0	0	0
NFL TO	NFL TOTALS 43 10 66 763 11.6 54t 13 0 0 0						0.0	0	0				

ROBERT TONYAN'S NFL POSTSEASON RUSHING/RECEIVING STATISTICS

RECEIVING RUSHING									SHING				
DATE	TEAM	GP	GS	NO.	YDS.	AVG.	LG	TD	NO.	YDS.	AVG.	LG	TD
2019	Packers	2	0	0	0	0.0	0	0	0	0	0.0	0	0
NFL T	OTALS	2	0	0	0	0.0	0	0 0 0 0 0.0 0					0

SINGLE-GAME HIGHS: RUSHING/RECEIVING

Receptions 6 vs. Atlanta Falcons, Oct 05, 2020 5 at Detroit Lions, Dec 13, 2020

...4 more at 5.

| Receiving Yards | 98 vs. Atlanta Falcons, Oct 05, 2020 | 79 vs. Minnesota Vikings, Nov 01, 2020 | Longest Receptions | 54t at Seattle Seahawks, Nov 15, 2018 | 45 vs. Minnesota Vikings, Nov 01, 2020 |

Receiving TDs 3 vs. Atlanta Falcons, Oct 05, 2020 1 at Chicago Bears, Jan 03, 2021

...9 more at 1.

All-purpose yards

Special Teams Tackles Most TDs 98 vs. Atlanta Falcons, Oct 05, 2020 79 vs. Minnesota Vikings, Nov 01, 2020 1 at Chicago Bears, Dec 16, 2018

3 vs. Atlanta Falcons, Oct 05, 2020 1 at Chicago Bears, Jan 03, 2021

...9 more at 1.

2020 GAME-BY-GAME REGULAR SEASON STATISTICS (PACKERS)

				REC	EIVING			RUSHING						
DATE	OPPONENT	P/S	NO.	YDS.	AVG.	LG	TD	NO.	YDS.	AVG.	LG	TD	W/L	SCORE
09/13	at Vikings	Р	0	0	0.0	0	0	0	0	0.0	0	0	W	43-34
09/20	Lions	S	2	25	12.5	14	1	0	0	0.0	0	0	W	42-21
09/27	at Saints	S	5	50	10.0	16	1	0	0	0.0	0	0	W	37-30
10/05	Falcons	S	6	98	16.3	27	3	0	0	0.0	0	0	W	30-16
10/18	at Buccaneers	S	3	25	8.3	11	0	0	0	0.0	0	0	L	10-38
10/25	at Texans	S	2	32	16.0	31	0	0	0	0.0	0	0	W	35-20
11/01	Vikings	S	5	79	15.8	45	0	0	0	0.0	0	0	L	22-28
11/05	at 49ers	S	1	5	5.0	5	0	0	0	0.0	0	0	W	34-17
11/15	Jaguars	S	3	33	11.0	23	0	0	0	0.0	0	0	W	24-20
11/22	at Colts	Р	5	44	8.8	25t	1	0	0	0.0	0	0	L	31-34+
11/29	Bears	Р	5	67	13.4	39t	1	0	0	0.0	0	0	W	41-25
12/06	Eagles	Р	4	39	9.8	25t	1	0	0	0.0	0	0	W	30-16
12/13	at Lions	Р	5	36	7.2	11	1	0	0	0.0	0	0	W	31-24
12/19	Panthers	Р	3	18	6.0	10	1	0	0	0.0	0	0	W	24-16
12/27	Titans	Р	1	17	17.0	17	0	0	0	0.0	0	0	W	40-14
01/03	at Bears	Р	2	18	9.0	15	1	0	0	0.0	0	0	W	35-16
2020 T	OTALS	16-8	52	586	11.3	45	11	0	0	0.0	0	0	13-3	

+ - Overtime

Ht: 6-5 | Wt: 310 | Born: October 17, 1991 | NFL Games Played/Started: 70/55 | Acquired: UFA-19 (DEN)

AT A GLANCE ...

- » Has played in 70 games with 55 starts during his career and has started games at four different positions (34 at right guard, eight at left guard, eight at right tackle, five at left tackle)
- Started a career-high 16 games for Green Bay last season, opening every game at RG in his first season with the Packers. Appeared on 99.8 percent of the offensive snaps, the highest percentage on the team in 2019
- Appeared in 20 games with 11 starts for Denver from 2016-18, including 16 games played with 11 starts for the Broncos in 2018. Helped block for RB Phillip Lindsay in 2018, who ranked No. 3 in the league in yards per carry (5.40), the third-best average among running backs in franchise history behind only Clinton Portis (5.52 in 2002, 5.49 in 2003).
- Played in 20 games with 14 starts for the Miami Dolphins from 2014-16, including a 2015 campaign that saw him start 12 games
- Was selected by the Dolphins in the third round (No. 67 overall) of the 2014 NFL Draft, the highest-drafted offensive lineman out of North Dakota State

2020 SEASON: Started all 14 games he appeared in, opening six at RT, four at RG and four at LT ...Dressed but did not play in one game and was inactive for another. Helped the Packers rank tied for No. 2 in the NFL in sacks allowed (21), the fourth fewest by the Packers in a 16-game season...Part of a line that allowed one sack or zero sacks in a league-best 13 games, tied for the most in team history (2004), including four zero-sack games, the most by Green Bay since 2008 (four)...Helped the Packers rank No. 1 in scoring (31.8 ppg), giveaways (franchise-record 11), red-zone TD percentage (team-record 80.0) and time of possession (32:29), No. 2 in third-down percentage (team-record 49.4), No. 5 in total offense (389.0 ypg) and yards per play (6.29), No. 8 in rushing offense (132.4 ypg), No. 9 in passing offense (256.6 ypg) and No. 7 in rushing average (4.78)...Helped protect QB Aaron Rodgers as he led the NFL in passer rating (121.5), passing TDs (teamas lie ted life Willingsser lating (12.13), passing yes (earn-record 48), completion percentage (tearn-record 70.7) and interception percentage (0.95), the first NFL quarterback to lead the league in all four categories since Steve Young in 1992... At Minnesota (Sept. 13): Inactive (knee), snapping a streak of 32 consecutive games played... Vs. Detroit (Sept. 20): Was active, but did not see any action (knee)... At New Drleans (Sept. 27): Made his season debut, opening at RT and playing all 62 snaps. Was part of a line that allowed just one sack on the evening as the Packers became the first team in NFL history to score 35-plus points with no turnovers in each of the first three games of the season. Protected QB Aaron Rodgers as he connected on 21 of 32 passes for 283 yards and three TDs for a 124.9 rating... Vs. Atlanta (Oct. 5): Started at RT and played all 63 snaps, helping Atlanta (Uct. 5): Started at H1 and played all 63 snaps, helping protect Rodgers as he was sacked just once on the evening and completed 27 of 33 passes for 327 yards and four TDs with no INTs for a 147.5 rating...At Tampa Bay (Dct. 18): Started at R1 and played all 63 snaps..At Houston (Oct. 25): Started at LT in place of an injured David Bakhtiari (chest), just his second career start in the NFL at LT (Oct. 9, 2016). Was part of a line that did not allow a sack as Rodgers connected on 23 of 34 passes for 283 yards and four TDs with no INTs (132.4 rating)...Vs.

Minnesota (Nov. 1): Started at LT in place of an injured Bakhtiari for the second straight week, appearing on all 75 snaps. Part of a line that allowed just one sack as Rodgers completed 27 of 41 passes for 291 yards and three TDs with no INTs (110.9 rating). At San Francisco (Nov. 5): Started at LT for the third straight game in place of Bakhtiari, playing the entire first half there before shifting to RT in place of an injured Rick Wagner (knee). Worked at RT for the second half until coming out of the game for the final four snaps with the Packers holding a big lead. Helped to protect Rodgers as he was sacked just once on the evening and as he connected on 25 of 31 passes for 305 yards and four TDs with no INTs for a 147.2 rating...Vs. Jacksonville (Nov. 15): Started at RT with Bakhtiari returning to action, appearing on all 65 snaps. Was part of a line that allowed only one sack on the day as Rodgers threw for 325 yards and two TD with one INT on 24-of-34 passing (108.1 rating)...At Indianapolis (Nov. 22): Started at RT and played all 60 snaps, helping to protect Rodgers as he was sacked just once and connected on 27 of 38 passes for 311 yards and three TDs with one INT (110.7 rating)...Vs. Chicago (Nov. 29): Started and played all 71 snaps, the first 58 at RT and then the final 13 at RG for Lucas Patrick (toe) after he left the game due to injury and Wagner came in at RT. Was matched up with perennial Pro Bowl Wagner came in at RT. Was matched up with perennial Pro Bowl LB Khalil Mack for much of the evening and was part of a line that did not allow a sack as Rodgers posted a 132.3 passer rating (21 of 29 for 211 yards and four TDs with no INTs) and the offense racked up 182 rushing yards and a TD on 39 carries (4.7 avg.)...Vs. Philadelphia (Dec. 6): Started at RG with the line reshuffling due to Corey Linsley's knee injury. Played all 61 snaps and protected Rodgers as he threw for 295 yards and three TDs on 25-of-34 passing. Also blocked for Jones, who racked up 130 yards on just 15 carries (8.7 avg.) biplicitated by a caree-line and protected Rodgers as he threw for 295 yards and three TDs on 25-of-34 passing. Also blocked for Jones, who racked up 130 vards on just 15 carries (8.7 avg.), highlighted by a career-long 77-yard TD run in the fourth quarter as Jones became the first player in team history to have two TD runs of 75-plus yards in a season...**At Detroit (Dec. 13):** Started at RG and played all 67 snaps, part of a line that did not allow a sack as Rodgers connected on 26 of 33 passes for 290 yards and three TDs with no INTs for a 133.6 rating. Helped the offense convert on 8 of 11 third downs, a 72.7 percentage that was the best in a game by Green Bay since Nov. 23, 1997, vs. Dallas (76.5, 13 of 17)... Vs. Carolina (Dec. 19): Started at RG and played all 62 snaps, helping to clear the way for the Packers' 195 yards and two TDs on 27 carries (7.2 avg.), highlighted by Jones' 145 yards and a score on 20 attempts (7.2 avg.), vs. Tennessee (Dec. 27): Started at RG and played all 66 snaps, working at RG for the first 41 snaps of the game before sliding out to RT in the third quarter for the final 25 snaps with Wagner (knee) departing due to injury. Helped protect Rodgers as he completed 21 of 25 passes for 231 vards and four TDs with one INT (128.1 rating). Also helped block yards and four 1925 with other 1725. The analysis of the Packers' 234 rushing yards on 37 carries (6.3 avg.), the first time Green Bay rushed for 195-plus yards and multiple TDs in back-to-back games since 1972 (Dec. 3-10). Helped clear the way for RB AJ Dillon to rack up 124 yards and two TDs on 21 carries (5.9 avg.), the first rookie in franchise history with 120plus rushing yards and two rushing TDs in a game...At Chicago (Jan. 3): Started at LT in place of Bakhtiari (injured reserve) and played all 46 snaps, protecting Rodgers as he was sacked just once and as he connected on 19 of 24 passes for 240 yards and four TDs with no INTs (147.9 rating).

BILL	Y TURNEI	R'S NFL I	REGUL	AR SEASON STATISTICS	
DATE	TEAM	GP	GS		
2014	Dolphins	2	0		
2015	Dolphins	13	12		
2016	Dolphins	5	2		
2016	Broncos	3	0		
2016	TOTAL	8	2		
2017	Broncos	1	0		
2018	Broncos	16	11		
2019	Packers	16	16		
2020	Packers	14	14		
NFL TO	TALS	70	55		

BILLY TURNER'S NFL POSTSEASON STATISTICS

DATE	TEAM	GP	GS
2019	Packers	2	2
NFL TO	TALS	2	2

Ht: 6-4 | Wt: 206 | Born: October 10, 1994 | NFL Games Played/Started: 48/32 | Acquired: D5c-18

AT A GLANCE ...

- » First name is pronounced mar-KWEZ.
- Has averaged 17.8 yards per catch since entering the league in 2018, No. 1 in the NFL over that span among players with 90-plus
- Ranks No. 1 in the NFL with three TD receptions of 70-plus yards since 2019.
- Is tied for No. 2 in the NFL in receptions of 40-plus yards (15) and receiving TDs of 40-plus yards (seven) since 2018.
- His 15 receptions of 40-plus yards from 2018-20 were the second most by a Packer in his first three seasons among players whose careers began in the last 40 years, trailing only WR Greg Jennings
- Is one of only three players in franchise history (WRs Boyd Dowler and James Lofton) to register 25-plus receptions and an average of 15-plus yards per catch in each of his first three NFL seasons
- Has six games since 2018 with 85-plus receiving yards on four or fewer catches, No. 2 in the league over that span behind only A.J
- » Posted 38 catches for 581 yards and two TDs in 2018, an average of 15.3 yards per catch that was the top mark posted by a Green Bay rookie (min. 25 rec.) since Lofton (17.8 in 1978)
- Registered two 100-yard receiving games in 2018, tied for No. 2 in franchise history among rookies behind only Howton (six in 1952). Posted an average of 17.3 yards per catch on his 75 career
- receptions at South Florida, the top mark in school history (min. 70

2020 SEASON: Played in all 16 games for the third straight season with 12 starts and ranked No. 2 on the team with a careerbest 690 receiving yards and a career-high six TDs on 33 catches (20,9 avg.)...Among players with 32-plus receptions, ranked No. 1 in the NFL in yards per catch, the top average by a Packer with 32-plus catches since James Lofton (22.0) in 1984...Is also the 32-pibs catches since James Lotton (22.9) in 1984...18 also the first Packer since Lotton (1984) to lead the NFL in yards per catch...His average of 20.9 yards per catch ranks No. 1 in the NFL (min. 32 rec.) over the past 10 seasons...Was tied for the league lead with six receptions of 40-plus yards, the most by a Packer since WR Jordy Nelson had eight in 2014, and ranked No. 2 in the NFL with four TD catches of 40-plus yards (Tyreek Hill. 2 In the NFL With rour 1D catches of 40-pius yards (1)reek min, five)...Was one of only two players in the league to have two TD receptions of 70-pius yards on the season (Jalen Guyton), the first Packer to do_so since Nelson in 2014...Had 299 yards receiving and two TDs on 11 catches on third down, an average of 27.2 yards per catch that ranked No. 1 in the NFL among players with 10-plus receptions on third down...That average of 27.2 yards per catch on third down was the top mark by a Packer since 1991 (min. 10 rec.) and was the fourth-best mark in the NFL over the past 30 seasons...At Minnesota (Sept. 13): Played 42 snaps and hauled in four passes for 96 yards (24.0 avg.) and a TD, his fourth career game with 95-plus yards receiving on four or fewer catches, the most in the NFL since 2018. Scored on a 45-yard TD catch with 14 seconds remaining in the first half, beating CB Cameron Dantzler down the right sideline before hauling in the pass inside the 5 and taking it in for the score. On a third-and-5 late in the third quarter, got behind CB Mike Hughes

to make a 39-yard grab to the Minnesota 2...Vs. Detroit (Sept. 20): Appeared on 46 plays and caught three passes for 64 yards (21.3 avg.), highlighted by a 41-yard grab down the right sideline early in the fourth quarter with CB Jeff Okudah in coverage. At New Drleans (Sept. 27): Started and played 57 snaps, posting a 5-yard reception...Vs. Atlanta (Oct. 5): Started and played 61 of 63 snaps, hauling in four passes for 45 yards (11.3 avg.) with all four of the receptions picking up first downs...At Tampa Bay (Oct. 18): Started and played 53 of 63 snaps, posting three catches for 32 yards (10.7 avg.)... At Houston (Oct. 25): Started and played 51 of 62 snaps, but did not have any receptions...Vs. Minnesota (Nov. 1): Started and played 62 of 75 snaps, posting a 19-yard reception in the third quarter...At San Francisco (Nov. 5): Started and played 59 of 66 snaps, recording two catches for 5): Started and played 59 of 66 snaps, recording two catches for 53 yards (26.5 avg.) and a career-high two TD catches. With just under two minutes remaining in the first half, beat CB Emmanuel Moseley down the middle of the field for a 52-yard TD. Midway through the third quarter, freed himself from CB Jason Verrett on a third-and-goal to make a 1-yard TD grab in the back corner of the end zone...**Vs. Jacksonville (Nov. 15)**: Started and played 60 the end Zone. . Vs. Jacksonville (Nov. 15): Started and played buy 65 snaps, leading the team with a career-high 149 yards and a TD on four receptions (37.3 avg.), the most receiving yards by a Packer in a game on four or fewer receptions since Carroll Dale (four for 186) vs. Atlanta on Sept. 27, 1970. Caught a career-long 78-yard TD pass from Rodgers on the first play of the second quarter, the longest catch by a Packer since WR Jordy Nelson posted an 80-yard TD grab vs. the N.Y. Jets on Sept. 14, 2014. Became just the fourth Packer since the 1970 merger to register a TD catch of \$50.puls yards in back-back games intring leger a Decame just the fourth action since the 1370 line just to legister. TD catch of 50-plus yards in back-to-back games, joining James Lofton (1983 and 1984), Greg Jennings (2007) and Jordy Nelson (2011). On the 78-yard TD grab, beat CB Sidney Jones IV down the right sideline, making the grab near the Jacksonville 35 before cutting it across the field to outrun Jones and S Jarrod Wilson. Added a 31-yard grab late in the third quarter, coming across the field and taking it down the right sideline to the Jacksonville 49...At Indianapolis (Nov. 22): Started and played 51 of 60 snaps, hauling in three passes for 55 yards (18.3 avg.). Made a 47-yard catch down the middle of the field to the Indianapolis 47 on third-and-10 with just over a minute remaining on Green Bay's game-tying drive. It marked his third straight game with a catch of 45-plus yards, the first Packer to do since Lofton in 1984. Also drew a 51-yard pass-interference penalty on Colts CB Rock Ya-Sin to the Indianapolis 4-yard line with 20 seconds remaining in the first half to set up RB Jamaal Williams' 4-yard TD reception the first nair to set up RB Jamaal Williams 4-yard ID reception on the next play... Vs. Chicago (Nov. 29): Started and played 56 snaps, but did not have any receptions... Vs. Philadelphia (Dec. 6): Started and played 46 snaps... At Detroit (Dec. 13): Started and played 47 snaps, finishing with a season-high six receptions for 85 yards (14.2 avg.) and a TD, with all six of his catches picking up first downs, a career high. On the second play of the picking up tirst downs, a career high. On the second play of the second quarter, made a back-shoulder catch with CB Amani Ortuwariye blanketing him in coverage for a 14-yard TD...Vs. Carolina (Dec. 19): Started and played 40 snaps...Vs. Tennessee (Dec. 27): Played 41 of 66 snaps, but did not have any receptions...Al Chicago (Jan. 3): Played 22 of 46 snaps and led the team with 87 yards receiving on just two receptions (43.5 avg.), highlighted by his 72-yard TD catch midway through the second quarter. second quarter.

REGULAR SEASON COMPARISON: RECEIVING - LOS ANGELES RAMS

DATE OPP	W/L GP/GS	REC	YDS.	AVG.	TD	LG	TGTS	YAC
10/28/18 GB @ LA	L S	2	45	22.5	1	40t	5	20
TOTALS	0/1 1/1	2	45	22.5	1	40T	5	20

MARQUEZ VALDES-SCANTLING'S NFL REGULAR SEASON RUSHING/RECEIVING STATISTICS

					RUS	SHING							
DATE	TEAM	GP	GS	NO.	YDS.	AVG.	LG	TD	NO.	YDS.	AVG.	LG	TD
2018	Packers	16	10	38	581	15.3	60	2	2	29	14.5	21	0
2019	Packers	16	10	26	452	17.4	74t	2	2	9	4.5	9	0
2020	Packers	16	12	33	690	20.9	78t	6	4	13	3.3	9	0
NFL TO	OTALS	48	32	97	1,723	17.8	78t	10	8	51	6.4	21	0

MARQUEZ VALDES-SCANTLING'S NFL POSTSEASON RUSHING/RECEIVING STATISTICS

					REC	EIVING			RUSHING					
DATE	TEAM	GP	GS	NO.	YDS.	AVG.	LG	TD	NO.	YDS.	AVG.	LG	TD	
2019	Packers	2	0	1	8	8.0	8	0	0	0	0.0	0	0	
NFL TO	OTALS	2 0 1 8 8.0 8 0 0 0 0.0							0	0				

SINGLE-GAME HIGHS: RUSHING/RECEIVING

Hush Attempts	2 vs. Arizona Cardinals, Dec U2, 2018
	1 at Chicago Bears, Jan 03, 2021
	5 more at 1.
Donald and Manuals	00 A-! 0!!!- D 00 0040

Rushing Yards 29 vs. Arizona Cardinals, Dec 02, 2018 9 at Houston Texans, Oct 25, 2020

...1 more at 9.

Longest Runs 21 vs. Arizona Cardinals, Dec 02, 2018
9 at Houston Texans, Oct 25, 2020

...1 more at 9.

Receptions 7 at Detroit Lions, Oct 07, 2018 6 at Detroit Lions, Dec 13, 2020

...2 more at 6.

 Receiving Yards
 149 vs. Jacksonville Jaguars, Nov 15, 2020

 133 vs. Oakland Raiders, Oct 20, 2019

 Longest Receptions
 78 tvs. Jacksonville Jaguars, Nov 15, 2020

 74 tvs. Jacksonville Jaguars, Nov 15, 2020

 74 tvs. Oakland Raiders, Oct 20, 2019

 2 at San Francisco 49ers, Nov 05, 2020

1 at Chicago Bears, Jan 03, 2021 ...7 more at 1.

All-purpose yards 149 vs. Jacksonville Jaguars, Nov 15, 2020 133 vs. Oakland Raiders, Oct 20, 2019

Kickoff Returns
1 vs. Chicago Bears, Sep 09, 2018
Longest Kickoff Return
21 vs. Chicago Bears, Sep 09, 2018
22 vs. Chicago Bears, Sep 09, 2018
23 vs. Chicago Bears, Sep 09, 2018
24 vs. Chicago Bears, Sep 09, 2018
25 vs. Chicago Bears, Sep 09, 2018
26 vs. Chicago Bears, Sep 09, 2018
27 vs. Chicago Bears, Sep 09, 2018
28 vs. Chicago Bears, Sep 09, 2018
29 vs. Chicago Bears, Sep 09, 2018
20 vs. Chicago Bears, Sep 09, 2018
21 vs. Chicago Bears, Sep 09, 2018
21 vs. Chicago Bears, Sep 09, 2018
21 vs. Chicago Bears, Sep 09, 2018
22 vs. Chicago Bears, Sep 09, 2018
23 vs. Chicago Bears, Sep 09, 2018
24 vs. Chicago Bears, Sep 09, 2018
25 vs. Chicago Bears, Sep 09, 2018
26 vs. Chicago Bears, Sep 09, 2018
27 vs. Chicago Bears, Sep 09, 2018
28 vs. Chicago Bears, Sep 09, 2018
29 vs. Chicago Bears, Sep 09, 2018
20 vs. Chicago Bears, Sep 09, 2018
21 vs. Chicago Bears, Sep 09, 2018
21 vs. Chicago Bears, Sep 09, 2018
21 vs. Chicago Bears, Sep 09, 2018
22 vs. Chicago Bears, Sep 09, 2018
23 vs. Chicago Bears, Sep 09, 2018
24 vs. Chicago Bears, Sep 09, 2018
25 vs. Chicago Bears, Sep 09, 2018
26 vs. Chicago Bears, Sep 09, 2018
27 vs. Chicago Bears, Sep 09, 2018
27 vs. Chicago Bears, Sep 09, 2018

1 at Chicago Bears, Jan 03, 2021 ...7 more at 1.

100-YARD RECEIVING GAMES (4): REGULAR SEASON

TEAM	NO.	YDS.	AVG.	LG	TD
49ERS	3	103	34.3	60	0
at Patriots	3	101	33.7	51	0
RAIDERS	2	133	66.5	74t	1
JAGUARS	4	149	37.3	78t	1
	49ERS at Patriots RAIDERS	49ERS 3 at Patriots 3 RAIDERS 2	49ERS 3 103 at Patriots 3 101 RAIDERS 2 133	49ERS 3 103 34.3 at Patriots 3 101 33.7 RAIDERS 2 133 66.5	49ERS 3 103 34.3 60 at Patriots 3 101 33.7 51 RAIDERS 2 133 66.5 74t

2020 GAME-BY-GAME REGULAR SEASON STATISTICS (PACKERS)

				REC	EIVING				RUS	SHING				
DATE	OPPONENT	P/S	NO.	YDS.	AVG.	LG	TD	NO.	YDS.	AVG.	LG	TD	W/L	SCORE
09/13	at Vikings	Р	4	96	24.0	45t	1	0	0	0.0	0	0	W	43-34
09/20	Lions	Р	3	64	21.3	41	0	0	0	0.0	0	0	W	42-21
09/27	at Saints	S	1	5	5.0	5	0	0	0	0.0	0	0	W	37-30
10/05	Falcons	S	4	45	11.3	17	0	0	0	0.0	0	0	W	30-16
10/18	at Buccaneers	S	3	32	10.7	15	0	0	0	0.0	0	0	L	10-38
10/25	at Texans	S	0	0	0.0	0	0	1	9	9.0	9	0	W	35-20
11/01	Vikings	S	1	19	19.0	19	0	1	4	4.0	4	0	L	22-28
11/05	at 49ers	S	2	53	26.5	52t	2	0	0	0.0	0	0	W	34-17
11/15	Jaguars	S	4	149	37.3	78t	1	0	0	0.0	0	0	W	24-20
11/22	at Colts	S	3	55	18.3	47	0	0	0	0.0	0	0	L	31-34+
11/29	Bears	S	0	0	0.0	0	0	0	0	0.0	0	0	W	41-25
12/06	Eagles	S	0	0	0.0	0	0	1	-4	-4.0	-4	0	W	30-16
12/13	at Lions	S	6	85	14.2	21	1	0	0	0.0	0	0	W	31-24
12/19	Panthers	S	0	0	0.0	0	0	0	0	0.0	0	0	W	24-16
12/27	Titans	Р	0	0	0.0	0	0	0	0	0.0	0	0	W	40-14
01/03	at Bears	Р	2	87	43.5	72t	1	1	4	4.0	4	0	W	35-16
2020 T	OTALS	16-12	33	690	20.9	78t	6	4	13	3.3	9	0	13-3	

+ - Overtime

Ht; 6-6 | Wt; 315 | Born; October 21, 1989 | NFL Games Played/Started; 118/96 | Acquired; FA-20

AT A GLANCE ...

- » Was signed by the Green Bay Packers as a free agent on March 17,
- Appeared in 102 games with 87 starts during his first seven years in the NFL, playing for the Baltimore Ravens for four seasons (2013-16) and the Detroit Lions for three seasons (2017-19)
- Started all 40 games he appeared in at right tackle for the Lions over the last three seasons
- During his three seasons (2014-16) as a starter with the Ravens, helped Baltimore rank No. 3 in the league over that span in sacks allowed (76)
- Entered the league as a fifth-round pick (No. 168 overall) with the Ravens in 2013
- A native of West Allis, Wis., he appeared in 51 games with 37 starts at the University of Wisconsin, where he earned first-team All-Big Ten recognition and second-team All-America honors as a senior in 2012
- In his three seasons as a starter for the Badgers (2010-12), was a part of offenses that ranked in the top 15 in the nation in rushing all three years and in the top 10 in scoring in two of three seasons (2010-11).

2020 SEASON: Appeared in all 16 games with eight starts at RT...Helped the Packers rank tied for No. 2 in the NFL in sacks allowed (21), the fourth fewest by the Packers in a 16-game season...Part of a line that allowed one sack or zero sacks in a league-best 13 games, tied for the most in team history (2004), including four zero-sack games, the most by Green Bay since 2008 (four)...Helped the Packers rank No. 1 in scoring (31.8 ppg), giveaways (franchise-record 11), red-zone TD percentage (team-record 8.0.) and time of possession (32:29), No. 2 in third-down percentage (team-record 49.4), No. 5 in total offense (389.0 ygg) and yards ber play (6.29), No. 8 in rushing offense (132.4 ypg), No. 9 in passing offense (256.6 ypg) and No. 7 in rushing average (4.78)...Helped protect UB Aaron Rodgers as he det the NFL in passer rating (121.5), passing TDs (team-record 48), completion percentage (team-record 70.7) and interception percentage (0.95), the first NFL quarterback to lead the league in all four categories since Steve Young in 1992...At Minnesota (Sept. 13): Played the final 46 snaps of the game at RT, taking over for Elgton Jenkins in the second quarter after Jenkins moved over for Elgton Jenkins in the second quarter after Jenkins moved back to LG in place of an injured Lucas Patrick (shoulder). Helped back to LG in place of an injured Lucas Patrick (shoulder). Helped the Packers register their first zero-sack game against the Vikings since Oct. 24, 2010, and their first game in franchise history with 40-plus points, 500-plus yards, 30-plus first downs and no urnovers. Blocked for QB Aaron Rodgers as he connected on 32 of 44 passes for 364 yards and four TDs with no INTs for a 127.5 rating... Vs. Detroit (Sept. 20): Made his first start in a Green Bay uniform, opening at RT and appearing on all 73 snaps. Helped clear holes for RB Aaron Jones' career-high 168 rushing yards and two TDs on 18 carries (9.3 avg.) as Jones finished with a career-hest 238 vards from scripmage, the third most in a game career-best 236 yards from scrimmage, the third most in a game in franchise history. Part of an offense that racked up a season-

high 259 yards rushing on 35 attempts (7.4 avg.), the top yardage total by Green Bay since Dec. 28, 2003, vs. Denver (262 yards on 34 carries). Also was part of a line that allowed just one sack of Rodgers on the afternoon...At New Orleans (Sept. 27): Appeared Rodgers on the afternoon...At New Orleans (Sept. 27): Appeared on seven plays on special teams...Vs. Atlanta (Oct. 5): Played seven snaps on offense as an extra lineman and appeared on five plays on special teams...At Tampa Bay (Oct. 18): Took over at LT for David Bakhtiari (chest) on the second offensive play from scrimmage in the second half and played the final 23 snaps of the game...At Houston (Oct. 25): Started at RT with Billy Turner moving to LT in place of an injured Bakhtiari (chest). Was part of a line that did not allow a sack as Rodgers connected on 23 of 34 passes for 283 yards and four TDs with no INTs (132.4 rating)...Vs. Minnesota (Nov. 1): Started at RT for the second straight name and angeared on all 75 snaps. Part of a line that straight game and appeared on all 75 snaps. Part of a line that allowed just one sack as Rodgers completed 27 of 41 passes for 291 yards and three TDs with no INTs (110.9 rating)...At San Francisco (Nov. 5): Started at RT and played 35 snaps, but did not play in the second half due to a knee injury. Helped the not play in the second half due to a knee injury. Helped the offense rack up 209 total yards in the first half as Rodgers completed 13 of 18 passes for 149 yards and three TDs...Vs. Jacksonville (Nov. 15): Appeared on four plays on special teams... Vs. Chicago (Nov. 29): Played on five snaps on special teams...Vs. Chicago (Nov. 29): Came in at RT for the final 13 snaps of the game with Turner moving to RG in place of an injured Lucas Patrick (toe)...Vs. Philadelphia (Dec. 6): Started at RT with the line reshuffling due to Corey Linsley's knee injury. Played all 61 snaps and protected Rodgers as he threw for 295 yards and three TDs on 25-of-34 passing. Also blocked for Jones, who racked up 130 yards on just 15 carries (8.7 avg.), highlighted by a career-long 77-yard TD run in the fourth guarter as Jones became the first player in team history to have two TD runs of 75-plus yards in a season... At Detroit (Dec. 13): Started at RT for the second straight week and played all 67 snaps, part of a line that did not allow a sack as Rodgers connected on 26 of 33 passes for 290 yards and three TDs with no INTs for a 133.6 rating. Helped the offense convert on 8 of 11 third downs, a 72.7 percentage that was the best in a game by Green Bay since Nov. 23, 1997, vs. Dallas (76.5, 13 of 17)... Vs. Carolina (Dec. 19): Started at RT and played all 62 snaps, helping to clear the way for the Packers' 195 yards and two TDs on 27 carries (7.2 avg.), highlighted by Jones' 145 yards and a score on 20 attempts (7.2 avg.), highlighted by Jones' 145 yards and a score on 20 attempts (7.2 avg.), highlighted by Jones' 145 yards and a score on 20 attempts (7.2 avg.), highlighted by Jones' 145 yards and a score on 20 attempts (7.2 avg.), highlighted by Jones' 145 yards and a score on 20 attempts (7.2 avg.), highlighted by Jones' 145 yards and a score on 20 attempts (7.2 avg.), highlighted by Jones' 145 yards and a score on 20 attempts (7.2 avg.). avg.)...Vs. Tennessee (Dec. 27): Started at RT and played the first 41 snaps before sustaining a knee injury in the third quarter that would sideline him for the remainder of the game. Helped protect Rodgers as he completed 21 of 25 passes for 231 yards and four TDs with one INT (128.1 rating). Also helped block for the Packers' 234 rushing yards on 37 carries (6.3 avg.), the first time Green Bay rushed for 195-plus yards and multiple TDs in back-to-back games since 1972 (Dec. 3-10). Helped clear the way for RB AJ Dillon to rack up 124 yards and two TDs on 21 carries (5.9 avg.), the first rookie in franchise history with 120-plus rushing yards and two rushing TDs in a game...At Chicago (Jan. 3): Started at RT and played all 46 snaps, protecting Rodgers as he was sacked just once and as he connected on 19 of 24 passes for 240 yards and four TDs with no INTs (147.9 rating).

RICK	WAGNE	R'S NFL	REGUI	LAR SEASON STATISTICS	
DATE	TEAM	GP	GS		
2013	Ravens	16	2		
2014	Ravens	15	15		
2015	Ravens	16	16		
2016	Ravens	15	14		
2017	Lions	13	13		
2018	Lions	15	15		
2019	Lions	12	12		
2020	Packers	16	9		
NFL TO	OTALS	118	96		

Ht: 6-0 | Wt: 213 | Born: April 3, 1995 | NFL Games Played/Started: 60/20 | Acquired: D4b-17

AT A GLANCE ...

- » Is the only player in team history to register 450-plus rushing yards and 200-plus receiving yards in each of his first four seasons in the NFL (2017-20).
- » Is one of three NFL players (Ezekiel Elliott, Alvin Kamara) with 450-plus rushing yards/200-plus receiving yards each of the last four seasons (2017-20).
- » Joins John Brockington (1971-74) as the only Packers with 450-plus rushing yards in each of their first four seasons in the league.
- Was tied for No. 2 in the NFL among running backs with five receiving TDs last season, tied for the second most in team history in a season among RBs behind only Johnny (Blood) McNally (10 in
- » Posted a TD reception in four consecutive games in 2019 (Weeks 6-9), tying Ahman Green for the longest single-season streak by a Green Bay RB in feam history.
- » Rushed for a team-high 556 yards in 2017, the fourth most by a Green Bay rookie in team history, and four TDs on 153 carries (3.6 avg.)
- » After moving into the starting lineup in Week 11 as a rookie, posted 672 yards from scrimmage over that span (No. 11 in the NFL) and 455 rushing yards (No. 10). Registered 100-plus yards from scrimmage in four of the final six games.
- » Finished his career at Brigham Young as the school's all-time leader in rushing yards (3,901), rushing attempts (726) and 100yard rushing games (16).

2020 SEASON: Played in 14 games with three starts and rushed for 505 yards and two TDs on 119 carries (4.2 avg.) with 31 receptions for 236 yards (7.6 avg.) and a TD... Posted two tackles on special teams and returned one kickoff for 20 yards...Was placed on reserve/COVID-19 on Nov. 3 and then was activated on Nov. 9 after missing one game... Missed one other game due to injury...Al Minnesota (Sept. 13): Rushed for 21 yards on seven carries (3.0 avg.) and added four receptions for 21 yards (5.3 avg.). Caught a swing pass from 0B Aaron Rodgers early in the first quarter, making LB Eric Wilson miss in the flat before taking it for a 15-yard gain... Vs. Detroit (Sept. 20): Posted 63 rushing yards on just eight carries (7.9 avg.), the most rushing yards by a Green Bay RB on eight or fewer carries since DeShawn Wynn (7-106, vs. Detroit in 2008). Had a season-long 18-yard run early

in the third quarter...At New Drleans (Sept. 27): Rushed for 14 yards on six carries (2.3 avg.) and had a 3-yard reception... Vs. Atlanta (Oct. 5): Started as the Packers opened up with two RBs and led the team with a career-high eight receptions for a career-best 95 yards (1.19 avg.). Registered 77 receiving yards in the first half alone, the most in a half by a Green Bay RB since Eddie Lacy posted 85 yards at New Orleans on Oct. 26, 2014. Became the first Packers RB to post eight-plus catches and 95-plus receiving yards in a game since Dorsey Levens (10-99) vs. Detroit on Nov. 21, 1999. Had a season-long 29-yard grab down the right sideline midway through the first quarter...At Tampa Bay (Oct. 18): Led the team with 34 rushing yards on four carries (8.5 avg.), including a season-long 25-yard run in the first quarter...At Houston (Oct. 25): Started in place of an injured Aaron Jones (calf) and paced the team with 77 rushing yards and a TD on 19 carries (4.1 avg.). Added four receptions for 37 yards (9.3 avg.) for a season-high 114 yards from scrimmage. Scored his first TD of the season on a 1-yard run up the middle with 3:40 remaining to extend Green Bay's lead to 35-13... Vs. Minnesota (Nov. 1): Started for the second straight week with Jones sidelined, leading the team with 75 yards rushing on 16 attempts (4.7 avg.) as he posted 75-plus rushing yards in back-to-back games for the first time in his career. Added six receptions for 27 yards (4.5 avg.) as he topped 100 yards from scrimmage in his second straight game and for the third time in the last four contests... Vs. Jacksonville (Nov. 15): Rushed for 30 yards on eight carries (3.8 avg.) and added three receptions for 25 yards (8.3 avg.)... At Indianapolis (Nov. 29: Had 12 yards rushing on five carries (3.8 avg.) and added three receptions for 10 yards (5.0 avg.)... Broke several tackles on his 13-yard TD run late in the third quarter. Vs. Philadelphia (Dec. 6): Rushed for 26 yards on five carries (3.8 avg.) and handled kickoff-return duties, posting one r

REGULAR SEASON COMPARISON: RECEIVING - LOS ANGELES RAMS

DATE OPP	W/L GP/GS	REC	YDS.	AVG.	TD	LG	TGTS	YAC
10/28/18 GB @ LA	L P	0	0	0	0	0	1	0
TOTALS	0/1 1/0	0	0	0	0	0	1	0

JAM/	JAMAAL WILLIAMS' NFL REGULAR SEASON RUSHING/RECEIVING STATISTICS														
	RUSHING RECEIVING														
DATE															
2017	Packers	16	7	153	556	3.6	25	4	25	262	10.5	54t	2		
2018	Packers	16	8	121	464	3.8	20	3	27	210	7.8	26	0		
2019	Packers	14	2	107	460	4.3	45	1	39	253	6.5	17	5		
2020	Packers	14	3	119	505	4.2	25	2	31	236	7.6	29	1		
NFL TO	OTALS	60	20	500	1,985	4.0	45	10	122	961	7.9	54t	8		

JAM	AAL WILL	IAMS' NI	FL PO	STSEA	SON RU	SHING/I	RECEI	VING	STATIS	TICS					
	RUSHING RECEIVING														
DATE	TEAM	GP	GS	NO.	YDS.	AVG.	LG	TD	NO.	YDS.	AVG.	LG	TD		
2019	Packers	2	0	4	9	2.3	4	0	3	10	3.3	9	0		
NFL T	OTALS	2	0	4	9	2.3	4	0	3	10	3.3	9	0		

JAMAAL WILLIAMS' NFL REGULAR SEASON RETURN STATISTICS KICKOFF RETURNS DATE TEAM RET YDS AVG LG TD NO FC YDS AVG. LG 2017 0 0 0.0 0 0 0 0 0 0 0 Packers n n 95 23.8 0 0 2018 Packers 4 30 Λ n n n n 0 0 2019 Packers 9 9.0 9 n 0 n 0.0 0 0 0 2020 **Packers** 20 20.0 20 0 Λ n 0.0 0 0

0

JAM	AAL WILLI	AMS' NFL	POSTSE	ASON R	ETURN	I STA	TISTICS					
			KICKOFF	RETURNS			PUNT RETU	JRNS				
DATE	TEAM	RET.	YDS.	AVG.	LG	TD	NO.	FC	YDS.	AVG.	LG	TD
2019	Packers	0	0	0	0	0	0	0.0	0	0		
NFL TO	DTALS	0	0	0.0	0	0	0	0	0	0.0	0	0

30

SINGLE-GAME HIGHS: RUSHING/RECEIVING

6

124

20.7

Rush Attempts 22 at Detroit Lions, Dec 31, 2017

21 vs. Tampa Bay Buccaneers, Dec 03, 2017

...1 more at 21.

NFL TOTALS

Rushing Yards 113 vs. Tampa Bay Buccaneers, Dec 03, 2017 104 vs. Detroit Lions, Oct 14, 2019

Longest Runs 45 vs. Detroit Lions, Oct 14, 2019

25 at Tampa Bay Buccaneers, Oct 18, 2020 ...1 more at 25.

Rushing TDs 1 vs. Chicago Bears, Nov 29, 2020

1 at Houston Texans, Oct 25, 2020 8 more at 1.

Receptions 8 vs. Atlanta Falcons, Oct 05, 2020 7 at San Francisco 49ers, Nov 24, 2019

...1 more at 7.

Receiving Yards 95 vs. Atlanta Falcons, Oct 05, 2020 69 at Cleveland Browns, Dec 10, 2017

...1 more at 69.

Longest Receptions 54t at Pittsburgh Steelers, Nov 26, 2017

30t at Cleveland Browns, Dec 10, 2017

Receiving TDs 1 at Indianapolis Colts, Nov 22, 2020

1 at Los Angeles Chargers, Nov 03, 2019

...6 more at 1.

All-purpose yards 156 at New York Jets, Dec 23, 2018 145 vs. Detroit Lions, Oct 14, 2019

0

0

N

0.0

0

0

Kickoff Returns 3 vs. Arizona Cardinals, Dec 02, 2018 1 at Detroit Lions, Dec 13, 2020 ...2 more at 1.

Kickoff Return Yards 72 vs. Arizona Cardinals, Dec 02, 2018 23 at Minnesota Vikings, Nov 25, 2018

Longest Kickoff Return 30 vs. Arizona Cardinals, Dec 02, 2018 23 at Minnesota Vikings, Nov 25, 2018

Special Teams Tackles 2 at Tampa Bay Buccaneers, Oct 18, 2020

1 vs. Chicago Bears, Dec 15, 2019 ...6 more at 1.

Miscellaneous Tackles 1 at Carolina Panthers, Dec 17, 2017
Most TDs 2 at Kansas City Chiefs, Oct 27, 2019

2 at Kansas City Chiefs, Oct 27, 2019 2 at Cleveland Browns, Dec 10, 2017

...1 more at 2.

100-YARD RUSHING GAMES (2): REGULAR SEASON

DATE	TEAM	ATT.	YDS.	AVG.	LG	TD
12/03/17	BUCCANEERS	21	113	5.4	25	1
10/14/19	LIONS	14	104	7.4	45	0

2020 GAME-BY-GAME REGULAR SEASON STATISTICS (PACKERS)

				RUS	SHING				REC	EIVING				
DATE	OPPONENT	P/S	NO.	YDS.	AVG.	LG	TD	NO.	YDS.	AVG.	LG	TD	W/L	SCORE
09/13	at Vikings	Р	7	21	3.0	5	0	4	21	5.3	15	0	W	43-34
09/20	Lions	Р	8	63	7.9	18	0	0	0	0.0	0	0	W	42-21
09/27	at Saints	Р	6	14	2.3	6	0	1	3	3.0	3	0	W	37-30
10/05	Falcons	S	8	10	1.3	5	0	8	95	11.9	29	0	W	30-16
10/18	at Buccaneers	Р	4	34	8.5	25	0	0	0	0.0	0	0	L	10-38
10/25	at Texans	S	19	77	4.1	13	1	4	37	9.3	17	0	W	35-20
11/01	Vikings	S	16	75	4.7	10	0	6	27	4.5	7	0	L	22-28
11/05	at 49ers					RESI	ERVE/C	OVID-19					W	34-17
11/15	Jaguars	Р	8	30	3.8	7	0	3	25	8.3	12	0	W	24-20
11/22	at Colts	Р	5	12	2.4	4	0	1	4	4.0	4t	1	L	31-34+
11/29	Bears	Р	17	73	4.3	17	1	0	0	0.0	0	0	W	41-25
12/06	Eagles	Р	5	26	5.2	18	0	2	10	5.0	5	0	W	30-16
12/13	at Lions	Р	10	38	3.8	9	0	0	0	0.0	0	0	W	31-24
12/19	Panthers	Р	1	6	6.0	6	0	2	14	7.0	12	0	W	24-16
12/27	Titans					GAME	INACTI	VE/INJUR	Υ				W	40-14
01/03	at Bears	Р	5	26	5.2	14	0	0	0	0.0	0	0	W	35-16
2020 T	OTALS	14-3	119	505	4.2	25	2	31	236	7.6	29	1	13-3	

+ - Overtime

Ht: 6-4 | Wt: 305 | Born: April 15, 1989 | NFL Games Played/Started: 74/23 | Acquired: FA-20

AT A GLANCE ...

- » Prior to joining the Packers, played in 68 regular-season games (23 starts) with the Denver Broncos (2016), Indianapolis Colts (2015) and Cleveland Browns (2012-14), recording 111 tackles (68 solo), three sacks, two interceptions, five passes defensed, two forced fumbles and five fumble recoveries
- » Did not see regular-season game action during the 2017-19 seasons after suffering a knee injury in Denver's 2017 preseason opener and a biceps injury prior to the 2019 season.
- » Appeared in all 16 games (two starts) for Denver in 2016, finishing with 19 tackles (eight solo) and one fumble recovery
- Played in 12 games (three starts) for Indianapolis in 2015 registering 14 tackles (six solo) and two fumble recoveries before being placed on injured reserve.
- Spent the first three seasons of his career and the 2015 preseason with Cleveland before being traded to Indianapolis on Sept. 11 2015. Originally selected by the Browns in the sixth round (No. 205 overall) of the 2012 NFL Draft.
- » Appeared in 53 career games (41 starts) in four seasons (2008-11) at Boise State, totaling 131 tackles, 15 1/2 sacks, four fumble recoveries and one forced fumble.

2020 SEASON: Played in six games, recording six tackles (two solo) and two passes defensed...Placed on injured reserve (triceps) on Dec. 9...Was elevated from the practice squad the day before the Week 3-4 contests and then was signed to the 53-man roster on Oct. 24...lnactive in Weeks 8-10 (healthy scratch)... At New Orleans (Sept. 27): Saw his first regular-season action since Jan. 1, 2017, appearing on six defensive snaps and recording one pass defensed when he tipped a pass from QB Drew Brees late in the second quarter...Vs. Atlanta (Oct. 5): Played 11 snaps on defense and one snap on special teams, making one assisted tackle on defense... At Houston (Oct. teams, making one assisted cake on detense...A nouston (out. 25): Made two tackles (one solo) while appearing on six defensive plays. Also appeared on eight plays on special teams...Vs. Minnesota (Nov. 1): Inactive (healthy scratch)...At San Francisco (Nov. 5): Inactive (healthy scratch)...Vs. Jacksonville (Nov. 15): Inactive (healthy scratch)...At Indianapolis (Nov. 22): Got in on seven plays on defense and recorded a pass defensed. Also played 15 snaps on special teams. Midway through the second quarter, got a hand up to tip a pass from QB Phillip Rivers, leading to an interception by LB Christian Kirksey...**Vs**. Chicago (Nov. 29): Notched a season-high three tackles (one solo) while playing eight snaps on defense. Also got in on nine plays on special teams... Vs. Philadelphia (Dec. 6): Appeared on three defensive snaps and four snaps on special teams before exiting with a triceps injury.

BILL	Y WINN'S	NFL REG	iUL#	AR :	SE	AS	ON	DEF	ΕN	SIVE	ST.	ΑTI	STI	cs												
							TA	CKLE	S			IN	TERC	EPT	ION	S	0.	FU	MB			ST			MI	SC
DATE	TEAM	GP	GS	TK	S	Α	TFL	YDS	SK	YDS	QBH	NO	YDS	LG	TD	PD	FF	FR	YDS	TK	S	Α	FF	FR	S	Α
2012	Browns	16	10	26	19	7	5	0	1.0	6.0	5	1	0	0	0	3	0	2	35	0	0	0	0	0	0	0
2013	Browns	11	3	21	18	3	6	21	2.0	13.0	4	0	0	0	0	0	1	0	0	0	0	0	0	0	0	0
2014	Browns	13	5	31	17	14	4	12	0.0	0.0	2	1	0	0	0	2	1	0	0	0	0	0	0	0	0	0
2015	Colts	12	3	14	6	8	1	1	0.0	0.0	1	0	0	0	0	0	0	2	2	0	0	0	0	0	0	0
2016	Broncos	16	2	19	8	11	1	4	0.0	0.0	0	0	0	0	0	0	0	1	4	0	0	0	0	0	0	0
2020	Packers	6	0	6	2	4	0	0	0.0	0.0	0	0	0	0	0	2	0	0	0	0	0	0	0	0	0	0
NFL TO	DTALS	74	23	117	70	47	17	38	3.0	19.0	12	2	0	0	0	7	2	5	41	0	0	0	0	0	0	0

SINGLE-GAME HIGHS: DEFENSIVE

Total Tackles 5 vs. New Orleans Saints, Oct 25, 2015

5 at Buffalo Bills, Nov 30, 2014

2 more at 5

Sacks 1.0 at Pittsburgh Steelers, Dec 29, 2013

1.0 at Minnesota Vikings, Sep 22, 2013

..1 more at 1.0.

Passes Defensed 2 vs. Buffalo Bills, Sep 23, 2012 1 at Indianapolis Colts, Nov 22, 2020

Forced Fumbles 1 vs. Cincinnati Bengals, Dec 14, 2014

1 vs. Chicago Bears, Dec 15, 2013

Fumble Recoveries

1 at Tampa Bay Buccaneers, Oct 02, 2016 1 at Pittsburgh Steelers, Dec 06, 2015

..3 more at 1.

2 at Baltimore Ravens, Dec 28, 2014 Tackles For Loss

2 at Baltimore Ravens, Sep 27, 2012

1 at Carolina Panthers, Dec 21, 2014 Interceptions

1 vs. Pittsburgh Steelers, Nov 25, 2012

					T	ACKLE	S			INT	ERCE	PTI	ONS		0.	FUN	IB		ST			MIS	C		
DATE	OPPONENT	P/S	TK S	A a	SK	YDS T	FL Y	DS Q	ВН	NO Y	/DS	G 1	TD P	D	FF	FR Y	DS	TK S	ΑΙ	FF	FR	S	Α	W/L	SCORE
09/13	at Vikings									NO	T ON	R0	STE	R										W	43-34
09/20	Lions									PR/	ACTIC	E S	QUA	D										W	42-21
09/27	at Saints	Р	0 0	0 (0.0	0.0	0	0	0	0	0	0	0	1	0	0	0	0 0	0	0	0	0	0	W	37-30
10/05	Falcons	Р	1 (1	0.0	0.0	0	0	0	0	0	0	0	0	0	0	0	0 0	0	0	0	0	0	W	30-16
10/18	at Buccaneers									PR/	ACTIC	E S	QUA	D										L	10-38
10/25	at Texans	Р	2 1	1	0.0	0.0	0	0	0	0	0	0	0	0	0	0	0	0 0	0	0	0	0	0	W	35-20
11/01	Vikings										INA	CTIV	Æ											L	22-28
11/05	at 49ers										INA	CTIV	Æ											W	34-17
11/15	Jaguars									ON	INAC	TIV	E LIS	SΤ										W	24-20
11/22	at Colts	Р	0 0	0 (0.0	0.0	0	0	0	0	0	0	0	1	0	0	0	0 0	0	0	0	0	0	L	31-34+
11/29	Bears	Р	3 1	2	0.0	0.0	0	0	0	0	0	0	0	0	0	0	0	0 0	0	0	0	0	0	W	41-25
12/06	Eagles	Р	0 0	0 (0.0	0.0	0	0	0	0	0	0	0	0	0	0	0	0 0	0	0	0	0	0	W	30-16
12/13	at Lions									INJL	JRED	RE	SER	۷Ė										W	31-24
12/19	Panthers									INJU	JRED	RE	SER	۷E										W	24-16
12/27	Titans									INJL	JRED	RE	SER	۷E										W	40-14
01/03	at Bears									INJL	JRED	RE	SER	۷E										W	35-16
2020 T	OTALS	6-0	6 2	2 4	0.0	0.0	0	0	0	0	0	0	0	2	0	0	0	0 0	0	0	0	0	0	13-3	

^{+ -} Overtime