


GREEN BAY PACKERS AT CHICAGO BEARS

SUNDAY, OCT. 17, 2021 12 P.M. CDT SOLDIER FIELD



Packers Communications • Lambeau Field Atrium • 1265 Lombardi Avenue • Green Bay, WI 54304 920/569-7500 • 920/569-7201 fax

Jason Wahlers, Sarah Quick, Tom Fanning, Nathan LoCascio

#### VOL. XXIII; NO. 10



Soldier Field PACKERS AND BEARS RENEW RIVALRY

The Green Bay Packers take the short trip to Chicago to take on the Bears this Sunday.

Sunday will mark Game No. 203 in the NFL's oldest rivalry. The Packers hold a 101-95-6 edge in the series, which includes two playoff games (1-1). It will be the 10th meeting between the Packers and Bears at Soldier Field (48 regular-season meetings, one postseason meeting). Green Bay is 29-20 at Soldier

Field.
It is the first October meeting between the team at Soldier Field since Oct. 12, 1997.
In 2020, Green Bay swept the regular-season series between the two teams for the second straight year, for the 16th time in the last 27 years (since 1994) and the eighth time in the last 12 seasons.
Including a 2010 playoff victory at Chicago, Green Bay has won 22 of the last 27 meetings between the rivals at Soldier Field, including 10 of the last 11.
Including the postseason, the Packers have won 19 of the last 22 meetings.
Seven of the last nine games between the two clubs at Soldier Field have been decided by single digits. The Packers have scored 30-plus points in five of the last eight road games against the Bears, including 35 points last season.

#### AGAINST THE BEARS

GAINST THE BEARS

With Aaron Rodgers as the starting quarterback, Green Bay is 21-5 (including playoffs) against the Bears, with one loss coming in 2013 after Rodgers left the game with an injury after the first series. In the 26 games against Chicago, Rodgers has an overall passer rating of 105.3.

Of the starters that have attempted 250-plus passes against the Bears (including playoffs), Rodgers' 105.3 passer rating is No. 1 in league history (No. 2 - Drew Brees, 98.2) according to stathead.com.

Rodgers has posted a 100-plus passer rating in 12 matchups (min. 15 pass att.) and the Packers are 12-0 in those contests. Rodgers has the most 100-plus passer-rating games (min. 15 pass att.) against the Bears since 1950 (stathead.com), passing Brett Favre (11) in Week 17 last season, Rodgers registered passer ratings of 132.2 and 147.9 against the Bears to give him eight games with a passer rating of 125-plus against the Bears, the most by any QB against the Bears since 1950 (min. 15 att.). Rodgers has five more than any other quarterback (stathead.com).

Rodgers has thrown 23 TDs at Soldier Field, two shy of Brett Favre's team record of 25 passing TDs at Soldier Field. The most TDs that Rodgers has thrown at one stadium is 25 at Ford Field.

Overall, Rodgers has thrown a team-record 55 TDs against Chicago.

stadium is 25 at Ford Field.

Overall, Rodgers has thrown a **team-record** 55 TDs against Chicago.

WR **Randall Cobb** has nine receiving TDs against the Bears (the most he has against any one team), ranking No. 3 in Packers' history against Chicago (Don Hutson, 15 / Billy Howton, 10).

Dating back to when he entered the NFL in 2014, WR **Davante Adams** ranks at the top the league against the Bears in receptions (67, **No.** 1), receiving yards (814, **No.** 1) and receiving TDs (eight, **No.** 1).

Among active NFL players, Adams (67) and Cobb (66) have the most career receptions vs. Chicago.

#### WITH THE CALL

FOX Sports, now in its 28th season as an NFL network television partner, will broadcast the

game Play-by-play man **Joe Davis** joins analyst **Greg Olsen** and sideline reporter **Pam** 

Oliver. DIRECTV subscribers can watch the game with NFL Sunday Ticket on Channel 710.

Sports USA Radio will be broadcasting to a national

**REGULAR-SEASON WEEK 6** 

audience with Larry Kahn (play-by-play) and Mark

Carrier (analyst) on the call.

Milwaukee's WTMJ (620 AM), airing Green Bay games since November 1929, heads up the Packers Radio Network that is made up of 49 stations in four states. For Network that is made up of 49 stations in four states. For a full listing of radio affiliates, go to www.packers.com. Wayne Larrivee (play-by-play) and two-time Packers Pro Bowler Larry McCarren (analyst) call the action. McCarren first joined the team's broadcasts in 1995 and enters his 26th season calling Packers games. After originally being paired together in 1999. McCarren and Larrivee enter their 23rd season of broadcasts together. They surpassed Jim Irwin and Max McGee for the most packers of the packers regular-season and postseason games broadcast for the Packers with 313 at the 2018 season opener against Chicago. Both McCarren and Larrivee are members of the Wisconsin Broadcasters Hall of Fame.

The broadcast is also available on Sirius Satellite Radio (WTMJ feed).

#### REGULAR SEASON Date Opponent Time (CT) TV/Att. Sun., Sept. 12 at New Orleans Saints (in Jax.) L, 3-38 35.242 Mon., Sept. 20 DETROIT LIONS W. 35-17 77.240 Sun., Sept. 26 at San Francisco 49ers W, 30-28 69,853 W, 27-17 Sun., Oct. 3 PITTSBURGH STEELERS 78.281 Sun., Oct. 10 at Cincinnati Bengals W. 25-22 (OT) 64.195 Sun., Oct. 17 at Chicago Bears 12 n m FNX Sun., Oct. 24 WASHINGTON \*12 p.m. FOX Thu., Oct. 28 at Arizona Cardinals 7:20 p.m. FOX/NFLN Sun., Nov. 7 at Kansas City Chiefs \*3:25 p.m. FOX Sun., Nov. 14 SEATTLE SEAHAWKS \*3:25 p.m. **CBS** Sun., Nov. 21 \*12 p.m. FOX at Minnesota Vikings \*3:25 p.m. Sun., Nov. 28 LOS ANGELES RAMS FOX BYE WEEK Sun., Dec. 12 CHICAGO BEARS \*7:20 p.m. NBC \*12 p.m. Sun., Dec. 19 at Baltimore Bayens F<sub>0</sub>X Sun., Dec. 25 **CLEVELAND BROWNS** 3:30 p.m. FOX/NFLN \*7:20 p.m. Sun., Jan. 2 MINNESOTA VIKINGS NRC Sun., Jan. 9 at Detroit Lions \*12 p.m. F<sub>0</sub>X \*-Start time and broadcast may shift due to NFL flexible scheduling

#### **NFL POSTSEASON DATES**

AFC and NFC Wild Card Playoffs
AFC and NFC Divisional Playoffs
AFC and NFC Championship Games
Pro Bowl, Allegiant Stadium, Las Vegas
Super Bowl LVI, SoFi Stadium, Inglewood, Calif.



# THE DOPE SHEET

#### **HEAD COACH MATT LAFLEUR**

#### LAFLEUR LEADS THE PACK

Head Coach **Matt LaFleur** (la-flew-er) has led the Packers to back-to-back NFC North titles.

- ▶ According to the Elias Sports Bureau, LaFleur was the sixth head coach since 1970 to lead their team to the conference championship game in both of his first two seasons as a head coach, joining Jim Harbaugh (2011-12), Rex Ryan (2009-10), Barry Switzer (1994-95), George Seifert (1989-90) and Don McCafferty (1970-71).
- LaFleur is just the second NFL head coach since the league went to a divisional format in 1967 to win 13-plus games and a division title in both of his first two seasons (2019-20), joining Seifert (1989-90).
- ▶ Dating back to 2019, the Packers have the best regular-season record in the NFL:

	Regular-Season
<u>Team</u>	Record (Since 2019)
1. Green Bay	30-7 (.811)
2. Baltimore	29-8 (.778)
3t. Kansas City	28-9 (.757)
3t. New Orleans	28-9 (.757)
5. Buffalo	27-10 (.730)

► LaFleur reached 30 wins in his first 37 games as a head coach, **tied for the third fastest** in NFL history to reach the 30-win mark (Elias Sports Bureau):

	Fewest Games
Head Coach	To Reach 30 Wins
1. Guy Chamberlin	35
2. George Seifert	36
3t. Matt LaFleur	37
3t. Paul Brown	37

- ► LaFleur (26-6) posted the most regular-season wins by a Packer head coach in his first two seasons (Mike Sherman and Mike McCarthy, 21 each).
- ► LaFleur (26) posted the second-most wins in NFL history by a coach in his first two seasons behind only Seifert (28 in 1989-90).
- ▶ LaFleur guided the Packers to 26 wins in 2019-20 after the Packers won 13 games in 2017-18. That was the biggest two-season win improvement by a head coach in franchise history from the two seasons prior to him taking over, eclipsing the previous mark held by Vince Lombardi (15 victories in 1959-60 after the Packers won four games in 1957-58).
- ► LaFleur led the biggest one-year win improvement in franchise history in 2019:

<u>Seasons</u>	Win Improvement
1. 2018 (6) to 2019 (13)	) +7
2t. 1928 (6) to 1929 (12)	+6
2t. 1958 (1) to 1959 (7)	+6
2t. 1971 (4) to 1972 (10)	+6
2t. 1988 (4) to 1989 (10)	+6

- ► LaFleur is now 12-1 in the NFC North (.923) after a victory over Detroit in Week 2.
- ► LaFleur's winning percentage of .917 (11-1) against division opponents in 2019-20 tied for the second best by a coach in his first two seasons as head coach, dating back to 1970 (Mike Tomlin, 11-1, .917 in 2007-08 / Steve Mariucci, 15-1, .938 in 1997-98).

- ▶ Among head coaches who began their career since 1970, LaFleur is **one of only five coaches** to win their first six road divisional games (George Seifert, Steve Mariucci, Jim Haslett. Sean McVav).
- LaFleur has not lost back-to-back games as a head
- Dating back to 2019 (including playoffs), LaFleur has led the Packers to a 16-4 record (.800) in games decided by single digits.
- ▶ Dating back to 2019, Green Bay ranks in the top 10 in the NFL in the regular season in point differential (plus-201, No. 5), points per game (27.2, No. 6) and points allowed per game (21.7, No. 8).
- ▶ Green Bay has forced two turnovers in each of its last four games. Under LaFleur, the Packers are 15-1 (.938) when posting two-plus takeaways in a game and have a plus-29 turnover margin (39/10) in those 16 contests.
- ▶ The Packers are 23-0 under LaFleur when they win the takeaway battle. In those 23 wins, Green Bay has turned the ball over a total of six times and created 45 turnovers for a turnover differential of plus-39. The Packers have scored 719 points in those 23 wins (31.3 ppg) while allowing 442 points (19.2 ppg), and have scored 30-plus points in 15 of those 23 cames.
- Under LaFleur, Green Bay is 27-1 when forcing at least one turnover, a .964 winning percentage that ranks No. 1 in the NFL since 2019.
- Under LaFleur, the Packers had six players register 30-plus receptions in 2019-20, marking the first time in franchise history that Green Bay had six players with 30-plus catches in back-to-back seasons.
- ▶ LaFleur led Green Bay to a 20-5 record in his first 25 regular-season games, which tied for No. 4 in NFL history for the most wins by a head coach in his first 25 regular-season games (Elias Sports Bureau).
- ► LaFleur recorded the best home winning percentage by a Packers head coach in his first two seasons since 1921:

	Home Record
Head Coach	n First Two Seasons
1. Matt LaFleur, 2019	-20 14-2 (.875)
2. Mike Sherman, 2000-0	)1 13-3 (.813)
3. Mike Holmaren, 1992-	93 12-4 (.750)

- ▶ 2019-20 was the first time Green Bay won seven-plus games in back-to-back seasons at Lambeau Field since doing it in three straight seasons from 2010-12.
- ► LaFleur (13-3) finished with the most NFL wins by a Packer head coach in their first season:

	Regular-Season
Head Coach, 1st Season	Record
1. Matt LaFleur, 2019	13-3
2t. Mike Holmgren, 1992	9-7
2t. Mike Sherman, 2000	9-7

- ► LaFleur (13-3) **tied for the third-most wins** by an NFL head coach in their first season (Jim Caldwell, IND, 2009, 14-2 / George Seifert, SF, 1989, 14-2 / Jim Harbaugh, SF, 2011, 13-3 / Steve Mariucci, SF, 1997, 13-3).
- LaFleur joined Jim Caldwell and Mariucci as the only head coaches with 13-plus wins to go undefeated in their division in their first season.
- ► LaFleur became the first Packer head coach to start both of his first two seasons 3-0 (2019-20).
- ► LaFleur joined Phil Bengston (1968-69) as the only head coaches in franchise history to win the season opener in their first two seasons.



Two years after he co-founded the Packers with Curly Lambeau, George Calhoun began writing a piece called The Dope Sheet, which served as the official press release from 1921-24.

NOTES FROM WEEK 5 AT CINCINNATI
► The Packers improved to 4-1 on the season with a 25-22 overtime victory over the Cincinnati Bengals at Paul Brown Stadium. It was just the second overtime game for the Packers under Head Coach **Matt LaFleur** (at

Indianapolis, Week 11 of 2020).

The Packers have started the season with a 4-1 record for the third consecutive season. Since 2019, Green Bay has a combined record of 12-3 in the first five games of the season, a .800 winning percentage that is tied for the best in the NFL (Buffalo) over that span (stathead.

It is the first time, the Packers have won at least four of their first five games in three straight seasons since 1960-63

1960-63.

It was the first game Green Bay played at 12 p.m. CT this season. The Packers are 12-1 under Head Coach Matt LaFleur in games played at 12 p.m. CT, a. 923 winning percentage that ranks No. 1 in the NFL since 2019.

Green Bay registered a season-high 133 rushing yards on 22 carries (6.0 avg.) a week after recording 131 rushing yards on 33 carries (4.0 avg.).

The Packers had two penalties in Week 5 and are tied for No. 2 in the NFL in times penalized this season:

<u>Team</u>	Times Penalized	
1. L.A. Rams	17	
2t. Green Bay	22	
2t. Indianapolis	22	

It marks the fewest penalties by the Packers in the first five games of a season since 1989 (20)

The Packers finished with a turnover differential of plus-In Packers linished with a uniform inherential of plas-1, improving to 23-0 under LaFleur when winning the turnover battle (4-1 when even and 3-6 when minus). Green Bay's 23 games with a positive turnover differen-

Green Bay is tied for No. 6 in the NFL over that span. Green Bay is tied for No. 6 in the NFL this season in turnover differential (plus-3). Since 2019, the Packers rank No. 2 in the NFL in turnover differential:

Team Turnove	r Differential (Since 2019)
<ol> <li>New Orleans</li> </ol>	plus-29
2. Green Bay	plus-22
<ol><li>New England</li></ol>	plus-21
4. Buffalo	plus-19
5. Seattle	plus-18

Week 5 marked the fourth game this season the Packers have won the turnover differential, tied for No. 1 in the NFL:

Games With A Positive	
<u>Team</u>	Turnover Differential
1t. Green Bay	4
1t. Buffalo	4
1t. Dallas	4
4t. Three teams	3

Green Bay is 4-0 this season when winning the turnover battle. Through five weeks in the NFL, teams that win the turnover differential are 44-14 (.759), via stathead.com.

The Packers have multiple takeaways in each of the last four games (Weeks 2-5), its longest streak since a four-game streak in 2017 (Weeks 4-7).

The Packers are tied for No. 6 in the NFL with eight takeaways this season

Green Bay is tied for No. 6 in the league this season with five interceptions.

The Packers have forced a turnover in the fourth quarter/ OT in each of the last four games (Weeks 2-5), their longest single-season streak since 2009 (five straight, Weeks 10-14). Green Bay is tied for the league lead in takeaways in the fourth quarter/overtime this season:

Team Fourth-0	Quarter/OT Takeaways
1t. Green Bay	4
1t. Buffalo	4
3t. Seven teams	3

Green Bay ranks in the top 10 in the NFL in total yards allowed/game:

Team Tota	Yards Allowed Per Game
<ol> <li>Buffalo</li> </ol>	251.8
<ol><li>Carolina</li></ol>	255.8
<ol><li>Denver</li></ol>	292.4
4. Cleveland	298.8
5. New England	317.6
6. Green Bay	322.6

▶ The Packers also rank in the top 10 in the league in pass yards per play allowed (6.30, No. 7), interception rate (2.86%, No. 7) and yards per play allowed (5.31,

Green Bay has given up 11 plays of 20-plus vards this season, tied for the second fewest in the NFL:

<u>Team</u>	20-Plus-Yard Plays Allowed
<ol> <li>Buffalo</li> </ol>	8
2t. Green Ba	ıy 11
2t. Philadelphia	ā 11
· .	

Since 2000, 11 is the fewest plays of 20-plus vards that the Packers have given up in the first five games of a season (No. 2 is 12 in 2001).

RB **Aaron Jones** rushed for 103 yards on 14 carries (7.4 avg.) in Week 5. It was the fewest carries by Jones in a 100-yard rushing game in his career.

Dating back to 2017, Jones is tied for No. 1 in the NFL in 100-vard rushing games on fewer than 20 car-

#### 100-Yard Rushing Games On Player Fewer Than 20 Carries (Since 2017) 1t. Aaron Jones, GB 8 1t. Nick Chubb, CLE 8 1t. Lamar Jackson, BAL 8 7 4t. Three players

Jones ranks No. 2 in franchise history in 100-yard rushing games on fewer than 20 carries:

	00-Yard Rushing Games On
<u>Packer</u>	Fewer Than 20 Carries
1. Jim Taylor	10
2. Aaron Jo	nes 8
3t. Tony Cana	deo 5
3t. Ahman Gre	een 5

- ► LB **De'Vondre Campbell** recorded an interception in Week 5, giving him two interceptions and a fumble recovery this season with all three coming in the fourth quarter or overtime to lead the NFL this season. The last Packer to have three takeaways in the fourth quarter/ OT in the first five games of a season was DB Charles Woodson in 2008 (three INTs).
- Campbell is tied with Ted Hendricks (three INTs in 1974) for the **second-most** takeaways by a Green Bay linebacker in the first five games of a season since 1970 (John Anderson, four INTs in 1978).
- K Mason Crosby hit a 49-yard field goal in overtime to win the game. Crosby is the first Green Bay kicker since the merger to have multiple game-winning FGs of 45-plus yards in a single season (51 yards at SF).
- CB Eric Stokes posted a pass defensed for the fifth straight game and ranks No. 1 among rookies and No. 3 in the NFL overall with seven passes
- WR Randall Cobb has 11 receptions on the season, including nine that have picked up first downs for an 81.8 percentage that is tied for No. 6 in the NFL this season (min. two rec. per team game, Stats Pass).

# THE DOPE SHEET

#### **RODGERS AND ADAMS IN WEEK 5**

With two TD passes, QB Aaron Rodgers brought his career passing-TD total to 422, passing QB Philip Rivers for No. 5 in NFL history:

Player Touc	hdown Passes
1. Tom Brady, NE/TB	591
<ol><li>Drew Brees, SD/NO</li></ol>	571
3. Peyton Manning, IND/DEN	539
4. Brett Favre, ATL/GB/NYJ/MI	N 508
5. Aaron Rodgers, GB	422
<ol><li>Philip Rivers, LAC</li></ol>	421
7. Dan Marino, MIA	420

- ► Rodgers completed 27 of 39 passes for 344 yards and a passer rating of 102.9. It was his third game in the last four contests with a passer rating of 100-plus.
- ▶ Rodgers had a season-high eight completions of 16-plus yards. Six of those were to WR **Davante Adams** (single-game career high). Adams passed his previous career high of five at Houston in 2020 and five at Detroit in 2018. The six of 16-plus yards were the most by a Packer since WR Bill Schroeder registered six vs. Indianapolis on Nov. 19. 2000.
- ▶ Adams leads the NFL with 14 receptions of 16-plus vards this season (DK Metcalf and Deebo Samuel, 12).
- Adams registered 11 receptions for 206 yards (18.7 avg.) and a TD in Week 5. It was the first 200-plus-yard receiving game of his career.
- ➤ Rodgers (344), Adams (206) and RB Aaron Jones (103) combined to mark the first game in franchise history with a 300-yard passer, 200-yard receiver and 100-yard rusher (Elias Sports Bureau).
- Adams has seven games with 10-plus catches/100-plus receiving yards/receiving TD since 2020, the most in the NFL over that span (Tyreek Hill, four).
- ► Adams **leads the league** in receptions (42), receiving yards (579) and receiving first downs (28) this season.
- ► Adams' 579 receiving yards are the **fourth most by a Packer** in the first five games of a season (Don Hutson, 633 in 1945 and 612 in 1942 / Billy Howton, 598 in 1956).
- ▶ Adams is the eighth NFL player to record 40-plus receptions and 575-plus receiving yards in the first five games of a season and the first since Adam Thielen in 2018.

#### ON THE ROAD

Green Bay has performed well on the road over the last few years. So far this season, the Packers are 2-1 (.667).

- ▶ Green Bay went 6-2 in each of the first two seasons (2019-20) under Head Coach Matt LaFleur, marking the first time in franchise history that the Packers won six-plus road games in back-to-back seasons.
- ► The 6-2 (.750) road records by Green Bay in 2019-20 marked just the fourth and fifth times since 1978 (7-1 in 2011 / 6-2 in 2007 and 2004), when the NFL went to a 16-game schedule, that Green Bay won six-plus road games in the regular season (pro-footballreference.com).
- ► The Packers were **one of five NFL teams** (Baltimore, Buffalo, Kansas City, New Orleans) to win at least six road games in 2019 and in 2020.
- ▶ In 2019-20, the Packers had a regular-season road winning streak of five, the team's longest since 2011 and tied for the third longest since the NFL/AFL merger.

▶ QB Aaron Rodgers ranks No. 4 among active players (min. 670 pass att.) in road passer rating:

Player R	Road Passer Rating
1. Patrick Mahomes, KC	112.9
<ol><li>Deshaun Watson, HOl</li></ol>	J 102.1
3. Russell Wilson, SEA	99.7
4. Aaron Rodgers, G	B 99.3
5. Tom Brady, NE/TB	96.4

Rodgers has thrown for a passer rating of 100-plus in nine of the last 11 regular-season road games, ranking No. 1 in the NFL since the start of the 2020 season:

	Road Gam	es With	100-Plus
<u>Season</u>	Passer Ra	ting (Sin	ce 2020)
1. Aaron Roo	lgers, GB	9	
2t. Tom Brady,	TB	7	
2t. Patrick Mah	omes, KC	7	
4t. Six players		6	
<u> </u>			

- ► Rodgers is on a current three-game streak of throwing three plus TDs/zero INTs in road division games, tied with Tom Brady (2007) for the longest streak of all-time (Elias Sports Bureau).
- ▶ Rodgers has thrown three-plus TD passes in seven of the last 11 road contests, the most in the NFL since the start of the 2020 season:

Ro	oad Games With Three-Plus
<u>Season</u>	TD Passes (Since 2020)
1. Aaron Rodg	gers, GB 7
2t. Justin Herber	rt, LAC 5
2t. Patrick Mahor	mes, KC 5
4t. Josh Allen, Bl	UF 4
4t. Tom Brady, T	TB 4

▶ Dating back to 2019, the Packers are tied for No. 5 in the NFL in road winning percentage:

Team Road W-L	Record (Since 2019	) <u>Pct.</u>
<ol> <li>Kansas City</li> </ol>	16-2	.889
2t. Baltimore	15-4	.789
2t. New Orleans	15-4	.778
4. Buffalo	14-4	.765
5t. Green Bay	14-5	.737
5t. San Francisco	14-5	.737
5t. Seattle	14-5	.737
8. Tennessee	13-6	.684
9. Tampa Bay	12-6	.667
10t. Two teams	10-8	.556

- ► Since 2020, WR **Davante Adams leads the NFL** in receptions (91) and receiving yards (1,247) on the road while ranking **No. 2** in receiving TDs (10).
- ▶ In three road games this season, Adams has posted 28 receptions for 394 yards, leading the NFL in both categories.
- ► Since 2000, Green Bay is **one of only six NFL teams** to have a regular-season road record above .500:

<u>Team</u>	W-L Record	Pct.
1. New England	111-59-0	.653
<ol><li>Pittsburgh</li></ol>	98-71-1	.579
3. New Orleans	98-73-0	.573
4. Philadelphia	96-74-1	.564
<ol><li>Indianapolis</li></ol>	94-77-0	.550
6. Green Bay	91-80-0	.532
7. Denver	82-89-0	.480
8. Seattle	81-89-1	.477
9t. N.Y. Giants	81-89-0	.476
9t. Tennessee	81-89-0	.476
10t. Dallas	80-90-0	.471
10t. Kansas City	80-90-0	.471

# HE DOPE SHE

#### **DIVISION DOMINANCE**

Coming off back-to-back division titles, Green Bay started off division play with a win over the Detroit Lions

The Packers were one of four teams to win five-plus division games last season (Buffalo and New Orleans, 6-0 / Tennessee, 5-1).

► Green Bay was one of three teams (Kansas City, New Orleans) to go 6-0 in road division games over the last

two seasons (2019-20) The Packers' six-game road winning streak in the NFC North is the longest road divisional winning

streak in franchise history (Elias Sports Bureau). The Packers scored 43 points at Minnesota in Week 1 and 42 points versus Detroit in Week 2 last season. It was only the third time Green Bay had scored 40-plus points in back-to-back divisional games (1984, 2014).

 Green Bay posted 40-plus points three times last season against an NFC North foe (41 vs. Chicago in Week 12). It was the first time in team history that the Packers have posted three 40-point games in a season against divisional opponents since the league went to a divisional format in 1967

► The Packers scored 35 points in their only division game so far this season. Green Bay led the NFL during the 2020 regular season in points per game (35.7) in division games, scoring 30-plus points in five of six

▶ The Packers scored the most points per game (35.7) in 2020 then they ever had against division opponents, dating back to 1967. Green Bay surpassed the 35.3 average it posted against the division in 2011.

► The Packers recorded the fewest giveaways against the division in 2020 (two) then they ever had in a single

season, dating back to 1967.

Since the NFL went to 32 teams in 2002, there have been two teams to average 35-plus points per game and record two or fewer giveaways vs. divisional opponents, the 2020 Packers (35.7, two) and the 2016 Atlanta

Falcons (38.5, two).

Head Coach Matt LaFleur has led the Packers to divison titles in both of his first two seasons and is one of four NFL head coaches to debut in the Super Bowl era to win his first eight divisional games with a team. All coaches listed below were in their first career headcoaching positions (via the Elias Sports Bureau):

#### **Divisional Wins** In a Row To Start **Head Coach Head-Coaching Career** 1. Steve Mariucci, SF, 1997-98 12 2. Chan Gailey, DAL, 1998-99 10 3. Raymond Berry, NE, 1984-85 4. Matt LaFleur, GB, 2019-20 8 5t. Jim Haslett. NO. 2000 5t. Barry Switzer, DAL, 1994

► Green Bay's eight-game divisional winning streak ended in Week 8 in 2020, but it tied the second longest for the franchise since the league went to a divisional format in 1967, trailing only the 12-game streak from 2010-12.

Dating back to 1995, the Packers have the second-

most division titles in the NFL:

<u>Team</u>	Division Titles (Since 1995)		
1. New England	19		
2. Green Bay	14*		
3. Pittsburgh	13*		
4t. Indianapolis	10		
4t. Seattle	10*		
5t. Kansas City	9*		
5t. Philadelphia	9		
*2020 Division Cha	mpion		

Green Bay has won seven division titles with Aaron Rodgers as the starting quarterback.

 ▶ Rodgers led the league in both passing TDs (20) and passer rating (128.5), min. 50 pass att., in division games last season (Sportradar).
 ▶ In games that Rodgers has started vs. the NFC North and thrown 15-plus passes, the Packers are 52-15-1 (he was knocked out of four games with an injury and Green Bay lost all four of those). In the 68 NFC North games that he has thrown 15-plus passes, he has posted a 100-plus he has thrown 15-plus passes, he has posted a 100-plus rating in 41 of them.

Rodgers ranks **No. 1 in NFL history** in TD/INT ratio (6.20, 155/25) in division games (min. 50 TD passes). In three road NFC North games last year, Rodgers completed 77 of 101 passes (76.2 pct.) for 894 yards and 11 TDs with no INTs, a 138.8 passer rating that ranks **No.** 4 in the NFL in a single season since 1970:

#### Road Passer Rating Against Division Opp. Player, Season 1. Tom Brady, NE, 2007 152.6

2. Steve Young, SF, 1994 144 1

3. Chris Chandler, HOU, 1995 143.7 4. Aaron Rodgers, GB, 2020 138.8

► Rodgers' 20 TD passes were the most against his own division in a season without throwing an interception in NFL history, besting the 18/0 ratio Rodgers threw for against the NFC North in 2014.

Dating back to 1948, Rodgers' 20 TD passes tied for

the fifth most against division opponents in the NFL (Dan Marino is No. 1 with 24 in 1984).
Rodgers owns three of the top five marks for singleseason passer rating against divisional opponents (min. 100 pass att.) since 1948:

#### Passer Rating Against

#### Player, Team, Season Division Opp.

1. Aaron Rodgers, GB, 2014 137.5

2. Aaron Rodgers, GB, 2011 134.7 3. Tom Brady, NE, 2007 132.1 4. Matt Ryan, ATL, 2016 130.7 Aaron Rodgers, GB, 2020 128.5

Rodgers threw four-plus TD passes for the fifth time against the Bears in Week 12 and the sixth time in Week

against the Bears in Week 12 and the sixth time in Week 17, the most in NFL history (Fran Tarkenton, four). Rodgers posted his seventh career game with a 130-plus rating against Chicago in Week 17, four more than any other NFL quarterback (John Brodie, three). WR Davante Adams opened division play this season with eight receptions for 121 yards (15.1 avg.) vs. Detroit in Week 2. Adams led the NFL last season in receiving TDs against division propenents. receiving TDs against division opponents

#### Receiving TDs Against Division Opp. (2020) 1. Davante Adams, GB 2t. Marquise Brown, BAL 6

2t. Tyler Lockett, SEA 6 Dating back to 1967, Adams tied the franchise record for TD receptions (eight) against the division in one season (Sterling Sharpe in 1993 and 1994 and Robert Brooks in 1995).
 Dating back to 2002, Adams' eight TD receptions in 2020 tied for the third most in the NFL against division

opponents in one season (Terrell Owens, nine in 2007 / Randy Moss, 11 in 2007).


Adams has a franchise-record four career games with 13-plus catches, with three of those coming against NFC North teams.

RB Aaron Jones recorded a rushing TD and three receiving TDs in Week 2 vs. Detroit, giving him four TDs in a game for the second time in his career (four rushing TDs at Dallas in 2019). He became the eighth NFL RB since 1950 with a rushing TD and three-plus receiving

TDs in a game.

Jones' 14 total TDs against division opponents since 2019 are tied for No. 2 in the NFL over that span.

Jones' top two career rushing-vardage games have both come against NFC North foes (168 vs. Detroit in Week 2 in 2020, 154 at Minnesota in Week 16 in 2019).



## THE DOPE ON THIS WEEK'S OPPONENT:



Packers at Bears:

ckers at bears. Regular season, all-time: 100-94-6 All-time, Postseason: 1-1 All-time, at Chicago: 50-52-2 (28-20-0 at

Soldier Field)
Streaks: The Packers are 17-3 against Chicago in 20 regular-season meetings since the start of the

2011 season.

Last meeting, regular season: Jan. 3, 2021, Soldier Field, Packers won, 35-16

#### **COACHES CAPSULES**

Matt LaFleur: 30-7-0, .811; (2-2 postseason); 3rd NFL season

Matt Nagy: 31-22-0, .586 (0-2 postseason); 4th NFL season

Head to Head: LaFleur 4-0 vs. Nagy vs. Opponent: LaFleur 4-0 vs. Bears; Nagy 1-5 vs. Packers

MATT LaFLEUR...In his third season as the Packers' 15th head coach.

In his 13th season in the NFL, having previously served as an offensive coordinator for two seasons (Los Angeles Rams, 2017; Tennessee Titans, 2018) a quarterbacks coach for six sea-sons (Washington Football Team, 2010-13; Atlanta

sons (Washington Football Team, 2010-13; Atlanta Falcons, 2015-16), and an offensive assistant for two seasons (Houston Texans, 2008-09). In his first two seasons leading the Packers, has authored one of the greatest starts to a head-coaching career in NFL history. For the second consecutive season in 2020, led Green Bay to a 13-3 record and captured the NFC North crown while also earning the No. 1 seed in the NFC for the first time since 2011. It was just the second time in team history that the Packers had won 13-plus games in back-to-back seasons (13-3 in 1996 and 1997).

1997).

According to the Elias Sports Bureau, was the sixth head coach since 1970 to lead his team to the conference championship game in both of his first two seasons as a head coach, joining Jim Harbaugh (2011-12), Rex Ryan (2009-10), Barry Switzer (1994-95), George Seifert (1989-90) and Don McCafferty (1970-71).

Became just the second MEL head coach since the

Became just the second NFL head coach since the league went to a divisional format in 1967 to win

league well to a divisional format in 1967 to win 13-plus games and a division title in both of his first two seasons, joining Seifert (1989-90). In his first season leading the Packers in 2019, became the first coach in club history to lead the team to the playoffs in his debut season. Also led the largest one-year win improvement in team history (plus-seven wins).

MATT NAGY...In his fourth season as the Bears'

16th head coach.

► The 2018 Associated Press and PFWA Coach of the Year, has compiled a record of 31-22 in his first three-plus seasons as the head coach in Chicago, with one division championship and two playoff

appearances.

Has enjoyed success within the division, going 12-7 against the NFC North, including a 11-2 mark against the Vikings and Lions.

against the Vikings and Lions.
His .585 career win percentage is the second highest among Bears coaches since the 1970 merger, trailing Mike Ditka's .631 percentage.
Owns '13 years of NFL coaching experience, serving on the Philadelphia Eagles' staff from 2008-12 and working with the Kansas City Chiefs from 2013-17, including one year (2017) as offensive coordinator.

THE PACKERS-BEARS SERIES

One of the most storied rivalries in professional sports, the two franchises have met 202 times (regular season and playoffs) entering Sunday's game - the most in NFL history.

Starting in 1923, the clubs met for 59 straight years until both games in 1982 were canceled as part of a strike-shortened season.

Have only met in the postseason twice, with the last

Have only met in the postseason twice, with the last meeting coming following the 2010 season. With a berth in Super Bowl XLV on the line, the Packers emerged victorious, 21-14, at Soldier Field. With two wins over the Bears in 2017, Green Bay took and maintained the advantage in the series for the first time since leading 11-10-4 following the

1932 season. Green Bay is 21-5 against Chicago (including play-offs) with QB Aaron Rodgers as the starter.

LAST MEETING, REGULAR SEASON

Jan. 3, 2021, Soldier Field, Packers won, 35-16

▶ QB Aaron Rodgers threw for four touchdowns, breaking his franchise record for TD passes in a season (48), and Green Bay clinched the No. 1 seed in the NE.

MR Marquez Valdes-Scanting caught a 72-yard TD pass in the second quarter, finishing with two receptions for 87 yards. WR Davante Adams broke Sterling Sharpe's team record for receptions in a season and tied his mark for studyldays getshop in a year. Adams had give fection for feetpulois in a season and use his half is for touchdown catches in a year. Adams had six receptions to total 115 for the season and sur-passed Sharpe's mark of 112 in 1993. His 6-yard score in the fourth quarter gave him 18 TDs, match-ing Sharpe's team record set in 1994.

#### NOTABLE CONNECTIONS

Packers S Adrian Amos was drafted by Chicago in 2015 and played with the Bears for four seasons (2015-18)... and played with the Bears for four seasons (2015-18)... Bears TE Jimmy Graham played for the Packers for two seasons (2018-19)...Green Bay players with connections to Illinois include: DL Jack Heffin (Prophetstown, Northern Illinois), T Dennis Kelly (Chicago Heights), DL Dean Lowry (Rockford, Northwestern), DL Tyler Lancaster (Plainfield, Northwestern), T/G Royce Newman (Nashville) and TE Robert Tonyan (McHenry)...Packers assistant offensive line coach Luke Butkus is from Bloom Township, Illinois, and attended the University of Illinois...Butkus was signed as a rookie free agent by the Bears in 2002 and is the nephew of Hall of Fame linebacker Dick Butkus...Butkus nepnew or Hall of Hame linebacker Dick Butkus...Butkus was also the offensive line coach at his alma mater (2012, 2016-18) and served as the Bears' assistant offensive line coach from 2007-09...Bears wide receivers coach Mike Furrey played for the Washington Football Team when Packers head coach Matt LaFleur and inside linebackers coach Kirk Olivadotti were on the staff in 2010...Bears senior defensive assistant Mike Pettine served the last three seasons (2018-20) as the Packers defensive coordinator. Bears assistant wide receivers coach Chris. Larkson selinio deferisive assistant wine recture selved ure last three seasons (2018-20) as the Packers defensive coordinator...Bears assistant wide receivers coach Chris Jackson appeared in two games for the Packers at wide receiver during the 2002-03 seasons...Bears offensive quality control coach Henry Burris was a backup quarterback for the Packers during the 2001 season...Bears general manager Ryan Pace and Packers executive vice president/director of football operations Russ Ball served together in the Saints' front office from 2002-07...Bears offensive line coach Juan Castillo was an offensive analyst at Michigan in 2019 while Packers G Jon Runyan played for the school... Packers assistant special teams coach Rayna Stewart served as a graduate assistant at Northwestern from 2007-08...Chicago assistant offensive line coach Donovan Raiola played for the Wisconsin Badgers from 2002-05...Packers assistant defensive backs coach Ryan Downard (2014-15), Bears DB Tashaun Gipson Sr. (2012-15), Bears special teams coordinator Chris Tabor (2011-17), quarterbacks coach John DeFilippo (2015) and Pettine all spent time with the Cleveland Browns organization together...Packers with the Cleveland Browns organization together...Packers with the Cleveland Browns organization together. Packers defensive backs/pass game coordinator coach Jerry Gray, Packers inside linebackers coach Kirk Olivadotti and Bears offensive coordinator Bill Lazor coached together for the Washington Football Team during the 2006-07 seasons... Lazor also served as the Dolphins' offensive coordinator when Packers G/T Billy Turner was on the roster in 2014-15...Bears tight ends coach Clancy Barone served as the Broncos' offensive line coach when Turner played for the team in 2016... Green Bay TE Marcedes Lewis (2006-17), offensive coordinator Nathaniel Hackett (2015-18) and Butkus (2013-15) spent time with Chicago WR Allen Robinson II (2014-17) with the Jacksonville Jaguars... Lewis and Hackett were also with the Jaguars when Gipson (2016-18) was on the team's roster. (2016-18) was on the team's roster.

# THE DOPE SHEET (YA

	NFL Reg	gular-Sea	ison Rank
	Record	<u>Offense</u>	<u>Defense</u>
at New Orleans Saints	(3-2)	28	14
Detroit Lions	(0-5)	24	22
at San Francisco 49ers	(2-3)	15	7
at Minnesota Vikings	(2-3)	11	17
Pittsburgh Steelers	(2-3)	27	16
Cincinnati Bengals	(3-2)	22	11
Chicago Bears	(3-2)	32	8
Washington Football Team	(2-3)	20	27
at Arizona Cardinals	(5-0)	6	13
at Kansas City Chiefs	(2-3)	4	31
Los Angeles Rams	(4-1)	9	23
at Baltimore Ravens	(4-1)	1	24
Cleveland Browns	(3-2)	5	4

#### A LOOK AT THE SCHEDULE

The Green Bay Packers' 2021 NFL schedule features 17 regular-season games and three preseason games. It is highlighted by five prime-time contests (subject to flexible scheduling) on the original schedule for the eighth straight year (2014-21).

- ► Entering 2021, Green Bay had the fourth-highest strength of schedule (.542, 147-124-1) and leads the league with the most games (10) against 2020 playoff teams. The Packers face 10 teams who had a .500-or-better record in 2020, tied for the third most in the league.
- ► The Packers opened the season at the New Orleans Saints, marking the third straight year and the seventh time in the last nine seasons that Green Bay had started the season on the road.
- Week 2 brought a division opponent at home for the fourth consecutive season, and for the second straight year it was the Detroit Lions. The game was on Monday Night Football and was the first of three home primetime games against division opponents.
- ► The Packers went back on the road in Week 3 as they traveled to face the San Francisco 49ers on a Sunday night, marking the fourth consecutive season Green Bay faced the 49ers in a prime-time contest and the third consecutive year on the road.

- ▶ Over the next two weeks, Green Bay will play the first of two back-to-backs against the AFC North. The Packers welcomed the Pittsburgh Steelers to Lambeau Field in Week 4 and will traveled to Cincinnati to take on the Bengals in Week 5. The Cincinnati game was the first of four road contests in five weeks for the Packers.
- ► Week 6 brings a return to division play as Green Bay goes to Chicago and faces off with the Bears.
- ► The Packers then return to Lambeau for a Week 7 contest against the Washington Football Team before back-to-back road trips.
- ► The Packers will visit the Arizona Cardinals on a Thursday night in Week 8 to finish an October slate that will see them play five games for the first time since 2010, and then a trip to Kansas City to play the Chiefs in Week 9.
- Green Bay plays six of its final eight regular-season games against the NFC, starting with the Seattle Seahawks in Week 10 at home.
- ► After a trip to play the Minnesota Vikings in Week 11, Green Bay finishes the regular season with four of its last six games at home for the second straight year and the fourth time since 1940 (1969, 1977).
- ▶ Green Bay hosts the Los Angeles Rams before a Week 13 bye, marking the seventh straight season the Packers will play at home heading into their bye week. It is the latest bye ever for Green Bay, and it is the fourth time since 1990 that the Packers have had a bye in Week 10 or later (Week 11 in 2019, Week 10 in 2012 and 2010). It will be the first time since 2017 that Green Bay plays at home heading into the bye and coming out of the bye.
- ► The matchup versus Chicago on a Sunday night in Week 14 marks the 16th consecutive regular season that the Packers and Bears have squared off in a prime-time game.
- ▶ In Weeks 15-16, Green Bay will finish off its slate against the AFC North with a trip to face the Baltimore Ravens and then a home game on Christmas Day against the Cleveland Browns. It is just the third time the Packers will play on Christmas, having hosted the Bears in 2005 and 2011.
- Green Bay will end the regular season with back-to-back NFC North games for the fourth time in the last six seasons.
- ► The Packers' last regular-season home game is slated for a Sunday night versus the Vikings in Week 17.
- ► For the fourth time in the last six years, Green Bay will end the regular season in Detroit. The game at the Lions is scheduled for Sunday, but the league schedule does not list Saturday games or a Sunday night game in Week 18, and three games with playoff implications will be moved to those time slots no later than six days prior to January 9.

# THE DOPE SHEET (1941)

#### **BRIAN GUTEKUNST INTERVIEWS**

► One-on-one interviews with Gutekunst should be arranged through Jason Wahlers (920-569-7210).

#### MATT LAFLEUR PRESS CONFERENCES

- During the regular season, LaFleur generally will be available in-person to a limited number of media and via Zoom on Monday, Wednesday, Thursday, Friday and after games.
- ► One-on-one interviews with LaFleur should be arranged through Jason Wahlers (920-569-7210).

#### PLAYER INTERVIEWS

- During the regular season, players will be availble in-person to a limited number of media and via Zoom generally on Monday, Wednesday, Thursday, Friday and following games.
- All interviews with players on the practice squad or injured reserve need to be requested and approved through the communications department.
- At the conclusion of all games, players will be made available via following the NFL's standard "cooling-off" period.
- ► Any requests to interview players other than on the aforementioned days should be directed to a member of the Packers' communications department.

#### **ASSISTANT COACH AVAILABILITY**

- Coordinators Nathaniel Hackett (offense), Joe Barry (defense) and Maurice Drayton (special teams) – will continue to serve as primary spokesmen in their respective areas.
- During the regular season, coordinators will be available in-person to a limited number of media and via Zoom once a week. Position coaches generally will be available in-person and via Zoom every week with offensive and defensive assistant alternating weeks. Specific availability will be included in our weekly advisory.
- Following games, LaFleur will be the only coach available to the media.
- Position coaches are available for questions on specific players and their position group only. Broader interview topics need to be directed to the respective coordinators.
- No assistant coach should be contacted directly by telephone (at his desk, home or on his cell phone), or by email. All interviews must be arranged through the communications department.
- Sarah Quick (920-569-7213) serves as the primary contact for assistant coaches. In her absence, feel free to contact another member of the communications staff.

## PRACTICE ACCESS, PHOTOGRAPHY AND SOCIAL-MEDIA GUIDELINES

- During the regular season, practices will be open to 2M and 3-OA media who regularly cover the team for designated periods during the beginning of each session, similar to previous seasons. Also as in prior years, photo/video opportunities will be limited to the beginning portions of practice.
- ► The team reserves the right to limit photography/video to certain periods for competitive reasons. This restriction applies to both training-camp and regular-season practices
- During practice periods in which B-roll and still photography are NOT permitted, the media may not utilize camera phones, either. The communications staff will alert the media of the permissible "shooting" periods before and during each practice.
- Video of practice or Zoom press conferences by an individual or media outlet can be posted on social-media sites in compliance with the NFL online-content policy.
- ► No live-streaming or live broadcast of practice or Zoom

- press conferences is permitted by an individual or media outlet at any time on any platform.
- NO entries about specific schemes, personnel groupings or anything that might be related in any way to game planning. If you have ANY questions about this, please ask a member of the Packers' communications staff before posting.
- NO entries regarding "football communications," including specific exchanges between coaches and players that might be overheard. Acknowledgement that the conversation occurred is acceptable, but we ask that the details of the conversation be withheld.
- NO detailed speculation as to the potential nature or severity of an injury until LaFleur has addressed it following practice. Once again, acknowledging that an injury occurred and providing general details (i.e., "right leg ..." or "left wrist ...") is permitted, but anything beyond that would be purely speculative and possibly inaccurate.
- ▶ Photographers (video and still) are asked to avoid filming, photographing, printing and/or airing any shots of any injury situation, while the injury occurs, while trainers attend to/treat the injured player, and while the player is leaving the field, either on his own or with aid. This includes minor injuries. The team will allow shots of players after they've been treated. For instance, cameras are allowed to shoot a player on the sideline with ice on his knee, after trainers have left. However, cameras are not allowed to film a player on crutches, either on the field or in the locker room. If outlets choose not to respect this policy or any other policy the team will have no choice but to consider limiting access to the field and/or locker room.

#### **ONLINE-CONTENT POLICY**

 Accredited Organizations may supplement its traditional media distribution platform (e.g., newspaper, television, radio) with other new media distribution platforms that it controls (e.g., websites, official social media accounts, applications, podcasts), provided that, with respect to such new media distribution platforms: (i) any use of film or video or digital still images is limited to a reasonable amount or number (as applicable), and used only to illustrate or support news and editorial coverage of the Game or Event (as opposed to use in connection with or on commercial products (e.g., apparel, posters, commemorative programs, or other types of souvenir or other merchandise, or sponsored content) purposes; (ii) any use of film or video or digital still images is not used to create Simulated Video of game action; (iii) no video of game action is used (except that, if the Accredited Organization is a television broadcaster, Game or Event highlights may be shown as part of a single, non-archived, online "simulcast" of any regularly scheduled television news programming the Accredited Organization may broadcast, provided it adheres to the limits on such broadcasts set forth below); and (iv) use of non-game audio and video content obtained as a result of credentialed card access (e.g., press conferences, training camp, practice and/or interviews at NFL venues or events): (1) must be limited to 90 seconds maximum per day (180 seconds maximum -- 90 seconds per Member Club -- in two-Member Club markets), (2) may not be posted or streamed "live" or in real time in any form or medium and may not be archived (i.e., made available for on-demand public access for more than 24 hours after posting, etc.), (3) may appear only in an editorial context (i.e., no sponsorship, merchandising or advertising integrated with or around the content, including digital advertising, etc.), and (4) must be accompanied by links back to NFL.com and to the applicable Member Club's web site.

#### INJURY INFORMATION

All injury information will be issued by Head Coach Matt LaFleur. Please do not address injury questions to another coach or staff member.

#### **CELL PHONES**

► The team does not tolerate cell-phone distractions at practice. Please set all phones to off or vibrate. Phone conversations are strongly discouraged, but if necessary, should be conducted well away from the field.

#### POOL REPORTER

►As assigned by the Professional Football Writers of America (PFWA), the Green Bay pool reporter for the 2021 season is Rob Demovsky of ESPN.com. Pete Dougherty of the *Green Bay Press-Gazette* is the alternate.

#### MISCELLANFOUS

- All items brought to practice (cameras, bags, tripods, equipment, etc.) should be stored against the wall, away from the field, for safety reasons.
- ► Food is not allowed during practice.
- Any equipment not stored should be held at all times; when avoiding oncoming action, it is important that anything in your possession moves as you move.
- ▶ No players or coaches may be actively engaged in conversation or interviewed while practice is in progress.

#### **CREDENTIALS**

▶ All credential requests may be requested through Sarah Quick, assistant director of communications, via email: quicks@packers.com. Credentials will not be mailed, unless the requesting outlet provides a Federal Express or UPS number, and if scheduled in advance, should be picked up in person at the Packers' corporate offices, located in the Lambeau Field Atrium. Credentials not obtained prior to gameday will be left at Media Will Call on the south side of the stadium near the South Gate. Media Will Call opens three hours prior to kickoff.

#### PHOTO CREDENTIALS

Photo credentials will not be issued to freelance photographers unless on a specific assignment from an accredited organization. Credentials are not provided to "grips" due to space limitations.

#### **GAME-CREDENTIAL DEADLINES**

- ► Following are credential application deadlines for the Packers' regular-season games. All written requests should be directed to Sarah Quick via email at quicks@ packers.com.
- ▶ at Chicago Monday, Oct. 11, by 10 a.m.
- ▶ vs. Washington Wednesday, Oct. 20, by 5 p.m.
- ▶ at Arizona Wednesday, Oct. 20, by 10 a.m.
- ▶ at Kansas City Monday, Nov. 1, by 10 a.m.
- ▶ vs. Seattle Wednesday, Nov. 10, by 5 p.m.
- at Minnesota Monday, Nov. 15, by 10 a.m.
- ▶ vs. L.A. Rams Wednesday, Nov. 24, by 5 p.m.
- ▶ vs. Chicago Wednesday, Dec. 8, by 5 p.m.
- ▶ at Baltimore Monday, Dec. 13, by 10 a.m.
- ▶ vs. Cleveland Tuesday, Dec. 21, by noon
- ▶ vs. Minnesota Wednesday, Dec. 29, by 5 p.m.
- ▶ at Detroit Monday, Jan. 3, by 10 a.m.

### PACKERS IN WEEKLY 2021 TEAM RANKINGS

		NFL	. Offer	ıse	NFL	_ Defe	ense
After		T			T		
week 1	Opp.						
	@NO (Jax	,	32	26	9t	30	3 7
2	DET @SF	29 26	28 30	27 22	10 9	29 16	
4	@SF PIT						9 8
5	@CIN	25 22	24 21	24	6 6	12 11	8 10
ວ GB in		5	21 <b>8</b>	16t <b>9</b>	9	13t	7
GB in		ว 18	o 15	9 17	9 18	23	14
GB in		12	22	9	18	22	12
GB in		26	17	9 25	22	17	23
GB in		8	20	7	22	8	31
GB in		23	12	25t	15	0 21	6
GB in		6	11	8	15	23	10
GB in		3	7	6	25	25	24
GB in		13	20	9	11	17	11
GB in		3	27	3	32	14	32
GB in		9	24	5	5	18	5
GB in		6	14	7	2	1	5
GB in	2008	8	17	8	20	26	12
GB in	2007	2	21	2	11	14	12
GB in	2006	9	23	8	12	13	17
GB in	2005	18	30	7	7	23	1
GB in	2004	3	10	3	25	14	25
GB in	2003	4	3	16	17	10	23
GB in	2002	12	12	10	12	21	3
GB in	2001	6	21	3	12	16	15
GB in	2000	15	23	8	15	8	19
GB in	1999	9	21	7	19	22	18
GB in	1998	5	25	3	4	4	10
GB in		4	12	3	7	20	8
GB in	1996	5	11	5	1	4	1
GB in		7	26	3	14	7	21
GB in		9	19	9	6	3	15
GB in		19	22	18	2	8	7
GB in	1992	15	21	9	23	16	23

# THE DOPE SHEET (YA

#### **CONSECUTIVE-SELLOUT STREAK**

Due to health and safety concerns, the Packers made the decision to first not have fans at home games and then to sell a limited number tickets to a few home games in 2020 due to the pandemic, which put a pause to the franchise's sellout streak. The Packers are happy to welcome back full crowds this season and after Week 4 against Pittsburgh, the sellout streak moved to 352 regular-season games (not including replacement games).

- The league's longest-tenured stadium, Lambeau Field is hosting its 65th season of football in 2021. For the victory over Seattle in the Divisional round of the 2019 playoffs, 78,998 Packers fans filled Lambeau Field for the second-highest paid attendance in stadium history (79,704 in the Divisional round of the 2014 playoffs versus Dallas).
- Across American professional sports, only Boston's Fenway Park (1912) and Chicago's Wrigley Field (1914) have longer tenures.

#### **BREAKING DOWN THE ROSTER**

The Packers enter Week 6 with a 52-man roster that is composed of 23 offensive players, 26 defensive players and three specialists.

- Of the 52 players on Green Bay's roster, 29 of them (55.8 percent) were draft picks of the Packers. Green Bay has seven players that were drafted in the first round, including six that were selected by the Packers.
- ▶ Green Bay has 11 players on the roster that began their careers as undrafted free agents.
- ▶ 40.1 percent of the players (21 of 52) on Green Bay's roster entered the league as a sixth-round or seventh-round pick or as an undrafted player.
- ▶ Of the 52 players on the roster, 46 of them (88.5 percent) are 28 years old or younger (as of Oct 12) and 24 players (46.1 percent) are 24 years old or younger.
- ▶ Of the 52 players on the roster, 11 of them (21.5 percent) played collegiately outside of the "Power Five" conferences (ACC, Big 10, Big 12, Pac-12 and SEC).
- Over 28 percent of the players (15 of 52, 28.8 percent) attended high school in either California (9 players) or Texas (6 players). In total, Green Bay's roster is composed of players from 24 different states and two different countries (United States and Canada).

## GREEN BAY'S ROSTER ... BY AGE (as of Oct. 12)

D1 7102 (40 01 00t. 12)	
21-24	22 players
25-28	24 players
29-32	3 players
33-nlus	3 players

#### BY EXPERIENCE

R-1	11 players
2-3	18 players
4-5	11 players
6-9	8 players
10-plus	4 players

#### BY DRAFT ROUND

1st	7 players
2nd/3rd	16 players
4th/5th	9 players
6th/7th	9 players
Undrafted	11 players

#### BY COLLEGIATE CONFERENCE

SEC	10 players
Big Ten	10 players
ACC	8 players
Pac-12	6 players
Mountain West	4 players
Big 12	5 players
NCAA Division I FCS	3 players
Conference USA	2 player
American	1 players
Sun Belt	1 player
NCAA Division II/III	1 player
Indy	1 player

## **PRONUNCIATION GUIDE**

_ [	<u>PLAYERS</u>	
ا	Jaire Alexander	ji-air
1	Adrian Amos	AY-miss
[	David Bakhtiari	bock-tee-R-ee
(	Corey Bojorquez	buh-HOR-kez
[	De'Vondre Campbell	duh-VONN-dray
١	Josiah Deguara	duh-gwa-rah
H	Kabion Ento	kay-be-on N-toe
1	Tipa Galeai	tee-puh nah-lee-eye
E	Elgton Jenkins	EL-ton
E	Bronson Kaufusi	cow-FOO-see
H	Kingsley Keke	kee-kee
1	Allen Lazard	luh-ZARD
١	Yosh Nijman rł	nymes with Josh NY-man
ا	Jaylon Smith	JAY-lin
2	Za'Darius Smith	zuh-DAIR-ee-us
E	Equanimeous St. Brown	eck-wah-nihm-ee-ous
(	Chandon Sullivan	CHAN-din

Robert Tonyan	TUN-yin
Marquez Valdes-Scantling	mar-KWEZ
Juwann Winfree	juh-WANN

#### **COACHES/FRONT OFFICE**

COACHES/I NOITH OFFICE	
Wendel Davis	WEN-del
Ryan Downard	DOWN-erd
Brian Gutekunst	GOO-tuh-kunst
Matt LaFleur	la-flew-er
Mark Lovat	luh-VOTT
Ryan Mahaffey	muh-haff-ee
Ruvell Martin	ROO-vell
Kirk Olivadotti	ah-luh-vuh-DOT-ee
Justin Outten	OW-ten
Adam Stenavich	STEN-uh-vitch
Rayna Stewart	ruh-NAY

## ROSTER/ALPHABETICAL

17   Adams, Davante   WR 6-1   215   12/24/1992   8   Fresso State   Palo Alto, Calif.	NO.	NAME	POS	нт	WT	DOB	EXP	COLLEGE	HOMETOWN	HOW ACC
Section	17	Adams, Davante	WR	6-1	215	12/24/1992	8	Fresno State	Palo Alto, Calif.	D2-14
15   Barnes, Kyps	31	Amos, Adrian	S	6-0	214	4/29/1993	7	Penn State	Baltimore, Md.	UFA (Chi.)-19
Biggrapez, Corey				6-2			2			FA-20
Section   Sect										FA-20
22		Bojorquez, Corey						New Mexico		T-21 (via LAR)
20										D7b-18 D3-18
17										UFA-21
18								IICI A	Rialto Calif	D1-16
Corbsty, Mason									Alcoa Tenn	T-21 (via HOU)
A										D6c-07
15	34		TE	6-4	252	4/2/1997	2			FA-21 (PS-IND.)
293   Douglas, Rasul   G8   6-2   209   8/29/1999   5   West Virginia   East Drange, N.J.   FA-21   Manin   Lake Worth, Fia.   Fa-21   Manin   M		Deguara, Josiah	TE	6-2	238	2/14/1997	2	Cincinnati	Folsom, Calif.	D3-20
22 Garyn, Jonathan LB 6-4 257 7/28/1999 2 Mami Lake Worth, Fia. 22 Garyn, Jonathan LB 6-5 271 1/28/1997 3 Michigan Dearward, Michigan Lake Worth, Fia. 22 Garyn, Jonathan LB 6-5 261 1/38/1998 1 North Texas Corrigan, Texas. FA-21 Hanson, Jake C 6-4 296 4/28/1997 1 Oregon Eurska, Calif. Prophetstown, III. Colling Companies, Shemar CB 6-10 214 6/29/1998 1 North Texas County, Michigan Colling		Dillon, AJ			247		2			D2-20
22 Gary, Rasham		Douglas, Rasul	CB							FA-21 (PS-ARI.)
Hamilton, La Darius   LB 6-2 261   1/81/1998   1   North Texas   Corrigan, Texas.   FA-21		Garvin, Jonathan	LB				2			D7b-20
				6-5		12/3/1997			Paramus, N.J.	D1a-19
									Corrigan, Texas.	FA-21 (PS-TB.)
22   Hall, Kylin		Hanson, Jake							Eureka, Galli.	D6b-20 FA-21
Jean-Charles, Shemarr   City										D7-21
As Jenkins, Elgton G G 6-5 311 12/26/1995 3 Mississippi State Clarksdale, Miss. 31 Johns, Aaron RB 5-9 208 12/21994 5 Texas-El Paso, Texas Bakes Aron RB 6-9 208 12/21994 5 Texas-El Paso, Texas Bakes Richmond, Texas RB 6-6 208 12/21994 5 Texas-El Paso, Texas RB Markendon, Texas RB 6-6 209 56/51995 5 Washington Oakland, Calif. Northwestern Plainfield, III. Under Clicago Heights, III. 200 12/21/21995 3 Lancaster, Tyler D 6-8 321 11/4/1994 1 Washington Oakland, Calif. Northwestern Plainfield, III. Under Clicago Heights, III. 200 12/21/21/21/21/21/21/21/21/21/21/21/21/2								Appoloohion State		D5b-21
33										D2-19
26		Jones Aaron					5	Tevas-FI Pasn	FI Paen Tayas	D5b-17
179   Kelly, Dennis										D5-19
20										FA-21
13		King, Kevin	CB							D2a-17
33		Lancaster, Tyler	DL		313		4	Northwestern	Plainfield, III.	FA-18
Lewis, Marcedes   TE 6-6 267 5/19/1984   16   UCLA   Long Beach, Calif.		Lazard, Allen								FA-18 (PS-Jax.)
10	39	Lewis, Marcedes	TE	6-6	267	5/19/1984	16	UCLA		FA-18
Boston Collège   Buffalo, N.Y.	10	Love, Jordan	QB	6-4		11/2/1998	2	Utah State	Bakersfield, Calif.	D1-20
Myers, Josh		Lowry, Dean			296					D4b-16
Newman, Royce										D6b-21
Nijman, Yosh										D2-21
Patrick, Lucas   G   6-3   313   7/30/1993   5   Duke   Brentwood, Tenn, Charlotte, Lucas   G   6-2   225   12/21/1983   17   California   Chico, Calif.   C				6-5		8/17/1997	R	Mississippi		D4-21
12										FA-19
Rodgers, Amari									Brentwood, Tenn.	FA-16
Runyan, Jon   G 6-4 307										D1-05
28 Savage, Darnell S 5-11 198 7/30/1997 3 Maryland Bear, Del. 36 Scott, Vernon S 6-2 202 9/11/1997 2 TCU Arlington, Texas 93 Slaton, T.J. DL 6-4 330 10/3/1997 R Florida Plantation, Fla. 9 Smith, Jaylon LB 6-2 235 6/14/1995 5 Notre Dame Fort Wayne, Inc. 9 Smith, Jaylon LB 6-2 235 6/14/1995 7 Mississippl State Stone Mountain, Ga. UFA (1998) 1 Smith, Preston LB 6-5 265 11/17/1992 7 Mississippl State Stone Mountain, Ga. UFA (1998) 1 Smith, Preston CB 6-0 194 3/1/1999 R Georgia Covington, Ga. 21 Stokes, Eric CB 6-0 194 3/1/1999 R Georgia State Winder, Ga. 22 Stokes, Eric CB 6-0 194 3/1/1999 R Georgia State Winder, Ga. 23 Sullivan, Chandon CB 5-11 189 8/7/1996 4 Georgia State Winder, Ga. 24 Summers, Ty LB 6-1 224 12/31/1995 2 TCU San Antonio, Texas Peris State Montros, Mich. 25 Tonyan, Robert TE 6-5 240 4/30/1994 4 Indiana State McHenry, III. 27 Turner, Billy G/T 6-5 310 10/17/1991 8 North Dakota State Arden Hills, Minn. UFA (1998) 1 Smith Minn. UFA (1998) 1 Smit										D3-21 D6a-20
Scott Vernon   S   6-2 202   9/11/1997   2   TCU   Arlington, Texas   93   Slaton, T.J.   DL   6-4 330   10/3/1997   R   Florida   Plantation, Flat   Fort Wayne, Ind.   99   Smith, Jaylon   LB   6-5 265   6/14/1995   5   Notre Dame   Fort Wayne, Ind.   91   Smith, Preston   LB   6-5 265   1/17/1992   7   Mississippi State   Stone Mountain, Ga.   UFA (1/1995   Smith, Preston   LB   6-5 265   1/17/1995   7   Mississippi State   Stone Mountain, Ga.   UFA (1/1995   Smith, Preston   LB   6-5 240   1/1995   7   Mississippi State   Winder, Ga.   UFA (1/1995   Smith, Preston   LB   6-1 241   12/1/1995   TCU   San Antonio, Texas   Smith State   Winder, Ga.   UFA (1/1997   Mississippi State   Montrose, Mich.   UFA (1/1997   Mississippi State   Mississippi State   Montrose, Mich.   UFA (1/1997   Mississippi State   Mississippi State   Montrose, Mich.   UFA (1/1997   Mississippi State   UFA (1/1997   Mi										D1b-19
Slaton, T.J.   DL 6-4 330   10/3/1997   R   Florida   Plantation, Fla.			9	6-2			2			D7a-20
Smith, Jaylon										D5a-21
Smith, Préston   LB 6-5 265 11/17/1992   7   Mississippi State   Stone Mountain, Ga.   UFA (21   Stokes, Eric   CB 6-0 194 3/1/1999   R   Georgia   Covington, Ga.   Georgia   Stokes, Eric   CB 6-0 194 3/1/1999   R   Georgia   Covington, Ga.   Georgia   Stokes, Eric   Covington, Ga.   Georgia   State   Winder, Ga.   Georgia   State   Winder, Ga.   Georgia   State   Winder, Ga.   Georgia   Geo		Smith Jaylon								FA-21
Stokes, Fric   CB 6-0 194 3/1/1999   R   Georgia   Covington, Ga.		Smith, Preston								UFA (Was.)-19
Sullivan, Chandon	21	Stokes, Eric	CB		194		R			D1-21
Reserve/PUP (1)   Reverse, Panne, 20   Reverse, Panne, 20   Reverse, Panne, Pa	39	Sullivan, Chandon	CB	5-11	189	8/7/1996	4	Georgia State	Winder, Ga.	FA-19
Section										D7-19
Turner, Billy										FA-19
Practice Squad (16) 6 Benkert, Kurt										FA-17
Practice Squad (16) 6 Benkert, Kurt										UFA (Den.)-19
Benkert, Kurt	24	Yiadom, Isaac	CB	6-1	188	2/20/1996	4	Boston College	Worcester, Mass.	T-21 (via NYG)
Blair, Chris							_		0 0 15	54.04
64         Braden, Ben         G         6-6         329         3/9/1994         2         Michigan         Rockford, Mitch.           30         Davis, Shawn         S         5-11         202         12/24/1998         R         Florida         Miami, Fla.           40         Ento, Kabion         CB         6-1         1202         8/29/1998         R         TCU         Beaumont, Texas           50         Galeai, Tipa         LB         6-5         229         22/61/997         1         Utlah State         Eules, Texas           45         Kaufusi, Bronson         TE         6-6         229         7/61/991         3         Brigham Young         Provo, Utah           99         McIntosh, RJ         DL         6-5         286         6/21/996         4         Motre Dame         Anaheim, Calif.           11         Molson, JJ         K         5-11         180         4/3/1997         1         UCLA         Westmount, Quebec           27         Taylor, Patrick         RB         6-2         217         4/29/1998         1         Memphis         Humble, Texas           80         Winfer, Struck         RB         6-2         217         4/29/1998         1 <td></td> <td></td> <td></td> <td></td> <td></td> <td></td> <td></td> <td>VIIGINIA Algora Stata</td> <td>Laujovilla Mica</td> <td>FA-21 FA-21</td>								VIIGINIA Algora Stata	Laujovilla Mica	FA-21 FA-21
Davis, Shawn   S   5-11 202   12/24/1998   R   Florida   Miami, Fla.										FA-21 FA-20
Ento, Kabion   CB   6-1   187   1/3/1996   2   Colorado   Pine Bluff, Ark										FA-20 FA-21
Section   Sect										FA-21
Solution   Column									Beaumont, Texas	FA-18
Kaufusi, Bronson										FA-20
99 McIntosh, RJ DL 6-5 286 6/2/1996 4 Miami (Fla.) Fort Lauderdale, Fla. 11 Molson, JJ K 5-11 180 4/3/1997 1 UCLA Westmount, Quebec 19 St. Brown, Equanimeous WR 6-5 214 9/30/1996 4 Notre Dame Anaheim, Calif. 27 Taylor, Patrick RB 6-2 217 4/29/1998 1 Memphis Humble, Texas 28 Van Lanen, Cole T/G 6-4 305 4/23/1998 R Wisconsin Green Bay, Wis. 29 Wilborn, Ray LB 6-3 230 4/1/1997 1 Ball State Lansing, Mich. 29 Winfree, Juwann WR 6-1 210 9/4/1996 2 Colorado Englewood, N.J. 20 Wirtel, Steven LS 6-4 228 10/3/1997 1 lowa State Orland Park, III. 29 Bakhtiari, David T 6-4 310 9/30/1991 9 Colorado San Mateo, Calif. 20 Alexander, Jaire CB 5-10 196 2/9/1997 4 Louisville Charlotte, N.C. 29 Alexander, Jaire CB 5-10 196 2/9/1997 1 Indiana State West Des Moines, Iowa 56 Ramsey, Randy LB 6-3 238 9/7/1995 2 Arkansas Fort Lauderdale, Fla. 20 Redmond, Will S 5-11 186 12/28/1993 6 Mississippi State Memphis, Tenn. 21 Rivers, Chauncey LB 6-2 229 6/12/1997 1 Mississippi State Stone Mountain, Ga. W-21 FS Smith, Za Darius LB 6-4 272 9/8/1992 7 Kentucky Greenville, Ala. UFA		Kaufusi, Bronson						Brigham Young		FA-21
Molson, JJ   Westmount, Quebec			DI					Miami (Fla.)		FA-21
St. Brown, Equanimeous   WR 6-5 214   9/30/1996   4   Notre Dame   Anaheim, Calif.			K							FA-20
Taylor, Patrick   RB 6-2 217 4/29/1998   1 Memphis   Humble, Texas   18								Notre Dame		D6-18
Van Lanen, Cole	27		RB	6-2	217	4/29/1998	1	Memphis	Humble, Texas	FA-20
Winter   Steven   WR   6-1   210   9/4/1996   2   Colorado   Englewood, N.J.	78	Van Lanen, Cole	T/G	6-4	305	4/23/1998	R	Wisconsin	Green Bay, Wis.	D6a-21
Reserve/PUP (1)   Fig. 2   F										FA-21
Reserve/PUP (1)   69	88	Winfree, Juwann	WR	6-1		9/4/1996	2	Colorado	Englewood, N.J.	FA-20
Bakhtlari, David	46	Wirtel, Steven	LS	6-4	228	10/3/1997	1	Iowa State	Orland Park, III.	FA-21
23         Alexander, Jaire         CB 5-10 196         2/9/1997         4         Louisville         Charlotte, N.C.           49         Dafney, Dominique         TE 6-2 243         6/3/1997         1         Indiana State         West Des Moines, Iowa           56         Ramsey, Randy         LB 6-3 238         9/7/1995         2         Arkansas         Fort Lauderdale, Fla.           25         Redmond, Will         S 5-11 186         12/28/1993         6         Mississippi State         Memphis, Tenn.           47         Rivers, Chauncey         LB 6-2 259         6/12/1997         1         Mississippi State         Stone Mountain, Ga.         W-21           55         Smith, Za 'Darius         LB 6-4         272         9/8/1992         7         Kentucky         Greenville, Ala.         UFA			Т	6-4	310	9/30/1991	9	Colorado	San Mateo, Calif.	D4a-13
23         Alexander, Jaire         CB 5-10 196         2/9/1997         4         Louisville         Charlotte, N.C.           49         Dafney, Dominique         TE 6-2 243         6/3/1997         1         Indiana State         West Des Moines, Iowa           56         Ramsey, Randy         LB 6-3 238         9/7/1995         2         Arkansas         Fort Lauderdale, Fla.           25         Redmond, Will         S 5-11 186         12/28/1993         6         Mississippi State         Memphis, Tenn.           47         Rivers, Chauncey         LB 6-2 259         6/12/1997         1         Mississippi State         Stone Mountain, Ga.         W-21           55         Smith, Za 'Darius         LB 6-4         272         9/8/1992         7         Kentucky         Greenville, Ala.         UFA	Injured D	esenie (7)								
49         Dafney, Dominique         TE         6-2         243         6/3/1997         1         Indiana State         West Des Moines, lowa           56         Ramsey, Randy         LB         6-3         238         9/7/1995         2         Arkansas         Fort Lauderdale, Fla.           25         Redmond, Will         S         5-11         186         12/28/1993         6         Mississippi State         Memphis, Tenn.           47         Rivers, Chauncey         LB         6-2         225         6/12/1997         1         Mississippi State         Stone Mountain, Ga.         W-21           55         Smith, Za Darius         LB         6-4         272         9/8/1992         7         Kentucky         Greenville, Ala.         UFA	23	Alexander, Jaire				2/9/1997			Charlotte, N.C.	D1-18
25         Redmond, Will         S         5-11 186         12/28/1993         6         Mississippi State         Memphis, Tenn.           47         Rivers, Chauncey         LB         6-2 259         6/12/1997         1         Mississippi State         Stone Mountain, Ga.         W-21           55         Smith, Za 'Darius         LB         6-4 272         9/8/1992         7         Kentucky         Greenville, Ala.         UFA		Dafney, Dominique	TE			6/3/1997		Indiana State	West Des Moines, Iowa	FA-20
25         Redmond, Will         S         5-11 186         12/28/1993         6         Mississippi State         Memphis, Tenn.           47         Rivers, Chauncey         LB         6-2 259         6/12/1997         1         Mississippi State         Stone Mountain, Ga.         W-21           55         Smith, Za 'Darius         LB         6-4         272         9/8/1992         7         Kentucky         Greenville, Ala.         UFA									Fort Lauderdale, Fla.	FA-19
55 Smith, Za'Darius LB 6-4 272 9/8/1992 7 Kentucky Greenville, Ala. UFA		Redmond, Will				12/28/1993	6		Memphis, Tenn.	FA-18
										W-21 (via BAL)
										UFA (Bal.)-19
83 Valdes-Scantling, Marquez WR 6-4 206 10/10/1994 4 South Florida St. Petersburg, Fla.	83	vaides-Scantling, Marquez	WR	6-4	206	10/10/1994	4	South Horida	St. Petersburg, Fla.	D5c-18

#### ROSTER/NUMERICAL

10.	NAME	POS		WT	DOB	EXP	COLLEGE	HOMETOWN	HOW A
	Mason Crosby	K	6-1	207	9/3/1984	15	Colorado	Georgetown, Texas	D60
	Corey Bojorquez Amari Rodgers	P WR	6-0 5-9	217 212	9/13/1996 9/23/1999	4 R	New Mexico Clemson	Lakewood, Calif. Knoxville, Tenn.	T-21 (via L D3
	Jaylon Smith	LB	6-2	235	6/14/1995	5	Notre Dame	Fort Wayne, Ind.	FA
	Jordan Love	QB	6-4	219	11/2/1998	2	Utah State	Bakersfield, Calif.	D1
	Aaron Rodgers	QB	6-2	225	12/2/1983	17	California	Chico, Calif.	D1
	Allen Lazard	WR	6-5	227	12/11/1995	3	Iowa State	Urbandale, Iowa	FA-18 (PS-J
	Davante Adams	WR	6-1	215	12/24/1992	8	Fresno State	Palo Alto, Calif.	D2
	Randall Cobb		5-10		8/22/1990	11	Kentucky	Alcoa, Tenn.	T-21 (via H
1	Kevin King	CB	6-3	200	5/5/1995	5	Washington	Oakland, Calif.	D2a
	Eric Stokes	CB	6-0	194	3/1/1999	R	Georgia	Covington, Ga.	D1
2	Shemar Jean-Charles	CB	5-10		6/20/1998	R	Appalachian State	Miramar, Fla.	D5t
l 5	Isaac Yiadom Darnell Savage	CB	5-11 5-11	188 198	2/20/1996 7/30/1997	4	Boston College Maryland	Worcester, Mass.	T-21 (via N D1b
ì	AJ Dillon	S RB	6-0	247	5/2/1998	2	Boston College	Bear, Del. Groton, Mass.	D2
)	Rasul Douglas	CB	6-2	209	8/29/1994	5	West Virginia	East Orange, N.J.	FA-21 (PS-A
ĺ	Adrian Amos	S	6-0	214	4/29/1993	7	Penn State	Baltimore, Md.	UFA (Chi.
2	Kylin Hill	RB	5-10		8/18/1998	Ř	Mississippi State	Columbus, Miss.	D7
3	Aaron Jones	RB	5-9	208	12/2/1994	5	Texas-El Paso	El Paso, Texas	D5t
3	Vernon Scott	S	6-2		9/11/1997	2	TCU	Arlington, Texas	D7a
9	Chandon Sullivan	CB	5-11	189	8/7/1996	4	Georgia State	Winder, Ga.	F.A
	Henry Black	S	6-0	204	1/3/1997	2	Baylor	Shreveport, La.	F/
2	Oren Burks	LB	6-3	233	3/21/1995	4	Vanderbilt	Lorton, Va.	D3
}	Hunter Bradley	LS	6-3	241	5/21/1994	4	Mississippi State	Collierville, Tenn.	D7I
	Ty Summers	LB	6-1	241	12/31/1995	3	TCU	San Antonio, Texas	D:
	Krys Barnes	LB	6-2	229	4/2/1998	2	UCLA	Bakersfield, Calif.	F
	Rashan Gary	LB	6-5	277	12/3/1997	3	Michigan	Paramus, N.J.	D1
1	Jonathan Garvin	LB	6-4	257	7/28/1999	2	Miami	Lake Worth, Fla.	D7
	La'Darius Hamilton	LB	6-2	261	1/18/1998	1	North Texas	Corrigan, Texas.	FA-21 (PS-
	Isaiah McDuffie	LB	6-1	227	7/21/1999	R	Boston College	Buffalo, N.Y.	D6
	De'Vondre Campbell	LB	6-3	232	7/1/1993	6	Minnesota	Fort Myers, Fla.	UF
	Lucas Patrick	G	6-3	313	7/30/1993	5	Duke	Brentwood, Tenn.	F.
)	Jake Hanson	C T/G	6-4 6-5	296 310	4/29/1997	1 R	Oregon	Eureka, Calif.	D6
	Royce Newman Josh Myers	C/G	6-5	310	8/17/1997 7/16/1998	R	Mississippi Ohio State	Nashville, III. Miamisburg, Ohio	D: D:
	Yosh Nijman	T T	6-7	314	1/2/1996	2	Virginia Tech	Maplewood, N.J.	F/
ļ	Elgton Jenkins	Ġ	6-5	311	12/26/1995	3	Mississippi State	Clarksdale, Miss.	D:
	Jon Runyan	G	6-4	307	8/8/1997	2	Michigan	Philadelphia, Pa.	D6
,	Billy Turner	G/T	6-5	310	10/17/1991	8	North Dakota State	Arden Hills, Minn.	UFA (Den.
9	Dennis Kelly	T	6-8	321	1/16/1990	10	Purdue	Chicago Heights, III.	F/
ĺ	Josiah Deguara	TE	6-2	238	2/14/1997	2	Cincinnati	Folsom, Calif.	D:
4	Tyler Davis	TE	6-4	252	4/2/1997	2	Georgia Tech	North Bellmore, N.Y.	FA-21 (PS-II
5	Robert Tonyan	TE	6-5	240	4/30/1994	4	Indiana State	McHenry, III.	` F/
6	Malik Taylor	WR	6-1	220	12/21/1995	2	Ferris State	Montrose, Mich.	F.
9	Marcedes Lewis	TE	6-6	267	5/19/1984	16	UCLA	Long Beach, Calif.	F/
)	Jack Heflin	DL	6-3	304	3/8/1998	R	Iowa	Prophetstown, III.	F.
1	Preston Smith	LB	6-5	265	11/17/1992	7	Mississippi State	Stone Mountain, Ga.	UFA (Was.
3	T.J. Slaton	DL	6-4	330	10/3/1997	R	Florida	Plantation, Fla.	D5
1	Dean Lowry	DL	6-6	296	6/9/1994	6	Northwestern	Rockford, III.	D4
5	Tyler Lancaster	DL	6-3	313	11/4/1994	4	Northwestern	Plainfield, III.	F/
3	Kingsley Keke	DL	6-3	288	9/26/1996	3	Texas A&M	Richmond, Texas	D
7	Kenny Clark	DL	6-3	314	10/4/1995	6	UCLA	Rialto, Calif.	D
actice	Squad (16)				7474005	_		0 0 15	-
	Kurt Benkert	QB	6-3	218	7/17/1995	2	Virginia	Cape Coral, Fla.	F.
	JJ Molson	K WR	5-11	180 198	4/3/1997	1 R	UCLA	Westmount, Quebec	F.
	Chris Blair Equanimeous St. Brown	WR WR	6-2	198 214	10/6/1997 9/30/1996		Alcorn State Notre Dame	Louisville, Miss. Anaheim, Calif.	F. D
	Equanimeous St. Brown Patrick Taylor	WK RR	6-5 6-2		9/30/1996 4/29/1998	4	Notre Dame Memphis	Ananeim, Calif. Humble, Texas	D F.
	Shawn Davis	S	5-11		12/24/1998	R	Florida	Miami, Fla.	F
	Innis Gaines	S	6-1		8/29/1998	R R	TCU	Beaumont, Texas	F
	Bronson Kaufusi	TE	6-6	270	7/6/1991	3	Brigham Young	Provo, Utah	F
	Steven Wirtel	LS	6-4	228	10/3/1997	1	Iowa State	Orland Park, III.	F
	Kabion Ento	CB	6-1	187	1/3/1996	2	Colorado	Pine Bluff, Ark.	Ė
	Tipa Galeai	LB	6-5	229	2/26/1997	1	Utah State	Euless, Texas	F
	Ray Wilborn	LB	6-3	230	4/1/1997	i	Ball State	Lansing, Mich.	Ė
	Ben Braden	G	6-6	329	3/9/1994	2	Michigan	Rockford, Mich.	F
	Cole Van Lanen	T/G	6-4	305	4/23/1998	R	Wisconsin	Green Bay, Wis.	D6
	Juwann Winfree	WR	6-1	210	9/4/1996	2	Colorado	Englewood, N.J.	F
	RJ McIntosh	DL	6-5	286	6/2/1996	4	Miami (Fla.)	Fort Lauderdale, Fla.	F
serve	e/PUP (1) David Bakhtiari	Т	6-4	310	9/30/1991	9	Colorado	San Mateo, Calif.	D4
l	Becomin (7)								
jured	Reserve (7) Jaire Alexander	СВ	5-10	196	2/9/1997	4	Louisville	Charlotte, N.C.	D
	Will Redmond	S		186	12/28/1993	6	Mississippi State	Memphis, Tenn.	F
	Chauncey Rivers	LB		259	6/12/1997	1	Mississippi State	Stone Mountain, Ga.	W-21 (via
	Dominique Dafney	TF		243	6/3/1997	i	Indiana State	West Des Moines, Iowa	F 2. (1.0
)	Za'Darius Smith	LB	6-4	272	9/8/1992	7	Kentucky	Greenville, Ala.	UFA (Bal
7 9 5		LB LB	6-4 6-3	272 238	9/8/1992 9/7/1995	7 2	Kentucky Arkansas	Greenville, Ala. Fort Lauderdale, Fla.	UFA (Bal.

## ROSTER/POSITIONAL

	ROSTER/POSITIONAL								
NO.	NAME	POS.	HT.	WT.	AGE	EXP.	COLLEGE	HOMETOWN	HOW ACQ.
					OHAD:	TEDD	ICKE (O)		
10	Jordan Love	QB	6-4	219	QUAR 22	2	ACKS (2) Utah State	Bakersfield, Calif.	D1-20
12	Aaron Rodgers	QB	6-2	225	37	17	California	Chico, Calif.	D1-20
	7 tal on 110 agolo						ACKS (3)	omoo, oam	2.00
28	AJ Dillon	RB	6-0	247	23	2	Boston College	Groton, Mass.	D2-20
32	Kylin Hill	RB	5-10	214	23	R	Mississippi State	Columbus, Miss.	D7-21
33	Aaron Jones	RB	5-9	208	26	5	Texas-El Paso	El Paso, Texas	D5b-17
					WIDE I	RECEI	VERS (5)		
8	Amari Rodgers	WR	5-9	212	22	R	Clemson	Knoxville, Tenn.	D3-21
13	Allen Lazard	WR	6-5	227	25	3	Iowa State	Urbandale, Iowa	FA-18 (PS-Jax.)
17	Davante Adams	WR	6-1	215	28	8	Fresno State	Palo Alto, Calif.	D2-14
18 86	Randall Cobb	WR WR	5-10 6-1	192 220	31 25	11 2	Kentucky Ferris State	Alcoa, Tenn. Montrose, Mich.	T-21 (via HOU) FA-19
80	Malik Taylor	Wh	0-1	220				Wontrose, Wich.	FA-19
81	Josiah Deguara	TE	6-2	238	TIGI 24	11 EN	DS (4) Cincinnati	Folsom, Calif.	D3-20
84	Tyler Davis	TE	6-4	252	24	2	Georgia Tech	North Bellmore, N.Y.	FA-21 (PS-IND.)
85	Robert Tonyan	TE	6-5	240	27	4	Indiana State	McHenry, III.	FA-17
89	Marcedes Lewis	TE	6-6	267	37	16	UCLA	Long Beach, Calif.	FA-18
					OFFEN	ISIVE	LINE (9)		
62	Lucas Patrick	G	6-3	313	28	5	Duke	Brentwood, Tenn.	FA-16
67	Jake Hanson	C	6-4	296	24	1	Oregon	Eureka, Calif.	D6b-20
70	Royce Newman	T/G	6-5	310	24	R	Mississippi	Nashville, III.	D4-21
71 73	Josh Myers	C/G T	6-5 6-7	310 314	23 25	R 2	Ohio State	Miamisburg, Ohio	D2-21 FA-19
74	Yosh Nijman Elgton Jenkins	Ġ	6-5	311	25	3	Virginia Tech Mississippi State	Maplewood, N.J. Clarksdale, Miss.	D2-19
76	Jon Runvan	G	6-4	307	24	2	Michigan	Philadelphia, Pa.	D6a-20
77	Billy Turner	G/T	6-5	310	29	8	North Dakota State	Arden Hills, Minn.	UFA (Den.)-19
79	Dennis Kelly	T	6-8	321	31	10	Purdue	Chicago Heights, III.	FA-21
					LINEE	BACKE	RS (10)		
9	Jaylon Smith	LB	6-2	235	26	5	Notre Dame	Fort Wayne, Ind.	FA-21
42	Oren Burks	LB	6-3	233	26	4	Vanderbilt	Lorton, Va.	D3-18
44 51	Ty Summers Krys Barnes	LB LB	6-1 6-2	241 229	25 23	3	TCU UCLA	San Antonio, Texas Bakersfield, Calif.	D7-19 FA-20
52	Rashan Gary	LB	6-5	277	23	3	Michigan	Paramus, N.J.	D1a-19
53	Jonathan Garvin	LB	6-4	257	22	2	Miami	Lake Worth, Fla.	D7b-20
54	La'Darius Hamilton	LB	6-2	261	23	1	North Texas	Corrigan, Texas.	FA-21 (PS-TB.)
58	Isaiah McDuffie	LB	6-1	227	22	R	Boston College	Buffalo, N.Y.	D6b-21
59	De'Vondre Campbell	LB	6-3	232	28	6	Minnesota	Fort Myers, Fla.	UFA-21
91	Preston Smith	LB	6-5	265	28	7	Mississippi State	Stone Mountain, Ga.	UFA (Was.)-19
20	Karda Klass	СВ	6-3	200			ACKS (10)	Outdood Outf	D0: 47
20	Kevin King Eric Stokes	CB CB	6-0	194	26 22	5 R	Washington Georgia	Oakland, Calif. Covington, Ga.	D2a-17 D1-21
22	Shemar Jean-Charles	CB	5-10	184	23	R	Appalachian State	Miramar, Fla.	D5b-21
24	Isaac Yiadom	CB	6-1	188	25	4	Boston College	Worcester, Mass.	T-21 (via NYG)
26	Darnell Savage	S	5-11	198	24	3	Maryland	Bear, Del.	D1b-19
29	Rasul Douglas	CB	6-2	209	27	5	West Virginia	East Orange, N.J.	FA-21 (PS-ARI.)
31	Adrian Amos	S	6-0	214	28	7	Penn State	Baltimore, Md.	UFA (Chi.)-19
36 39	Vernon Scott	S CB	6-2 5-11	202 189	24 25	2 4	TCU	Arlington, Texas	D7a-20
39 41	Chandon Sullivan Henry Black	S	6-0	204	23	2	Georgia State Baylor	Winder, Ga. Shreveport, La.	FA-19 FA-20
41	Helliy black	0	0.0				LINE (6)	Silieveport, La.	1A-20
90	Jack Heflin	DL	6-3	304	23	R	lowa	Prophetstown, III.	FA-21
93	T.J. Slaton	DL	6-4	330	24	R	Florida	Plantation, Fla.	D5a-21
94	Dean Lowry	DL	6-6	296	27	6	Northwestern	Rockford, III.	D4b-16
95	Tyler Lancaster	DL	6-3	313	26	4	Northwestern	Plainfield, III.	FA-18
96	Kingsley Keke	DL	6-3	288	25	3	Texas A&M	Richmond, Texas	D5-19
97	Kenny Clark	DL	6-3	314	26	6	UCLA	Rialto, Calif.	D1-16
		- 1/	C 1	007			STS (3)		B
2 7	Mason Crosby	K P	6-1 6-0	207 217	37 25	15 4	Colorado	Georgetown, Texas	D6c-07
43	Corey Bojorquez Hunter Bradley	LS	6-3	241	27	4	New Mexico Mississippi State	Lakewood, Calif. Collierville, Tenn.	T-21 (via LAR) D7b-18
							Dioo.pp. Otato		2.0 10

#### ROSTER/HOW BUILT

		NOOTE	MINON DO		
YEAR	DRAFTEES (29)	FREE AGENTS (12)	COLLEGE FREE AGENTS (6)	TRADES/WAIVERS (3)	PRACTICE SQUAD (2)
2005	QB A. Rodgers (1)				
2007	K M. Crosby (6c)				
2014	WR D. Adams (2)				
2016	DL K. Clark (1) DL D. Lowry (4b)		G L. Patrick (FA-16)		
2017	CB K. King (2a) RB A. Jones (5b)	TE R. Tonyan (FA-17)			
2018	LB O. Burks (3) LS H. Bradley (7b)	TE M. Lewis (FA-18)	DL T. Lancaster (FA-18)		WR A. Lazard (FA-18 PS- Jax.)
2019	LB R. Gary (1a) S D. Savage (1b) G E. Jenkins (2) DL K. Keke (5) LB T. Summers (7)	S A. Amos (UFA Chi19) LB P. Smith (UFA Was19) CB C. Sullivan (FA-19) WR M. Taylor (FA-19) G/T B. Turner (UFA Den19)	T Y. Nijman (FA-19)		
2020	QB J. Love (1) RB A. Dillon (2) TE J. Deguara (3) G J. Runyan (6a) C J. Hanson (6b) S V. Scott (7a) LB J. Garvin (7b)		LB K. Barnes (FA-20) S H. Black (FA-20)		
2021	CB E. Stokes (1) C/G J. Myvers (2) WR A. Rodgers (3) T/G R. Newman (4) DL T. Slaton (5a) CB S. Jean-Charles (5b) LB I. McDlffie (6b) RB K. Hill (7)	LB D. Campbell (UFA-21) TE T. Davis (FA-21 PS-IND.) CB R. Douglas (FA-21 PS-ARI.) TD. Kelly (FA-21) LB J. Smith (FA-21)	DL J. Heflin (FA-21)	P C. Bojorquez (T-21 via LAR) WR R. Cobb (T-21 via HOU) CB I. Yiadom (T-21 via NYG)	LB L. Hamilton (FA-21 PS-TB.)

## **DEPTH CHART**

Unofficial, Oct. 12, 2021

OFFENSE
Molik Toylor

0.0

WK:	17	Davante Adams	ÖÖ	Malik Taylor		
LT:	74	Elgton Jenkins	73	Yosh Nijman		
LG:	76	Jon Runyan	62	Lucas Patrick		
C:	<u>71</u>	Josh Myers	67	Jake Hanson		
RG:	<u>70</u>	Royce Newman	62	Lucas Patrick		
RT:	77	Billy Turner	79	Dennis Kelly		
TE:	89	Marcedes Lewis	81	Josiah Deguara		
TE:	85	Robert Tonyan	84	Tyler Davis		
WR:	13	Allen Lazard	18	Randall Cobb	8	Amari Rodgers
QB:	12	Aaron Rodgers	10	Jordan Love		
RB:	33	Aaron Jones	28	AJ Dillon	<u>32</u>	Kylin Hill
			[	DEFENSE		
DE:	94	Dean Lowry	95	Tyler Lancaster		
NT:	97	Kenny Clark	<u>93</u>	T.J. Slaton		
DE:	96	Kingsley Keke	90	Jack Heflin		
OLB:	91	Preston Smith	54	La'Darius Hamilton		

ILB:	51	Krys Barnes	42
ILB:	59	De'Vondre Campbell	44
OLB:	52	Rashan Garv	53

CB:	20	Kevin King	
CB:	<u>21</u>	Eric Stokes	
S:	31	Adrian Amos	

26 Darnell Savage

S:

WD.

Davanta Adama

## **SPECIAL TEAMS**

K:	2	Mason Crosby
P:	7	Corey Bojorquez
H:	7	Corey Bojorquez

PR: 8 Amari Rodgers

KR: 32 Kylin Hill

LS: 43 Hunter Bradley ## Rookies are underlined ##

Oren Burks

39

24

36

41

8

Tv Summers

Isaac Yiadom

Vernon Scott

Henry Black

Jonathan Garvin

Chandon Sullivan

18 Randall Cobb

Amari Rodgers 39 Chandon Sullivan

58

22

29

Isaiah McDuffie

Shemar Jean-Charles

Jaylon Smith

Rasul Douglas

#### **COACH LOCATIONS AT LAMBEAU FIELD**

- ► Coaches' Box: Luke Butkus (assistant offensive line), Wendel Davis (defensive quality control), Ryan Downard (assistant defensive backs), John Dunn (senior analyst), Nathaniel Hackett (offensive coordinator), Justin Hood (defensive quality control), Connor Lewis (special teams assistant/game management specialist), Ryan Mahaffey (offensive quality control) and Tim Zetts (offensive quality control).
- ► Sideline: Joe Barry (defensive coordinator), Maurice Drayton (special teams coordinator), Chris Gizzi (strength & conditioning coordinator), Luke Getsy (quarterbacks/passing game coordinator), Jerry Gray (defensive backs/passing game coordinator), Ruvell Martin (coaching assistant - minority fellowship), Jerry Montgomery (defensive line), Kirk Olivadotti (inside linebackers), Justin Outten (tight ends), Ben Sirmans (running backs), Mike Smith (outside linebackers), Adam Stenavich (offensive line/run game coordinator), Jason Vrable (wide receivers) and Rayna Stewart (assistant special teams).

\*Locations may vary in away stadiums

## **GAME-BY-GAME STARTERS**

_													
						2021 R	EGULAR SE	ASON					
							OFFENSE						
DATE	OPPONENT	WR	LT	LG	C	RG	RT	TE	WR	WR	QB	RB	TE
9/12	at New Orleans	Allen Lazard	Elgton Jenkins	Lucas Patrick	Josh Myers	Royce Newman	Billy Turner	Marcedes Lewis	Marquez Valdes-Scantling	Davante Adams	Aaron Rodgers	Aaron Jones	-
9/20	Detroit	Davante Adams	Elgton Jenkins	Jon Runyan	Josh Myers	Royce Newman	Billy Turner	Marcedes Lewis	Marquez Valdes-Scantling	Allen Lazard	Aaron Rodgers	Aaron Jones	-
9/26	at San Francisco	Davante Adams	Yosh Nijman	Jon Runyan	Josh Myers	Royce Newman	Billy Turner	Marcedes Lewis	Marquez Valdes-Scantling	-	Aaron Rodgers	Aaron Jones	Robert Tonyan
10/3	Pittsburgh	Davante Adams	Yosh Nijman	Jon Runyan	Josh Myers	Royce Newman	Billy Turner	Marcedes Lewis	Allen Lazard	-	Aaron Rodgers	Aaron Jones	Robert Tonyan
10/10	at Cincinnati	Davante Adams	Yosh Nijman	Jon Runyan	Lucas Patrick	Royce Newman	Billy Turner	Marcedes Lewis	Allen Lazard	-	Aaron Rodgers	Aaron Jones	Robert Tonyan
10/17	at Chicago									-	-		-
10/24	Washington		-	-						-	-		-
10/28	at Arizona		-	-						-	-		-
11/7	at Kansas City	-	-	-		-		-		-	-		-
11/14	Seattle									-	-		-
11/21	at Minnesota		-							-	-		-
11/28	L.A. Rams									-	-		-
12/12	Chicago		-							-	-		-
12/19	at Baltimore		-					-		-	-		-
12/25	Cleveland	-	-			-		-		-	-		-
1/2	Minnesota							-		-	-		-
1/9	at Detroit	-	-			-		-		-	-		-

						2021 R	GULAR SEA	SON					
							DEFENSE						
DATE	OPPONENT	DE	NT	DE	OLB	OLB	ILB	ILB	СВ	СВ	s	s	СВ
9/12	at New Orleans	Kingsley Keke	Kenny Clark	Dean Lowry	Preston Smith	Rashan Gary	Krys Barnes	De'Vondre Campbell	Jaire Alexander	Kevin King	Adrian Amos	Darnell Savage	
9/20	Detroit	Dean Lowry	Kenny Clark	Kingsley Keke	Preston Smith	Rashan Gary	Krys Barnes	De'Vondre Campbell	Jaire Alexander	Kevin King	Adrian Amos	Darnell Savage	-
9/26	at San Francisco	Dean Lowry	Kenny Clark	Kingsley Keke	Preston Smith	Rashan Gary	Krys Barnes	De Vondre Campbell	Jaire Alexander	Eric Stokes	Adrian Amos	Darnell Savage	
10/3	Pittsburgh	Dean Lowry	Kenny Clark	Kingsley Keke	Preston Smith	Rashan Gary		De'Vondre Campbell	Jaire Alexander	Eric Stokes	Adrian Amos	Darnell Savage	Chandon Sullivan
10/10	at Cincinnati	Dean Lowry	Kenny Clark		Preston Smith	Rashan Gary	Oren Burks	De'Vondre Campbell	Eric Stokes	Kevin King	Adrian Amos	Darnell Savage	Chandon Sullivan
10/17	at Chicago				-			-	-			-	-
10/24	Washington	-			-				-			-	-
10/28	at Arizona				-			-	-			-	-
11/7	at Kansas City		-		-	-		-				-	-
11/14	Seattle				-	-		-				-	-
11/21	at Minnesota				-				-			-	-
11/28	L.A. Rams				-			-	-			-	-
12/12	Chicago				-					-	-	-	-
12/19	at Baltimore				-			-	-			-	-
12/25	Cleveland				-			-	-			-	
1/2	Minnesota												
1/9	at Detroit											-	-

Rookies <u>underlined</u>.

				•				M.A.		101	100.00	CHIEF CO.									
	@ NO	DET	@ SF	PIT	021 REG @ CIN			REEN B						@ BAL	CLE	MIN	@ DET		1		
PLAYERS	9/12	9/20	9/26	10/3				10/28								1/2	1/9	GP	GS	DNP	IN
D. Adams	WR	WR	WR	WR	WR	-	-	-	-	-	-	-		-	-	-	-	5	5	0	0
J. Alexander	CB	CB	CB	CB	IR	-	-	-	-	-	-	-	-	-	-	-	-	4	4	0	0
A. Amos	S	S	S	S	S	-	-	-	-	-	-	-	-	-	-	-	-	5	5	0	0
D. Bakhtiari K. Barnes	R/PUP	R/PUP ILB	R/PUP ILB	R/PUP N	R/PUP P	-	-	-		-	-	-	-	-	-	-	-	0	3	0	0
K. Benkert	PS	PS	PS	PS	PS	-	-	-	-	-	-	-	-	-	-	-	-	0	0	0	0
H. Black	P	P	P	P	P	-	-	-	-	-	-	-	-	-	-	-	-	5	0	0	0
C. Blair	PS P	PS P	PS P	PS P	PS P	-	-	-	-	-	-	-	-	-	-	-	-	0	0	0	0
C. Bojorquez B. Braden	PS	PS	PS	PS	P	-	-	-	-	-	-	-	-	-	-	-	-	5	0	0	0
H. Bradley	P	P	P	P	P	-	-	-	-	-	-	-	-	-	-	-	-	5	0	0	0
O. Burks	P	Р	Р	P	ILB	-	-	-	-	-	-	-	-	-	-	-	-	5	1	0	0
D. Campbell K. Clark	ILB NT	ILB NT	ILB NT	ILB NT	ILB NT	-		-	-	-	-	-		-		-	-	5	5	0	0
R. Cobb	P	P	P	P	P		-	-	-				-				-	5	0	0	0
M. Crosby	P	P	P	P	P	-	-	-	-	-	-	-	-	-	-	-	-	5	0	0	0
D. Dafney	P	P	IR	IR	IR	-	-	-	-	-	-	-	-	-	-	-	-	2	0	0	0
T. Davis	NOT P	NOT N	NOT P	P	P	-	-	-		-	-	-	-	-	-	-	-	2	0	0	1
J. Deguara A. Dillon	P	P	P	P	P	-	-	-	-	-	-	-	-	-	-	-	-	5	0	0	0
R. Douglas	NOT	NOT	NOT	NOT	N	-	-	-	-	-	-	-	-	-	-	-	-	0	0	0	1
K. Ento	PS	PS	PS	PS	PS	-	-	-	-	-	-	-	-	-	-	-	-	0	0	0	0
I. Gaines T. Galeai	PS PS	PS PS	PS PS	PS PS	PS PS	-	-	-		-	-	-	-	-	-	-	-	0	0	0	0
J. Garvin	P	P	P	P	P	-	-	-	-	-	-	-		-		-	-	5	0	0	0
R. Gary	OLB	OLB	OLB	OLB	OLB	-	-	-	-	-	-	-	-	-	-	-	-	5	5	0	0
L. Hamilton	NOT	N	N	N	P	-	-	-	-	-	-	-	-	-	-	-	-	1	0	0	3
J. Hanson J. Heflin	N N	N N	X	X	P N	-	-	-	-	-	-	-	-	-	-	-	-	2	0	0	3
K. Hill	P	P	P	P	P	-	-	-	-	-	-	-	-	-	-	-	-	5	0	0	0
S. Jean-Charles	N	N	P	P	P	-	-	-	-	-	-	-	-	-	-	-	-	3	0	0	2
E. Jenkins	LT	LT	N	N RB	N RB	-	-	-	-	-	-	-	-	-	-	-	-	2	2	0	3
A. Jones B. Kaufusi	RB PS	RB PS	RB PS	PS	PS	-		-	-	-	-	-	-	-	-	-	-	5	5	0	0
K. Keke	DE	DE	DE	DE	P	-	-	-	-	-	-	-	-	-	-	-	-	5	4	0	0
D. Kelly	P	Р	P	P	X	-	-	-	-	-	-	-	-	-	-	-	-	4	0	1	0
K. King T. Lancaster	CB P	CB P	N P	N R/C19	CB P	-	-	-	-	-	-	-	-	-	-	-	-	3	3	0	0
A. Lazard	WR	WR	P	WR	WR	-	-	-	-	-	-	-	-	-	-	-	-	5	4	0	0
M. Lewis	TE	TE	TE	TE	TE	-	-	-	-	-	-	-	-	-	-	-	-	5	5	0	0
J. Love	P	P	X	X	X	-	-	-	-	-	-	-	-	-	-	-	-	2	0	3	0
D. Lowry I. McDuffie	DE N	<b>DE</b>	<b>DE</b>	<b>DE</b>	<b>DE</b>	-	-	-	-	-	-	-	-	-	-	-	-	5 4	5	0	1
J. Molson	PS	PS	PS	PS	PS	-	-	-	-	-	-	-	-	-	-	-	-	0	0	0	0
J. Myers	C	C	C	C	N	-	-	-	-	-	-	-	-	-	-	-	-	4	4	0	1
R. Newman	RG P	RG P	RG	RG LT	RG	-	-	-	-	-	-	-	-	-	-	-	-	5	5	0	0
Y. Nijman L. Patrick	LG	P	P	P	C	-		-	-	-	-	-	-	-		-	-	5	2	0	0
R. Ramsey	IR	IR	IR	IR	IR	-	-	-	-	-	-	-	-	-	-	-	-	0	0	0	0
W. Redmond	IR	IR	IR	IR	IR	-	-	-	-	-	-	-	-	-	-	-	-	0	0	0	0
C. Rivers	P	P	P	P	IR OB	-	-	-		-	-	-	-	-	-	-	-	4	0	0	0
Aaron Rodgers Amari Rodgers	QB P	QB P	QB P	QB P	QB P	-	-	-	-	-	-	-	-	-	-	-	-	5	5	0	0
J. Runyan	P	LG	LG	LG	LG	-	-	-	-	-	-	-	-	-	-	-	-	5	4	0	0
D. Savage	S	S	S	S	S	-	-	-	-	-	-	-	-	-	-	-	-	5	5	0	0
V. Scott T. Slaton	N P	N P	N P	P	N P	-	-		-	-	-	-	-	-	-	-	-	5	0	0	0
J. Smith	NOT	NOT	NOT	NOT	N	-	-	-	-	-	-	-	-	-	-	-	-	0	0	0	1
P. Smith	OLB	OLB	OLB	OLB	OLB	-	-	-	-	-	-	-	-	-	-	-	-	5	5	0	0
Z. Smith	P	IR	IR	IR	IR	-	-	-	-	-	-	-	-	-	-	-	-	1	0	0	0
E. St. Brown E. Stokes	PS P	P	PS CB	P CB	P CB	-	-	-	-	-	-	-		-	-	-	-	3	0	0	0
C. Sullivan	P	P	P	CB	CB	-	-	-	-	-		-		-		-	-	5	2	0	0
T. Summers	P	Р	P	Р	P	-	-	-	-	-	-	-	-	-	-	-	-	5	0	0	0
M. Taylor	P	P	P	P	P	-	-	-	-	-	-	-	-	-	-	-	-	5	0	0	0
P. Taylor R. Tonyan	PS P	PS P	PS TE	PS TE	PS TE	-	-	-		-	-	-	-	-	-	-	-	5	3	0	0
B. Turner	RT	RT	RT	RT	RT	-	-	-	-	-	-	-	-	-	-	-	-	5	5	0	0
M. Valdes-Scantling	WR	WR	WR	IR	IR	-	-	-	-	-	-	-	-	-	-	-	-	3	3	0	0
C. Van Lanen	PS	PS	PS	PS	PS	-	-	-	-	-	-	-	-	-	-	-	-	0	0	0	0
R. Wilborn J. Winfree	PS PS	PS PS	PS PS	PS PS	PS PS	-	-	-		-	-	-	-	-	-	-	-	0	0	0	0
S. Wirtel	PS	PS	PS	PS	PS	-	-	-	-	-	-	-	-	-	-	-	-	0	0	0	0
I. Yiadom	P	Р	Р	P	P	-	-	-	-	-	-	-	-	-	-	-	-	5	0	0	0
LEGEND:																					

CAPS=Starter, P=Player was a substitution, N=On Inactive List, X=Did Not Play (Non-injury), NOT=Not on Roster, PS=Practice Squad, IR=Injured Reserve, R/PUP=Reserve/PUP, R/C19=Reserve/C0VID-19

## **WEEKLY INACTIVES**

9/12/21 New Orleans: J. Hanson, J. Heflin, S. Jean-Charles, I. McDuffie, V. Scott at 9/20/21 Detroit: J. Deguara, L. Hamilton, J. Hanson, J. Heflin, S. Jean-Charles, V. Scott VS. 9/26/21 San Francisco: L. Hamilton, E. Jenkins, K. King, V. Scott at

10/3/21 Pittsburgh: K. Barnes, K. King, L. Hamilton, E. Jenkins VS.

10/10/21 at Cincinnati: R. Douglas, J. Heflin, E. Jenkins, J. Myers, J. Smith, V. Scott

SEASON TOTALS: K. Barnes (1), J. Deguara(1), R. Douglas (1), L. Hamilton (3), J. Hanson (2), J. Heflin (3), E. Jenkins (3), K. King (2), S. Jean-Charles (2), I. McDuffie (1), J. Myers (1), V. Scott (4). J. Smith (1).



# **Supplemental Stats**



						T	E#	M	S	TATS						
REEN BAY PACKER	RS / REGU	JLAR S	SEASON	I WEEK 5	/ THRO	UGH	SUND	AY, O								
VON 4, LOST 1				MAT	T LAFLE	UR	(5 GAN	/IES)		RUSHING	NO	. YDS	AV		LONG	
	0.00		-4.81-				•	- 1		Aaron Jones	70		4.4		57	
	3-38			w Orleans	•		35,2			AJ Dillon	38	166	4.4		25	
	35-17		Detro				77,2			Kylin Hill	7	22	3.1		8	
	30-28			n Franciso	0		69,8			Aaron Rodgers	7	8	1.1		5	
	27-17		Pittst	ourgh			78,2	81		Randall Cobb	- 1	1	1.0	)	1	
0/10 W	25-22 (01	T)	at Cir	cinnati			64.1	95		Jordan Love	3	-3	-1.0	0	-1	
-,	,						, .			TEAM	126	503	4.0	ì	57	
	202	1 TEA	M STAT	ISTICS						OPPONENTS	119		4.3		26	
IDOT DOUBLO						GB	OP!									
IRST DOWNS	_					04	10			RECEIVING	TAR	NO.	YDS	AVG	LONG	
Rushin						25		35		Davante Adams	61	42	579	13.8	59	
Passin						67		59		Aaron Jones	19	17	132	7.8	26	
Penalty	/					12		8		Robert Tonyan	17	9	82	9.1	22t	
Third D	own-Mad	de/Att			24/5	56	25/5	55		Marquez Valdes-	16	6	76	12.7	47	
	own Effic				42.9		45.5			Scantling	. 0	-				
	Down-Ma		+			2/5		/8		Randall Cobb	14	11	157	14.3	32	
	Down Eff				40.0		50.0			Allen Lazard	10	7	97	13.9	42	
OTAL NET YARDS	DOWN CIII	icient)	,		1.73		1.61				10	9	88	9.8	24	
										AJ Dillon						
	er Game				347		322			Marcedes Lewis	5	4	60	15.0	20	
Total P						07	30			Malik Taylor	3	2	14	7.0	7	
Avg. Pe	er Play				5	5.7	5	.3		Equanimeous St. Brown	2	1	0	0.0	0	
ET YARDS RUŠHIN						03	51			Amari Rodgers	1	1	19	19.0	19	
	er Game				100		102			Kylin Hill	1	1	5	5.0	5	
Total R						26	11			Josiah Deguara	- 1	i	4	4.0	4	
						1.0		.3			i	i	-4	-4.0	-4	
Avg. Pe	er Kusn									Aaron Rodgers						
ET YARDS PASSIN					1,2		1,10			TEAM	161	112	1,309	11.7	59	
Avg. Pe	er Game				247	7.0	220	.4		OPPONENTS	169	118	1,167	9.9	70t	
Sacked	I/Yards Lo	ost			11/7	74	10/6	35						_		
Gross '	Yards				1.30	ng	1.16	37		INTERCEPTIONS	NO	. YDS	AV		LONG	
	ts/Compl	etions			170/1		175/11			De'Vondre Campbell	2	15	7.5		13	
	Completio				65.9		67.4			Jaire Alexander	1	30	30.	0	30	
		UII			00.9		07.4			Fric Stokes	- 1	0	0.0	)	0	
	tercepted					3		5		Adrian Amos	- 1	0	0.0	)	0	
UNTS/AVERAGE					15/45		16/44			TEAM	5	45	9.0		30	
Net Pu	nting Avei	rage			41	1.5	40	.3								
UNT RETURN/AVG					6/5	.7	6/10			OPPONENTS	3	128	42.	1	53	
ICKOFF RETURN/A	VG.				9/19	1.2	12/31	.4		FUMBLES	FUI	// LST	FF		REC	
ITERCEPTION RET	URN/AVG	i.			5/9	0.0	3/42	.7		Aaron Jones	2	1	0		0	
ENALTIES/YARDS	,				22/20		26/25			Jordan Love	ī	i	ő		Õ	
UMBLES/BALL LOS	eT.					3/2		/3			3	2	0		0	
	,,									TEAM						
OUCHDOWNS						13	1	16		OPPONENTS	5	3	0		2	
Rushin						3		4		PUNTING	NO.	YDS AVO	NET	TB	IN LG	
Passin						10	1	12			15	685 45.7		0	6 63	Ŧ
Return						0		0		Corey Bojorquez						
XTRA POINTS/ATTI	EMPTS				12/	13	15/1	15		TEAM	15	685 45.7		0	6 63	
WO POINT CONVE		T.				1/0		/1		OPPONENTS	16	719 44.9	40.3	2	9 59	
IELD GOALS/ATTER					10/			/5		PUNT RETURNS	RET	FC	YDS	AVG	LONG	
VG. TIME OF POSS					30:4		29:1					2	34			
										Amari Rodgers	6			5.7	17	
CORE BY PERIODS		Q1	Q2	Q3	<b>Q4</b>		OT	PTS		TEAM	6	2	34	5.7	17	
EAM		17	50	27	23		3	120		OPPONENTS	6	2	62	10.3	14	
PPONENTS		24	41	14	43		0	122		KICKOFF RETURNS	NO	YDS	AV	n n	LONG	
CODING	-	DI	DA .	DT I/ DAT		DT		PTS		Kylin Hill	8	163	20.		41	Ŧ
CORING	TD	RU		RT K-PA		2PT	S									
ason Crosby	0	0	0	0 12/13		0	0	42		Aaron Jones	1	10	10.		10	
		_	_		3					TEAM	9	173	19.		41	
aron Jones	5	2		0 0/0	0/0	0	0	30		OPPONENTS	12	377	31.	4	68	
avante Adams	2	0	2	0 0/0	0/0	0	0	12								
andall Cobb	2	ō		0 0/0	0/0	ō	ō	12		FIELD GOALS	1-19				40-49	
J Dillon	1	ŏ		0 0/0	0/0	Ö	Ô	6		Mason Crosby	0/0	3/3	2/3	3	3/4	
	i	1		0 0/0	0/0	ñ	0	6		TEAM	0/0	3/3	2/3	3	3/4	
aron Rodgers	- 1		1	- 0/0		0	0			OPPONENTS	0/0		0/0		2/3	
obert Tonyan		0			0/0			6								
larquez Valdes-	1	0	1	0 0/0	0/0	0	0	6		Mason Crosby: (39G) (-) 36WL, 51WL, 40WL, 490 <b>OPP:</b> (44G) (43G) (52G)	(54G. 3	8G. 51G) (	26G, 29G	(446	6. 44G. 220	3.
cantling										36WL, 51WL, 40WL, 490	G), c	,/ (	, -50	, ,	., ,	
EAM	13	3	10	0 12/13	10/1	0	0	120		OPP: (44G) (43G) (52G)	(57RU.	49WL)				
					3					( , ( , ( )	, ,	,				

#### 16 4 12 0 15/15 3/5 OPPONENTS

2-Pt Conv: TM 0-0, OPF	P 1-1												
PASSING	ATT	CMP	YDS	CMP%	YDS/ATT	TD	TD%	INT	INT%	LONG	SACK	LOST	RATING
Aaron Rodgers	163	107	1,241	65.6	7.6	10	6.1	3	1.8	59	10.0	70	101.3
Jordan Love	7	5	68	71.4	9.7	0	0.0	0	0.0	32	1.0	4	102.1
TEAM	170	112	1,309	65.9	7.7	10	5.9	3	1.8	59	11	74	101.3
OPPONENTS	175	118	1,167	67.4	6.7	12	6.9	5	2.9	70t	10	65	97.0

#### DEFENSIVE STATS

	2021	1 REGULAR			Y PACKERS DEF	ENSIVE S	TATS			
				ROUGH						
PLAYER	SOLO	ASST.	TOTAL	TFL	SACKS/YDS.	QBH	FR	FF	INT./YDS.	PD
D. Campbell	30	17	47	1	0.0/0.0	1	1	0	2/15	3
A. Amos	30	7	37	0	0.0/0.0	0	0	0	1/0	1
K. Clark	11	12	23	3	1.0/15.0	3	1	0	0/0	0
K. Barnes	15	6	21	1	1.0/8.0	1	1	0	0/0	0
E. Stokes	13	5	18	0	0.0/0.0	0	0	0	1/0	7
D. Savage	14	2	16	1	0.0/0.0	0	0	0	0/0	1
R. Gary	6	8	14	1	1.5/8.0	10	0	0	0/0	0
D. Lowry	6	8	14	0	0.5/1.0	2	0	0	0/0	2
J. Alexander	9	4	13	0	0.0/0.0	0	0	0	1/30	3
P. Smith	8	5	13	2	2.0/7.0	6	0	0	0/0	0
O. Burks	6	5	11	1	0.5/2.0	2	0	0	0/0	0
K. King	7	3	10	0	0.0/0.0	1	0	0	0/0	1
K. Keke	1	7	8	0	1.0/6.0	0	0	1	0/0	1
C. Sullivan	5	2	7	0	0.0/0.0	0	0	0	0/0	1
T. Slaton	3	4	7	0	1.0/4.5	3	0	0	0/0	0
T. Lancaster	2	5	7	0	0.0/0.0	0	0	0	0/0	0
I. Yiadom	4	1	5	0	0.0/0.0	0	0	0	0/0	0
T. Summers	4	0	4	0	0.0/0.0	0	0	0	0/0	0
J. Garvin	3	1	4	0	0.5/3.5	4	0	0	0/0	0
C. Rivers	2	0	2	0	0.0/0.0	0	0	0	0/0	0
H. Black	0	2	2	0	0.0/0.0	0	0	0	0/0	0
S. Jean-Charles	1	0	1	0	0.0/0.0	0	0	0	0/0	0
Z. Smith	1	0	1	0	0.0/0.0	0	0	0	0/0	0
TOTALS	181	104	285	10	9.0/55.0	33	3	1	5/45	20

#### **DEFENSIVE SCORES**

INT (0) FR (0)

Safety (0)

SPECIAL TEAMS BIG PLAYS

FR (0)

Regular Season defensive and special teams statistics are based on press box statistics.

## **SPECIAL TEAMS STATS**

			2021 REGUL	AR SEASON SPECI	AL TEAMS STATS	3		
PLAYER	TACKLES	SOLO	ASSISTS	FOR FUMBLES	FUMBLE REC	BLKD FG	BLKD PAT	BLKD PUNT
Henry Black	5	3	2	0	0	0	0	0
Oren Burks	3	2	1	0	0	0	0	0
Ty Summers	3	2	1	0	0	0	0	0
Isaac Yiadom	3	3	0	0	0	0	0	0
Equanimeous St. Brown	2	1	1	0	0	0	0	0
De'Vondre Campbell	1	1	0	0	0	0	0	0
Mason Crosby	1	1	0	0	0	0	0	0
Tyler Davis	1	1	0	0	0	0	0	0
Shemar Jean- Charles	1	0	1	0	0	0	0	0
Chandon Sullivan	1	1	0	0	0	0	0	0
2021 TOTALS	21	15	6	0	0	0	0	0
OPPONENTS	18	13	5	0	0	0	0	0

#### OPPONENT STATS

CHICAGO BEARS	/ KE	BULAK	SEAS	OUN W	IEEK	5 / 1HK	UUUH	OUN	UMI,	OCTOBER										
WON 3, LOST 2							MATT N	IAGY	(5 G	AMES)	RUSH			NO.		YDS	A۱		LONG	
9/12	L	14-34		at	L.A. I	Rams			70	,445		ntgomer	У	69		309	4.		41	
9/19	W	20-17			ncinn					,840	D. Wil			32		137	4.		23	
/26	L	6-26			Cleve					,431	K. Her			21		82	3.		11	
1/03	W	24-14	ļ		etroit					,468	J. Fiel			20 4		59 38	3. 9.		11 14	
/10	W	20-9			Las \	enas				,122	A. Dal									
, , ,						-				,	D. Mo			1		10	10		10	
		20	21 TE	AM ST	ATIST	ICS					M. Go	odwin		2		-1	-0		1	
								CHI	Ü	PP.	TEAM			149		634	4.		41	
ST DOWNS	late a							<b>85</b> 38		97	0PP0	NENTS		132		519	3.	y	29t	
Rus								35		27 58	RECE	VING		TAR	NC	).	YDS	AVG	LONG	
Pass								12		12	D. Mo	oney		31	20	)	261	13.1	64	
Pen			/844				40				A. Rol	oinson II		29	17		181	10.6	28	
		rn-Made						/58		9/66	C. Km	et		19	10	)	81	8.1	14	
		n Efficie					32.			.9%	D. Wil	liams		13	10	)	61	6.1	18	
		wn-Mad						1/7		1/11	M. Go	odwin		12	6		63	10.5	19	
		wn Effic	iency				14.			.4%		ntaomer	,	9	6		49	8.2	11	
TAL NET YARDS								200		662	D. Byr		,	3	3		19	6.3	10	
	. Per 0							0.0		32.4	J. Gra			3	1		11	11.0	11	
	al Play							289		310	J. Hor			1	1		2	2.0	2t	
Avg	. Per F	Play						4.2		5.4		Sieu		120	74		728	9.8	64	
T YARDS RUSH	ING							634		519	TEAM									
Avg	. Per G	Same					12	6.8	10	03.8	OPPO	NENTS		155	10	4	1,279	12.3	67t	
Tota	al Rusi	nes						149		132	INTER	CEPTION	IS	NO.		YDS	AV	G	LONG	
Ava	. Per F	Rush						4.3		3.9	R. Sm	ith		1		53	53	.0	53t	
T YARDS PASŠI								566	1.	143	A. Bla			1		6	6.	0	6	
	. Per G	Same						3.2		28.6	J. Joh			1		3	3.		3	
		rds Los	t				18/			136		uston-Ca	renn	1		0	0.		ō	
	ss Yar							728		279	TEAM	13t011 Ou	13011	4		62	15		53t	
		os Complet	ione				122		160/			NENTS		4		18	4.		18	
		mpletion					60.			.0%				-		10			10	
	Interd						00.	3	03	4	FUMB	LES		FUN	VI.	LST	F		REC	
NTS/AVERAGE	IIIIGIL	epicu					20/4	-	12/4		A. Dal	ton		1		1	(	)	0	
											J. Fiel	ds		3		0	(	)	2	
		ng Avera	ige					1.0		15.5	N. We	bster		1		0	(	)	0	
NT RETURN/AV								8.5	12/1		C. Joh			0		0	(	)	1	
CKOFF RETURN/							13/2			20.3	TEAM			5		1	(		3	
TERCEPTION RE		/AVG.					4/1			6.0		NENTS		4		3			1	
NALTIES/YARDS							31/		29/	299	-									
MBLES/BALL LO	DST							5/1		4/3	PUNT	ING		NO.	YDS	AVG	NET	TB		LG
UCHDOWNS								9		11	P. 0'E	onnell		20	995	49.8	41.0	1	5 (	63
Rus	hing							6		3	TEAM			20	995	49.8	41.0	1	5 (	63
Pas	sing							2		8	OPPO	NENTS		12	597	49.8	45.5	0	7	70
Retu	urns							1		0		DETUDU			_					
TRA POINTS/AT	TEMP	TS						9/9	10	0/10		RETURN	8	RET	F		YDS	AVG	LONG	
VO POINT CONVI	ERSIO	N/ATT.						0/0		0/1	J. Gra			2	1		38	19.0	21	
LD GOALS/ATTI	EMPTS	s ·						7/7		8/8	N. We	bster		4	1		13	3.3	6	
G. TIME OF POS								:34	31	1:26	TEAM			6	2		51	8.5	21	
			04			00					OPP0	NENTS		12	7		156	13.0	24	
ORE BY PERIOD	19		Q1		12	Q3	Q4		OT	PTS	KICKO	FF RETU	IRNS	NO.		YDS	AV	IG.	LONG	
AM			17		28	20	19		0	84	K. Her			9		234	26		50	
PONENTS			13	1	13	27	47		0	100				3		69	23		32	
ORING		TD	RU	PA	RT	K-PAT	FG 2	PT	S	PTS	J. Gra			1		10	10		10	
Santos		0	0	0	0	9/9		0	0	30	D. Mo	oney								
Montgomery		3	3	0	0	0/0		0	0	18	TEAM			13		313	24		50	
		2	2	0	0	0/0		0	0		OPP0	NENTS		9		183	20	.3	27	
Williams				0	0				0	12	FIEL D	GOALS		1-19		20-29	30-	30	40-49	
ields		1	1			0/0		0		6	C. Sar			0/0		3/3	1/		3/3	
Horsted		1	0	1	0	0/0		0	0	6		1105		0/0		3/3	1/		3/3	
Robinson II		1	0	1	0	0/0		0	0	6	TEAM									
Smith		1	0	0	1	0/0		0	0	6	UPP0	NENTS		0/0		2/2	1/	1	1/1	
AM		9	6	2	- 1	9/9		0	0	84	C. Sar	tos: (-) (	28G. 220	G) (47G, 22G	(33G)	(46G	46G)			
PONENTS		- 11	3	8	0	10/10	8/8	0	0	100				(57G, 41G, 5						
Pt Conv: TM 0-0,	OPP	0-1														, ,				
				0100		YDS	-	a Doc		VD0 (ATT	TD	TD0/	INT	INITO/	LONG	_	101	1.000		ATIC
SSING			TT 72	CMP 37		458		1 <mark>P%</mark> 1.4		YDS/ATT 6.4	TD 1	TD%	INT 2	INT% 2.8	LONG 64		ACK  4.0	LOS 126	F	RATIN 64.5
Fields																				

PASSING	ATT	CMP	YDS	CMP%	YDS/ATT	TD	TD%	INT	INT%	LONG	SACK	LOST	RATING
J. Fields	72	37	458	51.4	6.4	1	1.4	2	2.8	64	14.0	126	64.5
A. Dalton	50	37	270	74.0	5.4	1	2.0	1	2.0	19	4.0	36	84.6
TEAM	122	74	728	60.7	6.0	2	1.6	3	2.5	64	18	162	72.7
OPPONENTS	160	104	1,279	65.0	8.0	8	5.0	4	2.5	67t	18	136	95.8

## **OFFENSE - TEAM STATS - GAME-BY-GAME**

				-			-						•			_		
	00/40	00/00		21 REGU									10/10	4040	40/05	04/00	04/00	
	09/12 @	09/20	09/26 @	10/03	10/10	10/17 @	10/24	10/28	11/07	11/14	11/21	11/28	12/12	12/19 @	12/25	01/02	01/09 @	
	NO	DET	SF	PIT	CIN	CHI	WAS	_	KC	SEA	MIN	LAR	CHI	BAL	CLE	MIN	DET	Totals
FIRST DOWNS						• • • • • • • • • • • • • • • • • • • •												
Total	14	25	21	23	21													104
Rushing	2	5	5	9	4													25
Passing	9	16	13	13	16													67
Penalty	3	4	3	1	1													12
THIRD DOWNS	40	_		45														
Attempts	10	9 5	11 5	15 9	11 4													56 24
Converted Percentage	1 10.0%		45.5%	60.0%														42.9%
FOURTH DOWNS	10.070	33.070	43.370	00.070	30.470											_		42.370
Attempts	3	0	1	1	0													5
Converted	2	0	0	Ö	0													2
Percentage	66.7%	0	0.0%	0.0%	0													40.0%
TOT. OFFENSE																		
Net Yards	229	323	353	367	466													1,738
Plays	52	61	59	72	63													307
Avg./Play	4.4	5.3	6.0	5.1	7.4													5.7
RUSHING																		
Net Yards	43	96	100	131	133													503
Rush. Att.	15	31	25	33	22													126
Avg./Att.	2.9	3.1	4.0	4.0	6.0											-		4.0
PASSING Net Yourds	186	227	253	236	333													1.235
Net Yards	35	27	33	36	333													1,235
Attempts Completions	20	22	23	20	27													112
Intercepted	2	0	0	0	1													3
Gross Yards	201	255	261	248	344													1,309
Sacked	2.0	3.0	1.0	3.0	2.0													11.0
Yards Lost	15	28	8	12	11													74
ADVANCES																		
Rushes	15	31	25	33	22													126
Completions	20	22	23	20	27													112
Totals	35 9	53 10	48 10	53 11	49 13													238 53
Total Drives PENALTIES	3	10	10	- ' '	10													00
Number	5	5	7	3	2													22
Yards	33	50	87	25	10													205
FUMBLES																		
Number	1	0	1	1	0													3
Lost	1	0	0	1	0													2
PUNTING																		
Yards	176	140	164	138	67													685
Punts	4	3	3	3	2													15
Net Avg.	40.8	43.3	47.0	41.3	32.5													41.5
Gross Avg.	44.0	46.7	54.7	46.0	33.5													45.7
SCORING	^	0.5	00	07	05													400
Points	3	35 7	30 10	27 0	25 0													120 17
Q1 Q2	3	7	7	17	16													17 50
Q3	0	14	0	10	3													27
Q4	0	7	13	0	3													23
OT	0	0	0	Ö	3													3
TD Rushing	0	1	1	1	0													3
TD Passing	0	4	2	2	2													10
TD KO Returns	0	0	0	0	0													0
TD Punt Returns	0	0	0	0	0													0
TD Sp. Teams	0	0	0	0	0													0
TD Def. Returns	0	0	0	0 2	0 7													0 13
FG Attempts FG Made	1	0	3	2	4													10
Safety	0	0	0	0	0													0
2-Pt Attempts	0	0	0	0	0													Ö
2-Pt Made	0	0	0	0	0													Ö
TOP	25:24	33:25	30:08	34:41	33:59													31:31
										_				_		-		

## **DEFENSE - TEAM STATS - GAME-BY-GAME**

14   04   14   0   14   7   8   8   43   8   17   0   0   0   0   18   19   19   19   19   19   19   19						M.IM.IN					<i>_</i>						_		
Mo																			
Page			09/20		10/03			10/24			11/14		11/28	12/12		12/25	01/02		
PRINCE   100   100   100   100   100   100   100   100   100   100   100   100   100   100   100   100   100   100   100   100   100   100   100   100   100   100   100   100   100   100   100   100   100   100   100   100   100   100   100   100   100   100   100   100   100   100   100   100   100   100   100   100   100   100   100   100   100   100   100   100   100   100   100   100   100   100   100   100   100   100   100   100   100   100   100   100   100   100   100   100   100   100   100   100   100   100   100   100   100   100   100   100   100   100   100   100   100   100   100   100   100   100   100   100   100   100   100   100   100   100   100   100   100   100   100   100   100   100   100   100   100   100   100   100   100   100   100   100   100   100   100   100   100   100   100   100   100   100   100   100   100   100   100   100   100   100   100   100   100   100   100   100   100   100   100   100   100   100   100   100   100   100   100   100   100   100   100   100   100   100   100   100   100   100   100   100   100   100   100   100   100   100   100   100   100   100   100   100   100   100   100   100   100   100   100   100   100   100   100   100   100   100   100   100   100   100   100   100   100   100   100   100   100   100   100   100   100   100   100   100   100   100   100   100   100   100   100   100   100   100   100   100   100   100   100   100   100   100   100   100   100   100   100   100   100   100   100   100   100   100   100   100   100   100   100   100   100   100   100   100   100   100   100   100   100   100   100   100   100   100   100   100   100   100   100   100   100   100   100   100   100   100   100   100   100   100   100   100   100   100   100   100   100   100   100   100   100   100   100   100   100   100   100   100   100   100   100   100   100   100   100   100   100   100   100   100   100   100   100   100   100   100   100   100   100   100   100   100   100   100   100   100   100   100   100   100   100   100   100   1			DET		DIT			MAC			CE A	_	LAD	CIII	_	CLE	NAINI	_	Totala
Total 22 19 26 17 18 102 102 102 102 102 103 11 1 5 11 1 12 5 1 0 8 8 105 105 105 105 105 105 105 105 105 105	FIDOT DOWNO	INU	DEI	эг	PII	GIN	υпі	WAS	ANI	NU	SEA	IVIIIV	LAN	υпі	DAL	ULE	IVIIIV	חבו	Tutais
Rushing 11 7 6 5 5 6 Passing 10 11 15 11 12 9 59 Panalty 1 1 5 11 0 1		22	10	26	17	18													102
Passing 10 11 15 11 12 9 59 Penalty 1 1 5 5 1 0 0 8 RITHIRD DOWNS Attempts 5 4 7 4 5 55 Converted 5 4 7 4 5 5 25 Extracting 10 9 11 11 14 14 55 55 Converted 5 4 7 4 5 5 25 Extracting 10 0 0 0 2 2 8 Rattempts 2 2 0 2 2 2 8 Rattempts 2 2 0 0 0 0 0 2 4 4 Romeword 100 0 0 0 0 0 0 2 4 4 Romeword 100 0 0 0 0 0 0 0 0 0 0 0 0 0 0 0 0 0																			
Penalty 1 1 5 1 0 8    HIRD DUNS																			
THIRD DOWNS Altempts																			
Attempts 0 9 11 11 14 4 55 Converted 5 4 7 4 5 9 Percentage 500% 44.4% 63.6% 36.4% 35.7% 45.8% 56.0% 36.4% 35.7% 45.5% 56.0% 36.4% 35.7% 45.5% 56.0% 36.4% 35.7% 56.0% 36.4% 35.7% 56.0% 56.0% 56.0% 56.0% 56.0% 56.0% 56.5% 58.65 30.4% 36.7% 36.5% 36.4% 36.7% 36.5% 36.4% 36.7% 36.5% 36.4% 36.7% 36.5% 36.4% 36.7% 36.5% 36.4% 36.7% 36.5% 36.4% 36.7% 36.5% 36.4% 36.7% 36.5% 36.4% 36.7% 36.5% 36.4% 36.7% 36.5% 36.4% 36.7% 36.5% 36.4% 36.7% 36.5% 36.4% 36.7% 36.5% 36.4% 36.7% 36.5% 36.4% 36.7% 36.5% 36.4% 36.7% 36.5% 36.4% 36.7% 36.5% 36.4% 36.7% 36.5% 36.4% 36.7% 36.5% 36.4% 36.4% 36.4% 36.4% 36.4% 36.4% 36.4% 36.4% 36.4% 36.4% 36.4% 36.4% 36.4% 36.4% 36.4% 36.4% 36.4% 36.4% 36.4% 36.4% 36.4% 36.4% 36.4% 36.4% 36.4% 36.4% 36.4% 36.4% 36.4% 36.4% 36.4% 36.4% 36.4% 36.4% 36.4% 36.4% 36.4% 36.4% 36.4% 36.4% 36.4% 36.4% 36.4% 36.4% 36.4% 36.4% 36.4% 36.4% 36.4% 36.4% 36.4% 36.4% 36.4% 36.4% 36.4% 36.4% 36.4% 36.4% 36.4% 36.4% 36.4% 36.4% 36.4% 36.4% 36.4% 36.4% 36.4% 36.4% 36.4% 36.4% 36.4% 36.4% 36.4% 36.4% 36.4% 36.4% 36.4% 36.4% 36.4% 36.4% 36.4% 36.4% 36.4% 36.4% 36.4% 36.4% 36.4% 36.4% 36.4% 36.4% 36.4% 36.4% 36.4% 36.4% 36.4% 36.4% 36.4% 36.4% 36.4% 36.4% 36.4% 36.4% 36.4% 36.4% 36.4% 36.4% 36.4% 36.4% 36.4% 36.4% 36.4% 36.4% 36.4% 36.4% 36.4% 36.4% 36.4% 36.4% 36.4% 36.4% 36.4% 36.4% 36.4% 36.4% 36.4% 36.4% 36.4% 36.4% 36.4% 36.4% 36.4% 36.4% 36.4% 36.4% 36.4% 36.4% 36.4% 36.4% 36.4% 36.4% 36.4% 36.4% 36.4% 36.4% 36.4% 36.4% 36.4% 36.4% 36.4% 36.4% 36.4% 36.4% 36.4% 36.4% 36.4% 36.4% 36.4% 36.4% 36.4% 36.4% 36.4% 36.4% 36.4% 36.4% 36.4% 36.4% 36.4% 36.4% 36.4% 36.4% 36.4% 36.4% 36.4% 36.4% 36.4% 36.4% 36.4% 36.4% 36.4% 36.4% 36.4% 36.4% 36.4% 36.4% 36.4% 36.4% 36.4% 36.4% 36.4% 36.4% 36.4% 36.4% 36.4% 36.4% 36.4% 36.4% 36.4% 36.4% 36.4% 36.4% 36.4% 36.4% 36.4% 36.4% 36.4% 36.4% 36.4% 36.4% 36.4% 36.4% 36.4% 36.4% 36.4% 36.4% 36.4% 36.4% 36.4% 36.4% 36.4% 36.4% 36.4% 36.4% 36.4% 36.4% 36.4% 36.4% 36.4% 36.4% 36.4% 36.4% 36.4% 36.4% 36.4% 36.4% 36.4% 36.4% 36.4% 36.4% 36.4% 36.4% 36.4% 36.4% 36.4% 36.4% 36.4% 36.4% 3		-			_	-													_
Converted   5		10	q	11	11	14													55
Percentage   50.0%   44.4%   63.6%   36.4%   35.7%																			
FOURTH DOWNS Attempts																			
Attempts 2 2 0 0 2 2 0 0 0 0 2 8 4 0 0 0 0 0 0 0 0 0 0 0 0 0 0 0 0 0 0																			
Converted   2		2	2	0	2	2													8
Percentage   100.0%   0.0%   0.0%   100.0%   100.0%   100.0%   100.0%   100.0%   100.0%   100.0%   100.0%   100.0%   100.0%   100.0%   100.0%   100.0%   100.0%   100.0%   100.0%   100.0%   100.0%   100.0%   100.0%   100.0%   100.0%   100.0%   100.0%   100.0%   100.0%   100.0%   100.0%   100.0%   100.0%   100.0%   100.0%   100.0%   100.0%   100.0%   100.0%   100.0%   100.0%   100.0%   100.0%   100.0%   100.0%   100.0%   100.0%   100.0%   100.0%   100.0%   100.0%   100.0%   100.0%   100.0%   100.0%   100.0%   100.0%   100.0%   100.0%   100.0%   100.0%   100.0%   100.0%   100.0%   100.0%   100.0%   100.0%   100.0%   100.0%   100.0%   100.0%   100.0%   100.0%   100.0%   100.0%   100.0%   100.0%   100.0%   100.0%   100.0%   100.0%   100.0%   100.0%   100.0%   100.0%   100.0%   100.0%   100.0%   100.0%   100.0%   100.0%   100.0%   100.0%   100.0%   100.0%   100.0%   100.0%   100.0%   100.0%   100.0%   100.0%   100.0%   100.0%   100.0%   100.0%   100.0%   100.0%   100.0%   100.0%   100.0%   100.0%   100.0%   100.0%   100.0%   100.0%   100.0%   100.0%   100.0%   100.0%   100.0%   100.0%   100.0%   100.0%   100.0%   100.0%   100.0%   100.0%   100.0%   100.0%   100.0%   100.0%   100.0%   100.0%   100.0%   100.0%   100.0%   100.0%   100.0%   100.0%   100.0%   100.0%   100.0%   100.0%   100.0%   100.0%   100.0%   100.0%   100.0%   100.0%   100.0%   100.0%   100.0%   100.0%   100.0%   100.0%   100.0%   100.0%   100.0%   100.0%   100.0%   100.0%   100.0%   100.0%   100.0%   100.0%   100.0%   100.0%   100.0%   100.0%   100.0%   100.0%   100.0%   100.0%   100.0%   100.0%   100.0%   100.0%   100.0%   100.0%   100.0%   100.0%   100.0%   100.0%   100.0%   100.0%   100.0%   100.0%   100.0%   100.0%   100.0%   100.0%   100.0%   100.0%   100.0%   100.0%   100.0%   100.0%   100.0%   100.0%   100.0%   100.0%   100.0%   100.0%   100.0%   100.0%   100.0%   100.0%   100.0%   100.0%   100.0%   100.0%   100.0%   100.0%   100.0%   100.0%   100.0%   100.0%   100.0%   100.0%   100.0%   100.0%   100.0%   100.0%   100.0%   100.0%   100.0%   1																			
Total Offense   Net Yards   322   344   298   282   367   304   304   304   304   304   304   305   304   304   305   304   305   305   306   306   306   306   306   306   306   306   306   306   306   306   306   306   306   306   306   306   306   306   306   306   306   306   306   306   306   306   306   306   306   306   306   306   306   306   306   306   306   306   306   306   306   306   306   306   306   306   306   306   306   306   306   306   306   306   306   306   306   306   306   306   306   306   306   306   306   306   306   306   306   306   306   306   306   306   306   306   306   306   306   306   306   306   306   306   306   306   306   306   306   306   306   306   306   306   306   306   306   306   306   306   306   306   306   306   306   306   306   306   306   306   306   306   306   306   306   306   306   306   306   306   306   306   306   306   306   306   306   306   306   306   306   306   306   306   306   306   306   306   306   306   306   306   306   306   306   306   306   306   306   306   306   306   306   306   306   306   306   306   306   306   306   306   306   306   306   306   306   306   306   306   306   306   306   306   306   306   306   306   306   306   306   306   306   306   306   306   306   306   306   306   306   306   306   306   306   306   306   306   306   306   306   306   306   306   306   306   306   306   306   306   306   306   306   306   306   306   306   306   306   306   306   306   306   306   306   306   306   306   306   306   306   306   306   306   306   306   306   306   306   306   306   306   306   306   306   306   306   306   306   306   306   306   306   306   306   306   306   306   306   306   306   306   306   306   306   306   306   306   306   306   306   306   306   306   306   306   306   306   306   306   306   306   306   306   306   306   306   306   306   306   306   306   306   306   306   306   306   306   306   306   306   306   306   306   306   306   306   306   306   306   306   306   306   306   306   306																			
Net Yards		100.070	0.070		0.070	100.070													00.070
Plays 60 56 65 58 65 30 404 Avg_Play 5.4 6.1 4.6 4.9 5.6 5.3  Net Yards 171 108 67 62 103 511 Rush Avg_Play 5.4 6.1 4.6 4.9 5.6 5.3  Net Yards 171 108 67 62 103 511 Rush Avg_Att. 4.4 5.7 3.2 3.9 4.3 4.3 4.3 4.3 4.3 4.3 4.3 4.3 4.3 4.3		322	3/1/1	208	282	367													1 613
Avg_Play																			
Number   N																			
Net Yards		0.1	0.1	1.0	1.0	0.0													0.0
Rush. Att.		171	108	67	62	103													511
Avg   Att.																			
PASSING   Net Yards																			
Net Yards   151   236   231   220   264   1,102   175   175   175   175   175   175   175   175   175   175   175   175   175   175   175   175   175   175   175   175   175   175   175   175   175   175   175   175   175   175   175   175   175   175   175   175   175   175   175   175   175   175   175   175   175   175   175   175   175   175   175   175   175   175   175   175   175   175   175   175   175   175   175   175   175   175   175   175   175   175   175   175   175   175   175   175   175   175   175   175   175   175   175   175   175   175   175   175   175   175   175   175   175   175   175   175   175   175   175   175   175   175   175   175   175   175   175   175   175   175   175   175   175   175   175   175   175   175   175   175   175   175   175   175   175   175   175   175   175   175   175   175   175   175   175   175   175   175   175   175   175   175   175   175   175   175   175   175   175   175   175   175   175   175   175   175   175   175   175   175   175   175   175   175   175   175   175   175   175   175   175   175   175   175   175   175   175   175   175   175   175   175   175   175   175   175   175   175   175   175   175   175   175   175   175   175   175   175   175   175   175   175   175   175   175   175   175   175   175   175   175   175   175   175   175   175   175   175   175   175   175   175   175   175   175   175   175   175   175   175   175   175   175   175   175   175   175   175   175   175   175   175   175   175   175   175   175   175   175   175   175   175   175   175   175   175   175   175   175   175   175   175   175   175   175   175   175   175   175   175   175   175   175   175   175   175   175   175   175   175   175   175   175   175   175   175   175   175   175   175   175   175   175   175   175   175   175   175   175   175   175   175   175   175   175   175   175   175   175   175   175   175   175   175   175   175   175   175   175   175   175   175   175   175   175   175   175   175   175   175   175   175   175		1.7	0.1	0.2	0.0	1.0													4.0
Attempts		151	236	231	220	264													1 102
Completions																			
Intercepted																			
Gross Yards         151         246         257         232         281         1,167           Sacked         0.0         1.0         4.0         2.0         3.0         10.0           Ardrads Lost         0         10         26         12         17         55           ADVANCES         Rushes         39         19         21         16         24         119           Completions         15         26         25         26         26         118           Totals         54         45         46         42         50         237           Total Drives         9         9         10         11         12         51           PENALTIES           Number         6         9         4         5         2         26           Yards         36         78         86         34         21         255         26           PUMTINE         78         36         34         21         9         3         3         3         9         9         10         1         1         0         3         3         9         9         1         1         1																			
Sacked																			
Yards Lost         0         10         26         12         17         65           ADVANCES Rushes         39         19         21         16         24         118           Completions         15         26         25         26         26         26         26         237           Totals         54         45         46         42         50         237         237         51         237         51         237         51         237         51         237         51         237         51         237         51         237         51         237         51         237         51         237         51         237         51         237         51         237         51         51         24         25         25         25         25         25         25         25         25         25         25         25         25         25         25         25         25         25         25         25         25         24         3         5         16         30         34         3         3         40         3         3         40         3         3         40         3         3 <td></td>																			
ADVANCES   Rushes   39   19   21   16   24   24   25   26   26   27   237   27   24   25   26   27   26   27   27   27   24   27   27   27   27																			
Rushes 39 19 21 16 24 118 Completions 15 26 25 26 26 8 118 Totals 54 45 46 42 50 237 Total Drives 9 9 10 11 12 2 51  PENALTIES Number 6 9 4 5 2 2 2 2 55  FUMBLES Number 0 2 2 1 0 0 55 Lost 0 1 1 1 1 0 0 3  PUNTING Yards 103 107 213 102 194 Punts 2 2 4 3 5 5 16 Net Avg. 43.0 52.5 46.8 34.0 33.0 40.3 Gross Avg. 51.5 53.5 53.3 34.0 38.8 44.9  SCORING Points 38 17 28 17 22 2 1 2 1 2 1 2 1 2 1 2 1 2 1 2 1 3 1 3																			
Completions		39	19	21	16	24													119
Total Drives																			
Total Drives																			
PENALTIES   Number																			
Number 6 6 9 4 5 2 2 2 2 5 5 5 5 5 5 5 5 5 5 5 5 5 5			_																
Yards         36         78         86         34         21         255           FUMBLES           Number         0         2         2         1         0         3           PUNTING         Yards         103         107         213         102         194         719           Punts         2         2         4         3         5         16         719           Net Avg.         43.0         52.5         46.8         34.0         33.0         40.3           Gross Avg.         51.5         53.5         53.3         34.0         38.8         44.9           SCORING         Points         38         17         28         17         22           Q1         3         7         0         7         7         24           Q2         14         10         7         3         7         41           Q3         7         0         7         0         0         14           Q4         14         0         7         8         0         1         4           Q4         14         0         14         7         8 <t< td=""><td></td><td>6</td><td>q</td><td>4</td><td>5</td><td>2</td><td></td><td></td><td></td><td></td><td></td><td></td><td></td><td></td><td></td><td></td><td></td><td></td><td>26</td></t<>		6	q	4	5	2													26
FUMBLES																			
Number					· ·														
Description   Court		0	2	2	1	0													5
PUNTING																			
Yards         103         107         213         102         194         719           Punts         2         2         4         3         5         16           Net Avg.         43.0         52.5         46.8         34.0         38.8         44.9           SCORING           Points         38         17         28         17         22           Q1         3         7         0         7         7         24           Q2         14         10         7         3         7         24         12           Q3         7         0         7         0         0         14         14           Q4         14         10         7         3         7         41         43           Q1         14         0         14         7         8         43         43           Q1         0         0         0         0         0         0         14         43           Q1         19 Assing         5         2         2         1         2         12         12         12         12         16         14         10		U				U													,
Punts 2 2 2 4 3 3 5 16		103	107	213	102	194													710
Net Avg. 43.0 52.5 46.8 34.0 33.0 44.9 SCORING Gross Avg. 51.5 53.5 53.3 34.0 38.8 44.9 SCORING Points 38 17 28 17 22 122 01 3 7 0 7 7 7 24 02 14 10 7 3 7 0 0 7 7 1 24 103 7 0 7 0 0 0 0 14 03 7 0 7 0 7 0 0 0 14 04 14 0 14 7 8 0 14 7 8 0 14 05 07 0 0 0 0 0 0 0 0 0 0 0 0 0 0 0 0 0																			
Gross Ävg.         51.5         53.5         53.3         34.0         38.8         44.9           SCORING Proints         38         17         28         17         22         22         21         24         22         22         22         22         22         22         22         22         22         22         22         22         22         22         22         41         22         24         22         24         22         24         23         41         42         24         24         24         24         24         24         24         24         24         24         24         24         24         24         24         24         24         24         24         24         24         24         24         24         24         24         24         24         24         24         24         24         24         24         24         24         24         24         24         24         24         24         24         24         24         24         24         24         24         24         24         24         24         24         24         24         24         24																			
SCORING           Points         38         17         28         17         22           Q1         3         7         0         7         7         24           Q2         14         10         7         3         7         41         41           Q3         7         0         7         0         0         41         44         44         48         43           Q1         1         0         0         0         0         0         0         0         0         0         0         0         0         0         0         0         0         0         0         0         0         0         0         0         0         0         0         0         0         0         0         0         0         0         0         0         0         0         0         0         0         0         0         0         0         0         0         0         0         0         0         0         0         0         0         0         0         0         0         0         0         0         0         0         0         0 <td></td>																			
Points 38 17 28 17 22 122 01 3 7 0 7 7 0 24 02 14 10 7 3 7 0 0 0 11 03 7 0 7 0 0 0 0 11 04 14 0 14 7 8 0 14 05 0 0 0 0 0 0 0 0 0 0 0 0 0 0 0 0 0 0				23.0		23.0													
O11		38	17	28	17	22													122
14																			
14   14   14   14   14   17   18   18   19   19   19   19   19   19	02																		
CQ4																			
OT 0 0 0 0 0 0 0 0 0 0 0 0 0 0 0 0 0 0 0																			
TD Rushing 0 0 2 1 1 1 1 1 1 1 1 1 1 1 1 1 1 1 1 1	OT OT																		
TD Passing																			
TD KO Returns	TD Passing																		
TD Punt Returns	TD KO Returns																		
TD Sp. Teams 0 0 0 0 0 0 0 TD Def. Returns 0 0 0 0 0 0 0 0 0 0 0 0 0 0 0 0 0 0 0																			
TD Def. Returns       0       0       0       0         FG Attempts       1       1       0       1       2         FG Made       1       1       0       1       0         Safety       0       0       0       0       0         2-Pt Attempts       0       0       0       1       1         2-Pt Made       0       0       0       1       1	TD Sp. Teams	0																	
FG Attempts	TD Def. Returns	0	0		0														0
FG Made 1 1 0 1 0 3 Safety 0 0 0 0 0 0 0 2-Pt Attempts 0 0 0 0 1 1 2-Pt Made 0 0 0 0 1	FG Attempts	1	1		1														
Safety       0       0       0       0         2-Pt Attempts       0       0       0       1         2-Pt Made       0       0       0       1	FG Made	1	1		1														3
2-Pt Áttempts 0 0 0 0 1 1 2-Pt Made 0 0 0 0 1 1	Safety					0													
2-Pt Made 0 0 0 0 1 <b>1</b>	2-Pt Attempts																		
TOP 34:36 26:35 29:52 25:19 34:06 <b>30:05</b>	2-Pt Made																		
	TOP	34:36	26:35	29:52	25:19	34:06													30:05

## SACKS / QB HITS / PASSES DEFENSED

				2021 REGULAR SEASON
				QUARTERBACK SACKS
DATE	OPPONENT	SACKS	YARDS	PLAYERS
09/12	at New Orleans	0.0	0	
09/20	Detroit	0.0	0	
09/26	at San Francisco	4.0	26	Kenny Clark 1.0-15.0, Preston Smith 1.0-0.0, Oren Burks 0.5-2.0, Jonathan Garvin 0.5-3.5, Rashan Gary 0.5-2.0, T.J. Slaton 0.5-3.5
10/03	Pittsburgh	2.0	12	Rashan Gary 1.0-6.0, Kingsley Keke 1.0-6.0
10/10	at Cincinnati	3.0	17	Krys Barnes 1.0-8.0, Preston Smith 1.0-7.0, Dean Lowry 0.5-1.0, T.J. Slaton 0.5-1.0
10/17	at Chicago			-
10/24	Washington			
10/28	at Arizona			
11/07	at Kansas City			
11/14	Seattle			
11/21	at Minnesota			
11/28	L.A. Rams			
12/12	Chicago			
12/19	at Baltimore			
12/25	Cleveland			
01/02	Minnesota			
01/09	at Detroit			
TOTAL	S	9.0	55	PRESTON SMITH 2.0-7.0, RASHAN GARY 1.5-8.0, T.J. SLATON 1.0-4.5, KINGSLEY KEKE 1.0-6.0, KRYS BARNES 1.0-8.0, KENNY CLARK 1.0-15.0, DEAN LOWRY 0.5-1.0, OREN BURKS 0.5-2.0, JONATHAN GARVIN 0.5-3.5

			QUARTERBACK HITS
DATE	OPPONENT	QBH	PLAYERS
09/12	at New Orleans	3	Rashan Gary 2, Preston Smith 1
09/20	Detroit	6	Rashan Gary 2, Kenny Clark 1, Jonathan Garvin 1, Kevin King 1, Preston Smith 1
09/26	at San Francisco	11	Preston Smith 3, Jonathan Garvin 2, Rashan Gary 2, Oren Burks 1, Kenny Clark 1, Dean Lowry 1, T.J. Slaton 1
10/03	Pittsburgh	5	Rashan Gary 3, De'Vondre Campbell 1, Kenny Clark 1
10/10	at Cincinnati	8	T.J. Slaton 2, Krys Barnes 1, Oren Burks 1, Jonathan Garvin 1, Rashan Gary 1, Dean Lowry 1, Preston Smith 1
10/17	at Chicago		
10/24	Washington		
10/28	at Arizona		
11/07	at Kansas City		
11/14	Seattle		
11/21	at Minnesota		
11/28	L.A. Rams		
12/12	Chicago		
12/19	at Baltimore		
12/25	Cleveland		
01/02	Minnesota		-
01/09	at Detroit		
TOTAL	S	33	RASHAN GARY 10, PRESTON SMITH 6, JONATHAN GARVIN 4, KENNY CLARK 3, T.J. SLATON 3, DEAN LOWRY 2, OREN BURKS 2, KEVIN KING 1, KRYS BARNES 1, DE'VONDRE CAMPBELL 1

			PASSES DEFENSED
DATE	OPPONENT	PD	PLAYERS
09/12	at New Orleans	1	Eric Stokes 1
09/20	Detroit	4	Eric Stokes 2, De'Vondre Campbell 1, Kevin King 1
09/26	at San Francisco	6	Jaire Alexander 3, Darnell Savage 1, Eric Stokes 1, Chandon Sullivan 1
10/03	Pittsburgh	4	Eric Stokes 2, De'Vondre Campbell 1, Kingsley Keke 1
10/10	at Cincinnati	5	Dean Lowry 2, Adrian Amos 1, De'Vondre Campbell 1, Eric Stokes 1
10/17	at Chicago		-
10/24	Washington		-
10/28	at Arizona		-
11/07	at Kansas City		-
11/14	Seattle		
11/21	at Minnesota		-
11/28	L.A. Rams		-
12/12	Chicago		-
12/19	at Baltimore		-
12/25	Cleveland		-
01/02	Minnesota		-
01/09	at Detroit		
TOTAL	S	20	ERIC STOKES 7, JAIRE ALEXANDER 3, DE'VONDRE CAMPBELL 3, DEAN LOWRY 2, KEVIN KING 1, ADRIAN AMOS 1, KINGSLEY KEKE 1, DARNELL SAVAGE 1, CHANDON SULLIVAN 1

## **INTERCEPTIONS - FUMBLES**

INTERCEPTIONS			(AS OF OC	CT 12, 2021, 1:08	PM CDT)	2021 : REGULAR SEASON							
PACKERS INTERCEPTIONS													
PLAYERS	TIMES	WHERE/W	/HEN										
De'Vondre Campbell	2	1 Detroit -	(9/20); 1 at Cin	ncinnati - (10/10)									
Adrian Amos	1	1 at Cincin	nati - (10/10)										
Eric Stokes	1 1 Pittsburgh - (10/3)												
Jaire Alexander	1 1 at San Francisco - (9/26)												
2021 TOTALS	5												
			(AS OF OC	CT 12, 2021, 1:08	PM CDT)	2021 : REGULAR SEASON							
PLAYER	FUI	ABLES	LOST	OWN RECOVERED	OWN REC YARDS	FUMBLED GAMES							
Jordan Love		1	1	0	0	1 - at New Orleans (9/12);							
Aaron Jones		2	1	0	0	0 - at San Francisco (9/26); 1 - vs Pittsburgh (10/3);							
2021 TOTALS		3	2	0	0								

## **INDIVIDUAL GXG STATS: PASSING**

			2021	REGUL	AR SEAS	ON INDI	VIDUAL (	GAME-E	Y-GAME	STATS				
PASS	ING:						KUR	T BENK	(ERT					
DATE	OPP.	ATT	CMP	YDS	CMP%	Y/A	Y/C	TD	TD%	INT	INT%	LG	SK/YD	RATE
09/12	at New Orleans						PRA	ACTICE SQ	UAD					
09/20	Detroit						PRA	ACTICE SQ	UAD					
09/26	at San Francisco						PRA	ACTICE SQ	UAD					
10/03	Pittsburgh						PRA	ACTICE SQ	UAD					
10/10	at Cincinnati						PRA	ACTICE SQ	UAD					
10/17	at Chicago													
10/24	Washington													
10/28	at Arizona													
11/07	at Kansas City													
11/14	Seattle													
11/21	at Minnesota													
11/28	L.A. Rams													
12/12	Chicago													
12/19	at Baltimore													
12/25	Cleveland													
01/02	Minnesota													
01/09	at Detroit													
TOTA	LS	0	0	0	0.0%	0.0	0.0	0	0.0%	0	0.0%		0/0	0.0
CARE	ER TOTALS	0	0	0	0.0%	0.0	0.0	0	0.0%	0	0.0%	0	0/0	0.0

PASS	ING:						JOR	DAN L	OVE					
DATE	OPP.	ATT	CMP	YDS	CMP%	Y/A	Y/C	TD	TD%	INT	INT%	LG	SK/YD	RATE
09/12	at New Orleans	7	5	68	71.4%	9.7	13.6	0	0.0%	0	0.0%	32	1/4	102.1
09/20	Detroit	0	0	0	0.0%	0.0	0.0	0	0.0%	0	0.0%		0/0	0.0
09/26	at San Francisco						DID NOT	PLAY (NOI	V-INJURY)					
10/03	Pittsburgh						DID NOT	PLAY (NOI	V-INJURY)					
10/10	at Cincinnati						DID NOT	PLAY (NOI	V-INJURY)					
10/17	at Chicago													
10/24	Washington													
10/28	at Arizona													
11/07	at Kansas City													
11/14	Seattle													
11/21	at Minnesota													
11/28	L.A. Rams													
12/12	Chicago													
12/19	at Baltimore													
12/25	Cleveland													
01/02	Minnesota													
01/09	at Detroit													
TOTA	LS	7	5	68	71.4%	9.7	13.6	0	0.0%	0	0.0%	32	1/4	102.1
CARE	ER TOTALS	7	5	68	71.4%	9.7	0.0	0	0.0%	0	0.0%	32	1/4	102.1

PASS	ING:						AAF	RON RO	DGERS					
DATE	OPP.	ATT	CMP	YDS	CMP%	Y/A	Y/C	TD	TD%	INT	INT%	LG	SK/YD	RATE
09/12	at New Orleans	28	15	133	53.6%	4.8	8.9	0	0.0%	2	7.1%	31	1/11	36.8
09/20	Detroit	27	22	255	81.5%	9.4	11.6	4	14.8%	0	0.0%	50	3/28	145.6
09/26	at San Francisco	33	23	261	69.7%	7.9	11.3	2	6.1%	0	0.0%	47	1/8	113.3
10/03	Pittsburgh	36	20	248	55.6%	6.9	12.4	2	5.6%	0	0.0%	28	3/12	95.6
10/10	at Cincinnati	39	27	344	69.2%	8.8	12.7	2	5.1%	1	2.6%	59	2/11	102.9
10/17	at Chicago													
10/24	Washington													
10/28	at Arizona													
11/07	at Kansas City													
11/14	Seattle													
11/21	at Minnesota													
11/28	L.A. Rams													
12/12	Chicago													
12/19	at Baltimore													
12/25	Cleveland													
01/02	Minnesota													
01/09	at Detroit													
TOTA		163	107	1,241	65.6%	7.6	11.6	10	6.1%	3	1.8%	59	10/70	101.3
CARE	ER TOTALS	6,750	4,392	52,486	65.1%	7.8	0.0	422	6.3%	92	1.4%	93t	478/3,220	103.9

29

## INDIVIDUAL GXG STATS: RUSHING

		2021	REGU	LAR SI	EASON	INDIV	IDUAL	GAME-	BY-GA	ME ST	ATS				
RUSHING:		RAN	DALL C	OBB			A.	J DILL(	ON			K۱	LIN HI	LL	
DATE OPP.	NO.	YDS	AVG	LG	TD	NO.	YDS	AVG	LG	TD	NO.	YDS	AVG	LG	TD
09/12 at New Orleans	1	1	1.0	1	0	4	19	4.8	6	0	5	14	2.8	8	0
09/20 Detroit	0	0	0.0		0	5	18	3.6	8	0	2	8	4.0	5	0
09/26 at San Francisco	0	0	0.0		0	6	18	3.0	6	0	0	0	0.0		0
10/03 Pittsburgh	0	0	0.0		0	15	81	5.4	25	0	0	0	0.0		0
10/10 at Cincinnati	0	0	0.0		0	8	30	3.8	17	0	0	0	0.0		0
10/17 at Chicago															
10/24 Washington															
10/28 at Arizona															
11/07 at Kansas City															
11/14 Seattle															
11/21 at Minnesota															
11/28 L.A. Rams															
12/12 Chicago															
12/19 at Baltimore															
12/25 Cleveland															
01/02 Minnesota															
01/09 at Detroit															
TOTALS	1	1	1.0	_1_	0	38	166	4.4	25	0	7	22	3.1	8	0
CAREER TOTALS	63	364	5.8	67	0	84	408	4.9	30t	2	7	22	3.1	8	0

RUSHING:		AAR	ON JO	NES			JOF	RDAN L	OVE			AARO	N ROD	GERS	
DATE OPP.	NO.	YDS	AVG	LG	TD	NO.	YDS	AVG	LG	TD	NO.	YDS	AVG	LG	TD
09/12 at New Orleans	5	9	1.8	3	0	0	0	0.0		0	0	0	0.0		0
09/20 Detroit	17	67	3.9	9	1	3	-3	-1.0	-1	0	4	6	1.5	5	0
09/26 at San Francisco	19	82	4.3	12	1		DID NOT	PLAY (NON	I-INJURY)		0	0	0.0		0
10/03 Pittsburgh	15	48	3.2	15	0		DID NOT	PLAY (NON	I-INJURY)		3	2	0.7	4t	1
10/10 at Cincinnati	14	103	7.4	57	0		DID NOT	PLAY (NON	I-INJURY)		0	0	0.0		0
10/17 at Chicago															
10/24 Washington															
10/28 at Arizona															
11/07 at Kansas City															
11/14 Seattle															
11/21 at Minnesota															
11/28 L.A. Rams															
12/12 Chicago															
12/19 at Baltimore															
12/25 Cleveland															
01/02 Minnesota															
01/09 at Detroit															
TOTALS	70	309	4.4	57	2	3	-3	-1.0	-1	0	7	8	1.1	5	1
CAREER TOTALS	721	3,673	5.1	77t	39	3	-3	-1.0	0	0	659	3,279	5.0	35	32

## INDIVIDUAL GXG STATS: RECEIVING

			04 DE0		254001	. INIBIN	IDIIAI (	A B A E B	W 045	4E 0747					
	_				SEASUN	INDIV	IDUAL (			IE STAT	S				
RECEIVING:		DAVA	INTE AD	DAMS			RAN	DALL C	OBB			JOSIA	AH DEGI	UARA	
DATE OPP.	NO.	YDS	AVG	LG	TD	NO.	YDS	AVG	LG	TD	NO.	YDS	AVG	LG	TD
09/12 at New Orleans	5	56	11.2	31	0	1	32	32.0	32	0	0	0	0.0		0
09/20 Detroit	8	121	15.1	50	0	3	26	8.7	14	0		ON	INACTIVE L	.IST	
09/26 at San Francisco	12	132	11.0	25	1	0	0	0.0		0	1	4	4.0	4	0
10/03 Pittsburgh	6	64	10.7	21	0	5	69	13.8	25	2	0	0	0.0		0
10/10 at Cincinnati	11	206	18.7	59	1	2	30	15.0	15	0	0	0	0.0		0
10/17 at Chicago															
10/24 Washington															
10/28 at Arizona															
11/07 at Kansas City															
11/14 Seattle															
11/21 at Minnesota															
11/28 L.A. Rams															
12/12 Chicago															
12/19 at Baltimore															
12/25 Cleveland															
01/02 Minnesota															
01/09 at Detroit															
TOTALS	42	579	13.8	59	2	11	157	14.3	32	2	1	4	4.0	4	0
CAREER TOTALS	588	7,147	12.2	66t	64	574	6,950	12.1	75t	49	2	16	8.0	12	0

RECEIVING:		А	J DILLO	N			K	/LIN HI	LL			AAF	RON JOI	NES	
DATE OPP.	NO.	YDS	AVG	LG	TD	NO.	YDS	AVG	LG	TD	NO.	YDS	AVG	LG	TD
09/12 at New Orleans	1	7	7.0	7	0	0	0	0.0		0	2	13	6.5	7	0
09/20 Detroit	1	8	8.0	8	0	0	0	0.0		0	6	48	8.0	13	3
09/26 at San Francisco	2	8	4.0	6	0	0	0	0.0		0	2	14	7.0	11	0
10/03 Pittsburgh	1	16	16.0	16	0	0	0	0.0		0	3	51	17.0	26	0
10/10 at Cincinnati	4	49	12.3	24	1	1	5	5.0	5	0	4	6	1.5	5	0
10/17 at Chicago															
10/24 Washington															
10/28 at Arizona															
11/07 at Kansas City															
11/14 Seattle															
11/21 at Minnesota															
11/28 L.A. Rams															
12/12 Chicago															
12/19 at Baltimore															
12/25 Cleveland															
01/02 Minnesota															
01/09 at Detroit															
TOTALS	9	88	9.8	24	1	1	5	5.0	5	0	17	132	7.8	26	3
CAREER TOTALS	11	109	9.9	24	1	1	5	5.0	5	0	148	1.189	8.0	67t	9

RECE	IVING:		ALL	EN LAZ	ARD			MARC	EDES L	EWIS			AARO	N ROD	GERS	
DATE	OPP.	NO.	YDS	AVG	LG	TD	NO.	YDS	AVG	LG	TD	NO.	YDS	AVG	LG	TD
09/12	at New Orleans	2	16	8.0	14	0	1	19	19.0	19	0	0	0	0.0		0
09/20	Detroit	0	0	0.0		0	0	0	0.0		0	0	0	0.0		0
09/26	at San Francisco	1	42	42.0	42	0	0	0	0.0		0	1	-4	-4.0	-4	0
10/03	Pittsburgh	2	33	16.5	28	0	1	7	7.0	7	0	0	0	0.0		0
10/10	at Cincinnati	2	6	3.0	7	0	2	34	17.0	20	0	0	0	0.0		0
10/17	at Chicago															
10/24	Washington															
10/28	at Arizona															
11/07	at Kansas City															
11/14	Seattle															
11/21	at Minnesota															
11/28	L.A. Rams															
12/12	Chicago															
12/19	at Baltimore															
12/25	Cleveland															
01/02	Minnesota															
01/09	at Detroit															
TOTA	LS	7	97	13.9	42	0	4	60	15.0	20	0	1	-4	-4.0	-4	0
CARE	ER TOTALS	76	1,032	13.6	72	6	407	4,864	12.0	63t	37	3	-11	-3.7	0	0

## INDIVIDUAL GXG STATS: RECEIVING

RECEIVING:		AMA	RI RODO	GERS			MAI	LIK TAY	LOR			ROBI	RT TON	IYAN	
DATE OPP.	NO.	YDS	AVG	LG	TD	NO.	YDS	AVG	LG	TD	NO.	YDS	AVG	LG	TD
09/12 at New Orleans	1	19	19.0	19	0	2	14	7.0	7	0	2	8	4.0	5	0
09/20 Detroit	0	0	0.0		0	0	0	0.0		0	3	52	17.3	22t	1
09/26 at San Francisco	0	0	0.0		0	0	0	0.0		0	1	6	6.0	6	0
10/03 Pittsburgh	0	0	0.0		0	0	0	0.0		0	2	8	4.0	6	0
10/10 at Cincinnati	0	0	0.0		0	0	0	0.0		0	1	8	8.0	8	0
10/17 at Chicago															
10/24 Washington															
10/28 at Arizona															
11/07 at Kansas City															
11/14 Seattle															
11/21 at Minnesota															
11/28 L.A. Rams															
12/12 Chicago															
12/19 at Baltimore															
12/25 Cleveland															
01/02 Minnesota															
01/09 at Detroit															
TOTALS	1	19	19.0	19	0	2	14	7.0	7	0	9	82	9.1	22t	1
CAREER TOTALS	1	19	19.0	19	0	7	80	11.4	26	1	75	845	11.3	54t	14

RECEI	VING:	MAF	QUEZ V	ALDES-	SCANT	LING
DATE	OPP.	NO.	YDS	AVG	LG	TD
09/12	at New Orleans	3	17	5.7	10	0
09/20	Detroit	0	0	0.0		0
09/26	at San Francisco	3	59	19.7	47	1
10/03	Pittsburgh		INJ	URED RESE	RVE	
10/10	at Cincinnati		INJ	URED RESE	RVE	
10/17	at Chicago					
10/24	Washington					
10/28	at Arizona					
11/07	at Kansas City					
11/14	Seattle					
11/21	at Minnesota					
11/28	L.A. Rams					
12/12	Chicago					
12/19	at Baltimore					
12/25	Cleveland					
01/02	Minnesota					
01/09	at Detroit					
TOTAL	.S	6	76	12.7	47	1
CARE	R TOTALS	103	1,799	17.5	78t	11

## **INDIVIDUAL GXG STATS: DEFENSIVE**

																																					_
		_									LAR	SEA	SON	INDI	VIDL	AL D	EFEN			IE-BY		ME S	TATS														
								LEXAN												AMC												BAR					
DATE	OPP.	8	A	TK	TFL	TFLY		( SKY		FR	FF	PR	PD	S	A	TK	TFL	TFLY	SK	SKY	INT	FR	FF	PR	PD	8	A	TK	TFL	TFLY				T FR	FF	PR	PD
09/12	at New Orleans	2	2	4	0	0	0.	0.0	0	0	0	0	0	7	2	9	0	0	0.0	0.0	0	0	0	0	0	7	1	8	0	0	0.0	0.0	0	0	0	0	0
09/20	Detroit	3	1	4	0	0	0.	0.0	0	0	0	0	0	9	1	10	0	0	0.0	0.0	0	0	0	0	0	4	0	4	0	0	0.0	0.0	0	- 1	0	0	0
09/26	at San Francisco	4	1	5	0	0	0.	0.0	1	0	0	0	3	5	0	5	0	0	0.0	0.0	0	0	0	0	0	1	2	3	0	0	0.0	0.0	0	0	0	0	0
10/03	Pittsburgh	0	0	0	0	0	0.	0.0	0	0	0	0	0	3	2	5	0	0	0.0	0.0	0	0	0	0	0					ON	ΪΝΑ	CTIVE	LIS	Γ			
10/10	at Cincinnati	П				INJU	REL	RES	ERV	=				6	2	8	0	0	0.0	0.0	1	0	0	0	1	3	3	6	1	8	1.0	8.0	0	0	0	1	0
10/17	at Chicago																																				
10/24	Washington																																				
10/28	at Arizona																																				
11/07	at Kansas City																																				
11/14	Seattle																																				
11/21	at Minnesota																																				
11/28	L.A. Rams																																				
12/12	Chicago																																				
12/19	at Baltimore																																				
12/25	Cleveland																																				
01/02	Minnesota																																				
01/09	at Detroit																																				
TOTALS		9	4	13	0	0	0.	0.0	1	0	0	0	3	30	7	37	0	0	0.0	0.0	1	0	0	0	1	15	6	21	1	8	1.0	0.8	0 0	1 1	0	1	0
CAREER	TOTALS	151	52	203	7	37	1.	5 7.0	5	1	2	2	54	403	109	512	23	56	5.0	25.0	8	4	3	6	35	62	37	99	6	23	2.1	D 13.	0 0	_ 1	1	2	0

						HE	NR	/ BLAC	K									0	REN BL	JRK	S								DI	E'VON	IDRE	CAM	PBEL	L			$\neg$
DATE	OPP.	S	Α	TK	TFL	TFLY	SI	SKY	INT	FR	FF	PR	PD	S	Α	TK	TFL	TFLY	SK S	KY	INT	FR	FF	PR	PD	S	Α	TK	TFL	TFLY	SK	SKY	INT	FR	FF	PR I	D
09/12	at New Orleans	0	0	0	0	0	0.0	0.0	0	0	0	0	0	1	0	1	0	0	0.0 (	0.0	0	0	0	0	0	5	1	6	0	0	0.0	0.0	0	0	0	0	0
09/20	Detroit	0	0	0	0	0	0.0	0.0	0	0	0	0	0	0	0	0	0	0	0.0	0.0	0	0	0	0	0	10	3	13	0	0	0.0	0.0	1	0	0	0	1
09/26	at San Francisco	0	-1	1	0	0	0.0	0.0	0	0	0	0	0	1	1	2	0	0	0.5 2	2.0	0	0	0	1	0	5	6	11	0	0	0.0	0.0	0	1	0	0	0
10/03	Pittsburgh	0	0	0	0	0	0.0	0.0	0	0	0	0	0	3	3	6	1	0	0.0	0.0	0	0	0	0	0	5	4	9	0	0	0.0	0.0	0	0	0	1	1
10/10	at Cincinnati	0	1	1	0	0	0.0	0.0	0	0	0	0	0	1	1	2	0	0	0.0	0.0	0	0	0	1	0	5	3	8	1	0	0.0	0.0	1	0	0	0	1
10/17	at Chicago																																				П
10/24	Washington																																				П
10/28	at Arizona																																				П
11/07	at Kansas City																																				
11/14	Seattle																																				П
11/21	at Minnesota																																				
11/28	L.A. Rams																																				٦
12/12	Chicago																																				П
12/19	at Baltimore																																				٦
12/25	Cleveland																																				П
01/02	Minnesota																																				П
01/09	at Detroit																																				П
TOTALS		0	2	2	0	0	0.0	0.0	0	0	0	0	0	6	5	11	1	0	0.5 2	2.0	0	0	0	2	0	30	17	47	1	0	0.0	0.0	2	1	0	1	3
CAREER	TOTALS	3	2	5	0	0	0.0	0.0	0	0	1	0	0	31	15	46	2	1	0.5 2	2.0	0	0	1	2	0	333	176	509	26	108	7.5	61.5	5	2	6	14	22

_		_												_												_										_	_
								CLAR	K									JONA												R/		N GAF	ΙΥ				_
DATE	OPP.	8	A	TK	TFL	TFLY	SK	SKY	INT	FR	FF	PR	PD	8	Α	TK	TFL.	TFLY	SK	SKY	INT	FR	FF	PR	PD	8	A	TK	TFL	TFLY	SK	SKY	INT	FR	FF	PR I	D
09/12	at New Orleans	3	2	5	0	0	0.0	0.0	0	0	0	0	0	0	0	0	0	0	0.0	0.0	0	0	0	0	0	0	0	0	0	0	0.0	0.0	0	0	0	2	0
09/20	Detroit	2	3	5	0	0	0.0	0.0	0	0	0	1	0	1	0	1	0	0	0.0	0.0	0	0	0	1	0	0	2	2	0	0	0.0	0.0	0	0	0	2	0
09/26	at San Francisco	2	1	3	0	0	1.0	15.0	0	0	0	1	0	1	1	2	0	0	0.5	3.5	0	0	0	2	0	0	1	1	0	0	0.5	2.0	0	0	0	2	0
10/03	Pittsburgh	1	3	4	1	2	0.0	0.0	0	1	0	1	0	1	0	1	0	0	0.0	0.0	0	0	0	0	0	4	2	6	1	6	1.0	6.0	0	0	0	3	0
10/10	at Cincinnati	3	3	6	2	1	0.0	0.0	0	0	0	0	0	0	0	0	0	0	0.0	0.0	0	0	0	1	0	2	3	5	0	0	0.0	0.0	0	0	0	1	0
10/17	at Chicago																																				П
10/24	Washington																																				П
10/28	at Arizona																																				П
11/07	at Kansas City																																				П
11/14	Seattle																																				П
11/21	at Minnesota																																				П
11/28	L.A. Rams																																				П
12/12	Chicago																																				П
12/19	at Baltimore																																				П
12/25	Cleveland																																				П
01/02	Minnesota																																				П
01/09	at Detroit																																				П
TOTALS		11	12	23	3	3	1.0	15.0	0	1	0	3	0	3	1	4	0	0	0.5	3.5	0	0	0	4	0	6	8	14	1	6	1.5	8.0	0	0	0	10	0
CAREER	TOTALS	190	148	338	35	124	19.5	133.0	0	5	4	54	6	5	4	9	0	0	0.5	3.5	0	0	0	4	0	39	40	79	9	49	8.5	52.0	0	2	0	28	1

	MacTive List																		KI	NGSL	EY KE	KE										KE	VIN	KING					
DATE	OPP.	S	A	TK	TFL	TFL	LY	SK S	KY	INT	FR	FF	PR	PD	S	Α	TK	TFI	L TFL'	/ SK	SKY	INT	FR	FF	PR	PD	S	A	TK	TFL	TF	Υ	SK	SKY	INT	FR	FF	PR	PD
09/12	at New Orleans														0	2	2	0	0	0.0	0.0	0	0	0	0	0	1	0	1	0	0		0.0	0.0	0	0	0	0	0
09/20	Detroit					01	V IN	ACTI	VE L	IST					0	1	1	0	0	0.0	0.0	0	0	0	0	0	2	2	4	0	0	П	0.0	0.0	0	0	0	1	1
09/26	at San Francisco	0	0	0	0	0		0.0	0.0	0	0	0	0	0	0	2	2	0	0	0.0	0.0	0	0	0	0	0								VE L					
10/03	Pittsburgh	1	0	-1	0	0		0.0	0.0	0	0	0	0	0	1	0	1	0	0	1.0	6.0	0	0	1	0	1					01	I IN	ACT	IVE L	IST				
10/10	at Cincinnati	0	0	0	0	0		0.0	0.0	0	0	0	0	0	0	2	2	0	0	0.0	0.0	0	0	0	0	0	4	1	5	0	0	П	0.0	0.0	0	0	0	0	0
10/17	at Chicago																																						
10/24	Washington																																						
10/28	at Arizona																																						
11/07	at Kansas City																																						
11/14	Seattle																																						
11/21	at Minnesota																																						
11/28	L.A. Rams																																						
12/12	Chicago																																						
12/19	at Baltimore																																						
12/25	Cleveland																																						
01/02	Minnesota																																						
01/09	at Detroit																																						
TOTALS		1	0	1	0	0	T	0.0	1.0	0	0	0	0	0	1	7	8	0	0	1.0	6.0	0	0	1	0	1	7	3	10	0	0	П	0.0	0.0	0	0	0	1	1
CAREER	TOTALS	1	0	-1	0	0		0.0	1.0	0	0	0	0	0	20	20	40	3	21	5.0	33.0	0	0	2	9	3	136	43	179	6	- 11	)	1.0	2.0	6	2	2	2	35

## INDIVIDUAL GXG STATS: DEFENSIVE

						TYLE	R LA	NCAS	TER	_						_		D	EAN L	0WR	Y									CHA	UNC	EY RI	VER	3	_	_	$\neg$
DATE	OPP.	S	A	TK	TFL	TFLY	SK	SKY	INT	FR	FF	PR	PD	S	A	TK	TFL	TFLY	SK	SKY	INT	FR	FF	PR	PD	S	Α	TK	TFL	TFL	/ SI	SKY	( IN	FR	FF	PR	PD
09/12	at New Orleans	1	- 1	2	0	0	0.0	0.0	0	0	0	0	0	3	1	4	0	0	0.0	0.0	0	0	0	0	0	0	0	0	0	0		0.0		0	0	0	0
09/20	Detroit	0	1	1	0	0	0.0	0.0	0	0	0	0	0	0	4	4	0	0	0.0	0.0	0	0	0	0	0					NO	T ON	ROS	TER				
09/26	at San Francisco	1	- 1	2	0	0		0.0	0	0	0	0	0	1	1	2	0	0	0.0	0.0	0	0	0	1	0	1	0	1	0	0	0.0	0.0	0	0	0	0	0
10/03	Pittsburgh					RESE	RVE	/COVI	D-19	)				2	0	2	0	0	0.0	0.0	0	0	0	0	0	1	0	1	0	0		0.0		0	0	0	0
10/10	at Cincinnati	0	2	2	0	0	0.0	0.0	0	0	0	0	0	0	2	2	0	0	0.5	1.0	0	0	0	1	2					INJL	JREL	RES	ERVI				
10/17	at Chicago																																				
10/24	Washington																																				
10/28	at Arizona																																				
11/07	at Kansas City																																				
11/14	Seattle																																				
11/21	at Minnesota																																				
11/28	L.A. Rams																																				
12/12	Chicago																																				
12/19	at Baltimore																																				
12/25	Cleveland																																				
01/02	Minnesota																																				
01/09	at Detroit																																				
TOTALS		2	5	7	0	0	0.0	0.0	0	0	0	0	0	6	8	14	0	0	0.5	1.0	0	0	0	2	2	2	0	2	0	0	0.0	0.0	0	0	0	0	0
CAREER	TOTALS	50	49	99	6	13	1.5	9.0	0	1	1	3	1	122	95	217	21	96	10.5	83.0	1	3	1	26	13	2	0	2	0	0	0.0	0.0	0	0	0	0	0

						DAR	NELL	SAV	AGE									I	J. SLAT	ON									PR	ESTO	N SMIT	Ή				
DATE	OPP.	S	Α	TK	TFL	TFLY	SK	SKY	INT	FR	FF	PR	PD	S	Α	TK	TFL	TFLY	SK SK	Y II	(T F	FF	PR	PD	S	Α	TK	TFL	TFLY	SK	SKY	INT	FR	FF	PR	PD
09/12	at New Orleans	0	1	1	0	0	0.0	0.0	0	0	0	0	0	2	0	2	0	0	0.0 0.	0 1	) (	0	0	0	4	1	5	0	0	0.0	0.0	0	0	0	1	0
09/20	Detroit	2	0	2	0	0	0.0	0.0	0	0	0	0	0	1	0	1	0	0	0.0 0.	0 1	) (	0	0	0	0	0	0	0	0	0.0	0.0	0	0	0	1	0
09/26	at San Francisco	6	0	6	1	1	0.0	0.0	0	0	0	0	1	0	1	1	0	0	0.5 3.	5 1	) (	0	1	0	3	1	4	1	3	1.0	0.0	0	0	0	3	0
10/03	Pittsburgh	1	0	1	0	0	0.0	0.0	0	0	0	0	0	0	1	1	0	0	0.0 0.	0 1	) (	0	0	0	0	0	0	0	0	0.0	0.0	0	0	0	0	0
10/10	at Cincinnati	5	1	6	0	0	0.0	0.0	0	0	0	0	0	0	2	2	0	0	0.5 1.	0 1	) (	0	2	0	1	3	4	1	7	1.0	7.0	0	0	0	1	0
10/17	at Chicago																																			П
10/24	Washington																																			$\neg$
10/28	at Arizona																																			
11/07	at Kansas City																																			
11/14	Seattle																																			$\neg$
11/21	at Minnesota																																			
11/28	L.A. Rams																																			
12/12	Chicago																																			$\neg$
12/19	at Baltimore																																			П
12/25	Cleveland																																			
01/02	Minnesota																																			$\neg$
01/09	at Detroit																																			
TOTALS	_	14	2	16	1	1	0.0	0.0	0	0	0	0	1	3	4	7	0	0	1.0 4.	5 1	0 0	0	3	0	8	5	13	2	10	2.0	7.0	0	0	0	6	0
CAREER	TOTALS	111	41	152	5	17	1.0	10.0	6	1	2	3	20	3	4	7	0	0	1.0 4.	5 1	0 0	0	3	0	182	111	293	49	254	42.5	300.5	5	4	4	105	19

			_			7A'	DΔRII	US SM	ITH								F	RIC S	TOKE	s			_						CHAN	מחחו	SULL	IVΔN	_			$\neg$
						TFL		00 0111									TEL		TORL	Ĭ									TFL	l l	OULL					
DATE	OPP.				TFL			SKY	INT			PR PI				TFL			SKY	INT			PR							SK	SKY	INT				PD
09/12	at New Orleans	1	0	1	0	0	0.0	0.0	0	0	0	0 0	0	0	0	0	0	0.0	0.0	0	0	0	0	1	1	0	1	0	0	0.0	0.0	0	0	0	0	0
09/20	Detroit					INJ	ÜRED	RESE	RVE				1	0	1	0	0	0.0	0.0	0	0	0	0	2	0	1	1	0	0	0.0	0.0	0	0	0	0	0
09/26	at San Francisco							RESE					1	4	5	0	0	0.0	0.0	0	0	0	0	1	0	0	0	0	0	0.0	0.0	0	0	0	0	1
10/03	Pittsburgh					INJ	URED	RESE	RVE				8	0	8	0	0	0.0	0.0	1	0	0	0	2	2	1	3	0	0	0.0	0.0	0	0	0	0	0
10/10	at Cincinnati					INJ	URED	RESE	RVE				3	- 1	4	0	0	0.0	0.0	0	0	0	0	1	2	0	2	0	0	0.0	0.0	0	0	0	0	0
10/17	at Chicago												Т																							
10/24	Washington												Т																							$\neg$
10/28	at Arizona																																			
11/07	at Kansas City																																			
11/14	Seattle												Т																							П
11/21	at Minnesota												Т																							
11/28	L.A. Rams												Т																							П
12/12	Chicago												Т																							$\neg$
12/19	at Baltimore																																			
12/25	Cleveland												Т																							П
01/02	Minnesota												Т																							
01/09	at Detroit												Т																							П
TOTALS		1	0	1	0	0	0.0	0.0	0	0	0	0 0	13	5	18	0	0	0.0	0.0	1	0	0	0	7	5	2	7	0	0	0.0	0.0	0	0	0	0	1
CAREER	TOTALS	151	99	250	55	302	44.5	310.	0	2	8	126 7	13	5	18	0	0	0.0	0.0	1	0	0	0	7	60	24	84	0	0	0.0	0.0	2	0	1	1	16
			_					5																												

						TY	SUN	MMER	S									ISA	AC Y	/IADO	M				
DATE	OPP.	S				TFLY	SK	SKY	INT		FF	PR	PD	S			TFL	TFLY	SK	SKY	INT		FF	PR	PD
09/12	at New Orleans	0	0	0	0	0	0.0	0.0	0	0	0	0	0	1	0	1	0	0	0.0	0.0	0	0	0	0	0
09/20	Detroit	0	0	0	0	0	0.0	0.0	0	0	0	0	0	0	0	0	0	0	0.0	0.0	0	0	0	0	0
09/26	at San Francisco	3	0	3	0	0	0.0	0.0	0	0	0	0	0	0	0	0	0	0	0.0	0.0	0	0	0	0	0
10/03	Pittsburgh	1	0	1	0	0	0.0	0.0	0	0	0	0	0	2	1	3	0	0	0.0	0.0	0	0	0	0	0
10/10	at Cincinnati	0	0	0	0	0	0.0	0.0	0	0	0	0	0	1	0	1	0	0	0.0	0.0	0	0	0	0	0
10/17	at Chicago																								
10/24	Washington																								
10/28	at Arizona																								
11/07	at Kansas City																								
11/14	Seattle																								
11/21	at Minnesota																								
11/28	L.A. Rams																								
12/12	Chicago																								
12/19	at Baltimore																								
12/25	Cleveland																								
01/02	Minnesota																								
01/09	at Detroit																								
TOTALS		4	0	4	0	0	0.0	0.0	0	0	0	0	0	4	1	5	0	0	0.0	0.0	0	0	0	0	0
CARFER	TOTALS	23	8	31	0	0	0.0	0.0	0	0	0	0	1	74	31	105	1	9	0.5	7.5	1	0	1	1	12

## INDIVIDUAL GXG STATS: FIELD GOALS

			2021	REGULAR SE	ASON INDIVI	DUAL GAME	-BY-GAME ST	ATS			
FIELD	GOALS:					MASON	CROSBY				
DATE	OPP.	0-19	20-29	30-39	40-49	50+	TOTAL	FGM	FGA	PCT	LG
09/12	at New Orleans	0/0	0/0	1/1	0/0	0/0	1/1	1	1	100.0%	39
09/20	Detroit	0/0	0/0	0/0	0/0	0/0	0/0	0	0	0.0%	0
09/26	at San Francisco	0/0	0/0	1/1	0/0	2/2	3/3	3	3	100.0%	54
10/03	Pittsburgh	0/0	2/2	0/0	0/0	0/0	2/2	2	2	100.0%	29
10/10	at Cincinnati	0/0	1/1	0/1	3/4	0/1	4/7	4	7	57.1%	49
10/17	at Chicago										
10/24	Washington										
10/28	at Arizona										
11/07	at Kansas City										
11/14	Seattle										
11/21	at Minnesota										
11/28	L.A. Rams										
12/12	Chicago										
12/19	at Baltimore										
12/25	Cleveland										
01/02	Minnesota										
01/09	at Detroit										
TOTAL	S	0/0	3/3	2/3	3/4	2/3	10/13	10	13	76.9%	54

## **INDIVIDUAL GXG STATS: PUNTING**

2021 REGULAR SEASON INDIVIDUAL GAME-BY-GAME STATS									
PASSING:		COREY BOJORQUEZ							
DATE	OPP.	NO.	YDS	AVG	TB	IN 20	LG	NET	BLK
09/12	at New Orleans	4	176	44.0	0	1	59	40.8	0
09/20	Detroit	3	140	46.7	0	2	56	43.3	0
09/26	at San Francisco	3	164	54.7	0	1	63	47.0	0
10/03	Pittsburgh	3	138	46.0	0	1	57	41.3	0
10/10	at Cincinnati	2	67	33.5	0	1	36	32.5	0
10/17	at Chicago								
10/24	Washington								
10/28	at Arizona								
11/07	at Kansas City								
11/14	Seattle								
11/21	at Minnesota								
11/28	L.A. Rams								
12/12	Chicago								
12/19	at Baltimore								
12/25	Cleveland								
01/02	Minnesota								
01/09	at Detroit								
TOTALS		15	685	45.7	0	6	63	41.5	0

# INDIVIDUAL GXG STATS: KICKOFF RETURNS

	2021 REGULAR SEASON INDIVIDUAL GAME-BY-GAME STATS												
KICKO	FF RETURNS:			KYLIN	HILL					AARON	JONES .		
DATE	OPP.	NO.	YDS	AVG	LG	FC	TD	NO.	YDS	AVG	LG	FC	TD
09/12	at New Orleans	2	29	14.5	17	0	0	0	0	0.0		0	0
09/20	Detroit	2	60	30.0	41	0	0	0	0	0.0		0	0
09/26	at San Francisco	1	21	21.0	21	0	0	0	0	0.0		0	0
10/03	Pittsburgh	2	37	18.5	21	0	0	1	10	10.0	10	0	0
10/10	at Cincinnati	1	16	16.0	16	0	0	0	0	0.0		0	0
10/17	at Chicago												
10/24	Washington												
10/28	at Arizona												
11/07	at Kansas City												
11/14	Seattle												
11/21	at Minnesota												
11/28	L.A. Rams												
12/12	Chicago												
12/19	at Baltimore												
12/25	Cleveland												
01/02	Minnesota												
01/09	at Detroit												
TOTAL	S	8	163	20.4	41	0	0	1	10	10.0	10	0	0

# INDIVIDUAL GXG STATS: PUNT RETURNS

			2021 REGULAR SEASO	N INDIVIDUAL GAME-	BY-GAME STATS		
PUNT	RETURNS:			AMARI R	ODGERS .		
DATE	OPP.	NO.	YDS	AVG	LG	FC	TD
09/12	at New Orleans	1	17	17.0	17	0	0
09/20	Detroit	1	2	2.0	2	1	0
09/26	at San Francisco	1	6	6.0	6	1	0
10/03	Pittsburgh	1	0	0.0		0	0
10/10	at Cincinnati	2	9	4.5	8	0	0
10/17	at Chicago						
10/24	Washington						
10/28	at Arizona						
11/07	at Kansas City						
11/14	Seattle						
11/21	at Minnesota						
11/28	L.A. Rams						
12/12	Chicago						
12/19	at Baltimore						
12/25	Cleveland						
01/02	Minnesota						
01/09	at Detroit						
TOTAL	S	6	34	5.7	17	2	0

## INDIVIDUAL SINGLE-GAME HIGHS

2021 REGULAR SEASON PACKERS INDIVIDUA Touchdowns Passes Attempted Passes Completed Completion Percentage	4 39	Aaron Jones	vs. Lions	09/20
Passes Attempted Passes Completed				
Passes Completed		Aaron Rodgers	at Bengals	10/10
	27	Aaron Rodgers	at Bengals	10/10
	81.4	Aaron Rodgers	vs. Lions	09/20
Passing Yards	344	Aaron Rodgers	at Bengals	10/10
Yards Per Attempt	9.7	Jordan Love	at Saints	09/12
Touchdown Passes	4	Aaron Rodgers	vs. Lions	09/20
Pass Receptions	12	Davante Adams	at 49ers	09/26
Receiving Yards	206	Davante Adams	at Bengals	10/10
Touchdown Receptions	3	Aaron Jones	vs. Lions	09/20
Rushing Yards	103	Aaron Jones	at Bengals	10/10
Rushing Attempts	19	Aaron Jones	at 49ers	09/26
Rushing Average	7.4	Aaron Jones	at Bengals	10/10
Rushing Touchdowns	1	Aaron Rodgers	vs. Steelers	10/03
•		Aaron Jones	at 49ers	09/26
		Aaron Jones	vs. Lions	09/20
Yards From Scrimmage	206	Davante Adams	at Bengals	10/10
Combined Net Yards	206	Davante Adams	at Bengals	10/10
Interceptions Made	1	Adrian Amos	at Bengals	10/10
		De'Vondre Campbell	at Bengals	10/10
		Eric Stokes	vs. Steelers	10/03
		Jaire Alexander	at 49ers	09/26
		De'Vondre Campbell	vs. Lions	09/20
Interceptions Thrown	2	Aaron Rodgers	at Saints	09/12
INT Return Yards	30	Jaire Alexander	at 49ers	09/26
Tackles	13	De'Vondre Campbell	vs. Lions	09/20
Sacks	1.0	Krys Barnes	at Bengals	10/10
		Preston Smith	at Bengals	10/10
		Rashan Gary	vs. Steelers	10/03
		Kingsley Keke	vs. Steelers	10/03
		Kenny Clark	at 49ers	09/26
		Preston Smith	at 49ers	09/26
Punts	4	Corey Bojorquez	at Saints	09/12
Punts Inside the 20	2	Corey Bojorquez	vs. Lions	09/20
Punting Average	54.7	Corey Bojorquez	at 49ers	09/26
Punt Returns	2	Amari Rodgers	at Bengals	10/10
Punt Return Yards	17	Amari Rodgers	at Saints	09/12
Kickoff Returns	2	Kylin Hill	vs. Steelers	10/03
		Kylin Hill	vs. Lions	09/20
		Kylin Hill	at Saints	09/12
Kickoff Return Yards	60	Kylin Hill	vs. Lions	09/20
Field Goals Attempted	7	Mason Crosby	at Bengals	10/10
Field Goals Made	4	Mason Crosby	at Bengals	10/10
2021 REGULAR SEASON GREEN BAY PACKERS	S LONGEST PL	AVS		
Run From Scrimmage	57	Aaron Jones	at Bengals	10/10
Touchdown Run	4	Aaron Rodgers	vs. Steelers	10/03
Passing Long	59	Aaron Rodgers	at Bengals	10/10
Touchdown Pass Long	23	Aaron Rodgers	vs. Steelers	10/03
Pass Reception	59	Davante Adams	at Bengals	10/10
Touchdown Reception	23	Randall Cobb	vs. Steelers	10/03
Interception Return	30	Jaire Alexander	at 49ers	09/26
Longest Opponent's Fumble Return	3	De'Vondre Campbell	at 49ers	09/26
Punt Return	17	Amari Rodgers	at Saints	09/12
Kickoff Return	41	Kylin Hill	vs. Lions	09/20
Punt	63	Corey Bojorquez	at 49ers	09/26
Field Goal	54	Mason Crosby	at 49ers	09/26
	54	Mason Crosby	at 49ers	09/26

### **SCORING DRIVES**

			PACKER	RS 2021	REGULA	R SEASON SC	ORING DRIV	ES		
			DRIVE				FIRST			
		ACQUIRED		DI 41/0	W4556	0.7111		SCORING PLAY		OP
	OPPONENT			PLAYS	YARDS	Q TIME	DOWNS		GB	
9/12	at New Orleans	Kickoff	GB 25	6	54	Q2 1:07	3	M. Crosby: 39-yard FG	3	1
9/20	Detroit	Kickoff	GB 25	11	75	Q1 6:51	6	A. Jones: 4-yard pass from A.	7	
		Kickoff	GB 44	10	56	Q2 5:30	5	Rodgers	14	1
		Kickoff	GB 13	8	87	Q3 4:34	3	A. Jones: 1-yard pass from A.	21	1
		Downs	GB 25	11	75	Q3 5:46	6	Rodgers	28	1
		Fumble	DET 23	5	23	Q3 2:21	3	R. Tonyan: 22-yard pass from A. Rodgers	35	1
								A. Jones: 11-yard pass from A. Rodgers Q4: A. Jones: 1-yard run		
09/26	at San Francisco	Kickoff	GB 25	8	39	Q1 4:54	2	M. Crosby: 54-yard FG	3	-
		Punt	GB 20	7	80	Q1 4:06	4	D. Adams: 1-yard pass from A.	10	
		Punt	GB 13	9	87	Q2 3:46	4	Rodgers	17	
		Punt	GB 14	10	86	Q3 5:57	5	A. Jones: 3-yard run	24	1
		Fumble	SF 38	5	18	Q4 2:19	1	Q4: M. Valdes-Scantling: 12-yard	27	2
		Kickoff	GB 25	6	42	Q4 0:37	2	pass from A. Rodgers	30	2
		1401011	ub 20	Ü		u 1 0.01	-	M. Crosby: 38-yard FG M. Crosby: 51-yard FG	00	_
0/03	Pittsburgh	Punt	GB 36	13	64	Q1 4:51	5	Q2: A. Rodgers: 4-yard run	7	
0/00	i ittoburgii	Fumble	PIT 23	4	23	Q2 1:33	1	R. Cobb: 23-yard pass from A.	14	
		Kickoff	GB 16	13	23 76	Q2 5:36	5	Rodgers	17	1
		Kickoff	GB 25	12	76 64	Q3 5:29	4	M. Crosby: 26-yard FG	20	1
		Punt	PIT 40	4	40		3		27	1
		Pulli	P11 40	4	40	Q3 2:15	3	M. Crosby: 29-yard FG R. Cobb: 1-yard pass from A. Rodgers	21	
0/10	at Cincinnati	Kickoff	GB 25	7	75	Q1 4:26	4	Q2: A. Dillon: 12-yard pass from A.	6	
0/10	at GiliGilliati	Punt	GB 38	6	36	Q2 2:20	2	Rodgers	9	
		Punt	GB 19	9	81	Q2 4:48	4	M. Crosby: 44-yard FG	16	
		Interception	GB 18	12	56	Q3 7:38	3		19	1
								D. Adams: 5-yard pass from A.	22	1
		Punt	GB 15	7 6	81	Q3 3:48	2	Rodgers	25	2
		Missed FG	GB 39	ь	29	OT 2:19	'	M. Crosby: 44-yard FG Q4: M. Crosby: 22-yard FG M. Crosby: 49-yard FG	25	2
10/17	at Chicago					-				-
10/24	Washington									-
10/28	at Arizona									-
11/07	at Kansas City					-				-
11/14	Seattle					-				_
11/21	at Minnesota									-
11/28	L.A. Rams									-
12/12	Chicago									
12/19	at Baltimore									_
12/25	Cleveland									-
01/02	Minnesota									-
01/09	at Detroit									-
	AVG			8.2	58.6 4	1:02	3.4			

# DRIVE CHARTS - OPENING DRIVES

						202	1 RE	GULAF	R SEAS	ON							
					PACK	(ERS							0PP0	NENT			
			FIRS	T HALF			SECO	ID HAL	F		FIRS	T HALF			SECO	ID HAL	F
DATE	OPPONENT	PLAYS	YDS	TIME	RESULT	PLAYS	YDS	TIME	RESULT	PLAYS	YDS	TIME	RESULT	PLAYS	YDS	TIME	RESULT
09/12	at New Orleans	7	13	3:51	Punt	10	66	5:30	INT	9	49	4:00	FG	6	10	3:19	Punt
09/20	Detroit	11	75	6:51	TD	8	87	4:34	TD	7	75	4:24	TD	8	50	4:33	Downs
09/26	at San Francisco	8	39	4:54	FG	3	8	1:43	Punt	5	16	2:41	Punt	13	83	7:19	TD
10/03							64	5:29	FG	8	75	4:56	TD	5	12	2:30	Punt
10/10	10 at Cincinnati 6 33 3:02 Pur						56	7:38	FG	3	9	2:19	Punt	3	32	1:37	INT
10/17	at Chicago																
10/24	Washington																
10/28	at Arizona																
11/07	at Kansas City																
11/14	Seattle																
11/21	at Minnesota																
11/28	L.A. Rams																
12/12	1/12 Chicago																
12/19	at Baltimore	Itimore															
12/25	Cleveland																
01/02	Minnesota																
01/09	at Detroit																

## **DRIVE EFFICIENCY - GAME-BY-GAME**

			2021	REGULAI	R SEASON	GREEN B	AY PACKE	RS DRIVE	S ENDED	ВҮ				
				Lucin		(THROUG								
DATE	TEAMS	DRIVES	3/0UT	TD	FGA	FGM	PNT	DWN	TRN	SAF	CLK	POINTS	PTS/DRV	EFF
9/12	Green Bay	9	3	0	1	1	4	1	3	0	0	3	0.33	0.111
	at New Orleans	9	2	5	1	1	2	0	0	0	1	38	4.22	0.667
9/20	Green Bay	10	4	5	0	0	3	0	0	0	2	35	3.50	0.500
	Detroit	9	1	2	1	1	2	2	2	0	0	17	1.89	0.333
9/26	Green Bay	10	2	3	3	3	3	1	0	0	0	30	3.00	0.600
	at San Francisco	10	3	4	0	0	4	0	2	0	0	28	2.80	0.400
10/3	Green Bay	11	2	3	2	2	3	1	1	0	1	27	2.45	0.455
	Pittsburgh	11	3	2	1	1	3	2	2	0	0	17	1.55	0.273
10/10	Green Bay	13	3	2	7	4	2	0	1	0	1	25	1.92	0.462
	at Cincinnati	12	5	3	2	0	5	0	2	0	0	22	1.83	0.250
10/17	Green Bay													
	at Chicago													
10/24	Green Bay													
	Washington													
10/28	Green Bay													
	at Arizona													
11/7	Green Bay													
	at Kansas City													
11/14	Green Bay													
	Seattle													
11/21	Green Bay													
	at Minnesota													
11/28	Green Bay													
	L.A. Rams													
12/12	Green Bay													
	Chicago													
12/19	Green Bay													
	at Baltimore													
12/25	Green Bay													
	Cleveland													
1/2	Green Bay													
	Minnesota													
1/9	Green Bay													
	at Detroit													
TOTALS	PACKERS	53	14	13	13	10	15	3	5	0	4	120	2.26	0.434
	OPPONENTS	51	14	16	5	3	16	4	8	0	1	122	2.39	0.373

### YARDS GAINED BY DOWN

Orleans Orlean																										
1ST DOWN							PAC	KERS	2021	1 REG	ULAR	SEA	SON Y	ARDS	GAIN	ED BY	OOW	N								
Date   Opponent								PACK	ERS										- (	OPPO						
09/12 at New Orleans			18			2N	D DO	WN	3F	RD DO	WN													41	H DO	WN
Orleans Orlean			Att									Att												Att		Avg
09/26 at San Francisco	09/12		22	87	4.0	17	98	5.8	10	39	3.9	3	5	1.7	26	122	4.7	22	153	7.0	10	34	3.4	2	13	6.5
Francisco   10/03   Pittsburgh   31   134   4.3   25   150   6.0   15   83   5.5   1   0   0.0   25   111   4.4   20   121   6.1   11   49   4.5   2   1   0   10/10   at Cincinnati   32   272   8.5   20   112   5.6   11   82   7.5   0   0   0.0   27   104   3.9   22   179   8.1   14   77   5.5   3   7   2   10/17   at Chicago	09/20	Detroit	29	110	3.8	23	130	5.7	9	83	9.2	0	0	0.0	26	147	5.7	19	134	7.1	9	63	7.0	2	0	0.0
10/10 at Cincinnati 32 272 8.5 20 112 5.6 11 82 7.5 0 0 0 0.0 27 104 3.9 22 179 8.1 14 77 5.5 3 7 2 10/17 at Chicago	09/26		28	156	5.6	19	100	5.3	11	97	8.8	1	0	0.0	32	128	4.0	22	88	4.0	11	82	7.5	0	0	0.0
10/17 at Chicago	10/03	Pittsburgh	31	134	4.3	25	150	6.0	15	83	5.5	1	0	0.0	25	111	4.4	20	121	6.1	11	49	4.5	2	1	0.5
10/24 Washington	10/10	at Cincinnati	32	272	8.5	20	112	5.6	11	82	7.5	0	0	0.0	27	104	3.9	22	179	8.1	14	77	5.5	3	7	2.3
10/28 at Arizona	10/17	at Chicago																								
11/07 at Kansas	10/24	Washington																								
City	10/28	at Arizona																								
11/21 at Minnesota                                                                                                                     -	11/07																									
11/28 L.A. Rams	11/14	Seattle					-															-			-	
12/12 Chicago	11/21	at Minnesota		-																		-				
12/19 at Baltimore	11/28	L.A. Rams																								
12/25 Cleveland	12/12	Chicago		-						-			-			-			-			-			-	
01/02 Minnesota	12/19	at Baltimore																								
01/09 at Detroit	12/25	Cleveland		-									-									-				
	01/02	Minnesota																				-				
TOTALS 142 759 5.3 104 590 5.7 56 384 6.9 5 5 1.0 136 612 4.5 105 675 6.4 55 305 5.5 9 21 2	01/09	at Detroit																				-				
		TOTALS	142	759	5.3	104	590	5.7	56	384	6.9	5	5	1.0	136	612	4.5	105	675	6.4	55	305	5.5	9	21	2.3

# THIRD-DOWN EFFICIENCY

			PACKE	RS 2021 RE			D-DOWN EF	FICIENCY				
						CKERS						
Date	Opponent	3rd & 1	3rd & 2	3rd & 3	3rd & 4	3rd & 5	3rd & 6	3rd & 7	3rd & 8	3rd & 9	3rd & 10+	Total
09/12	at New Orleans	0/0	0/0	0/1	0/0	0/1	0/0	1/4	0/0	0/2	0/2	1 / 10
09/20	Detroit	1/1	0/1	0/0	0/0	0/1	1/1	1/1	0/0	0/0	2/4	5/9
09/26	at San Francisco	0/0	0/1	2/2	1/3	0/0	1/1	0/0	0/1	0/0	1/3	5 / 11
10/03	Pittsburgh	3/3	0/0	1/2	1/3	0/0	1/1	1/1	0/0	1/2	1/3	9 / 15
10/10	at Cincinnati	0/0	0/0	1/1	1/2	0/0	1/1	0/1	0/0	0/1	1/5	4 / 11
10/17	at Chicago											
10/24	Washington											
10/28	at Arizona											
11/07	at Kansas City											
11/14	Seattle											
11/21	at Minnesota											
11/28	L.A. Rams											
12/12	Chicago											
12/19	at Baltimore											
12/25	Cleveland											
01/02	Minnesota											
01/09	at Detroit											
	TOTALS	4/4	0/2	4/6	3/8	0/2	4/4	3/7	0/1	1/5	5 / 17	24 / 56
		100.0%	0.0%	66.7%	37.5%	0.0%	100.0%	42.9%	0.0%	20.0%	29.4%	42.9%
		3RD &	1-3: 8 / 12 =	= 66.7%	3RD &	4-6: 7 / 14 =	= 50.0%	3R	D & 7-10+:	9/30 = 30	.0%	

OPPONENT 2021 REGULAR SEASON THIRD-DOWN EFFICIENCY												
						ONENT						
Date	Opponent	3rd & 1	3rd & 2	3rd & 3	3rd & 4	3rd & 5	3rd & 6	3rd & 7	3rd & 8	3rd & 9	3rd & 10+	Total
09/12	at New Orleans	2/2	1/2	0/0	0/0	0/0	0/0	0/1	2/2	0/0	0/3	5 / 10
09/20	Detroit	3/3	0/0	1/3	0/0	0/0	0/0	0/0	0/1	0/2	0/0	4/9
09/26	at San Francisco	2/4	0/0	0/1	1/1	0/0	0/1	0/0	1/1	1/1	2/2	7 / 11
10/03	Pittsburgh	1/1	1/1	1/1	1/3	0/2	0/1	0/0	0/1	0/0	0/1	4 / 11
10/10	at Cincinnati	0/2	2/4	0/1	1/2	0/1	2/2	0/0	0/0	0/0	0/2	5 / 14
10/17	at Chicago											
10/24	Washington											
10/28	at Arizona											
11/07	at Kansas City											
11/14	Seattle											
11/21	at Minnesota											
11/28	L.A. Rams											
12/12	Chicago											
12/19	at Baltimore											
12/25	Cleveland											
01/02	Minnesota											
01/09	at Detroit											
	TOTALS	8 / 12	4/7	2/6	3/6	0/3	2/4	0/1	3/5	1/3	2/8	25 / 55
		66.7%	57.1%	33.3%	50.0%	0.0%	50.0%	0.0%	60.0%	33.3%	25.0%	45.5%
		3RD & 1	-3: 14 / 25	= 56.0%	3RD &	4-6: 5 / 13 =	: 38.5%	3R	3%			

# FOURTH-DOWN EFFICIENCY

				2021 RF	GIII AR SE	ASON FOUR	RTH-DOWN	FEEICIEN	:Y				
				PACE		10011 1 001	50			OPPO	NENT		
Date	Opponent	4th & 1	4th & 2	4th & 3	4th & 4	4th & 5+	Total	4th & 1	4th & 2	4th & 3	4th & 4	4th & 5+	Total
09/12	at New Orleans	2/3	0/0	0/0	0/0	0/0	2/3	1/1	0/0	0/0	0/0	1/1	2/2
09/20	Detroit	0/0	0/0	0/0	0/0	0/0	0/0	0/1	0/0	0/1	0/0	0/0	0/2
09/26	at San Francisco	0/1	0/0	0/0	0/0	0/0	0/1	0/0	0/0	0/0	0/0	0/0	0/0
10/03	Pittsburgh	0/0	0/0	0/0	0/1	0/0	0/1	0/0	0/0	0/0	0/1	0/1	0/2
10/10	at Cincinnati	0/0	0/0	0/0	0/0	0/0	0/0	0/0	1/1	1/1	0/0	0/0	2/2
10/17	at Chicago												
10/24	Washington												
10/28	at Arizona						-						
11/07	at Kansas City												
11/14	Seattle												
11/21	at Minnesota						-	-					
11/28	L.A. Rams												
12/12	Chicago												
12/19	at Baltimore												
12/25	Cleveland												
01/02	Minnesota												
01/09	at Detroit							-					
	TOTALS	2/4	0/0	0/0	0/1	0/0	2/5	1/2	1/1	1/2	0/1	1/2	4/8
		50.0%	0.0%	0.0%	0.0%	0.0%	40.0%	50.0%	100.0%	50.0%	0.0%	50.0%	50.0%

# **INSIDE THE 20**

DATE	OPPONENT	OFFENSE	DEFENSE
09/12	at New Orleans	Interception	TD - Pass
		Fumble	TD - Pass
			TD - Pass
			TD - Pass
09/20	Detroit	TD - Pass	TD - Pass
		TD - Pass	TD - Pass
		TD - Pass	
		TD - Run	
09/26	at San Francisco	FG - 54 yards	TD - Run
		TD - Pass	TD - Pass TD - Run
		Downs TD - Run	TD - Pass
		TD - Ruii TD - Pass	TD - Pass
10/03	Dittohuseh	TD - Run	TD - Run
10/03	Pittsburgh	FG - 26 yards	ID-Null
		FG - 29 yards	
		TD - Pass	
10/10	at Cincinnati	TD - Pass	TD - Pass
		TD - Pass	TD - Run
		FG - 22 yards	
		Missed FG	
		Missed FG	
10/17	at Chicago		
10/24	Washington		
10/28	at Arizona		
11/07	at Kansas City		
11/14	Seattle		
11/21	at Minnesota		
11/28	L.A. Rams		
12/12	Chicago		
12/19	at Baltimore		
12/25	Cleveland		
01/02	Minnesota		
01/09	at Detroit		

	OFFENSE	DEFENSE
Inside the 20	20	13
Scores	15	13
Touchdowns	11	13
Field Goals	4	0
Total Points in 20	88	92
Fumbles	1	0
Interceptions	1	0
Missed Field Goals	2	0
Lost on Downs	1	0
End of Half/Game	0	0
TDs Outside	2	3
Red-Zone Percentage	55.0	100.0

# **GOAL-TO-GO SITUATIONS**

DATE	OPPONENT	OFFENSE	DEFENSE
09/12	at New Orleans	Fumble	TD - Pass
			TD - Pass
			TD - Pass
09/20	Detroit	TD - Pass	TD - Pass
		TD - Pass	TD - Pass
		TD - Run	
09/26	at San Francisco	TD - Pass	TD - Run
		TD - Run	TD - Pass
			TD - Run
10/03	Pittsburgh	TD - Run	TD - Run
		Field Goal - 29 yards	
		TD - Pass	
10/10	at Cincinnati	Field Goal - 22 yards	TD - Pass
10/17	at Chicago		
10/24	Washington		
10/28	at Arizona		
11/07	at Kansas City		
11/14	Seattle		
11/21	at Minnesota		
11/28	L.A. Rams		
12/12	Chicago		
12/19	at Baltimore		
12/25	Cleveland		
01/02	Minnesota		
01/09	at Detroit		

	OFFENSE	DEFENSE
Goal-To-Go Situations	10	10
Scores	9	10
Touchdowns	7	10
Field Goals	2	0
Total Points	55	70
Fumbles	1	0
Interceptions	0	0
Missed Field Goals	0	0
Lost on Downs	0	0
End of Half/Game	0	0
Goal-to-Go Percentage	70.0	100.0

# **BIG PLAYS OF 20+ YARDS**

DATE	OPPONENT	QTR	PACKERS PLAYER	RUN	PASS	DOWN	RESULT	QTR	OPP. PLAYER	RUN	PASS	DOWN	RESULT
09/12	at New Orleans	2	Aaron Rodgers -> Davante Adams		31	1-10-GB 48	FG	4	Jameis Winston -> Deonte Harris		55t	2-10-NO 45	TD
		4	Jordan Love -> Randall Cobb		32	2-9-GB 38	FUM						
09/20	Detroit	3	Aaron Rodgers -> Davante Adams		50	3-12-GB 24	TD	1	Jared Goff -> Quintez Cephus		46	3-1-DET 34	TD
		3	Aaron Rodgers -> Robert Tonyan		22t	3-6-DET 22	TD	2	Jared Goff -> T.J. Hockenson		20	2-8-GB 45	FG
		3	Aaron Rodgers -> Davante Adams		22	2-5-DET 33	TD	4	Jared Goff run	26		2-10-DET 19	INT
								4	Jared Goff -> Trinity Benson		24	1-10-DET 21	Downs
09/26	at San	1	Aaron Rodgers -> Allen Lazard		42	3-3-GB 32	FG	4	Jimmy Garoppolo -> George Kittle		39	3-10-SF 25	TD
	Francisco	1	Aaron Rodgers -> Marquez Valdes-Scantling		47	2-8-GB 34	TD						
		4	Aaron Rodgers -> Davante Adams		25	1-10-GB 25	FG						
10/03	Pittsburgh	1	Aaron Rodgers -> Davante Adams		21	2-7-GB 38	Punt	1	Ben Roethlisberger -> Diontae Johnson		45t	3-4-GB 45	TD
		2	Aaron Rodgers -> Randall Cobb		23t	3-10-PIT 23	TD	4	Ben Roethlisberger -> James Washington		30	2-10-GB 39	TD
		3	Aaron Rodgers -> Randall Cobb		25	3-7-GB 28	FG						
		3	Aaron Rodgers -> Aaron Jones		26	2-10-PIT 37	FG						
		3	AJ Dillon run	25		2-7-PIT 26	TD						
		3	Aaron Rodgers -> Allen Lazard		28	1-10-GB 33	FUM						
10/10	at Cincinnati	2	Aaron Rodgers -> Davante Adams		34	3-12-GB 40	TD	2	Joe Burrow -> Ja'Marr Chase		70t	2-5-CIN 30	TD
		2	Aaron Rodgers -> Davante Adams		24	1-10-CIN 49	FG	3	Joe Burrow -> Ja'Marr Chase		28	2-6-CIN 27	INT
		2	Aaron Rodgers -> AJ Dillon		24	2-7-GB 41	TD	5	Joe Burrow -> Ja'Marr Chase		21	3-2-CIN 38	Miss FG
		2	Aaron Rodgers -> Davante Adams		22	2-10-CIN 35	TD						
		4	Aaron Rodgers -> Davante Adams		59	1-10-GB 35	FG						
		4	Aaron Jones run	57		1-10-GB 25	Miss FG						
		4	Aaron Rodgers -> Davante Adams		20	1-10-GB 47	Miss FG						
		5	Aaron Rodgers -> Marcedes Lewis		20	2-10-GB 39	FG						
10/17	at Chicago		-										
10/24	Washington												
10/28	at Arizona		-		-				-				-
11/07	at Kansas City				-								
11/14	Seattle		-			-			-				-
11/21	at Minnesota				-	-			**			-	-
11/28	L.A. Rams		-					-	-				
12/12	Chicago				_	-			-				
12/12	at Baltimore										-		
					-			-					-
12/25	Cleveland												
01/02	Minnesota		**						**				
01/09	at Detroit												

TOTALS 22 - 679 (30.9), 2 TDS (2 RUNS, 0 TDS, 20 PASSES, 2 TDS) 11 - 404 (36.7), 3 TDS (1 RUN, 0 TDS, 10 PASSES, 3 TDS)

# BIG PLAYS: RUSH 10+, RECEPTIONS 20+, RETURNS 30+

			RUSHES	_			RECEPTIONS				RETURNS		
DATE	OPPONENT	GAIN	PLAYER	QTR	RESULT	GAIN	PLAYER	QTR		GAIN	PLAYER	QTR	RESULT
09/12	at New Orleans					31	Davante Adams	2	FG				
						32	Randall Cobb	4	Fumble				
09/20	Detroit					50	Davante Adams	3'	TD	41	Kylin Hill (KR)	2	TD
						22t	Robert Tonyan	3'	TD				
						22	Davante Adams	3	TD				
09/26	at San Francisco	10	Aaron Jones	2	Downs	42	Allen Lazard	1	FG	30	Jaire Alexander (INT)	2	INT
		12	Aaron Jones	3	TD	47	Marquez Valdes-Scantling	1	TD				
		12	Aaron Jones	4	FG	25	Davante Adams	4	FG				
10/03	Pittsburgh	15	Aaron Jones	2	FG	21	Davante Adams	1	Punt				
		25	AJ Dillon	3	TD	23t	Randall Cobb	2	TD				
						25	Randall Cobb	3'	FG				
						26	Aaron Jones	3'	FG				
						28	Allen Lazard	3	Fumble				
10/10	at Cincinnati	14	Aaron Jones	1'	Punt	34	Davante Adams	2	TD				
		11	Aaron Jones	1"	Punt	24	Davante Adams	2	FG				
		17	AJ Dillon	3	FG	24	AJ Dillon	2'	TD				
		57	Aaron Jones	4	Miss FG	22	Davante Adams	2'	TD				
						59	Davante Adams	4	FG				
						20	Davante Adams	4	Miss FG				
						20	Marcedes Lewis	5	FG				
10/17	at Chicago												
10/24	Washington												
10/28	at Arizona												
11/07	at Kansas City												
11/14	Seattle	T											
11/21	at Minnesota												
11/28	L.A. Rams										_		
12/12	Chicago		_								_		
12/12	at Baltimore		<u></u>				<u></u>				_		
12/19	Cleveland		-										
01/02	Minnesota	-	-	_		_	-	-		_	-	_	
01/09	at Detroit												

<sup>-</sup> result within the same drive

# **BIG-YARDAGE GAMES**

		2021 REGULAR SEASON BIG-YARDA	AGE GAMES				
		100-YARD PASS RECEIVER	RS				
DATE	OPPONENT	PLAYER	REC.	YDS.	AVG.	LG	TD
9/20	vs. Detroit	Davante Adams	8	121	15.1	50	0
9/26	at San Francisco	Davante Adams	12	132	11.0	25	1
10/10	at Cincinnati	Davante Adams	11	206	18.7	59	1

DATE	OPPONENT	PLAYER	REC.	YDS.	AVG.	LG	TD
9/20	vs. Detroit	Davante Adams	8	121	15.1	50	0
9/26	at San Francisco	Davante Adams	12	132	11.0	25	1
10/10	at Cincinnati	Davante Adams	11	206	18.7	59	1
		100-YARD RUSHERS					
DATE	OPPONENT	PLAYER	ATT.	YDS.	AVG.	LG	TD
10/10	at Cincinnati	Aaron Jones	14	103	7.4	57	0

		300-YARD PASSERS					
DATE	OPPONENT	PLAYER	ATT.	YDS.	COMP.	LG	TD
10/10	at Cincinnati	Aaron Rodgers	39	344	27	59	2

		2021 OPPONENTS BIG-YARDAGE (	GAMES				
		100-YARD PASS RECEIVERS	3				
DATE	OPPONENT	PLAYER	REC.	YDS.	AVG.	LG	TD
10/10	at Cincinnati	Ja'Marr Chase	6	159	26.5	70t	1

# **COMPLETIONS BY DISTANCE**

				2021 REG	ULAR SEA	SON			
Date	Opponent	Quarterback	Loss	0-9	10-19	20-29	30-39	40-49	50+
09/12	at New Orleans	Love		3	1		1		
09/12	at New Orleans	Rodgers		11	3		1		
09/20	Detroit	Rodgers		11 (2)	8 (1)	2 (1)			1
09/26	at San Francisco	Rodgers	1	11 (1)	8 (1)	1		2	
10/03	Pittsburgh	Rodgers	1	8 (1)	6	4 (1)	1		
10/10	at Cincinnati	Rodgers	2	11 (1)	7 (1)	5	1		1
10/17	at Chicago								
10/24	Washington								
10/28	at Arizona								
11/07	at Kansas City								
11/14	Seattle								
11/21	at Minnesota								
11/28	L.A. Rams								
12/12	Chicago								
12/19	at Baltimore								
12/25	Cleveland								
01/02	Minnesota								
01/09	at Detroit								
	PLAYER TOTALS	Love		3	1		1		
		Rodgers	4	52 (5)	32 (3)	12 (2)	3	2	2
		TEAM TOTALS	4	55 (5)	33 (3)	12 (2)	4	2	2

# WEEKLY INDIVIDUAL STATISTICAL LEADERS

				2021 REGULA	R SI	ASON GR	EEN	BAY PACKE	RS WE	EK-BY-WEE	K LI	EADERS (THROUGH WEE	(5)			
		SCORIN	G	PASSING YARD	S	CARRIE	S	RUSHING	YARDS	RECEPTIO	NS	RECEIVING YARDS	TACKLES	SOLO TACKLES	SACKS	;
DATE	OPPONENT	PLAYER	NO.	PLAYER	NO.	PLAYER	NO.	PLAYER	NO.	PLAYER	NO.	PLAYER NO.	PLAYER NO	PLAYER NO	PLAYER	NO.
09/12	at Saints	M. Crosby	3	A. Rodgers		A. Jones K. Hill	5	A. Dillon	19	D. Adams	5	D. Adams 56	A. Amos 9	A. Amos 7 K. Barnes	-	
09/20	Lions	A. Jones	24	A. Rodgers	255	A. Jones	17	A. Jones	67	D. Adams	8	D. Adams 121	D. Campbell 13	D. Campbell 10	-	Т
09/26	at 49ers	M. Crosby	12	A. Rodgers	261	A. Jones	19	A. Jones	82	D. Adams	12	D. Adams 132	D. Campbell 11	D. Savage 6	P. Smith K. Clark	1.0
10/03	Steelers	R. Cobb	12	A. Rodgers		A. Jones A. Dillon	15	A. Dillon	81	D. Adams	6	R. Cobb 69	D. Campbell 9	E. Stokes 8	R. Gary K. Keke	1.0
10/10	at Bengals	M. Crosby	13	A. Rodgers	344	A. Jones	14	A. Jones	103	D. Adams	11	D. Adams 206	A. Amos 8 D. Campbell	A. Amos 6	K. Barnes P. Smith	1.0
10/17	at Bears													-		
10/24	Washington															
10/28	at Cardinals															
11/07	at Chiefs															
11/14	Seahawks													-		Т
11/21	at Vikings											-		-	-	
11/28	Rams					-								-	-	Т
12/12	Bears					-								-	-	
12/19	at Ravens					-								-	-	Т
12/25	Browns											-		-	-	
01/02	Vikings			-								-		-	-	
01/09	at Lions											-			-	
MOST TIM		M. CROSBY	3	A. RODGERS	5	A. JONES	5	A. JONES	3	D. ADAMS	5	D. ADAMS 4	D. CAMPBELL 4	A. AMOS 2	P. SMITH	2

								OF	PONE	NTS									
		SCORING		PASSING YA	RDS	CARRIE	S	RUSHING Y	ARDS	RECEPTION	S	RECEIVING YA	RDS	TACKLES		SOLO TACKL	ES	SACKS	
DATE	OPPONENT	PLAYER	NO.	PLAYER	NO.	PLAYER	NO.	PLAYER	NO.	PLAYER	NO.	PLAYER	NO.	PLAYER	NO	PLAYER	NO	PLAYER	NO.
09/12	at Saints	J. Johnson	12	J. Winston	148	A. Kamara	20	A. Kamara		A. Kamara J. Johnson A. Trautman	3	D. Harris	72	Z. Baun	5	Z. Baun	5	M. Davenport T. Kpassagnor	
09/20	Lions	T. Hockenson Q. Cephus	6	J. Goff	246	D. Swift	8	J. Goff	46	T. Hockenson	8	T. Hockenson	66	A. Anzalone	10	A. Anzalone	8	M. Brockers C. Harris	1.0
09/26	at 49ers	T. Sermon T. Lance K. Juszczyk B. Aiyuk	6	J. Garoppolo	257	T. Sermon	10	T. Sermon	31	G. Kittle	7	G. Kittle	92	A. Al-Shaair	10	A. Al-Shaair F. Warner E. Moseley	5	A. Armstead	1.0
10/03	Steelers	N. Harris D. Johnson		B. Roethlisberge		N. Harris	15	N. Harris	62	D. Johnson	9	D. Johnson	92	M. Fitzpatrick C. Heyward J. Schobert	8	M. Fitzpatrick T. Edmunds	6	T. Watt	2.0
10/10	at Bengals	J. Mixon S. Perine J. Chase	6	J. Burrow	281	S. Perine	11	S. Perine	59	J. Chase	6	J. Chase	159	J. Bates III V. Bell	9	J. Bates III V. Bell	8	T. Hendrickson	2.0
10/17	at Bears							-				-				-			
10/24	Washington	-						-				-				-			
10/28	at Cardinals							-				-				-		-	
11/07	at Chiefs											-				-		-	
11/14	Seahawks											-				-			
11/21	at Vikings											-				-			
11/28	Rams															-			
12/12	Bears											-				-		-	
12/19	at Ravens											-				-			
12/25	Browns	-										-				-			
01/02	Vikings	-										-				-			
01/09	at Lions											-				-			

# TURNOVER CHART

		2021 REGULAR SEASON - DEFENSIVE TAKEAWAYS				
DATE	OPPONENT	TAKEAWAY	QTR.	SCORE	YD-LINE	RESULT
09/12	at New Orleans	None				
09/20	Detroit	K. Barnes FR (J. Goff fumble) D. Campbell INT (J. Goff)	3 4	28-17 35-17	DET-23 GB-43	TD Punt
09/26	at San Francisco	J. Alexander INT (J. Garoppolo) D. Campbell FR (J. Garoppolo fumble)	2 4	10-0 24-21	GB-38 SF-41	Downs FG
10/03	Pittsburgh	K. Clark FR (K. Keke FF) E. Stokes INT (B. Roethlisberger)	2	7-7 27-17	PIT-23 GB-42	TD EOG
10/10	at Cincinnati	A. Amos INT (J. Burrow) D. Campbell INT (J. Burrow)	3 5	16-14 22-22	GB-18 CIN-30	FG Missed FG
10/17	at Chicago					
10/24	Washington					
10/28	at Arizona					
11/07	at Kansas City	-				
11/14	Seattle					
11/21	at Minnesota	-				
11/28	L.A. Rams					
12/12	Chicago					
12/19	at Baltimore					
12/25	Cleveland					
01/02	Minnesota					
01/09	at Detroit	-				

		2021 REGULAR SEASON - OFFENSIVE GIVEAWAYS				
DATE	OPPONENT	TAKEAWAY	QTR.	SCORE	YD-LINE	RESULT
09/12	at New Orleans	A. Rodgers INT (P. Adebo) A. Rodgers INT (M. Williams) J. Love fumble (T. Kpassagnon FF; K. Elliss FR)	3 3 4	3-17 3-17 3-38	NO-7 NO-35 NO-2	Punt TD EOG
09/20	Detroit	None				
09/26	at San Francisco	None				
10/03	Pittsburgh	A. Jones fumble (C. Wormley FF; T. Watt FR)	3	27-10	PIT-35	Punt
10/10	at Cincinnati	A. Rodgers INT (C. Awuzie)	1	0-0	CIN-16	Punt
10/17	at Chicago	-				
10/24	Washington					
10/28	at Arizona	-				
11/07	at Kansas City					
11/14	Seattle					
11/21	at Minnesota	-				
11/28	L.A. Rams					
12/12	Chicago					
12/19	at Baltimore	-				
12/25	Cleveland					
01/02	Minnesota					
01/09	at Detroit					

	2021 REGULAR SEASON - TURNOVERS									
Offense:	rse: 5 Giveaways 7 Points (1 TD, 0 FG)									
Defense:	8 Takeaways 20 Points (2 TD, 2 FG)	+3 (8 takes, 5 gives)								
Special Teams:	0 Giveaways 0 Points (0 TD, 0 FG)	Points Off Turnovers Ratio								
	0 Takeaways 0 Points (0 TD, 0 FG)	+13 (20 scored, 7 allowed)								

# TAKEAWAY/GIVEAWAY CHART

		GB +/-	GB	POINTS OFF	GB	POINTS OFF	POINTS OFF
DATE	OPPONENT	RATIO	TAKES	TAKES	GIVES	GIVES	TO RATIO
09/12	at New Orleans	-3	0 (0 FUM, 0 INT)	0	3 (1 FUM, 2 INT)	7	-7
09/20	Detroit	+2	2 (1 FUM, 1 INT)	7	0 (0 FUM, 0 INT)	0	+7
09/26	at San Francisco	+2	2 (1 FUM, 1 INT)	3	0 (0 FUM, 0 INT)	0	+3
10/03	Pittsburgh	+1	2 (1 FUM, 1 INT)	7	1 (1 FUM, 0 INT)	0	+7
10/10	at Cincinnati	+1	2 (0 FUM, 2 INT)	3	1 (0 FUM, 1 INT)	0	+3
10/17	at Chicago						
10/24	Washington						
10/28	at Arizona						
11/07	at Kansas City						
11/14	Seattle						
11/21	at Minnesota						
11/28	L.A. Rams						
12/12	Chicago						
12/19	at Baltimore						
12/25	Cleveland						
01/02	Minnesota						
01/09	at Detroit						
	TOTALS	+3	8 (3 FUM 5 INT)	20	5 (2 FIIM 3 INT)	7	+13

# TEAM HIGHS AND LOWS

		2021 RE	GULAR SEASON GREEN BAY PACKERS OFFENSIVE HIGHS AN	D LOWS		
			(THROUGH WEEK 5)			
HIGH	9/20	OPPONENT vs. Detroit	CATEGORY Points	OPPONENT at New Orleans	9/12	LOW 3
35 17	10/3	vs. Pittsburgh	Points in a Quarter	at New Orleans	9/12	0
.,	10/0	vo. i ittoburgii	r omis in a quarter	at San Francisco	9/26	"
				vs. Pittsburgh	10/3	
				at Cincinnati	10/10	
21	9/20	vs. Detroit	Points in a Half	at New Orleans	9/12	0
5	9/20	vs. Detroit	Total Touchdowns	at New Orleans	9/12	0
72 466	10/3	vs. Pittsburgh	Total Plays	at New Orleans at New Orleans	9/12 9/12	52 229
466 25	9/20	at Cincinnati vs. Detroit	Total Net Yards Total First Downs	at New Orleans	9/12	14
9	10/3	vs. Pittsburgh	First Downs Rushing	at New Orleans	9/12	2
16	9/20	vs. Detroit	First Downs Passing	at New Orleans	9/12	9
4	9/20	vs. Detroit	First-Down Penalties	vs. Pittsburgh	10/3	1
				at Cincinnati	10/10	
60.0%	10/3	vs. Pittsburgh	Third-Down Efficiency	at New Orleans	9/12	10.0%
7.4	10/10	at Cincinnati	Average Yards Per Play	at New Orleans	9/12	4.4
133 33	10/10	at Cincinnati vs. Pittsburgh	Total Net Yards Rushing Rushing Attempts	at New Orleans at New Orleans	9/12 9/12	43 15
6	10/3	at Cincinnati	Rushing Average Yards	at New Orleans	9/12	2.9
1	9/20	vs. Detroit	Rushing Touchdowns	at New Orleans	9/12	0
	0,20	10. 5001.	·	at Cincinnati	10/10	-
333	10/10	at Cincinnati	Total Net Yards Passing	at New Orleans	9/12	186
39	10/10	at Cincinnati	Passing Attempts	vs. Detroit	9/20	27
27	10/10	at Cincinnati	Passing Completions	at New Orleans	9/12	20
4	9/20	vs. Detroit	Dessing Touchdowns	vs. Pittsburgh at New Orleans	10/3 9/12	0
8.1	10/10	at Cincinnati	Passing Touchdowns Passing Yards Average	at New Orleans	9/12	0
2	9/12	at New Orleans	Passes Thrown for Interception	vs. Detroit	9/20	5
_	0,12	at non onouno	1 dood 1 mount for microophon	at San Francisco	9/26	-
				vs. Pittsburgh	10/3	
3	9/20	vs. Detroit	Times Sacked	at San Francisco	9/26	1
3	9/20	vs. Detroit	QB Sacks	at San Francisco	9/26	1
28 4	9/20 9/12	vs. Detroit at New Orleans	Sack Yards Lost Total Punts	at San Francisco	9/26	8 2
176	9/12	at New Orleans	Total Punt Yards	at Cincinnati at Cincinnati	10/10	67
54.7	9/26	at San Francisco	Punt Gross Average Yards	at Cincinnati	10/10	33.5
47	9/26	at San Francisco	Punt Net Average Yards	at Cincinnati	10/10	32.5
2	10/10	at Cincinnati	Punt Returns	at New Orleans	9/12	1
				vs. Detroit	9/20	
				at San Francisco	9/26	
17	9/12	at New Orleans	Punt Return Yards	vs. Pittsburgh vs. Pittsburgh	10/3 10/3	0
17.0	9/12	at New Orleans	Punt Return Yards Average	vs. Pittsburgh	10/3	0.0
3	10/3	vs. Pittsburgh	Kickoff Returns	at San Francisco	9/26	1
-		g		at Cincinnati	10/10	
60	9/20	vs. Detroit	Kickoff Return Yards	at Cincinnati	10/10	16
7	9/26	at San Francisco	Total Penalties	at Cincinnati	10/10	2
87	9/26	at San Francisco	Penalty Yards	at Cincinnati	10/10	10
1	9/12	at New Orleans	Total Fumbles	vs. Detroit at Cincinnati	9/20 10/10	0
1	9/12	at New Orleans	Fumbles Lost	vs. Detroit	9/20	0
'	3/12	at 14047 Officalis	i umbiga Luat	at San Francisco	9/26	] "
				at Cincinnati	10/10	
34:41	10/3	vs. Pittsburgh	Time of Possession	at New Orleans	9/12	25:24
3	9/12	at New Orleans	Turnovers	vs. Detroit	9/20	0
70.004	40/0	Distabassis	Attendance	at San Francisco	9/26	05.040
78,281	10/3	vs. Pittsburgh	Attendance	at New Orleans	9/12	35,242

70,201	1 10/3	va. i ittaburgii	Attenuance	at New Orleans	1 3/12	1 33,242				
		2024 DE	CILLAD STASON ODEEN DAY DACKEDS DEFENSIVE HIGHS	IND LOWE						
2021 REGULAR SEASON GREEN BAY PACKERS DEFENSIVE HIGHS AND LOWS (THROUGH WEEK 5)										
HIGH	DATE	OPPONENT I	CATEGORY	OPPONENT	DATE	LOW				
38	9/12	at New Orleans	Points	vs. Detroit	9/20	17				
30	3/12	at New Orleans	i unito	vs. Pittsburgh	10/3	''				
14	9/12	at New Orleans	Points in a Quarter	vs. Detroit	9/20	0				
1.4	3/12	at New Orleans	i omio m a quartor	at San Francisco	9/26	"				
				vs. Pittsburgh	10/3					
				at Cincinnati	10/10					
21	9/12	at New Orleans	Points in a Half	vs. Detroit	9/20	0				
5	9/12	at New Orleans	Total Touchdowns	vs. Detroit	9/20	2				
				vs. Pittsburgh	10/3					
65	9/26	at San Francisco	Total Plays	vs. Detroit	9/20	56				
367	10/10	at Cincinnati	Total Net Yards	vs. Pittsburgh	10/3	282				
26	9/26	at San Francisco	Total First Downs	vs. Pittsburgh	10/3	17				
11	9/12	at New Orleans	First Downs Rushing	vs. Pittsburgh	10/3	5				
15	9/26	at San Francisco	First Downs Passing	at New Orleans	9/12	10				
5	9/26	at San Francisco	First-Down Penalties	at Cincinnati	10/10	0				
63.6%	9/26	at San Francisco	Third-Down Efficiency	at Cincinnati	10/10	35.7%				
6.1 171	9/20	vs. Detroit	Average Yards Per Play	at San Francisco	9/26	4.6				
39	9/12 9/12	at New Orleans at New Orleans	Total Net Yards Rushing	vs. Pittsburgh	10/3 10/3	62 16				
5.7	9/12	vs. Detroit	Rushing Attempts	vs. Pittsburgh at San Francisco	9/26	3.2				
2	9/26	at San Francisco	Rushing Average Yards Rushing Touchdowns	at New Orleans	9/20	0.2				
2	3/20	at Sail Francisco	nusining roughdowns	vs. Detroit	9/20	0				
264	10/10	at Cincinnati	Total Net Yards Passing	at New Orleans	9/12	151				
40	9/26	at San Francisco	Passing Attempts	at New Orleans	9/12	21				
26	9/20	vs. Detroit	Passing Completions	at New Orleans	9/12	15				
5	9/12	at New Orleans	Passing Touchdowns	vs. Pittsburgh	10/3	1				
7.2	9/12	at New Orleans	Passing Yards Average	vs. Pittsburgh	10/3	5.2				
2	10/10	at Cincinnati	Passes Thrown for Interception	at New Orleans	9/12	0				
4	9/26	at San Francisco	Times Sacked	at New Orleans	9/12	0				
4	9/26	at San Francisco	QB Sacks	at New Orleans	9/12	0				
26	9/26	at San Francisco	Sack Yards Lost	at New Orleans	9/12	0				
5	10/10	at Cincinnati	Total Punts	at New Orleans	9/12	2				
040	0.000			vs. Detroit	9/20	400				
213	9/26	at San Francisco	Total Punt Yards	vs. Pittsburgh	10/3	102				
53.5	9/20	vs. Detroit	Punt Gross Average Yards	vs. Pittsburgh	10/3	34				
52.5	9/20	vs. Detroit	Punt Net Average Yards	at Cincinnati	10/10 9/12	33				
2	9/26	at San Francisco	Punt Returns	at New Orleans	9/12	'				
				vs. Detroit vs. Pittsburgh	10/3					
				at Cincinnati	10/3					
23	9/26	at San Francisco	Punt Return Yards	at Cincinnati	10/10	2				
14.0	10/3	vs. Pittsburgh	Punt Return Yards Average	at Cincinnati	10/10	2.0				
4	10/10	at Cincinnati	Kickoff Returns	at New Orleans	9/12	0				
120	10/10	at Cincinnati	Kickoff Return Yards	at New Orleans	9/12	ŏ				
9	9/20	vs. Detroit	Total Penalties	at Cincinnati	10/10	ž				
-										

## **TEAM HIGHS AND LOWS**

86	9/26	at San Francisco	Penalty Yards	at Cincinnati	10/10	21
2	9/20	vs. Detroit	Total Fumbles	at New Orleans at Cincinnati	9/12 10/10	0
1	9/20	vs. Detroit	Fumbles Lost	at New Orleans at Cincinnati	9/12 10/10	0
34:36	9/12	at New Orleans	Time of Possession	vs. Pittsburgh	10/3	25:19
2	9/20	vs. Detroit	Turnovers	at New Orleans	9/12	0
78,281	10/3	vs. Pittsburgh	Attendance	at New Orleans	9/12	35,242

## INDIVIDUAL SINGLE-GAME HIGHS

Touchdowns	4	DUAL SINGLE-GAME HIGHS Aaron Jones	vs. Lions	09/20	2	Juwan Johnson	at Saints	09.
Passes Attempted	39	Aaron Rodgers	at Bengals	10/10	40	Ben Roethlisberger	vs. Steelers	10
a a a a a a a a a a a a a a a a a a a	- 00	Auton Hougers	at bengais	10/10	40	Jimmy Garoppolo	at 49ers	09
Passes Completed	27	Aaron Rodgers	at Bengals	10/10	26	Joe Burrow	at Bengals	10.
accoc completou		7 taron riougoro	at Dongaio	10/10		Ben Roethlisberger	vs. Steelers	10.
						Jared Goff	vs. Lions	09
Completion Percentage	81.4	Aaron Rodgers	vs. Lions	09/20	72.2	Jared Goff	vs. Lions	09
Passing Yards	344	Aaron Rodgers	at Bengals	10/10	281	Joe Burrow	at Bengals	10
ards Per Attempt	9.7	Jordan Love	at Saints	09/12	7.4	Joe Burrow	at Bengals	10
	•					Jameis Winston	at Saints	09
Fouchdown Passes	4	Aaron Rodgers	vs. Lions	09/20	5	Jameis Winston	at Saints	09
Pass Receptions	12	Davante Adams	at 49ers	09/26	9	Diontae Johnson	vs. Steelers	10
Receiving Yards	206	Davante Adams	at Bengals	10/10	159	Ja'Marr Chase	at Bengals	10
Touchdown Receptions	3	Aaron Jones	vs. Lions	09/20	2	Juwan Johnson	at Saints	09
Rushing Yards	103	Aaron Jones	at Bengals	10/10	83	Alvin Kamara	at Saints	09
Rushing Attempts	19	Aaron Jones	at 49ers	09/26	20	Alvin Kamara	at Saints	09
Rushing Average	7.4	Aaron Jones	at Bengals	10/10	5.4	Samaje Perine	at Bengals	10
Rushing Touchdowns	1	Aaron Rodgers	vs. Steelers	10/03	1	Joe Mixon	at Bengals	10
idoning rodondowno		Aaron Jones	at 49ers	09/26	· -	Najee Harris	vs. Steelers	10
		Aaron Jones	vs. Lions	09/20	_	Trey Lance	at 49ers	09
		Adion Jones	VS. LIUIIS	03/20	-	Trey Sermon	at 49ers	09
ards From Scrimmage	206	Davante Adams	at Bengals	10/10	159	Ja'Marr Chase	at Bengals	10
Combined Net Yards	206	Davante Adams	at Bengals	10/10	159	Ja Marr Chase	at Bengals	10
nterceptions Made	1	Adrian Amos	at Bengals	10/10	1	Chidobe Awuzie		10
nterceptions made		De'Vondre Campbell		10/10	1	Paulson Adebo	at Bengals	09
			at Bengals		_		at Saints	
		Eric Stokes	vs. Steelers	10/03		Marcus Williams	at Saints	09
		Jaire Alexander	at 49ers	09/26				
		De'Vondre Campbell	vs. Lions	09/20				
nterceptions Thrown	2	Aaron Rodgers	at Saints	09/12	2	Joe Burrow	at Bengals	10
NT Return Yards	30	Jaire Alexander	at 49ers	09/26	53	Marcus Williams	at Saints	09
ackles	13	De'Vondre Campbell	vs. Lions	09/20	10	Azeez Al-Shaair	at 49ers	09
						Alex Anzalone	vs. Lions	09
Sacks	1.0	Krys Barnes	at Bengals	10/10	2.0	Trey Hendrickson	at Bengals	10
		Preston Smith	at Bengals	10/10		T.J. Watt	vs. Steelers	10
		Rashan Gary	vs. Steelers	10/03				
		Kingsley Keke	vs. Steelers	10/03				
		Kenny Clark	at 49ers	09/26				
		Preston Smith	at 49ers	09/26				
Punts	4	Corey Bojorquez	at Saints	09/12	5	Kevin Huber	at Bengals	10
Punts Inside the 20	2	Corey Bojorquez	vs. Lions	09/20	3	Mitch Wishnowsky	at 49ers	09
Punting Average	54.7	Corey Bojorquez	at 49ers	09/26	53.5	Jack Fox	vs. Lions	09
Punt Returns	2	Amari Rodgers	at Bengals	10/10	2	Brandon Aiyuk	at 49ers	09
unt Return Yards	17	Amari Rodgers	at Saints	09/12	23	Brandon Aiyuk	at 49ers	09
Cickoff Returns	2	Kylin Hill	vs. Steelers	10/03	4	Brandon Wilson	at Bengals	10
		Kylin Hill	vs. Lions	09/20	_			
		Kylin Hill	at Saints	09/12				
Cickoff Return Yards	60	Kylin Hill	vs. Lions	09/20	120	Brandon Wilson	at Bengals	10
ield Goals Attempted	7	Mason Crosby	at Bengals	10/10	2	Evan McPherson	at Bengals	10
ield Goals Made	4	Mason Crosby	at Bengals	10/10	1	Chris Boswell	vs. Steelers	10
ieiu duais maue		Mason Grosby	at Deligais	10/10	-	Austin Seibert	vs. Lions	09
						Aldrick Rosas	at Saints	09
						Alulick Hosas	at Jaiitis	- 03
021 REGULAR SEASON GREE	N RAV PACE	FRS I ONGEST PLAYS						
Run From Scrimmage	57	Aaron Jones	at Bengals	10/10	26	Jared Goff	vs. Lions	09
ouchdown Run	4	Aaron Rodgers	vs. Steelers	10/10	8	Jared Golf Joe Mixon	at Bengals	10
	59							10
assing Long		Aaron Rodgers	at Bengals	10/10	70	Joe Burrow	at Bengals	
ouchdown Pass Long	23	Aaron Rodgers	vs. Steelers	10/03	70	Joe Burrow	at Bengals	10
ass Reception	59	Davante Adams	at Bengals	10/10	70	Ja'Marr Chase	at Bengals	10
ouchdown Reception	23	Randall Cobb	vs. Steelers	10/03	70	Ja'Marr Chase	at Bengals	10
nterception Return	30	Jaire Alexander	at 49ers	09/26	53	Marcus Williams	at Saints	09
ongest Opponent's Fumble R		De'Vondre Campbell	at 49ers	09/26				
Punt Return	17	Amari Rodgers	at Saints	09/12	14	Ray-Ray McCloud	vs. Steelers	10
						Brandon Aiyuk	at 49ers	09
Cickoff Return	41	Kylin Hill	vs. Lions	09/20	68	Trenton Cannon	at 49ers	09
Punt	63	Corey Bojorquez	at 49ers	09/26	59	Mitch Wishnowsky	at 49ers	09
ield Goal	54	Mason Crosby	at 49ers	09/26	52	Chris Boswell	vs. Steelers	10
Field Goal Attempt	54	Mason Crosby	at 49ers	09/26		Evan McPherson	at Bengals	10

# TEAM RECORD WHEN...

	PACK	ERS REGULAR S	SEASON RECORD WHEN		
	2021 Season	FROM 1992		2021 Season	FROM 1992
CATEGORY	W-L-T	W-L-T	CATEGORY	W-L-T	W-L-T
PACKERS AT LAMBEAU FIELD	2-0	177-55-2	ON SUNDAY NIGHT	1-0	31-15
PACKERS ON THE ROAD	2-1	120-115	ON THURSDAY NIGHT	0-0	13-10
PACKERS ON GRASS	3-0	242-101-2	ON MONDAY NIGHT	1-0	29-22
PACKERS ON ARTIFICIAL TURF	1-1	55-69	ON SATURDAY	0-0	5-1
PACKERS IN DOMES	0-0	44-43			
PACKERS OUTDOORS	0-0	249-126-2	KICKOFF AT 12:00 CDT	1-0	157-84-2
			KICKOFF AT 3:00/3:05/3:15/3:35 CDT	1-1	61-38
PACKERS SCORE FIRST	1-0	194-65-2			
OPPONENT SCORES FIRST	3-1	101-105	VS. NFC	2-1	225-124-2
			VS. OWN DIVISION OVERALL	1-0	130-63-2
PACKERS LEAD AFTER 1ST QUARTER	1-0	167-44-1	VS. OWN DIVISION AT HOME	1-0	75-21-2
PACKERS TRAIL AFTER 1ST QUARTER	2-1	59-81	VS. OWN DIVISION ON THE ROAD	0-0	55-42
PACKERS LEAD AT HALFTIME	3-0	229-42-2	VS. AFC	2-0	72-46
PACKERS TRAIL AT HALFTIME	1-1	54-109-1			
SCORE TIED AT HALFTIME	0-0	14-18	OPPONENTS HAVE 100-YARD RUSHER	0-0	52-56-1
PACKERS LEAD AFTER 3RD QUARTER	4-0	250-29-2	WITH A 300-YARD PASSER	1-0	83-40
PACKERS TRAIL AFTER 3RD QUARTER	0-1	31-133-1	VERSUS A 100-YARD RECEIVER	1-0	92-64-2
GAME GOES TO OVERTIME	1-0	11-9-2	VERSUS A 300-YARD PASSER	0-0	47-32-2
			WITH A 100-YARD RECEIVER	3-0	59-40
PACKERS HAVE 100-YARD RUSHER	1-0	83-20-1	OPPONENTS HAVE 100-YARD RECEIVER	1-0	37-45
PACKERS HAVE 300 NET PASSING YARDS	1-0	82-40			
PACKERS HAVE 100-YARD RECEIVER	3-0	141-58			

### THE LAST TIME

BY PACKERS		BY OPPONENT
	PASSING	
* Never Has Happened *	500 YARDS PASSING	503 yards, Philip Rivers vs. San Diego, 10/18/1
11 att., Aaron Rodgers vs. Minnesota, 11/01/20	40+ PASS ATTEMPTS	40 att., Ben Roethlisberger vs. Pittsburgh, 10/03/2
5 att., Aaron Rodgers @ Detroit, 12/29/19	50+ PASS ATTEMPTS	53 att., Mitchell Trubisky vs. Chicago, 12/15/1
29 yards, Aaron Rodgers vs. Oakland, 10/20/19	400 YARDS PASSING	463 yards, Dak Prescott @ Dallas, 10/06/1
344 yards, Aaron Rodgers @ Cincinnati, 10/10/21	300 YARDS PASSING	309 yards, Deshaun Watson @ Houston, 10/25/2
Never Has Happened *	SEVEN TOUCHDOWN PASSES	* Never Has Happened
6 tds, Aaron Rodgers: (1, 4, 73, 40, 56, 18) vs. Chicago, 11/09/14	SIX TOUCHDOWN PASSES	6 tds, Tommy Kramer (23, 13, 36, 2, 17, 7) Minnesota, 09/28/8
5 tds, Aaron Rodgers: (21, 2, 37, 3, 74) vs. Oakland, 10/20/19	FIVE TOUCHDOWN PASSES	5 tds, Jameis Winston: (3, 1, 10, 8, 55) @ New Orleans 09/12/2
tds, Aaron Rodgers: (4, 1, 22, 11) vs. Detroit, 19/20/21	FOUR TOUCHDOWN PASSES	4 tds, Kirk Cousins: (14, 3, 75, 22) vs. Minnesota 09/16/1
8 tds, Aaron Rodgers: (56, 14, 4) @ Detroit, 12/13/20	THREE TOUCHDOWN PASSES	3 tds, Mitchell Trubisky: (1, 6, 3) vs. Chicago 11/29/2
Never Has Happened *	SIX INTERCEPTIONS THROWN	* Never Has Happened
5 ints, Brett Favre @ Cincinnati, 10/30/05	FIVE INTERCEPTIONS THROWN	5 ints, Russell Wilson vs. Seattle, 12/11/1
ints, Brett Favre vs. Chicago, 12/25/05	FOUR INTERCEPTIONS THROWN	4 ints, Nick Foles vs. St. Louis, 10/11/1
3 ints, Aaron Rodgers @ Carolina, 12/17/17	THREE INTERCEPTIONS THROWN	3 ints, Daniel Jones @ N.Y. Giants, 12/01/1
2 ints, Aaron Rodgers @ New Orleans, 09/12/21	TWO INTERCEPTIONS THROWN RUSHING	2 ints, Joe Burrow @ Cincinnati, 10/10/2
Never Has Happened *	300 YARDS RUSHING	* Never Has Happened
218 yards, Ahman Green vs. Denver, 12/28/03	200 YARDS RUSHING	210 yards, Adrian Peterson vs. Minnesota, 12/02/1
03 yards, Aaron Jones @ Cincinnati, 10/10/21	100 YARDS RUSHING	103 yards, David Montgomery vs. Chicago, 11/29/2
06 yards/106 yards, DeShawn Wynn/Ryan Grant s. Detroit, 12/28/08	TWO 100-YARD RUSHERS	149 yards/101 yards, Tony Dorsett/Robe Newhouse vs. Dallas, 11/12/7
Never Has Happened *	FIVE TOUCHDOWNS RUSHING	* Never Has Happened
4 tds, Aaron Jones: (18, 3, 5, 1) @ Dallas, 10/06/19	FOUR TOUCHDOWNS RUSHING	4 tds, DeAngelo Williams: (1, 1, 1, 1) vs. Carolina 11/30/0
8 tds, Aaron Jones: (5, 1, 13) vs. Carolina, 11/10/19	THREE TOUCHDOWNS RUSHING	3 tds, Dalvin Cook: (21, 1, 1) vs. Minnesota, 11/01/2
2 tds, AJ Dillon: (30, 7) vs. Tennessee, 12/27/20	TWO TOUCHDOWNS RUSHING	2 tds, Ronald Jones II: (2, 1) @ Tampa Bay, 10/18/2
Brandon Jackson: (6, 4)/Ryan Grant: (3, 56) vs. Seattle, 12/27/09	TWO PLAYERS WITH TWO TD RUSHING	Tony Dorsett (9, 33)/Robert Newhouse (14, 3) vs Dallas, 11/12/7
td, Edgar Bennett (3, 1, 13)/Reggie Cobb (9)/Brett avre (36) @ Chicago, 10/31/94	THREE PLAYERS WITH ONE TD RUSHING	1 td, Alfred Anderson (8)/Ted Brown (12)/Darri Nelson (12) vs. Minnesota, 12/07/8
67 yards, Aaron Jones vs. Detroit, 09/20/21	50-74 YARDS RUSHING	59 yards, Samaje Perine @ Cincinnati, 10/10/2
03 yards, Aaron Jones @ Cincinnati, 10/10/21	75+ YARDS RUSHING	83 yards, Alvin Kamara @ New Orleans, 09/12/2
234 yards, Green Bay 40, Tennessee 14 vs. Fennessee, 12/27/20	200-299 YARDS RUSHING (TEAM)	235 yards, Green Bay 38, Chicago 17 @ Chicago 09/28/1
234 yards, Green Bay 40, Tennessee 14 vs. ennessee, 12/27/20	200+ YARDS RUSHING (TEAM)	235 yards, Green Bay 38, Chicago 17 @ Chicago 09/28/1
303 yards, Green Bay 37, Baltimore Colts 14 @ Green Bay, 10/18/53	300+ YARDS RUSHING (TEAM)	313 yards, Dallas 42, Green Bay 14 @ Milwaukee 11/12/7
	RECEIVING	
32 yards/104/103 yards, Davante Adams/Jimmy Graham/Marquez Valdes-Scantling vs. San Francisco, 10/15/18	TWO 100-YARD RECEIVERS	125 yards/118 yards, Allen Robinson II/Anthon Miller vs. Chicago, 12/15/1
206 yards, Davante Adams @ Cincinnati, 10/10/21	200 YARDS RECEIVING	226 yards, Amari Cooper @ Dallas, 10/06/1
32 yards, Davante Adams @ San Francisco, 19/26/21	100 YARDS RECEIVING	159 yards, Ja'Marr Chase @ Cincinnati, 10/10/2
Never Has Happened *	FIVE TOUCHDOWN RECEPTIONS	* Never Has Happened
tds, Sterling Sharpe (1, 36, 30, 5) @ Dallas, 11/24/94	FOUR TOUCHDOWN RECEPTIONS	* Never Has Happened
8 tds, Aaron Jones: (4, 1, 11) vs. Detroit, 09/20/21	THREE TOUCHDOWN RECEPTIONS	3 tds, Vincent Jackson: (23, 5, 29) @ San Diego 11/06/1
2 tds, Randall Cobb: (23, 1) vs. Pittsburgh, 10/03/21	TWO TOUCHDOWN RECEPTIONS	2 tds, Juwan Johnson: (1,8) @ New Orleans 09/12/2
Jordy Nelson: (3, 11)/Randall Cobb: (22, 3) @ Chicago,	TWO PLAYERS WITH TWO TD RECEPTIONS	Hassan Jones (36, 17)/Steve Jordan (23, 2)

#### THE LAST TIME

#### COMBINED YARDS

Search 1910/21 Search		COMBINED YARDS	
Notingers & Oncinemat, 101/021  100-YARD RUSHER AND 100-YARD RUSHER AND 108-YARD PASSER, 100-YARD RUSHER AND 108-YARD	103 yards/344 yards, Aaron Jones/Aaron Rodgers @ Cincinnati, 10/10/21	100-YARD RUSHER AND 300-YARD PASSER	108 yards/307 yards, Christian McCaffrey/Kyle Allen vs. Carolina, 11/10/19
To Charles and Colored State (1997) and Colore	206 yards/344 yards, Davante Adams/Aaron Rodgers @ Cincinnati, 10/10/21	100-YARD RECEIVER AND 300-YARD PASSER	125/118 yards/334 yards, Allen Robinson II/Anthony Miller/Mitchell Trubisky vs. Chicago, 12/15/19
Description	103 yards/206 yards, Aaron Jones/Davante Adams @ Cincinnati, 10/10/21	100-YARD RUSHER AND 100-YARD RECEIVER	108 yards/120 yards, Christian McCaffrey/DJ Moore vs. Carolina, 11/10/19
DEFENSE  7 yards, Chandon Sulhari, (8,37) S-M Sulfard gass short set stimoted for 8th O-Amendon MTRICE/TEID by 7th -5 Sulhars and rest stimoted for 8th O-Amendon MTRICE/TEID by 7th -5 Sulhars and rest stimoted for 9th O-Amendon MTRICE/TEID by 7th -5 Sulhars and rest stimoted for 17-0 Adams MTRICE/TEID by 7th -5 Sulhars and 6th 25 Sulhars Andrews (15 Sulhars) (		100-YARD RUSHER, 300-YARD PASSER, 100-YARD RECEIVER	McCaffrey/Kyle Allen
INTERCEPTED PASS RETURNED FOR A TOUCHDOWN  OS 20:203  OS 20:503  O		DEFENSE	
assaked at CIL 11 for 7-yands (SS-2-Sama) RAMBELS (SS-2-Sama) [PS-2-Sams, ROCKERD (9) 684-1-Sama ACS 14 1 1 1 1 1 1 1 1 1 1 1 1 1 1 1 1 1 1	7 yards, Chandon Sullivan: (8:37) 9-M.Stafford pass short left intended for 80-D.Amendola INTERCEPTED by 39-C.Sullivan at DET 7. 39-C.Sullivan for 7 yards, TOUCHDOWN. Vs. Detroit, 09/20/20	INTERCEPTED PASS RETURNED FOR A Touchdown	short left intended for 17-D.Adams INTERCEPTED by 35-J.Dean at GB 32. 35-J.Dean for 32 yards, TOUCHDOWN. @ Tampa Bay,
4. systes, SAFETY (23-JAecander). @ Minnesota, 09/13/20 Gene Bay 22, Buttulo o vs. Butfalo, 09/30/18 SHUTOUT Detroit 31, Green Bay 0 vs. Detroit, 12/30/18 A 0. sk, Kabeer Gbaja-Blamilia of Chicago, 01/02/05 FOUR-SACK GAME 4 0. sk, Christo Clemons of Seattle, 09/24/12 3.0 sk, Zar Darrius Smith vs. Atlanta, 110/05/20 TWO-SACK GAME 3.0 sk, Ezeklel Ansah @ Detroit, 12/30/18 4 ints, Willie Buchanon @ San Diego, 09/24/78 FOUR-HITERCEPTION GAME 2.0 sk, Trey Hendrickson @ Cincinnati, 10/10/21 4 ints, Willie Buchanon @ San Diego, 09/24/78 THREE-INTERCEPTION GAME 3 ints, Yencie Glenn @ Minnesota, 12/27/92 2 ints, Darnell Savage vs. Chicago, 11/29/20 TWO-INTERCEPTION GAME 3 ints, Vencie Glenn @ Minnesota, 12/27/92 2 ints, Darnell Savage vs. Chicago, 11/29/20 TWO-INTERCEPTION GAME 2 ints, Harrison Smith vs. Minnesota, 12/27/92 2 ints, Darnell Savage vs. Chicago, 11/29/20 TWO-INTERCEPTION GAME 3 ints, Vencie Glenn @ Minnesota, 12/27/92 2 ints, Darnell Savage vs. Chicago, 11/29/20 TWO-INTERCEPTION GAME 3 ints, Vencie Glenn @ Minnesota, 12/27/92 2 ints, Darnell Savage vs. Chicago, 11/29/20 TWO-INTERCEPTION GAME 3 ints, Vencie Glenn @ Minnesota, 12/27/92 2 ints, Darnell Savage vs. Chicago, 11/29/20 TWO-INTERCEPTION GAME 3 ints, Vencie Glenn @ Minnesota, 12/27/92 2 ints, Darnell Savage vs. Chicago, 11/29/20 TWO-INTERCEPTION GAME 3 ints, Vencie Glenn @ Minnesota, 12/27/92 10/4/24/5, Green Bay 27, Pittsburgh 17 vs. Petroit, 11/29/20 LESS THAN 150 NET PASSING YARDS 6 yards, Green Bay 28, Carolina 16 vs. Carolina. LESS THAN 200 YARDS NET OFFENSE 198 yards, Green Bay 24, Carolina 16 vs. Carolina. LESS THAN 200 YARDS NET OFFENSE 198 yards, New Orleans 38, Green Bay 8, @ San Francisco 37, Green Bay 8, @ San Francisco, 11/2/19/20 LESS THAN 200 YARDS NET OFFENSE 198 yards, Marken Green Bay 25, Cincinnati 22 @ Cincinnati, 10/10/21 3 to, Green Bay 25, Cincinnati 22 @ Cincinnati, 10/10/21 3 to, Green Bay 25, Cincinnati 22 @ Cincinnati, 10/10/	14 yards, Preston Smith: (3:20) (Shotgun) 10-M.Trubisky sacked at CHI 11 for -7 yards (55-Z.Smith), FUMBLES (55-Z.Smith), IS5-Z.Smith), RECOVERED by 66-91-P.Smith at CHI 14. 91-P.Smith for 14 yards, TOUCHDOWN. Vs. Chicago, 11/29/20	FUMBLE RETURNED FOR A TOUCHDOWN	sacked at GB 5 for -10 yards (94-L.Floyd). FUMBLES (94-L.Floyd) [94-L.Floyd], touched at GB 1, RECOVERED by CHI-94-L.Floyd at GB -4. TOUCHDOWN. Penalty on GB-69-D.Bakhtiari, Offensive
4.0 sk, Kabeer Gbaja-Biamila @ Chicago, 01/02/05 FOUR-SACK GAME 3.0 sk, Za'Darius Smith vs. Atlanta, 10/05/20 THREE-SACK GAME 3.0 sk, Za'Darius Smith vs. Atlanta, 10/05/20 TWO-SACK GAME 2.0 sk, Kingsley Keke vs. Philadelphia, 12/06/20 TWO-SACK GAME 2.0 sk, Kingsley Keke vs. Philadelphia, 12/06/20 TWO-SACK GAME 2.0 sk, Trey Hendrickson @ Cincinnati, 10/10/21 4 ints, Willie Buchanon @ San Diego, 09/24/78 FOUR-INTERCEPTION GAME 3 ints, Tom Flynn vs. Detroit, 10/28/84 THREE-INTERCEPTION GAME 3 ints, Vencie Gienn @ Minnesota, 12/27/92 E1sts, Darmell Savage vs. Chicago, 11/29/20 TWO-INTERCEPTION GAME 2 ints, Harrison Smith vs. Minnesota, 12/23/17 E2 yards. Green Bay 27, Pittsburgh 17 vs. ELESS THAN 100 RUSHING YARDS 96 yards, Green Bay 35, Detroit 17 vs. Detroit, 10/03/21 104 yards, Green Bay 27, Pittsburgh 17 vs. LESS THAN 100 RUSHING YARDS 96 yards, Green Bay 24, Carolina 16 vs. Carolina, 12/21/92 139 yards, Green Bay 23, Minnesota 10 @ Minnesota, 12/23/19 282 yards, Green Bay 27, Pittsburgh 17 vs. LESS THAN 200 YARDS NET OFFENSE 198 yards, Green Bay 27, Pittsburgh 17 vs. Pittsburgh, 10/03/21 LESS THAN 300 YARDS NET OFFENSE 198 yards, Green Bay 27, Pittsburgh 17 vs. Pittsburgh, 10/03/21 LESS THAN 300 YARDS NET OFFENSE 229 yards, New Orleans 38, Green Bay 3 @ New Pittsburgh, 10/03/21 LIG Green Bay 25, Cincinnati 22 @ Cincinnati, 10/10/21 AT LEAST ONE TURNOVER 210 Green Bay 25, Cincinnati 22 @ Cincinnati, 10/10/21 SPECIAL TEAMS 108 yards, Randall Cobb. 6-1 Moreteek kicks 73 yards from 60 yards, Randall Cobb. 6-1 Moreteek kicks 73 yards from 60 yards, Randall Cobb. 6-1 Moreteek kicks 73 yards from 60 yards, Randall Cobb. 6-1 Moreteek kicks 73 yards from 60 yards, Randall Cobb. 6-1 Moreteek kicks 73 yards from 60 yards, Randall Cobb. 6-1 Moreteek kicks 73 yards from 60 yards, Randall Cobb. 6-1 Moreteek kicks 73 yards from 60 yards, Randall Cobb. 6-1 Moreteek kicks 73 yards from 60 yards, Randall Cobb. 6-1 Moreteek kicks 73 yards from 60 yards, San Hards,	Jaire Alexander: (11:43) 8-K.Cousins sacked in End Zone for -4 yards, SAFETY (23-J.Alexander). @ Minnesota, 09/13/20	SAFETY SCORED	Zone for -1 yards, SAFETY (26-M.Barron). @ L.A. Rams,
3.0 sk, Zar Darlus Smith vs. Atlanta, 10/05/20 THREE-SACK GAME 2.0 sk, Kingsley Keke vs. Philadelphia, 12/06/20 TWO-SACK GAME 2.0 sk, Kingsley Keke vs. Philadelphia, 12/06/20 TWO-SACK GAME 2.0 sk, Kingsley Keke vs. Philadelphia, 12/06/20 TWO-SACK GAME 2.0 sk, Kingsley Keke vs. Philadelphia, 12/06/20 TWO-INTERCEPTION GAME 3 ints, Venice Glenn @ Minnesota, 12/27/92 Sints, Tonn Flynn vs. Detroit, 11/02/84 THREE-INTERCEPTION GAME 3 ints, Venice Glenn @ Minnesota, 12/27/97 Sints, Darnell Savage vs. Chicago, 11/29/20 TWO-INTERCEPTION GAME 2 ints, Harrison Smith vs. Minnesota, 12/27/97 Seyards, Green Bay 42, Pittsburgh 17 vs. LESS THAN 100 RUSHING YARDS 96 yards, Green Bay 25, Detroit 17 vs. Detroit,	Green Bay 22, Buffalo 0 VS. Buffalo, 09/30/18	SHUTOUT	Detroit 31, Green Bay 0 vs. Detroit, 12/30/18
2.0 sk, Kingsley Keke vs. Philadelphia, 12/06/20  TWO-SACK GAME  2.0 sk, Trey Hendrickson @ Cincinnati, 10/10/21  4 ints, Willie Buchanon @ San Diego, 09/24/78  FOUR-INTERCEPTION GAME  3 ints, Vencie Gienn @ Minnesota, 12/27/82  2 ints, Darnell Savage vs. Chicago, 11/29/20  TWO-INTERCEPTION GAME  2 ints, Harrison Smith vs. Minnesota, 12/23/17  62 yards, Green Bay 27, Pittsburgh 117 vs.  LESS THAN 100 RUSHING YARDS  96 yards, Green Bay 35, Detroit 17 vs. Detroit, 17 vs. Detr	4.0 sk, Kabeer Gbaja-Biamila @ Chicago, 01/02/05	FOUR-SACK GAME	4.0 sk, Chris Clemons @ Seattle, 09/24/12
4 ints, Willie Buchanon @ San Diego, 09/24/78  FOUR-INTERCEPTION GAME  3 ints, Tom Flynn vs. Detroit, 10/28/84  THREF-INTERCEPTION GAME  2 ints, Darnell Savage vs. Chicago, 11/29/20  TWO-INTERCEPTION GAME  2 ints, Harrison Smith vs. Minnesota, 12/23/17  E2 yards, Green Bay 27, Pittsburgh, 10/20/31  10/4 yards, Green Bay 40, Tennessee 14 vs.  LESS THAN 100 RUSHING YARDS  96 yards, Green Bay 23, Special States, 12/27/20  10/4 yards, Green Bay 40, Tennessee 14 vs.  LESS THAN 150 NET PASSING YARDS  96 yards, Green Bay 24, Carolina 16 vs. Carolina, 12/19/20  10/4 yards, Green Bay 40, Tennessee 14 vs.  LESS THAN 200 YARDS NET OFFENSE  19/8 yards, San Francisco 37, Green Bay 8, 8, 9, and Minnesota, 12/23/19  28/2 yards, Green Bay 27, Pittsburgh 17 vs.  LESS THAN 300 YARDS NET OFFENSE  22/2 yards, New Orleans 38, Green Bay 8, 8, 9, and Francisco 11/24/19  10/6 green Bay 27, Pittsburgh, 10/30/21  10/7 Green Bay 25, Cincinnati 22 @ Cincinnati, 10/10/21  10/7 Green Bay 25, Cincinnati 22 @ Cincinnati, 10/10/21  10/7 Green Bay 27, Pittsburgh, 10/30/21  10/7 Green Bay 27, Cincinnati, 22 @ Cincinnati, 10/10/21  10/7 Green Bay 27, Cincinnati, 22 @ Cincinnati, 10/10/21  10/7 Green Bay 27, Cincinnati, 22 @ Cincinnati, 10/10/21  10/7 Green Bay 27, Cincinnati, 22 @ Cincinnati, 10/10/21  10/7 Green Bay 27, Cincinnati, 22 @ Cincinnati, 10/10/21  10/7 Green Bay 27, Cincinnati, 22 @ Cincinnati, 10/10/21  10/7 Green Bay 27, Cincinnati, 22 @ Cincinnati, 10/10/21  10/7 Green Bay 28, Cincinnati, 22 @ Cincinnati, 10/10/21  10/7 Green Bay 28, Cincinnati, 22 @ Cincinnati, 10/10/21  10/7 Green Bay 28, Cincinnati, 22 @ Cincinnati, 10/10/21  10/7 Green Bay 28, Cincinnati, 22 @ Cincinnati, 10/10/21  10/7 Green Bay 28, Cincinnati, 22 @ Cincinnati, 10/10/21  10/7 Green Bay 28, Cincinnati, 12/28/10  10/7 Gr	3.0 sk, Za'Darius Smith vs. Atlanta, 10/05/20	THREE-SACK GAME	3.0 sk, Ezekiel Ansah @ Detroit, 12/31/17
3 ints, Tom Flynn vs. Detroit, 10/28/84  THREE-INTERCEPTION GAME  2 ints, Darnell Savage vs. Chicago, 11/29/20  TWO-INTERCEPTION GAME  2 ints, Harrison Smith vs. Minnesota, 12/23/17  62 yards, Green Bay 27, Pittsburgh 17 vs.  LESS THAN 100 RUSHING YARDS  96 yards, Green Bay 35, Detroit 17 vs. Detroit, 08/20/21  108 yards, Green Bay 24, Carolina 16 vs. Carolina, 12/19/20  139 yards, Green Bay 23, Minnesota 10 @  Minnesota, 12/23/19  LESS THAN 150 NET PASSING YARDS  96 yards, Green Bay 24, Carolina 16 vs. Carolina, 12/19/20  139 yards, Green Bay 23, Minnesota 10 @  LESS THAN 200 YARDS NET OFFENSE  198 yards, San Francisco 37, Green Bay 8 @ San Hardinesota, 12/23/19  229 yards, Green Bay 27, Pittsburgh 17 vs.  LESS THAN 300 YARDS NET OFFENSE  229 yards, New Orleans 38, Green Bay 3 @ New Orleans, 09/12/21  10. Green Bay 25, Cincinnati 22 @ Cincinnati, 10/10/21  AT LEAST ONE TURNOVER  2 to, Green Bay 25, Cincinnati 22 @ Cincinnati, 10/10/21  3 to, Green Bay 24, Chicago 25 vs. Chicago, FORCED THREE+ TURNOVERS  3 to, New Orleans 38, Green Bay 3 @ New Orleans 10/10/21  SPECIAL TEAMS  108 yards, Randall Cobb. 6-Tuloritad Nicks 73 yards from Nots to 64 st. Factors by reference to 10/10/21  SPECIAL TEAMS  109 yards, Micalh Hyde: Good yards, TOLOCHOOWI vs. New Orleans, 09/08/11  8 Syards, Micalh Hyde: Good yards, TOLOCHOOWI vs. New Orleans, 09/08/11  BLOCKED FIELD GOAL RETURNED FOR A TOUCHDOWN  BLOCKED FIELD GOAL RETURNED FOR A TOUCHDOWN  BLOCKED PUNT RETURNED FOR A TOUCHDOWN  BLOCKED PU	2.0 sk, Kingsley Keke vs. Philadelphia, 12/06/20	TWO-SACK GAME	2.0 sk, Trey Hendrickson @ Cincinnati, 10/10/21
2 Ints, Darnell Savage vs. Chicago, 11/29/20 TWO-INTERCEPTION GAME 2 Ints, Harrison Smith vs. Minnesota, 12/23/17 62 yards, Green Bay 27, Pittsburgh 17 vs. LESS THAN 100 RUSHING YARDS 96 yards, Green Bay 35, Detroit 17 vs. Detroit, 09/20/21 109 yards, Green Bay 40, Tennessee 14 vs. LESS THAN 150 NET PASSING YARDS 96 yards, Green Bay 24, Carolina 16 vs. Carolina, 12/19/20 139 yards, Green Bay 23, Minnesota 10 @ LESS THAN 200 YARDS NET OFFENSE 198 yards, San Francisco 37, Green Bay 8 @ San Handisco 31, 12/19/20 139 yards, Green Bay 27, Pittsburgh 17 vs. LESS THAN 300 YARDS NET OFFENSE 229 yards, New Orleans 38, Green Bay 3 @ New Orleans, 09/12/21 10 Green Bay 25, Cincinnati 22 @ Cincinnati, 10/10/21 11 to, Green Bay 25, Cincinnati 22 @ Cincinnati, 10/10/21 11 to, Green Bay 24, Chicago 25 vs. Chicago, FORCED THREE+ TURNOVER 21 to, Green Bay 25, Cincinnati 22 @ Cincinnati, 10/10/21 23 to, Green Bay 41, Chicago 25 vs. Chicago, FORCED THREE+ TURNOVERS 310, New Orleans 38, Green Bay 3 @ New Orleans 18, Green Bay 3 @ New Orleans 18, Green Bay 41, Chicago 25 vs. Chicago, FORCED THREE+ TURNOVERS 3108 yards, Randall Cobb: 6-T Morstead kicks 73 yards from 10/3 to G8 = 4.18-A coab to 10/3 yards, TUCHOOWN Vs. New Orleans 18, Green Bay 3 @ New Orleans 19, Green Bay 3 @ New Orleans 19, Green Bay 41, Chicago 25 vs. Chicago, FORCED THREE+ TURNOVERS 3108 yards, Randall Cobb: 6-T Morstead kicks 73 yards from 10/3 to G8 = 4.18-A coab to 10/3 yards, TUCHOOWN Vs. New Orleans 18, Green Bay 3 @ New Orleans	4 ints, Willie Buchanon @ San Diego, 09/24/78	FOUR-INTERCEPTION GAME	* Never Has Happened *
ELESS THAN 100 RUSHING YARDS  96 yards, Green Bay 24, Carolina 16 vs. Carolina, 1004 yards, Green Bay 40, Tennessee 14 vs.  LESS THAN 150 NET PASSING YARDS  96 yards, Green Bay 24, Carolina 16 vs. Carolina, 127/19/20  139 yards, Green Bay 23, Minnesota 10 @  LESS THAN 200 YARDS NET OFFENSE  198 yards, San Francisco 37, Green Bay 8 @ San Francisco, 117/24/19  229 yards, New Orleans 38, Green Bay 3 @ San Francisco, 117/24/19  229 yards, New Orleans 38, Green Bay 3 @ New Pittsburgh, 1003/21  110, Green Bay 25, Cincinnati 22 @ Cincinnati, Orleans, 09/12/21  110, Green Bay 25, Cincinnati 22 @ Cincinnati, Orleans, 09/12/21  110, Green Bay 25, Cincinnati 22 @ Cincinnati, Orleans, 09/12/21  110, Green Bay 41, Chicago 25 vs. Chicago, FORCED THREE+ TURNOVER  3 to, New Orleans 38, Green Bay 3 @ New Orleans, 11/29/20  SPECIAL TEAMS  108 yards, Randall Cobb. 6-T.Morstead kicks 73 yards from 100 St to 88 - 3, 18-R.Cobb for 169 yards, 700/04/05/W. Vs. New Orleans, 09/08/11  SPECIAL TEAMS  108 yards, Randall Cobb. 6-T.Morstead kicks 73 yards from 100 St to 88 - 4, 18-R.Cobb for 169 yards, 700/04/05/W. Vs. New Orleans, 09/08/11  FORCED THREE+ TURNOVER  SPECIAL TEAMS  108 yards, Andre Roberts, 2-M.Corsby kicks 64 yards from 100 St to 88 - 4, 18-R.Cobb for 169 yards, 700/04/05/W. Vs. New Orleans, 09/08/11  FORCED THREE - TURNOVER  BLOCKED FIELD GOAL RETURNED FOR A TOUCHDOWN  173 yards, Jalen Reagor, (6:84) 6-15.Sect punts 52 yards for 100/04/05/W. S. Seattle, and recovers at 178-18-Reagofor 73 yards, 100/04/05/W. S. Seattle, 11/07/39  BLOCKED FIELD GOAL RETURNED FOR A TOUCHDOWN  Britanan, Center-61-8 Goods, RECOVERED by 481-11-19-Psey at 616d goal is GOOD, Center-43-R Standley, North-174-18-Psey at 616d goal is GOOD, Center-46-R Known, We North-174-18-Psey at 616d goal is GOOD, Center-4	3 ints, Tom Flynn vs. Detroit, 10/28/84	THREE-INTERCEPTION GAME	3 ints, Vencie Glenn @ Minnesota, 12/27/92
Dispards, Green Bay 40, Tennessee 14 vs.  LESS THAN 150 NET PASSING YARDS  96 yards, Green Bay 24, Carolina 16 vs. Carolina, 12/19/20  139 yards, Green Bay 23, Minnesota 10 @  LESS THAN 200 YARDS NET OFFENSE  198 yards, San Francisco 37, Green Bay 8 @ San Francisco 11/24/19  282 yards, Green Bay 27, Pittsburgh 17 vs.  LESS THAN 300 YARDS NET OFFENSE  229 yards, New Orleans 38, Green Bay 3 @ New Pittsburgh, 10/03/21  110, Green Bay 25, Cincinnati 22 @ Cincinnati, 10/10/21  110, Green Bay 25, Cincinnati 22 @ Cincinnati, 10/10/21  31 to, Green Bay 41, Chicago 25 vs. Chicago, FORCED THREE+ TURNOVER  3 to, New Orleans 38, Green Bay 3 @ New Orleans, 11/29/20  SPECIAL TEAMS  109 yards, Randall Cobb. 6-T. Morstead sicks 73 yards from 100 35 to 68 - 8, 18-4 Cabb for 108 yards, TOUCHOOWN, vs.  New Orleans, 09/08/11  FORCED THREE+ TURNOVER  SPECIAL TEAMS  109 yards, Andre Roberts, 2-M. Coraby icids 64 yards from 100 35 to 68 - 8, 18-4 Cabb for 108 yards, TOUCHOOWN, vs.  New Orleans, 09/08/11  FORCED THREE + TURNOVER  SPECIAL TEAMS  109 yards, Andre Roberts, 2-M. Coraby icids 64 yards from 100 35 to 68 - 8, 18-4 Cabb for 108 yards, TOUCHOOWN, vs.  New Orleans, 09/08/11  FORCED THREE + TURNOVER  SPECIAL TEAMS  109 yards, Andre Roberts, 2-M. Coraby icids 64 yards from 100 35 to 68 - 8, 18-4 Cabb for 108 yards, TOUCHOOWN, vs.  New Orleans, 09/08/11  FORCED THREE + TURNOVER  BLOCKED FIELD GOAL RETURNED FOR A TOUCHDOWN  173 yards, Jalen Reagor, (6:84) 6-15-25 yards, 100 40 40 40 40 40 40 40 40 40 40 40 40 4	2 ints, Darnell Savage vs. Chicago, 11/29/20	TWO-INTERCEPTION GAME	2 ints, Harrison Smith vs. Minnesota, 12/23/17
LESS THAN 200 YARDS NET OFFENSE  198 yards, San Francisco 37, Green Bay 8 @ San Francisco, 11/24/19 282 yards, Green Bay 27, Pittsburgh 17 vs.  LESS THAN 300 YARDS NET OFFENSE  229 yards, New Orleans 38, Green Bay 3 @ New Orleans, 09/12/21 11 to, Green Bay 25, Cincinnati 22 @ Cincinnati, 10/10/21 31 to, Green Bay 25, Cincinnati 22 @ Cincinnati, 10/10/21 33 to, Green Bay 41, Chicago 25 vs. Chicago, FORCED THREE+ TURNOVERS  3 to, New Orleans 38, Green Bay 3 @ New Orleans, 09/12/21 35 PECIAL TEAMS  108 yards, Randall Cobb. 6-T.Morstead kicks 73 yards from 80 35 to 68 -8 -8 +8 Cobb for 108 yards, TOUCHOOWN, vs. New Orleans, 09/98/11 New Orleans, 09/08/11 N	62 yards, Green Bay 27, Pittsburgh 17 vs. Pittsburgh, 10/03/21	LESS THAN 100 RUSHING YARDS	96 yards, Green Bay 35, Detroit 17 vs. Detroit, 09/20/21
ESS THAN 300 YARDS NET OFFENSE  229 yards, New Orleans 38, Green Bay 26, Cincinnati, 10/10/21  1 to, Green Bay 25, Cincinnati 22 @ Cincinnati, 10/10/21  3 to, Green Bay 41, Chicago 25 vs. Chicago, FORCED THREE+ TURNOVER  3 to, New Orleans 38, Green Bay 3 @ New Orleans, 09/12/21  SPECIAL TEAMS  108 yards, Randall Cobb. 6-T.Morstead kicks 73 yards from NO 35 to 68 -8. 18-R.Cobb for 108 yards, TOUCHDOWN. vs. Nov Orleans, 09/12/21  SPECIAL TEAMS  KICKOFF RETURNED FOR A TOUCHDOWN  WICKOFF RETURNED FOR A TOUCHDOWN  PUNT RETURNED FOR A TOUCHDOWN  BLOCKED FIELD GOAL RETURNED FOR A TOUCHDOWN  BLOCKED FIELD GOAL RETURNED FOR A TOUCHDOWN  BLOCKED FIELD GOAL RETURNED FOR A TOUCHDOWN  CREATER-6-A-Bows, Holder-11-M-Hasselbeck, Unsportsmanking at SEA 92. 445-Springs for 61 yards, TOUCHDOWN. Vs. Seattle, 11/10/19/3  BLOCKED PUNT RETURNED FOR A TOUCHDOWN  BLOCKED PUNT RETURNED FOR A TOUCHDOWN  BLOCKED FIELD GOAL RETURNED FOR A TOUCHDOWN  CREATER-6-B.Daws, Holder-11-M-Hasselbeck, Unsportsmanking at SEA 92. 445-Springs for 61 yards, TOUCHDOWN. Vs. Seattle, 11/10/19/3  BLOCKED PUNT RETURNED FOR A TOUCHDOWN  BLOCKED PUNT RETURNED FOR A TOUCHDOWN  BLOCKED PUNT RETURNED FOR A TOUCHDOWN  BLOCKED FIELD GOAL  BLOCKED FIELD GOAL  BLOCKED FIELD GOAL  Center-43-Handley, Holder-7-C.Bojorquez. @ Sar Francisco, 09/16/18  BLOCKED FIELD GOAL  MADE FIELD GOAL  BLOCKED FIELD GOAL  MADE FIELD GOAL  BLOCKED FIELD GOAL  MADE FIELD GOAL  MADE FIELD GOAL  MADE FIELD GOAL  Center-43-Handley, Holder-7-C.Bojorquez. @ Sar Francisco, 09/26/21  BLOCKED FIELD GOAL  MADE FIELD GOAL  MADE FIELD GOAL  MADE FIELD GOAL  Center-43-Handley, Holder-7-C.Bojorquez. @ Sar Francisco, 09/26/21  BLOCKED PUNT  MADE FIELD GOAL  MADE FIELD GOAL  MADE FIELD GOAL  MADE FIELD GOAL  Center-43-Handley, RECOVERED by H5T-S1-D.Obe at 68 32. PHANTON, VS. Minnesota, 17-10/16/10/10/11/15  METON GOAL PART FI	104 yards, Green Bay 40, Tennessee 14 vs. Tennessee, 12/27/20	LESS THAN 150 NET PASSING YARDS	96 yards, Green Bay 24, Carolina 16 vs. Carolina, 12/19/20
Titsburgh, 10/03/21  1 to, Green Bay 25, Cincinnati 22 @ Cincinnati, 10/10/21  3 to, Green Bay 25, Cincinnati 22 @ Cincinnati 10/10/21  3 to, Green Bay 41, Chicago 25 vs. Chicago, FORCED THREE+ TURNOVERS 3 to, New Orleans 38, Green Bay 3 @ New Orleans, 11/29/20  SPECIAL TEAMS  10/10/21  3 to, New Orleans 38, Green Bay 3 @ New Orleans, 11/29/20  SPECIAL TEAMS  10/10/21  10/10/21  SPECIAL TEAMS  10/10/21  SPECIAL TEAMS  10/10/21  SPECIAL TEAMS  10/10/21  10/10/21  SPECIAL TEAMS  10/10/21  SPECIAL TEAMS  10/10/21  10/10/21  10/10/21  SPECIAL TEAMS  10/10/21  10/10/21  SPECIAL TEAMS  10/10/21  10/10/21  10/10/21  10/10/21  10/10/21  10/10/21  10/10/21  10/10/21  10/10/21  10/10/21  10/10/21  10/10/21  10/10/21  10/10/21  10/10/21  10/10/21  10/10/21  10/10/21  10/10/21  10/10/21  10/10/21  10/10/21  10/10/21  10/10/21  10/10/21  10/10/21  10/10/21  10/10/21  10/10/21  10/10/21  10/10/21  10/10/21  10/10/21  10/10/21  10/10/21  10/10/21  10/10/21  10/10/21  10/10/21  10/10/21  10/10/21  10/10/21  10/10/21  10/10/21  10/10/21  10/10/21  10/10/21  10/10/21  10/10/21  10/10/21  10/10/21  10/10/21  10/10/21  10/10/21  10/10/21  10/10/21  10/10/21  10/10/21  10/10/21  10/10/21  10/10/21  10/10/21  10/10/21  10/10/21  10/10/21  10/10/21  10/10/21  10/10/21  10/10/21  10/10/21  10/10/21  10/10/21  10/10/21  10/10/21  10/10/21  10/10/21  10/10/21  10/10/21  10/10/21  10/10/21  10/10/21	139 yards, Green Bay 23, Minnesota 10 @ Minnesota, 12/23/19	LESS THAN 200 YARDS NET OFFENSE	198 yards, San Francisco 37, Green Bay 8 @ San Francisco, 11/24/19
10/10/21 31 to, Green Bay 41, Chicago 25 vs. Chicago, SPECIAL TEAMS  108 yards, Randall Cobb: 6-T.Morstead kicks 73 yards from 80 35 to 88 -8. 18-R. Cobb for 108 yards, TOUCHDOWN, vs. More Orleans, 209/12/21  85 yards, Randall Cobb: 6-T.Morstead kicks 73 yards from 80 35 to 88 -8. 18-R. Cobb for 108 yards, TOUCHDOWN, vs. More Orleans, 209/18/11  73 yards, Andre Roberts: 2-M. Crosby kicks 64 yards from 68 35 to NY J. 1.9-A. Roberts for 99 yards, TOUCHDOWN, vs. New Orleans, 209/18/11  74 yards, Micah Hyde: (6.04) 6-S. Martin punts 45 yards to 68 45, Center-48-D. Muhlbach, 3-3-M. Hyde for 55 yards, TOUCHDOWN, vs. Detroit, 12/28/14  85 yards, Micah Hyde: (6.04) 6-S. Martin punts 45 yards to 68 45, Center-48-D. Muhlbach, 3-3-M. Hyde for 55 yards, TOUCHDOWN, vs. Detroit, 12/28/14  86 LOCKED FIELD GOAL RETURNED FOR A TOUCHDOWN  87 yards, Willie Buchanon: Chester Marcol, kicker © New Orleans, 12/17/772  88 LOCKED FIELD GOAL RETURNED FOR A TOUCHDOWN  88 LOCKED FIELD GOAL RETURNED FOR A TOUCHDOWN  89 yards, Andre Roberts: 2-M. Crosby 51-M. September, 12/16/206/20  77 yards, Jalen Reagor. (6.48) 6-J. Scott punts 52 yards to PH127, Center-48-Handley, 18-J. Reagor for 73 yards, TOUCHDOWN, PENALTY on GB-1-M. Hasselbeck, RECOVERED by GB-37-Laskson at MM+1. TOUCHDOWN, PENALTY on GB-1-M. Hasselbeck, Unsportsmanike Conduct, 15 yards, enforced between downs: vs. Seattle, 110/19/9  89 yards, Andre Roberts: 2-M. Crosby 51 yards from GB 35 to NYJ. 1.9-A. Roberts: 2-M. Crosby 51 yards from GB 35 to NYJ. 1.9-A. Roberts: 2-M. Crosby 51 yard field goal is BLOCKED by 68-37-Laskson at MM+1. TOUCHDOWN, vs. Minnesota, 90/16/18  81 LOCKED FIELD GOAL OF 50 YARDS OR LONGER  82 yards, Chris Boswell: (5.46) 9-C. Boswell 52 yard field goal is GOOD, Center-48-D. Hart, Holder-8-D. Harvin, vs. Pillsdefer-9-Harvin, vs. Pillsdefer	282 yards, Green Bay 27, Pittsburgh 17 vs. Pittsburgh, 10/03/21	LESS THAN 300 YARDS NET OFFENSE	229 yards, New Orleans 38, Green Bay 3 @ New Orleans, 09/12/21
SPECIAL TEAMS  108 Yards, Randall Cobb: 6-T.Morstead kicks 73 yards from NO 35 to G8 -8. 18-R.Cobb for 108 yards, TOUCHDOWN, vs. New Orleans, 09/08/11  55 Yards, Micah Hyde: (6-04) 6-S.Martin punts 45 yards to B8 45, Center-48-B.Mihlbach. 33-M. Hyde for 55 yards, TOUCHDOWN, vs. Detroit, 12/28/14  PUNT RETURNED FOR A TOUCHDOWN  FILIPPORT A TOUCHDOWN TO 19-M. J. 19-A.Roberts for 99 yards, TOUCHDOWN, vs. Detroit, 12/28/14  PUNT RETURNED FOR A TOUCHDOWN  FILIPPORT A TOUCHDOWN  FILIPPORT A TOUCHDOWN  G8-24-R.Greene was injured during the play. vs. Philadelphia, 12/26/20  Lamar King: (8-10) 8-R.Longwell 50 yard field goal is BLOCKED 19-81-10-19-08-19-19-19-19-19-19-19-19-19-19-19-19-19-	1 to, Green Bay 25, Cincinnati 22 @ Cincinnati, 10/10/21	AT LEAST ONE TURNOVER	2 to, Green Bay 25, Cincinnati 22 @ Cincinnati, 10/10/21
108 yards, Randall Cobb: 6-T.Morstead kicks 73 yards from NO 35 to SB -8. 18-R.Cobb for 108 yards, TOUCHDOWN. VS. New Orleans, 190/38/11  55 yards, Micah Hyde: (6.04) 6-S.Martin punts 45 yards to 68 45. Center-48-D.Minlbach. 33-M.Hyde for 55 yards, 100CHDOWN. VS. Detroit, 12/28/14  PUNT RETURNED FOR A TOUCHDOWN  73 yards, Jalen Reagor: (6.48) 6-J.Scott punts 52 yards to 6PH127, Center-43-B.Radley, 184_Reagor for 73 yards, TOUCHDOWN  RECOVERED by SEA-42-8. Springs to f6 13 2-24-S. Springs to f6 14 24-S. Spr	3 to, Green Bay 41, Chicago 25 vs. Chicago, 11/29/20	FORCED THREE+ TURNOVERS	3 to, New Orleans 38, Green Bay 3 @ New Orleans, 09/12/21
NO 35 to 68 -8.18-R.Cobb for 108 yards, TOUCHDOWN. VS. New Orleans, 09/08/11  55 yards, Micha Hyde: (6:04) 6-5 Martin punts 45 yards to 68 45. Center-49-D Michaed. 33-M Hyde for 55 yards, Michael Port of 59 yards, Punt RETURNED FOR A TOUCHDOWN  BLOCKED PUNT RETURNED FOR A TOUCHDOWN  BLOCKED PUNT RETURNED FOR A TOUCHDOWN  BYAIR SHAPE PUNT RETURNED FOR A TOUCHDOWN  BYAIR BYAIR SHAPE PUNT RETURNED FOR A TOUCH		SPECIAL TEAMS	
B8 45, Center-43-B.Minhlbardt, 33-M.Hyde for 55 yards, TOUCHDOWN. vs. Detroit, 12/28/14  PUNT RETURNED FOR A TOUCHDOWN  PHI 27, Center-43-B.Badley, 18-J.Reagor for 73 yards, TOUCHDOWN  BPH 27, Center-43-B.Badley, 18-J.Reagor for 73 yards, TOUCHDOWN  B-24-R.Greene was injured during the play. vs. Philadelphia, 12/06/20  Lamar King; (8:10) 8-R.Longwell 50 yard field goal is BLOCKED PLANT on GB-11-M.Hsssebbeck, RECOVERED by 182-42-S.Psprings for 15 and 24-S.Psprings for 16 and 18-S.Psprings for 18-S.Psprings for 18-S.Psprings for 16 and 18-S.Psprings for 18-S.P	108 yards, Randall Cobb: 6-T.Morstead kicks 73 yards from NO 35 to GB -8. 18-R.Cobb for 108 yards, TOUCHDOWN. VS. New Orleans, 09/08/11	KICKOFF RETURNED FOR A TOUCHDOWN	GB 35 to NYJ 1. 19-A.Roberts for 99 yards, TOUCHDOWN. @
New Orleans, 12/17/72  BLOCKED FIELD GOAL RETURNED FOR A TOUCHDOWN  BLOCKED FIELD GOAL RETURNED FOR A TOUCHDOWN  GEODRICH OF STATES OF S	55 yards, Micah Hyde: (5:04) 6-S Martin punts 45 yards to GB 45, Center-48-D.Muhlbach. 33-M.Hyde for 55 yards, TOUCHDOWN, vs. Detroit, 12/28/14	PUNT RETURNED FOR A TOUCHDOWN	PHI 27, Center-43-H.Bradley. 18-J.Reagor MUFFS catch, and recovers at PHI 27. 18-J.Reagor for 73 yards, TOUCHDOWN. GB-24-R.Greene was injured during the play. VS. Philadelphia,
BLOCKED PUNT RETURNED FOR A TOUCHDOWN B.Braman, Center-6-18. Glode, RECOVERED by RBS-71-1.0.Posey at GB 0. TOUCHDOWN. vs. Minnesota, 09/16/18 S1 yards, Mason Crosby: (130) 2-M.Crosby 51 yard field goal is GODD, Center-43-41. Bradley, Holder-7-C. Bojorquez. @ San Francisco, 09/26/21 S8 yards, Mason Crosby: (6:50) 2-M.Crosby 38 yard field goal is GODD, Center-43-41. Mradley, Holder-6-P. Harvin. vs. Pittsburgh, 1070/32/1 S8 yards, Mason Crosby: (6:50) 2-M.Crosby 38 yard field goal is BLOCKED (91-A Robinson). Center-44-D.Hart, Holder-8- Vlogel I.V.D. Berlott, 11/06/17 SVOGel I.V.D. Berlott, 11/06/17 SVOGEN. S. Derlott, 11/06/17 SVOGEN. S. Derlott, 11/06/17 MAtt Wile: (7:33) 6-M. Wile punt is BLOCKED by GB-37-Jackson at MIN EIGHTA-18-AIGH, RECOVERED by 187-51-Docked at GB 32. PERLIXTY on GB-28-Khollman, Illegal be of Hands, 10 yards, SCHET-43-KHORMEN, IRLOTTED by GB-37-Jackson at MIN 1-T. TOUCHDOWN. vs. Minnesofta, 09/16/14 1-T. OUCHDOWN. vs. Minnesofta, 09/16/14	57 yards, Willie Buchanon: Chester Marcol, kicker @ New Orleans, 12/17/72	BLOCKED FIELD GOAL RETURNED FOR A TOUCHDOWN	(92-L.King), Center-60-R.Davis, Holder-11-M.Hasselbeck, RECOVERED by SEA-24-S.Springs at SEA 39. 24-S.Springs for 61 yards, TOUCHDOWN. PENALTY on GB-11-M.Hasselbeck, Unsportsmanlike Conduct, 15 yards, enforced between downs.
goal is GOOD, Center-43-H Bradley, Holder-7-C Bojorquez.  MADE FIELD GOAL OF 50 YARDS OR LONGER  goal is GOOD, Center-46-C Kuntz, Holder-6-P Harvin. V.S. Pittsburgh, 10/03/21  38 yards, Mason Crosby: (6:50) 2-M:Crosby 38 yard field goal is BLOCKED (91-A Robinson), Center-54-D:Hart, Holder-8- J. Voogel. V.S. Detroit, 11/06/17  JK Scott: (12:17) 6-J. Scott punt is BLOCKED by 38-B. Howell, Center-43-H. Bradley, RECOVERED by HST-51-D:Cole at 68 32.  PENALTY on 68-28-K-Hollman, Illegal lase of Hands, 10 yards,  BLOCKED PUNT  goal is GOOD, Center-46-C. Kuntz, Holder-6-P Harvin. V.S.  50 yards, Greg Zuerlein: (4:19) 4-C. Zuerlein 50 yard field goal is BLOCKED (95-D.Jones), Center-44-J. McQuaide, Holder-6- J. Hekker. V.S. St. Louis, 10/11/15  Matt Wille: (7:33) 6-M. Wile punt is BLOCKED by 81-G. Allison, Center-47-K. McQuaide, Holder-6-P. Harvin. V.S.  Center-47-K. McQuaide, Holder-6-P. Harvin. V.S.  Center-47-K. McQuaide, Holder-6-P. Harvin. V.S.  All Ville: (7:33) 6-M. Wile punt is BLOCKED by 81-G. Allison, Center-47-K. McQuaide, Holder-6-P. Harvin. V.S.	Geronimo Allison: (7:33) 6-M.Wile punt is BLOCKED by 81- G.Allison, Center-47-K.McDermott, RECOVERED by 68-37- J.Jackson at MIN -1. TOUCHDOWN. vs. Minnesota, 09/16/18	BLOCKED PUNT RETURNED FOR A TOUCHDOWN	B.Braman, Center-61-B.Goode, RECOVERED by HST-11-D.Posey
goal is BLÖCKED (91-A Robinson), Center-44-J.McOuaide, Holder-6- J.Vogel. Vs. Detroit, 11/06/17  JK Scott: (12-17) 6-J.Scott punt is BLOCKED by 38-B.Howell, Center-43-H.Bradley, ReCOVERED by HST-51-D.Cole at 68 32. PERIALTY on 68-29-K.Hollman, Illegal Jse of Hands, 10 yards, BLOCKED PUNT  BLOCKED PUNT  Genter-47-K.McDemondt, RECOVERED by 16-37-J.Jackson at MIN T-1. TOUCHOWN, vs. Minnesott, 09/16/16/16 T-1. TOUCHOWN, vs. Minnesott, 09/16/16/16 T-1. TOUCHOWN, vs. Minnesott, 09/16/16/16	51 yards, Mason Crosby: (:03) 2-M.Crosby 51 yard field goal is GOOD, Center-43-H.Bradley, Holder-7-C.Bojorquez. @ San Francisco, 09/26/21	MADE FIELD GOAL OF 50 YARDS OR LONGER	goal is GOOD, Center-46-C.Kuntz, Holder-6-P.Harvin. VS.
Center-43-H.Bradley, RECOVERED by HST-51-0.Cole at GB 32.  BLOCKED PUNT  Center-47-K.McDermott, RECOVERED by GB-37-J.Jackson at MIN PENALTY on GB-29-K.Hollman, Illegal Use of Hands, 10 yards,  1. TOUCHDOWN. Vs. Minnesota, 09/16/18	38 yards, Mason Crosby: (6:50) 2-M.Crosby 38 yard field goal is BLOCKED (91-A.Robinson), Center-54-D.Hart, Holder-8-J.Vogel. vs. Detroit, 11/06/17	BLOCKED FIELD GOAL	goal is BLOCKED (95-D.Jones), Center-44-J.McQuaide, Holder-6-
	JK Scott: (12:17) 6-J.Scott punt is BLOCKED by 38-B.Howell, Center-43-H.Bradley, RECOVERED by HST-51-D.Cole at GB 32. PENALTY on GB-29-K.Hollman, Illegal Use of Hands, 10 yards, enforced at GB 32. @ Houston, 10/25/20	BLOCKED PUNT	Center-47-K.McDermott, RECOVERED by GB-37-J.Jackson at MIN

### THE LAST TIME

	THE EAST TIME	
Mason Crosby: 2-M.Crosby extra point is No Good, Hit Left Upright, Center-43-H.Bradley, Holder-7-C.Bojorquez. @ Cincinnati, 10/10/21	MISSED POINT AFTER TOUCHDOWN ATTEMPT	Jake Elliött: 4-J.Elliött extra point is No Good, Wide Right, Center-45-R.Lovato, Holder-1-C.Johnston. VS. Philadelphia, 12/06/20
Dan Bailey [Tony Brown blocked]: 5-D.Bailey extra point is Blocked (28-T.Brown), Center-58-A.Cutting, Holder-2-B.Colquitt. vs. Minnesota, 09/15/19	POINT AFTER TOUCHDOWN ATTEMPT BLOCKED	Mason Crosby [Ra'Shede Hageman blocked]: 2- M.Crosby extra point is Blocked (77-R.Hageman), Center-61- B.Goode, Holder-8-T.Masthay. vs. Atlanta, 12/08/14
Jermaine Whitehead: 2-M.Crosby kicks onside 14 yards from GB 35 to GB 49. RECOVERED by GB-35-J.Whitehead. @ Detroit, 12/31/17	SUCCESSFUL ONSIDE KICK	Michael Thomas: 7-K.Fairbaim kicks onside 18 yards from HST 35 to GB 47. RECOVERED by HST-28-M.Thomas. @ Houston, 10/25/20
$5\ fg,MasonCrosby:(37,40,31,48,36)$ vs. Minnesota, $09/16/18$	FIVE FIELD GOALS	5 fg, Matt Prater: (26, 22, 41, 51, 54) vs. Detroit, 10/14/19
4 fg, Mason Crosby: (44, 44, 22, 49) @ Cincinnati, 10/10/21	FOUR FIELD GOALS	4 fg, Rodrigo Blankenship: (37, 32, 43, 39) @ Indianapolis, 11/22/20
3 fg, Mason Crosby: (54, 38, 51) @ San Francisco, 09/26/21	THREE FIELD GOALS	3 fg, Cairo Santos: (30, 27, 20) @ Chicago, 01/03/21
	TEAM/MISCELLANEOUS	
522 yards, Green Bay 522, Minnesota 382 @ Minnesota, 09/13/20	500 TOTAL YARDS OF OFFENSE	563 yards, Dallas 563, Green Bay 335 @ Dallas, 10/06/19
466 yards, Green Bay 466, Cincinnati 367 @ Cincinnati, 10/10/21	400 TOTAL YARDS OF OFFENSE	420 yards, Indianapolis 420, Green Bay 367 @ Indianapolis, 11/22/20
ST: (3:38) (Shotgur) A. Rodgers pass short right to D. Adams for 6 yards, TDUCHODWN ST: (10:45) (No Huddle, Shotguri) A. Rodgers pass deep right to J. Albelson for 27 yards, TDUCHODWN ST: (14:52) (Shotguri) A. Rodgers pass short left to E. Lacy for 32 yards, TDUCHODWN ST: (2:04) E. Lary layords, TDUCHODWN ST: (2:04) E. Lary right tackle for 1 yard, TDUCHDOWN.DEF: (6:07) (No Huddle, Shotguri) M. Sanchez pass short right intended for 8 Celek INTERCEPTED by J. Peppers at G8 48. J. Peppers for 52 yards, TDUCHODWN, PENALTY on PHI-M. Sanchez, Low Block, 15 yards, enforced between downs.DEF: (10:49) (No Huddle, Shotguri) M. Sanchez FURMEES (Aborder) at G8 39, RECOVERED by G8-C. Hayward at PHI 49. C. Hayward for 49 yards, TDUCHDOWN, PC: (2:18) J. Ones punts 50 yards to G8 25, Center-J. Dorenbos. M-Hyde for 75 yards, TDUCHDOWN, DENALTY on G8, Unpoportsmallies Gonduct, 15 yards, enforced between downs. Vs. Philladelphia, 11/16/14	TOUCHDOWN ON OFFENSE, DEFENSE AND Special Teams	ST: (8-52) (Shotgun) J.Freeman pass short right to D.Ward for 6 yards, TOUCHOOWN.ST: (11-44) (Shotgun) J.Freeman pass (Heft to K.Winsdur for 7 yards, T.UCHOOWN.ST: (4-20) (Shotgun) J.Freeman pass short right to S.Stroughter for 7 yards, TOUCHOOWN.DF: (52) (Shotgun) A Rodgers pass deep let intended for D.Driver INTERCEPTED by T.Jackson at 68 35. T.Jackson for 35 yards, TOUCHOOWN.DF: (12-20) (Point formation) J.Kapinos punt is BLOCKED by G.Hayes, Center-10 (1998) (Point Stormation) J.Kapinos punt is BLOCKED by G.Hayes, Center-10 (1998) (Point Stormation) J.Kapinos punt is BLOCKED by G.Hayes, Center-10 (1998) (Point Stormation) J.Kapinos punt is BLOCKED by G.Hayes, Center-10 (1998) (Point Stormation) J.Kapinos punt is BLOCKED by G.Hayes, Center-10 (1998) (Point Stormation) (Point Stor
Jamaal Williams: TWO-POINT CONVERSION ATTEMPT. 30- J.Williams rushes up the middle. ATTEMPT FAILS. The Replay Official reviewed the short of the goal line ruling, and the play was REVERSED. TWO-POINT CONVERSION ATTEMPT. 30-J.Williams rushes up the middle. ATTEMPT SUCCEEDS. VS. Minnesota, 11/01/20	MADE TWO-POINT CONVERSION	Joe Burrow: Two-PoliNT CONVERSION ATTEMPT. 9-J.Burrow pass to 85-T.Higgins is complete. ATTEMPT SUCCEEDS. @ Cincinnati, 10/10/21
Aaron Jones: TWO-POINT CONVERSION ATTEMPT. 33- A.Jones rushes right guard. ATTEMPT FAILS. vs. Tennessee, 12/27/20	FAILED TWO-POINT CONVERSION	Dwayne Haskins Jr.: TWO-POINT CONVERSION ATTEMPT. 7-D.Haskins rushes left tackle. ATTEMPT FAILS. VS. Washington, 12/08/19
Green Bay 53, Philadelphia 20 vs. Philadelphia, 11/16/14	50 POINTS	New Orleans 51, Green Bay 29 @ New Orleans, 11/24/08
Green Bay 40, Tennessee 14 vs. Tennessee, 12/27/20	40 POINTS	Washington 42, Green Bay 24 @ Washington, 11/20/16
Green Bay 25, Cincinnati 22 @ Cincinnati, 10/10/21	OVERTIME WIN	Indianapolis 34, Green Bay 31 @ Indianapolis, 11/22/20
Indianapolis 34, Green Bay 31 @ Indianapolis, 11/22/20	OVERTIME LOSS	Green Bay 25, Cincinnati 22 @ Cincinnati, 10/10/21
Minnesota 29, Green Bay 29 vs. Minnesota, 09/16/18	OVERTIME TIE	Minnesota 29, Green Bay 29 vs. Minnesota, 09/16/18
0 to, Green Bay 30, San Francisco 28 @ San Francisco, 09/26/21	NO TURNOVERS	0 to, New Orleans 38, Green Bay 3 @ New Orleans, 09/12/21

# TRANSACTIONS BY DATE

				0/04			2.
		. PLAYER	TRANSACTION	8/24		Kamal Martin	Released
10/9	CB	Jaire Alexander	Placed on injured reserve	8/24	S	Will Redmond	Placed on injured reserve
10/9	G	Ben Braden	Elevated from the practice squad to the active roster for gameday	8/23 8/20	TE WR	Daniel Crawford Damon Hazelton	Released Signed
10/9	DL	Tyler Lancaster	Activated from reserve/COVID-19 list	8/20	CB	Dominique Martin	Released
10/9	WR	Equanimeous St. Brown	Elevated from the practice squad to the	8/18	QB	Jake Dolegala	Signed
10/5	****	Equaminous of Brown	active roster for gameday	8/18	CB	Josh Jackson	Traded to New York Giants in exchange
10/7	LB	Chauncey Rivers	Placed on injured reserve	0/10	OD	oosii ouoksoii	for CB Isaac Yiadom
10/7	LB	Jaylon Smith	Signed	8/18	CB	Stanford Samuels	Released
10/6	CB	Rasul Douglas	Signed off of Arizona Cardinals Practice	8/18	CB	Isaac Yiadom	Acquired from New York Giants in
			Sqaud				exchange for CB Josh Jackson
10/2	WR	Equanimeous St. Brown	Elevated from the practice squad to the	8/17	G/T	Zack Johnson	Released
			active roster for gameday as a COVID-19 replacement	8/17	TE	Isaac Nauta	Placed on injured reserve
10/2	WR	Marquez Valdes-Scantling	Placed on injured reserve	8/17	WR	DeAndre Thompkins	Placed on injured reserve
9/28	TE	Tyler Davis	Signed off of Indinapolis Colts Practice	8/16	G/T	Jon Dietzen	Released
		.,	Squad	8/16	Р	Ryan Winslow	Released
9/28	DL	Tyler Lancaster	Placed on reserve/COVID-19 list	8/12	CB	Dominique Martin	Signed
9/25	TE	Dominique Dafney	Placed on injured reserve	8/12	LB	Randy Ramsey	Placed on injured reserve Claimed off waivers from BAL
9/21	DL	Abdullah Anderson	Released from practice squad	8/6 8/5	LB LS	Chauncey Rivers	
9/21	G/T	Jacob Capra	Released from practice squad	8/4	DL	Joe Fortunato Josh Avery	Released Signed
9/21	S	Shawn Davis	Signed to practice squad	8/4	LB	Ray Wilborn	Activated from reserve/COVID-19 list
9/21	DL	RJ McIntosh	Signed to practice squad	8/3	TE	Daniel Crawford	Signed
9/21	TE	Jace Sternberger	Released	8/3	WR	Bailey Gaither	Placed on reserve/retired list
9/20	WR	Equanimeous St. Brown	Elevated from the practice squad to the	7/31	G	Simon Stepaniak	Placed on reserve/retired list
9/17	LB	La Darius Hamilton	active roster for gameday	7/29	T	Dennis Kelly	Signed
3/17	LD	La'Darius Hamilton	Signed off of Tampa Bay Buccaneers Practice Sqaud	7/28	WR	Randall Cobb	Acquired via Trade from Houston
9/4	Р	Corey Bojorquez	Acquired from Los Angeles Rams in				Texans
		,,	exchange for 2023 sixth-round draft	7/27	QB	Blake Bortles	Released
			pick	7/27	QB	Jake Dolegala	Released
9/2	DL	Willington Previlon	Released from practice squad	7/24	LB	Ray Wilborn	Placed on reserve/COVID-19 list
9/2	LS	Steven Wirtel	Signed to practice squad	7/23	WR	Amari Rodgers	Signed
9/1	DT	Abdullah Anderson	Signed to practice squad	6/10	QB	Jake Dolegala	Signed
9/1	QB	Kurt Benkert	Signed to practice squad	6/10	DL	Anthony Rush	Released
9/1	WR	Chris Blair	Signed to practice squad	6/9	LB	De'Vondre Campbell	Signed
9/1	G	Ben Braden	Signed to practice squad	6/9	RB	Mike Weber	Released
9/1	G/T	Jacob Capra Kabion Ento	Signed to practice squad Signed to practice squad	6/2	CB	Eric Stokes	Signed
9/1	CB S	Innis Gaines		5/26	WR	DeAndre Thompkins	Signed
9/1	LB	Tipa Galleai	Signed to practice squad Signed to practice squad	5/24	CB	KeiVarae Russell	Released
9/1	TE	Bronson Kaufusi	Signed to practice squad	5/17	QB	Kurt Benkert	Signed
9/1	K	JJ Molson	Signed to practice squad	5/14	RB	Kylin Hill	Signed
9/1	DL	Willington Previlon	Signed to practice squad	5/14	CB	Shemar Jean-Charles	Signed Signed
9/1	WR	Equanimeous St. Brown	Signed to practice squad	5/14	LB C/G	Isaiah McDuffie	
9/1	RB	Patrick Taylor	Signed to practice squad	5/14	T/G	Josh Myers Royce Newman	Signed Signed
9/1	T/G	Cole Van Lanen	Signed to practice squad	5/14	DL	T.J. Slaton	
9/1	LB	Ray Wilborn	Signed to practice squad	5/14	T/G	Cole Van Lanen	Signed Signed
9/1	WR	Juwann Winfree	Signed to practice squad	5/13	QB	Blake Bortles	Signed
8/31	DT	Abdullah Anderson	Released	5/3	G/T	Jacob Capra	Agreed to terms
8/31	T	David Bakhtiari	Placed on reserve/physically unable to	5/3	G/T	Coy Cronk	Agreed to terms
			perform	5/3	G/T	Jon Dietzen	Agreed to terms
8/31	WR	Reggie Begelton	Released	5/3	WR	Bailey Gaither	Agreed to terms
8/31	QB	Kurt Benkert	Released	5/3	DL	Jack Heflin	Agreed to terms
8/31	G	Ben Braden	Released	5/3	DL	Carlo Kemp	Agreed to terms
8/31	G/T	Jacob Capra	Released	5/3	S	Christian Uphoff	Agreed to terms
8/31	G/T	Coy Cronk	Released	4/2	S	Will Redmond	Re-signed
8/31	CB	Stephen Denmark	Released	3/30	DL	Tyler Lancaster	Re-signed
8/31	CB	Kabion Ento	Released	3/30	TE	Marcedes Lewis	Re-signed
8/31	CB S	Rojesterman Farris	Released	3/26	RB	Aaron Jones	Re-signed
8/31	LB	Innis Gaines Tipa Galeai	Released Released	3/26	CB	Kevin King	Re-signed
8/31	LB	De'Jon Harris	Released	3/24		Joe Fortunato	Signed
8/31	WR	Damon Hazelton	Released	3/12	TE	John Lovett	Released
8/31	TE	Bronson Kaufusi	Released	2/19	LB	Christian Kirksey	Released
8/31	DL	Carlo Kemp	Released	2/19	T	Rick Wagner	Released
8/31	K	JJ Molson	Released	1/26	WR	Reggie Begelton	Signed
8/31	DL	Willington Previlon	Released	1/26	C	Jake Hanson	Signed
8/31	LB	Delontae Scott	Released	1/26	K	JJ Molson	Signed
8/31	Р	JK Scott	Released	1/26	CB	KeiVarae Russell	Signed
8/31	WR	Equanimeous St. Brown	Released	1/26	DL WR	Delontae Scott Juwann Winfree	Signed
8/31	TE	Jace Sternberger	Placed on reserve/suspended				Signed
8/31	RB	Patrick Taylor	Released	1/25	LB I B	Tipa Galeai De'Jon Harris	Signed Signed
8/31	S	Christian Uphoff	Released	1/25	G	Zack Johnson	Signed
8/31	T/G	Cole Van Lanen	Released	1/25	TE	Isaac Nauta	Signed
8/31	LB	Ray Wilborn	Released	1/25	DL	Willington Previlon	Signed
8/31	RB	Dexter Williams	Released	1/25	DL	Anthony Rush	Signed
8/31	WR	Juwann Winfree	Released	1/25	CB	Stanford Samuels	Signed
8/27	QB	Jake Dolegala	Released	1/25	RB	Mike Weber	Signed
8/27	CB	Rojesterman Farris	Signed	1/25		Dexter Williams	Signed
8/25	DL	Abdullah Anderson	Signed	1/25	P	Ryan Winslow	Signed
8/25		Chris Blair	Released	1/25		Brian Price	Reverted to practice squad
8/25	CB	Stephen Denmark	Signed	1/25	CB	KeiVarae Russell	Reverted to practice squad
8/25	WR	Devin Funchess	Placed on injured reserve	1/25		Tramon Williams	Reverted to practice squad
8/24	DL	Josh Avery	Released				
8/24	CB	Ka'dar Hollman	Traded to Houston Texans in exchange				
			for a 2022 seventh-round pick				

### TRANSACTIONS BY PLAYER

Gaines, Innis - S 8/31/21 Released 9/1/21 Signed to practice squad Previlon, Willlington - DL 1/25/21 Signed 8/31/21 Released 9/1/12 Signed to practice squad 9/2/21 Released from practice squad Alexander, Jaire - CB 10/9/21 Placed on injured reserve Anderson, Abdullah - DL 8/25/21 Signed 8/31/21 Released 9/1/12 Signed to practice squad 9/21/21 Released from practice squad Gaither, Bailey - WR 5/3/21 Agreed to terms 8/3/21 Placed on reserve/retired list Galeai, Tipa - LB 1/25/21 Signed 8/3/1/21 Released 9/1/21 Signed to practice squad Ramsey, Randy - LB 8/12/21 Placed on injured reserve Avery, Josh - DL 8/4/21 Signed 8/24/21 Released Redmond, Will - S 4/2/21 Re-signed 8/24/21 Placed on injured reserve Hamilton, La'Darius - LB 9/20/21 Signed off of Tampa Bay Buccaneers practice sqaud Bakhtiari, David - T 8/31/21 Placed on reserve/physically unable to perform Rivers, Chauncey - LB 8/6/21 Claimed off waivers from BAL 10/7/21 Placed on injured reserve Hanson, Jake - C 1/26/21 Signed Rodgers, Amari - WR 7/23/21 Signed rookie contract Begelton, Reggie - WR 1/26/21 Signed 8/31/21 Released Harris, De'Jon - LB 1/25/21 Signed 8/31/21 Released Russell, KeiVarae - CB 1/26/21 Signed 5/24/21 Released Benkert, Kurt - QB 5/17/21 Signed 8/31/21 Released 9/1/21 Signed to practice squad Hazelton, Damon - WR 8/20/21 Signed 8/31/21 Released Rush, Anthony - DL 1/25/21 Signed 6/10/21 Released Blair, Chris - WR 8/25/21 Released 9/1/21 Signed to practice squad Heflin, Jack - DL 5/3/21 Agreed to terms Samuels, Stanford - CB 1/25/21 Signed 8/18/21 Released Bojorquez, Corey - P 9/4/21 Acquired from Los Angeles Rams in exchange for 2023 sixth-round draft pick Hill, Kylin - RB 5/14/21 Signed rookie contract Scott, Delontae - LB 1/26/21 Signed 8/31/21 Released Hollman, Ka'dar - CB 8/24/21 Traded to Houston Texans in exchange for a 2022 sev-enth-round pick Bortles, Blake - QB 5/13/21 Signed 7/27/21 Released Scott, JK - P 8/31/21 Released Jackson, Josh - CB 8/18/21 Traded to New York Giants in exchange for CB Isaac Yiadom Braden, Ben - G 8/31/21 Released 9/1/21 Signed to practice squad 10/9/21 Elevated from the practice squad to the active roster for nameday Slaton, T.J. - DL 5/14/21 Signed rookie contract Jean-Charles, Shemar - CB 5/14/21 Signed rookie contract Smith, Jaylon - LB 10/7/21 Signed St. Brown, Equanimeous - WR
8/31/21 Released
9/1/21 Signed to practice squad
9/20/21 Elevated from the practice
squad to the active roster for
gameday
10/2/21 Elevated from the practice
cound to the active roster Johnson, Zack - G/T 1/25/21 Signed 8/17/21 Released Campbell, De'Vondre - LB 6/9/21 Signed Capra, Jacob - G/T 5/3/21 Agreed to terms 8/31/21 Released 9/1/21 Signed to practice squad 9/21/21 Released from practice squad Jones, Aaron - RB 3/26/31 Re-signed Kaufusi, Bronson - TE 8/31/21 Released 9/1/21 Signed to practice squad Elevated from the practice squad to the active roster for gameday as a COVID-19 replacement Elevated from the practice squad to the active roster for gameday Cobb., Randall - WR 7/28/21 Acquired via Trade from Houston Texans 10/9/21 Kelly, Dennis - T 7/29/21 Signed Crawford, Daniel - TE 8/3/21 Signed 8/23/21 Released Kemp, Carlo - DL 5/3/21 Agreed to terms 8/31/21 Released Stepaniak, Simon - G 7/31/21 Placed on reserve/retired list Sternberger, Jace - TE 8/31/21 Placed on reserve/suspended 9/21/21 Released Cronk, Coy - G/T 5/3/21 Agreed to terms 8/31/21 Released King, Kevin - CB 3/26/31 Re-signed Kirksey, Christian - LB 2/19/21 Released Stokes, Eric - CB 6/2/21 Signed rookie contract Davis, Tyler - TE 9/28/21 Signed off of Indianapolis Colts practice sqaud Lancaster, Tyler - DL 3/30/31 Re-signed 9/28/21 Placed on reserve/COVID-19 Taylor, Patrick - RB 8/31/21 Released 9/1/21 Signed to practice squad Davis, Shawn - S 9/21/21 Signed to practice squad Thompkins, DeAndre - WR 5/26/21 Signed 8/17/21 Placed on injured reserve 10/9/21 Activated from reserve/ COVID-19 list Dafney, Dominique - TE 9/25/21 Placed on injured reserve Lewis, Marcedes - TE 3/30/31 Re-signed Denmark, Stephen - CB 8/25/21 Signed 8/31/21 Released Uphoff, Christian - S 5/3/21 Agreed to terms 8/31/21 Released Lovett, John - TE 3/12/21 Released Van Lanen, Cole - T/G 5/14/21 Signed rookie contract 8/31/21 Released 9/1/21 Signed to practice squad Dietzen, Jon - G/T 5/3/21 Agreed to terms 8/16/21 Released Martin, Dominique -CB 8/12/21 Signed 8/20/21 Released Douglas, Rasul - CB 10/6/21 Signed off of Arizona Cardinals practice sqaud Martin, Kamal - LB 8/24/21 Released Wagner, Rick - T 2/19/21 Released **Dolegala, Jacob - QB** 6/10/21 Signed 7/27/21 Released 8/18/21 Signed 8/27/21 Released Weber, Mike -RB 1/25/21 Signed 6/9/21 Released McDuffie, Isaiah - LB 5/14/21 Signed rookie contract McIntosh, RJ - DL 9/21/21 Signed to practice squad Wilborn, Ray - LB
7/24/21 Placed on reserve/COVID-19
ist
8/4/21 Activated from reserve/
COVID-19 list
8/31/21 Released
9/1/21 Signed to practice squad Molson, JJ - K 1/26/21 Signed 8/31/21 Released 9/1/21 Signed to practice squad Ento, Kabion - CB 8/31/21 Released 9/1/21 Signed to practice squad Farris, Rojesterman - CB 8/27/21 Signed 8/31/21 Released Myers, Josh - C/G 5/14/21 Signed rookie contract Williams, Dexter - RB 1/25/21 Signed 8/31/21 Released

Newman, Royce - T/G 5/14/21 Signed rookie contract

Nauta, Isaac - TE 1/25/21 Signed 8/17/21 Placed on injured reserve

Winfree, Juwann - WR 1/26/21 Signed 8/31/21 Released 9/1/21 Signed to practice squad

Fortunato, Joe - LS 3/24/21 Signed 8/15/21 Released

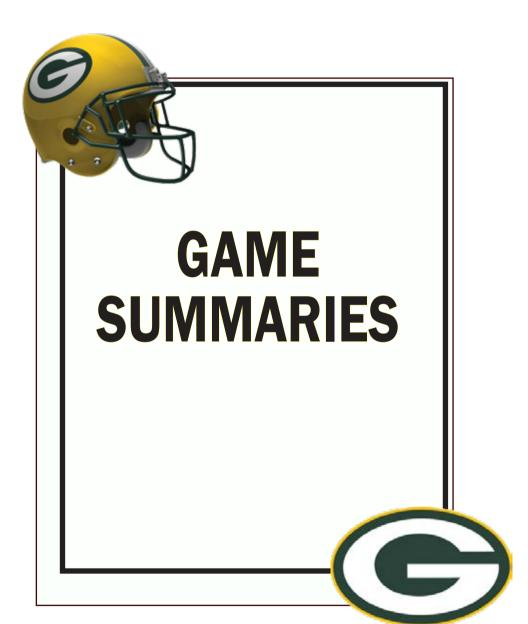
Funchess, Devin - WR 8/25/21 Placed on injured reserve

Winslow, Ryan - P 1/25/21 Signed 8/16/21 Released

Wirtel, Steven - LS 9/2/21 Signed to practice squad

Valdes-Scantling, Marquez - WR 10/2/21 Placed on injured reserve

Yiadom, Isaac - CB 8/18/21 Acquired from New York Giants in exchange for CB Josh Jackson





# 2020 WEEK 17



Green Bay Packers .....

Green Bay Packers 35, Chicago Bears 16 Soldier Field Jan 3, 2021 .. 0

0

CI	hicago Bears			7 6	3	0 —	16	
	go Bears S			<b>Green Bay Pag</b>				_
OFFENSE		DEFENSE		OFFENSE		ENSE		
WR 12	A. Robinson II	DE 93		WR 17 D. Adams	DE		). Lowry	
WR 11	D. Mooney	NT 98		LT 77 B. Turner LG 74 F. Jenkins	NT		C. Clark	
LT 72 LG 65	C. Leno Jr. C. Whitehair	DT 96 OLB 53		LG 74 E. Jenkins C 63 C. Linsley	OLE ILB		P. Smith C. Kirksey	
C 67	S. Mustipher	ILB 6		RG 62 L. Patrick	ILB		C. Barnes	
RG 64	A. Bars	ILB 5		RT 71 R. Wagner	OLE		Z. Smith	
RT 74	G. Ifedi	OLB 9		TE 89 M. Lewis	CB		I. Alexander	
TE 80	J. Graham	CB 23		TE 49 D. Dafney	CB		C. King	
TE 85	C. Kmet	S 4		WR 13 A. Lazard	CB		C. Sullivan	
QB 10	M. Trubisky	S 31		QB 12 A. Rodgers	S		A. Amos	
RB 32	D. Montgomery	CB 20	D. Shelley	RB 33 A. Jones	S	26 [	). Savage	
			SCORING	DRIVES				
TEAM	QTR TIME	SCORING PLAY					<b>GB CH</b> 0 7	II
Bears	1 07:31	D.Montgomery 2	2 yd. run (C.Santos kick) (1	4-60, 7:29)			0 7 7 7	
Packers	2 14:55 2 10:08	R. I onyan 3 yd.	pass from A.Rodgers (M.C Field Goal (4-8, 2:12)	rosby kick) (12-80, 7:36)			7 10	
Bears Packers	2 08:31	M Valdes-Scant	ing 72 yd. pass from A.Ro	dagre (M Croeby kick) (3-	78 1-37)		14 10	
Packers	2 03:57	D.Dafnev 13 vd.	pass from A.Rodgers (M.C	Crosby kick) (6-22, 3:40)	0, 1.37)		21 10	
Bears	2 00:03	C.Santos 27 yd.	Field Goal (13-62, 3:54)	, (- ==,)			21 13	
Bears	3 05:30	C.Santos 20 yd.	Field Goal (11-87, 6:50)				21 16	
Packers	4 03:47 4 02:56	A.Jones 4 yd. ru	n (M.Crosby kick) (12-76,	7:35)			28 16 35 16	
Packers	4 02:56	D.Adams 6 yd. p	ass from A.Rodgers (M.Cr	USDY KICK) (3-26, U:17)			33 10	)
	GREEN	I BAY PACK			HICAGO E			_
PASSING	daoro	24 19 240	K/YDTD LG INT RTG 1/3 4 72t 0 147.9	PASSING Mitchell Trubiolog			<b>/D TD LG INT RT</b> /4 0 53 1 81.	
Aaron Roo TOTAL	ugers	24 19 240 24 19 240	1/3 4 72t 0 147.9	Mitchell Trubisky TOTAL			/4 0 53 1 61.	
TOTAL		24 13 240	1/0 4721 0147.3	TOTAL	42 0	J 202 1	/4 0 00 1 01.	•
RUSHING		ATT YD	S AVG LG TD	RUSHING	ATT	YDS	AVG LG T	D
Aaron Jon			2 3.8 10 1	David Montgomery	22			1
Jamaal W			6 5.2 14 0	Mitchell Trubisky	4			0
Aaron Roo	igers /aldes-Scantling		4 4.0 4 0 4 4.0 4 0	Cordarrelle Patterson Artavis Pierce	1			0
AJ Dillon	raiues-ocaninny		3 3.0 3 0	TOTAL	31		3.5 13	1
TOTAL			9 4.2 14 1	TOTAL	0.		0.0 10	•
	_							
RECEIVIN		NO YDS		RECEIVING	NO	YDS		D
Davante A		6 46 4 43		Darnell Mooney	11 9	93 63		0
Aaron Jon	ies /aldes-Scantling	2 87		David Montgomery Cole Kmet	7			0
Robert To		2 18		Allen Robinson II	2	37		Ö
Allen Laza		2 17		Anthony Miller	2	13	6.5 7	Ō
Dominiqu		1 13		Jimmy Graham	2			0
Marcedes		1 9	9.0 9 0	TOTAL	33	252	7.6 53	0
Tavon Aus	stin	1 7 19 240						
TUTAL		19 240	12.0 121 4					
TOP DEFE	NSE	TOT SOLO	AST SCK YDS INT	TOP DEFENSE	TOT	SOLO AS		IT
Krys Barn		14 8	6 0.0 0.0 0	Danny Trevathan	9		5 0.0 0.0	0
Darnell Sa		10 8	2 0.0 0.0 0	Eddie Jackson	4			0
Kevin Kinç	9	10 7	3 0.0 0.0 0	Josh Woods	4	3	1 0.0 0.0	0
FIELD GO	ALS	FGM/FGA	PERCENT RESULTS	FIELD GOALS	FGM/F	GA PERCEI	NT RESULT	s
. ILLD GO		No Field Goals		Cairo Santos		3-3 100		
				TOTAL		3-3 100		
		TEAM	SULTRICALS	DACKEDS DI	EADC			

TEAM STATISTICS	PACKERS	BEARS
First Downs	17	21
3rd-Down Eff. (Made/Att/Pct)	4/7/57%	6/15/40%
4th-Down Eff. (Made/Att/Pct)	0/0/0%	5/6/83%
Total Net Yards	316	356
Total Plays	44	74
Yards Per Play	7.2	4.8
Rushes/Net Yards	19/79	31/108
Net Passing	237	248
Pass Attempts/Completions	24/19	42/33
Had Intercepted	0	1
Sacked/Yards Lost	1/3	1/4
Punts/Average	2/43.5	1/53.0
Penalties/Yards	4/30	1/16
Fumbles/Lost	1/1	1/1
Possession Time	24:32	35:28



#### WEEK 1 New Orleans Saints 38, Green Bay Packers 3 35,242 🏚 TIAA Bank Field 🏚 Sep 12, 2021



YDS SK/YD TD LG INT BTG

0/0 5 55t 0 130.8

38

Green Bay Packers New Orleans Saints

#### **New Orleans Saints Starters**

OFFEN	SE		DEFENSE			
WR	- 1	M. Callaway	RDE	92	M. Davenport	
WR	84	L. Humphrey	DT	70	C. Ringo	
LT	72	T. Armstead	DT	97	M. Roach	
LG	75	A. Peat	LDE	94	C. Jordan	
C	78	E. McCoy	WILL	5	K. Alexander	
RG	51	C. Ruiz	MLB	56	D. Davis	
RT	71	R. Ramczyk	LCB	23	M. Lattimore	
TE	82	A. Trautman	FS	43	M. Williams	
TE	45	G. Griffin	SS	27	M. Jenkins	
QB	2	J. Winston	RCB	29	P. Adebo	
RB	41	A. Kamara				

### **Green Bay Packers Starters**

OFFEN	SE		DEFENS	E		
WR	13	A. Lazard	DE	96	K. Keke	
LT	74	E. Jenkins	NT	97	K. Clark	
LG	62	L. Patrick	DE	94	D. Lowry	
C	71	J. Myers	OLB	91	P. Smith	
RG	70	R. Newman	OLB	52	R. Gary	
RT	77	B. Turner	ILB	51	K. Barnes	
TE	89	M. Lewis	ILB	59	D. Campbell	
WR	83	M. Valdes-Scantling	CB	23	J. Alexander	
WR	17	D. Adams	CB	20	K. King	
QB	12	A. Rodgers	S	31	A. Amos	
RB	33	A. Jones	S	26	D. Savage	

OFFICIALS: Refe ee: Carl Cheffers (51), Umpire: Tra Blake (33), Down Judge: Jerry Bergman (91), Line Judge: Jeff Seeman (45), Field Judge: Nathan Jones (42), Side Judge: Eugene Hall (103), Back Judge: Matt Edwards lab Andrews Lambert Rentay Assistant Kirl Show

#### SCORING DRIVES

			OCCITATION DISTRICT		
TEAM	QTR	TIME	SCORING PLAY	GB	NO
Saints	1	11:00	A.Rosas 44 yd. Field Goal (9-49, 4:00)	0	3
Saints	2	14:18	A.Kamara 3 yd. pass from J.Winston (A.Rosas kick) (15-76, 7:51)	0	10
Saints	2	01:07	J.Johnson 1 yd. pass from J.Winston (A.Rosas kick) (15-80,10:00)	0	17
Packers	2	00:00	M.Crosby 39 yd. Field Goal (6-54, 1:07)	3	17
Saints	3	03:07	C.Hogan 10 yd. pass from J.Winston (A.Rosas kick) (3-12, 1:26)	3	24
Saints	4	14:54	J.Johnson 8 yd. pass from J.Winston (A.Rosas kick) (4-21, 1:41)	3	31
Saints	4	10:46	D.Harris 55 yd. pass from J.Winston (A.Rosas kick) (4-66, 2:14)	3	38

PASSING

Jameis Winston

TOP DEFENSE

Aldrick Rosas

TOTAL

#### **GREEN BAY PACKERS**

PASSING	ATT	ΩD	VDO	OWAYD	TD	10	INT	DTO
	ATT	CP		SK/YD		LG		RTG
Aaron Rodgers	28	15	133	1/11	0	31	2	36.8
Jordan Love	7	5	68	1/4	-	32	0	102.1
TOTAL	35	20	201	2/15	0	32	2	49.8
RUSHING	I	TT	YI	OS	AVG		LG	TD
AJ Dillon		4		19	4.8		6	0
Kylin Hill		5		14	2.8		8	0
Aaron Jones		5		9	1.8		3	0
Randall Cobb		1		1	1.0		- 1	0
TOTAL		15		43	2.9		8	0
RECEIVING	- 1	00	YD	IS	AVG		LG	TD
Davante Adams		5	5	6	11.2		31	0
Marquez Valdes-Scantling		3	- 1	7	5.7		10	0
Allen Lazard		2	1	16	8.0		14	0
Malik Taylor		2	- 1	4	7.0		7	0
Aaron Jones		2	- 1	13	6.5		7	0
Robert Tonyan		2		8	4.0		5	0
Randall Cobb		1	3	32	32.0		32	0
Amari Rodgers		1	- 1	19	19.0		19	0
Marcedes Lewis		1	- 1	9	19.0		19	0
AJ Dillon		1		7	7.0		7	0
TOTAL		20	20	11	10.1		32	0
TOP DEFENSE	T0	T	SOLO	AST	SC	CK	YDS	INT
Adrian Amos		9	7	2	0	.0	0.0	0
Krys Barnes		8	7	1	0	.0	0.0	0

#### **NEW ORLEANS SAINTS**

20 14 148

Taysom Hill	- 1	- 1	3	0/0	0	3	0	79.2
TOTAL	21	15	151	0/0	5	55t	0	131.2
RUSHING	ı	ATT	YDS	A	VG		LG	TD
Alvin Kamara		20	83		4.2		14	0
Tony Jones Jr.		11	50		4.5		9	0
Jameis Winston		6	37		6.2		15	0
Taysom Hill		2	1		0.5		2	0
TOTAL		39	171		4.4		15	0
RECEIVING	1	NO	YDS	A	VG		LG	TD
Juwan Johnson		3	21		7.0		12	2
Adam Trautman		3	18	- (	6.0		8	0
Alvin Kamara		3	8	:	2.7		3t	1
Deonte Harris		2	72	36	6.0		55t	1
Marquez Callaway		1	14	14	4.0		14	0
Chris Hogan		1	10	10	0.0		10t	1
Ty Montgomery II		1	5		5.0		5	0
Tony Jones Jr.		1	3		3.0		3	0
TOTAL		15	151	10	).1		55t	5

De volidie Gallipbell	U	J	,	0.0	0.0	U
FIELD GOALS	FGM/FG	ìΑ	PERC	ENT	RESU	LTS
Mason Crosby	1-	-1	- 1	0.00		39G
TOTAL	1-	-1	- 10	0.00		

FIELD GOALS	FGM/FG/	A	PERCE	NT.	RESULT	r
Albert Huggins	3	2	1	0.0	0.0	
Demario Davis	4	2	2	0.0	0.0	
Zuck Duuii				0.0	0.0	

TOT SOLO AST SCK YDS

1-1

100.0

100.0

0

44G

JACKSONVILLE, Fla. (AP) — Jameis Winston passed for five touchdowns and New Orleans intercepted reigning NFL MVP Aaron Rodgers twice, and the Saints kicked off the post-Drew Brees era with a 38-3 victory over the Green Bay Packers on Sunday. The game, originally scheduled for the Superdome, was moved while the New Orleans area continues to clean up wreckage left by Hurricane Ida, which struck southeast Louisiana as a Category 4 storm on Aug. 29, 16 years to the day after Hurricane Katrina devastated the same region. Winston, who led the NFL with 30 interceptions in his last season as a starter with Tampa Bay in 2019, was largely cautious and accurate in going an efficient 14 of 20 for 148 yards without an interception. New Orleans also rushed for 171 yards. Winston didn't take a sack, but did take off and run for a few key third-down conversions in the first half. The only risky throw that backfired on him — a deflected pass caught by Packers defensive back Darnell Savage in the end zone negated by a contested roughing-the-passer penalty called against edge rusher Z'Darius Smith. The penalty set up the second touchdown catch of the game by Juwan Johnson, who came in with four career catches and was converted from receiver to a tight end this offseason. Opening the third quarter down 17-3, the Packers squandered a chance to trim their deficit when Rodgers' wobbly pass under pressure was intercepted by rookie defensive back Paulson Adebo at the New Orleans 7 early in the third quarter. On Green Bay's next drive, Marcus Williams intercepted Rodgers' deep overthrow and returned it to the Packers 12, setting up Winston's 10-

#### TEAM STATISTICS PACKERS SAINTS

I LAM STATISTICS	FACILITY	JAIII
First Downs	14	22
3rd-Down Eff. (Made/Att/Pct)	1/10/10%	5/10/50%
4th-Down Eff. (Made/Att/Pct)	2/3/67%	2/2/100%
Total Net Yards	229	322
Total Plays	52	60
Yards Per Play	4.4	5.4
Rushes/Net Yards	15/43	39/171
Net Passing	186	151
Pass Attempts/Completions	35/20	21/15
Had Intercepted	2	0
Sacked/Yards Lost	2/15	0/0
Punts/Average	4/44.0	2/51.5
Penalties/Yards	5/33	6/36
Fumbles/Lost	1/1	0/0
Possession Time	25:24	34:36

yard TD to Chris Hogan.



### WEEK 2

Green Bay Packers 35, Detroit Lions 17 77,240 Lambeau Field Sep 20, 2021



17 35

DASSING

Jared Goff

TOTAL

TOTAL

Detroit Lions 14 Green Bay Packers

#### **Detroit Lions Starters**

OFFEN	SE		DEFENSE			
WR	11	K. Raymond	DE	91	M. Brockers	
WR	87	Q. Cephus	DE	97	N. Williams	
LT	58	P. Sewell	ILB	8	J. Collins Sr.	
LG	73	J. Jackson	ILB	34	A. Anzalone	
C	77	F. Ragnow	CB	26	I. Melifonwu	
RG	72	H. Vaitai	CB	41	A. Parker	
RT	67	M. Nelson	CB	24	A. Oruwariye	
TE	80	D. Fells	S	25	W. Harris	
TE	88	T. Hockenson	S	21	T. Walker	
QB	16	J. Goff	OLB	90	T. Flowers	
RB	30	J. Williams	OLB	95	R. Okwara	

#### **Green Bay Packers Starters**

OFFEN	SE		DEFENSI	E		
WR	17	D. Adams	DE	94	D. Lowry	
LT	74	E. Jenkins	NT	97	K. Clark	
LG	76	J. Runyan	DE	96	K. Keke	
C	71	J. Myers	OLB	91	P. Smith	
RG	70	R. Newman	OLB	52	R. Gary	
RT	77	B. Turner	ILB	51	K. Barnes	
TE	89	M. Lewis	ILB	59	D. Campbell	
WR	83	M. Valdes-Scantling	CB	23	J. Alexander	
WR	13	A. Lazard	CB	20	K. King	
QB	12	A. Rodgers	S	31	A. Amos	
DD	22	A longe	c	26	D Causage	

pire: Roy Ellison (81), Line Judge: David Oliver (24), Line Judge: Mark Stewart (75), Side Judge: Mearl Robinson (31), Field Judge: Jim Quirk (5), Back Judge: Keith Ferguson (61),

#### SCORING DRIVES

			COOKING DIVITED		
TEAM	QTR	TIME	SCORING PLAY	DET	GB
Lions	1	10:36	O.Cephus 5 yd. pass from J.Goff (A.Seibert kick) (7-75, 4:24)	7	0
Packers	1	03:49	A.Jones 4 yd. pass from Aa.Rodgers (M.Crosby kick) (11-75, 6:51)	7	7
Lions	2	07:22	T.Hockenson 8 yd. pass from J.Goff (A.Seibert kick) (9-61, 4:59)	14	7
Packers	2	01:52	A.Jones 1 yd. pass from Aa.Rodgers (M.Crosby kick) (10-56, 5:30)	14	14
Lions	2	00:03	A.Seibert 43 yd. Field Goal (7-35, 1:49)	17	14
Packers	3	10:26	R.Tonyan 22 yd. pass from Aa.Rodgers (M.Crosby kick) (8-87, 4:34)	17	21
Packers	3	00:07	A.Jones 11 yd. pass from Aa.Rodgers (M.Crosby kick) (11-75, 5:46)	17	28
Packers	4	12:42	A.Jones 1 yd. run (M.Crosby kick) (5-23, 2:21)	17	35

#### **DETROIT LIONS**

ATT CP YDS SK/YD TD LG INT RTG 36 26 246 1/10 2 46 1 97.7

36 26 246 1/10 2 46 1 97.7

RUSHING	ATT	YDS	- 1	IVG	LG	TD
Jared Goff	4	46		1.5	26	0
D'Andre Swift	8	37		4.6	12	0
Jamaal Williams	7	25		3.6	8	0
TOTAL	19	108		5.7	26	0
RECEIVING	NO	YDS	-	VG	LG	TD
T.J. Hockenson	8	66		8.3	20	1
Quintez Cephus	4	63	- 1	5.8	46	- 1
D'Andre Swift	4	41		0.3	16	0
Amon-Ra St. Brown	3	18		6.0	7	0
Jamaal Williams	3	12		4.0	6	0
Kalif Raymond	2	18		9.0	10	0
Trinity Benson	1	24	2	4.0	24	0
Jason Cabinda	1	4		4.0	4	0
TOTAL	26	246		9.5	46	2
TOP DEFENSE	TOT	SOLO	AST	SCK	YDS	INT
Alex Anzalone	10	8	2	0.0	0.0	0
Will Harris	6	6	0	0.0	0.0	0
Jamie Collins Sr.	5	4	1	0.0	0.0	0
FIELD GOALS	FGN	1/FGA	PER	CENT	RES	ULTS
Austin Seibert		1-1	- 1		43G	

#### **GREEN BAY PACKERS**

PASSING	ATT	CP	YDS	SK/YD	TD	LG	INT	RTG
Aaron Rodgers	27	22	255	3/28	4	50	0	145.6
TOTAL	27	22	255	3/28	4	50	0	145.6
RUSHING	1	TT	Υ	DS	AVG		LG	TD
Aaron Jones		17		67	3.9		9	- 1
AJ Dillon		5		18	3.6		8	0
Kylin Hill		2		8	4.0		5	0
Aaron Rodgers		4		6	1.5		5	0
Jordan Love		3		-3	-1.0		-1	0
TOTAL		31		96	3.1		9	1
RECEIVING	- 1	10	YE	S	AVG		LG	TD
Davante Adams		8	12	21	15.1		50	0
Aaron Jones		6	4	18	8.0		13	3
Robert Tonyan		3		2	17.3		22t	1
Randall Cobb		3	2	26	8.7		14	0
AJ Dillon		1		8	8.0		8	0
Equanimeous St. Brown		1		0	0.0		0	0
TOTAL		22	25	i5 '	11.6		50	4
TOP DEFENSE	T0	•	SOLO	AST	SC		YDS	
De'Vondre Campbell	1	-	10	3	0	.0	0.0	
Adrian Amos	1		9	- 1		.0	0.0	
Kenny Clark		5	2	3	0	.0	0.0	0
FIELD GOALS		FGM,	/FGA	PEF	RCEN	T	RE	SULTS

GREEN BAY, Wis. (AP) — RB Aaron Jones caught three of Aaron Rodgers' four TD passes and rushed for a fourth score, and the Packers had a welcome return to normal, dominating the second half in a 35-17 win over the division rival Lions on Monday night. Jones became the first Packers running back to catch three touchdown passes in a game since Andy Uram against the Chicago Cardinals in 1942. He had 17 carries for 67 yards and six catches for 48 yards. Rodgers went 22 of 27 for 255 yards and surpassed John Elway for 10th all-time in passing yards with 51,633. Rodgers has followed up each of the Packers' last five regular-season losses by throwing four touchdown passes and no interceptions in his next game. Detroit's Jared Goff completed 13 of his first 14 passes but struggled the rest of the way as the Lions (0-2) blew a 17-14 halftime lead. Goff finished 26 of 36 for 246 yards. He connected on touchdown passes to Quintez Cephus and T.J. Hockenson but also threw an interception and lost a fumble. The Packers faced third-and-12 on their opening series of the second half when Rodgers threw a 50-yard completion to Davante Adams, who ended the night with eight catches for 121 yards. Rodgers capped that drive with a 22-yard touchdown pass to Robert Tonyan. Detroit's next series ended when Goff threw an incompletion on fourth-and-1 from the Green Bay 25. Rodgers threw an 11-yard touchdown pass to Jones to extend the Packers' lead to 28-17. Green Bay's Krys Barnes recovered Goff's fumble at the Detroit 23 on

the Lions' next snap. Jones scored on a 1-yard run and that was that.

No Field Goals

TEAM STATISTICS	LIONS P	ACKERS
First Downs	19	25
3rd-Down Eff. (Made/Att/Pct)	4/9/44%	5/9/56%
4th-Down Eff. (Made/Att/Pct)	0/2/0%	0/0/0%
Total Net Yards	344	323
Total Plays	56	61
Yards Per Play	6.1	5.3
Rushes/Net Yards	19/108	31/96
Net Passing	236	227
Pass Attempts/Completions	36/26	27/22
Had Intercepted	1	0
Sacked/Yards Lost	1/10	3/28
Punts/Average	2/53.5	3/46.7
Penalties/Yards	9/78	5/50
Fumbles/Lost	2/1	0/0
Possession Time	26:35	33:25



#### WEEK 3

Green Bay Packers 30, San Francisco 49ers 28 69,853 🚳 Levi's Stadium 🚳 Sep 26, 2021



28

13

Green Bay Packers San Francisco 49ers

San Francisco 49ers Starters **Green Bay Packers Starters** LDE D. Samuel T. Williams L. Tomlinson WR 10 IDT .I Kinlaw ΙT Y Niiman 07 K Clark D. Jones N. Bosa K. Keke P. Smith RDT LT LG 76 71 J. Runyan J. Myers 75 RDE OLB 91 A. Al-Shaai F. Warner R. Gary K. Barnes A Mack CAM OI E D. Brunskill
M. McGlinchey MIKE B. Turner ILB WILL M. Harris M. Lewis ILB D. Campbell J. Alexander TE 85 G. Kittle LCB 26 J. Norman WR 83 M. Valdes-Scar CB 23 E Moe K. Juszczyk J. Tartt R. Tonvan D. Savage

OFFICIALS: Referee: Bill Vinovich (52), Down Judge: Jerry Bergman (91), Side Judge: David Meslow (118), Back Judge: Perry Paganelli (46), Umpire: Terry Killens Jr. (77), Line Judge: Jeff Seeman (45), Side Judge: Don

#### SCORING DRIVES

			OCCINITE DIVITE		
TEAM	QTR	TIME	SCORING PLAY	GB	SF
Packers	1	10:06	M.Crosby 54 yd. Field Goal (8-39, 4:54)	3	0
Packers	1	03:19	D.Adams 1 yd. pass from Aa.Rodgers (M.Crosby kick) (7-80, 4:06)	10	0
Packers	2	01:02	A.Jones 3 yd. run (M.Crosby kick) (9-87, 3:46)	17	0
49ers	2	00:00	T.Lance 1 yd. run (R.Gould kick) (8-32, 1:02)	17	7
49ers	3	07:41	B.Aiyuk 8 yd. pass from J.Garoppolo (R.Gould kick) (13-83, 7:19)	17	14
Packers	4	13:27	M.Valdes-Scantling 12 yd. pass from Aa.Rodgers (M.Crosby kick) (10-86, 5:57)	24	14
49ers	4	07:48	T.Sermon 1 yd. run (R.Gould kick) (9-81, 5:39)	24	21
Packers	4	02:39	M.Crosby 38 yd. Field Goal (5-18, 2:19)	27	21
49ers	4	00:37	K.Juszczyk 12 yd. pass from J.Garoppolo (R.Gould kick) (8-75, 2:02)	27	28
Packers	4	00:00	M.Crosby 51 yd. Field Goal (6-42, 0:37)	30	28

PASSING Jimmy Garoppolo

# GREEN BAY PACKERS

Aaron Rodgers	33 23	261	1/8 2	47 0	113.3
TOTAL	33 23	261	1/8 2	47 0	113.3
RUSHING	ATT	YDS	AVG	LG	TE
Aaron Jones	19	82	4.3	12	1
AJ Dillon	6	18	3.0	6	(
TOTAL	25	100	4.0	12	-

RECEIVING	NO	YDS	AVG	LG	TD
Davante Adams	12	132	11.0	25	1
Marquez Valdes-Scantling	3	59	19.7	47	1
Aaron Jones	2	14	7.0	11	0
AJ Dillon	2	8	4.0	6	0
Allen Lazard	1	42	42.0	42	0
Robert Tonyan	1	6	6.0	6	0
Josiah Deguara	1	4	4.0	4	0
Aaron Rodgers	1	-4	-4.0	-4	0
TOTAL	23	261	11.3	47	2

TOP DEFENSE	TOT	SOLO	AST	SCK	YDS	INT
De'Vondre Campbell	11	5	6	0.0	0.0	0
Darnell Savage	6	6	0	0.0	0.0	0
Adrian Amos	5	5	0	0.0	0.0	0
				-		

FIELD GOALS	FGM/FGA	PERCENT	RESULTS
Mason Crosby	3-3	100.0	54G, 38G, 51G
TOTAL	3-3	100.0	

SANTA CLARA, Calif. (AP) - With only seconds to play and no timeouts, Aaron Rodgers had no doubt where he'd look to drive the Green Bay Packers to a game-winning kick. Rodgers completed two deep passes to Davante Adams on a last-minute drive, setting up Mason Crosby's 51-yard field goal on the final play of the game that gave the Packers a 30-28 victory over your of the linial pay of the gainer land gave the Tackers a 252 of tectly year.

The San Francisco 49ers on Sunday night. Rodgers did it twice on passes of 25 and 17 yards to Adams after the Packers took over at their 25 with 37 seconds left and no timeouts following Jimmy Garoppolo's 12-yard TD pass to Kyle Juszczyk. Adams came back after taking a hard hit from Jimmie Ward that looked like it could knock him out of the game and finished with 12 catches for 132 yards. All that was left was for Crosby to make the kick and the Packers (2-1) to celebrate a win that came after they blew a 17-point lead. The comeback spoiled the first game for the 49ers (2-1) with fans since beating Green Bay in the 2019 NFC title game. San Francisco had rallied from 17 points down to take the lead before getting crushed by Rodgers. Rodgers threw for 261 yards and two touchdowns to lead the Packers to back-to-back wins after a season-opening 38-3 loss to New Orleans. Rodgers had six TD passes and no interceptions in wins over San Francisco (2-1) and Detroit.

### **SAN FRANCISCO 49ERS** ATT CP YDS SK/YD TD LG INT RTG 40 25 257 4/26 2 39 1 87.2

TOTAL	40 25	257	4/26 2	39 1	87.2
RUSHING	ATT	YDS	AVG	LG	TD
Trey Sermon	10	31	3.1	16	1
Kyle Juszczyk	5	14	2.8	5	0
George Kittle	1	9	9.0	9	0
Brandon Aiyuk	1	8	8.0	8	0
Jimmy Garoppolo	1	4	4.0	4	0
Trey Lance	1	1	1.0	1t	- 1
Deebo Samuel	2	0	0.0	0	0
TOTAL	21	67	3.2	16	2

RECEIVING	NO	YDS	AVG	LG	TD
George Kittle	7	92	13.1	39	0
Deebo Samuel	5	52	10.4	19	0
Brandon Aiyuk	4	37	9.3	16	1
Kyle Juszczyk	4	37	9.3	12t	1
Mohamed Sanu	3	36	12.0	16	0
Trey Sermon	2	3	1.5	3	0
TOTAL	25	257	10.3	39	2

TOP DEFENSE	TOT	SOLO	AST	SCK	YDS	INT
Azeez Al-Shaair	10	5	5	0.0	0.0	0
Fred Warner	9	5	4	0.0	0.0	0
Emmanuel Moseley	6	5	- 1	0.0	0.0	0

FIELD GOALS	FGM/FGA	PERCENT	RESULTS
	No Field Goals		

#### TEAM STATISTICS PACKERS 49EDS

First Downs	21	26
3rd-Down Eff. (Made/Att/Pct)	5/11/45%	7/11/64%
4th-Down Eff. (Made/Att/Pct)	0/1/0%	0/0/0%
Total Net Yards	353	298
Total Plays	59	65
Yards Per Play	6.0	4.6
Rushes/Net Yards	25/100	21/67
Net Passing	253	231
Pass Attempts/Completions	33/23	40/25
Had Intercepted	0	1
Sacked/Yards Lost	1/8	4/26
Punts/Average	3/54.7	4/53.3
Penalties/Yards	7/87	4/86
Fumbles/Lost	1/0	2/1
Possession Time	30:08	29:52



Green Bay Packers

#### WEEK 4

Green Bay Packers 27, Pittsburgh Steelers 17 78,281 Lambeau Field Oct 3, 2021



17 27

Pittsburgh	Steelers	Starters

OFFEN	SE		DEFENSE			
WR	19	J. Smith-Schuster	DT	97	C. Heyward	
LT	65	D. Moore Jr.	NT	96	I. Buggs	
LG	69	K. Dotson	DL	95	C. Wormley	
C	53	K. Green	LOLB	90	T. Watt	
RG	51	T. Turner	LILB	55	D. Bush	
RT	71	J. Haeg	RILB	93	J. Schobert	
TE	88	P. Freiermuth	ROLB	56	A. Highsmith	
RB	22	N. Harris	LCB	23	J. Haden	
QB	7	B. Roethlisberger	FS	39	M. Fitzpatrick	
WR	18	D. Johnson	SS	34	T. Edmunds	
TE	96	E Ehron	PCP	20	C Sutton	

**Green Bay Packers Starters** 

OFFENSE			DEFENSE		
WR	17	D. Adams	DE	94	D. Lowry
LT	73	Y. Nijman	NT	97	K. Clark
LG	76	J. Runyan	DE	96	K. Keke
C	71	J. Myers	OLB	91	P. Smith
RG	70	R. Newman	OLB	52	R. Gary
RT	77	B. Turner	ILB	59	D. Campbell
TE	89	M. Lewis	CB	23	J. Alexander
WR	13	A. Lazard	CB	21	E. Stokes
QB	12	A. Rodgers	S	31	A. Amos
RB	33	A. Jones	S	26	D. Savage
TF	85	R Tonyan	CB	39	C. Sullivan

ers (74), Line Judge: Walt Coleman IV (65), Field Judge: Mike Weatherford (116), Side Judge: David Meslow (118), Back

#### **SCORING DRIVES**

TEAM	QTR	TIME	SCORING PLAY	PIT	GB
Steelers	1	10:04	D.Johnson 45 yd. pass from B.Roethlisberger (C.Boswell kick) (8-75, 4:56)	7	0
Packers	2	13:22	Aa.Rodgers 4 yd. run (M.Crosby kick) (13-64, 4:51)	7	7
Packers	2	10:55	R.Cobb 23 yd. pass from Aa.Rodgers (M.Crosby kick) (4-23, 1:33)	7	14
Steelers	2	05:41	C.Boswell 52 yd. Field Goal (10-41, 5:14)	10	14
Packers	2	00:05	M.Crosby 26 yd. Field Goal (13-76, 5:36)	10	17
Packers	3	09:31	M.Crosby 29 yd. Field Goal (12-64, 5:29)	10	20
Packers	3	04:46	R.Cobb 1 yd. pass from Aa.Rodgers (M.Crosby kick) (4-40, 2:15)	10	27
Steelers	4	04:04	N.Harris 1 yd. run (C.Boswell kick) (8-65, 2:53)	17	27

#### **PITTSBURGH STEELERS**

PASSING	ATT	CP	YDS	SK/YD	TD	LG	INT	RTG
Ben Roethlisberger	40	26	232	2/12	- 1	45t	- 1	78.3
TOTAL	40	26	232	2/12	- 1	45t	- 1	78.3
RUSHING	F	١TT	YD	S	AVG		LG	TD
Najee Harris		15	6	52	4.1		11	- 1
Benny Snell Jr.		1		0	0.0		0	(
TOTAL		16	6	52	3.9		11	1
RECEIVING	ı	10	YD	S I	AVG	- 1	LG	TD
Diontae Johnson		9	9	2 1	10.2	4	15t	- 1
Najee Harris		6	2	9	4.8		9	(
James Washington		4	6	9 1	17.3		30	(
JuJu Smith-Schuster		2	1	1	5.5		9	(
Eric Ebron		2		8	4.0		4	(
Pat Freiermuth		1	- 1	1 1	11.0		11	(
Zach Gentry		1	1	0 1	10.0		10	(
Ray-Ray McCloud		1		2	2.0		2	(
TOTAL	- 1	26	23	2	8.9	4	15t	1
TOP DEFENSE	TO	Т	SOLO	AST	SC	K '	YDS	INT
Cameron Heyward	- 1	В	5	3	0.	.0	0.0	(
Joe Schobert		В	5	3	0.	.0	0.0	(
Minkah Fitzpatrick		В	6	2	0.	.0	0.0	(
FIELD GOALS	F	GM/	FGA	PER	CENT	г	RES	ULTS

#### CREEN BAY BACKERS

PASSING Aaron Rodgers TOTAL RUSHING AJ Dillon Aaron Jones	ATT 36 36	CP 20 20 ATT 15 15 3 33	YDS 248 248 248 YD 8	3/12 3/12 S 1 8	2		INT 0 0	95.6 95.6 7D
TOTAL  RUSHING  AJ Dillon  Aaron Jones	36	20 ATT 15 15 3	248 YD 8	3/12 S 1 8	2 AVG 5.4	28	O LG	95.6 TD
RUSHING AJ Dillon Aaron Jones		15 15 15	YD 8	S 1 8	<b>AVG</b> 5.4	- 1	LG	TD
AJ Dillon Aaron Jones	ı	15 15 3	8	1 8	5.4			
AJ Dillon Aaron Jones	,	15 15 3	8	1 8	5.4			
Aaron Jones		15	4	8				
		3		-	3.2		4.5	_
					0.7		15	0
Aaron Rodgers		33		2	0.7		4t	1
TOTAL			13	1	4.0		25	1
RECEIVING	1	ON	YDS	8	AVG		LG	TD
Davante Adams		6	64	4 '	10.7		21	0
Randall Cobb		5	69	9 .	13.8		25	2
Aaron Jones		3	5	1 '	17.0		26	0
Allen Lazard		2	33	3 '	16.5		28	0
Robert Tonyan		2	- 1	3	4.0		6	0
AJ Dillon		1	16	6	16.0		16	0
Marcedes Lewis		1	- 7	7	7.0		7	0
TOTAL		20	24	3 1	12.4	- 1	28	2
TOP DEFENSE	TO	T :	SOLO	AST	SC	K '	YDS	INT
De'Vondre Campbell		9	5	4	0.	0	0.0	0
Eric Stokes		8	8	0	0.	0	0.0	- 1
Oren Burks	-	6	3	3	0.	0	0.0	0
FIELD GOALS	F	FGM/	FGA	PFR	CENT		RES	ULTS

GREEN BAY, Wis. (AP) - Randall Cobb demonstrated why Aaron Rodgers GREEN BAY, WIS. (AP) — Rathaal routon bernothstated why Aaron Rodgers wanted the veteran receiver back in Green Bay. Rodgers connected with Cobb for two touchdowns and ran for another score as the Packers won their third straight, 72-71 over the Pittsburgh Steelers on Sunday. Cobb caught a 23-yard touchdown pass in the second quarter to put the Packers (3-1) ahead for good and scored again on a 1-yard reception that made it 27-10 in the third period. That short throw was the 420th TD pass of Rodgers' career, tying Dan Marino for sixth all-time. Through the first three games, Cobb had four catches for 58 yards. He caught five passes for 69 yards Sunday. Rodgers and Cobb connected on two third-down completions that set up Green Bay's touchdown. Cobb's go-ahead score also came on third down. Rodgers went 20 of 36 for 248 yards and scored the Packers' first points on a 4-yard rush in his first home start against the Steelers, the only team he hadn't faced at Lambeau Field. After falling behind 7-0, Green Bay scored 27 of the next 30 points to seize control. It was the first time Rodgers and Ben Roethlisberger had faced off as starting quarterbacks since Green Bay edged Pittsburgh 31-25 in the Super Bowl on Feb. 6, 2011.

100.0

100.0

1-1

2-2

100.0

100.0

26G, 29G

TEAM STATISTICS	SIEELEKS H	PACKERS
First Downs	17	23
3rd-Down Eff. (Made/Att/Pct)	4/11/36%	9/15/60%
4th-Down Eff. (Made/Att/Pct)	0/2/0%	0/1/0%
Total Net Yards	282	367
Total Plays	58	72
Yards Per Play	4.9	5.1
Rushes/Net Yards	16/62	33/131
Net Passing	220	236
Pass Attempts/Completions	40/26	36/20
Had Intercepted	1	0
Sacked/Yards Lost	2/12	3/12
Punts/Average	3/34.0	3/46.0
Penalties/Yards	5/34	3/25
Fumbles/Lost	1/1	1/1
Possession Time	25:19	34:41

Chris Boswell

TOTAL

Mason Crosby

TOTAL



#### WEEK 5

Green Bay Packers 25, Cincinnati Bengals 22 (OT) 64,195 IB Paul Brown Stadium IB Oct 10, 2021



Green Bay Packers

25 22 Cincinnati Bengals

OFFEN	ISE		DEFENS	E		
WR	1	J. Chase	LDE	94	S. Hubbard	
WR	83	T. Boyd	DT	65	L. Ogunjobi	
WR	85	T. Higgins	DT	68	J. Tupou	
LT	73	J. Williams	NT	98	D. Reader	
LG	67	Q. Spain	RDE	91	T. Hendrickson	
C	66	T. Hopkins	LB	57	G. Pratt	
RG	79	J. Carman	LB	55	L. Wilson	
RT	71	R. Reiff	CB	22	C. Awuzie	
TE	87	C. Uzomah	CB	26	T. Waynes	
QB	9	J. Burrow	S	30	J. Bates III	
HB	28	J. Mixon	S	24	V. Bell	

Cincinnati Bengals Starters

Gre	en i	bay Packers	ətar	ters	•
OFFENSE			DEFENSE		
WR	17	D. Adams	DE	94	D. Lowry
LT	73	Y. Nijman	NT	97	K. Clark
LG	76	J. Runyan	OLB	91	P. Smith
C	62	L. Patrick	OLB	52	R. Gary
RG	70	R. Newman	ILB	42	O. Burks
RT	77	B. Turner	ILB	59	D. Campbell
TE	89	M. Lewis	CB	21	E. Stokes
WR	13	A. Lazard	CB	20	K. King
QB	12	A. Rodgers	S	31	A. Amos
RB	33	A. Jones	S	26	D. Savage
TE	85	R. Tonyan	CB	39	C. Sullivan

**CINCINNATI BENGALS** 

DEELCIAL S- Date rich (52), Umpire: Tony Michalek (115), Down Judge: Patrick Holt (106), Line Judge: Mark Perlman (9), Field Judge: Joe Blubaugh (57), Side Judge: Jimmy Buchanan (86), Back Judge: Jimmy

#### SCOPING DRIVES

			SCOKING DIVIVES		
TEAM	QTR	TIME	SCORING PLAY	GB	CIN
Bengals	1	01:15	S.Perine 4 yd. pass from J.Burrow (E.McPherson kick) (10-51, 4:58)	0	7
Packers	2	11:49	A.Dillon 12 yd. pass from Aa.Rodgers (kick failed, hlu) (7-75, 4:26)	6	7
Packers	2	07:24	M.Crosby 44 yd. Field Goal (6-36, 2:20)	9	7
Packers	2	01:07	D.Adams 5 yd. pass from Aa.Rodgers (M.Crosby kick) (9-81, 4:48)	16	7
Bengals	2	00:36	J.Chase 70 yd. pass from J.Burrow (E.McPherson kick) (2-75, 0:31)	16	14
Packers	3	05:45	M.Crosby 44 yd. Field Goal (12-56, 7:38)	19	14
Packers	4	11:20	M.Crosby 22 yd. Field Goal (7-81, 3:48)	22	14
Bengals	4	03:27	J.Mixon 8 yd. run (J.Burrow-T.Higgins pass) (13-75, 7:53)	22	22
Packers	OT	01:55	M.Crosby 49 yd. Field Goal (6-29, 2:19)	25	22

#### **GREEN BAY PACKERS**

	OILELI DAI		701	Z=17	_					OHIOHIANH							
PASSING	ATT	CP	YDS	SK/YD	TD	LG	INT	RTG	PASSING	ATT	CP	YDS :	SK/YD	TD	LG	INT	RTG
Aaron Rodgers	39	27		2/11		59	- 1	102.9	Joe Burrow	38	26	281	3/17	2	70t		85.5
TOTAL	39	27	344	2/11	2	59	- 1	102.9	TOTAL	38	26	281	3/17	2	70t	2	85.5
RUSHING	1	ATT	YD	S	AVG		LG	TD	RUSHING	A	TT	YDS	S A	AVG	ı	.G	TD
Aaron Jones		14	10	)3	7.4		57	0	Samaje Perine		11	59	9	5.4		11	0
AJ Dillon		8	3	30	3.8		17	0	Joe Mixon		10	30	3	3.3		10	1
TOTAL		22	13	3	6.0		57	0	Joe Burrow		3	11	1	3.7		9	0
									TOTAL		24	103	3	4.3		11	- 1
RECEIVING		NO	YD	S .	AVG		LG	TD	RECEIVING	N	0	YDS	A	VG	- 1	.G	TD
Davante Adams		11	20	6	18.7		59	1	Ja'Marr Chase		6	159	2	6.5	7	0t	1
AJ Dillon		4	4	9	12.3		24	1	Tee Higgins		5	32		6.4		10	0
Aaron Jones		4	-	6	1.5		5	0	Samaje Perine		4	24		6.0		10	1
Marcedes Lewis		2	3	4	17.0		20	0	Tyler Boyd		4	24		6.0		9	0
Randall Cobb		2	3	0	15.0		15	0	C.J. Uzomah		2	16		8.0		9	0
Allen Lazard		2		6	3.0		7	0	Chris Evans		2	15		7.5		8	0
Robert Tonyan		1		8	8.0		8	0	Drew Sample		2	9		4.5		6	0
Kylin Hill		1		5	5.0		5	0	Joe Mixon		1	2		2.0		2	0
TOTAL		27	34	4 .	12.7		59	2	TOTAL	2	26	281	1	0.8	7	Ot	2
TOP DEFENSE	TO	T	SOLO	AST	SC	CK	YDS	INT	TOP DEFENSE	T01		SOLO	AST	SCI	K١	/DS	INT
Adrian Amos		8	6	2	0	.0	0.0	- 1	Jessie Bates III	ç	9	8	1	0.0	0	0.0	0
De'Vondre Campl	bell	8	5	3	0	.0	0.0	1	Vonn Bell	Ş	)	8	1	0.0	0	0.0	0
Darnell Savage		6	5	1	0	.0	0.0	0	Chidobe Awuzie		6	5	1	0.0	0	0.0	1
FIELD GOALS	FGM/	FGA	PERCE	NT			RF	SULTS	FIELD GOALS	FO	M/F	GΔ	PERCE	NT		RFS	ULTS
I ILLD GOALO	i dini/	un	I LIIOL				1112	OOLIO	TILLD GOALO	10	****/*	un	LITTOL			IILU	DLIO

Evan McPherson

TOTAL

44G, 44G, 22G, 36WL

51WL 40WL 49G

CINCINNATI (AP) - Green Bay Packers kicker Mason Crosby fell into a nightmarish Sunday as the afternoon grew late and a stiff wind kept the flag billowing right to left in Paul Brown Stadium. The historically reliable kicker missed three straight potential winning field-goal attempts before hitting a 49-yarder in overtime to lift Green Bay (4-1) to a wild 25-22 win over the Bengals. Crosby had a chance to hit a potentially decisive kick with 2:12 left, and again with 3 seconds remaining in regulation. Both went wide left, He got another chance to win it in overtime, but again he missed left.Cincinnati had tied the score late in the fourth period. Joe Mixon bounced right for an 8-yard touchdown run, and Joe Burrow hit Tee Higgins in the back of the end zone for the 2-point conversion with 3:27 left. Crosby was set up for a 36yard shot with 2:12 left. After that miss, the Bengals drove to the Packers 47, but McPherson's attempt bounced off the right upright with 26 seconds left. Then it was Crosby's urt no miss again, a 51-yard attempt. Aaron Rodgers threw two touchdown passes to move into fifth place on the all-time list. Davante Adams had 11 catches for a career-high 206 yards. Rodgers threw a 12-yard TD pass to AJ Dillon in the first quarter to tie for fifth place all-time with Philip Rivers. His 5-yard scoring toss to Adams in the second quarter put him ahead of Rivers. He finished 27 for 39 for 344 yards and an interception as the Packers won their fourth straight since losing the opener to New Orleans.

4-7 57.1

0-2

0-2

0.0

0.0

57RU, 49WL

TEAM STATISTICS	PACKERS I	<u>SENGALS</u>
First Downs	21	18
3rd-Down Eff. (Made/Att/Pct)	4/11/36%	5/14/36%
4th-Down Eff. (Made/Att/Pct)	0/0/0%	2/2/100%
Total Net Yards	466	367
Total Plays	63	65
Yards Per Play	7.4	5.6
Rushes/Net Yards	22/133	24/103
Net Passing	333	264
Pass Attempts/Completions	39/27	38/26
Had Intercepted	1	2
Sacked/Yards Lost	2/11	3/17
Punts/Average	2/33.5	5/38.8
Penalties/Yards	2/10	2/21
Fumbles/Lost	0/0	0/0
Possession Time	33:59	34:06

Mason Crosby

# 2021 / Reg / Week 5 National Football League Game Summary

NFL Copyright © 2021 by The National Football League. All rights reserved. This summary and play-by-play is for the express purpose of assisting media in their coverage of the game; any other use of this material is prohibited without the written permission of the National Football League.

Date: Sunday, 10/10/2021 Green Bay Packers at Cincinnati Bengals Start Time: 1:02 PM FDT at Paul Brown Stadium, Cincinnati, OH Game Day Weather Game Weather: Partly sunny Temp: 80° F (26.7° C) Humidity: 57%, Wind: S 8 mph, gusts to 12 mph Outdoor Weather: Partly sunny. Played Open Stadium on Turf: Twenty-Four/Seven Tur Officials Down Judge: Holt, Patrick (106) Referee: Vinovich, Bill (52) Umpire: Michalek, Tony (115) Side Judge: Buchanan, Jimmy (86) Line Judge: Perlman, Mark (9) Field Judge: Blubaugh, Joe (57) Back Judge: Russell, Jimmy (82) Replay Official: Butterworth, Mark (0) Lineups **Green Bay Packers** Cincinnati Bengals Offense Defense Offense Defense WR 17 D Adams DE 94 D Lowry WR 94 S Hubbard 1 1 Chase LDE 68 J.Tupou ΙT 73 Y Niiman NT 97 K Clark ΙT 73 1 Williams DT 76 J.Runyan OI R 91 P Smith LG Q.Spain NT 98 D Reader LG 67 62 L.Patrick 59 D.Campbell T.Hopkins DT 65 L.Ogunjobi TLB C. RG 70 R Newman TI B 42 O Burks RG 79 1 Carman RDF 91 T Hendrickson OLB RT 77 R Turner 52 R.Garv RT 71 R Reiff ΙR 55 I Wilson 57 G.Pratt TF 89 M Lewis CB 21 F Stokes TF 87 C Uzomah ΙR TE 85 R.Tonvan CB 20 K King WR T.Bovd CB 26 T.Wavnes 39 C.Sullivan WR 13 A.Lazard CB WR T.Higgins CB 22 C.Awuzie QB 12 Aa.Rodgers S 31 A.Amos QB 9 J.Burrow S 24 V.Bell RB 33 A.Jones 26 D.Savage HR 28 1 Miyon 30 1.Bates Substitutions Substitutions K 2 M.Crosby, P 7 C.Bojorquez, WR 8 Am.Rodgers, WR 18 R.Cobb, WR 19 K 2 E.McPherson, P 10 K.Huber, WR 16 T.Irwin, WR 17 S.Morgan, WR 19 E.St. Brown, CB 22 S.Jean-Charles, CB 24 I.Yiadom, RB 28 A.Dillon, RB 32 A.Tate, CB 20 E.Apple, CB 21 M.Hilton, CB 23 D.Phillips, HB 25 C.Evans, HB 34 K.Hill, S 41 H.Black, LS 43 H.Bradley, LB 44 T.Summers, LB 51 K.Barnes, LB 53 S.Perine, CB 35 J.Davis, S 37 R.Allen, S 40 B.Wilson, LS 46 C.Harris, LB 50 J.Garvin, LB 54 L.Hamilton, LB 58 I.McDuffie, G 64 B.Braden, C 67 J.Hanson, J.Evans, LB 51 M.Bailev, LB 59 A.Davis-Gaither, C 63 T.Hill, OT 75 I.Prince, TE TE 81 J.Deguara, TE 84 T.Davis, WR 86 M.Taylor, DL 93 T.Slaton, DT 95 84 M.Wilcox, TE 89 D.Sample, DT 92 B.Hill, DE 93 W.Ray, EDGE 96 C.Sample T.Lancaster, DL 96 K.Keke **Did Not Play** - Did Not Play -QB 10 J.Love, T 79 D.Kelly QB 8 B.Allen, G 70 D.Smith **Not Active** Not Active LB 9 J.Smith, CB 29 R.Douglas, S 36 V.Scott, C/G 71 J.Myers, G 74 E.Jenkins, CB 29 N.McCloud, DE 44 D.Hodge, OT 74 F.Johnson, WR 80 M.Thomas, DT 99 DL 90 J.Heflin T.Shelvin Field Goals (made () & missed) (44) (44) (22) 36WL 51WL 40WL 57RU 49WL M.Crosby E.McPherson 1 3 οт Total VISITOR: Green Bay Packers 0 16 3 3 3 25 HOME: Cincinnati Bengals 7 7 0 8 0 22 Scoring Plays Team Qtr Time Play Description (Extra Point) (Drive Info) Visitor Home 1:15 S.Perine 4 yd. pass from J.Burrow (E.McPherson kick) (10-51, 4:58) n Bengals 1 2 11:49 A.Dillon 12 yd. pass from Aa.Rodgers (kick failed, hlu) (7-75, 4:26) 6 7 Packers 2 7:24 M.Crosby 44 yd. Field Goal (6-36, 2:20) q 7 Packers 7 Packers 2 1:07 D.Adams 5 yd. pass from Aa.Rodgers (M.Crosby kick) (9-81, 4:48) 16 Bengals 2 0:36 J.Chase 70 yd. pass from J.Burrow (E.McPherson kick) (2-75, 0:31) 16 14 Packers 3 5:45 M.Crosby 44 yd. Field Goal (12-56, 7:38) 19 14 Packers 11:20 M.Crosby 22 yd. Field Goal (7-81, 3:48) 22 14 4

22

22

3:27 J.Mixon 8 yd. run (J.Burrow-T.Higgins pass) (13-75, 7:53)

Bengals

# 2021 / Reg / Week 5

# **National Football League Game Summary**

NFL Copyright © 2021 by The National Football League. All rights reserved. This summary and play-by-play is for the express purpose of assisting media in their coverage of the game; any other use of this material is prohibited without the written permission of the National Football League.

Packers 5 1:55 M.Crosby 49 yd. Field Goal (6-29, 2:19) 25 22

Paid Attendance: 64,195 Time: 3:22

# **Final Individual Statistics**

	Gree	en Ba	y Pac	kers						Cine	cinnat	ti Ben	gals			
RUSHING			ATT	YDS	AVG	i L	G	TD	RUSHING			ATT	YDS	AVG	LG	TD
A.Jones			14	103	7.4	1 5	57	0	S.Perine			11	59	5.4	11	C
A.Dillon			8	30	3.8	3 1	17	0	J.Mixon			10	33	3.3	10	1
									J.Burrow			3	11	3.7	9	C
Total			22	133	6.0	) 5	57	0	Total			24	103	4.3	11	1
PASSING	ATT	СМР	YDS	SK/YD	TD	LG I	N	RT	PASSING	ATT	СМР	YDS	SK/YD	TD I	G IN	RT
Aa.Rodgers	39	27	344	2/11	2	59	1 1	02.9	J.Burrow	38	26	281	3/17	2 :	<b>70</b> 2	85.5
Total	39	27	344	2/11	2	59	1 1	02.9	Total	38	26	281	3/17	2	70 2	85.5
PASS RECEIVING		TAR	REC	YDS	AVG	; L	G	TD	PASS RECEIVING		TAR	REC	YDS	AVG	LG	TD
D.Adams		16	11	206	18.7	7 5	59	1	J.Chase		10	6	159	26.5	70	1
A.Dillon		4	4	49	12.3	3 2	24	1	T.Higgins		7	5	32	6.4	10	0
A.Jones		5	4	6	1.5	5	5	0	S.Perine		5	4	24	6.0	10	1
M.Lewis		2	2	34	17.0	) 2	20	0	T.Boyd		5	4	24	6.0	9	0
R.Cobb		3	2	30	15.0		15	0	C.Uzomah		2	2	16	8.0	9	C
A.Lazard		2	2	6	3.0	)	7	0	C.Evans		2	2	15	7.5	8	0
R.Tonyan		2	1	8	8.0	)	8	0	D.Sample		4	2	9	4.5	6	C
K.Hill		1	1	5	5.0	)	5	0	J.Mixon		1	1	2	2.0	2	C
									A.Tate		1	0	0	0.0	0	
Total		35	27	344	12.7	7 5	59	2	Total		37	26	281	10.8	70	2
INTERCEPTIONS			NO	YDS	AVG	i L	G	TD	INTERCEPTIONS			NO	YDS	AVG	LG	TE
D.Campbell			1	13	13.0	) 1	.3	0	C.Awuzie			1	42	42.0	42	(
A.Amos			1	0	0.0	)	0	0								
Total			2	13	6.5	5 1	.3	0	Total			1	42	42.0	42	(
PUNTING	NO	YDS	AVG	NET	TB	IN2	0	LG	PUNTING	NO	YDS	AVG	NET	ТВ	IN20	LC
C.Bojorquez	2	67	33.5	32.5	C	)	1	36	K.Huber	5	194	38.8	33.0	1	2	4
Total	2	67	33.5	32.5	C	)	1	36	Total	5	194	38.8	33.0	1	2	4
PUNT RETURNS		NO	YDS	AVG	FC	: L	G	TD	PUNT RETURNS		NO	YDS	AVG	FC	LG	TE
Am.Rodgers		2	9	4.5	C	)	8	0	D.Phillips		1	2	2.0	0	2	(
[DOWNED]		1	0	0.0	C	)	0	0	[OUT OF BOUNDS]		1	0	0.0	0	0	(
[OUT OF BOUNDS]		1	0	0.0	C	)	0	0								
[TOUCHBACK]		1	0	0.0	C	)	0	0								
Total		2	9	4.5	C	)	8	0	Total		1	2	2.0	0	2	(
KICKOFF RETURNS		NO	YDS	AVG	FC	: L	G	TD	KICKOFF RETURNS		NO	YDS	AVG	FC	LG	TE
K.Hill		1	16	16.0	C	) 1	6	0	B.Wilson		4	120	30.0	0	44	(
[TOUCHBACK]		3	0	0.0	C	)	0	0	[TOUCHBACK]		3	0	0.0	0	0	(
Total		1	16	16.0	C	) 1	.6	0	Total		4	120	30.0	0	44	(
Green Bay P	ackers															
FUMBLES				FUM	1 LO:	ST	ow	N-REC	YDS TD FORCED	OPP	-REC	YDS	TD	OUT-	BDS	
Total				(	)	0		(	0 0 0		0	0	0		0	

FUM LOST OWN-REC YDS TD FORCED OPP-REC YDS

0 0

0

0

0

0 0

TD OUT-BDS

0

Cincinnati Bengals FUMBLES

Total

# **Final Team Statistics**

	Visitor Packers	Home Bengals
TOTAL FIRST DOWNS	21	18
By Rushing	4	6
By Passing	16	12
By Penalty	1	0
THIRD DOWN EFFICIENCY	4-11-36.4%	5-14-35.7%
FOURTH DOWN EFFICIENCY	0-0-0.0%	2-2-100.0%
TOTAL NET YARDS	466	367
Total Offensive Plays (inc. times thrown passing)	63	65
Average gain per offensive play	7.4	5.6
NET YARDS RUSHING	133	103
Total Rushing Plays	22	24
Average gain per rushing play	6.0	4.3
Tackles for a loss-number and yards	4-7	3-4
NET YARDS PASSING	333	264
Times thrown - yards lost attempting to pass	2-11	3-17
Gross yards passing	344	281
PASS ATTEMPTS-COMPLETIONS-HAD INTERCEPTED	39-27-1	38-26-2
Avg gain per pass play (inc.# thrown passing)	8.1	6.4
KICKOFFS Number-In End Zone-Touchbacks	7-6-3	4-3-3
PUNTS Number and Average	2-33.5	5-38.8
Had Blocked	0	0
FGs - PATs Had Blocked	0-0	0-0
Net Punting Average	32.5	33.0
TOTAL RETURN YARDAGE (Not Including Kickoffs)	22	44
No. and Yards Punt Returns	2-9	1-2
No. and Yards Kickoff Returns	1-16	4-120
No. and Yards Interception Returns	2-13	1-42
PENALTIES Number and Yards	2-10	2-21
FUMBLES Number and Lost	0-0	0-0
TOUCHDOWNS	2	3
Rushing	0	1
Passing	2	2
EXTRA POINTS Made-Attempts	1-2	3-3
Kicking Made-Attempts	1-2	2-2
Passing Made-Attempts	0-0	1-1
FIELD GOALS Made-Attempts	4-7	0-2
RED ZONE EFFICIENCY	2-5-40%	2-2-100%
GOAL TO GO EFFICIENCY	0-1-0%	1-1-100%
SAFETIES	0	0
FINAL SCORE	25	22
TIME OF POSSESSION	33:59	34:06

# **Ball Possession And Drive Chart**

Green E	Bay Pa	ckers
---------	--------	-------

#	Time Recd	Time Lost		How Ball Obtained	Drive Began	# Play	Yds Gain	Yds Pen	Net Yds	1st Down	Last Scrm	How Given Up
1	15:00	11:58	3:02	Kickoff	GB 25	6	33	0	33	2	CIN 42	Punt
2	9:39	8:48	0:51	Punt	GB 38	2	15	0	15	1	CIN 47	Interception
3	7:09	6:13	0:56	Punt	GB 20	3	0	0	0	0	GB 20	Punt
4	1:15	11:49	4:26	Kickoff	GB 25	7	75	0	 75	4	* CIN 12	Touchdown
5	9:44	7:24	2:20	Punt	GB 38	6	36	0	36	2	CIN 26	Field Goal
6	5:55	1:07	4:48	Punt	GB 19	9	86	-5	81	4	* CIN 5	Touchdown
7	0:36	0:00	0:36	Kickoff	GB 25	1	-6	-5	-11	0	GB 19	End of Half
8	13:23	5:45	7:38	Interception	GB 18	12	56	0	56	3	CIN 26	Field Goal
9	0:08	11:20	3:48	Punt	GB 15	7	70	11	81	2	* CIN 4	Field Goal
10	3:27	2:12	1:15	Kickoff	GB 25	5	57	0	57	1	* CIN 18	Missed FG
11	0:21	0:00	0:21	Missed FG	GB 47	3	20	0	20	1	CIN 33	Missed FG
12	9:47	8:08	1:39	Interception	CIN 17	3	-5	0	-5	0	* CIN 22	Missed FG
13	4:14	1:55	2:19	Missed FG	GB 39	6	29	0	29	1	CIN 32	Field Goal

(417) Average GB 32

		ıaals

		-										
#	Time Recd	Time Lost		How Ball Obtained	Drive Began	# Play	Yds Gain	Yds Pen	Net Yds	1st Down	Last Scrm	How Given Up
1	11:58	9:39	2:19	Punt	CIN 8	3	9	0	9	0	CIN 17	Punt
2	8:48	7:09	1:39	Interception	GB 42	3	1	0	1	0	GB 41	Punt
3	6:13	1:15	4:58	Punt	CIN 49	10	51	0	51	5	* GB 4	Touchdown
4	11:49	9:44	2:05	Kickoff	CIN 25	3	-1	0	-1	0	CIN 24	Punt
5	7:24	5:55	1:29	Kickoff	CIN 40	3	7	0	7	0	CIN 47	Punt
6	1:07	0:36	0:31	Kickoff	CIN 25	2	75	0	75	1	CIN 30	Touchdown
7	15:00	13:23	1:37	Kickoff	CIN 23	3	32	0	32	1	GB 45	Interception
8	5:45	0:08	5:37	Kickoff	CIN 25	10	45	-10	35	3	GB 40	Punt
9	11:20	3:27	7:53	Kickoff	CIN 25	13	75	0	75	5	* GB 8	Touchdown
10	2:12	0:21	1:51	Missed FG	CIN 26	9	35	0	35	2	GB 39	Missed FG
11	10:00	9:47	0:13	Kickoff	CIN 25	1	0	0	0	0	CIN 25	Interception
12	8:08	4:14	3:54	Missed FG	CIN 30	7	38	0	38	1	GB 32	Missed FG

(359) Average CIN 30

<sup>\*</sup> inside opponent's 20

Time of	Possession by Quarter	1st	2nd	3rd	4th	ОТ	Total
Visitor	Green Bay Packers	6:04	10:55	7:46	5:16	3:58	33:59
Home	Cincinnati Bengals	8:56	4:05	7:14	9:44	4:07	34:06

Packers: 4 - GB 25

Bengals: 7 - CIN 27

Kickoff Drive No.-Start Average

# **Final Defensive Statistics**

Green Bay Packers			R	egular	Defens	ive Pl	ays					9	pecial '	Team	ıs			Misc		
	TKL	AST	сомв	SK	/ YDS	TFL	Q	IN	PD	FF	FR	TKL	AST	FF	FR	BL	TKL	AST	FF	FR
A.Amos	6	2	8	0	0	0	0	1	1	0	0	0	0	0	0	0	0	0	0	0
D.Campbell	5	3	8	0	0	1	0	1	1	0	0	0	0	0	0	0	0	0	0	0
D.Savage	5	1	6	0	0	0	0	0	0	0	0	0	0	0	0	0	0	0	0	0
K.Barnes	3	3	6	1	8	1	1	0	0	0	0	0	0	0	0	0	0	0	0	0
K.Clark	3	3	6	0	0	2	0	0	0	0	0	0	0	0	0	0	0	0	0	0
K.King	4	1	5	0	0	0	0	0	0	0	0	0	0	0	0	0	0	0	0	0
R.Gary	2	3	5	0	0	0	1	0	0	0	0	0	0	0	0	0	0	0	0	0
E.Stokes	3	1	4	0	0	0	0	0	1	0	0	0	0	0	0	0	0	0	0	0
P.Smith	1	3	4	1	7	1	1	0	0	0	0	0	0	0	0	0	0	0	0	0
C.Sullivan	2	0	2	0	0	0	0	0	0	0	0	1	0	0	0	0	0	0	0	0
O.Burks	1	1	2	0	0	0	1	0	0	0	0	0	0	0	0	0	0	0	0	0
T.Slaton	0	2	2	0.5	1	0	2	0	0	0	0	0	0	0	0	0	0	0	0	0
D.Lowry	0	2	2	0.5	1	0	1	0	2	0	0	0	0	0	0	0	0	0	0	0
K.Keke	0	2	2	0	0	0	0	0	0	0	0	0	0	0	0	0	0	0	0	0
T.Lancaster	0	2	2	0	0	0	0	0	0	0	0	0	0	0	0	0	0	0	0	0
I.Yiadom	1	0	1	0	0	0	0	0	0	0	0	1	0	0	0	0	0	0	0	0
H.Black	0	1	1	0	0	0	0	0	0	0	0	0	2	0	0	0	0	0	0	0
J.Garvin	0	0	0	0	0	0	1	0	0	0	0	0	0	0	0	0	0	0	0	0
T.Davis	0	0	0	0	0	0	0	0	0	0	0	1	0	0	0	0	0	0	0	0
E.St. Brown	0	0	0	0	0	0	0	0	0	0	0	0	1	0	0	0	0	0	0	0
S.Jean-Charles	0	0	0	0	0	0	0	0	0	0	0	0	1	0	0	0	0	0	0	0
A.Lazard	0	0	0	0	0	0	0	0	0	0	0	0	0	0	0	0	1	0	0	0
Total	36	30	66	3	17	5	8	2	5	0	0	3	4	0	0	0	1	0	0	0

TKL = Tackle AST = Assist COMB = Combined QH=QB Hit IN = Interception PD = Pass Defense FF = Forced Fumble FR = Fumble Recovery

Cincinnati Bengals			R	egular	Defens	ive Pla	ays					5	pecial '	Team	ıs			Misc		
	TKL	AST	СОМВ	SK	/ YDS	TFL	QН	IN	PD	FF	FR	TKL	AST	FF	FR	BL	TKL	AST	FF	FR
V.Bell	8	1	9	0	0	3	0	0	0	0	0	0	0	0	0	0	0	0	0	0
J.Bates	8	1	9	0	0	0	0	0	0	0	0	0	0	0	0	0	0	0	0	0
C.Awuzie	5	1	6	0	0	1	0	1	2	0	0	0	0	0	0	0	0	0	0	0
L.Wilson	3	3	6	0	0	0	0	0	0	0	0	1	0	0	0	0	0	0	0	0
G.Pratt	4	1	5	0	0	1	0	0	0	0	0	0	0	0	0	0	0	0	0	0
D.Reader	2	3	5	0	0	0	1	0	0	0	0	0	0	0	0	0	0	0	0	0
M.Hilton	3	1	4	0	0	1	0	0	1	0	0	0	0	0	0	0	0	0	0	0
T.Hendrickson	2	2	4	2	11	2	3	0	0	0	0	0	0	0	0	0	0	0	0	0
B.Hill	1	3	4	0	0	0	0	0	0	0	0	0	0	0	0	0	0	0	0	0
J.Tupou	0	3	3	0	0	0	0	0	0	0	0	0	0	0	0	0	0	0	0	0
A.Davis-Gaither	1	1	2	0	0	0	0	0	0	0	0	1	0	0	0	0	0	0	0	0
E.Apple	1	0	1	0	0	0	0	0	0	0	0	0	0	0	0	0	0	0	0	0
T.Waynes	1	0	1	0	0	0	0	0	0	0	0	0	0	0	0	0	0	0	0	0
C.Sample	0	1	1	0	0	0	1	0	0	0	0	0	0	0	0	0	0	0	0	0
S.Hubbard	0	1	1	0	0	0	0	0	0	0	0	0	0	0	0	0	0	0	0	0
W.Ray	0	1	1	0	0	0	0	0	0	0	0	0	0	0	0	0	0	0	0	0
S.Morgan	0	0	0	0	0	0	0	0	0	0	0	1	0	0	0	0	0	0	0	0
A.Tate	0	0	0	0	0	0	0	0	0	0	0	0	0	0	0	0	1	0	0	0
J.Burrow	0	0	0	0	0	0	0	0	0	0	0	0	0	0	0	0	1	0	0	0
Total	30	23	62	2	11	Q	5	- 1	3	0	0	2	0	0	0	•	2	0	•	0

## **First Half Summary**

						FII	rst	Ha	alt	S	un	nn	na	ary										
		PER	IOD SC	ORES										TIME	OF POSSE	SSI	ON							
Packers			0 :	16 = 16	5			F	acke	rs					16:59									
Bengals			7 7	7 = 14				E	Benga						13:01									
Team Q	tr Tin	ne P	lay De	script	ion (Ext	ra Po	oint)	(Drive	Score Inf		Pla	ys –								_	Vis	sitor	Н	ome
Bengals			-	-	pass from		-	-		-	ick)	(10-	51.	4:58)								0		7
Packers	2 11:				pass fror						-											6		7
Packers	2 7:				l. Field G		_			,	,	`	,	.,								9		7
Packers	2 1:				pass from	•		,	.Cros	bv k	ick)	(9-81	1. 4:	:48)								16		7
Bengals					pass from		_	-		-	-	-		-								16		14
															Green	Вау	Packer	s		Cir	ncinn	nati Be	nga	ıls
TOTAL FIRST D	OWNS																1	3						6
First Downs	s Rushing-P	assin	ig-by P	enalty												2	- 11 -	0				1 -	5 -	0
THIRD DOWN E	FFICIENCY															2-5	5-40.09	%				0-5-	0.0	%
TOTAL NET YAI	RDS																23	9					14	42
Total Offen	sive Plays																3	3					2	24
NET YARDS RU	SHING																4	2					2	25
NET YARDS PA	SSING																19	7					11	17
Gross Yard	s Passing																20	3					13	34
Times throw	wn-yards los	t atte	mpting	to pas	ss												1-	6					3-1	17
Pass Attempts-0	Completion	s-Ha	d Inter	cepted	i											24	- 17 -	1				16 - 1	12 -	0
Punts-Number a	and Averag	е															2 - 33.	5				4 -	42	.3
Penalties-Numb	er and Yar	ds															2 - 1	0					0 -	0
Fumbles-Numbe	er and Lost																0 -	0					0 -	0
Red Zone Efficie	ency															2-	2-1009	%				1-1-	100	%
Average Drive S	Start																GB 2	7				С	IN 3	34
		Gree	en Bay	Pack	ers										c	inci	innati	Benga	als					
RUSHING				ATT	YDS	AV	G	LG	TI	)	RUS	SHIN	IG					ATT	YDS	A	VG	L	.G	TD
A.Jones				6	37	6.	.2	14	(	0	J.Bu	ırrow						2	9		4.5		9	C
A.Dillon				2	5	2.	.5	3	(	0	J.Mi	xon						2	9		4.5		10	(
											S.Pe	erine						1	7		7.0		7	(
Total				8	42	5.	.3	14	(	0	Tota	al						5	25		5.0	:	10	(
PASSING	A	п	СМР	YDS	SK/YD	TD	LG	IN	R	Т	PAS	SSIN	G		AT	т	СМР	YDS	SK/YD	) TI	DI	LG II	N	R
Aa.Rodgers		24	17	203	1/6	2	34	1	106.8	3	J.Bu	ırrow			1	.6	12	134	3/17	,	2 :	70	0	139.1
Total		24	17	203	1/6	2	34	1	106.8	3	Tota	al			1	6	12	134	3/17	′ :	2	70	0	139.1
PASS RECEIVII	NG		TAR	REC	YDS	AV	G	LG	TI	)	PAS	S RI	ECE	IVING	ì		TAR	REC	YDS	A	VG	L	G	TE
D.Adams			9	6	117	19.		34			S.Pe						3	3			6.3	1	0	1
A.Dillon			4	4	49	12.		24				iggins	5				3	3			4.7		7	(
A.Jones			4	3	4	1.		5			J.Ch						5	2			38.5	7	0	1
R.Cobb			1	1	15	15.	.0	15	(	0	C.Uz	zoma	h				2	2	16		8.0		9	(
M.Lewis			1	1	14	14.	.0	14	(	0	D.Sa	ample	е				2	1	6		6.0		6	(
K.Hill			1	1	5	5.	.0	5	(	0	J.Mi	xon					1	1	2		2.0		2	(
A.Lazard			1	1	-1	-1.	.0	-1	(	0														
R.Tonyan			1	0	0	0.	.0	0	(	0														
Total			22	17	203	11.	.9	34		2	Tota	al					16	12	134	1	11.2	7	70	:
Green Bay Pack	ers				Regu	lar D	efen	sive F	Plays	;					Speci	al T	eams				Mi	sc		
		TKL					/ YDS		-	IN			FF	FR		AST	FF	FR		KL	AS			FR
A.Amos		2		_	3	0	(		0 0			0	0	0	0	C		0	0	0			0	0
K.Clark		2	2 :	1	3	0	(	)	1 0	(	0	0	0	0	0	C	0	0	0	0		0	0	0
K.King		2	2 :	1	3	0	(	)	0 0	(	0	0	0	0	0	C	0	0	0	0		0	0	0
D Causas		-	, .	1	2	0					^	0	0	0	۱ ،				٥İ	^		^	^	

0 0 0

0

0

D.Savage

Total

2

8

1

4 12

3 0 0 0 0 0 0 0 0 0 0 0 0

0

0 1 0

0 0 0 0 0 0 0 0 0 0

# **First Half Summary**

Cincinnati Bengals			R	egular	Defens	ive Pla	ıys					S	Special '	Team	ıs			Misc		
	TKL	AST	сомв	SK	/ YDS	TFL (	QН	IN	PD	FF	FR	TKL	AST	FF	FR	BL	TKL	AST	FF	FR
J.Bates	4	0	4	0	0	0	0	0	0	0	0	0	0	0	0	0	0	0	0	0
C.Awuzie	3	1	4	0	0	1	0	1	1	0	0	0	0	0	0	0	0	0	0	0
V.Bell	3	1	4	0	0	0	0	0	0	0	0	0	0	0	0	0	0	0	0	0
G.Pratt	2	1	3	0	0	0	0	0	0	0	0	0	0	0	0	0	0	0	0	0
Total	12	3	15	0	0	1	0	1	1	0	0	0	0	0	0	0	0	0	0	0

# 1 11-IE C

				S	ec	on	d F	lal	f S	Sur	nn	nar	y								
	PI	ERIOD S	CORES										-	SSESS	ION						
		3	3 = 6				F	acker	s				13:02	2							
		0	8 = 8				E	Bengal	S				16:58	3							
								Scori	ng l	Plays											
Qtr	Time	Play D	escript	ion (Ext	ra Po	int)	(Drive	e Info	)									,	Visito	r F	lome
3	5:45	M.Crost	y 44 y	d. Field G	oal (12	2-56,	7:38)												1	9	14
4	11:20	M.Crost	y 22 y	d. Field G	oal (7-	-81, 3	3:48)												2	2	14
4	3:27	J.Mixon	8 yd. r	un (J.Bur	row-T	.Higg	ins pa	ss) (1	3-75	5, 7:53	)								2	2	22
	_												Gre	en Bay				Cinc	innati	Beng	
																					11
		sing-by F	enalty											2							
	ENCT													2-					4-		1%
	Nava																				34
	-																				61
																				1	126
																					126
	•	ttempting	to na																		0-0
-															-	-			20		
		iau iiite	cepte	u															20		
	-																				
																					- 0
	001																		1.		
•																					
	Gr	een Bav	/ Pack	ers										Cinc	innati	Benga	als				
					AVG		LG	TD	_	RUSHI	NG							AV	G	LG	TD
							_				_									_	
																-					1
			·	23	•••	_		·													(
			11	97	8.8	8	57	0	7	Total						14	61	4	.4	11	1
	ATT	СМР	YDS	SK/YD	TD	LG	IN	RT		PASSI	NG			ATT	СМР	YDS	SK/YI	) TD	LG	IN	RT
	12	8	106	0/0	0	59	0	94.4	J	J.Burro	w			20	13	126	0/0	0 0	28	1	61.7
	12	8	106	0/0	0	59	0	94.4	٦	Total				20	13	126	0/0	0	28	1	61.7
VING		TAR	REC	YDS	AVG	3	LG	TD		PASS I	RECE	EIVING	à		TAR	REC	YDS	ΑV	G	LG	TE
		6	5	89	17.8	8	59	0	7	T.Boyd					4	4	24	6	.0	9	C
		1	1	8	8.0	0	8	0	J	J.Chase					4	3	61	20	.3	28	(
		1	1	7	7.0	0	7	0	7	T.Higgi	ns				4	2	18	9	.0	10	(
		1	1	2	2.0	0	2	0	(	C.Evan	5				2	2	15	7	.5	8	(
		1	0	0	0.0	0	0	0	9	S.Perin	е				2	1	5	5	.0	5	(
									[	D.Samp	ole				2	1	3	3	.0	3	C
									A	A.Tate					1	0	0	0	.0	0	C
		10	8	106	13.3	3	59	0	٦	Total					19	13	126	9	.7	28	C
ackers				Regu	lar D	efen	sive P	lays					Sp	ecial <sup>-</sup>	Teams				Misc		
	TI					YDS		Q	IN		FF	FR	TKL	AST		FR			AST	FF	FR
	Т	2	3	5	0	C	) (	0 0	0	0	0	0	0		0 0	0	0	0	0	0	0
	TI	2	3 1	5	0	0	) (	0 0	0	0 1	0	0 0	0		0 0 0 0	0	0	0	0	0	0
	т	2 3 2	3	5	0	C	) ( ) (	0 0	0	0 0 1 0	0	0 0 0	0		0 0	0 0 0	0	0	0	0	0
	3 4 4 T DOWN wms Rusin N EFFICI YARDS fffensive F RUSHIN. PASSING rards Pas hrown-yai ber and A umber an mber and fficiency ve Start	Qtr Time 3 5:45 4 11:20 4 3:27  T DOWNS  WARDS  WARDS  TFICIENCY  YARDS  TFICIENCY  YARDS  TFORM  TFICIENCY  TATT   Qtr Time Play Dr 3 5:45 M.Crosb 4 11:20 M.Crosb 4 3:27 J.Mixon  T DOWNS  WAR RUSHING-Passing-by F N EFFICIENCY YARDS ffensive Plays RUSHING PASSING Ards Passing hrown-yards lost attempting tis-Completions-Had Interes er and Average umber and Lost fficiency ye Start  Green Bay  ATT CMP  12 8 12 8 12 8 12 8 11 1 1 1 1 1 1	3 5:45 M.Crosby 44 yr 4 11:20 M.Crosby 22 yr 4 3:27 J.Mixon 8 yd. r  T DOWNS  WAR Sushing-Passing-by Penalty N EFFICIENCY YARDS ffensive Plays RUSHING PASSING (ards Passing hrown-yards lost attempting to pastist-Completions-Had Intercepted and Average umber and Average where and Average where and Lost fficiency ye Start    ATT   CMP   YDS	PERIOD SCORES   3 3 = 6   0 8 = 8   3	PERIOD SCORES   3 3 = 6   0 8 = 8   3 3 = 6   0 8 = 8   3 3 = 6   0 8 = 8   3 3 = 6   0 8 = 8   3 3 = 6   0 8 = 8   3 3 = 6   0 8 = 8   3 3 = 6   0 8 = 8   3 5 = 8   3 5 = 8   3 5 = 8   3 5 = 45   4 9.6   12 4 9.6   12 4 9.6   12 4 9.6   12 4 9.6   12 4 9.6   12 4 9.6   12 4 9.6   12 4 9.6   12 4 9.6   12 4 9.6   12 4 9.6   12 4 9.6   12 4 9.6   12 4 9.6   12 4 9.6   12 4 9.6   12 4 9.6   12 4 9.6   12 4 9.6   12 4 9.6   12 4 9.6   12 4 9.6   12 4 9.6   12 4 9.6   12 4 9.6   12 4 9.6   12 4 9.6   12 4 9.6   12 4 9.6   12 4 9.6   12 4 9.6   12 4 9.6   12 4 9.6   12 4 9.6   12 4 9.6   12 4 9.6   12 4 9.6   12 4 9.6   12 4 9.6   12 4 9.6   12 4 9.6   12 4 9.6   12 4 9.6   12 4 9.6   12 4 9.6   12 4 9.6   12 4 9.6   12 4 9.6   12 4 9.6   12 4 9.6   12 4 9.6   12 4 9.6   12 4 9.6   12 4 9.6   12 4 9.6   12 4 9.6   12 4 9.6   12 4 9.6   12 4 9.6   12 4 9.6   12 4 9.6   12 4 9.6   12 4 9.6   12 4 9.6   12 4 9.6   12 4 9.6   12 4 9.6   12 4 9.6   12 4 9.6   12 4 9.6   12 4 9.6   12 4 9.6   12 4 9.6   12 4 9.6   12 4 9.6   12 4 9.6   12 4 9.6   12 4 9.6   12 4 9.6   12 4 9.6   12 4 9.6   12 4 9.6   12 4 9.6   12 4 9.6   12 4 9.6   12 4 9.6   12 4 9.6   12 4 9.6   12 4 9.6   12 4 9.6   12 4 9.6   12 4 9.6   12 4 9.6   12 4 9.6   12 4 9.6   12 4 9.6   12 4 9.6   12 4 9.6   12 4 9.6   12 4 9.6   12 4 9.6   12 4 9.6   12 4 9.6   12 4 9.6   12 4 9.6   12 4 9.6   12 4 9.6   12 4 9.6   12 4 9.6   12 4 9.6   12 4 9.6   12 4 9.6   12 4 9.6   12 4 9.6   12 4 9.6   12 4 9.6   12 4 9.6   12 4 9.6   12 4 9.6   12 4 9.6   12 4 9.6   12 4 9.6   12 4 9.6   12 4 9.6   12 4 9.6   12 4 9.6   12 4 9.6   12 4 9.6   12 4 9.6   12 4 9.6   12 4 9.6   12 4 9.6   12 4 9.6   12 4 9.6   12 4 9.6   12 4 9.6   12 4 9.6   12 4 9.6   12 4 9.6   12 4 9.6   12 4 9.6   12 4 9.6   12 4 9.6   12 4 9.6   12 4 9.6   12 4 9.6   12 4 9.6   12 4 9.6   12 4 9.6   12 4 9.6   12 4 9.6   12 4 9.6   12 4 9.6   12 4 9.6   12 4 9.6   12 4 9.6   12 4 9.6   12 4 9.6   12 4 9.6   12 4 9.6   12 4 9.6   12 4 9.6   12 4 9.6   12 4 9.6   12 4 9.6   12 4 9.6   12 4 9.6   12	PERIOD SCORES   3 3 = 6   0 8 = 8   3 3 = 6   0 8 = 8   3 3 = 6   0 8 = 8   3 3 = 6   0 8 = 8   3 3 = 6   0 8 = 8   3 3 = 6   0 8 = 8   3 3 = 6   0 8 = 8   3 3 = 6   0 8 = 8   3 3 = 6   0 8 = 8   3 5 = 45   M.Crosby 44 yd. Field Goal (12-56, 4 11:20   M.Crosby 22 yd. Field Goal (12-56, 4 11:20   M.Crosby 22 yd. Field Goal (7-81, 2 4 3:27   J.Mixon 8 yd. run (J.Burrow-T.Higgs   J.Mixon 8 yd. run (J.Burrow-T.	PERIOD SCORES   3 3 = 6	PERIOD SCORES  3 3 = 6	PERIOD SCORES   3 3 = 6	PERIOD SCORES   3 3 = 6	PERIOD SCORES   3 3 = 6	PERIOD SCORES   Packers   Sengals   Scoring Plays   Scoring	3 3 = 6   Packers   13:02   Bengals   16:58	PERIOD SCORES   Packers   13:02   16:58   13:02   16:58   16:58   16:58   16:58   16:58   16:58   16:58   16:58   16:58   16:58   16:58   16:58   16:58   16:58   16:58   16:58   16:58   16:58   16:58   16:58   16:58   16:58   16:58   16:58   16:58   16:58   16:58   16:58   16:58   16:58   16:58   16:58   16:58   16:58   16:58   16:58   16:58   16:58   16:58   16:58   16:58   16:58   16:58   16:58   16:58   16:58   16:58   16:58   16:58   16:58   16:58   16:58   16:58   16:58   16:58   16:58   16:58   16:58   16:58   16:58   16:58   16:58   16:58   16:58   16:58   16:58   16:58   16:58   16:58   16:58   16:58   16:58   16:58   16:58   16:58   16:58   16:58   16:58   16:58   16:58   16:58   16:58   16:58   16:58   16:58   16:58   16:58   16:58   16:58   16:58   16:58   16:58   16:58   16:58   16:58   16:58   16:58   16:58   16:58   16:58   16:58   16:58   16:58   16:58   16:58   16:58   16:58   16:58   16:58   16:58   16:58   16:58   16:58   16:58   16:58   16:58   16:58   16:58   16:58   16:58   16:58   16:58   16:58   16:58   16:58   16:58   16:58   16:58   16:58   16:58   16:58   16:58   16:58   16:58   16:58   16:58   16:58   16:58   16:58   16:58   16:58   16:58   16:58   16:58   16:58   16:58   16:58   16:58   16:58   16:58   16:58   16:58   16:58   16:58   16:58   16:58   16:58   16:58   16:58   16:58   16:58   16:58   16:58   16:58   16:58   16:58   16:58   16:58   16:58   16:58   16:58   16:58   16:58   16:58   16:58   16:58   16:58   16:58   16:58   16:58   16:58   16:58   16:58   16:58   16:58   16:58   16:58   16:58   16:58   16:58   16:58   16:58   16:58   16:58   16:58   16:58   16:58   16:58   16:58   16:58   16:58   16:58   16:58   16:58   16:58   16:58   16:58   16:58   16:58   16:58   16:58   16:58   16:58   16:58   16:58   16:58   16:58   16:58   16:58   16:58   16:58   16:58   16:58   16:58   16:58   16:58   16:58   16:58   16:58   16:58   16:58   16:58   16:58   16:58   16:58   16:58   16:58   16:58   16:58   16:58   16:58   16:58   16:58   16:58   16:58   16:58   16:58   16:58   16:58   16	PERIOD SCORES   Packers   13:02   13:02   13:02   13:02   14:05   16:58   16:58   16:58   16:58   16:58   16:58   16:58   16:58   16:58   16:58   16:58   16:58   16:58   16:58   16:58   16:58   16:58   16:58   16:58   16:58   16:58   16:58   16:58   16:58   16:58   16:58   16:58   16:58   16:58   16:58   16:58   16:58   16:58   16:58   16:58   16:58   16:58   16:58   16:58   16:58   16:58   16:58   16:58   16:58   16:58   16:58   16:58   16:58   16:58   16:58   16:58   16:58   16:58   16:58   16:58   16:58   16:58   16:58   16:58   16:58   16:58   16:58   16:58   16:58   16:58   16:58   16:58   16:58   16:58   16:58   16:58   16:58   16:58   16:58   16:58   16:58   16:58   16:58   16:58   16:58   16:58   16:58   16:58   16:58   16:58   16:58   16:58   16:58   16:58   16:58   16:58   16:58   16:58   16:58   16:58   16:58   16:58   16:58   16:58   16:58   16:58   16:58   16:58   16:58   16:58   16:58   16:58   16:58   16:58   16:58   16:58   16:58   16:58   16:58   16:58   16:58   16:58   16:58   16:58   16:58   16:58   16:58   16:58   16:58   16:58   16:58   16:58   16:58   16:58   16:58   16:58   16:58   16:58   16:58   16:58   16:58   16:58   16:58   16:58   16:58   16:58   16:58   16:58   16:58   16:58   16:58   16:58   16:58   16:58   16:58   16:58   16:58   16:58   16:58   16:58   16:58   16:58   16:58   16:58   16:58   16:58   16:58   16:58   16:58   16:58   16:58   16:58   16:58   16:58   16:58   16:58   16:58   16:58   16:58   16:58   16:58   16:58   16:58   16:58   16:58   16:58   16:58   16:58   16:58   16:58   16:58   16:58   16:58   16:58   16:58   16:58   16:58   16:58   16:58   16:58   16:58   16:58   16:58   16:58   16:58   16:58   16:58   16:58   16:58   16:58   16:58   16:58   16:58   16:58   16:58   16:58   16:58   16:58   16:58   16:58   16:58   16:58   16:58   16:58   16:58   16:58   16:58   16:58   16:58   16:58   16:58   16:58   16:58   16:58   16:58   16:58   16:58   16:58   16:58   16:58   16:58   16:58   16:58   16:58   16:58   16:58   16:58   16:58   16:58   16:58   16:58   16:58   16	PERIOD SCORES   Packers   13:02   13:02   13:02   13:02   10:05   13:02   13:02   13:02   10:05   13:02   13:02   13:02   13:02   13:02   13:02   13:02   13:02   13:02   13:02   13:02   13:02   13:02   13:02   13:02   13:02   13:02   13:02   13:02   13:02   13:02   13:02   13:02   13:02   13:02   13:02   13:02   13:02   13:02   13:02   13:02   13:02   13:02   13:02   13:02   13:02   13:02   13:02   13:02   13:02   13:02   13:02   13:02   13:02   13:02   13:02   13:02   13:02   13:02   13:02   13:02   13:02   13:02   13:02   13:02   13:02   13:02   13:02   13:02   13:02   13:02   13:02   13:02   13:02   13:02   13:02   13:02   13:02   13:02   13:02   13:02   13:02   13:02   13:02   13:02   13:02   13:02   13:02   13:02   13:02   13:02   13:02   13:02   13:02   13:02   13:02   13:02   13:02   13:02   13:02   13:02   13:02   13:02   13:02   13:02   13:02   13:02   13:02   13:02   13:02   13:02   13:02   13:02   13:02   13:02   13:02   13:02   13:02   13:02   13:02   13:02   13:02   13:02   13:02   13:02   13:02   13:02   13:02   13:02   13:02   13:02   13:02   13:02   13:02   13:02   13:02   13:02   13:02   13:02   13:02   13:02   13:02   13:02   13:02   13:02   13:02   13:02   13:02   13:02   13:02   13:02   13:02   13:02   13:02   13:02   13:02   13:02   13:02   13:02   13:02   13:02   13:02   13:02   13:02   13:02   13:02   13:02   13:02   13:02   13:02   13:02   13:02   13:02   13:02   13:02   13:02   13:02   13:02   13:02   13:02   13:02   13:02   13:02   13:02   13:02   13:02   13:02   13:02   13:02   13:02   13:02   13:02   13:02   13:02   13:02   13:02   13:02   13:02   13:02   13:02   13:02   13:02   13:02   13:02   13:02   13:02   13:02   13:02   13:02   13:02   13:02   13:02   13:02   13:02   13:02   13:02   13:02   13:02   13:02   13:02   13:02   13:02   13:02   13:02   13:02   13:02   13:02   13:02   13:02   13:02   13:02   13:02   13:02   13:02   13:02   13:02   13:02   13:02   13:02   13:02   13:02   13:02   13:02   13:02   13:02   13:02   13:02   13:02   13:02   13:02   13:02   13:02   13:02   13	PERIOD SCORES   Packers   13:02   15:05   15:05   15:05   15:05   15:05   15:05   15:05   15:05   15:05   15:05   15:05   15:05   15:05   15:05   15:05   15:05   15:05   15:05   15:05   15:05   15:05   15:05   15:05   15:05   15:05   15:05   15:05   15:05   15:05   15:05   15:05   15:05   15:05   15:05   15:05   15:05   15:05   15:05   15:05   15:05   15:05   15:05   15:05   15:05   15:05   15:05   15:05   15:05   15:05   15:05   15:05   15:05   15:05   15:05   15:05   15:05   15:05   15:05   15:05   15:05   15:05   15:05   15:05   15:05   15:05   15:05   15:05   15:05   15:05   15:05   15:05   15:05   15:05   15:05   15:05   15:05   15:05   15:05   15:05   15:05   15:05   15:05   15:05   15:05   15:05   15:05   15:05   15:05   15:05   15:05   15:05   15:05   15:05   15:05   15:05   15:05   15:05   15:05   15:05   15:05   15:05   15:05   15:05   15:05   15:05   15:05   15:05   15:05   15:05   15:05   15:05   15:05   15:05   15:05   15:05   15:05   15:05   15:05   15:05   15:05   15:05   15:05   15:05   15:05   15:05   15:05   15:05   15:05   15:05   15:05   15:05   15:05   15:05   15:05   15:05   15:05   15:05   15:05   15:05   15:05   15:05   15:05   15:05   15:05   15:05   15:05   15:05   15:05   15:05   15:05   15:05   15:05   15:05   15:05   15:05   15:05   15:05   15:05   15:05   15:05   15:05   15:05   15:05   15:05   15:05   15:05   15:05   15:05   15:05   15:05   15:05   15:05   15:05   15:05   15:05   15:05   15:05   15:05   15:05   15:05   15:05   15:05   15:05   15:05   15:05   15:05   15:05   15:05   15:05   15:05   15:05   15:05   15:05   15:05   15:05   15:05   15:05   15:05   15:05   15:05   15:05   15:05   15:05   15:05   15:05   15:05   15:05   15:05   15:05   15:05   15:05   15:05   15:05   15:05   15:05   15:05   15:05   15:05   15:05   15:05   15:05   15:05   15:05   15:05   15:05   15:05   15:05   15:05   15:05   15:05   15:05   15:05   15:05   15:05   15:05   15:05   15:05   15:05   15:05   15:05   15:05   15:05   15:05   15:05   15:05   15:05   15:05   15:05   15:05   15:05   15:05   15	PERIOD SCORES   Packers   13.02   13.02   13.02   16.58   13.02   16.58   13.02   16.58   13.02   16.58   13.02   16.58   13.02   16.58   13.02   16.58   14.50   13.02   16.58   14.50   14.50   14.50   14.50   14.50   14.50   14.50   14.50   14.50   14.50   14.50   14.50   14.50   14.50   14.50   14.50   14.50   14.50   14.50   14.50   14.50   14.50   14.50   14.50   14.50   14.50   14.50   14.50   14.50   14.50   14.50   14.50   14.50   14.50   14.50   14.50   14.50   14.50   14.50   14.50   14.50   14.50   14.50   14.50   14.50   14.50   14.50   14.50   14.50   14.50   14.50   14.50   14.50   14.50   14.50   14.50   14.50   14.50   14.50   14.50   14.50   14.50   14.50   14.50   14.50   14.50   14.50   14.50   14.50   14.50   14.50   14.50   14.50   14.50   14.50   14.50   14.50   14.50   14.50   14.50   14.50   14.50   14.50   14.50   14.50   14.50   14.50   14.50   14.50   14.50   14.50   14.50   14.50   14.50   14.50   14.50   14.50   14.50   14.50   14.50   14.50   14.50   14.50   14.50   14.50   14.50   14.50   14.50   14.50   14.50   14.50   14.50   14.50   14.50   14.50   14.50   14.50   14.50   14.50   14.50   14.50   14.50   14.50   14.50   14.50   14.50   14.50   14.50   14.50   14.50   14.50   14.50   14.50   14.50   14.50   14.50   14.50   14.50   14.50   14.50   14.50   14.50   14.50   14.50   14.50   14.50   14.50   14.50   14.50   14.50   14.50   14.50   14.50   14.50   14.50   14.50   14.50   14.50   14.50   14.50   14.50   14.50   14.50   14.50   14.50   14.50   14.50   14.50   14.50   14.50   14.50   14.50   14.50   14.50   14.50   14.50   14.50   14.50   14.50   14.50   14.50   14.50   14.50   14.50   14.50   14.50   14.50   14.50   14.50   14.50   14.50   14.50   14.50   14.50   14.50   14.50   14.50   14.50   14.50   14.50   14.50   14.50   14.50   14.50   14.50   14.50   14.50   14.50   14.50   14.50   14.50   14.50   14.50   14.50   14.50   14.50   14.50   14.50   14.50   14.50   14.50   14.50   14.50   14.50   14.50   14.50   14.50   14.50   14.50   14.50   14.50   14.50   14.50   14	PERIOD SCURES   3 3 6   Packers   Packers   13:02   Studies   13:03   Studies   13	PRICIO NOTE   13 3   3   6   9   13   13   13   13   13   13   13	

Total

 0 1 

# **Second Half Summary**

Cincinnati Bengals			R	egular	Defens	ive Pla	ıys					5	pecial '	Team	ıs			Misc		
	TKL	AST	СОМВ	SK	/ YDS	TFL (	QН	IN	PD	FF	FR	TKL	AST	FF	FR	BL	TKL	AST	FF	FR
J.Bates	3	1	4	0	0	0	0	0	0	0	0	0	0	0	0	0	0	0	0	0
B.Hill	1	2	3	0	0	0	0	0	0	0	0	0	0	0	0	0	0	0	0	0
L.Wilson	1	2	3	0	0	0	0	0	0	0	0	0	0	0	0	0	0	0	0	0
C.Awuzie	2	0	2	0	0	0	0	0	0	0	0	0	0	0	0	0	0	0	0	0
Total	7	5	12	0	0	0	0	0	0	0	0	0	0	0	0	0	0	0	0	0

# **Overtime Summary**

PERIOD SCORES

Team

Packers

Otr

5

TIME OF POSSESSION

Visitor

25

Home

22

Bengals	0	Bengals	4:07
		— Scoring Plays ————	

Time Play Description (Extra Point) (Drive Info)

1:55 M.Crosby 49 yd. Field Goal (6-29, 2:19) Cincinnati Bengals Green Bay Packers TOTAL FIRST DOWNS First Downs Rushing-Passing-by Penalty 0 - 1 - 0 0 - 1 - 0 THIRD DOWN EFFICIENCY 0-1-0.0% 1-2-50.0% **TOTAL NET YARDS** 24 38 Total Offensive Plays 7 7 NET YARDS RUSHING -6 17 NET YARDS PASSING 30 21 Gross Yards Passing 35 21 Times thrown-yards lost attempting to pass 1-5 0-0 Pass Attempts-Completions-Had Intercepted 3-2-0 2 - 1 - 1 0 - 0.0 Punts-Number and Average 0 - 0.0 Penalties-Number and Yards 0 - 0 0 - 0 **Fumbles-Number and Lost** 0 - 0 0 - 0 Red Zone Efficiency 0-1-0% 0-0-0% Average Drive Start **CIN 39 CIN 28** 

	Gr	een Ba	y Pack	ers					Cincinnati Bengals								
RUSHING			ATT	YDS	AVG	3	LG	TD	RUSHING			ATT	YDS	AV	G	LG	TD
A.Jones			3	-6	-2.0	0	-1	0	S.Perine			1	10	10.	0	10	0
									J.Mixon			4	7	1.	8	4	0
Total			3	-6	-2.0	0	-1	0	Total			5	17	3.	4	10	0
PASSING	ATT	СМР	YDS	SK/YD	TD	LG	IN	RT	PASSING	ATT	СМР	YDS	SK/YD	TD	LG	IN	RT
Aa.Rodgers	3	2	35	1/5	0	20	0	106.2	J.Burrow	2	1	21	0/0	0	21	1	47.9
Total	3	2	35	1/5	0	20	0	106.2	Total	2	1	21	0/0	0	21	1	47.9
PASS RECEIVING		TAR	REC	YDS	AVG	3	LG	TD	PASS RECEIVING		TAR	REC	YDS	AV	G	LG	TD
M.Lewis		1	1	20	20.0	0	20	0	J.Chase		1	1	21	21.	0	21	0
R.Cobb		1	1	15	15.0	0	15	0	T.Boyd		1	0	0	0.	0	0	0
D.Adams		1	0	0	0.0	0	0	0									
Total		3	2	35	17.5	5	20	0	Total		2	1	21	21.	0	21	0
Green Bav Packers				Regu	lar D	efen	sive	Plavs		Special	Teams			-	4isc		

Green Bay Packers			R	egular	Defens	ive Pl	ays					Spe	ecial Te	ams				Misc		
	TKL	AST	сомв	SK	/ YDS	TFL	Q	IN	PD	FF	FR	TKL	AST	FF	FR	BL	TKL	AST	FF	FR
P.Smith	0	2	2	0	0	0	0	0	0	0	0	0	0	0	0	0	0	0	0	0
A.Amos	1	0	1	0	0	0	0	0	0	0	0	0	0	0	0	0	0	0	0	0
K.Barnes	1	0	1	0	0	0	0	0	0	0	0	0	0	0	0	0	0	0	0	0
D.Campbell	1	0	1	0	0	1	0	1	1	0	0	0	0	0	0	0	0	0	0	0
Total	3	2	5	0	0	1	0	1	1	0	0	0	0	0	0	0	0	0	0	0

Cincinnati Bengals			R	egular	Defens	ive P	lays					S	pecial	Гeam	ıs			Misc		
	TKL	AST	СОМВ	SK	/ YDS	TFL	QH	IN	PD	FF	FR	TKL	AST	FF	FR	BL	TKL	AST	FF	FR
V.Bell	3	0	3	0	0	2	2 0	0	0	0	0	0	0	0	0	0	0	0	0	0
J.Bates	1	0	1	0	0	C	0	0	0	0	0	0	0	0	0	0	0	0	0	0
T.Hendrickson	1	0	1	1	5	1	1 2	0	0	0	0	0	0	0	0	0	0	0	0	0
G.Pratt	1	0	1	0	0	1	L 0	0	0	0	0	0	0	0	0	0	0	0	0	0
Total	6	0	6	1	5	4	<b>1</b> 2	0	0	0	0	0	0	0	0	0	0	0	0	0

May 100   May		Green Bay Packers vs Cincinnati Bengais at Paul Brown Stadium	
Rome Row Packers   15.00   15.00   15.00   15.00   15.00   15.00   15.00   15.00   15.00   15.00   15.00   15.00   15.00   15.00   15.00   15.00   15.00   15.00   15.00   15.00   15.00   15.00   15.00   15.00   15.00   15.00   15.00   15.00   15.00   15.00   15.00   15.00   15.00   15.00   15.00   15.00   15.00   15.00   15.00   15.00   15.00   15.00   15.00   15.00   15.00   15.00   15.00   15.00   15.00   15.00   15.00   15.00   15.00   15.00   15.00   15.00   15.00   15.00   15.00   15.00   15.00   15.00   15.00   15.00   15.00   15.00   15.00   15.00   15.00   15.00   15.00   15.00   15.00   15.00   15.00   15.00   15.00   15.00   15.00   15.00   15.00   15.00   15.00   15.00   15.00   15.00   15.00   15.00   15.00   15.00   15.00   15.00   15.00   15.00   15.00   15.00   15.00   15.00   15.00   15.00   15.00   15.00   15.00   15.00   15.00   15.00   15.00   15.00   15.00   15.00   15.00   15.00   15.00   15.00   15.00   15.00   15.00   15.00   15.00   15.00   15.00   15.00   15.00   15.00   15.00   15.00   15.00   15.00   15.00   15.00   15.00   15.00   15.00   15.00   15.00   15.00   15.00   15.00   15.00   15.00   15.00   15.00   15.00   15.00   15.00   15.00   15.00   15.00   15.00   15.00   15.00   15.00   15.00   15.00   15.00   15.00   15.00   15.00   15.00   15.00   15.00   15.00   15.00   15.00   15.00   15.00   15.00   15.00   15.00   15.00   15.00   15.00   15.00   15.00   15.00   15.00   15.00   15.00   15.00   15.00   15.00   15.00   15.00   15.00   15.00   15.00   15.00   15.00   15.00   15.00   15.00   15.00   15.00   15.00   15.00   15.00   15.00   15.00   15.00   15.00   15.00   15.00   15.00   15.00   15.00   15.00   15.00   15.00   15.00   15.00   15.00   15.00   15.00   15.00   15.00   15.00   15.00   15.00   15.00   15.00   15.00   15.00   15.00   15.00   15.00   15.00   15.00   15.00   15.00   15.00   15.00   15.00   15.00   15.00   15.00   15.00   15.00   15.00   15.00   15.00   15.00   15.00   15.00   15.00   15.00   15.00   15.00   15.00   15.00   15.00   15.00   15.00   15.00   1	Play By Play	First Quarter	10/10/2021
1-10-GB   15-10-GB	CIN wins the coin to	ss and elects to defer. GB elects to Receive, and CIN elects to defend the south goal.	
1-10-GB 25   (15-00) (Shotgam) AJRnoder right end to GB 39 for 14 yards (V. Bell).   1-10-GB 32   (1420) (Shotgam) AJRnoders pass short midde to KHIII to GB 44 for 5 yards (C. Awuzric; D.Reader).   1-10-GB 32   (1342) AJRnose yab middle to To KF of 11 yards (L. Wiston).   1-10-GB 42   (12-10) (Shotgam) AJRnoders plat gaard at CIN 2 for 7 yards (L. Wiston).   1-10-GB 42   (12-10) (No Hadde, Shotgam) AJRnoders pass incomplete deep right to AJ ones.   1-10-GB 43   (12-10) (Shotgam) J. Burrow pass short right to T. Higgins to CIN 10 for 2 yards (K. King).   1-10-GB 43   (11-12) (Shotgam) J. Burrow pass short right to T. Higgins to CIN 10 for 2 yards (K. King).   1-10-GB 43   (11-12) (Shotgam) J. Burrow pass short middle to J. Charles to CIN 17 for 7 yards (A. Amos).   1-10-GB 44   (11-12) (Shotgam) J. Burrow pass short middle to J. Charles to CIN 17 for 7 yards (A. Amos).   1-10-GB 44   (11-12) (Shotgam) J. Burrow pass short middle to J. Charles to CIN 17 for 7 yards (A. Amos).   1-10-GB 45   (11-12) (Shotgam) J. Burrow pass short middle to J. Charles to CIN 17 for 7 yards (A. Amos).   1-10-GB 45   (11-12) (Shotgam) J. Burrow pass short left to R. Cobb to CIN 47 for 15 yards (M. Hillon).   1-10-GB 45   (11-12) (Shotgam) J. Burrow pass incomplete short left to D. Sample (D. Lowey).   1-10-GB 45   (8-8) (Shotgam) J. Burrow pass incomplete short left to D. Sample (D. Lowey).   1-10-GB 40   (8-8) (Shotgam) J. Burrow pass incomplete short left to D. Sample (D. Lowey).   1-10-GB 20   (8-8) (Shotgam) J. Burrow pass incomplete short left to D. Sample (D. Lowey).   1-10-GB 20   (8-10) (Shotgam) J. Burrow pass incomplete short left to D. Sample (D. Lowey).   1-10-GB 20   (8-10) (Shotgam) J. Burrow pass incomplete short left to D. Sample (D. Lowey).   1-10-GB 20   (8-10) (Shotgam) J. Burrow pass incomplete short left to D. Sample (D. Lowe).   1-10-GB 20   (8-10) (Shotgam) J. Burrow pass incomplete short left to D. Sample (D. Lowe).   1-10-GB 20   (8-10) (Shotgam) J. Burrow pass short right to Shotgam) D. Sample (D. Sample).	E.McPherson kicks 6	55 yards from CIN 35 to end zone, Touchback.	
1-10-GB 39	Green Bay Packers	at 15:00	
1-10-CFM 45   (13-40) (Shotgam) A-lones right gaunt to CFM 42 for 3 yards (L Vision)	1-10-GB 25	(15:00) (Shotgun) A.Jones right end to GB 39 for 14 yards (V.Bell).	R1
1-10-CN-145   (13-01) (Shotgam) A Jones right guant to CN 42 for 3 yards (L Wilson)   1-2-CN 42   (12-24) An Rodges pass incomplete short right   1-2-CN 42   (12-17) On Huddle, Shotgam) A Racodges pass incomplete deep right to A Jones   1-2-CN 42   (12-18) On Huddle, Shotgam) A Racodges pass incomplete deep right to A Jones   1-2-CN 42   (12-18) On Huddle, Shotgam) A Barcow pass short right to T. Higgins to CN 10 for 2 yards (L Yriadom).    Clincinnati Bengals at 11-58   (11-58) (Shotgam) J Burrow pass short right to T. Higgins to CN 10 for 2 yards (K. King).   1-2-CN 10 for 10 yards (D. Shotgam) J Burrow pass short right to T. Higgins to CN 10 for 2 yards (K. King).   1-2-CN 10 for 7 yards (A. Amos).   1-2-CN 10 for 10 yards (D. Shotgam) J Burrow pass short right to CN 10 for 10 yards (D. Shotgam) J Burrow pass short right to CN 10 for 10 yards (D. Lowy).   1-2-CN 10 yards (D. Shotgam) J Burrow pass incomplete short left to D. Sumple (D. Lowy).   1-2-CN 10 yards (D. Shotgam) J Burrow pass incomplete short left to D. Sumple (D. Lowy).   1-2-CN 10 yards (D. Shotgam) J Burrow pass short right to C. Uze-mish to GB 41 for 9 yards (C. Sullivan, K. King).   1-2-CN 10 yards (D. Shotgam) J Burrow pass short right to C. Uze-mish to GB 41 for 9 yards (C. Sullivan, K. King).   1-2-CN 10 yards (D. Shotgam) J Burrow pass short right to D. Shotgam) J Burrow pass short right to D. Shotgam J Burrow pass short right to D. Shotgam J Burrow pass short right to S. Charester Hamiley, but to Park	1-10-GB 39	(14:20) (Shotgun) Aa.Rodgers pass short middle to K.Hill to GB 44 for 5 yards (C.Awuzie; D.Reader).	
3-7-CIN 42	2-5-GB 44	(13:42) A.Jones up the middle to CIN 45 for 11 yards (J.Bates).	R2
3-7-CIN 42 (12:17) (No Huddle, Shotgum) Aa Rootgers pass incomplete deep right to AJomes.  1-10-CIN 8 (11:58) (Skotgum) J.Burrow pass short right to T.Hinggins to CIN 8 for 2 yards (I.Yindom).  1-10-CIN 8 (11:58) (Skotgum) J.Burrow pass short right to T.Hinggins to CIN 10 for 2 yards (K.King).  2-8-CIN 10 (11:12) (Skotgum) J.Burrow pass short right to T.Hinggins to CIN 10 for 2 yards (K.King).  3-1-CIN 17 (0:28) J.Burrow pass short left to B.C. beto CIN 17 for 7 yards (A.Amos).  3-1-CIN 17 (0:28) J.Burrow pass short left to R.C. beto CIN 17 for 7 yards (A.Amos).  3-1-CIN 17 (0:28) J.Burrow pass short left to R.C. beto CIN 47 for 15 yards (L.G. latk).  4-1-CIN 17 (0:39) K.Huber punts 46 yards to GB 37, Center-C.Harris. Am Rodgers to GB 38 for 1 yard (L.Wilson).  Green Bay Packers at 9-39  1-10-GIB 32 (0:39) A.R. Rodgers pass short left to R.C. beto CIN 47 for 15 yards (A.Amos).  1-10-GIB 42 (8-48) (Shotgum) J.Burrow pass incomplete short left to D.Sample (D.Lowy).  2-10-GIB 42 (8-48) (Shotgum) J.Burrow pass incomplete short left to D.Sample (D.Lowy).  3-18-S0 (8-50) (Shotgum) J.Burrow pass short right to C.U.zoram. to GB 41 for 9 yards (C.Sullivan, K.King).  4-9-GB 41 (7:17) K.Huber punts 41 yards to card conc. Center-C.Harris. Touchbard.  Green Bay Packers at 7:09  1-10-GB 20 (7:09) A.Jones right tackle to GB 20 for no gain (D.R.cader).  3-10-GB 20 (6:20) C.Bejorquez punts 31 yards to CIN 49, Center-H.Bradley, out of bounds.  Green Bay Packers at 6:13  1-10-CIN 49 (6:31) (Shotgum) A.B.Rodgers pass incomplete deep left to R.Toryan.  4-10-GB 20 (6:20) C.Bejorquez punts 31 yards to CIN 49, Center-H.Bradley, out of bounds.  Green Bay Packers at 6:13  1-10-CIN 49 (6:31) (Shotgum) A.B.Rodgers pass incomplete deep left to R.Toryan.  4-10-GB 20 (6:20) C.Bejorquez punts 31 yards to CIN 49, Center-H.Bradley, out of bounds.  Green Bay Packers at 6:13  1-10-CIN 49 (6:31) (Shotgum) A.B.Rodgers pass incomplete deep left to R.Toryan.  4-10-GB 20 (6:20) C.Bejorquez punts 31 yards to CIN 49, Center-H.Bradley, out of bounds.  G	1-10-CIN 45	(13:01) (Shotgun) A.Jones right guard to CIN 42 for 3 yards (L.Wilson).	
4-7-CIN-42   (12-08) C. Bojorquez pums 36 yards to CIN-6 Center-II.Bradiey. D. Phillips to CIN-8 for 2 yards (LYindom).	2-7-CIN 42	(12:24) Aa.Rodgers pass incomplete short right.	
Circinate   Bengals	3-7-CIN 42	(12:17) (No Huddle, Shotgun) Aa.Rodgers pass incomplete deep right to A.Jones.	
1-10-CIN   S	4-7-CIN 42	(12:08) C.Bojorquez punts 36 yards to CIN 6, Center-H.Bradley. D.Phillips to CIN 8 for 2 yards (I.Yiadom).	
2-8-CIN 10 (11:12) (Shotgum) J.Burrow pass short middle to CIN 17 for no gain (K. Claw) 4-1-CIN 17 (9:50) K. Huber punts 46 yards to 68 37, Centre.  Foren Bap Packers at 7-39  1-10-GB 28 (9:34) (No Haddle, Shotgum) J.Burrow pass short right to C. Uzomán to GB 41 for 9 yards (L. Wilson).  1-10-GB 38 (9:44) (Shotgum) J.Burrow pass short right to E. Uzomán to GB 41 for 9 yards (L. Wilson).  1-10-GB 48 (8-48) (Shotgum) J.Burrow pass short right to E. Uzomán to GB 41 for 9 yards (L. Wilson).  1-10-GB 49 (8-48) (Shotgum) J.Burrow pass short right to E. Uzomán to GB 41 for 9 yards (L. Wilson).  1-10-GB 40 (8-48) (Shotgum) J.Burrow pass short right to E. Uzomán to GB 41 for 9 yards (L. Wilson).  1-10-GB 40 (8-50) (Shotgum) J.Burrow pass short right to E. Uzomán to GB 41 for 9 yards (L. Wilson).  1-10-GB 40 (8-50) (Shotgum) J. Burrow pass short right to E. Uzomán to GB 41 for 9 yards (L. Wilson).  1-10-GB 40 (8-50) (Shotgum) J. Burrow pass short right to E. Uzomán to GB 41 for 9 yards (L. Wilson).  1-10-GB 40 (8-50) (Shotgum) A. R. Rodgers pass incomplete short right to E. Uzomán to GB 41 for 9 yards (L. Wilson).  1-10-GB 20 (7:09 A. Jones right tackle to GB 20 for no pass incomplete short right to E. Uzomán to GB 41 for 9 yards (E. Wilson).  1-10-GB 20 (6:20) (Shotgum) A. R. Rodgers pass incomplete short right to E. Uzomán to GB 41 for 9 yards (E. Wilson).  1-10-GB 20 (6:20) (Shotgum) A. R. Rodgers pass incomplete short right to E. Uzomán (D. Savage, K. Clark).  1-10-GB 20 (6:20) (Shotgum) J. Burrow pass incomplete short right to E. Wilson).  1-10-GB 20 (6:20) (Shotgum) J. Burrow pass short right to E. Perine to GB 3 for 5 yards (D. Savage, K. Clark).  1-10-GB 20 (4:4) J. Milson left tackle to GB 29 for 10 yards (D. Savage, K. Clark).  1-10-GB 20 (4:4) J. Milson left tackle to GB 29 for 10 yards (D. Savage, B. Clark).  1-10-GB 20 (4:4) J. Milson left tackle to GB 29 for 10 yards (D. Savage, B. Clark).  1-10-GB 20 (4:4) J. Milson left tackle to GB 29 for 10 yards (D. Savage, B. Clark).  1-10-GB 20 (4:13) (Shotgum) J. Bu	Cincinnati Bengals	at 11:58	
3-1-CIN 17 (10.28) J.Burrow up the middle to CIN 17 for → pain (K.Clark).  4-1-CIN 17 (9.50) K.Huber punts 46 yards to GiB 37, Center-C.Harris. Am.Rodgers to GiB 38 for 1 yard (L.Wilson).  6-7-CENEB Ng Packers 49:39  1-10-GiB 38 (9.39) Aa.Rodgers pass short left to E.Cobb to CIN 47 for 15 yards (M.Hillon).  6-7-CINCINATE 42 yards (A.Larard).  7-CINCINATE 1-10-GiB 42 (8.48) (Shotgun) J.Burrow pass incomplete short left to D.Sample (D.Lowry).  2-10-GiB 42 (8.45) (Shotgun) J.Burrow pass incomplete short left to D.Sample (D.Lowry).  2-10-GiB 42 (8.45) (Shotgun) J.Burrow pass incomplete short left to D.Sample (D.Lowry).  3-18-50 (8.31) (Shotgun) J.Burrow pass short right to C.Uzomah to GiB 41 for 9 yards (C.Sullivan, K.King).  4-9-GiB 41 (7:17) K.Huber punts 41 yards to end zone, Center-C.Harris. Touchaber.  7-10-GiB 20 (6:21) (Shotgun) Aa.Rodgers pass incomplete short right to E.D.dams.  3-10-GiB 20 (6:21) (Shotgun) Aa.Rodgers pass incomplete short right to E.D.dams.  3-10-GiB 20 (6:21) (Shotgun) Aa.Rodgers pass incomplete short right to E.D.dams.  3-10-GiB 20 (6:21) (Shotgun) Aa.Rodgers pass incomplete short right to E.D.dams.  3-10-GiB 20 (6:21) (Shotgun) Aa.Rodgers pass incomplete short right to E.D.dams.  3-10-GiB 20 (6:21) (Shotgun) J.Burrow pass incomplete short right to E.D.dams.  3-10-GiB 20 (6:21) (Shotgun) J.Burrow pass incomplete short right to E.D.dams.  3-3-GiB 44 (5:34) (Shotgun) J.Burrow pass incomplete short right to E.D.dams.  3-3-GiB 44 (5:34) (Shotgun) J.Burrow pass short right to E.D.dams (E.Stokes) [D.Burks].  4-3-GiB 44 (5:34) (Shotgun) J.Burrow pass short right to E.D.dams to GiB 30 for 5 yards (E.Stokes) [D.Burks].  3-3-GiB 44 (5:34) (Shotgun) J.Burrow pass short right to E.D.dams to GiB 30 for 5 yards (E.Stokes) [D.Burks].  3-3-GiB 44 (5:34) (Shotgun) J.Burrow pass short right to E.D.dams to GiB 40 for 7 yards (E.Burce).  3-3-GiB 44 (5:34) (Shotgun) J.Burrow pass short right to E.D.dams to GiB 30 for 5 yards (E.Stokes) [D.Burcow] pass short right to E.D.dams to GiB 40 for 7 yards (E.Burce)	1-10-CIN 8	(11:58) (Shotgun) J.Burrow pass short right to T.Higgins to CIN 10 for 2 yards (K.King).	
4-1-CIN 17   (9-50) K. Huber punts 46 yards to GB 37, Center-C. Harris. Am. Rodgers to GB 38 for 1 yard (L. Wilson).	2-8-CIN 10	(11:12) (Shotgun) J.Burrow pass short middle to J.Chase to CIN 17 for 7 yards (A.Amos).	
Page	3-1-CIN 17	(10:28) J.Burrow up the middle to CIN 17 for no gain (K.Clark).	
1-10-GB 38   9,39   Aa.Rodgers pass short left to R. Cobb to CIN 47 for 15 yards (M.Hilton)   1-10-CIN 47   1-10-CIN 47   1-10-CIN 48   1-10-CIN 49   1-10	4-1-CIN 17	(9:50) K.Huber punts 46 yards to GB 37, Center-C.Harris. Am.Rodgers to GB 38 for 1 yard (L.Wilson).	
1-10-CIN-17	Green Bay Packers	at 9:39	
A 2 yards (A Lazard)   A 2 yards (A Lazard)   A 2 yards (A S. Shotgun)   Burrow pass incomplete short left to D.Sample (D.Lowry)	1-10-GB 38	(9:39) Aa.Rodgers pass short left to R.Cobb to CIN 47 for 15 yards (M.Hilton).	P3
1-10-GB 42	1-10-CIN 47		2 for
1-10-GB 42	Cincinnati Rengals		
2-10-GB 42 (8:45) (Shotgun) J.Burrow pass short right to C.Uzomah to GB 41 for 9 yards (C.Sullivan, K.King).  4-9-GB 41 (7:17) K.Huber punts 41 yards to end zone, Center-C.Harris, Touchback.  Green Bay Packers at 7:09  1-10-GB 20 (7:09) A.Jones right tackle to GB 20 for no gain (D.Reader).  2-10-GB 20 (6:31) (Shotgun) A.B.Rodgers pass incomplete short right to D.Adams.  3-10-GB 20 (6:20) (Shotgun) Aa.Rodgers pass incomplete short right to D.Adams.  3-10-GB 20 (6:20) C.Bejorquez punts 31 yards to CIN 49, Center-H.Bradley, out of bounds.  Cincinnati Bengals at 6:13  1-10-CIN 49 (6:13) (Shotgun) J.Burrow pass incomplete short right to J.Chase.  3-3-GB 44 (5:37) (Shotgun) J.Burrow pass incomplete deep right to J.Chase (E.Stokes) [O.Burks].  4-3-GB 44 (5:34) (Shotgun) J.Burrow pass incomplete deep right to J.Chase (E.Stokes) [O.Burks].  4-3-GB 44 (5:28) (Shotgun) J.Burrow pass incomplete deep right to J.Chase (E.Stokes) [O.Burks].  4-3-GB 44 (5:28) (Shotgun) J.Burrow pass short right to S.Perine to GB 39 for 5 yards (D.Campbell).  4-3-GB 44 (5:28) (Shotgun) J.Burrow pass short right to S.Perine to GB 39 for 5 yards (D.Campbell).  2-4-GB 29 (4:47) J.Mixon left tackle to GB 29 for 10 yards (D.Savage).  1-10-GB 20 (4:47) (Shotgun) J.Burrow pass short right to J.Mixon to GB 16 for 7 yards (K.Barnes; T.Slaton).  1-10-GB 16 (2:47) (Shotgun) J.Burrow pass short right to J.Mixon to GB 14 for 2 yards (E.Stokes).  2-4-GB 14 (2:06) (Shotgun) J.Burrow pass short right to S.Perine to GB 4 for 10 yards (E.Stokes).  2-4-GB 4 (1:19) (Shotgun) J.Burrow pass short right to S.Perine to GB 4 for 10 yards (E.Stokes).  2-4-GB 14 (2:06) (Shotgun) J.Burrow pass short right to S.Perine for 4 yards, T.UCHDOWN.  5-CREEN BAY Packers at 1:15  1-10-GB 25 (1:15) (Shotgun) J.Burrow pass short right to S.Perine for 4 yards, T.UCHDOWN.  5-CREEN BAY Packers at 1:15  1-10-GB 25 (1:15) (Shotgun) J.Burrow pass short right to S.Perine for 4 yards, T.UCHDOWN.  5-CREEN BAY Packers at 1:15  1-10-GB 25 (1:15) (Shotgun) J.Burrow pass short right to S.Perine	_		
3-18-50 (8:03) (Shotgun) J.Burrow pass short right to C.Uzomah to GB 41 for 9 yards (C.Sullivan, K.King).  4-9GB 41 (7:17) K.Huber punts 41 yards to end zone, Center-C.Harris, Touchback.  Green Bay Packers at 7:09  1-10-GB 20 (7:09) A.Jones right tackle to GB 20 for no gain (D.Reader).  2-10-GB 20 (6:31) (Shotgun) Aa.Rodgers pass incomplete short right to D.Adams.  3-10-GB 20 (6:27) (Shotgun) Aa.Rodgers pass incomplete deep left to R.Tonyan.  4-10-GB 20 (6:20) (Bojorquez punts 31 yards to CIN 49, Center-H.Bradley, out of bounds.  Cincinnati Bengals at 6:13  1-10-CIN 49 (6:31) (Shotgun) J.Burrow pass incomplete short right to J.Chase.  3-3-GB 44 (5:34) (Shotgun) J.Burrow pass incomplete deep right to J.Chase (E.Stokes) [O.Burks].  4-3-GB 44 (5:28) (Shotgun) J.Burrow pass incomplete deep right to J.Chase (E.Stokes) [O.Burks].  4-3-GB 44 (5:28) (Shotgun) J.Burrow pass incomplete deep right to S.Perine to GB 39 for 5 yards (A.Amos).  P1  1-10-GB 39 (4:47) J.Mixon left tackle to GB 29 for 10 yards (D.Savage).  2-4-GB 23 (3:28) (Shotgun) J.Burrow pass short right to S.Perine to GB 16 for 7 yards (B.Sarnes; T.Slaton).  2-4-GB 23 (3:28) (Shotgun) J.Burrow pass short middle to C.Uzomah to GB 16 for 7 yards (K.Barnes; T.Slaton).  2-4-GB 16 (2:47) (Shotgun) J.Burrow pass short right to S.Perine to GB 4 for 10 yards (E.Stokes).  2-4-GB 16 (2:47) (Shotgun) J.Burrow pass short right to S.Perine to GB 4 for 10 yards (E.Stokes).  2-4-GB 14 (2:06) (Shotgun) J.Burrow pass short right to S.Perine to GB 4 for 10 yards (E.Stokes).  2-4-GB 14 (2:06) (Shotgun) J.Burrow pass short right to S.Perine to GB 4 for 10 yards (E.Stokes).  2-4-GB 14 (2:19) (Shotgun) J.Burrow pass short right to S.Perine to GB 4 for 10 yards (E.Stokes).  2-4-GB 14 (2:19) (Shotgun) J.Burrow pass short right to S.Perine to GB 4 for 10 yards (E.Stokes).  2-4-GB 14 (2:19) (Shotgun) J.Burrow pass short right to S.Perine to GB 4 for 10 yards (E.Stokes).  2-4-GB 14 (2:19) (Shotgun) J.Burrow pass short right to S.Perine to GB 4 for 10 yards (E.Stokes).  2-4-GB 25 (1:			
4-9-GB 41 (7:17) K. Huber punts 41 yards to end zone, Center-C. Harris, Touchback.  Green Bay Packers at 7:09  1-10-GB 20 (7:09) A.Jones right tackle to GB 20 for no gain (D. Reader).  2-10-GB 20 (6:31) (Shotgun) Aa. Rodgers pass incomplete short right to D. Adams.  3-10-GB 20 (6:27) (Shotgun) Aa. Rodgers pass incomplete deep left to R. Tonyan.  4-10-GB 20 (6:20) C. Bojorquez punts 31 yards to CIN 49, Center-H. Bradley, out of bounds.  Cincinnati Bengals at 6:13  1-10-CIN 49 (6:13) (Shotgun) S. Perine right tackle to GB 44 for 7 yards (D. Savage; K. Clark).  2-3-GB 44 (5:37) (Shotgun) J. Burrow pass incomplete short right to J. Chase.  3-3-GB 44 (5:34) (Shotgun) J. Burrow pass incomplete deep right to J. Chase.  4-3-GB 44 (5:28) (Shotgun) J. Burrow pass incomplete deep right to J. Chase (E. Stokes) [O. Burks].  4-3-GB 44 (5:28) (Shotgun) J. Burrow pass short right to S. Perine to GB 39 for 5 yards (A. Amos).  P1  1-10-GB 39 (4:47) J. Mixon left tackle to GB 29 for 10 yards (D. Savage).  2-4-GB 23 (3:28) (Shotgun) J. Burrow pass short right to J. Mixon to GB 14 for 7 yards (K. Barnes; T. Slaton).  P3  1-10-GB 16 (2:47) (Shotgun) J. Burrow pass short right to J. Mixon to GB 14 for 7 yards (E. Stokes; A. Amos).  P4  1-4-GB 4 (2:06) (Shotgun) J. Burrow pass short right to S. Perine for 4 yards, T. OUCHDOWN.  P5  E.McPherson kirks 65 yards from CIN 35 to end zone, Touchback.  Green Bay Packers at 1:15  1-10-GB 25 (1:15) (Shotgun) J. Barrow pass deep left to D. Adams to GB 42 for 17 yards (J. Bates).  EMCPherson kirks 65 yards from CIN 35 to end zone, Touchback.  Green Bay Packers at 1:15  1-10-GB 25 (4:40) A. Dillon right tackle to GB 44 for 2 yards (G. Pratt, L. Wilson).  END OF QUARTER  Score  P6 S R P X T 3 3 Down 4 Down  Green Bay Packers  1 10 0-GB 40 0-GB 4 000			
1-10-GB 20			
1-10-GB 20 (7:09) A Jones right tackle to GB 20 for no gain (D.Reader).  2-10-GB 20 (6:31) (Shotgun) Aa.Rodgers pass incomplete short right to D.Adams.  3-10-GB 20 (6:27) (Shotgun) Aa.Rodgers pass incomplete deep left to R.Tonyan.  4-10-GB 20 (6:20) C.Bojorquez punts 31 yards to CIN 49, Center-H.Bradley, out of bounds.  Cincinnati Bengals at 6:13  1-10-CIN 49 (6:31) (Shotgun) S.Perine right tackle to GB 44 for 7 yards (D.Savage; K.Clark).  2-3-GB 44 (5:37) (Shotgun) J.Burrow pass incomplete deep right to J.Chase.  3-3-GB 44 (5:34) (Shotgun) J.Burrow pass short right to S.Perine to GB 39 for 5 yards (A.Amos).  P1  1-10-GB 30 (4:47) J.Mixon left tackle to GB 29 for 10 yards (D.Savage).  1-10-GB 29 (4:13) J.Burrow pass short right to D.Sample to GB 23 for 6 yards (D.Campbell).  2-4-GB 23 (3:28) (Shotgun) J.Burrow pass short middle to C.Uzomah to GB 16 for 7 yards (K.Barnes; T.Slaton).  P3  1-10-GB 16 (2:47) (Shotgun) J.Burrow pass short right to S.Perine to GB 4 for 10 yards (E.Stokes).  2-8-GB 14 (2:06) (Shotgun) J.Burrow pass short right to S.Perine to GB 4 for 10 yards (E.Stokes).  2-8-GB 14 (2:06) (Shotgun) J.Burrow pass short right to S.Perine for 4 yards, TOUCHDOWN.  P4  1-4-GB 4 (1:19) (Shotgun) J.Burrow pass short right to S.Perine for 4 yards, TOUCHDOWN.  P5  E.McPherson extra point is GOOD, Center-C.Harris, Holder-K.Huber.  Green Bay Packers at 1:15  1-10-GB 25 (1:15) (Shotgun) Aa.Rodgers pass deep left to D.Adams to GB 42 for 17 yards (J.Bates).  P4  1-10-GB 42 (-40) A.Dillon right tackle to GB 44 for 2 yards (G.Pratt, L.Wilson).  END FOUGAITER  Time Score  Score  P6  R P x T 3 3Dwn 4 Down  4 Down  4 Down  4 Down  5 Down  4 Down			
2-10-GB 20 (6:31) (Shotgun) Aa.Rodgers pass incomplete short right to D.Adams. 3-10-GB 20 (6:27) (Shotgun) Aa.Rodgers pass incomplete deep left to R.Tonyan. 4-10-GB 20 (6:20) C.Bojorquez punts 31 yards to CIN 49, Center-H.Bradley, out of bounds.  Cincinnati Bengals at 6:13  1-10-CIN 49 (6:13) (Shotgun) S.Perine right tackle to GB 44 for 7 yards (D.Savage; K.Clark). 2-3-GB 44 (5:37) (Shotgun) J.Burrow pass incomplete short right to J.Chase. 3-3-GB 44 (5:28) (Shotgun) J.Burrow pass incomplete deep right to J.Chase (E.Stokes) [O.Burks]. 4-3-GB 44 (5:28) (Shotgun) J.Burrow pass short right to S.Perine to GB 39 for 5 yards (A.Amos).  P1  1-10-GB 39 (4:47) J.Mixon left tackle to GB 29 for 10 yards (D.Savage).  R2  1-10-GB 29 (4:13) J.Burrow pass short left to D.Sample to GB 23 for 6 yards (D.Campbell). 2-4-GB 23 (3:28) (Shotgun) J.Burrow pass short right to S.Perine to GB 14 for 2 yards (E.Stokes).  2-8-GB 14 (2:06) (Shotgun) J.Burrow pass short right to S.Perine to GB 14 for 2 yards (E.Stokes).  2-8-GB 14 (2:06) (Shotgun) J.Burrow pass short right to S.Perine to GB 4 for 10 yards (E.Stokes).  P4  1-4-GB 4 (1:19) (Shotgun) J.Burrow pass short right to S.Perine to GB 4 for 10 yards (E.Stokes).  P4  1-4-GB 4 (1:19) (Shotgun) J.Burrow pass short right to S.Perine to GB 4 for 10 yards (E.Stokes).  P5  EMcPherson extra point is GOOD, Center-C-Harris, Holder-K-Huber.  G60 CIN 7, 10 plays, 51 yards, 4:58 drive, 13:45 elapsed  E.McPherson extra point is GOOD, Center-C-Harris, Holder-K-Huber.  G7  G7  G7  G80 CIN 7, 10 plays, 51 yards, 4:58 drive, 13:45 elapsed  E.McPherson kicks 65 yards from CIN 35 to end zone, Touchback.  G7  G7  G7  G80 CIN 7, 10 plays, 51 yards (J.Bates).  F8  F8  F8  F8  F8  F8  F8  F8  F8  F	=		
3-10-GB 20 (6:27) (Shotgum) An.Rodgers pass incomplete deep left to R.Tonyan.  4-10-GB 20 (6:20) C.Bojorquez punts 31 yards to CIN 49, Center-H.Bradley, out of bounds.  Cincinnati Bengals at 6:13  1-10-CIN 49 (6:13) (Shotgum) S.Perine right tackle to GB 44 for 7 yards (D.Savage; K.Clark).  2-3-GB 44 (5:37) (Shotgum) J.Burrow pass incomplete deep left to J.Chase (E.Stokes) [O.Burks].  4-3-GB 44 (5:28) (Shotgum) J.Burrow pass incomplete deep right to J.Chase (E.Stokes) [O.Burks].  4-3-GB 44 (5:28) (Shotgum) J.Burrow pass incomplete deep left to S.Perine to GB 39 for 5 yards (A.Amos).  P1  1-10-GB 39 (4-47) J.Mixon left tackle to GB 29 for 10 yards (D.Savage).  R2  1-10-GB 29 (4:13) J.Burrow pass short left to D.Sample to GB 23 for 6 yards (D.Campbell).  2-4-GB 23 (3:28) (Shotgum) J.Burrow pass short middle to C.Uzomah to GB 16 for 7 yards (E.Stokes).  2-8-GB 14 (2:04) (Shotgum) J.Burrow pass short right to S.Perine to GB 4 for 10 yards (E.Stokes).  2-8-GB 14 (2:06) (Shotgum) J.Burrow pass short right to S.Perine to GB 4 for 10 yards (E.Stokes).  2-8-GB 14 (2:06) (Shotgum) J.Burrow pass short right to S.Perine to GB 4 for 10 yards (E.Stokes).  P4  1-4-GB 4 (1:19) (Shotgum) J.Burrow pass short right to S.Perine for 4 yards, TOUCHDOWN.  P5  EMcPherson extra point is GOOD, Center-C.Harris, Holder-K.Huber.  Gen Buy Packers at 1:15  1-10-GB 25 (1:15) (Shotgum) Aa.Rodgers pass deep left to D.Adams to GB 42 for 17 yards (J.Bates).  P4  1-10-GB 42 (-40) A.Dillon right tackle to GB 44 for 2 yards (G.Pratt, L.Wilson).  END GUARTER  Time First Downs First Downs First Downs Fifticine is			
A-10-GB 20			
Cincinnati Bengals at 6:13			
1-10-CIN 49 (6:13) (Shotgun) S.Perine right tackle to GB 44 for 7 yards (D.Savage; K.Clark).  2-3-GB 44 (5:37) (Shotgun) J.Burrow pass incomplete short right to J.Chase.  3-3-GB 44 (5:34) (Shotgun) J.Burrow pass incomplete deep right to J.Chase (E.Stokes) [O.Burks].  4-3-GB 44 (5:28) (Shotgun) J.Burrow pass short right to S.Perine to GB 39 for 5 yards (A.Amos).  P1  1-10-GB 39 (4:47) J.Mixon left tackle to GB 29 for 10 yards (D.Savage).  2-4-GB 23 (3:28) (Shotgun) J.Burrow pass short right to D.Sample to GB 23 for 6 yards (D.Campbell).  2-4-GB 23 (3:28) (Shotgun) J.Burrow pass short right to D.Mixon to GB 16 for 7 yards (K.Barnes; T.Slaton).  P3  1-10-GB 16 (2:47) (Shotgun) J.Burrow pass short right to S.Perine to GB 4 for 10 yards (E.Stokes).  2-8-GB 14 (2:06) (Shotgun) J.Burrow pass short right to S.Perine for 4 yards, TOUCHDOWN.  P5  1-4-GB 4 (1:19) (Shotgun) J.Burrow pass short right to S.Perine for 4 yards, TOUCHDOWN.  P5  E.McPherson extra point is GOOD, Center-C.Harris, Holder-K.Huber.  GB 0 CIN 7, 10 plays, 51 yards, 4:58 drive, 13:45 elapsed  E.McPherson kicks 65 yards from CIN 35 to end zone, Touchback.  Green Bay Packers at 1:15  1-10-GB 25 (1:15) (Shotgun) Aa.Rodgers pass deep left to D.Adams to GB 42 for 17 yards (J.Bates).  P4  1-10-GB 42 (:40) A.Dillon right tackle to GB 44 for 2 yards (G.Pratt, L.Wilson).  END OF QUARTER  Time First Downs Fifticincies Force Poss R P X T 3 3 Down 4 Down Green Bay Packers  O 6:04 2 2 0 0 4 002 0/0			
2-3-GB 44 (5:37) (Shotgum) J.Burrow pass incomplete short right to J.Chase. 3-3-GB 44 (5:34) (Shotgun) J.Burrow pass incomplete deep right to J.Chase (E.Stokes) [O.Burks].  4-3-GB 44 (5:28) (Shotgun) J.Burrow pass short right to S.Perine to GB 39 for 5 yards (A.Amos).  P1  1-10-GB 39 (4:47) J.Mixon left tackle to GB 29 for 10 yards (D.Savage).  2-4-GB 23 (3:28) (Shotgun) J.Burrow pass short middle to C.Uzomah to GB 16 for 7 yards (K.Barnes; T.Slaton).  P3  1-10-GB 16 (2:47) (Shotgun) J.Burrow pass short right to S.Perine to GB 4 for 10 yards (E.Stokes).  2-8-GB 14 (2:06) (Shotgun) J.Burrow pass short right to S.Perine to GB 4 for 10 yards (E.Stokes; A.Amos).  P4  1-4-GB 4 (1:19) (Shotgun) J.Burrow pass short right to S.Perine to GB 4 for 10 yards (E.Stokes; A.Amos).  P5  E.McPherson extra point is GOOD, Center-C.Harris, Holder-K.Huber.  GB 0 CIN 7, 10 plays, 51 yards, 4:58 drive, 13:45 elapsed  E.McPherson kicks 65 yards from CIN 35 to end zone, Touchback.  Green Bay Packers at 1:15  1-10-GB 25 (1:15) (Shotgun) Aa.Rodgers pass deep left to D.Adams to GB 42 for 17 yards (J.Bates).  P4  1-10-GB 42 (:40) A.Dillon right tackle to GB 44 for 2 yards (G.Pratt, L.Wilson).  END OF QUARTER  Time First Dows  Fore Poss R P X T 3 3 Down 4 Down  Green Bay Packers  0 6:04 2 2 0 4 002 00/0	_		
3-3-GB 44 (5:34) (Shotgum) J.Burrow pass incomplete deep right to J.Chase (E.Stokes) [O.Burks].  4-3-GB 44 (5:28) (Shotgun) J.Burrow pass short right to S.Perine to GB 39 for 5 yards (A.Amos).  P1  1-10-GB 39 (4:47) J.Mixon left tackle to GB 29 for 10 yards (D.Savage).  R2  1-10-GB 29 (4:13) J.Burrow pass short left to D.Sample to GB 23 for 6 yards (D.Campbell).  2-4-GB 23 (3:28) (Shotgum) J.Burrow pass short middle to C.Uzomah to GB 16 for 7 yards (K.Barnes; T.Slaton).  P3  1-10-GB 16 (2:47) (Shotgum) J.Burrow pass short right to J.Mixon to GB 14 for 2 yards (E.Stokes).  2-8-GB 14 (2:06) (Shotgun) J.Burrow pass short right to S.Perine to GB 4 for 10 yards (E.Stokes; A.Amos).  P4  1-4-GB 4 (1:19) (Shotgun) J.Burrow pass short right to S.Perine for 4 yards, TOUCHDOWN.  E.McPherson extra point is GOOD, Center-C.Harris, Holder-K.Huber.  GB 0 CIN 7, 10 plays, 51 yards, 4:58 drive, 13:45 elapsed  E.McPherson kicks 65 yards from CIN 35 to end zone, Touchback.  Green Bay Packers at 1:15  1-10-GB 25 (1:15) (Shotgun) Aa.Rodgers pass deep left to D.Adams to GB 42 for 17 yards (J.Bates).  P4  1-10-GB 42 (:40) A.Dillon right tackle to GB 44 for 2 yards (G.Pratt, L.Wilson).  END OF QUARTER  Time First Dows  First Dows  Score  Poss  R P X T 3 3 Down 4 Down  Green Bay Packers  0 6:04 2 2 0 0 4 000			
4-3-GB 44 (5:28) (Shotgun) J.Burrow pass short right to S.Perine to GB 39 for 5 yards (A.Amos). R2  1-10-GB 39 (4:47) J.Mixon left tackle to GB 29 for 10 yards (D.Savage). R2  1-10-GB 29 (4:13) J.Burrow pass short left to D.Sample to GB 23 for 6 yards (D.Campbell).  2-4-GB 23 (3:28) (Shotgun) J.Burrow pass short middle to C.Uzomah to GB 16 for 7 yards (K.Barnes; T.Slaton). P3  1-10-GB 16 (2:47) (Shotgun) J.Burrow pass short right to J.Mixon to GB 14 for 2 yards (E.Stokes).  2-8-GB 14 (2:06) (Shotgun) J.Burrow pass short right to S.Perine to GB 4 for 10 yards (E.Stokes; A.Amos). P4  1-4-GB 4 (1:19) (Shotgun) J.Burrow pass short right to S.Perine for 4 yards, TOUCHDOWN. P5  E.McPherson extra point is GOOD, Center-C.Harris, Holder-K.Huber.  GB 0 CIN 7, 10 plays, 51 yards, 4:58 drive, 13:45 elapsed  E.McPherson kicks 65 yards from CIN 35 to end zone, Touchback.  Green Bay Packers at 1:15  1-10-GB 25 (1:15) (Shotgun) Aa.Rodgers pass deep left to D.Adams to GB 42 for 17 yards (J.Bates). P4  1-10-GB 25 (1:15) (Shotgun) fight tackle to GB 44 for 2 yards (G.Pratt, L.Wilson).  END OF QUARTER Time Score Poss R P N X T 3 30wn 4 Down  Green Bay Packers  6 6:04 2 2 2 0 4 00/2 0/00			
1-10-GB 39			P1
1-10-GB 29   (4:13) J.Burrow pass short left to D.Sample to GB 23 for 6 yards (D.Campbell).   2-4-GB 23   (3:28) (Shotgun) J.Burrow pass short middle to C.Uzomah to GB 16 for 7 yards (K.Barnes; T.Slaton).   P3     1-10-GB 16   (2:47) (Shotgun) J.Burrow pass short right to J.Mixon to GB 14 for 2 yards (E.Stokes).     2-8-GB 14   (2:06) (Shotgun) J.Burrow pass short right to S.Perine to GB 4 for 10 yards (E.Stokes; A.Amos).   P4     1-4-GB 4   (1:19) (Shotgun) J.Burrow pass short right to S.Perine for 4 yards, TOUCHDOWN.   P5     E.McPherson extra point is GOOD, Center-C.Harris, Holder-K.Huber.			
2-4-GB 23 (3:28) (Shotgum) J.Burrow pass short middle to C.Uzomal to GB 16 for 7 yards (K.Barnes; T.Slaton).  1-10-GB 16 (2:47) (Shotgun) J.Burrow pass short right to J.Mixon to GB 14 for 2 yards (E.Stokes).  2-8-GB 14 (2:06) (Shotgun) J.Burrow pass short right to S.Perine to GB 4 for 10 yards (E.Stokes; A.Amos).  P4  1-4-GB 4 (1:19) (Shotgun) J.Burrow pass short right to S.Perine for 4 yards, TOUCHDOWN.  E.McPherson extra point is GOOD, Center-C.Harris, Holder-K.Huber.  GB 0 CIN 7, 10 plays, 51 yards, 4:58 drive, 13:45 elapsed  E.McPherson kicks 65 yards from CIN 35 to end zone, Touchback.  Green Bay Packers at 1:15  1-10-GB 25 (1:15) (Shotgun) Aa.Rodgers pass deep left to D.Adams to GB 42 for 17 yards (J.Bates).  P4  1-10-GB 42 (:40) A.Dillon right tackle to GB 44 for 2 yards (G.Pratt, L.Wilson).  END OF QUARTER  Time First Downs Efficiencies  Score Poss R Poss R Poss S R P X T 3 3 Down 4 Down  Green Bay Packers  Green Bay Packers  0 6:04 2 2 2 0 4 00/2 0/00			112
1-10-GB 16   (2:47) (Shotgun) J.Burrow pass short right to J.Mixon to GB 14 for 2 yards (E.Stokes).   2-8-GB 14   (2:06) (Shotgun) J.Burrow pass short right to S.Perine to GB 4 for 10 yards (E.Stokes; A.Amos).   P4     1-4-GB 4   (1:19) (Shotgun) J.Burrow pass short right to S.Perine for 4 yards, TOUCHDOWN.   P5     E.McPherson extra point is GOOD, Center-C.Harris, Holder-K.Huber.			р3
2-8-GB 14 (2:06) (Shotgun) J.Burrow pass short right to S.Perine to GB 4 for 10 yards (E.Stokes; A.Amos). P4  1-4-GB 4 (1:19) (Shotgun) J.Burrow pass short right to S.Perine for 4 yards, TOUCHDOWN. P5  E.McPherson extra point is GOOD, Center-C.Harris, Holder-K.Huber.			13
1-4-GB 4   (1:19) (Shotgun) J.Burrow pass short right to S.Perine for 4 yards, TOUCHDOWN.   P5			P4
E.McPherson extra point is GOOD, Center-C.Harris, Holder-K.Huber.    GB 0 CIN 7, 10 plays, 51 yards, 4:58 drive, 13:45 elapsed			
GB 0 Cl N 7, 10 plays, 51 yards, 4:58 drive, 13:45 clapsed	<u> </u>		
EMcPherson kicks 65 yards from CIN 35 to end zone, Touchback.  Green Bay Packers at 1:15  1-10-GB 25 (1:15) (Shotgun) Aa.Rodgers pass deep left to D.Adams to GB 42 for 17 yards (J.Bates).  P4  1-10-GB 42 (:40) A.Dillon right tackle to GB 44 for 2 yards (G.Pratt, L.Wilson).  END OF QUARTER  Score  Poss R P X T 3 Down 4 Down  Green Bay Packers 0 6:04 2 2 0 4 0/2 0/0		• • • • • • • • • • • • • • • • • • • •	$\neg$
Green Bay Packers at 1:15         1-10-GB 25       (1:15) (Shotgun) Aa.Rodgers pass deep left to D.Adams to GB 42 for 17 yards (J.Bates).       P4         1-10-GB 42       (:40) A.Dillon right tackle to GB 44 for 2 yards (G.Pratt, L.Wilson).       First Done Score Poss       First Done Score Poss       P x x T 3 Down 4 Down         Green Bay Packers       0 6:04       2 2 2 0 4 00       0 00       00       00       00	F McPherson kicks 6		
1-10-GB 25 (1:15) (Shotgun) Aa Rodgers pass deep left to D.Adams to GB 42 for 17 yards (J.Bates). P4  1-10-GB 42 (:40) A.Dillon right tackle to GB 44 for 2 yards (G.Pratt, L.Wilson).  END OF QUARTER Score Poss   Time   First Dwns   Efficiencies   Score Poss   R   P   X   T   3 Down   4 Down  Green Bay Packers   0   6:04   2   2   0   4   0/2   0/0			
1-10-GB 42	=		P4
END OF QUARTER    Time   First Downs   Efficiencies			14
Score         Poss R         R         P         X         T         3 Down         4 Down           Green Bay Packers         0         6:04         2         2         0         4         0/2         0/0			
Green Bay Packers 0 6:04 2 2 0 4 0/2 0/0	END OF QUARTER	n .	
Cincinnati Bengals 7 8:56 1 4 0 5 0/3 1/1	Green Bay Packers		
	Cincinnati Bengals	7 8:56 1 4 0 5 0/3 1/1	

Play By Play	Second Quarter	10/10/2021
Green Bay Packers	~	10/10/2021
2-8-GB 44	(15:00) (Shotgun) Aa.Rodgers pass short left to A.Jones to GB 40 for -4 yards (M.Hilton).	
3-12-GB 40	(13.60) (Shotgun) Aa.Rodgers pass short left to A.Jones to GD 40 for 4 yards (W.Hnforl).  (14:16) (Shotgun) Aa.Rodgers pass deep middle to D.Adams to CIN 26 for 34 yards (V.Bell).	P5
1-10-CIN 26	(13:27) Aa.Rodgers pass short right to M.Lewis to CIN 12 for 14 yards (J.Bates).	P6
1-10-CIN 20 1-10-CIN 12	(13.27) Aa.Rougers pass short right to M.Dewis to Chy 12 for 14 yards (J.Bates).  (12:40) (Shotgun) Aa.Rodgers pass short left to A.Dillon to CIN 12 for no gain (G.Pratt; D.Reader).	го
2-10-CIN 12	(12:40) (Snotgun) Aa.Rodgers pass short left to A.Dillon for 12 yards, TOUCHDOWN.	Р7
2-10-CIN 12		Ρ/
	M.Crosby extra point is No Good, Hit Left Upright, Center-H.Bradley, Holder-C.Bojorquez.	
M.G., sharkisha 65	GB 6 CIN 7, 7 plays, 75 yards, 4:26 drive, 3:11 elapsed	
-	yards from GB 35 to end zone, Touchback.	
Cincinnati Bengals		
1-10-CIN 25	(11:49) (Shotgun) J.Burrow pass short left to T.Higgins pushed ob at CIN 32 for 7 yards (D.Campbell).	
2-3-CIN 32	(11:14) J.Mixon right tackle to CIN 31 for -1 yards (K.Clark, R.Gary).	
3-4-CIN 31	(10:29) (Shotgun) J.Burrow sacked at CIN 24 for -7 yards (P.Smith).	
4-11-CIN 24	(9:53) K.Huber punts 38 yards to GB 38, impetus ends at GB 36, Center-C.Harris, out of bounds.	
Green Bay Packer		
1-10-GB 38	(9:44) (Shotgun) Aa.Rodgers pass short left to A.Dillon to CIN 49 for 13 yards (G.Pratt).	P8
1-10-CIN 49	(8:59) Aa.Rodgers pass short right to D.Adams ran ob at CIN 25 for 24 yards (L.Wilson).	P9
1-10-CIN 25	(8:22) (No Huddle, Shotgun) Aa.Rodgers pass incomplete short right.	
2-10-CIN 25	(8:20) (Shotgun) Aa.Rodgers pass short left to A.Lazard to CIN 26 for -1 yards (C.Awuzie).	
	Timeout #1 by GB at 07:34.	
3-11-CIN 26	(7:34) (Shotgun) Aa.Rodgers pass incomplete deep left to D.Adams.	
4-11-CIN 26	(7:29) M.Crosby 44 yard field goal is GOOD, Center-H.Bradley, Holder-C.Bojorquez.	
	GB 9 CIN 7, 6 plays, 36 yards, 2:20 drive, 7:36 elapsed	
	yards from GB 35 to CIN -4. B.Wilson to CIN 40 for 44 yards (H.Black; E.St. Brown).	
	at 7:24, (1st play from scrimmage 7:17)	
1-10-CIN 40	(7:17) (Shotgun) J.Burrow sacked at CIN 38 for -2 yards (sack split by D.Lowry and T.Slaton).	
2-12-CIN 38	(6:32) (Shotgun) J.Burrow pass incomplete short middle to J.Chase (D.Lowry).	
3-12-CIN 38	(6:29) (Shotgun) J.Burrow scrambles left end to CIN 47 for 9 yards (D.Savage). CIN-J.Burrow was injured during the play.	
4-3-CIN 47	(6:04) K.Huber punts 42 yards to GB 11, Center-C.Harris. Am.Rodgers to GB 19 for 8 yards (S.Morgan).	
Green Bay Packer	s at 5:55	
1-10-GB 19	(5:55) (Shotgun) A.Jones right tackle to GB 20 for 1 yard (J.Tupou; C.Sample).	
2-9-GB 20	(5:17) (Shotgun) Aa.Rodgers pass short right to A.Jones pushed ob at GB 23 for 3 yards (C.Awuzie).	
3-6-GB 23	(4:41) (Shotgun) Aa.Rodgers pass short middle to D.Adams to GB 38 for 15 yards (C.Awuzie, A.Davis-Gaither).	P10
1-10-GB 38	(4:03) A.Dillon left guard to GB 41 for 3 yards (S.Hubbard; B.Hill).	
2-7-GB 41	(3:26) Aa.Rodgers pass short left to A.Dillon to CIN 35 for 24 yards (V.Bell; T.Hendrickson).	P11
1-10-CIN 35	(2:34) (Shotgun) PENALTY on GB-R.Tonyan, False Start, 5 yards, enforced at CIN 35 - No Play.	
1-15-CIN 40	(2:13) (Shotgun) Aa.Rodgers pass short left to A.Jones pushed ob at CIN 35 for 5 yards (V.Bell).	
Two-Minute Warnin	ng	
2-10-CIN 35	(2:00) Aa.Rodgers pass deep left to D.Adams to CIN 13 for 22 yards (E.Apple).	P12
1-10-CIN 13	(1:15) (Shotgun) A.Jones right guard to CIN 5 for 8 yards (J.Bates).	
	Timeout #1 by CIN at 01:09.	
2-2-CIN 5	(1:09) Aa.Rodgers pass short left to D.Adams for 5 yards, TOUCHDOWN.	P13
	M.Crosby extra point is GOOD, Center-H.Bradley, Holder-C.Bojorquez.	
	GB 16 CIN 7, 9 plays, 81 yards, 4:48 drive, 13:53 elapsed	
M.Crosby kicks 65	yards from GB 35 to end zone, Touchback.	
Cincinnati Bengals	at 1:07	
1-10-CIN 25	(1:07) (Shotgun) J.Burrow pass short right to T.Higgins to CIN 30 for 5 yards (K.King).	
2-5-CIN 30	(:50) (No Huddle, Shotgun) J.Burrow pass deep right to J.Chase for 70 yards, TOUCHDOWN.	P6
	E.McPherson extra point is GOOD, Center-C.Harris, Holder-K.Huber.	
	GB 16 CIN 14, 2 plays, 75 yards, 0:31 drive, 14:24 elapsed	

E.McPherson kicks 56 yards from CIN 35 to GB 9. K.Hill to GB 25 for 16 yards (A.Davis-Gaither). CIN-J.Evans was injured during the play.

## Green Bay Packers at 0:36, (1st play from scrimmage 0:32)

1-10-GB 25 (:32) (Shotgun) Aa.Rodgers sacked at GB 19 for -6 yards (T.Hendrickson).

2-16-GB 19 (:01) (No Huddle, Shotgun) PENALTY on GB-Y.Nijman, False Start, 5 yards, enforced at GB 19 - No Play.

END OF QUARTER		Time	F	irst D	owns		Efficiencies			
	Score	Poss	R	P	X	T	3 Down	4 Down		
Green Bay Packers	16	10:55	0	9	0	9	2/3	0/0		
Cincinnati Bengals	14	4:05	0	1	0	1	0/2	0/0		

Play By Play	Third Quarter	10/10/2021
CIN elects to Receive	e, and GB elects to defend the South goal.	
M.Crosby kicks 64 ya	ards from GB 35 to CIN 1. B. Wilson to CIN 23 for 22 yards (T.Davis).	
Cincinnati Bengals a	at 15:00, (1st play from scrimmage 14:55)	
1-10-CIN 23	(14:55) (Shotgun) S.Perine left guard to CIN 27 for 4 yards (R.Gary; D.Campbell).	
2-6-CIN 27	(14:17) (Shotgun) J.Burrow pass short right to J.Chase to GB 45 for 28 yards (A.Amos; O.Burks).	P7
1-10-GB 45	(13:31) LPrince reported in as eligible. J.Burrow pass deep right intended for A.Tate INTERCEPTED by A.Amos at GB 18. A.Amos to GB no gain (A.Tate).	18 for
Green Bay Packers		
1-10-GB 18	(13:23) Aa.Rodgers pass short right to A.Lazard to GB 25 for 7 yards (T.Waynes).	
2-3-GB 25	(12:42) Aa.Rodgers pass short right to D.Adams to GB 25 for no gain (C.Awuzie).	
3-3-GB 25	(12:01) (Shotgun) Aa.Rodgers pass short left to D.Adams pushed ob at GB 33 for 8 yards (M.Hilton).	P14
1-10-GB 33	(11:26) A.Jones right tackle to GB 34 for 1 yard (B.Hill; L.Wilson).	
2-9-GB 34	(10:48) (Shotgun) A.Jones left guard to GB 39 for 5 yards (W.Ray; J.Bates).	
3-4-GB 39	(10:04) (Shotgun) Aa.Rodgers pass short right to R.Tonyan pushed ob at GB 47 for 8 yards (L.Wilson) [C.Sample].	P15
1-10-GB 47	(9:21) A.Dillon left end to CIN 46 for 7 yards (L.Wilson; B.Hill).	
2-3-CIN 46	(8:40) A.Dillon left guard to CIN 29 for 17 yards (J.Bates).	R16
1-10-CIN 29	(7:56) (Shotgun) A.Dillon right guard to CIN 30 for -1 yards (V.Bell).	
2-11-CIN 30	(7:14) (Shotgun) Aa.Rodgers pass short left to A.Jones to CIN 28 for 2 yards (M.Hilton; J.Tupou).	
3-9-CIN 28	(6:27) (Shotgun) Aa.Rodgers pass short left to D.Adams to CIN 26 for 2 yards (J.Bates).	
4-7-CIN 26	(5:49) M.Crosby 44 yard field goal is GOOD, Center-H.Bradley, Holder-C.Bojorquez.	
We I I'I es	GB 19 CIN 14, 12 plays, 56 yards, 7:38 drive, 9:15 elapsed	
	ards from GB 35 to end zone, Touchback.	
Cincinnati Bengals a		
1-10-CIN 25	(5.45) I.Prince reported in as eligible. J.Mixon left end to CIN 25 for no gain (R.Gary).	
2-10-CIN 25	(5:07) (Shotgun) J.Burrow pass short left to J.Chase to CIN 39 for 14 yards (E.Stokes).	P8
1-10-CIN 39	(4:35) (Shotgun) S.Perine right guard to CIN 45 for 6 yards (D.Savage).	
2-4-CIN 45	(3:56) (Shotgun) J.Burrow pass incomplete short right to S.Perine.	
3-4-CIN 45	(3:52) (Shotgun) J.Burrow pass short right to T.Boyd to 50 for 5 yards (D.Savage).	P9
<u>1-10-50</u>	(3:13) J.Mixon right tackle to GB 45 for 5 yards (K.Keke; K.Barnes).	
2-5-GB 45	(2:34) S.Perine left tackle to GB 38 for 7 yards (O.Burks, T.Lancaster).	R10
1-10-GB 38	(1:53) (Shotgun) J.Burrow pass incomplete deep right to J.Chase [T.Slaton].	
2-10-GB 38	(1:47) (Shotgun) J.Burrow pass short left to T.Higgins to GB 30 for 8 yards (I.Yiadom).	
3-2-GB 30	(1:05) (Shotgun) J.Burrow pass incomplete short right to T.Higgins.	
4-2-GB 30	(:58) (Shotgun) J.Burrow scrambles up the middle to GB 25 for 5 yards (D.Campbell).	
4 12 CD 40	PENALTY on CIN-Q.Spain, Offensive Holding, 10 yards, enforced at GB 30 - No Play.	
4-12-GB 40	(:27) (Shotgun) Penalty on CIN, Delay of Game, declined.	
4-12-GB 40	(:16) K.Huber punts 25 yards to GB 15, Center-C.Harris, downed by CIN-C.Harris.	

1-10-GB 15	(:08) A.Jones right tackle to GB 20 for 5	yards (A.Davis-Gaither).
------------	-------------------------------------------	--------------------------

4-12-GD 40	(.10) K.Huber pu	nto 25 yards	to GD 15,	Center	-0.110	1113, u	JWIICU	by Cir-Cira	113.
Green Bay Packers a	ıt 0:08								
1-10-GB 15	(:08) A.Jones righ	nt tackle to C	GB 20 for 5	yards	(A.Da	vis-G	aither).		
END OF QUARTER	t .		Time	F	irst D	owns		Effici	encies
		Score	Poss	R	P	X	T	3 Down	4 Down
<b>Green Bay Packers</b>		19	7:46	1	2	0	3	2/3	0/0
Cincinnati Bengals		14	7:14	1	3	0	4	1/2	0/0

	Green Bay Packers vs Cincinnati Bengals at Paul Brown Stadium	
Play By Play	Fourth Quarter	10/10/2021
Green Bay Packers of	ontinued.	
2-5-GB 20	(15:00) A.Jones right end to GB 24 for 4 yards (G.Pratt).	
3-1-GB 24	(14:17) A.Dillon right guard to GB 24 for no gain (B.Hill).	
	PENALTY on CIN-D.Reader, Tripping, 11 yards, enforced at GB 24 - No Play.	X17
1-10-GB 35	(13:51) (Shotgun) Aa.Rodgers pass deep middle to D.Adams to CIN 6 for 59 yards (J.Bates).	P18
1-6-CIN 6	(13:00) A.Dillon up the middle to CIN 5 for 1 yard (D.Reader).	
	Timeout #1 by GB at 12:15.	
2-5-CIN 5	(12:15) A.Dillon right guard to CIN 4 for 1 yard (B.Hill).	
3-4-CIN 4	(11:27) (Shotgun) Aa.Rodgers pass incomplete short left to R.Cobb (M.Hilton). Pass was tipped at LOS en route to the receiver.	
4-4-CIN 4	(11:22) M.Crosby 22 yard field goal is GOOD, Center-H.Bradley, Holder-C.Bojorquez.	
	GB 22 CIN 14, 7 plays, 81 yards, 1 penalty, 3:48 drive, 3:40 elapsed	
M.Crosby kicks 68 y	rards from GB 35 to CIN -3. B.Wilson to CIN 25 for 28 yards (H.Black; S.Jean-Charles).	'
Cincinnati Bengals	at 11:20, (1st play from scrimmage 11:12)	
1-10-CIN 25	(11:12) (Shotgun) S.Perine left end pushed ob at CIN 36 for 11 yards (A.Amos).	R11
1-10-CIN 36	(10:39) J.Burrow pass short left to D.Sample to CIN 39 for 3 yards (D.Campbell; K.Barnes).	
2-7-CIN 39	(9:57) S.Perine right guard to CIN 40 for 1 yard (D.Campbell).	
3-6-CIN 40	(9:13) (Shotgun) J.Burrow pass short left to T.Higgins pushed ob at 50 for 10 yards (K.King).	P12
1-10-50	(8:35) (Shotgun) J.Burrow pass short middle to T.Boyd pushed ob at GB 48 for 2 yards (K.King).	
2-8-GB 48	(7:57) (Shotgun) J.Burrow pass short middle to C.Evans to GB 41 for 7 yards (A.Amos) [R.Gary].	
3-1-GB 41	(7:14) (Shotgun) S.Perine up the middle to GB 42 for -1 yards (K.Clark).	
4-2-GB 42	(6:21) (Shotgun) J.Burrow up the middle to GB 40 for 2 yards (P.Smith; R.Gary).	R13
1-10-GB 40	(5:39) J.Mixon left tackle to GB 36 for 4 yards (K.Barnes).	
2-6-GB 36	(5:05) J.Burrow pass incomplete short middle to D.Sample [J.Garvin].	
3-6-GB 36	(5:00) (Shotgun) J.Burrow pass deep left to J.Chase to GB 17 for 19 yards (E.Stokes).	P14
1-10-GB 17	(4:14) S.Perine left guard to GB 8 for 9 yards (D.Campbell; T.Lancaster).	
2-1-GB 8	(3:32) J.Mixon right guard for 8 yards, TOUCHDOWN.	R15
	TWO-POINT CONVERSION ATTEMPT. J.Burrow pass to T.Higgins is complete. ATTEMPT SUCCEEDS.	
	GB 22 CIN 22, 13 plays, 75 yards, 7:53 drive, 11:33 elapsed	
E.McPherson kicks	55 yards from CIN 35 to end zone, Touchback.	
Green Bay Packers	at 3:27	
1-10-GB 25	(3:27) A.Jones left guard to CIN 18 for 57 yards (V.Bell).	R19
1-10-CIN 18	(2:34) A.Dillon up the middle to CIN 18 for no gain (T.Hendrickson; D.Reader).	
	Timeout #1 by CIN at 02:28.	
2-10-CIN 18	(2:28) Aa.Rodgers pass incomplete short right.	
	Timeout #2 by GB at 02:20.	
3-10-CIN 18	(2:20) (Shotgun) Aa.Rodgers pass incomplete deep right to D.Adams [D.Reader].	
4-10-CIN 18	(2:16) M.Crosby 36 yard field goal is No Good, Wide Left, Center-H.Bradley, Holder-C.Bojorquez.	
Cincinnati Bengals	at 2:12	
1-10-CIN 26	(2:12) (Shotgun) J.Burrow pass short middle to T.Boyd to CIN 35 for 9 yards (D.Campbell).	
Two-Minute Warnin	g	
2-1-CIN 35	(2:00) (Shotgun) S.Perine up the middle to CIN 37 for 2 yards (R.Gary).	R16
1-10-CIN 37	(1:34) (Shotgun) J.Burrow pass short middle to C.Evans to CIN 45 for 8 yards (C.Sullivan).	
2-2-CIN 45	(1:12) (Shotgun) J.Burrow pass incomplete short right to T.Higgins.	
3-2-CIN 45	(1:07) (Shotgun) J.Burrow pass short middle to T.Boyd to GB 47 for 8 yards (A.Amos).	P17
1-10-GB 47	(:40) (No Huddle, Shotgun) J.Burrow pass incomplete short left.	
2-10-GB 47	(:37) (Shotgun) J.Burrow pass short left to S.Perine pushed ob at GB 42 for 5 yards (D.Savage).	
3-5-GB 42	(:31) (Shotgun) S.Perine left guard to GB 39 for 3 yards (K.Keke; K.Clark).	
	Timeout #3 by GB at 00:26.	
4-2-GB 39	(:26) E.McPherson 57 yard field goal is No Good, Hit Right Upright, Center-C.Harris, Holder-K.Huber.	
Green Bay Packers	at 0:21	

1-10-GB 47 (:21) (Shotgun) Aa.Rodgers pass short middle to D.Adams to CIN 33 for 20 yards (C.Awuzie).

 $\underline{\text{1-10-CIN 33}} \hspace{1cm} \text{(:04) (No Huddle) Aa.Rodgers spiked the ball to stop the clock.}$ 

2-10-CIN 33 (:03) M.Crosby 51 yard field goal is No Good, Wide Left, Center-H.Bradley, Holder-C.Bojorquez.

END OF QUARTER		Time	F	irst D	owns		Efficiencies		
	Score	Poss	R	P	X	T	3 Down	4 Down	
Green Bay Packers	22	5:16	1	2	1	4	0/2	0/0	
Cincinnati Bengals	22	9:44	4	3	0	7	3/5	1/1	

P20

# Play By Play Overtime 10/10/2021

CIN wins toss, elects to Receive, and GB elects to defend the South goal.

M.Crosby kicks 66 yards from GB 35 to CIN -1. B.Wilson pushed ob at CIN 25 for 26 yards (C.Sullivan).

## Cincinnati Bengals at 10:00, (1st play from scrimmage 9:55)

1-10-CIN 25 (9:55) (Shotgun) J.Burrow pass short middle intended for T.Boyd INTERCEPTED by D.Campbell at CIN 30. D.Campbell to CIN 17 for 13 yards

(J.Burrow). Green Bay Packers at 9:47

reen Bay Packers at 9:47

1-10-CIN 17 (9:47) A.Jones up the middle to CIN 18 for -1 yards (V.Bell, J.Tupou).

2-11-CIN 18 (8:52) A.Jones right guard to CIN 22 for -4 yards (V.Bell).

Timeout #1 by CIN at 08:13.

3-15-CIN 22 (8:12) M.Crosby 40 yard field goal is No Good, Wide Left, Center-H.Bradley, Holder-C.Bojorquez.

#### Cincinnati Bengals at 8:08

1-10-CIN 30	(8:08) J.Mixon up the middle to CIN 28 for -2 yards (D.Campbell, P.Smith).
2-12-CIN 28	(7:27) (Shotgun) S.Perine up the middle to CIN 38 for 10 yards (A.Amos).
3-2-CIN 38	(6:44) (Shotgun) J.Burrow pass deep right to J.Chase ran ob at GB 41 for 21 yards.
<u>1-10-GB 41</u>	(6:38) (Shotgun) J.Mixon right end to GB 37 for 4 yards (K.Clark; D.Lowry).
2-6-GB 37	(5:54) (Shotgun) J.Mixon right guard to GB 33 for 4 yards (P.Smith; H.Black).
3-2-GB 33	(5:08) I.Prince reported in as eligible. J.Mixon left tackle to GB 32 for 1 yard (K.Barnes).

(4:19) E.McPherson 49 yard field goal is No Good, Wide Left, Center-C.Harris, Holder-K.Huber.

#### Green Bay Packers at 4:14

4-1-GB 32

Green bay rackers a	1.4:14	
1-10-GB 39	(4:14) (Shotgun) Aa.Rodgers pass incomplete short right to D.Adams (C.Awuzie).	
2-10-GB 39	(4:10) Aa.Rodgers pass short right to M.Lewis pushed ob at CIN 41 for 20 yards (V.Bell).	P21
1-10-CIN 41	(4:02) A.Jones right tackle to CIN 42 for -1 yards (G.Pratt).	
2-11-CIN 42	(3:20) Aa.Rodgers sacked at CIN 47 for -5 yards (T.Hendrickson).	
	Timeout #1 by GB at 02:33.	
3-16-CIN 47	(2:33) Aa.Rodgers pass short middle to R.Cobb to CIN 32 for 15 yards (J.Bates) [T.Hendrickson]. CIN-J.Bates was injured during the play. The Replay Official reviewed the short of the line to gain ruling, and the play was Upheld. The ruling on the field stands.	
Two-Minute Warning		

P18

4-1-CIN 32 (2:00) M.Crosby 49 yard field goal is GOOD, Center-H.Bradley, Holder-C.Bojorquez.

GB 25 CIN 22, 6 plays, 29 yards, 2:19 drive, 8:05 elapsed									
END OF QUARTER		Time	Time First Downs Efficiencies						
	Score	Poss	R	P	X	T	3 Down	4 Down	
Green Bay Packers	25	3:58	0	1	0	1	0/1	0/0	
Cincinnati Bengals	22	4:07	0	1	0	1	1/2	0/0	

# **Miscellaneous Statistics Report**

Green Bay Packers vs Cincinnati Bengals 10/10/2021 at Paul Brown Stadium

#### Ten Longest Plays for Green Bay Packers

	Play Start	Play Description
4	1-10-GB 35	(13:51) (Shotgun) Aa.Rodgers pass deep middle to D.Adams to CIN 6 for 59 yards (J.Bates).
4	1-10-GB 25	(3:27) A.Jones left guard to CIN 18 for 57 yards (V.Bell).
2	3-12-GB 40	(14:16) (Shotgun) Aa.Rodgers pass deep middle to D.Adams to CIN 26 for 34 yards (V.Bell).
2	1-10-CIN 49	(8:59) Aa.Rodgers pass short right to D.Adams ran ob at CIN 25 for 24 yards (L.Wilson).
2	2-7-GB 41	(3:26) Aa.Rodgers pass short left to A.Dillon to CIN 35 for 24 yards (V.Bell; T.Hendrickson).
2	2-10-CIN 35	(2:00) Aa.Rodgers pass deep left to D.Adams to CIN 13 for 22 yards (E.Apple).
4	1-10-GB 47	(:21) (Shotgun) Aa.Rodgers pass short middle to D.Adams to CIN 33 for 20 yards (C.Awuzie).
5	2-10-GB 39	(4:10) Aa.Rodgers pass short right to M.Lewis pushed ob at CIN 41 for 20 yards (V.Bell).
1	1-10-GB 25	(1:15) (Shotgun) Aa.Rodgers pass deep left to D.Adams to GB 42 for 17 yards (J.Bates).
3	2-3-CIN 46	(8:40) A.Dillon left guard to CIN 29 for 17 yards (J.Bates).
	4 2 2 2 2 4 5	4 1-10-GB 35 4 1-10-GB 25 2 3-12-GB 40 2 1-10-CIN 49 2 2-7-GB 41 2 2-10-CIN 35 4 1-10-GB 47 5 2-10-GB 39 1 1-10-GB 25 3 2-3-CIN 46

#### Ten Longest Plays for Cincinnati Bengals

<u>iiyest</u>	Plays for Cilicii	illati beligais
Qtr	Play Start	Play Description
2	2-5-CIN 30	(:50) (No Huddle, Shotgun) J.Burrow pass deep right to J.Chase for 70 yards, TOUCHDOWN.
3	2-6-CIN 27	(14:17) (Shotgun) J.Burrow pass short right to J.Chase to GB 45 for 28 yards (A.Amos; O.Burks).
5	3-2-CIN 38	(6:44) (Shotgun) J.Burrow pass deep right to J.Chase ran ob at GB 41 for 21 yards.
4	3-6-GB 36	(5:00) (Shotgun) J.Burrow pass deep left to J.Chase to GB 17 for 19 yards (E.Stokes).
3	2-10-CIN 25	(5:07) (Shotgun) J.Burrow pass short left to J.Chase to CIN 39 for 14 yards (E.Stokes).
4	1-10-CIN 25	(11:12) (Shotgun) S.Perine left end pushed ob at CIN 36 for 11 yards (A.Amos).
1	1-10-GB 39	(4:47) J.Mixon left tackle to GB 29 for 10 yards (D.Savage).
1	2-8-GB 14	(2:06) (Shotgun) J.Burrow pass short right to S.Perine to GB 4 for 10 yards (E.Stokes; A.Amos).
4	3-6-CIN 40	(9:13) (Shotgun) J.Burrow pass short left to T.Higgins pushed ob at 50 for 10 yards (K.King).
5	2-12-CIN 28	(7:27) (Shotgun) S.Perine up the middle to CIN 38 for 10 yards (A.Amos).
	Qtr 2 3 5 4 3 4 1 1 4	Qtr Play Start 2 2-5-CIN 30 3 2-6-CIN 27 5 3-2-CIN 38 4 3-6-GIN 25 4 1-10-CIN 25 1 1-10-GB 39 1 2-8-GB 14 4 3-6-CIN 40 5 2-12-CIN 28

Touchdown Sco	ring Information	Offense	Defense	Special Teams
VISITOR	Green Bay Packers	2	0	0
HOME	Cincinnati Bengals	3	0	0

## Player Scoring Information

, .															
Club	Player	TD	Rush TD	Rec K	O TD	Punt In	t TD	Fum TD	Misc TD	FG	ХP	2Pt Rush	2Pt Rec	Sfty	Points
GB	M.Crosby	0	0	0	0	0	0	0	0	4	1	0	0	0	13
GB	D.Adams	0	0	1	0	0	0	0	0	0	0	0	0	0	6
GB	A.Dillon	0	0	1	0	0	0	0	0	0	0	0	0	0	6
CIN	J.Mixon	0	1	0	0	0	0	0	0	0	0	0	0	0	6
CIN	J.Chase	0	0	1	0	0	0	0	0	0	0	0	0	0	6
CIN	S.Perine	0	0	1	0	0	0	0	0	0	0	0	0	0	6
CIN	E.McPherson	0	0	0	0	0	0	0	0	0	2	0	0	0	2
CIN	T.Higgins	0	0	0	0	0	0	0	0	0	0	0	1	0	2

Possession Detail	First Half Second Half		Half	Game		
	Visitor	Home	Visitor	Home	Visitor	Home
Largest Lead	9	7	8	0	9	7
Drives Leading	2	1	2	0	4	1
Time of Possession Leading	5:24	2:05	11:26	0:00	16:50	2:05
Largest Deficit	-7	-9	0	-8	-7	-9
Drives Trailing	2	2	0	3	2	5
Time of Possession Trailing	6:46	2:00	0:00	15:07	6:46	17:07
Times Score Tied Up		0		1		1
Lead Changes		2		1		3

# **Playtime Percentage**

Percent of playtime per player on offense, defense and special teams (Unofficial)

Green Bay Packers					Cincinnati Bengals						
		Offense	Defense	Special	Teams			Offense	Defense	Special	Teams
J Runyan	G	64 100%		9	29%	J Carman	G	67 100%		4	13%
Y Nijman	Т	64 100%		9	29%	J Williams	Т	67 100%		4	13%
R Newman	Т	64 100%				Q Spain	G	67 100%		4	13%
L Patrick	G	64 100%				R Reiff	Т	67 100%		4	13%
A Rodgers	QB	64 100%				J Burrow	QB	67 100%			
B Turner	Т	64 100%				T Hopkins	C	67 100%			
D Adams	WR	58 91%				J Chase	WR	61 91%			
A Lazard	WR	55 86%		1	3%	C Uzomah	TE	56 84%		7	23%
A Jones	RB	44 69%				T Boyd	WR	55 82%			
R Tonyan	TE	38 59%		1	3%	T Higgins	WR	47 70%			
R Cobb	WR	35 55%				S Perine	RB	41 61%		16	52%
M Lewis	TE	29 45%				D Sample	TE	21 31%		12	39%
A Dillon	RB	21 33%		7	23%	J Mixon	RB	19 28%			
J Deguara	TE	13 20%		15	48%	A Tate	WR	13 19%		7	23%
E St. Brown	WR	12 19%		11	35%	T Irwin	WR	9 13%		2	6%
A Rodgers	WR	5 8%		6	19%	C Evans	RB	7 10%		6	19%
M Taylor	WR	4 6%		18	58%	I Prince	Т	4 6%		4	13%
T Davis	TE	4 6%		7	23%	M Wilcox	TE	2 3%		13	42%
K Hill	RB	2 3%		13	42%	V Bell	SS		64 100%	9	29%
D Savage	SS		67 100%			J Bates	FS		64 100%	9	29%
A Amos	FS		67 100%			C Awuzie	СВ		57 89%	8	26%
E Stokes	CB		65 97%			L Wilson	LB		55 86%	15	48%
D Campbell	LB		59 88%			S Hubbard	DE		53 83%	9	29%
C Sullivan	CB		58 87%	1	3%	T Hendrickson	DE		51 80%	9	29%
K Clark	NT		54 81%			D Reader	NT		49 77%	9	29%
P Smith	LB		49 73%			M Hilton	СВ		49 77%		2370
R Gary	LB		47 70%	1	3%	T Waynes	СВ		43 67%		
D Lowry	DE		46 69%	13	42%	G Pratt	LB		39 61%	17	55%
K King	CB		42 63%			L Ogunjobi	DT		37 58%	6	19%
K Keke	DE		31 46%	6	19%	E Apple	СВ		28 44%	11	35%
I Yiadom	CB		26 39%	21	68%	B Hill	DT		26 41%	9	29%
K Barnes	LB		23 34%		19%	J Tupou	NT		25 39%	3	10%
J Garvin	LB		20 30%		29%	A Davis-Gaither	LB		21 33%	18	58%
H Black	SS		19 28%		71%	C Sample	DE		17 27%		3070
L Hamilton	LB		19 28%	5	16%	W Ray	DE		13 20%	8	26%
O Burks	LB		18 27%		71%	J Evans	LB		6 9%	15	48%
T Slaton	DT		13 19%		52%	R Allen	SS		6 9%	7	23%
T Lancaster	NT		13 19%		29%	M Bailey	LB		1 2%	18	58%
S Jean-Charles	CB		1 1%		48%	B Wilson	FS		1 270	18	58%
T Summers	LB			22	71%	S Morgan	rs WR			18	58%
M Crosby	K			16	52%	S Morgan C Harris	LS			18	29%
I McDuffie	LB			15	48%	K Huber	P			9	29%
B Braden	G			14	45%	E McPherson	K			8	29%
C Bojorquez	P			11	35%	D Phillips	CB			8 7	25%
H Bradley	LS			11	35%	D FIIIIIIPS	CD			/	23%

J Hanson C 9 29% J Davis CB 4 13% T Hill C 4 13%



# UPDATED BIOGRAPHIES



Ht: 6-1 | Wt: 215 | Born: December 24, 1992 | NFL Games Played/Started: 105/98 | Acquired: D2-14

- Set a franchise single-season record with 115 receptions in 2020 and tied WR Sterling Sharpe (1994) for the most receiving TDs in a season in team history with a league-best 18, becoming the first player in NFL history with 100-plus receptions and 18-plus receiving TDs in a season.
- Earned first-team All-Pro honors from *The Associated Press* last season, becoming the first Green Bay WR to receive first-team recognition since Antonio Freeman in 1998, and was selected to his fourth straight Pro Bowl (2017-20) as he joined
- team recognition since Antonio Freeman in 1998, and was selected to his fourth straight Pro Bowl (2017-20) as he joined James Lofton (1980-85) as the only WRs in team history to be selected in four-plus consecutive seasons. Led the NFL in receiving TDs, receiving yards per game (98.1) and receptions per game (8.2) in 2020, becoming the first NFL player to lead the league in all three categories since Sharpe in 1992. Leads the NFL in receiving TDs (60), red-zone receiving TDs (45) and games with at least one TD catch (45) since 2016. Was the only player in the league to rank in the top five in the NFL in receiving yards per game and receptions per game in each of the last three seasons (2018-20).
- Has posted 10-plus catches in a game 16 times in his career, the most in team history (Sharpe and WR Donald Driver, seven each)
- Registered 546 receptions from 2014-20, the second most in franchise history by a player in his first seven NFL seasons behind only Sharpe (595). Reached 500 catches in his 95th career game, the fastest in team history (Sharpe, 96). Posted 62 receiving TDs in his first 100 games in the league, tied for No. 9 in league history.

- Ranks No. 3 in franchise history in receptions (588), No. 4 in receiving TDs (64) and No. 6 in receiving yards (7,147).

2021 SEASON: Has started all five games and leads the team with 42 receptions for 579 yards (13.8 avg.) and two TDs...Leads the league in receptions, and his reception total is the most through five games in franchise history ahead of his 37 catches in 2018...Also leads the NFL in receiving yards, the most by a Packer through five games in franchise history ahead of his 37 catches in 2018...Also leads the NFL in receiving yards, the most by a Packer through five games ince Billy Howton (598) in 1956...Is just the eighth player in league history to register 40-plus catches and 575-plus receiving yards in the first five games of a season...Leads the league with 28 receiving first downs and has posted 14 receptions of 16-plus yards, the most in the NFL...At New Orleans (Sept. 12): Started and 40 of 57 snaps, pacing the team with five receptions for 59 yards (11.2 avg.). Hauled in a 31-yard pass down to the New Orleans 21 with seven seconds remaining in the first half to set up K Mason Crosby's 39-yard field goal. With his five catches on the day, brought his career reception total to 551 as he moved past WR Jordy Nelson (550 ro No. 3 in team history. Vs. Detroit (Sept. 20): Started and appeared on 57 of 65 snaps, leading the team with eight receptions for 121 yards (15.1 avg.), the 24th 100-yard receiving game of his career as he moved into a tie with WR Don Hutson for the fourth most in team history. It also marked his 14th career game with eight-plus catches and 100-plus receiving yards, the second most by a Packer since 1950 (WR Sterling Sharpe, 17). Posted a 50-yard reception on a third-and-12 early in the third quarter to the Detroit 26, his sixth straight season recording at least one catch of 50-plus yards...At San Francisco (Sept. 26): Started and played 56 of 63 snaps, leading the team with 12 receptions for 132 yards (11.0 avg.) and a TD. It marked his sixth career game with 12-plus receptions, with Hutson (two games) he only other player in franchise history to do so more than once. Posted a 1-yard TD c and a receiving TD, three more than any other player in the league over that span.

#### **REGULAR-SEASON COMPARISON: RECEIVING - CHICAGO BEARS**

DATE OPP	W/L GP/GS	REC	YDS.	AVG.	TD	LG	TGTS	YAC
9/28/14 GB @ CHI	W P	2	18	9.0	0	15	3	9
11/9/14 GB vs. CHI	W P	1	10	10.0	0	10	2	2
9/13/15 GB @ CHI	W S	4	59	14.8	0	25	8	19
11/26/15 GB vs. CHI	L S	2	14	7.0	0	8	11	7
10/20/16 GB vs. CHI	W S	13	132	10.2	2	24	16	29
12/18/16 GB @ CHI	W S	2	25	12.5	0	19	6	14
9/28/17 GB vs. CHI	W S	2	13	6.5	1	8	5	6
11/12/17 GB @ CHI	W S	5	90	18.0	1	42	8	18
9/9/18 GB vs. CHI	W S	5	88	17.6	1	51	8	52
12/16/18 GB @ CHI	L S	8	119	14.9	0	28	13	44
9/5/19 GB @ CHI	W S	4	36	9.0	0	11	8	19
12/15/19 GB vs. CHI	W S	7	103	14.7	1	34	13	43
11/29/20 GB vs. CHI	W S	6	61	10.2	1	15	9	34
1/3/21 GB @ CHI	W S	6	46	7.7	1	9	6	11
TOTALS	12/2 14/12	67	814	12.1	8	51	116	307

DAV	DAVANTE ADAMS' NFL REGULAR-SEASON RECEIVING STATISTICS												
		RECEIVING											
DATE	TEAM	GP	GS	NO.	YDS.	AVG.	LG	TD					
2014	Packers	16	11	38	446	11.7	45	3					
2015	Packers	13	12	50	483	9.7	40	1					
2016	Packers	16	15	75	997	13.3	66t	12					
2017	Packers	14	14	74	885	12.0	55t	10					
2018	Packers	15	15	111	1,386	12.5	57	13					
2019	Packers	12	12	83	997	12.0	58	5					
2020	Packers	14	14	115	1,374	11.9	56t	18					
2021	Packers	5	5	42	579	13.8	59	2					
NFL TO	OTALS	105	98	588	7,147	12.2	66t	64					

DAV	ANTE AD	AMS' NFL	. POST	TSEASON RECEIV	ING STATISTI	CS		
					REC	EIVING		
DATE	TEAM	GP	GS	NO.	YDS.	AVG.	LG	TD
2014	Packers	2	2	8	124	15.5	46t	1
2015	Packers	1	0	4	48	12.0	20	1
2016	Packers	3	3	16	217	13.6	32	2
2019	Packers	2	2	17	298	17.5	65	2
2020	Packers	2	2	18	133	7.4	21	2
NFL TO	OTALS	10	9	63	820	13.0	65	8

SINGLE-GAMI	E HIGHS: RECEIVING		
Receptions	14 at Minnesota Vikings, Sep 13, 2020	All-Purpose Yards	206 at Cincinnati Bengals, Oct 10, 2021
	13 at Houston Texans, Oct 25, 2020		196 at Houston Texans, Oct 25, 2020
	2 more at 13.	Most TDs	3 vs. Tennessee Titans, Dec 27, 2020
Receiving Yards	206 at Cincinnati Bengals, Oct 10, 2021		3 vs. Minnesota Vikings, Nov 01, 2020
	196 at Houston Texans, Oct 25, 2020	Receiving Average	26.6 at Los Angeles Rams, Oct 28, 2018
Longest Receptions	66t vs. Seattle Seahawks, Dec 11, 2016		26.0 vs. Seattle Seahawks, Dec 11, 2016
	59 at Cincinnati Bengals, Oct 10, 2021		1 more at 26.0.
Receiving TDs	3 vs. Tennessee Titans, Dec 27, 2020		
	3 vs. Minnesota Vikings, Nov 01, 2020		

	3 vs. Minnesota Vikings, Nov 01, 2020		
SINGLE-GAMI	HIGHS - POSTSEASON: RECEIV	ING	
Receptions	9 vs. Tampa Bay Buccaneers, Jan 24, 2021 9 vs. Los Angeles Rams, Jan 16, 2021 1 more at 9.	Receiving TDs	2 vs. Seattle Seahawks, Jan 12, 2020 1 vs. Tampa Bay Buccaneers, Jan 24, 2021 5 more at 1.
Receiving Yards	160 vs. Seattle Seahawks, Jan 12, 2020 138 at San Francisco 49ers, Jan 19, 2020	All-Purpose Yards	160 vs. Seattle Seahawks, Jan 12, 2020 138 at San Francisco 49ers, Jan 19, 2020
Longest Receptions	65 at San Francisco 49ers, Jan 19, 2020 46t vs. Dallas Cowboys, Jan 11, 2015	Most TDs	2 vs. Seattle Seahawks, Jan 12, 2020 1 vs. Tampa Bay Buccaneers, Jan 24, 2021 5 more at 1.

100-YARD RECEIVING GAMES (26): REGULAR-SEASON

DATE	TEAM	NO.	YDS.	AVG.	LG	TD
11/30/14	PATRIOTS	6	121	20.2	45	0
10/20/16	BEARS	13	132	10.2	24	2
11/13/16	at Titans	6	156	26.0	46	0
11/28/16	at Eagles	5	113	22.6	50	2
12/11/16	SEAHAWKS	4	104	26.0	66t	1
11/19/17	' RAVENS	8	126	15.8	33	0
10/07/18	3 at Lions	9	140	15.6	30	1
10/15/18	3 49ERS	10	132	13.2	38	2
10/28/18	at Rams	5	133	26.6	48	0
11/15/18	at Seahawks	10	166	16.6	57	0
12/16/18	at Bears	8	119	14.9	28	0
09/15/19	VIKINGS	7	106	15.1	39	0
09/26/19	) EAGLES	10	180	18.0	58	0
11/10/19	PANTHERS	7	118	16.9	38	0
12/15/19	BEARS	7	103	14.7	34	1
12/23/19	•	13	116	8.9	18	0
09/13/20	at Vikings	14	156	11.1	40	2
10/25/20		13	196	15.1	45t	2
11/05/20	at 49ers	10	173	17.3	49	1
11/22/20		7	106	15.1	33	1
12/06/20		10	121	12.1	42	2
12/13/20		7	115	16.4	56t	1
12/27/20		11	142	12.9	32	3
09/20/21	LIONS	8	121	15.1	50	0
09/26/21		12	132	11.0	25	1
10/10/21	at Bengals	11	206	18.7	59	1
		G GAMES (4): PO				
DATE	TEAM	NO.	YDS.	AVG.	LG	TD
01/11/15	COWBOYS	7	117	16.7	46t	1
01/08/17	GIANTS	8	125	15.6	31	1

01/12/20 SEAHAWKS

01/19/20 at 49ers

NFL debut: at Seattle, 9/4/14
First NFL start: vs. Minnesota, 10/2/14
First NFL reception: vs. NY. Jets, 9/14/14 (4 yards, A.Rodgers)
First NFL TD reception: vs. Minnesota, 10/2/14 (11 yards, A.Rodgers)

8

9

CAREER TRANSACTIONS
2014 - Selected by Green Bay Packers in the second round (53rd overall) of '14 NFL Draft, May 9...Signed first contract, June 12. 2017 - Signed contract extension, Dec. 29.

160

138

20.0

15.3

40t

65

2

0

LULI ONO ILLO	OFWIL (	JEAGO	IA (L.WO	recito)		
			REC	EIVING		
DATE OPPONENT	P/S	NO.	YDS.	AVG.	LG	TD
09/12 at Saints	S	5	56	11.2	31	0
09/20 Lions	s	8	121	15.1	50	0
09/26 at 49ers	s	12	132	11.0	25	1
10/03 Steelers	S	6	64	10.7	21	0
10/10 at Bengals	S	11	206	18.7	59	1
2021 TOTALS	5-5	42	579	13.8	59	2

- After leading the team in passes defensed for the third straight season (13, 23, 15), was named to his first career Pro Bowl, earned second-team All-Pro honors from *The Associated Press* and was selected to the All-NFC team by the Pro Football Writers of America in 2020.
- » Named a Pro Bowl afternate after starting all 16 games and posting a career-high 23 passes defensed in 2019. Also started both postseason contests and ranked No. 2 on the team with 13 tackles (10 solo).
  » Was named to the PFWA's All-Rookie team in 2018, becoming just the second Packers CB to be honored since 1974 (CB
- Casey Hayward, 2012).
- Appeared in 13 games with 11 starts as a rookie and ranked No. 2 on the team with 76 tackles (61 solo) while adding a halfsack, three tackles for a loss, an interception and a QB pressure.
- In Week 8 at the Los Angeles Rams, finished with five passes defensed, the most by a Green Bay defender during the 2018 season
- Earned second-team All-Atlantic Coast Conference recognition as a sophomore in 2016 after posting a team-high five INTs (tied for No. 11 in the country) along with a career-best 39 tackles (31 solo) and 14 passes defensed.

2021 SEASON: Started the first four contests, posting 13 tackles (nine solo), an interception and three passes defensed...Voted a captain by his teammates for the first time in his career...Suffered a shoulder injury in Week 4 and was placed on injured reserve on Oct. 9...At New Orleans (Sept. 12): Started and tied for the second-most snaps played on defense (56), recording four tackles (two solo)...Ws. Detroit (Sept. 20): Tied for No. 4 on the team with four tackles (three solo)...At San Francisco (Sept. 26): Tied for No. 3 on the team with five tackles (four solo), led the team with a season-high three passes defensed and posted first interception of the season, picking off OB Jimmy Garroppolo and returning the INT 30 yards to the SF 32-yard line in the second quarter. It was the second-longest INT return of his career (37 yards at Dallas, Oct. 6, 2019)...Vs. Pittsburgh (Oct. 3): Started and played 36 snaps before a shoulder injury sidelined him late in the third quarter.

#### **REGULAR-SEASON COMPARISON: DEFENSIVE - CHICAGO BEARS**

			- 1	ACKLES								N	IISC	
DATE OPP	W/L	GP/GS	TOT	SOLO	ASST	SACK	YDS.	INT	TFL	PD	QBH	TD	FF	FR
9/9/18 GB vs. CHI	W	Р	3	3	0	0.0	0.0	0	0	1	0	0	0	0
12/16/18 GB @ CHI	L	S	4	3	1	0.0	0.0	0	0	1	0	0	0	0
9/5/19 GB @ CHI	W	S	6	2	4	0.0	0.0	0	0	2	0	0	0	0
12/15/19 GB vs. CHI	W	S	8	6	2	0.0	0.0	1	1	2	0	0	0	0
11/29/20 GB vs. CHI	W	S	6	5	1	0.0	0.0	0	0	0	0	0	0	0
1/3/21 GB @ CHI	W	S	3	2	1	0.0	0.0	0	0	1	0	0	1	0
TOTALS	5/1	6/5	30	21	9	0.0	0.0	1	1	7	0	0	1	0

#### **JAIRE ALEXANDER'S NFL REGULAR-SEASON DEFENSIVE STATISTICS** YEAR TFAM GP GS TK S A TFL YDS SK YDS QBH NO YDS LG TD PD FF FR TD YDS TK S A FF FR 2 2 0 2018 Packers 13 76 61 15 3 27 0.5 3.0 27 27 0 15 0 0 0 0 0 2 0 0000 0 0 2019 Packers 16 16 63 41 22 2 4 0.0 0.0 0 2 37 37 0 23 1 1 0 0 0 0 2 6 1.0 0 0 ol 000 0 0 0 0 15 51 40 11 4.0 1 1 -4 0 0 13 1 2020 Packers 15 000 0 0 3 0 0 0 0 0 0 2021 Packers 4 4 13 9 4 0.0 0.0 0 1 30 30 0 0 **NFL TOTALS** 48 46 203 151 52 7 37 1.5 7.0 2 5 90 37 0 54 2 1 0 0 2 2 0 0 2 0

JAIR	E ALEX	ANDER'S N	IFL P	0	ST	S	EAS	ON	DE	FEN	SIVI	E S	TAT	IST	TIC:	S											
							T	ACKL	ES			IN	TERC	EPT	TION	S							ST			MI	SC
YEAR	TEAM	GP	GS T	K	S	Α	TFL	YDS	SK	YDS	QBH	NO	YDS	LG	TD	PD	FF	FR	TD	YDS	TK	S	Α	FF	FR	S	Α
2019	Packers	2	2 1	3	10	3	0	0	0.0	0.0	0	0	0	0	0	1	0	0	0	0	0	0	0	0	0	0	0
2020	Packers	2	2	4	3	1	1	3	0.0	0.0	0	2	16	16	0	3	0	0	0	0	0	0	0	0	0	0	0
NFL TO	OTALS	4	4 1	7	13	4	1	3	0.0	0.0	0	2	16	16	0	4	0	0	0	0	0	0	0	0	0	0	0

SINGLE-GAM	E HIGHS: DEFENSIVE		
Total Tackles	12 vs. Atlanta Falcons, Dec 09, 2018 10 vs. Minnesota Vikings, Sep 16, 2018	Tackles For Loss	1 at New Orleans Saints, Sep 27, 2020 1 at Minnesota Vikings, Sep 13, 2020
Sacks	1.0 at Minnesota Vikings, Sep 13, 2020 0.5 vs. Minnesota Vikings, Sep 16, 2018	Interceptions	5 more at 1. 1 at San Francisco 49ers, Sep 26, 2021
Passes Defensed	5 at Los Angeles Rams, Oct 28, 2018 4 vs. Minnesota Vikings, Sep 15, 2019	interceptions	1 at Minnesota Vikings, Sep 13, 2020 3 more at 1.
Forced Fumbles	1 at Chicago Bears, Jan 03, 2021 1 vs. Denver Broncos, Sep 22, 2019	Interception Return Yards	37 at Dallas Cowboys, Oct 06, 2019 27 vs. Buffalo Bills, Sep 30, 2018
<b>Fumble Recoveries</b>	1 vs. Denver Broncos, Sep 22, 2019	Safeties	1 at Minnesota Vikings, Sep 13, 2020

NFL debut: vs. Chicago, 9/9/18 First NFL start: at Washington, 9/23/18 First NFL sack: vs Minnesota, 9/16/18 (½, K.Cousins) First NFL interception: vs. Buffalo, 9/30/18 (J.Allen)

CAREER TRANSACTIONS
2018 - Selected by Green Bay Packers in the first round (18th overall) of '18 NFL Draft, April 26 (pick obtained from Seattle along with a seventh-round choice for Packers' first-round pick that was originally obtained from New Orleans and a third-round choice and sixth-round pick)...Signed first contract, May 7.

DATE	OPPONENT	P/S	TKSA	SK	YDS	INT	PD	FF	FR	TD
09/12	at Saints	S	422	0.0	0.0	0	0	0	0	0
09/20	Lions	S	431	0.0	0.0	0	0	0	0	0
09/26	at 49ers	S	541	0.0	0.0	1	3	0	0	0
10/03	Steelers	S	000	0.0	0.0	0	0	0	0	0
10/10	at Bengals			INJL	JRED	RES	SER	VE		
2021 T	OTALS	4-4	13 9 4	0.0	0.0	1	3	0	0	0

Ht: 6-0 | Wt: 214 | Born: April 29, 1993 | NFL Games Played/Started: 97/93 | Acquired: UFA (Chi.)-19

» In both of his first two years with the Packers (2019-20), has registered 80-plus tackles (87, 83), 60-plus solo tackles (64, 65), eight-plus passes defensed (eight, nine) and multiple interceptions (two, two) while starting all 32 contests.

Finished the 2020 regular season ranked No. 1 on the team in both tackles (83) and solo tackles (65), tied for No. 2 and tied a career high in INTs (two), and ranked No. 3 on the team and set a career high in passes defensed (nine) while also posting career highs in sacks (two) and QB hits (three).

Named an alternate for the Pro Bowl in 2019 after starting all 16 games and finishing No. 3 on the team with 87 tackles (64).

solo) in his first season with the Packers

- Short in this first beason with 161 ackers.
  Played in 60 games with 56 starts for the Chicago Bears over four seasons (2015-18), recording 305 tackles (244 solo), 17 passes defensed, three interceptions, three forced fumbles, three fumble recoveries, 13 tackles for a loss, two sacks and six tackles on special teams. The Bears finished in the top 10 in the NFL in points allowed in each of his final two seasons (No. 1 in 2018 and No. 9 in 2017)
- Named to PFWA's All-Rookie team in 2015 after he became the first Bears rookie to lead the team in tackles (based on coaches' review) since LB Brian Urlacher in 2000.
- In 49 career games (38 starts) at Penn State, notched 149 tackles, seven interceptions, 19 pass breakups, three sacks and nine tackles for a loss and earned All-Big Ten honorable mention three times.

2021 SEASON: Has started all five contests and ranks No. 2 on the team with 37 tackles and is tied for No. 1 on the team with 30 solo tackles. Also has an interception and a pass defensed. At New Orleans (Sept. 12): Started and set team highs in defensive snaps played (60) and total tackles (nine) while tying for the team lead in solo tackles (seven)...Vs. Detroit (Sept. 20): Finished No. 2 on the team with a season-high 10 tackles (nine solo) while playing all 57 defensive snaps. It was the fifth 10-plus tackle game of his career and second as a Packer...At San Francisco (Sept. 26): One of five GB defenders to play all 70 snaps on defense and tied for No. 3 on the team with five tackles (all solo)...Vs. Pittsburgh (Oct. 3): One of four GB defenders to play on all 60 snaps, posting five tackles (three solo)...At Cincinnati (Oct. 10): Tied for the team lead with eight tackles (six solo) while also recording a pass defensed and intercentia. OR los Burguerou on the first days of the bird and are as ideas believed to the place the behalf at their or 13 red line. intercepting QB Joe Burrow on the first drive of the third quarter on a deep ball to give the Packers the ball at their own 18-yard line. Green Bay's ensuing drive resulted in a 44-yard field goal by Mason Crosby to extend the lead to 19-14.

#### **REGULAR-SEASON COMPARISON: DEFENSIVE - CHICAGO BEARS**

			1	TACKLES								N	AISC	
DATE OPP	W/L	GP/GS	TOT	SOLO	ASST	SACK	YDS.	INT	TFL	PD	QBH	TD	FF	FR
9/5/19 GB @ CHI	W	S	5	3	2	0.0	0.0	1	0	1	0	0	0	0
12/15/19 GB vs. CHI	W	S	3	3	0	0.0	0.0	0	1	0	0	0	0	0
11/29/20 GB vs. CHI	W	S	7	6	1	0.0	0.0	0	0	0	0	0	0	0
1/3/21 GB @ CHI	W	S	9	6	3	0.0	0.0	1	0	1	0	0	0	0
TOTALS	4/0	4/4	24	18	6	0.0	0.0	2	1	2	0	0	0	0

# ADRIAN AMOS' NFL REGULAR-SEASON DEFENSIVE STATISTICS

						TA	CKLES	3			IN	TERC	EPT	101	IS							ST		ı	MIS	SC
YEAR	TEAM	GP	GS	TK	S	A TFL	YDS	SK	YDS	QBH	NO	YDS	LG	TD	PD	FF	FR	TD	YDS	TK	S	ΑI	FF	FR	S	Α
2015	Bears	16	16 1	108	78 3	30 2	8	1.0	7.0	1	0	0	0	0	2	0	0	0	0	0	0	0	0	0	0	0
2016	Bears	15	14	60	50 1	10 3	8	0.0	0.0	0	0	0	0	0	4	1	1	0	21	3	3	0	0	0	0	0
2017	Bears	13	10	66	59	7 6	11	0.0	0.0	0	1	90	90t	1	3	2	1	0	4	2	2	0	0	0	0	0
2018	Bears	16	16	71	57 1	14 2	4	1.0	2.0	1	2	27	26	0	8	0	1	0	15	1	1	0	0	0	0	0
2019	Packers	16	16	87	64 2	23 6	8	1.0	4.0	1	2	12	9	0	8	0	0	0	0	3	3	0	0	0	0	0
2020	Packers	16	16	83	35 1	18 4	17	2.0	12.0	3	2	47	24	0	9	0	1	0	0	0	0	0	0	0	0	0
2021	Packers	5	5	37	30	7 (	0	0.0	0.0	0	1	0	0	0	1	0	0	0	0	0	0	0	0	0	0	0
NFL TO	OTALS	97	93 5	512 4	03 10	19 23	56	5.0	25.0	6	8	176	90t	1	35	3	4	0	40	9	9	0	0	0	0	0

## **ADRIAN AMOS' NFL POSTSEASON DEFENSIVE STATISTICS**

							_	ACKL	EC			IN	TED	140	TION	10							ST			N/III	20
				_	_	_		AUNL				111	Ent	H	IUN	10	_	_	_		_		١٥			VIID	96
YEAR	TEAM	GP	GS	TK	S	A	TFL	YDS	SK	YDS	QBH	NO	YDS	LG	TD	PD	FF	FR	TD	YDS	TK	S	A	FF	FR	S	Α
2018	Bears	1	1	6	5	1	0	0	0.0	0.0	0	1	0	0	0	2	0	0	0	0	0	0	0	0	0	0	0
2019	Packers	2	2	6	3	3	0	0	0.0	0.0	0	0	0	0	0	1	0	0	0	0	0	0	0	0	0	0	0
2020	Packers	2	2	8	6	2	0	0	0.0	0.0	0	1	0	0	0	1	0	0	0	0	0	0	0	0	0	0	0
NFL T	OTALS	5	5	20	14	6	0	0	0.0	0.0	0	2	0	0	0	4	0	0	0	0	0	0	0	0	0	0	0

#### SINGLE-GAME HIGHS: DEFENSIVE

11 at Minnesota Vikings, Dec 31, 2017 Fumble Recoveries 1 at Houston Texans, Oct 25, 2020 11 vs. Detroit Lions, Oct 02, 2016 1 vs. Detroit Lions, Nov 11, 2018

...1 more at 11. ...2 more at 1. 1.0 vs. Carolina Panthers, Dec 19, 2020

Tackles For Loss 2 vs. Minnesota Vikings, Sep 15, 2019 1.0 at Houston Texans, Oct 25, 2020 2 at Minnesota Vikings, Dec 31, 2017

..1 more at 2.

...3 more at 1.0.
3 vs. Carolina Panthers, Dec 19, 2020
2 vs. Washington Football Team, Dec 08, 2019 Passes Defensed Intercentions 1 at Cincinnati Bengals, Oct 10, 2021 1 at Chicago Bears, Jan 03, 2021

...3 more at 2. ...6 more at 1.

Forced Fumbles 1 at Philadelphia Eagles, Nov 26, 2017 Interception Return Yards 90 at Baltimore Ravens, Oct 15, 2017 26 vs. Minnesota Vikings, Nov 18, 2018

1 at New Orleans Saints, Oct 29, 2017

...1 more at 1.

NFL debut/first start: vs. Green Bay, 9/13/15 First NFL interception: at Baltimore, 10/15/17 (J.Flacco) First NFL sack: vs. Denver, 11/22/15 (B.Osweiler) Touchdowns: at Baltimore, 10/15/17, 90-yard INT return (J.Flacco)

Sacks

CAREER TRANSACTIONS
2015 - Selected by Chicago Bears in the fifth round (142nd overall) of '15 NFL Draft, May 2...Signed first contract, May 8.
2019 - Signed by Green Bay Packers as unrestricted free agent, March 14.

OPPONENT	P/S									
at Saints	S	9	7 :	2 0.0	0.0	0	0	0	0	0
Lions	S	10	9	1 0.0	0.0	0	0	0	0	0
at 49ers	S	5	5	0.0	0.0	0	0	0	0	0
Steelers	S	5	3 :	2 0.0	0.0	0	0	0	0	0
at Bengals	S	8	6	2 0.0	0.0	1	1	0	0	0
TALS	5-5	37	30	70.0	0.0	1	1	0	0	0
	at Saints Lions at 49ers Steelers at Bengals	at Saints S Lions S at 49ers S Steelers S at Bengals S	at Saints S 9 Lions S 10 at 49ers S 5 Steelers S 5 at Bengals S 8	at Saints S 9 7 ions S 10 9 at 49ers S 5 5 Steelers S 5 3 at Bengals S 8 6	at Saints S 9 7 2 0.0 ions S 10 9 1 0.0 at 49ers S 5 5 0 0.0 Steelers S 5 3 2 0.0 at Bengals S 8 6 2 0.0	at Saints S 9 7 2 0.0 0.0 cions S 10 9 1 0.0 0.0 cions S 5 5 0 0.0 0.0 citeelers S 5 3 2 0.0 0.0 at Bengals S 8 6 2 0.0 0.0	at Saints S 9 7 2 0.0 0.0 0 0 1.0 0 1.0 0 1 0 0 0 0 0 0 0	at Saints S 9 7 2 0.0 0.0 0 0 0 0 0 0 0 0 0 0 0 0 0 0 0	at Saints S 9 7 2 0.0 0.0 0 0 0 0 i.ions S 10 91 0.0 0.0 0 0 0 0 0 0 1 4 49ers S 5 5 0 0.0 0.0 0 0 0 0 0 0 0 0 0 0 0 0 0	at Saints S 9 7 2 0.0 0.0 0 0 0 0 0 0 0 0 0 0 0 0 0 0 0

Ht: 6-2 | Wt: 229 | Born: April 2, 1998 | NFL Games Played/Started: 17/13 | Acquired: FA-20

- Played in 13 games with 10 starts as a rookie in 2020, leading NFL undrafted rookies with 78 tackles (47 solo) and five tackles for a loss. Also started both of the team's playoff games, leading the Packers with 13 tackles (eight solo).

  Became just the third undrafted player since 2000 to record 75-plus tackles as a rookie (Paul Worrilow and Joplo Bartu, 2013). Played in 43 games with 31 starts in his four seasons at UCLA, recording 212 tackles (139 solo), 21 tackles for a loss, five sacks, a forced fumble, two interceptions and 15 passes defensed.

- Was presented the Kenneth S. Washington Most Outstanding Senior Award at UCLA's team banquet following the 2019 season.
- Attended Liberty High School in Bakersfield, Calif., where he was a teammate of Packers QB Jordan Love. Was named to the PrepStar Dream Team and was selected to the Tacoma News-Tribune's Western 100 as a senior.

2021 SEASON: Has started three of the four games he has appeared in at ILB, logging 21 tackles (15 solo), a sack and one fumble 2021 SEASON: Has started three of the four games he has appeared in at ILB, logging 21 tackles (15 solo), a sack and one fumble recovery... At New Orleans (Sept. 12): Started and finished with eight tackles (seven solo) which was the third-highest total for his career and was good for second on the team behind S Adrian Amos' nine tackles... Vs. Detroit (Sept. 20): Started and recorded four solo tackles and recovered a fumbled snap from Lions QB Jared Goff late in the third quarter, which set the Green Bay offense up at the DET 23 yard-line and led to a Packers TD to extend the lead...Al San Francisco (Sept. 26): Made three tackles (one solo) before exiting the game with a concussion in the second quarter...Vs. Pittsburgh (Oct. 3): Inactive (concussion)...At Cincinnati (Oct. 10): Returned from his one-game absence and played on 23 snaps. Logged his first sack of the season, taking down QB Joe Burrow for a loss of 8 yards in the first quarter. Finished with six tackles (three solo), a sack and a QB hit.

## **REGULAR-SEASON COMPARISON: DEFENSIVE - CHICAGO BEARS**

			1	TACKLES									VIISC	
DATE OPP	W/L	GP/GS	TOT	SOLO	ASST	SACK	YDS.	INT	TFL	PD	QBH	TD	FF	FR
1/3/21 GB @ CHI	W	S	14	8	6	0.0	0.0	0	1	0	0	0	0	0
TOTALS	1/0	1/1	14	8	6	0.0	0.0	0	1	0	0	0	0	0

KRY	S BARNI	ES' NFL R	EGUL	.AF	₹-\$	E/	450	N D	EF	ENS	IVE:	ST	ATIS	H	CS												
							T/	CKLI	ES			IN	TERC	EPT	ION	IS							<b>S</b> T			MIS	SC
YEAR	TEAM	GP	GS	TK	S	Α	TFL	YDS	SK	YDS	QBH	NO	YDS	LG	TD	PD	FF	FR	TD	YDS	ΤK	S	Α	FF	FR	S	Α
2020	Packers	13	10	78	47	31	5	15	1.0	5.0	1	0	0	0	0	0	1	0	0	0	2	2	0	0	0	0	0
2021	Packers	4	3	21	15	6	1	8	1.0	8.0	1	0	0	0	0	0	0	1	0	0	0	0	0	0	0	0	0
NFL T	OTALS	17	13	99	62	37	6	23	2.0	13.0	2	0	0	0	0	0	1	1	0	0	2	2	0	0	0	0	0

KRY:	S BARNE	S' NFL PO	STS	E/	45	ON	N D	EFE	NS	IVE	STA	TIS	TIC	S													
							T	ACKL	.ES			IN	TERC	EPT	ION	S							ST			MI	SC
YEAR	TEAM	GP	GS	ΤK	S	A T	ΓFL	YDS	SK	YDS	QBH	NO	YDS	LG	TD	PD	FF	FR	TD	YDS	TK	S	Α	FF	FR	S	Α
2020	Packers	2	2	13	8	5	0	0	0.0	0.0	0	0	0	0	0	1	0	0	0	0	0	0	0	0	0	0	0
NFL TO	OTALS	2	2	13	8	5	0	0	0.0	0.0	0	0	0	0	0	1	0	0	0	0	0	0	0	0	0	0	0

#### SINGLE-GAME HIGHS: DEFENSIVE

Total Tackles 14 at Chicago Bears, Jan 03, 2021 10 at Tampa Bay Buccaneers, Oct 18, 2020 1.0 at Houston Texans, Oct 25, 2020 Forced Fumbles 1 vs. Carolina Panthers, Dec 19, 2020

**Fumble Recoveries** 1 vs. Detroit Lions, Sep 20, 2021 Tackles For Loss 2 at Minnesota Vikings, Sep 13, 2020 1 at Chicago Bears, Jan 03, 2021

...2 more at 1.

Special Teams Tackles 1 at New Orleans Saints, Sep 27, 2020

1 at Minnesota Vikings, Sep 13, 2020

NFL debut/first start: at Minnesota, 9/13/20 First NFL sack: at Houston, 10/25/20 (D.Watson)

<u>CAREER TRANSACTIONS</u>
2020 - Signed by Green Bay Packers as undrafted free agent, April 30...Signed by Packers to practice squad, Sept. 6...Signed from practice squad to active roster, Sept. 12...Placed on reserve/COVID-19 list, Nov. 6...Activated from reserve/COVID-19 list, Dec. 2.

OPPONENT	P/S	TK	S	A SK	YDS	INT	PD	FF	FR	TD
at Saints	S	8	7	1 0.0	0.0	0	0	0	0	0
Lions	S	4	4	0.00	0.0	0	0	0	1	0
at 49ers	S	3	1	2 0.0	0.0	0	0	0	0	0
Steelers				ON I	NAC'	TIVE	LIS	ŠΤ		
at Bengals	P	6	3	3 1.0	8.0	0	0	0	0	0
TALS	4-3	21	15	61.0	8.0	0	0	0	1	0
	at Saints Lions at 49ers Steelers at Bengals	at Saints S Lions S at 49ers S Steelers at Bengals P	at Saints S 8 Lions S 4 at 49ers S 3 Steelers at Bengals P 6	at Saints S 8 7 Lions S 4 4 at 49ers S 3 1 Steelers at Bengals P 6 3	at Saints S 8 7 1 0.0 Lions S 4 4 0 0.0 at 49ers S 3 1 2 0.0 ON 1 at Bengals P 6 3 3 1.0	at Saints S 8 7 1 0.0 0.0 Lions S 4 4 0 0.0 0.0 3 1 2 0.0 0.0 Steelers ON INAC at Bengals P 6 3 3 1.0 8.0	at Saints S 8 7 1 0.0 0.0 0 Lions S 4 4 0 0.0 0.0 0 4 4 9ers S 3 1 2 0.0 0.0 0 Steelers ON INACTIVE at Bengals P 6 3 3 1.0 8.0 0	at Saints S 8 71 0.0 0.0 0 0 0 1	at Saints S 8 7 1 0.0 0.0 0 0 0 0 1 0 0 0 1 0 0 0 0 0 0	at Saints S 8 7 1 0 .0 0 .0 0 0 0 0 0 1 Lions S 4 4 0 0 .0 0 0 0 0 0 1 at 49ers S 3 1 2 0 .0 0 .0 0 0 0 0 0 0 0 0 0 0 0 0 0 0

Ht: 6-0 | Wt: 204 | Born: January 3, 1997 | NFL Games Played/Started: 13/0 | Acquired: FA-20

- Appeared in eight regular-season games and both postseason contests as a rookie. Finished the regular season ranked No. 5 on the team with five special teams tackles and led the team with four special teams tackles in the playoffs
- Played in 52 games with 24 starts in four seasons (2016-19) at Baylor and registered 119 tackles (77 solo), four tackles for a loss, two sacks, two forced fumbles and eight passes defensed for his career
- Started all 14 contests as a senior in 2019, finishing with a career-high 62 tackles (40 solo), a tackle for a loss, a forced fumble, an INT and six passes defensed.
- Earned Class 4A all-state honorable mention at CB as a senior in 2014 at Woodlawn High School (Shreveport, La.). Earned first-team all-district recognition at CB and second-team honors at WR as a senior.

2021 SEASON: Has appeared in all five games and has recorded a team-high five special teams tackles...At New Orleans (Sept. 12): Appeared on a career-high 14 defensive snaps and also 19 plays on special teams...Vs. Detroit (Sept. 20): Logged 16 snaps on special teams and recorded a tackle...At San Francisco (Sept. 26): Played on 13 defensive snaps, recording one tackle (assist). Also logged two tackles on special teams...Vs. Pittsuurgh (Oct. 3): Played on 16 defensive snaps and 16 on special teams....At Cincinnati (Oct. 10): Played on 19 defensive snaps, recording one tackle (assist). Also played on 22 special teams snaps, posting two tackles (both assists)

#### HENRY BLACK'S NFL REGULAR-SEASON DEFENSIVE STATISTICS YEAR TEAM GP GS TK S A TFL YDS SK YDS QBH NO YDS LG TD PD FF FR TD YDS TK S A FF FR 3 3 0 0 0.0 0.0 N 0 0 0 0 0 1 0 0 n 5 3 2 0 0 0 2020 Packers 8 0 2 0 2 0 0 0 0 0 5 3 2 0 0 0 0 2021 Packers 5 0.0 0.0 0 0 0 0 0 0 **NFL TOTALS** 13 5 3 2 0 0.0 0.0 0 0 0 0 0 0 1 0 0 0 10 6 4 0 0 0

HEN	RY BLAC	K'S NFL	POS	TS	EΑ	S	ON	DEF	EN	SIVI	E ST	'ΑΤ	ISTI	CS													
							ī	ACKL	.ES			IN	TERO	EPT	TION	S							ST			MI	SC
YEAR	TEAM	GP	GS	TK	S	Α	TFL	YDS	SK	YDS	QBH	NO	YDS	LG	TD	PD	FF	FR	TD	YDS	TK	S	Α	FF	FR	S	A
2020	Packers	2	0	0	0	0	0	0	0.0	0.0	0	0	0	0	0	0	0	0	0	0	4	2	2	0	0	0	0
NFL TO	OTALS	2	0	0	0	0	0	0	0.0	0.0	0	0	0	0	0	0	0	0	0	0	4	2	2	0	0	0	0

NFL Debut: at Houston, 10/25/21

CAREER TRANSACTIONS
2020 - Signed by Green Bay Packers as undrafted free agent, April 30...Released by Packers Sept. 5...Signed by Packers to practice squad, Sept. 6...Elevated from practice squad to active roster for gameday, Oct. 24...Elevated from practice squad to active roster for gameday, Oct. 31...Elevated from practice squad to active roster for gameday as a COVID-19 replacement, Nov. 5...Elevated from practice squad to active roster for gameday hove. Signed from practice squad to active roster, Dec. 8.

#### 2021 GXG REGIII AR SEASON (PACKERS)

DATE	OPPONENT	P/S	TK S A	SK	YDS	INT	PD	FF	FR	TD
09/12	at Saints	Р	000	0.0	0.0	0	0	0	0	0
09/20	Lions	P	000	0.0	0.0	0	0	0	0	0
09/26	at 49ers	Р	101	0.0	0.0	0	0	0	0	0
10/03	Steelers	P	000	0.0	0.0	0	0	0	0	0
10/10	at Bengals	Р	101	0.0	0.0	0	0	0	0	0
2021 T	OTALS	5-0	202	0.0	0.0	0	0	0	0	0

Ht: 6-0 | Wt: 217 | Born: September 13, 1996 | NFL Games Played/Started: 45/0 | Acquired: T-21 (via LAR)

Has played in 45 career games with the Buffalo Bills (40 games) and the Green Bay Packers. For his career, has a 44.8 avg, on 181 punts with 80 punts inside the 20 yard-line. In 2020, led the NFL in gross yards per punt (50.8), which was tied for fourth-best mark in league history. Posted a career-long 72-yard punt in 2020 against the Los Angeles Rams, which was tied for the longest punt in the NFL last

2021 SEASON: Has played in all five games and has punted 15 times for 685 yards (45.5 gross avg., 41.5 net avg.) with six punts downed inside the 20...Al New Orleans (Sept. 12): In his Packers debut, punted four times for 176 yards (44.0 gross avg., 40.8 net avg.), including a long of 59 and one punt inside the 20...Vs. Detroit (Sept. 20): Punted three times for 140 yards (46.7 avg.) with a long of 56 and two inside the 20...Al San Francisco (Sept. 26): Punted three times for 164 yards (54.7 gross avg., 47.0 net avg.), including a season-long punt of 63 yards...Vs. Pittsburgh (Oct. 3): Punted three times for 138 yards (46.0 gross avg., 41.3 net avg.), including a long of 57 and one punt downed inside the 20...Al Cincinnati (Oct. 10): Punted twice for 67 yards (33.5 gross avg., 32.5 net avg.) with one pinned inside the 20.

COR	EY BOJO	RQUE	Z'S NF	L REGUI	LAR-SE	SON P	UNTING	STATIS	TICS				
						OPP.		NET					
DATE	TEAM	GP	NO.	YDS.	AVG.	RET.	YDS.	YDS.	AVG.	TB	IN20	LG	BK
2018	Bills	8	46	2,028	44.1	20	137	1,811	38.5	4	22	60	1
2019	Bills	16	79	3,313	41.9	18	157	3,016	37.7	7	34	67	1
2020	Bills	16	41	2,082	50.8	16	138	1,804	44.0	7	18	72	0
2021	Packers	5	15	685	45.7	6	62	623	41.5	0	6	63	0
NFL T	OTALS	45	181	8.108	44.8	60	494	7.254	39.6	18	80	72	2

COR	EY BOJ	ORQUE	Z'S NF	L POSTS	SEASON	PUNTI	NG STA	ATISTICS	;				
DATE	TEAM	GP	NO.	YDS.	AVG.	OPP. Ret.	YDS.	NET YDS.	AVG.	ТВ	IN20	LG	ВК
2019	Bills	1	4	179	44.8	1	11	148	37.0	1	1	56	0
2020	Bills	3	11	483	43.9	2	14	449	40.8	1	5	58	0
NFL T	OTALS	4	15	662	44.1	3	25	597	39.8	2	6	58	0

#### SINGLE-GAME HIGHS: PUNTER

Punts	8 at Green Bay Packers, Sep 30, 2018 8 at Baltimore Rayens, Sep 09, 2018	Longest Punts	72 vs. Los Angeles Rams, Sep 27, 2020 71 at Tennessee Titans, Oct 13, 2020
Gross Punting Yards	397 at Baltimore Ravens, Sep 09, 2018 348 at Green Bay Packers, Sep 30, 2018	Inside the 20	5 at Minnesota Vikings, Sep 23, 2018 4 vs. Kansas City Chiefs, Oct 19, 2020
Gross Punting Avg	68.0 at San Francisco 49ers, Dec 07, 2020		3 more at 4.
	64.0 at Tennessee Titans, Oct 13, 2020	Pass Attempts	1 vs. Tennessee Titans, Oct 07, 2018
Net Punting Yards	343 at Baltimore Ravens, Sep 09, 2018	Rush Attempts	1 at Baltimore Ravens, Sep 09, 2018
	328 at Green Bay Packers, Sep 30, 2018	Special Teams Tackles	1 at Tennessee Titans, Oct 13, 2020
Net Punting Avg	63.0 at Denver Broncos, Dec 19, 2020		
	58.0 vs. Los Angeles Rams, Sep 27, 2020		

SINGLE-GAME	HIGHS - POSTSEASON: PUNTER		
Punts	4 vs. Baltimore Ravens, Jan 16, 2021	Net Punting Avg	49.3 at Kansas City Chiefs, Jan 24, 2021
	4 vs. Indianapolis Colts, Jan 09, 2021		43.5 vs. Indianapolis Colts, Jan 09, 2021
	1 more at 4.	Longest Punts	58 vs. Indianapolis Colts, Jan 09, 2021
Gross Punting Yards	188 vs. Indianapolis Colts, Jan 09, 2021		56 at Kansas City Chiefs, Jan 24, 2021
	179 at Houston Texans, Jan 04, 2020		1 more at 56.
Gross Punting Avg	49.3 at Kansas City Chiefs, Jan 24, 2021	Inside the 20	2 at Kansas City Chiefs, Jan 24, 2021
	47.0 vs. Indianapolis Colts, Jan 09, 2021		2 vs. Baltimore Ravens, Jan 16, 2021
Net Punting Yards	174 vs. Indianapolis Colts, Jan 09, 2021	Pass Attempts	1 at Houston Texans, Jan 04, 2020
	148 at Kansas City Chiefs, Jan 24, 2021		
	1 more at 148.		

						OPP.		NET					
DATE	OPPONENT		NO.	YDS.	AVG.	RET.	YDS.	YDS.	AVG	TB	IN20	LG	BK
09/12	at Saints	Р	4	176	44.0	1	13	163	40.8	0	1	59	0
09/20	Lions	Р	3	140	46.7	1	10	130	43.3	0	2	56	0
09/26	at 49ers	Р	3	164	54.7	2	23	141	47.0	0	1	63	0
10/03	Steelers	Р	3	138	46.0	1	14	124	41.3	0	1	57	0
10/10	at Bengals	Р	2	67	33.5	1	2	65	32.5	0	1	36	0
2021	TOTALS	5	15	685	45.7	6	62	623	41.5	0	6	63	0

Ht: 6-3 | Wt: 241 | Born: May 21, 1994 | NFL Games Played/Started: 53/0 | Acquired: D7b-18

- » Has handled snapping duties in all 53 regular-season games in his three-plus seasons (2018-21) while also appearing in four playoff contests.
- Recorded one special teams tackle in each of his first three seasons (2018-20).
- Played in 41 career games for Mississippi State, serving as the primary long snapper since Week 2 of the 2015 season. The Bulldogs went to a bowl game all six seasons he was at MSU.
   Participated in the 2018 East-West Shrine Game.
- » Entered college as a tight end, but suffered two knee injuries in his first two years and moved to long snapper.

2021 SEASON: Has handled the snapping duties on all FG and XP attempts this season...At New Orleans (Sept. 12): Handled all snapping duties, including K Mason Crosby's 39-yard FG...Vs. Detroit (Sept. 20): Delivered snaps on all five of Crosby's XP makes...At San Francisco (Sept. 26): Handled all snapping duties, including Crosby's game-winning 51-yard FG as time expired...Vs. Pittsburgh (Oct. 3): Handled all snapping duties...At Cincinnati (Oct. 10): Handled all snapping duties, including Crosby's game-winning 49-yard FG in OT.

HUN	TER BRA	ADLEY'S NE	LF	RE	Gl	JL	AR-	SEA	150	N D	EFEI	NSI	VE S	ST/	ATI	ST	ICS	5									
							T	ACKL	.ES			IN	TERC	EPT	ION	S							ST			MI	SC
YEAR	TEAM	GP	GS	ΤK	S	Α	TFL	YDS	SK	YDS	QBH	NO	YDS	LG	TD	PD	FF	FR	TD	YDS	TK	S	Α	FF I	FR	S	Α
2018	Packers	16	0	0	0	0	0	0	0.0	0.0	0	0	0	0	0	0	0	0	0	0	1	1	0	0	0	0	0
2019	Packers	16	0	0	0	0	0	0	0.0	0.0	0	0	0	0	0	0	0	0	0	0	1	0	1	0	0	0	0
2020	Packers	16	0	0	0	0	0	0	0.0	0.0	0	0	0	0	0	0	0	0	0	0	1	0	1	0	0	0	0
2021	Packers	5	0	0	0	0	0	0	0.0	0.0	0	0	0	0	0	0	0	0	0	0	0	0	0	0	0	0	0
NFL TO	OTALS	53	0	0	0	0	0	0	0.0	0.0	0	0	0	0	0	0	0	0	0	0	3	1	2	0	0	0	0

HUN	HUNTER BRADLEY'S NFL POSTSEASON DEFENSIVE STATISTICS																										
							T	ACKL	ES.			IN	TERC	EPT	TION	IS							ST			MI	SC
YEAR	TEAM	GP (	GS T	K	S	Α	TFL	YDS	SK	YDS	QBH	NO	YDS	LG	TD	PD	FF	FR	TD	YDS	TK	S	Α	FF	FR	S	Α
2019	Packers	2	0	0	0	0	0	0	0.0	0.0	0	0	0	0	0	0	0	0	0	0	0	0	0	0	0	0	0
2020	Packers	2	0	0	0	0	0	0	0.0	0.0	0	0	0	0	0	0	0	0	0	0	0	0	0	0	0	0	0
NFL TO	OTALS	4	0	0	0	0	0	0	0.0	0.0	0	0	0	0	0	0	0	0	0	0	0	0	0	0	0	0	0

NFL debut: vs. Chicago, 9/9/18

CAREER TRANSACTIONS
2018 - Selected by Green Bay Packers as second of three choices in the seventh round (239th overall) of '18 NFL Draft, April 29...Signed first contract, May 4.

DATE	OPPONENT	P/S	TK S A	SK	YDS	INT	ΡĎ	FF	FR	TD
09/12	at Saints	Р	000	0.0	0.0	0	0	0	0	0
09/20	Lions	Р	000	0.0	0.0	0	0	0	0	0
09/26	at 49ers	Р	000	0.0	0.0	0	0	0	0	0
10/03	Steelers	Р	000	0.0	0.0	0	0	0	0	0
10/10	at Bengals	Р	000	0.0	0.0	0	0	0	0	0
2021 T	OTALS	5-0	000	0.0	0.0	U	0	0	0	0

Ht: 6-3 | Wt: 233 | Born: March 21, 1995 | NFL Games Played/Started: 47/5 | Acquired: D3-18

#### AT A GLANCE

>> Has played in 47 games with four starts in his three-plus (2018-21) while also appearing in four playoff contests. Has posted 25 tackles on special teams in his first three seasons, the most on the team from 2018-2

In 2020, finished No. 2 on the team and set a career high (2018) with 10 special teams tackles during the regular season. Ranked No. 2 on the team in the postseason with three tackles on special teams.

Tied for No. 4 on the team in special teams tackles for the 2019 regular season (five), led the team in the 2019 postseason three) and ranked No. 2 on the team with eight tackles on special teams as a rookie in 2018

Played in 45 games with 40 starts in four seasons with the Commodores and registered 237 tackles (136 solo), 151/2 tackles for a loss, 4½ sacks, five interceptions, 27 passes defensed, two forced fumbles and three fumble recoveries. Played various positions throughout his collegiate career: inside linebacker in 2017, linebacker/safety hybrid in 2016, free safety in 2015 and safety in 2014.

Was a candidate for the Senior CLASS Award in 2017, a finalist for the Wooden Citizenship Cup in 2017 and a member of the Allstate-AFCA Good Works Team in 2016, which honored 12 Division I-A football players from across the country for their commitment to community service. Also served as president of the Vanderbilt Student-Athlete Advisory Committee in 2016-17.

2021 SEASON: Has started one game and has played in all five games this season, recording 11 tackles (six solo), a half-sack and three tackles on special teams...At New Orleans (Sept. 12): Appeared on seven defensive snaps and played 21 special teams snaps and logged one tackle... Vs. Detroit (Sept. 20): Played on 18 special teams snaps, logging a tackle...At San Francisco (Sept. 26): Was credited with a spilt sack of QB Jimmy Garoppolo with teammate Rashan Gary for a loss of 4 yards in the fourth quarter to force a third-and-long, marking his first career sack...Vs. Pittsburgh (Oct. 3): Played on 36 defensive snaps and logged a career-high six tackles (three solo), including a tackle for loss...At Cincinnati (Oct. 10): Started and played on 18 defensive snaps, recording two tackles (one solo) and a QB hit.

#### REGULAR-SEASON COMPARISON: DEFENSIVE - CHICAGO BEARS

OREN BURKS' NEL REGULAR-SEASON DEFENSIVE STATISTICS

			1	<b>TACKLES</b>								N	MISC	
DATE OPP	W/L	GP/GS	TOT	SOLO	ASST	SACK	YDS.	INT	TFL	PD	QBH	TD	FF	FR
11/29/20 GB vs. CHI	W	Р	1	1	0	0.0	0.0	0	0	0	0	0	0	0
TOTALS	1/0	1/0	1	1	0	0.0	0.0	0	0	0	0	0	0	0

- 1	O. C.	· Doitito		O EARL O				•							
					T.	ACKLES	S		INTER	:FPT	TION	S			
								-		_		_			
	VEVB	TEAM	CD	CCITKI C	I VITEI	IVNC	CK ADG	INRHII	MUINUG		TD	DN	EELE	DITE	IVI

YEAR	TEAM	GP	GS 1	K	S	Α	TFL	YDS	SK	YDS	QBH	NO	YDS	LG	TD	PD	FF	FR	TD	YDS	TK	S	Α	FF	FR	S	Α
2018	Packers	14	4	16	13	3	0	0	0.0	0.0	0	0	0	0	0	0	0	0	0	0	8	6	2	0	0	0	0
2019	Packers	12	0	8	4	4	0	0	0.0	0.0	0	0	0	0	0	0	0	0	0	0	5	4	1	0	0	0	0
2020	Packers	16	0 -	11	8	3	1	1	0.0	0.0	0	0	0	0	0	0	1	0	0	0	10	6	4	1	0	0	0
2021	Packers	5	1 '	11	6	5	1	0	0.5	2.0	2	0	0	0	0	0	0	0	0	0	3	2	1	0	0	0	0
NFL T	OTALS	47	5	16	31	15	2	1	0.5	2.0	2	0	0	0	0	0	1	0	0	0	26	18	8	1	0	0	0

## OREN BURKS' NFL POSTSEASON DEFENSIVE STATISTICS

	TACKL Year team											IN	TERC	EPT	ION	IS							<b>S</b> 1			MI	SC
YEAR	TEAM	GP	GS	TK	S	Α	TFL	YDS	SK	YDS	QBH	NO	YDS	LG	TD	PD	FF	FR	TD	YDS	ΤK	S	Α	FF	FR	S	Α
2019	Packers	2	0	3	0	3	0	0	0.0	0.0	0	0	0	0	0	0	0	0	0	0	3	2	1	0	0	0	0
2020	Packers	2	0	0	0	0	0	0	0.0	0.0	0	0	0	0	0	0	0	0	0	0	3	2	1	0	0	0	0
NFL T	OTALS	4	0	3	0	3	0	0	0.0	0.0	0	0	0	0	0	0	0	0	0	0	6	4	2	0	0	0	0

Tackles For Loss

#### SINGLE-GAME HIGHS: DEFENSIVE

6 vs. Pittsburgh Steelers, Oct 03, 2021 Total Tackles 5 at San Francisco 49ers, Nov 05, 2020 Sacks 0.5 at San Francisco 49ers, Sep 26, 2021 Forced Fumbles 1 at Houston Texans, Oct 25, 2020

1 vs. Pittsburgh Steelers, Oct 03, 2021 1 at San Francisco 49ers, Nov 05, 2020 **Special Teams Tackles** 2 vs. Detroit Lions, Sep 20, 2021 2 at Indianapolis Colts, Nov 22, 2020

4 more at 2.

Special Teams Forced Fumbles 1 at New Orleans Saints, Sep 27, 2020

NFL debut: at Washington, 9/23/18 First NFL start: at Detroit, 10/7/18

CAREER TRANSACTIONS
2018 - Selected by Green Bay Packers in the third round (88th overall) of '18 NFL Draft, April 27...Signed first contract, May 17.

	OVO HEO		2014	1	1011		•,				
DATE	OPPONENT	P/S	TK S A	SK	YDS	INT	ΡĎ	FF	FR	TD	
09/12	at Saints	Р	110	0.0	0.0	0	0	0	0	0	
09/20	Lions	P	000	0.0	0.0	0	0	0	0	0	
09/26	at 49ers	P	211	0.5	2.0	0	0	0	0	0	
10/03	Steelers	P	633	0.0	0.0	0	0	0	0	0	
10/10	at Bengals	S	211	0.0	0.0	0	0	0	0	0	
2021 T	OTALS	5-1	1165	0.5	2.0	0	0	0	0	0	

Ht: 6-3 | Wt: 232 | Born: July 1, 1993 | NFL Games Played/Started: 80/75 | Acquired: UFA-21

First name pronounced "duh-VONN-dray

- Started all 16 games and totaled 99 tackles, a career-high seven tackles for loss, a career-high-tying 2.0 sacks, six passes defensed and one forced fumble for the Cardinals in his lone season with the team in 2020.
- derensed and one forced utmole for the Cardinals in this folione season with the team in 2020.

  Spent his first four seasons with Atlanta, playing in 59 games (54 starts) and had 363 tackles (234 solo), 5.5 sacks, five forced fumbles, three INTs, one fumble recovery and 18 tackles for loss. He also started five postseason games with the Falcons, including helping Atlanta win the NFC Championship and reach Super Bowl LI following the 2016 season.

  In 2019, led the Falcons with a career-high 129 tackles (75 solo) and three forced fumbles to go along with two sacks, two INTs and one fumble recovery while playing all 16 games (15 starts).

  Signed by Green Bay on June 9, 2021.

Originally selected by Atlanta in the fourth round (115th overall) of the 2016 NFL Draft out of the University of Minnesota.

2021 SEASON: Has started all five games at ILB and leads the defense with 47 tackles (30 solo)...Has two INTs, three PDs and one 2021 SEASON: Has started all five games at LLB and leads the defense with 47 tackles (30 solo)... Has two INTs, three PDs and one FR...His 47 tackles are eighth in the NFL among all defenders...He is one of only three LBs in the NFL with multiple INTs this season (Logan Wilson, three; Troy Reader, two)...He is also the first Green Bay LB with multiple INTs in the first five games of the season since Nick Barnett (two) in 2007...His three takeaways in the first five games this season is tied for second most by a Packers' LB only behind John Anderson (four, 1978)...At New Oricans (Sept. 12): Started in his Packer debut, appearing in 56 of 60 snaps and posted six total tackles (five solo)...Vs. Detroit (Sept. 20): Led the Packers defense with a season-high 13 tackles (11 solo), tied for the second most in his career (17 tackles, 9/29/19), and intercepted Llons QB Jarced Goff late in the fourth quarter. It was his fourth career INT, and his first since 2019. Joins Blake Martinez (2017) as the only Packers defenders to record 12-plus tackles and an INT in a game in the last 10 seasons...At San Francisco (Sept. 26): Logged a team-high 11 tackles (five solo) and had a fumble recovery late in the fourth quarter when Garoppolo fumbled, which led to a Packers FG...Vs. Pittsburgh (Oct. 3): Led the defense with nine tackles (five solo), and added one QB hit and a PD...At Cincinnati (Oct. 10): Logged eight tackles (five solo), a tackle for a loss and intercepted Joe Burrow on the first play of overtime, his second interception of the season and the fifth of his career.

REGULAR-SEASON COMPARISON: DEFENSIVE - CHICAGO BEARS

			- 1	TACKLES								I	MISC	
DATE OPP	W/L	GP/GS	TOT	SOLO	ASST	SACK	YDS.	INT	TFL	PD	QBH	TD	FF	FR
9/10/17 ATL @ CHI	W	S	6	4	2	0.0	0.0	0	0	1	1	0	0	0
TOTALS	1/0	1/1	6	4	2	0.0	0.0	0	0	1	1	0	0	0

DE'V	ONDRE C	AMPBELL'	'S N	IFL	RE	GU	LAF	R-SE	AS	ON	DEF	EN	SIV	E S	TA	ΙTΙ	ST	IC	5							
							TAC	KLES				IN	TERC	EPT	101	IS						5	T		MI	SC
YEAR	TEAM	GP	GS	TK	S	Α	TFL	YDS	SK	YDS	QBH	NO	YDS	LG	TD	PD	FF	FR	TD	YDS	ΤK	S	FF	FR	S	Α
2016	Falcons	11	10	48	35	13	5	19	0.0	0.0	0	1	7	7	0	7	1	0	0	0	0	0 0	0	0	0	0
2017	Falcons	16	16	92	61	31	3	17	2.0	15.0	6	0	0	0	0	4	1	0	0	0	0	0 0	0	0	0	0
2018	Falcons	16	13	94	63	31	4	11	1.5	13.5	3	0	0	0	0	0	0	0	0	0	0	0 0	0	0	0	0
2019	Falcons	16	15 1	129	75	54	6	38	2.0	18.0	2	2	-5	0	0	5	3	1	0	0	0	0 0	0	0	0	0
2020	Cardinals	16	16	99	69	30	7	23	2.0	15.0	2	0	0	0	0	3	1	0	0	0	0	0 0	0	0	0	0
2021	Packers	5	5	47	30	17	1	0	0.0	0.0	1	2	15	13	0	3	0	1	0	3	1	1 0	0	0	0	0
NFL TO	OTALS	80	75 5	509	333	176	26	108	7.5	61.5	14	5	17	13	0	22	6	2	0	3	1	1 (	0	0	0	0

<b>DE'V</b>	ONDRE	CAMPBE	LL'S	NF	L F	0	STS	SEAS	108	l DE	FEN	SIV	/E S	TA	TIS	IT	CS										
							T.	ACKL	ES			IN	TERC	EPT	ION	S							<b>\$</b> 1			MI	SC
YEAR	TEAM	GP	GS	TK	S	Α	TFL	YDS	SK	YDS	QBH	NO	YDS	LG	TD	PD	FF	FR	TD	YDS	ΤK	S	Α	FF	FR	S	Α
2016	Falcons	3	3	11	8	3	0	0	0.0	0.0	1	0	0	0	0	0	0	0	0	0	0	0	0	0	0	0	0
2017	Falcons	2	2	8	8	0	2	14	1.0	7.0	2	0	0	0	0	0	0	0	0	0	0	0	0	0	0	0	0
NFL TO	OTALS	5	5	19	16	3	2	14	1.0	7.0	3	0	0	0	0	0	0	0	0	0	0	0	0	0	0	0	0

#### SINGLE-GAME HIGHS: DEFENSIVE

17 vs. Tennessee Titans, Sep 29, 2019

13 vs. Detroit Lions, Sep 20, 2021

...1 more at 13.

1.0 at New England Patriots, Nov 29, 2020 Sacks

1.0 vs. Miami Dolphins, Nov 08, 2020

..5 more at 1.0.

Passes Defensed 3 vs. Arizona Cardinals, Nov 27, 2016 2 vs. Washington Football Team, Sep 20, 2020

...2 more at 2.

Forced Fumbles 2 vs. Tennessee Titans, Sep 29, 2019

1 vs. Philadelphia Eagles, Dec 20, 2020

...3 more at 1.

Fumble Recoveries 1 at San Francisco 49ers, Sep 26, 2021

1 at San Francisco 49ers, Dec 15, 2019

NFL debut: vs. Tampa Bay, 9/11/16 First NFL start: vs. Tampa Bay, 9/11/16 First NFL sack: vs. Green Bay, 9/17/17 (A. Rodgers)

CAREER TRANSACTIONS
2016 - Selected by Atlanta Falcons in the fourth round (115th overall) of '16 NFL Draft, April 30...Signed first contract, May 5. 2020 - Signed as an unrestricted free agent by Arizona Cardinals, April 3. 2021 - Signed by Green Bay Packers, June 9.

Tackles For Loss

Special Teams Tackles

Interceptions

2 at New England Patriots, Nov 29, 2020

1 at Cincinnati Bengals, Oct 10, 2021

1 at San Francisco 49ers, Sep 26, 2021

1 vs. Detroit Lions, Sep 20, 2021

...2 more at 2.

..3 more at 1.

Interception Return Yards 7 vs. Arizona Cardinals, Nov 27, 2016

2 vs. Washington Football Team, Sep 20, 2020

DATE	OPPONENT	P/S	TK	S	A SE	(YDS	INT	PD	FF	FR	TD
09/12	at Saints	S	6	5	1 0.0	0.0	0	0	0	0	0
09/20	Lions	S	13	10	3 0.0	0.0	1	1	0	0	0
09/26	at 49ers	S	11	5	6 0.0	0.0	0	0	0	1	0
10/03	Steelers	S	9	5	4 0.0	0.0	0	1	0	0	0
10/10	at Bengals	S	8	5	3 0.0	0.0	1	1	0	0	0
2021 T	DTALS	5-5	47	30	17 0.0	0.0	2	3	0	1	0

Ht: 6-3 | Wt: 314 | Born: October 4, 1995 | NFL Games Played/Started: 78/64 | Acquired: D1-16

- Started all 13 games he played in last season and led the defensive line with 41 tackles (28 solo). In two postseason contests, posted 11 tackles (six solo), a team-best 2½ sacks (eighth most by a GB player in the postseason since 1982), a team-high two tackles for a loss and tied for the team lead with three QB hits.
- Earned his first trip to the Pro Bowl (injury replacement for Rams DT Aaron Donald) after a 2019 season where he started all
- 16 games, ranked No. 2 on the team with a career-high 89 tackles (52 solo) and tied his career high with six sacks.

  Named a Pro Bowl alternate in 2018 after recording a career-high six sacks (No. 2 on the team) and finishing No. 3 on the
- team with 73 tackles (36 solo) despite missing three games.

  In 2017, started all 15 games he appeared in, leading the Green Bay defensive line in tackles (78) and ranking No. 2 in both sacks (4½) and solo tackles (39).
- Played in all 16 games with two starts as a rookie (2016) and became the youngest player to appear in a season opener for the Packers since Arnie Herber (20 years old) in 1930.

  Earned third-team All-America honors from *The Associated Press* and first-team All-Pacific-12 recognition from the coaches
- and media as a junior in 2015.

2021 SEASON: Has started all five contests and is No. 3 on the team with 23 tackles (11 solo) and has also recorded a sack, three tackles for a loss (most on the team), three QB hits and a fumble recovery...According to Stats Pass, leads the Packers with 12 QB hurries (tied for No. 7 among NFL players listed as DT on Stats Pass)...At New Orleans (Sept. 12): Led the defensive line with 41 snaps played and five total tackles (three solo)...Vs. Detroit (Sept. 20): Finished No. 3 on the team with five tackles (two solo) and a QB hit...At San Francisco (Sept. 26): Played on 62 defensive snaps, No. 1 among defensive lineman and No. 6 on the team. Recorded two tackles (one solo), a sack and a QB hit. With just over five minutes left in the game and the 49ers with the ball at the GB 44-yard line, sacked QB Jimmy Garoppolo for a loss of 10 yards. Garroppolo attempted to throw the ball but threw it backwards and it was recovered by LB De Vondre Campbell and returned to the SF 38-yard line. K Mason Crosby hit a 38-yard field goal on the ensuing drive to give the Packers six-point lead with under three minutes to play... Vs. Pittsburgh (Oct. 3): Finished with four tackles (one solo), a tackle for a loss, a QB hit and recovered a fumble forced by DL Kingsley Keke on QB Ben Roethlisberger that gave GB the ball at the PIT 23-yard line. The ensuing drive resulted in a TD to give the Packers a 14-7 lead in the second quarter...At Cincinnati (Oct. 10). Finished with a geagon-bink pix tackles (three solo) and a tame leading two tackles for a loss. On the Bengals' first drive of the 10): Finished with a season-high six tackles (three solo) and a team-leading two tackles for a loss. On the Bengals' first drive of the game, stopped QB Joe Burrow for no gain on third-and-1 to force a punt. Teamed up with LB Rashan Gary early in the second quarter to stop RB Joe Mixon for a loss of 1 yard on second and 3. With just over seven minutes to play in the fourth quarter, took down RB Samaje Perine for a loss of 1 yard on third-and-1.

### **REGULAR-SEASON COMPARISON: DEFENSIVE - CHICAGO BEARS**

			1	ACKLES								N	IISC	
DATE OPP	W/L	GP/GS	TOT	SOLO	ASST	SACK	YDS.	INT	TFL	PD	QBH	TD	FF	FR
10/20/16 GB vs. CHI	W	Р	4	3	1	0.0	0.0	0	1	0	0	0	0	0
9/28/17 GB vs. CHI	W	S	3	1	2	0.0	0.0	0	0	0	0	0	0	0
11/12/17 GB @ CHI	W	S	3	1	2	0.0	0.0	0	1	0	0	0	0	0
9/9/18 GB vs. CHI	W	S	3	2	1	0.0	0.0	0	0	0	1	0	0	1
9/5/19 GB @ CHI	W	S	8	3	5	0.5	0.0	0	1	0	0	0	0	0
12/15/19 GB vs. CHI	W	S	6	6	0	2.0	9.0	0	3	0	2	0	0	0
11/29/20 GB vs. CHI	W	S	1	0	1	0.0	0.0	0	0	0	1	0	0	0
1/3/21 GB @ CHI	W	S	6	2	4	0.0	0.0	0	0	0	1	0	0	0
TOTALS	8/0	8/7	34	18	16	2.5	9.0	0	6	0	5	0	0	1

# KENNY CLARK'S NFL REGULAR-SEASON DEFENSIVE STATISTICS

				TACKLES								I	NTERO	EPT	IONS					
YEAR	TEAM	GP	GS	TK	S	Α	TFL	YDS	SK	YDS	QBH	NO	YDS	LG	TD	PD	FF	FR	TD	YDS
2016	Packers	16	2	33	14	19	1	1	0.0	0.0	2	0	0	0	0	2	0	2	0	2
2017	Packers	15	15	78	39	39	6	24	4.5	26.5	6	0	0	0	0	1	2	0	0	0
2018	Packers	13	13	73	46	27	11	48	6.0	43.0	9	0	0	0	0	3	1	2	0	0
2019	Packers	16	16	89	52	37	11	34	6.0	36.5	28	0	0	0	0	0	1	0	0	0
2020	Packers	13	13	42	28	14	3	14	2.0	12.0	6	0	0	0	0	0	0	0	0	0
2021	Packers	5	5	23	11	12	3	3	1.0	15.0	3	0	0	0	0	0	0	1	0	0
NFL TO	OTALS	78	64	338	190	148	35	124	19.5	133.0	54	0	0	0	0	6	4	5	0	2

# KENNY CLARK'S NFL POSTSEASON DEFENSIVE STATISTICS

					TACKLES								INTERO	CEPT	ONS					
YEAR	TEAM	GP	GS	TK	S	Α	TFL	YDS	SK	YDS	QBH	NO	YDS	LG	TD	PD	FF	FR	TD	YDS
2016	Packers	3	0	9	5	4	1	2	0.0	0.0	0	0	0	0	0	0	0	0	0	0
2019	Packers	2	2	7	5	2	1	2	1.0	2.0	3	0	0	0	0	0	0	0	0	0
2020	Packers	2	2	11	6	5	2	11	2.5	15.5	3	0	0	0	0	0	0	0	0	0
NFL TO	OTALS	7	4	27	16	11	4	15	3.5	17.5	6	0	0	0	0	0	0	0	0	0

### SINGLE-GAME HIGHS: DEFENSIVE

10 at Washington Football Team, Sep 23, 2018 Forced Fumbles 1 vs. Minnesota Vikings, Sep 15, 2019 10 at Minnesota Vikings, Oct 15, 2017

1 vs. Buffalo Bills, Sep 30, 2018 2.0 vs. Chicago Bears, Dec 15, 2019

...2 more at 1. 1 vs. Pittsburgh Steelers, Oct 03, 2021 1 vs. Buffalo Bills, Sep 30, 2018 Sacks 2.0 at Los Angeles Rams, Oct 28, 2018 Fumble Recoveries ..1 more at 2.0.

3 more at 1 Tackles For Loss

...1 more at 2.0.

Passes Defensed 1 vs. Arizona Cardinals, Dec 02, 2018
1 at Washington, Sep 23, 2018
...4 more at 1. 4 at Los Angeles Rams, Oct 28, 2018 3 vs. Chicago Bears, Dec 15, 2019

NFL debut: at Jacksonville, 9/11/16 First NFL start: vs. Detroit, 9/25/16 First NFL sack: vs. Tampa Bay, 12/3/17 (J.Winston)

CAREER TRANSACTIONS
2016 - Selected by Green Bay Packers in the first round (27th overall) of '16 NFL Draft, April 28... Signed first contract, June 17.
2018 - Placed on injured reserve (elbow). Dec. 25.
2020 - Signed contract extension, Aug. 15.

DATE	OPPONENT	P/S	TK	S	Α	SK	YDS	INT	PD	FF	FR	TD
09/12	at Saints	S	5	3	2	0.0	0.0	0	0	0	0	0
09/20	Lions	S	5	2	3	0.0	0.0	0	0	0	0	0
09/26	at 49ers	S	3	2	1	1.0	15.0	0	0	0	0	0
10/03	Steelers	S	4	1	3	0.0	0.0	0	0	0	1	0
10/10	at Bengals	S	6	3	3	0.0	0.0	0	0	0	0	0
2021 T	DTALS	5-5	23	11	12	1.0	15.0	0	0	0	1	0

Ht: 5-10 | Wt: 192 | Born: August 22, 1990 | NFL Games Played/Started: 135/81 | Acquired: T-21 (via HOU)

# AT A GLANCE

- Was acquired by the Packers in July 2021 in a trade with Houston after playing one season for the Texans (2020) and one with the Dallas Cowboys. Played for Green Bay for the first eight seasons of his NFL career (2011-18). Ranks No. 7 in franchise history in receptions (481), No. 11 in receiving yards (5,681) and tied for No. 11 in touchdown
- catches (43)
- Is one of just six players in team history to register 60-plus receptions in four consecutive seasons (2014-17).
   Posted career highs in catches (91), receiving yards (1,287) and receiving TDs (12) in 2014 on the way to earning his first career Pro Bowl selection (injury replacement for WR Dez Bryant).
- Set a franchise single-season record with a league-high 2,342 combined net yards in 2012, topping the previous team mark of 2,250 yards by RB Ahman Green in 2003.

  Posted 954 receiving yards and 964 kickoff return yards in 2012 and remains the only player in NFL history to register 900-
- plus yards in each category in the same season.

2021 SEASON: Has appeared in all five games and has posted 11 receptions for 157 yards (14.3 avg.) and two TDs along with one carry for 1 yard...Has posted seven receptions for 106 yards (15.1 avg.) and a TD on third down, with six of those catches picking up carry for 1 yard...Has posted seven receptions for 106 yards (15.1 avg.) and a TD on third down, with six of those catches picking up first downs...Of his 11 receptions on the season, nine have picked up first downs, an 81.8 percentage that is tied for No. 6 in the NFL...At New Orleans (Sept. 12): Appeared on 15 offensive snaps and posted a 32-yard reception, hauling in a pass from OB Jordan Love to the New Orleans 30 with just over three minutes remaining in the game...Vs. Detroit (Sept. 20): Played 12 snaps on offense, posting three receptions for 26 yards (8.7 avg.), including a 14-yard grab over the middle convert a third-and-14 to the Green Bay 35 in the third quarter...At San Francisco (Sept. 26): Appeared on 21 snaps on offense...Vs. Pittsburgh (Oct. 3): Played 33 snaps and caught five passes for 69 yards (13.8 avg.) and two TDs, his first multi-TD game since he posted three TD catches with Green Bay vs. Kansas City on Sept. 28, 2015. His first four catches of the day came on third down, picking up first downs on all four and racking up 68 receiving yards (17.0 avg.). On a third-and-10 with just under 11 minutes remaining in the first half, found an opening to haul in the pass from OB Aaron Rodgers and take it in for the 23-yard score. Found the end zone again with 4:46 remaining in the third quarter for a 1-yard TD pass from Rodgers...At Cincinnati (Oct. 10): Played 35 snaps and had two catches for 30 yards (15.0 avg.). With just over two minutes remaining in overtime and the Packers facing a third-and-16 at the Cincinnati 47, made a 15-yard earth over the middle to set un K Mason Croshy's game-winning on the new for the new for the new for the middle to set un K Mason Croshy's game-winning on the form the reception of the set under the middle to set un K Mason Croshy's game-winning on the form of the set under the content of the middle to set un K Mason Croshy's game-winning on the form of the set under the content of the pass from the set of the day can be set on the middle to set un K Mason Croshy's catch over the middle to set up K Mason Crosby's game-winning 49-yard FG on the next play.

### PEGII AP-SEASON COMPARISON: PECEIVING - CHICAGO REAPS

KEGU	LAK-SEASU	N CONP	AKISUI	4: KECEIVII	NG - CHIC	AGU BEAR	(S			
DATE	OPP	W/L	GP/GS	REC	YDS.	AVG.	TD	LG	TGTS	YAC
9/25/11	GB @ CHI	W	Р	1	13	13.0	0	13	1	13
12/25/1	1 GB vs. CHI	W	Р	2	22	11.0	0	19	3	13
9/13/12	GB vs. CHI	W	Р	1	20	20.0	0	20	2	11
12/16/1	2 GB @ CHI	W	Р	6	115	19.2	0	31	8	37
12/29/1	3 GB @ CHI	W	Р	2	55	27.5	2	48t	2	5
9/28/14	GB @ CHI	W	S	7	113	16.1	2	46	9	36
11/9/14	GB vs. CHI	W	S	4	72	18.0	1	29	6	11
9/13/15	GB @ CHI	W	S	5	38	7.6	1	10	5	31
11/26/1	5 GB vs. CHI	L	S	6	74	12.3	0	32	7	29
10/20/1	6 GB vs. CHI	W	S	11	95	8.6	1	25	15	59
12/18/1	6 GB @ CHI	W	Р	0	0	0	0	0	1	0
9/28/17	GB vs. CHI	W	S	4	44	11.0	1	26	4	11
11/12/1	7 GB @ CHI	W	S	3	52	17.3	0	38	4	39
9/9/18	GB vs. CHI	W	S	9	142	15.8	1	75t	10	99
12/16/1	8 GB @ CHI	L	S	3	30	10.0	0	16	7	7
12/5/19	DAL @ CHI	L	S	2	43	21.5	0	35	5	16
TOTALS	3	13/3	16/10	66	928	14.1	9	75t	89	417

RANI	DALL COE	B'S NFL	. REG	ULAR-S	EASON	RUSHIN	G/REC	EIVIN	G STAT	TISTICS			
					REC	EIVING				RUS	SHING		
DATE	TEAM	GP	GS	NO.	YDS.	AVG.	LG	TD	NO.	YDS.	AVG.	LG	TD
2011	Packers	15	0	25	375	15.0	61	1	2	5	2.5	4	0
2012	Packers	15	8	80	954	11.9	39t	8	10	132	13.2	28	0
2013	Packers	6	4	31	433	14.0	48t	4	4	78	19.5	67	0
2014	Packers	16	16	91	1,287	14.1	70t	12	11	37	3.4	12	0
2015	Packers	16	15	79	829	10.5	53t	6	13	50	3.8	12	0
2016	Packers	13	10	60	610	10.2	47	4	10	33	3.3	14	0
2017	Packers	15	14	66	653	9.9	46	4	9	17	1.9	10	0
2018	Packers	9	6	38	383	10.1	75t	2	0	0	0.0	0	0
2019	Cowboys	15	6	55	828	15.1	59	3	3	11	3.7	7	0
2020	Texans	10	2	38	441	11.6	34	3	0	0	0.0	0	0
2021	Packers	5	0	11	157	14.3	32	2	1	1	1.0	1	0
NFL TO	OTALS	135	81	574	6,950	12.1	75t	49	63	364	5.8	67	0

RANI	DALL CO	BB'S NFL	. POS	<b>TSEAS</b> C	N RUSI	HING/RE	CEIVI	NG ST	ATISTI	CS			
					REC	EIVING				RUS	SHING		
DATE	TEAM	GP	GS	NO.	YDS.	AVG.	LG	TD	NO.	YDS.	AVG.	LG	TD
2011	Packers	1	0	3	38	12.7	21	0	0	0	0.0	0	0
2012	Packers	2	2	6	31	5.2	8	0	4	29	7.3	19	0
2013	Packers	1	1	2	51	25.5	26	0	1	1	1.0	1	0
2014	Packers	2	2	15	178	11.9	31	1	2	5	2.5	3	0
2015	Packers	2	2	3	38	12.7	15	1	5	24	4.8	9	0
2016	Packers	3	3	18	260	14.4	42t	3	0	0	0.0	0	0
NFL TO	OTALS	11	10	47	596	12.7	42t	5	12	59	4.9	19	0

RAN	DALL COB	B'S NFL R	EGULAR	-SEASO	N RETU	RN ST	ATISTI	CS				
			KICKOFI	F RETURNS	5				PUNT RETU	JRNS		
DATE	TEAM	RET.	YDS.	AVG.	LG	TD	NO.	FC	YDS.	AVG.	LG	TD
2011	Packers	34	941	27.7	108t	1	26	18	295	11.3	80t	1
2012	Packers	38	964	25.4	46	0	31	21	292	9.4	75t	1
2013	Packers	1	10	10.0	10	0	3	5	23	7.7	16	0
2014	Packers	1	0	0.0	0	0	14	9	112	8.0	24	0
2015	Packers	0	0	0.0	0	0	4	4	10	2.5	10	0
2016	Packers	0	0	0.0	0	0	4	4	54	13.5	23	0
2017	Packers	0	0	0.0	0	0	0	0	0	0.0	0	0
2018	Packers	0	0	0.0	0	0	7	6	46	6.6	17	0
2019	Cowboys	2	11	5.5	11	0	4	9	34	8.5	14	0
2020	Texans	0	0	0.0	0	0	0	0	0	0.0	0	0
2021	Packers	0	0	0.0	0	0	0	0	0	0.0	0	0
NFL TO	OTALS	76	1,926	25.3	108t	1	93	76	866	9.3	80t	2

RANI	DALL CO	BB'S NFL P	OSTSEA	SON RE	TURN S	STATIS	STICS					
			KICKOFF	RETURNS					PUNT RETL	IRNS		
DATE	TEAM	RET.	YDS.	AVG.	LG	TD	NO.	FC	YDS.	AVG.	LG	TD
2011	Packers	2	51	25.5	27	0	1	0	16	16.0	16	0
2012	Packers	4	71	17.8	27	0	5	0	17	3.4	6	0
2013	Packers	4	87	21.8	23	0	0	0	0	0.0	0	0
2014	Packers	2	28	14.0	23	0	0	0	0	0.0	0	0
2015	Packers	0	0	0.0	0	0	0	0	0	0.0	0	0
2016	Packers	0	0	0.0	0	0	0	2	0	0.0	0	0
NFL TO	OTALS	12	237	19.8	27	0	6	2	33	5.5	16	0

SINGLE-GAME	HIGHS: RUSHING/RECEIVING	
Rush Attempts	5 vs. Chicago Bears, Oct 20, 2016	Kickoff Return TDs
	4 at Chicago Bears, Nov 12, 2017	Fair Catches
	1 more at 4.	
Rushing Yards	72 vs. Detroit Lions, Oct 06, 2013	
	29 vs. Arizona Cardinals, Nov 04, 2012	Punt Return Yards
Longest Runs	67 vs. Detroit Lions, Oct 06, 2013	
	28 vs. Chicago Bears, Sep 13, 2012	Longest Punt Return
Receptions	11 vs. Chicago Bears, Oct 20, 2016	
	11 at Tampa Bay Buccaneers, Dec 21, 2014	Punt Returns
Receiving Yards	142 vs. Chicago Bears, Sep 09, 2018	
	131 at Tampa Bay Buccaneers, Dec 21, 2014	
Longest Receptions	75t vs. Chicago Bears, Sep 09, 2018	Punt Return TDs
	70t at New Orleans Saints, Oct 26, 2014	
Receiving TDs	3 vs. Kansas City Chiefs, Sep 28, 2015	Most TDs
	2 vs. Pittsburgh Steelers, Oct 03, 2021	
	6 more at 2.	
All-Purpose Yards	230 vs. San Francisco 49ers, Sep 09, 2012	Receiving Average

3 at Minnesota Vikings, Nov 22, 2015 ..2 more at 3. 80 vs. San Francisco 49ers, Sep 09, 2012 80 vs. Minnesota Vikings, Nov 14, 2011 80t vs. Minnesota Vikings, Nov 14, 2011 75t vs. San Francisco 49ers, Sep 09, 2012 5 at Chicago Bears, Sep 25, 2011 4 at Washington, Sep 23, 2018 ...2 more at 4. 1 vs. San Francisco 49ers, Sep 09, 2012 1 vs. Minnesota Vikings, Nov 14, 2011 3 vs. Kansas City Chiefs, Sep 28, 2015 2 vs. Pittsburgh Steelers, Oct 03, 2021 7 more at 2 Receiving Average 28.8 at Detroit Lions, Nov 17, 2019 28.0 at Washington Football Team, Nov 20. 2016

1 vs. New Orleans Saints, Sep 08, 2011 3 vs. Chicago Bears, Sep 09, 2018

26.7 vs. San Francisco 49ers, Sep 09, 2012 Punt Return Average 20.0 vs. Minnesota Vikings, Nov 14, 2011 Kickoff Return Average 31.7 at Indianapolis Colts, Oct 07, 2012 30.0 vs. Arizona Cardinals, Nov 04, 2012

55 vs. Minnesota Vikings, Nov 14, 2011 100-YAPD RECEIVING GAMES (15)- REGIII AR-SEASON

227 at New York Giants. Nov 25, 2012

5 at San Diego Chargers, Nov 06, 2011

156 at New York Giants, Nov 25, 2012

135 vs. New Orleans Saints, Sep 08, 2011

6 at New York Giants, Nov 25, 2012

Longest Kickoff Return 108t vs. New Orleans Saints, Sep 08, 2011

100-YA	RD RECEIVING	GAMES (15): REC	JULAR-SEASO	N		
DATE	TEAM	NO.	YDS.	AVG.	LG	TD
10/14/12	at Texans	7	102	14.6	24	0
12/09/12	LIONS	7	102	14.6	38	0
12/16/12	at Bears	6	115	19.2	31	0
09/08/13	at 49ers	7	108	15.4	38	1
09/15/13	WASHINGTON	9	128	14.2	35t	1
09/28/14	at Bears	7	113	16.1	46	2
10/19/14	PANTHERS	6	121	20.2	47	1
10/26/14	at Saints	5	126	25.2	70t	1
11/16/14	EAGLES	10	129	12.9	22	0
12/21/14	at Buccaneers	11	131	11.9	30	0
09/20/15	SEAHAWKS	8	116	14.5	25	0
10/09/16	GIANTS	9	108	12.0	21	0
09/09/18	BEARS	9	142	15.8	75t	1
11/10/19	VIKINGS	6	106	17.7	24	1
11/17/19	at Lions	4	115	28.8	49	1
100-YAI	RD RECEIVING	GAMES (2): POST	TSEASON			
DATE	TEAM	NO.	YDS.	AVG.	LG	TD
01/11/15	COWBOYS	8	116	14.5	31	0

NFL debut: vs. New Orleans, 9/8/11 First NFL start: at Houston, 10/14/12 First NFL TD: vs. New Orleans, 9/8/11 (A. Rodgers)

01/08/17 GIANTS

Kickoff Returns

Kickoff Return Yards

CAREER TRANSACTIONS
2011 - Selected by Green Bay Packers in the second round (64th overall) of '11 NFL Draft, April 29...Signed first contract, July 29.
2015 - Resigned contract extension with Green Bay.

116

23.2

42t

3

2019 – Signed as unrestricted free agent with Dallas Cowboys, March 21.

5

2020 – Signed as unrestricted free agent with Houston Texans, April 1.

2021 - Traded from the Houston Texans to Green Bay Packers, July 28.

2021 GXG REG	ULAR :	SEASO				
			REC	EIVING		
DATE OPPONENT	P/S	NO.	YDS.	AVG.	LG	TD
09/12 at Saints	Р	1	32	32.0	32	0
09/20 Lions	P	3	26	8.7	14	0
09/26 at 49ers	P	0	0	0.0	0	0
10/03 Steelers	P	5	69	13.8	25	2
10/10 at Bengals	P	2	30	15.0	15	0
2021 TOTALS	5-0	11	157	14.3	32	2

Ht: 6-1 | Wt: 207 | Born: September 3, 1984 | NFL Games Played/Started: 229/0 | Acquired: D6c-07

With 1,724 career points, ranks No. 1 on the all-time franchise scoring list, having surpassed K Ryan Longwell (1,054) in 2015. Ranks No. 16 in NFL history in scoring.
 Is the all-time franchise leader in field goals (355), 50-yard field goals (41) and extra points (659).
 Has not missed a game in his career, playing in 229 straight contests in the regular season. Ranks No. 2 in team history for games played and consecutive games played (QB Brett Favre, 255).
 Has bidded the picht begret field each in fragretise bidden (55) ander in 2011, thus 67 yarders in 2013 and one in 2000 56.

games played and consecutive games 'played' (OB Brett Favre, 255). Has kicked the eight longest field goals in franchise history (58-yarder in 2011, two 57-yarders in 2013 and one in 2020, 56-yarders in 2010, 2011 and 2015, 55-yarder in 2014). Among kickers with 50-plus career attempts, ranks No. 1 in franchise history with a field-goal percentage of 81.8 (351/429). Set a single-season franchise record (min. one attempt per game) for FG percentage when he connected on all 16 attempts in 2020 (100.0 pct.), eclipsing his mark (2019) and K Jan Stenerud's mark (1981) of 91.67 pct. (22 of 24). Registered a franchise-record 10 straight 100-point seasons (2007-16), one of only three players in NFL history to register 100-plus points in 10-plus consecutive seasons (Jason Elam, 16, 1993-2008, Adam Vinatieri, 13, 1996-2008). Set a new club record in Week 4 of 2021, with 24 consecutive field goals made (2019-21), breaking his own mark set from 2010-11 (23). His streak continued until 27 straight makes before recording a miss in Week 5 at Cincinnati. Is the only player in franchise history to record five FGs in a game three times in his career (Week 5 vs. Detroit in 2013, Week 11 at Minnesota in 2015, Week 2 vs. Minnesota in 2018). Holds the NFL postseason record for most consecutive FGs made with 23 straight from 2010-10, 40 in NFL playoff annals.

"Has scored 159 points during his career in the postseason, No. 1 in team history and No. 4 in NFL playoff annals.

2021 SEASON: Has converted on 10 of 13 FG attempts (76.9 %) this season, including a game-winning 51-yard FG as time expired in Week 3 at San Francisco and game-winning 49-yard FG in OT in Week 5 at Cincinnati... is 2 for 3 on FGs from 50-plus yards and is also 12 for 13 on XP attempts... Set a new franchise record in Week 4 with a streak of 24 consecutive field goals made (2019-2021.), breaking his own mark set from 2010-11. The streak was extended into Week 5 where it was eventually stopped at 27 consecutive makes... At New Orleans (Sept. 12): Converted on his only FG attempt, a 39-yarder to put the Packers on the scoreboard right before makes...At New Orleans (Sept. 12): Converted on his only FG attempt, a 39-yarder to put the Packers on the scoreboard right before the half. It was his 19th straight made field goal, tied for second in team history with his streak in 2013-14. He now trails only his streak of 23 straight FGs in 2010-11...Vs. Detroit (Sept. 20): Converted on all five XP attempts...At San Francisco (Sept. 26): Drilled a 51-yard FG as time expired to give Green Bay a 30-28 win. Was 3 for 3 in the game, converting from distances of 54, 38 and 51. It was the first time he had made two FGs over 50 yards in the same game, since Sept. 30, 2018, vs. Buffalo...Vs. Pittsburgh (Oct. 3): With two field goals (26, 29) made, brought his streak of consecutive FGs made to 24, which set a new franchise record, breaking his own mark set from 2010-11 (23)... At Clincinnati (Oct. 10): Converted on 4 of 7 FG attempts (most FG attempts in a game in franchise history), and made a game-winning 49-yard FG with 1:55 remaining in OT.

### **REGULAR-SEASON COMPARISON: KICKING - CHICAGO BEARS**

REGULAR-SEASON (					MG - C	ПІСА	GU	DEAR	ເວ							
DATE OPP	W/L	GP/GS	FGA	FGM	PCT	LONG	XPA	XPM	PTS	1-19	20-29	30-39	40-49	50+	KO	TB
10/7/07 GB vs. CHI	L	Р	2	2	100%	37	2	2	8	0-0	0-0	1-1	0-0	0-0	5	0
11/16/08 GB vs. CHI	W	Р	3	3	100%	53	4	4	13	0-0	0-0	0-0	0-0	1-1	8	0
12/22/08 GB @ CHI	L	Р	1	3	33.3%	28	2	2	5	0-0	0-0	0-0	0-1	0-0	5	0
9/13/09 GB vs. CHI	W	Р	2	3	66.7%	52	1	1	7	0-0	0-0	0-0	0-1	0-0	5	1
12/13/09 GB @ CHI	W	Р	2	3	66.7%	33	1	1	7	0-0	0-0	1-1	0-0	0-0	5	0
9/27/10 GB @ CHI	L	Р	1	2	50%	38	2	2	5	0-0	0-0	1-1	0-0	0-0	4	0
1/2/11 GB vs. CHI	W	Р	1	1	100%	23	1	1	4	0-0	1-1	0-0	0-0	0-0	3	1
9/25/11 GB @ CHI	W	Р	2	2	100%	37	3	3	9	0-0	0-0	1-1	0-0	0-0	6	3
9/13/12 GB vs. CHI	W	Р	3	3	100%	54	2	2	11	0-0	0-0	0-0	0-0	1-1	5	3
12/16/12 GB @ CHI	W	Р	0	2	0%	0	3	3	3	0-0	0-0	0-0	0-1	0-0	4	2
11/4/13 GB vs. CHI	L	Р	2	2	100%	30	2	2	8	0-0	0-0	1-1	0-0	0-0	5	0
12/29/13 GB @ CHI	W	Р	2	2	100%	33	3	3	9	0-0	0-0	1-1	0-0	0-0	7	0
9/28/14 GB @ CHI	W	Р	1	2	50%	53	5	5	8	0-0	0-0	0-1	0-0	0-0	7	5
11/9/14 GB vs. CHI	W	Р	2	2	100%	52	7	7	13	0-0	0-0	0-0	0-0	1-1	10	0
9/13/15 GB @ CHI	W	Р	1	1	100%	37	4	4	7	0-0	0-0	1-1	0-0	0-0	6	3
11/26/15 GB vs. CHI	L	Р	2	2	100%	50	1	1	7	0-0	0-0	0-0	0-0	1-1	3	2
10/20/16 GB vs. CHI	W	Р	2	3	66.7%	40	3	2	8	0-0	0-0	1-1	0-0	0-0	6	4
12/18/16 GB @ CHI	W	Р	3	3	100%	34	3	3	12	0-0	0-0	1-1	0-0	0-0	6	2
11/12/17 GB @ CHI	W	Р	3	4	75%	50	2	2	11	0-0	0-0	0-0	0-0	1-1	6	0
9/9/18 GB vs. CHI	W	Р	1	1	100%	42	3	3	6	0-0	0-0	0-0	1-1	0-0	5	4
12/16/18 GB @ CHI	L	Р	3	3	100%	45	0	0	0	0-0	0-0	0-0	1-1	0-0	5	1
9/5/19 GB @ CHI	W	Р	1	1	100%	39	1	1	4	0-0	0-0	1-1	0-0	0-0	3	3
12/23/07 GB @ CHI	L	Р	0	0	0%	0	1	1	1	0-0	0-0	0-0	0-0	0-0	2	1
12/25/11 GB vs. CHI	W	Р	0	0	0%	0	5	5	5	0-0	0-0	0-0	0-0	0-0	6	1
9/28/17 GB vs. CHI	W	Р	0	0	0%	0	5	5	5	0-0	0-0	0-0	0-0	0-0	6	4
12/15/19 GB vs. CHI	W	Р	0	0	0%	0	3	3	3	0-0	0-0	0-0	0-0	0-0	4	2
11/29/20 GB vs. CHI	W	Р	0	0	0%	0	6	5	5	0-0	0-0	0-0	0-0	0-0	7	3
1/3/21 GB @ CHI	W	Р	0	0	0%	0	5	5	5	0-0	0-0	0-0	0-0	0-0	6	3
TOTALS	21/7	28/0	40	50	125%	54	80	78	189	0-0	1-1	10-11	2-5	5-5	150	48

# POSTSEASON COMPARISON: KICKING - CHICAGO BEARS

DATE OPP	W/L	GP/GS	FGA	FGM	PCT	LONG	XPA	XPM	PTS	1-19	20-29	30-39	40-49	50+	KO	TB
1/23/11 GB @ CHI	W	Р	0	0	0%	0	3	3	3	0-0	0-0	0-0	0-0	0-0	4	0
TOTALS	1/0	1/0	Ω	Ω	Π%	0	3	3	3	0-0	0-0	0-0	0-0	0-0	4	Π

MAS	ON CROS	BY'S NF	L REGUL	AR-SEA	SON KIC	KING S	STATIST	ICS			
DATE	TEAM	GP	FGM	FGA	PCT.	LG	ХР	XPA	PCT.	BLK	PTS
2007	Packers	16	31	39	79.5	53	48	48	100.0	1	141
2008	Packers	16	27	34	79.4	53	46	46	100.0	2	127
2009	Packers	16	27	36	75.0	52	48	49	98.0	0	129
2010	Packers	16	22	28	78.6	56	46	46	100.0	2	112
2011	Packers	16	24	28	85.7	58	68	69	98.6	0	140
2012	Packers	16	21	33	63.6	54	50	50	100.0	0	113
2013	Packers	16	33	37	89.2	57	42	42	100.0	0	141
2014	Packers	16	27	33	81.8	55	53	55	96.4	3	134
2015	Packers	16	24	28	85.7	56	36	36	100.0	1	108
2016	Packers	16	26	30	86.7	53	44	47	93.6	1	122
2017	Packers	16	15	19	78.9	50	33	35	94.3	1	78
2018	Packers	16	30	37	81.1	53	34	36	94.4	0	124
2019	Packers	16	22	24	91.7	54	40	41	97.6	0	106
2020	Packers	16	16	16	100.0	57	59	63	93.7	0	107
2021	Packers	5	10	13	76.9	54	12	13	92.3	0	42
NFL TO	OTALS	229	355	435	81.6	58	659	676	97.5	11	1,724

MAS	ON CROS	BY'S N	FL POSTS	SEASON	KICKING	STATI	STICS				
DATE	TEAM	GP	FGM	FGA	PCT.	LG	ХР	XPA	PCT.	BLK	PTS
2007	Packers	2	2	2	100.0	37	8	8	100.0	0	14
2009	Packers	1	1	2	50.0	20	6	6	100.0	0	9
2010	Packers	4	3	4	75.0	43	16	16	100.0	0	25
2011	Packers	1	2	2	100.0	47	2	2	100.0	0	8
2012	Packers	2	2	2	100.0	31	7	7	100.0	0	13
2013	Packers	1	2	2	100.0	34	2	2	100.0	0	8
2014	Packers	2	7	7	100.0	48	3	3	100.0	0	24
2015	Packers	2	4	4	100.0	43	5	5	100.0	0	17
2016	Packers	3	3	4	75.0	56	10	10	100.0	0	19
2019	Packers	2	0	0	0.0	0	6	6	100.0	0	6
2020	Packers	2	4	4	100.0	39	4	4	100.0	0	16
NFL TO	DTALS	22	30	33	90.9	56	69	69	100.0	0	159

MAS	ON CROSBY	'S NFL	REGULA	R-SEAS	ON FIEL	.D-GOAL	ACCURA	CY STAT	ISTICS		
DATE	TEAM	1-19	PCT.	20-29	PCT.	30-39	PCT.	40-49	PCT.	50+	PCT.
2007	Packers	1-1	100.0	8-8	100.0	10-11	90.9	9-14	64.3	3-5	60.0
2008	Packers	1-1	100.0	8-8	100.0	10-13	76.9	5-6	83.3	3-6	50.0
2009	Packers	1-1	100.0	13-13	100.0	7-9	77.8	4-7	57.1	2-6	33.3
2010	Packers	1-1	100.0	7-8	87.5	4-5	80.0	8-10	80.0	2-4	50.0
2011	Packers	1-1	100.0	4-5	80.0	14-14	100.0	3-5	60.0	2-3	66.7
2012	Packers	0-0	0.0	5-5	100.0	5-7	71.4	9-12	75.0	2-9	22.2
2013	Packers	1-1	100.0	13-13	100.0	8-8	100.0	6-8	75.0	5-7	71.4
2014	Packers	0-0	0.0	7-7	100.0	11-12	91.7	5-7	71.4	4-7	57.1
2015	Packers	1-1	100.0	7-7	100.0	4-4	100.0	8-11	72.7	4-5	80.0
2016	Packers	1-1	100.0	6-6	100.0	13-15	86.7	5-6	83.3	1-2	50.0
2017	Packers	0-0	0.0	8-8	100.0	2-4	50.0	4-4	100.0	1-3	33.3
2018	Packers	0-0	0.0	4-4	100.0	10-11	90.9	11-15	73.3	5-7	71.4
2019	Packers	1-1	100.0	2-2	100.0	11-11	100.0	7-8	87.5	1-2	50.0
2020	Packers	1-1	100.0	1-1	100.0	5-5	100.0	5-5	100.0	4-4	100.0
2021	Packers	0-0	0.0	3-3	100.0	2-3	66.7	3-4	75.0	2-3	66.7
NFL TO	DTALS	10-10	100.0	96-98	98.0	116-132	87.9	92-122	75.4	41-73	56.2

MAS	ON CROS	BY'S NFL	POSTSE	ASON FI	ELD-GO	AL ACCU	IRACY S	TATISTIC	CS		
DATE	TEAM	1-19	PCT.	20-29	PCT.	30-39	PCT.	40-49	PCT.	50+	PCT.
2007	Packers	0-0	0.0	0-0	0.0	2-2	100.0	0-0	0.0	0-0	0.0
2009	Packers	0-0	0.0	1-1	100.0	0-0	0.0	0-0	0.0	0-1	0.0
2010	Packers	0-0	0.0	1-1	100.0	1-1	100.0	1-1	100.0	0-1	0.0
2011	Packers	0-0	0.0	0-0	0.0	1-1	100.0	1-1	100.0	0-0	0.0
2012	Packers	0-0	0.0	1-1	100.0	1-1	100.0	0-0	0.0	0-0	0.0
2013	Packers	0-0	0.0	1-1	100.0	1-1	100.0	0-0	0.0	0-0	0.0
2014	Packers	2-2	100.0	0-0	0.0	1-1	100.0	4-4	100.0	0-0	0.0
2015	Packers	0-0	0.0	2-2	100.0	1-1	100.0	1-1	100.0	0-0	0.0
2016	Packers	0-0	0.0	0-0	0.0	1-1	100.0	0-1	0.0	2-2	100.0
2019	Packers	0-0	0.0	0-0	0.0	0-0	0.0	0-0	0.0	0-0	0.0
2020	Packers	0-0	0.0	3-3	100.0	1-1	100.0	0-0	0.0	0-0	0.0
NFL TO	OTALS	2-2	100.0	9-9	100.0	10-10	100.0	7-8	87.5	2-4	50.0

# SINGLE-GAME HIGHS: KICKER

5 vs. Minnesota Vikings, Sep 16, 2018 5 at Minnesota Vikings, Nov 22, 2015 Field Goals Made

1 more at 5

Field Goal Attempts 7 at Cincinnati Bengals, Oct 10, 2021 6 vs. Minnesota Vikings, Sep 16, 2018

Longest Field Goals Made 58 at Minnesota Vikings, Oct 23, 2011 57 at Detroit Lions, Dec 13, 2020 ...2 more at 57.

PATs Made 7 vs. Chicago Bears, Nov 09, 2014

7 vs. Tennessee Titans, Dec 23, 2012 1 more at 7

PAT Attempts 7 vs. Chicago Bears, Nov 09, 2014 7 vs. Tennessee Titans, Dec 23, 2012

...1 more at 7.

Points 17 vs. Minnesota Vikings, Sep 16, 2018 16 at Minnesota Vikings, Nov 22, 2015

...2 more at 16.

NFL debut: vs. Philadelphia, 9/9/07

First NFL field goal: vs. Philadelphia, 9/9/07 (53 yards)

2 at Dallas Cowboys, Nov 29, 2007 1 at Detroit Lions, Dec 13, 2020 Special Teams Tackles

24 more at 1 Longest Field Goals Attempt 69 vs. Detroit Lions, Dec 28, 2008

59 vs. New Orleans Saints, Oct 22, 2017 Kickoff Average 70.8 vs. Minnesota Vikings, Sep 08, 2008 70.7 vs. San Diego Chargers, Sep 23, 2007

Extra Point Attempt Percentage 100.0 vs. Detroit Lions, Sep 20, 2021 100.0 at Chicago Bears, Jan 03, 2021

...29 more at 100.0. 100.0 vs. San Francisco 49ers, Oct 15, 2018 Field Goal Percentage 100.0 at Minnesota Vikings, Nov 22, 2015

...7 more at 100.0.

# CAREER TRANSACTIONS

2007- Selected by Green Bay Packers as third of three choices in the sixth round (193rd overall) of '07 NFL Draft, April 29...Signed first contract, July 23.

2011 - Re-signed by Packers as unrestricted free agent, July 30. 2016 - Signed contract extension, March 2. 2020 - Signed contract extension, Feb. 24.

2024 CVC RECILLAR SEASON (BACKERS)

2021	2021 GXG REGULAR SEASON (PACKERS)												
				FIELD GO	ALS			EXT	RA POINTS				
DATE	OPPONENT		FGM	FGA	PCT	LG	XP	XPA	PCT	BLK	PTS		
09/12	at Saints	Р	1	1	100.0	39	0	0	0.0	0	3		
09/20	Lions	Р	0	0	0.0	0	5	5	100.0	0	5		
09/26	at 49ers	Р	3	3	100.0	54	3	3	100.0	0	12		
10/03	Steelers	Р	2	2	100.0	29	3	3	100.0	0	9		
10/10	at Bengals	Р	4	7	57.1	49	1	2	50.0	0	13		
2021 T	OTALS	5	10	13	76.9	54	12	13	92.3	0	42		

### AT A GLANCE

- » Appeared in five games with two starts as a rookie for the Packers in 2020, posting two catches for 26 yards (13.0 avg.) and a TD and two tackles on special teams.
- Was signed to Green Bay's practice squad on Oct. 12, 2020. Was a gameday elevation from the practice squad vs. Philadelphia in Week 13 and then was signed to the 53-man roster on Dec. 12.
- Entered the NFL as an undrafted free agent with the Indianapolis Colts on Aug. 26, 2020, before being waived on Sept. 5.
- Played in 35 games with six starts during his collegiate career, spending one season at Indiana State (2019) and two seasons at Iowa (2017-18).

2021 SEASON: Has appeared in two games, seeing time on offense and special teams...Was placed on injured reserve (hip) on Sept. 25...At New Orleans (Sept. 12): Played 19 snaps on offense and 11 on special teams...Vs. Detroit (Sept. 20): Appeared on a careerhigh 29 plays on offense and 11 on special teams.

# **REGULAR-SEASON COMPARISON: RECEIVING - CHICAGO BEARS**

DATE OPP		GP/GS	REC	YDS.	AVG.	TD	LG	TGTS	YAC
1/3/21 GB @ CHI	W	S	1	13	13.0	1	13t	1	0
TOTALS	1/0	1/1	1	13	13.0	1	13t	1	0

DOM	INIQUE I	DAFNEY'S	NFL	REGUL	.AR-SEA	SON RU	JSHING	G/REC	EIVING	STATIS	TICS		
				RUS	SHING								
DATE	TEAM	GP	GS	NO.	YDS.	AVG.	LG	TD	NO.	YDS.	AVG.	LG	TD
2020	Packers	5	2	2	26	13.0	13t	1	0	0	0.0	0	0
2021	Packers	2	0	0	0	0.0	0	0	0	0	0.0	0	0
NFL TO	OTALS	7	2	2	26	13.0	13t	1	0	0	0.0	0	0

DOM	DOMINIQUE DAFNEY'S NFL POSTSEASON RUSHING/RECEIVING STATISTICS												
				RUS	SHING								
DATE	TEAM	GP	GS	NO.	YDS.	AVG.	LG	TD	NO.	YDS.	AVG.	LG	TD
2020	Packers	2	0	0	0	0.0	0	0	0	0	0.0	0	0
NFL T	OTALS	2	0	0	0	0.0	0	0	0	0	0.0	0	0

### SINGLE-GAME HIGHS: RECEIVING

Receptions	1 at Chicago Bears, Jan 03, 2021 1 vs. Tennessee Titans, Dec 27, 2020	All-Purpose Yards	13 at Chicago Bears, Jan 03, 2021 13 vs. Tennessee Titans. Dec 27, 2020
Receiving Yards	13 at Chicago Bears, Jan 03, 2021	Special Teams Tackles	1 at Chicago Bears, Jan 03, 2021
Longest Receptions	13 vs. Tennessee Titans, Dec 27, 2020 13t at Chicago Bears, Jan 03, 2021	Most TDs	1 vs. Tennessee Titans, Dec 27, 2020 1 at Chicago Bears, Jan 03, 2021
Receiving TDs	13 vs. Tennessee Titans, Dec 27, 2020 1 at Chicago Bears, Jan 03, 2021		

# **SINGLE-GAME HIGHS - POSTSEASON: RUSHING**

Kickoff Returns 1 vs. Tampa Bay Buccaneers, Jan 24, 2021 Special Teams Tackles 1 vs. Los Angeles Rams, Jan 16, 2021

Ht: 6-4 | Wt: 252 | Born: April 2, 1997 | NFL Games Played/Started: 10/0 | Acquired: FA-21 (PS-IND.)

- Originally selected by the Jacksonville Jaguars in the sixth round (No. 206 overall) of the 2020 NFL Draft.
- 33
- Played in eight games as a rookie for the Jaguars in 2020.

  After being released by Jacksonville following the 2021 training camp, was signed to the Colts' practice squad on Sept. 3.

  In college, appeared in 48 games at Connecticut (2016-18) and Georgia Tech (2019), registering 64 receptions for 648 yards (10.1 avg.) and eight touchdowns.

2021 SEASON: Has appeared in two games, seeing time on offense and special teams, and has recorded a tackle on special teams...Was signed by Green Bay on Sept. 28 off the Indianapolis Colts' practice squad...Vs. Pittsburgh (Oct. 3): Appeared on seven plays on special teams in his Green Bay debut...At Cincinnati (Oct. 10): Saw his first action in a Green Bay uniform on offense, appearing on four plays, and registered a tackle on special teams in seven snaps of action.

### TYLER DAVIS' NFL REGULAR-SEASON RUSHING/RECEIVING STATISTICS DATE TEAM GS NO. YDS AVG LG TD NO YDS AVG LG TD 2020 8 0 0 0 0.0 0 0 0 0 0.0 0 0 Jaguars 2 0 0 0 0.0 0 0 0 0 0.0 0 0 2021 **Packers** 0 0 0 0 **NFL TOTALS** 10 0 0.0 Λ 0 0.0 0 0

			,	REC	EIVING				RU	SHING				
DATE	OPPONENT	P/S	NO.	YDS.	AVG.	LG	TD	NO.	YDS.	AVG.	LG	TD		
09/12	Seahawks					PR	ACTICE S	QUAD						
09/19	Rams			PRACTICE SQUAD										
09/26	at Titans		PRACTICE SQUAD											
						Went fro	om <b>Colts</b>	to <b>Packer</b> :	S.					
10/03	Steelers	Р	0	0	0.0	0	0	0	0	0.0	0	0		
10/10	at Bengals	Р	0	0	0.0	0	0	0	0	0.0	0	0		
2021 T	OTALS	2-0	0	0	0.0	0	0	0	0	0.0	0	0		

Ht: 6-2 | Wt: 238 | Born: February 14, 1997 | NFL Games Played/Started: 6/1 | Acquired: D3-20

### AT A GLANCE

» Last name is pronounced duh-gwa-rah.

- » Played in two games with one start as a rookie in 2020 and had one reception for 12 yards before sustaining a season-ending knee injury in Week 4 vs. Atlanta.
- Started in Week 1, becoming just the second rookie TE to start for the Packers in the season opener since the 1970 AFL-NFL merger (Richard Rodgers, 2014).
- Posted 1,117 receiving yards at the University of Cincinnati, joining Brent Celek (1,135 yards) as the only tight ends in school history to post 1,000-plus receiving yards.
  Registered 92 career receptions for the Bearcats, the most in school history by a tight end, with 77 of those catches coming in
- Hegistered 92 career receptions for the Bearcats, the most in school history by a tight end, with 77 of those catches coming his final two seasons.

» His 504 receiving yards as a senior in 2019 were the second most in a season by a TE in school annals, trailing only Travis Kelce's 722 yards in 2012.
2021 SEASON: Has appeared in four games and has one reception for 4 yards...At New Orleans (Sept. 12): Appeared on five snaps

on offense and six on special teams, departing the game after sustaining a concussion on the second play from scrimmage of the second half...Vs. Detroit (Sept. 20): Inactive (concussion)...At San Francisco (Sept. 26): Played 17 snaps on offense, posting a 4-yard reception, and six snaps on special teams...Vs. Pittsburgh (Oct. 3): Appeared on 24 plays on offense and 10 plays on special teams...At Cincinnati (Oct. 10): Played 13 snaps on offense and 15 on special teams.

### JOSIAH DEGUARA'S NFL REGULAR-SEASON RECEIVING STATISTICS DATE TEAM GP GS NΩ YDS AVG I G 2020 2 12 12.0 12 0 **Packers** 1 2021 **Packers** 4 0 4 4.0 4 0 NFL TOTALS 6 1 2 16 8.0 12 0

# SINGLE-GAME HIGHS: RECEIVING

Receptions 1 at Minnesota Vikings, Sep 13, 2020 Longest Receptions 12 at Minnesota Vikings, Sep 13, 2020
Receiving Yards 12 at Minnesota Vikings, Sep 13, 2020
All-Purpose Yards 12 at Minnesota Vikings, Sep 13, 2020
All-Purpose Yards 12 at Minnesota Vikings, Sep 13, 2020

NFL debut/first start: at Minnesota, 9/13/20

First NFL reception: at Minnesota, 9/13/20 (12 yards, A.Rodgers)

# CAREER TRANSACTIONS

2020 - Selected by Green Bay Packers in the third round (94th overall) of '20 NFL Draft, April 24...Signed first contract, July 21...Placed on injured reserve (knee), Oct. 13.

Posted a career-best 124 yards rushing and a career-high two TDs on 21 carries (5.9 avg.) last season vs. Tennessee in Week 16, becoming the first rookie in franchise history to rush for 120-plus yards and two TDs in a game.

Became the youngest player in franchise history to rush for 100-plus yards and two TDs in a game.

Appeared in 11 games as a rookie last season and had 242 rushing yards and two TDs on 46 carries (5.3 avg.).

- Was a three-time All-Atlantic Coast Conference first-team selection and finished his career as Boston College's all-time leader
- Was a tirree-time Alf-Attaintic Coast Conference instruction and finished inis career as boston Conlege's air-time leader in rushing yards (4,238), rushing touchdowns (38) and all-purpose yards (4,618).
   Was one of only two FBS players (Wisconsin RB Jonathan Taylor) to finish in the top 15 in the country in rushing yards per game each season from 2017-19.
   Earned third-team Alf-America recognition from *The Associated Press* in 2019 after rushing for a career-high 1,685 yards and tying his career best with 14 rushing TDs.

2021 SEASON: Has played in all five games, rushing for 166 yards on 38 carries (4.4 avg.) with nine receptions for 88 yards (9.8 2021 SEASON: Has played in all five games, rushing for 166 yards on 38 carries (4.4 avg.) with nine receptions for 88 yards (9.8 avg.) and a TD...Ranks No. 3 on the team with 254 yards from scrimmage... At New Orleas (Sept. 12): Saw 16 snaps of action on offense, leading the team with 19 rushing yards on four carries (4.8 avg.) while adding a 7-yard reception...Vs. Detroit (Sept. 20): Appeared on 19 plays on offense, carrying the ball sive times for 18 yards (3.6 avg.) with an 8-yard reception....At San Francisco (Sept. 26): Played 18 snaps on offense, carrying the ball six times for 18 yards (3.6 avg.) with two receptions for 8 yards (4.0 avg.)...Vs. Pittsburgh (Oct. 3): Appeared on 29 snaps on offense and led the team with a season-high 81 yards rushing on 15 carries (5.4 avg.). Recorded a season-high five rushing first downs and racked up 56 yards on 11 carries (5.1 avg.) in the second half. Posted a 25-yard run down to the Pittsburgh 1-yard line in the third quarter, the longest run by a Packer this season, setting up a OB Aaron Rodgers TD pass to WR Randall Cobb on the next play...At Cincinnati (Oct. 10): Played 21 snaps, posting a career-high 49 receiving yards and a TD on four receptions (12.3 avg.). Caught a 12-yard TD pass from Rodgers early in the second quarter, the first receiving yards and a TD on four receptions (12.3 avg.). Caught a 12-yard TD pass from Rodgers early in the second quarter, the first receiving TD of his NFL career. Added 30 rushing yards on eight carries (3.8 avg.).

AJ D	ILLON'S N	FL REG	ULAR	-SEASC	N RUSI	IING/RE	CEIVII	NG ST	TATISTI	CS			
					RU	SHING				REC	EIVING		
DATE	TEAM	GP	GS	NO.	YDS.	AVG.	LG	TD	NO.	YDS.	AVG.	LG	TD
2020	Packers	11	0	46	242	5.3	30t	2	2	21	10.5	16	0
2021	Packers	5	0	38	166	4.4	25	0	9	88	9.8	24	1
NFL T	OTALS	16	0	84	408	4.9	30t	2	11	109	9.9	24	1

AJ D	ILLON'S I	NFL POS	TSE/	ASON RU	JSHING.	RECEIV	ING S	TATI	STICS				
					RU	SHING				REC	EIVING		
DATE	TEAM	GP	GS	NO.	YDS.	AVG.	LG	TD	NO.	YDS.	AVG.	LG	TD
2020	Packers	2	0	9	44	4.9	9	0	1	13	13.0	13	0
NFL T			0	9	44	4.9	9	0	1	13	13.0	13	0

# SINGLE-GAME HIGHS: PLISHING/PECELVING

ME INCHO. ROSHING/RESERVING		
21 vs. Tennessee Titans, Dec 27, 2020	<b>Longest Receptions</b>	24 at Cincinnati Bengals, Oct 10, 2021
		16 vs. Pittsburgh Steelers, Oct 03, 2021 1 more at 16.
81 vs. Pittsburgh Steelers, Oct 03, 2021	Receiving TDs	1 at Cincinnati Bengals, Oct 10, 2021
30t vs. Tennessee Titans, Dec 27, 2020	All-Purpose Yards	129 vs. Tennessee Titans, Dec 27, 2020
25 vs. Pittsburgh Steelers, Oct 03, 2021		97 vs. Pittsburgh Steelers, Oct 03, 2021
2 vs. Tennessee Titans, Dec 27, 2020	Most TDs	2 vs. Tennessee Titans, Dec 27, 2020
4 at Cincinnati Bengals, Oct 10, 2021		1 at Cincinnati Bengals, Oct 10, 2021
2 at San Francisco 49ers, Sep 26, 2021	Rushing Average	5.9 vs. Tennessee Titans, Dec 27, 2020
49 at Cincinnati Bengals, Oct 10, 2021		5.4 vs. Pittsburgh Steelers, Oct 03, 2021
16 vs. Pittsburgh Steelers, Oct 03, 2021	Receiving Average	12.3 at Cincinnati Bengals, Oct 10, 2021
1 more at 16.		
	15 vs. Pittsburgh Steelers, Oct 03, 2021 124 vs. Tennessee Titans, Dec 27, 2020 81 vs. Pittsburgh Steelers, Oct 03, 2021 301 vs. Tennessee Titans, Dec 27, 2020 25 vs. Pittsburgh Steelers, Oct 03, 2021 2 vs. Tennessee Titans, Dec 27, 2020 4 at Cincinnat Bengals, Oct 10, 2021 2 at San Francisco 49ers, Sep 26, 2021 49 at Cincinnati Bengals, Oct 10, 2021 16 vs. Pittsburgh Steelers, Oct 03, 2021	21 vs. Tennessee Titans, Dec 27, 2020 15 vs. Pittsburgh Steelers, Oct 03, 2021 124 vs. Tennessee Titans, Dec 27, 2020 81 vs. Pittsburgh Steelers, Oct 03, 2021 301 vs. Tennessee Titans, Dec 27, 2020 25 vs. Pittsburgh Steelers, Oct 03, 2021 2 vs. Tennessee Titans, Dec 27, 2020 4 at Cincinnat Bengals, Oct 10, 2021 2 at San Francisco 49ers, Sep 26, 2021 49 at Cincinnati Bengals, Oct 10, 2021 16 vs. Pittsburgh Steelers, Oct 03, 2021 Rushing Average 16 vs. Pittsburgh Steelers, Oct 03, 2021 Receiving Average

NFL debut: at Minnesota, 9/13/20 First NFL touchdown: vs. Tennessee, 12/27/20 (30-yard run) First NFL 100-yard game: vs. Tennessee, 12/27/20 (124 yards)

### CAREER TRANSACTIONS

2020 - Selected by Green Bay Packers in the second round (62nd overall) of '20 NFL Draft, April 24... Signed first contract, July 1... Placed on reserve/COVID-19, Nov. 2... Activated from reserve/COVID-19, Dec. 10... Activated from exempt/COVID-19, Dec. 12.

Ht: 6-2 | Wt: 209 | Born: August 29, 1994 | NFL Games Played/Started: 60/29 | Acquired: FA-21 (PS-ARI.)

- Career totals include 60 games played with 29 starts (Philadelphia, 2017-19 / Carolina, 2020), totaling 178 tackles (144 solo), 10 tackles for loss, five INTs and 34 passes defensed.
- » In his lone year with the Panthers in 2020, appeared in 14 games and made 11 starts, recording a career-high 62 tackles (50), while adding nine passes defensed.
- As a rookie in 2017, made significant contributions on defense during the Eagles' Super Bowl LII run, playing in 14 contests with five starts, tallying 24 stops (22), two INTs and a career- best 11 passes defensed.
- In six postseason appearances, has recorded 10 stops and one pass defensed.

2021 SEASON: Was signed to Green Bay's active roster on Oct. 6 off the Arizona Cardinals' practice squad... At Cincinnati (Oct. 10): Inactive (healthy scratch).

### REGULAR-SEASON COMPARISON: DEFENSIVE - CHICAGO BEARS

			1	<b>TACKLES</b>								P	MISC	
DATE OPP	W/L	GP/GS	TOT	SOLO	ASST	SACK	YDS.	INT	TFL	PD	QBH	TD	FF	FR
11/26/17 PHI vs. CHI	W	Р	2	2	0	0.0	0.0	0	0	2	0	0	0	0
11/3/19 PHI vs. CHI	W	Р	1	0	1	0.0	0.0	0	0	1	0	0	0	0
10/18/20 CAR vs. CHI	L	S	1	1	0	0.0	0.0	0	0	3	0	0	0	0
TOTALS	2/1	3/1	4	3	1	0.0	0.0	0	0	6	0	0	0	0

### POSTSEASON COMPARISON: DEFENSIVE - CHICAGO BEARS

			1	TACKLES								P	MISC	
DATE OPP	W/L	GP/GS	TOT	SOLO	ASST	SACK	YDS.	INT	TFL	PD	QBH	TD	FF	FR
1/6/19 PHI @ CHI	W	S	8	8	0	0.0	0.0	0	0	1	0	0	0	0
TOTALS	1/0	1/1	8	8	0	0.0	0.0	0	0	1	0	0	0	0

RASI	JL DOUG	LAS' NFL F	REC	BUL	AR	-SI	EAS	ON	DE	FEN	SIVI	E S	TAT	IS'	ΓIC	S											
							TAC	KLES	3			IN	TERC	EPT	101	IS							ST			MI	SC
YEAR	TEAM	GP	GS	TK	S	Α	TFL	YDS	SK	YDS	QBH	NO	YDS	LG	TD	PD	FF	FR	TD	YDS	TK	S	Α	FF	FR	S	Α
2017	Eagles	14	5	24	22	2	0	0	0.0	0.0	0	2	7	7	0	11	0	0	0	0	1	1	0	0	0	0	0
2018	Eagles	16	7	57	48	9	6	14	0.0	0.0	0	3	14	17	0	4	0	0	0	0	1	0	1	0	0	0	0
2019	Eagles	16	6	35	24	11	3	5	0.0	0.0	1	0	0	0	0	10	0	0	0	0	0	0	0	0	0	0	0
2020	Panthers	14	11	62	50	12	1	1	0.0	0.0	0	0	0	0	0	9	0	0	0	0	0	0	0	0	0	0	0
NFL TO	OTALS	60	29	178	144	34	10	20	0.0	0.0	1	5	21	17	0	34	0	0	0	0	2	1	1	0	0	0	0

RASI	JL DOU	GLAS' NFL	POS	T	SE	AS	SON	DE	FEN	ISIV	E ST	ΓΑΊ	TIST	IC:	S												
							T	ACKL	ES			IN	TERC	EPT	TION	S							ST			MI	SC
YEAR	TEAM	GP	GS	ΤK	S	Α	TFL	YDS	SK	YDS	QBH	NO	YDS	LG	TD	PD	FF	FR	TD	YDS	TK	S	А	FF I	FR	S	Α
2017	Eagles	3	0	0	0	0	0	0	0.0	0.0	0	0	0	0	0	0	0	0	0	0	0	0	0	0	0	0	0
2018	Eagles	2	2	10	10	0	0	0	0.0	0.0	0	0	0	0	0	1	0	0	0	0	0	0	0	0	0	0	0
2019	Eagles	1	0	0	0	0	0	0	0.0	0.0	0	0	0	0	0	0	0	0	0	0	0	0	0	0	0	0	0
NFL TO	OTALS	6	2	10	10	0	0	0	0.0	0.0	0	0	0	0	0	1	0	0	0	0	0	0	0	0	0	0	0

# SINGLE-GAME HIGHS: DEFENSIVE

Total Tackles	14 at Los Angeles Rams, Dec 16, 2018
	9 vs. Houston Texans, Dec 23, 2018
	1 more at 9.

Passes Defensed 3 vs. Chicago Bears, Oct 18, 2020

3 at New York Giants, Dec 29, 2019 .1 more at 3. Tackles For Loss

2 vs. Detroit Lions, Sep 22, 2019 1 at Tampa Bay Buccaneers, Sep 20, 2020 7 more at 1

Interceptions

Interception Return Yards

**Special Teams Tackles** 

1 at Washington, Dec 30, 2018 1 at Dallas Cowboys, Dec 09, 2018 ...3 more at 1.

17 at Dallas Cowboys, Dec 09, 2018 7 at Carolina Panthers, Oct 12, 2017 1 vs. Carolina Panthers, Oct 21, 2018 1 vs. Oakland Raiders, Dec 25, 2017

SINGLE-GAME HIGHS - POSTSEASON: DEFENSIVE

8 at Chicago Bears, Jan 06, 2019 Total Tackles Passes Defensed

2 at New Orleans Saints, Jan 13, 2019

1 at Chicago Bears, Jan 06, 2019

2021 GXG REGULAR SEASON (PACKERS)

DATE	OPPONENT	P/S	TK S A SK YDS INT PD FF FR TD
09/12	at Saints		NOT ON ROSTER
09/20	Lions		NOT ON ROSTER
09/26	at 49ers		NOT ON ROSTER
10/03	Steelers		NOT ON ROSTER
10/10	at Bengals		ON INACTIVE LIST
2021 T	OTALS		000000000000000

TRANSACTIONS: Selected by the Philadelphia Eagles in the third round (99th overall) of the 2017 NFL Draft...Waived by Philadelphia (9/5/20)...Claimed off waivers by the Carolina Panthers (9/6/20)...Placed on the Reserve/COVID-19 list (10/23/20)...Declared free agency (3/27/21)...Signed with the Las Vegas Raiders as an unrestricted free agent (4/19/21)...Waived by Las Vegas (8/23/21)...Signed with the Houston Texans as a free agent (8/25/21).

- Played in eight contests for the Packers in 2020, recording five tackles (two solo).
- Registered a career-best three tackles (two solo) at Tampa Bay (Oct. 18, 2020.

  Selected by the Packers with the second of two selections in the seventh round (No. 242 overall) of the 2020 NFL Draft, a pick >> obtained from Baltimore in 2018 in exchange for RB Ty Montgomery.

2021 SEASON: Has played in all five games as a reserve on defense and on special teams, logging four tackles, a half-sack and four QB hits (No. 3 on team)...At New Orleans (Sept. 12): Played a career-high 26 defensive snaps...Vs. Detroit (Sept. 20): Played on 13 defensive snaps, logging one tackle and his first career QB hit...At San Francisco (Sept. 26): Had two tackles (one solo), while adding a split sack with T.J. Slaton and also added two QB hits, a career best in both categories...Vs. Pitsburgh (Oct. 3): Played on 26 defensive snaps, recording one solo tackle...At Cincinnati (Oct. 10): Played on 20 snaps and logged one QB hit.

JONA	ATHAN G	ARVIN'S	NFL	RI	EG	U	LAI	R-SE	AS	ON I	DEFI	ENS	SIVE	S	ΓΑΊ	ris'	TIC	S									
							Т	ACKL	ES.			IN	TERC	EPT	TION	IS							ST			MI	SC
YEAR	TEAM	GP	GS	ΤK	S	Α	TFL	YDS	SK	YDS	QBH	NO	YDS	LG	TD	PD	FF	FR	TD	YDS	TK	S	Α	FF	FR	S	Α
2020	Packers	8	0	5	2	3	0	0	0.0	0.0	0	0	0	0	0	0	0	0	0	0	0	0	0	0	0	0	0
2021	Packers	5	0	4	3	1	0	0	0.5	3.5	4	0	0	0	0	0	0	0	0	0	0	0	0	0	0	0	0
NFL TO	OTALS	13	0	9	5	4	0	0	0.5	3.5	4	0	0	0	0	0	0	0	0	0	0	0	0	0	0	0	0

### **SINGLE-GAME HIGHS: DEFENSIVE**

Total Tackles 3 at Tampa Bay Buccaneers, Oct 18, 2020 2 at San Francisco 49ers, Sep 26, 2021

Sacks 0.5 at San Francisco 49ers, Sep 26, 2021

DATE	OPPONENT	P/S	TK S	A SK	YDS	INT	PD	FF	FR	TD
09/12	at Saints	Р	0.0	0.00	0.0	0	0	0	0	0
09/20	Lions	Р	11	0.00	0.0	0	0	0	0	0
09/26	at 49ers	Р	2 1	1 0.5	3.5	0	0	0	0	0
10/03	Steelers	Р	11	0.00	0.0	0	0	0	0	0
10/10	at Bengals	Р	0 0	0.00	0.0	0	0	0	0	0
2021 T	OTALS	5-0	43	10.5	3.5	0	0	0	0	0

- » Finished No. 2 on the team with five sacks and tied for No. 2 on the team with 11 QB hits last season. Also appeared in both
- postseason contests, finishing with 1½ sacks (No. 2 on the team) and three QB hits (tied for No. 1 on the team).
  Played in all 16 games as a rookie in 2019 and finished No. 5 on the team with 19 QB pressures. Also registered 30 tackles (14 solo), two sacks, three tackles for a loss, a fumble recovery and seven QB hits.
- Earned first-team All-Big Ten recognition from the league's coaches as a sophomore and as a junior at the University of
- Michigan, also earning second-team honors from *The Associated Press* in both of those seasons.

  Was part of Michigan defenses that ranked in the top three in the country in total defense in all three of his seasons with the Wolverines (No. 2 in 2018, No. 3 in 2017, No. 1 in 2016). Was named the 2015 All-USA Defensive Player of the Year by *USA Today* following his senior season at Paramus (N.J.) Catholic High School and was rated as the top prospect in the nation by Rivals.com, Scout.com and ESPN.

2021 SEASON: Has started all five contests in place of injured LB Za'Darius Smith and leads the team with 10 QB hits while also registering nine tackles (four solo), 1.5 sacks (No. 2 on the team) and a tackle for a loss...At New Orleans (Sept. 12): Played 37 snaps on defense and led the team with two QB hits...Vs. Detroit (Sept. 20): Played 44 snaps, registering two tackles (both solo) and led the team with two QB hits...At San Francisco (Sept. 26): Played on 51 defensive snaps, posting a tackle (assist), a half-sack and two QB hits. Early in the fourth quarter, combined with LB Oren Burks to sack QB Jimmy Garropolo for a loss of 4 yards to force a third-and-15...Vs. Pittsburgh (Oct. 3): Played on 38 snaps, tying his career high with six tackles while setting a career high with four solo tackles. Also led the team with two QB hits, registered a tackle for a loss and sacked QB Ben Roehtlisbeger for a loss of 6 yards in the fourth quarter. The sack forced a second-and-16, and two plays later the Steelers turned it over on downs as they failed to convert a fourth-and-5...At Cincinnati (Oct. 10): Posted five tackles (two solo) and a QB hit. Teamed up with DL Kenny Clark early in the second quarter to stop RB. Ice Mixon for a loss of 1 yard on second-and-15. the second quarter to stop RB Joe Mixon for a loss of 1 yard on second-and-3.

### **REGULAR-SEASON COMPARISON: DEFENSIVE - CHICAGO BEARS**

				- 1	ACKLES								N	/IISC	
DATE	OPP	W/L	GP/GS	TOT	SOLO	ASST	SACK	YDS.	INT	TFL	PD	QBH	TD	FF	FR
9/5/19	GB @ CHI	W	Р	0	0	0	0.0	0.0	0	0	0	1	0	0	0
12/15/1	9 GB vs. CHI	W	Р	3	3	0	1.0	6.0	0	1	0	1	0	0	0
1/3/21	GB @ CHI	W	Р	6	3	3	0.0	0.0	0	1	0	0	0	0	1
TOTALS	S	3/0	3/0	9	6	3	1.0	6.0	0	2	0	2	0	0	1

RASI	HAN GAI	RY'S NFL R	EGL	JL	AR	<b>-S</b>	EAS	ON	DE	FEN	SIVI	E S	TAT	IST	ГІС	S											
							T/	CKLE	S			IN	TERC	EPT	TION	IS							ST			MIS	SC
YEAR	TEAM	GP	GS	ΤK	S	Α	TFL	YDS	SK	YDS	QBH	NO	YDS	LG	TD	PD	FF	FR	TD	YDS	TK	S	A I	FF	FR	S	Α
2019	Packers	16	0	30	14	16	3	16	2.0	13.0	7	0	0	0	0	0	0	1	0	0	0	0	0	0	0	0	0
2020	Packers	15	4	35	19	16	5	27	5.0	31.0	11	0	0	0	0	1	0	1	0	1	0	0	0	0	0	0	0
2021	Packers	5	5	14	6	8	1	6	1.5	8.0	10	0	0	0	0	0	0	0	0	0	0	0	0	0	0	0	0
NFL TO	OTALS	36	9	79	39	40	9	49	8.5	52.0	28	0	0	0	0	1	0	2	0	1	0	0	0	0	0	0	0

RASI	HAN GAR	Y'S NFL P	OS'	TS	E/	۱S	ON	DEF	EN	SIV	E ST	ΑT	ISTI	CS	,												
							Ţ	ACKL	.ES			IN	TERC	EPT	ION	S							ST			MI	SC
YEAR	TEAM	GP	GS	TK	S	Α	TFL	YDS	SK	YDS	QBH	NO	YDS	LG	TD	PD	FF	FR	TD	YDS	ΤK	S	Α	FF	FR	S	Α
2019	Packers	2	0	2	0	2	0	0	0.0	0.0	0	0	0	0	0	0	0	0	0	0	0	0	0	0	0	0	0
2020	Packers	2	0	5	3	2	- 1	4	1.5	8.5	3	0	0	0	0	0	0	0	0	0	0	0	0	0	0	0	0
NFL T	OTALS	4	0	7	3	4	- 1	4	1.5	8.5	3	0	0	0	0	0	0	0	0	0	0	0	0	0	0	0	0

# SINGLE-GAME HIGHS: DEFENSIVE

Total Tackles 6 vs. Pittsburgh Steelers, Oct 03, 2021 6 at Chicago Bears, Jan 03, 2021

...1 more at 6.

1.5 vs. Philadelphia Eagles, Dec 06, 2020 Sacks 1.5 vs. Detroit Lions, Sep 20, 2020

1 at Indianapolis Colts, Nov 22, 2020 Passes Defensed

Fumble Recoveries 1 at Chicago Bears, Jan 03, 2021

1 vs. Denver Broncos, Sep 22, 2019 1 vs. Pittsburgh Steelers, Oct 03, 2021 Tackles For Loss 1 at Chicago Bears, Jan 03, 2021

...7 more at 1.

NFL debut: at Chicago, 9/5/19 First NFL sack: vs. Denver, 9/22/19 (J.Flacco)

CAREER TRANSACTIONS
2019 - Selected by Green Bay Packers as first of two choices in the first round (12th overall) of '19 NFL Draft. April 25...Signed first contract, May 3.

DATE	OPPONENT	P/S	TK S A	SK	YDS	INT	PĎ	FF	FR	TD	
09/12	at Saints	S	000	0.0	0.0	0	0	0	0	0	
09/20	Lions	S	202	0.0	0.0	0	0	0	0	0	
09/26	at 49ers	S	101	0.5	2.0	0	0	0	0	0	
10/03	Steelers	S	642	1.0	6.0	0	0	0	0	0	
10/10	at Bengals	S	523	0.0	0.0	0	0	0	0	0	
2021 T	OTALS	5-5	1468	1.5	8.0	0	0	0	0	0	

Signed off Tampa Bay's practice sqaud on Sept. 17.
 Made his NFL debut in Week 5 of 2021 at Cincinnati.
 Orginally entered the NFL as an undrafted free agent with the Dallas Cowboys in 2020.

Played at North Texas (2016-19), totaling 67 tackles and 17 sacks.

2021 SEASON: Made his NFL debut in Week 5 at Cincinnati...Has been inactive for three games (healthy scratch)...Vs. Detroit (Sept. 26): Inactive (healthy scratch)...Vs. Pittsburgh (Oct. 3): Inactive (healthy scratch)...At Cincinnati (Oct. 10): Made his NFL debut, playing on 19 defensive snaps.

### **LA'DARIUS HAMILTON'S NFL REGULAR-SEASON DI** GS TK S A TFL YDS SK YDS QBH NO YDS LG TD PD FF FR TD YDS TK S A FF FR S A YEAR TEAM GP 0 0 0 0 0 0 0 0 0 0 0 0 0 0 0 0 0 0 Packers 1 0.0 0.0 0 0 0 0 0 0 0 0 NFL TOTALS 0 0 0 0 0.0 0.0 0 0 0 0 0 0 0 0 0



Ht: 6-4 | Wt: 296 | Born: April 29, 1997 | NFL Games Played/Started: 1/0 | Acquired: D6b-20

- » Spent the first five weeks of the 2020 regular season on the Packers' practice squad before being placed on injured reserve-
- practice squad on Oct. 13.

  Was selected by the Packers with the second of three picks in the sixth round (No. 208 overall) of the 2020 NFL Draft.

  Started 49 games at center over four years at Oregon, earning second-team All-Pacific-12 honors from *The Associated Press* his final two seasons and honorable mention from the conference's coaches all four seasons.

2021 SEASON: Has appeared in one game...Dressed, but did not play in two games and has been inactive (healthy scratch) for two games (Weeks 1-2)...At New Orleans (Sept. 12): Inactive (healthy scratch)...Vs. Detroit (Sept. 20): Inactive (healthy scratch)...At San Francisco (Sept. 26): Was active on gameday for the first time in his career, but did not see any action...Vs. Pittsburgh (Oct. 3): Was active for the second straight week, but did not play...At Cincinnati (Oct. 10): Made his NFL debut, appearing on nine plays on special teams.

### DATE TEAM GP 2021 0 Packers 1 **NFL TOTALS** 1 0

2021	OVO I		LAIL OLAGOII (FAGIL	-110/	
DATE	OPPONENT	P/S		W/L	SCORE
09/12	at Saints		ON INACTIVE LIST	L	3-38
09/20	Lions		ON INACTIVE LIST	W	35-17
09/26	at 49ers		DID NOT PLAY (NON-INJURY)	W	30-28
10/03	Steelers		DID NOT PLAY (NON-INJURY)	W	27-17
10/10	at Bengals	Р		W	25-22+
2021 TOT	ALS	1-0		4-1	

<sup>+ -</sup> Overtime

Signed by Green Bay as an undrafted free agent on May 14, 2021.
Played his graduate season at lowa (2020), starting all eight games at defensive tackle after spending three seasons at Northern Illinois (2017-19), where he appeared in 39 games with 29 starts.

2021 SEASON: Has played in two games as a reserve...At New Orleans (Sept. 12): Inactive (healthy scratch)...Vs. Detroit (Sept. 20): Inactive (healthy scratch)...At San Francisco (Sept. 26): Made his NFL debut, playing four snaps on special teams...Vs. Pittsburgh (Oct. 3): Played on three defensive snaps, the first defensive action of his career, and also saw three snaps on special teams...At Cincinnati (Oct. 10): Inactive (healthy scratch).

### JACK HEFLIN'S NFL REGULAR-SEASON DEFENSIVE STATISTICS GS TK S A TFL YDS SK YDS QBH NO YDS LG TD PD FF FR TD YDS TK S A FF FR S A YEAR TEAM GP 0 0 0 0 0 0 0 0 0 0 0 0 0 0 0 0 0 0 Packers 2 0.0 0.0 0 0 0 0 0 0 0 0 0 0 0 2 0 0.0 0.0 0 0 0 0 0 0 0 0 0 0 NFL TOTALS

- Selected by the Packers in the seventh round (No. 256 overall) of the 2021 NFL Draft, the first RB drafted out of Mississippi State by Green Bay since Ode Burrell (third round) in 1964.
- As a senior in 2020, set the single-game school record for receiving yards by an RB with 158 at LSU and tied the school mark
- for catches in a game (WR Eric Moulds, 1995) with 15 at Kentucky.

  Earned first-team All-Southeastern Conference honors from *The Associated Press* as a junior in 2019 after posting a career-
- high 1,350 rushing yards (No. 4 in school history) and a career-best 10 rushing TDs.
  Registered four 150-yard rushing games as a junior, the most in a single season in school history, and was the lone running back in the SEC to average 100-plus rushing yards per game (103.9) in 2019.

2021 SEASON: Has appeared in all five games, seeing time on offense and special teams...Has posted 22 rushing yards on seven carries (3.1 avg.), one reception for 5 yards and eight kickoff return yards for 163 yards (20.4 avg.)...At New Orleans (Sept. 12): Rushed for 14 yards on five carries (2.8 avg.) in his NFL debut along with two kickoff returns for 29 yards (14.5 avg.)... Vs. Detroit (Sept. 20): Returned two kickoffs for 60 yards (30.0 avg.), highlighted by a career-long 4-yarder out to the Green Bay 4 midway through the second quarter that helped set up a TD drive. The return was the longest by a Green Bay rookie since WR Ty Montgomery's 46-yard return at Chicago on Sept. 13, 2015. Added two carries for 8 yards (4.0 avg.)...At San Francisco (Sept. 26): Posted one kickoff return for 21 yards...Vs. Pittsburgh (Oct. 3): Returned two kickoffs for 37 yards (18.5 avg.)...At Clincinnati (Oct. 10): Posted his first career reception, a 5-yard pickup on a screen from QB Aaron Rodgers on the opening drive of the game, and one kickoff return for 16 yards. kickoff return for 16 vards.

<b>KYLI</b>	N HILL'S	NFL REC	GULAI	R-SEAS	ON RUS	HING/R	ECEIV	ING S	TATIST	ICS			
					RU	SHING				REC	EIVING		
DATE	TEAM	GP	GS	NO.	YDS.	AVG.	LG	TD	NO.	YDS.	AVG.	LG	TD
2021	Packers	5	0	7	22	3.1	8	0	1	5	5.0	5	0
NFL TO	OTALS	5	0	7	22	3.1	8	0	1	5	5.0	5	0

KYLI	N HILL'S	NFL REGUI	LAR-SE	SON RE	TURN	STAT	ISTICS					
			KICKOFF	RETURNS					PUNT RETU	JRNS		
DATE	TEAM	RET.	YDS.	AVG.	LG	TD	NO.	FC	YDS.	AVG.	LG	TD
2021	Packers	8	163	20.4	41	0	0	0	0	0.0	0	0
NFL TO	OTALS	8	163	20.4	41	0	0	0	0	0.0	0	0

# SINGLE-GAME HIGHS: RUSHING/RECEIVING

Rush Attempts	5 at New Orleans Saints, Sep 12, 2021	All-Purpose Yards	68 vs. Detroit Lions, Sep 20, 2021
	2 vs. Detroit Lions, Sep 20, 2021		43 at New Orleans Saints, Sep 12, 2021
Rushing Yards	14 at New Orleans Saints, Sep 12, 2021	Kickoff Returns	2 vs. Pittsburgh Steelers, Oct 03, 2021
	8 vs. Detroit Lions, Sep 20, 2021		2 vs. Detroit Lions, Sep 20, 2021
Longest Runs	8 at New Orleans Saints, Sep 12, 2021		1 more at 2.
	5 vs. Detroit Lions, Sep 20, 2021	Kickoff Return Yards	60 vs. Detroit Lions, Sep 20, 2021
Longest Receptions	5 at Cincinnati Bengals, Oct 10, 2021		37 vs. Pittsburgh Steelers, Oct 03, 2021
	* * * * * * * * * * * * * * * * * * * *	Longest Kickoff Return	41 vs. Detroit Lions, Sep 20, 2021
			21 vs. Pittsburgh Steelers, Oct 03, 2021
			1 more at 21.

### 2021 GYG PEGIJI AP SEASON (PACKERS)

				RU	SHING				REC	EIVING		
DATE	OPPONENT	P/S	NO.	YDS.	AVG.	LG	TD	NO.	YDS.	AVG.	LG	TD
09/12	at Saints	Р	5	14	2.8	8	0	0	0	0.0	0	0
09/20	Lions	Р	2	8	4.0	5	0	0	0	0.0	0	0
09/26	at 49ers	Р	0	0	0.0	0	0	0	0	0.0	0	0
10/03	Steelers	Р	0	0	0.0	0	0	0	0	0.0	0	0
10/10	at Bengals	Р	0	0	0.0	0	0	1	5	5.0	5	0
2021 T	OTALS	5-0	7	22	3.1	8	0	1	5	5.0	5	0

2021	2021 GAG REGULAR SEASON (FACRERS)														
				KICKOFF	RETURI	NS			P	UNT RET	URNS				
DATE	OPPONENT	P/S	RET	YDS	AVG	LG	TD	NO	FC	YDS	AVG	LG	TD	W/L	SCORE
09/12	at Saints	Р	2	29	14.5	17	0	0	0	0	0.0	0	0	L	3-38
09/20	Lions	Р	2	60	30.0	41	0	0	0	0	0.0	0	0	W	35-17
09/26	at 49ers	Р	1	21	21.0	21	0	0	0	0	0.0	0	0	W	30-28
10/03	Steelers	Р	2	37	18.5	21	0	0	0	0	0.0	0	0	W	27-17
10/10	at Bengals	Р	1	16	16.0	16	0	0	0	0	0.0	0	0	W	25-22+
2021 T	OTALS	5-0	8	163	20.4	41	0	0	0	0	0.0	0	0	4-1	

<sup>+ -</sup> Overtime

AT A GLANCE

» Last name is pronounced John Charles.

- » Named a first team All American by the Walter Camp Football Foundation, second-team All American by Sporting News and PFF College and third-team All-American by Phil Steele's College Football after leading the nation with 17 passes defensed in 2020.
- \*\* Also earned first-team All-Sun Belt honors, was named PFF's Sun Belt Player of the Year and was a semifinalist for the Bednarik Award (nation's too defender) and the Thorne Award (nation's too defensive back) as a senior.
- Bednarik Award (nation's top defender) and the Thorpe Award (nation's top defensive back) as a senior.

  Appeared in all 14 games with 13 starts at cornerback in 2019 and was named third team All Sun Belt by PFF College.
- Saw action in 24 games over his first two seasons (2017-18), contributing on special teams and as the third cornerback.
  Named second team All Broward County by the Miami Herald as a senior at Miramar (Fla.) High School and was selected to represent Broward County in the 2015 Dade vs. Broward all star game.

2021 SEASON: Has played in three games as a reserve and has logged a solo tackle on defense and a tackle (assist) on special teams...At New Orleans (Sept. 12): Inactive (healthy scratch)...Vs. Detroit (Sept. 20): Inactive (healthy scratch)...At San Francisco (Sept. 26): Made his NFL debut, playing 14 snaps on special teams...Vs. Pittsburgh (Oct. 3): Played on six defensive snaps, 12 special teams snaps and logged his first career solo tackle on defense...At Cincinnati (Oct. 10): Played on one defensive snap and on 15 special teams snaps, recording one special teams tackle (assist).

# SHEMAR JEAN-CHARLES' NFL REGULAR-SEASON DEFENSIVE STATISTICS TACKLES INTERCEPTIONS S' YEAR TEAM GP GS | TK | S | A | TFL | YDS | SK | YDS | QBH | NO | YDS | LG | TD | PD | FF | FR | TD | YDS | TK | S | A | TEAM SK | YDS | QBH | NO | YDS | LG | TD | PD | FF | FR | TD | YDS | TK | S | A | TEAM

YEAR TEAM GS TK S A TFL YDS SK YDS QBH NO YDS LG TD PD FF FR TD YDS TK S A FF FR S A 1 1 0 0 0 0 0 0 0 1 0 1 0 0 0 0 2021 3 0 0 0.0 0.0 0 0 0 0 Packers 1 0 1 0 0 0 0 3 1 1 0 0 0.0 0.0 0 0 0 0 0 0 0 0 0 0 **NFL TOTALS** 

2021	GAG REGU	LAK SEA	SUR	( -	UN		"			
DATE	OPPONENT	P/S	TK S A	SK	YDS	INT I	PD	FF	FR	TD
09/12	at Saints			ON	INAC	TIVE	LI	ST		
09/20	Lions				INAC					
09/26	at 49ers	Р	000	0.0	0.0	0	0	0	0	0
10/03	Steelers	Р	110	0.0	0.0	0	0	0	0	0
10/10	at Bengals	Р	000	0.0	0.0	0	0	0	0	0
2021 T	OTALS	3-0	110	0.0	0.0	0	0	0	0	0

Ht: 6-5 | Wt: 311 | Born: December 26, 1995 | NFL Games Played/Started: 34/32 | Acquired: D2-19

- Was selected to his first career Pro Bowl last season, becoming just the third offensive lineman in team history to be named to the Pro Bowl within his first two seasons in the NFL (Derel Teteak, 1952; Charley Brock, 1940). Started games at three different positions in 2020 (12 at LG, three at C, one at RT), becoming the first Green Bay offensive lineman to start a game at guard, center and tackle in the same season since the 1970 AFL-NFL merger.
- " Was part of a line that allowed one sack or zero sacks in a league-best 13 games last season, tied for the most in a season in
- team history (2004) Was named to the PFWA All-Rookie team in 2019, only the second Packers guard to be selected since 1974 (Daryn Colledge,
- 2006), after appearing in all 16 games with 14 starts at LG.

  Helped clear the way for RB Aaron Jones, who posted 1,084 rushing yards and a career-best 16 rushing TDs, which was tied for the NFL lead in 2019 and was the second most in team history behind only FB Jim Taylor (19 in 1962).

2021 SEASON: Has started two games at LT (Weeks 1-2) and was inactive (ankle) in Weeks 3-5...At New Orleans (Sept. 12): Started at LT for the first time in his career and appeared on all 57 snaps. Made a tackle of GB Paulson Adebo at the New Orleans 40 early in the third quarter on a OB Aaron Rodgers interception... Vs. Detroit (Sept. 20): Started at LT and played all 65 snaps, protecting Rodgers as he connected on 22 of 27 passes for 255 yards and four TDs with no INTs (145.6 rating)...At San Francisco (Sept. 26): Inactive due to an ankle injury, his first NFL game missed due to injury as his streak of 34 consecutive games played came to an end...Vs. Pittsburgh (Oct. 3): Inactive (ankle)...At Cincinnati (Oct. 10): Inactive (ankle).

ELGT	ON JENK	INS' NFI	L REG	ULAR-SEASON STATISTICS
DATE	TEAM	GP	GS	
2019	Packers	16	14	
2020	Packers	16	16	
2021	Packers	2	2	
NFL TO	DTALS	34	32	

ELG1	TON JENI	KINS' NFL	. POS	TSEASON STATISTICS
DATE	TEAM	GP	GS	
2019	Packers	2	2	
2020	Packers	2	2	
NFL T	OTALS	4	4	

NFL debut: at Chicago, 9/5/19 NFL first start: vs. Denver. 9/22/19

CAREER TRANSACTIONS
2019 - Selected by Green Bay Packers in the second round (44th overall) of '19 NFL Draft, April 26...Signed first contract, May 13.

DATE	OPPONENT	P/S		W/L	SCORE
09/12	at Saints	S		L	3-38
09/20	Lions	S		W	35-17
09/26	at 49ers		ON INACTIVE LIST	W	30-28
10/03			ON INACTIVE LIST	W	27-17
10/10			ON INACTIVE LIST	W	25-22+
2021 TO	TALS	2-2		4-1	

Ht: 5-9 | Wt: 208 | Born: December 2, 1994 | NFL Games Played/Started: 59/47 | Acquired: D5b-17

- Is one of only two players in NFL history to post 3,000-plus rushing yards (3,364) and 35-plus rushing TDs (37) with an average of 5.00-plus yards per carry (5.17) in their first four seasons, joining RB Jim Brown (1957-60).

  Among RBs with 600-plus career carries, ranks No. 9 in league history with an average of 5.09 yards per carry.

  Ranks No. 3 in the NFL in rushing TDs (27) and No. 2 in total TDs (35) since 2019.

  Is one of only three players in the NFL to post 2,000-plus rushing yards and 25-plus rushing TDs over the past two seasons (Derrick Henry, Dalvin Cook). Became the first Packer to hit those marks over a two-season span since FB Jim Taylor 1962-63)
- Ranked No. 4 in the NFL with 37 rushing TDs from 2017-20, the most in franchise history by a player in his first four seasons
- Rainked No. 4 in the NFL with 37 rushing 10s from 2017-20, the most in tranchise history by a player in his first lour seasons in the league (Taylor, 33).

  Ranked No. 4 in the league in rushing yards with a career-high 1,104 yards and nine TDs on 201 carries (5.49 avg.) last season, setting a single-season franchise mark for yards per carry (min. 200 att.) as he surpassed Taylor's mark of 5.42 yards per carry in 1962 (272-1,474).

  Was tied for the NFL lead in rushing TDs (16) in 2019, the second most in team history behind only. Taylor (19 in 1962), and was tied for the league lead with 19 total TDs, which tied for the second most in franchise annals behind only RB Ahman Green
- (20 in 2003).
- Ranked No. 1 in the league in vards per carry (5.47) in 2018 (min. 100 att.), the first Packer to lead the league in the category since the NFL went to a 16-game schedule in 1978
- Among players with 100-plus carries, holds two of the top three single-season marks in team history for yards per carry (5.49 in 2020 and 5.47 in 2018).

2021 SEASON: Has started all five games and has posted 309 rushing yards and two TDs on 70 carries (4.4 avg.)...Ranks No. 2 on the team with 17 receptions for 132 yards (7.8 avg.) and three TDs...Is tied for No. 5 in the league with a team-high five total TDs...Has posted five TDs in the first three games in each of the last two seasons (2020-21), becoming the first Packer since 1950 to The summer of the last two seasons (2020-21), becoming the first Packer since 1950 to register five total TDs in the first three games in each of the last two seasons (2020-21), becoming the first Packer since 1950 to register five total TDs in the first three games of a season in back-to-back years... At New Orleans (Sept. 12): Started at RB and carried the ball five times for 9 yards (1.8 avg.) along with two receptions for 13 yards (6.5 avg.)... Vs. Detroit (Sept. 20): Caught six passes for 48 yards (8.0 avg.) and a career-high three TDs along with 67 yards and a TD on 17 carries (3.9 avg.). Became the first Green Bay RB to register three receiving TDs in a game since Andy Uram (vs. Chicago Cardinals, 1942). Added a fourth-quarter rushing TD, giving him four TDs in a game for the second time in his career (four rushing TDs at Dallas in 2019). Became the eighth NFL RB since 1950 with a rushing TD and three-plus receiving TDs in a game and only the third (Jamaal Charles, 2013; Danny Woodhead, 2015) to also have six-plus receptions. With the four total TDs, Jones tied the single-game Lambeau Field record (last by Panthers RB DeAngelo Williams in 2008). It marked his fourth career game with three-plus total TDs, tied with RB Paul Hornung for No. 3 in team history behind only WR Don Hutson (nine) and FB Jim Taylor (eight)... At Sarracisco (Sept. 26): Led the team with 82 rushing yards and a TD on 19 carries (4.3 avg.) along with two receptions for 14 yards (7.0 avg.). Scored from 3 yards out with just over a minute remaining in the first half to give Green Bay a 17-0 lead...Vs. Pittsburgh (Dct. 3): Rushed for 48 yards on 15 attempts (3.2 avg.) and posted a season-high 51 receiving yards on three catches (17.0 avg.), highlighted by a season-long 26-yard grab over the middle in the third quarter down to the Pittsburgh 11. Posted his first career kickoff return, fielding Chris Boswell's kick at the Green Bay 15 and returning it 10 yards... At Cincinnati (0ct. 10): Started and posted a season-high of yards "At Cincin

AAR	ON JONE	S' NFL R	EGUL	AR-SE	ASON RI	JSHING	RECE	IVING	STATI	STICS			
					RU	SHING				REC	EIVING		
DATE	TEAM	GP	GS	NO.	YDS.	AVG.	LG	TD	NO.	YDS.	AVG.	LG	TD
2017	Packers	12	4	81	448	5.5	46t	4	9	22	2.4	9	0
2018	Packers	12	8	133	728	5.5	67	8	26	206	7.9	24t	1
2019	Packers	16	16	236	1,084	4.6	56t	16	49	474	9.7	67t	3
2020	Packers	14	14	201	1,104	5.5	77t	9	47	355	7.6	30	2
2021	Packers	5	5	70	309	4.4	57	2	17	132	7.8	26	3
NFL TO	OTALS	59	47	721	3,673	5.1	77t	39	148	1,189	8.0	67t	9

AAR	ON JONES	' NFL P	OSTS	EASON	RUSHIN	IG/RECE	IVING	STA	TISTICS				
					RUS	SHING				REC	EIVING		
DATE	TEAM	GP	GS	NO.	YDS.	AVG.	LG	TD	NO.	YDS.	AVG.	LG	TD
2019	Packers	2	2	33	118	3.6	23	3	6	31	5.2	9t	1
2020	Packers	2	2	20	126	6.3	60	1	5	21	4.2	14	0
NFL TO	OTALS	4	4	53	244	4.6	60	4	11	52	4.7	14	1

### SINGLE-GAME HIGHS: RUSHING/RECEIVING

25 at Detroit Lions, Dec 29, 2019 23 at Minnesota Vikings, Dec 23, 2019

..1 more at 23.

**Rushing Yards** 168 vs. Detroit Lions, Sep 20, 2020 154 at Minnesota Vikings, Dec 23, 2019 Longest Runs 77t vs. Philadelphia Eagles, Dec 06, 2020

75t vs. Detroit Lions, Sep 20, 2020 4 at Dallas Cowboys, Oct 06, 2019 Rushing TDs 3 vs. Carolina Panthers, Nov 10, 2019 Receptions 7 at Kansas City Chiefs, Oct 27, 2019

7 at Dallas Cowboys, Oct 06, 2019 Receiving Yards 159 at Kansas City Chiefs, Oct 27, 2019 75 at Dallas Cowboys, Oct 06, 2019

Longest Receptions 67t at Kansas City Chiefs, Oct 27, 2019 50 at Kansas City Chiefs, Oct 27, 2019

Receiving TDs All-Purpose Yards

Longest Kickoff Return Miscellaneous Tackles Most TDs

Rushing Average Receiving Average 3 vs. Detroit Lions, Sep 20, 2021 2 at Kansas City Chiefs, Oct 27, 2019 236 vs. Detroit Lions, Sep 20, 2020 226 at Kansas City Chiefs, Oct 27, 2019 10 vs. Pittsburgh Steelers, Oct 03, 2021 1 at Minnesota Vikings, Dec 23, 2019

4 vs. Detroit Lions, Sep 20, 2021 4 at Dallas Cowboys, Oct 06, 2019 9.7 vs. Miami Dolphins, Nov 11, 2018 9.4 vs. Tennessee Titans, Dec 27, 2020 22.7 at Kansas City Chiefs, Oct 27, 2019 17.0 vs. Pittsburgh Steelers, Oct 03, 2021

...1 more at 17.0.

100-YARD RECEIVING GAMES (1): REGULAR-SEASON

DATE	TEAM	NO.	YDS.	AVG.	LG	TD
10/27/19	at Chiefs	7	159	22.7	67t	2
100-YAI	RD RUSHING	GAMES (12): RE	GULAR-SEASON			
DATE	TEAM	ATT.	YDS.	AVG.	LG	TD
10/08/17	at Cowboys	19	125	6.6	22	1
10/22/17	SAINTS	17	131	7.7	46t	1
11/11/18	DOLPHINS	15	145	9.7	67	2
09/15/19	VIKINGS	23	116	5.0	15	1
10/06/19	at Cowboys	19	107	5.6	18t	4
12/08/19	WASHINGTON	16	134	8.4	42	1
12/23/19	at Vikings	23	154	6.7	56t	2
12/29/19	at Lions	25	100	4.0	14	0
09/20/20	LIONS	18	168	9.3	75t	2
12/06/20	EAGLES	15	130	8.7	77t	1
12/19/20	PANTHERS	20	145	7.3	46	1
10/10/21	at Bengals	14	103	7.4	57	0

NFL debut: at Atlanta, 9/17/17

First NFL start: at Dallas, 10/8/17 First NFL touchdown: vs. Chicago, 9/28/17 (2-yard run) First NFL 100-yard game: at Dallas, 10/8/17 (125 yards)

# CAREER TRANSACTIONS

2017 - Selected by Green Bay Packers as second of two choices in the fifth round (182nd overall) of '17 NFL Draft, April 29 (free agency compensatory pick)...Signed first contract, May 5.

2021	GXG REGU	JLAR SE	ASON (P	ACKERS	)							
				RU	SHING				REC	EIVING		
DATE	OPPONENT	P/S	NO.	YDS.	AVG.	LG	TD	NO.	YDS.	AVG.	LG	TD
09/12	at Saints	S	5	9	1.8	3	0	2	13	6.5	7	0
09/20	Lions	S	17	67	3.9	9	1	6	48	8.0	13	3
09/26	at 49ers	S	19	82	4.3	12	1	2	14	7.0	11	0
10/03	Steelers	S	15	48	3.2	15	0	3	51	17.0	26	0
10/10	at Bengals	S	14	103	7.4	57	0	4	6	1.5	5	0
2021 T	OTALS	5-5	70	309	4.4	57	2	17	132	7.8	26	3

Ht: 6-3 | Wt: 288 | Born: September 26, 1996 | NFL Games Played/Started: 34/13 | Acquired: D5-19

- Last name is pronounced kee-kee.
- » In 2020, tied for No. 3 on the team with four sacks and finished No. 4 with eight QB hits, leading Green Bay's defensive linemen in both categories.
- Played in 14 games as a rookie in 2019 and posted 11 tackles (seven solo) and a QB pressure. Also saw action in both playoff contests and recorded three tackles (all solo), including a tackle for a loss.
- » Moved into the starting lineup early in his sophomore campaign and went on to start the final 35 games of his career. Did not miss a game at Texas A&M, appearing in all 52 contests from 2015-18.
- Started all 13 games for the Aggles as a senior in 2018 and led the team with a career-high seven sacks. Ranked No. 2 on the team with a career-best 11 tackles for a loss.
- Earned all-state honors as a senior at George Ranch High School in Richmond, Texas, after recording 60 tackles, 10 tackles for a loss and five sacks.

2021 SEASON: Has played in all five games with four starts at DE, logging eight tackles (one solo), a sack, a forced fumble and two PDS...AI New Orleans (Sept. 12): Started and played 31 snaps, logging two tackles (both assists)... Vs. Detroit (Sept. 20): Started and appeared on 32 defensive snaps and had an assisted tackle...AI San Francisco (Sept. 26): Started and played on 42 defensive snaps, logging two tackles (both assisted)...Vs. Pitsburgh (Oct. 3): Recorded a strip-sack on Steelers OB Be Roethlisberger, which was recovered by DL Kenny Clark, his first sack of the season and the second forced fumble of his career. The turnover gave Green Bay the ball at the Steelers' 23-yard line, which led to a Packers TD to extend their lead to 14-7 early in the second quarter. Also added a PD...At Cincinnati (Oct. 10): Played on 31 snaps and logged two tackles (both assisted).

KING	SLEY	KEKE'S N	FL RE	Gl	JL/	٩R	-SE	ASO	N E	EFE	NSI	VE	STA	ΙΤΙ	ST	ICS	,										
							T/	ACKLI	S			IN	TERC	EPT	TION	IS							ST			MIS	SC
YEAR	TEAM	GP	GS	TK	S	Α	TFL	YDS	SK	YDS	QBH	NO	YDS	LG	TD	PD	FF	FR	TD	YDS	TK	S	ΑI	FF	FR	S	Α
2019	Packers	14	0	11	7	4	0	0	0.0	0.0	1	0	0	0	0	0	0	0	0	0	0	0	0	0	0	0	0
2020	Packers	15	9	21	12	9	3	21	4.0	27.0	8	0	0	0	0	2	1	0	0	0	0	0	0	0	0	0	0
2021	Packers	5	4	8	1	7	0	0	1.0	6.0	0	0	0	0	0	1	1	0	0	0	0	0	0	0	0	0	0
NFL TO	OTALS	34	13	40	20	20	3	21	5.0	33.0	9	0	0	0	0	3	2	0	0	0	0	0	0	0	0	0	0

KING	GSLEY K	EKE'S NFL	. PO	ST	'SI	E/	SO	N D	EFE	NSI	VE S	ST/	ATIS	TIC	cs												
							T	ACKL	.ES			IN	TERC	EPT	TION	IS							ST			MIS	SC
YEAR	TEAM	GP	GS	TK	S	Α	TFL	YDS	SK	YDS	QBH	NO	YDS	LG	TD	PD	FF	FR	TD	YDS	ΤK	S	Α	FF	FR	S	Α
2019	Packers	2	0	3	3	0	1	- 1	0.0	0.0	0	0	0	0	0	0	0	0	0	0	0	0	0	0	0	0	0
NFL T	OTALS	2	0	3	3	0	1	- 1	0.0	0.0	0	0	0	0	0	0	0	0	0	0	0	0	0	0	0	0	0

# SINGLE-GAME HIGHS: DEFENSIVE

Total Tackles 5 at Tampa Bay Buccaneers, Oct 18, 2020 Forced Fumbles 1 at New Orleans Saints, Sep 27, 2020 4 vs. Philadelphia Eagles, Dec 06, 2020 Tackles For Loss 2 vs. Philadelphia Eagles, Dec 06, 2020 ..1 more at 4. 1 at New Orleans Saints, Sep 27, 2020

2.0 vs. Philadelphia Eagles, Dec 06, 2020 2.0 at New Orleans Saints, Sep 27, 2020 Sacks Passes Defensed 1 vs. Pittsburgh Steelers, Oct 03, 2021

1 at Detroit Lions, Dec 13, 2020 ...1 more at 1.

NFL debut: vs. Denver, 9/22/19 First NFL start: at Minnesota, 9/13/20

First NFL sack: at New Orleans, 9/27/20 (D.Brees)

CAREER TRANSACTIONS
2019 - Selected by Green Bay Packers in the fifth round (150th overall) of '19 NFL Draft, April 27...Signed first contract, May 3.

DATE	OPPONENT	P/S	TKS	A SK	YDS	INT	PD	FF	FR	TD
09/12	at Saints	S	20	2 0.0	0.0	0	0	0	0	0
09/20	Lions	S	10	1 0.0	0.0	0	0	0	0	0
09/26	at 49ers	S	20	2 0.0	0.0	0	0	0	0	0
10/03	Steelers	S	11	0 1.0	6.0	0	1	1	0	0
10/10	at Bengals	P	20	2 0.0	0.0	0	0	0	0	0
2021 T	OTALS	5-4	81	71.0	6.0	0	1	1	0	0

Ht: 6-8 | Wt: 321 | Born: January 16, 1990 | NFL Games Played/Started: 108/47 | Acquired: FA-21

Signed by the Packers as a free agent on July 29, 2021.
 Has played in 104 regular-season games with 47 starts with the Tennessee Titans (2016-20) and the Philadelphia Eagles (2012-15). Has started 30 games at RT, four at LT, four at RG, two at LG and seven as an extra tight end.
 Started all 16 regular-season games for the first time in his career in 2020, helping RB Derrick Henry lead the NFL and set a team record with 2,027 rushing yards. Was part of a line that helped Tennessee rank No. 2 in the NFL in rushing offense (168.1 ypg) and tied for No. 2 in total offense (396.4 ypg).
 Was originally selected by the Eagles in the fifth round (No. 153 overall) of the 2012 NFL Draft.

2021 SEASON: Has appeared in four games on special teams...At New Orleans (Sept. 12): Appeared on one snap on special teams in his Green Bay debut...Vs. Detroit (Sept. 20): Played five snaps on special teams (extra points)...At San Francisco (Sept. 26): Appeared on six plays on special teams...Vs. Pittsburgh (Oct. 3): Played six snaps on special teams...At Cincinnati (Oct. 10): Dressed, but did not see any action after being limited during the week (illness/back).

DEN	MIS KEI	LY'S NFL	PEGII
DEN	NIS REL	LIJNEL	REGU
DATE	TEAM	GP	GS
2012	Eagles	13	10
2014	Eagles	3	3
2015	Eagles	14	2
2016	Titans	16	6
2017	Titans	16	1
2018	Titans	11	5
2019	Titans	15	4
2020	Titans	16	16
2021	Packers	4	0
NFL T	OTALS	108	47

•	DENI	NIS KELI	LY'S NFL I	POSTS	SEASON STATISTICS	S	
ı	DATE	TEAM	GP	GS			
2	2017	Titans	2	0			
2	2019	Titans	3	0			
2	2020	Titans	1	1			
1	NFL TO	OTALS	6	1			

NFL debut: at Arizona, 9/23/2012 First NFL start: vs. Atlanta, 10/28/2012 First NFL TD: vs. Jacksonville, 11/24/2019 (R. Tannehill)

- Originally selected by the Philadelphia Eagles in the fifth round (153rd overall) of the 2012 NFL Draft. Traded by the Eagles to the Titans in exchange for wide receiver Dorial Green-Beckham on Aug. 16, 2016.
- Signed as a free agent with Green Bay Packers, July 29.

# 2024 GVG DEGIII AD SEASON (DACKEDS)

2021	GAG	KEGU	LAK SEASUN (PACK	EK3)	
DATE	OPPONEN	T P/S		W/L	SCORE
09/12	at Saints	Р		L	3-38
09/20	Lions	P		W	35-17
09/26	at 49ers	P		W	30-28
10/03	Steelers	P		W	27-17
10/10	at Bengals	.	DID NOT PLAY (NON-INJURY)	W	25-22+
2021 TOT/	ALS	4-0		4-1	

+ - Overtime

Ht: 6-3 | Wt: 200 | Born: May 5, 1995 | NFL Games Played/Started: 44/39 | Acquired: D2a-17

- Tied for No. 1 on the Packers with six interceptions from 2018-20 (Darnell Savage).
- Among NFL cornerbacks who played 500-plus snaps during the 2020 regular season, was targeted the sixth-fewest times (51) and had the eighth-fewest burns with 32 (occurs when a targeted defensive player allows a completed pass), according to
- Appeared in 15 games with 14 starts in 2019 and posted career highs across the board with 59 tackles (45 solo), a sack, a team-leading five INTs (tied for No. 4 in the NFL) and 18 passes defensed (No. 2 on the team).
   Played in 15 games with 11 starts in his first two seasons (2017-18), recording 53 tackles (39 solo), an interception, two
- tackles for a loss and 11 passes defensed.

  Played in all 48 games with 35 starts in his four seasons at Washington and registered 165 tackles (107 solo), 8½ tackles for a loss, six interceptions, 28 passes defensed, two forced fumbles and two fumble recoveries. Earned honorable mention All-
- Pacific-12 recognition as a junior and senior.

  Won the Tyee Sports Council Community Service Award at the team's postseason banquet and was an honorable mention Academic All-Pac-12 selection in 2016.

2021 SEASON: Has started in all three games that he has played, recording 10 tackles (seven solo), a PD and a QB hit...At New Orleans (Sept. 12): Started and played 56 of 60 snaps, posting one solo tackle...Vs. Detroit (Sept. 20): Started and played on 56 defensive snaps, logging a PD and a QB hit...At San Francisco (Sept. 26): Inactive (illness)...Vs. Pittsburgh (Oct. 3): Inactive (concussion)...At Cincinnati (Oct. 10): Returned to the starting lineup and recorded five tackles (four solo) on 42 snaps of work.

# **REGULAR-SEASON COMPARISON: DEFENSIVE - CHICAGO BEARS**

			1	<b>TACKLES</b>								N	IISC	
DATE OPP	W/L	GP/GS	TOT	SOLO	ASST	SACK	YDS.	INT	TFL	PD	QBH	TD	FF	FR
9/28/17 GB vs. CHI	W	S	2	2	0	0.0	0.0	0	0	0	0	0	0	0
11/12/17 GB @ CHI	W	Р	2	2	0	0.0	0.0	0	0	2	0	0	0	0
9/9/18 GB vs. CHI	W	S	3	3	0	0.0	0.0	0	1	0	0	0	0	0
9/5/19 GB @ CHI	W	Р	5	5	0	1.0	2.0	0	1	1	0	0	0	0
12/15/19 GB vs. CHI	W	S	2	2	0	0.0	0.0	0	0	0	0	0	0	0
11/29/20 GB vs. CHI	W	S	4	3	1	0.0	0.0	0	0	3	0	0	0	0
1/3/21 GB @ CHI	W	S	10	7	3	0.0	0.0	0	0	2	0	0	0	0
TOTALS	7/0	7/5	28	24	4	1.0	2.0	0	2	8	0	0	0	0

Į.		N. INIIN				<u></u>		<u> </u>			<u> </u>			<u></u>		_					4
																					4
								TAC	CKLE	S			IN	TERC	:FPI	TION	ıs				
					_	_				_					_		_			_	ı
	YEAR	TEAM	GP	GS	TK	S	ΙA	ITFL	YDS	ISK	YDS	QBH	NO	YDS	ILG	TD	PD	IFFI	FRI	TD	П
						_			-	-											ı

KEVIN KING'S NEL REGULAR-SEASON DEFENSIVE STATISTICS

YDS TK S A FF FR SA 1 1 0 0 2017 Packers n 0 0 0 0 q 31 23 4 0.0 0.0 0 n n 0 0 8 Λl 0 0 0 0 0 0 1 1 0 0 0 0 6 2 0.0 3 0 0 0 2018 Packers 6 6 22 16 0.0 1 2019 Packers 15 14 59 45 14 4 4 1.0 2.0 0 5 54 39 0 18 0 0 0 000 0 0 0 0 2020 Packers 11 11 57 45 12 0 0.0 0.0 1 0 0 0 0 5 1 0 48 0 0 0 0 0 0 0 2021 Packers 3 3 10 7 3 0 0.0 0.0 0 0 0 0 1 0 0 0 0 0 0 0 0 0 0 0 NFL TOTALS 44 39 179 136 43 6 10 1.0 2.0 2 6 54 39 0 35 2 0 48 2 2 0 0

# **KEVIN KING'S NFL POSTSEASON DEFENSIVE STATISTICS**

							T/	ACKL	ES			IN	TERC	EPT	101	IS							<b>S</b> 1			MI	SC
YEAR	TEAM	GP	GS	TK	S	Α	TFL	YDS	SK	YDS	QBH	NO	YDS	LG	TD	PD	FF	FR	TD	YDS	TK	S	Α	FF	FR	S	Α
2019	Packers	2	2	7	5	2	0	0	0.0	0.0	0	0	0	0	0	3	0	0	0	0	0	0	0	0	0	0	0
2020	Packers	2	2	12	9	3	1	3	0.0	0.0	0	0	0	0	0	0	0	0	0	0	0	0	0	0	0	0	0
NFL T	OTALS	4	4	19	14	5	1	3	0.0	0.0	0	0	0	0	0	3	0	0	0	0	0	0	0	0	0	0	0

### SINGLE-GAME HIGHS: DEFENSIVE

Total Tackles	10 at Chicago Bears, Jan 03, 2021	Tackles
	8 vs. Denver Broncos, Sep 22, 2019	
	1 more at 8.	
Sacks	1.0 at Chicago Bears, Sep 05, 2019	Interce
Passes Defensed	4 vs. Philadelphia Eagles, Sep 26, 2019	

3 vs. Chicago Bears, Nov 29, 2020 ...1 more at 3. Forced Fumbles 1 vs. Carolina Panthers, Dec 19, 2020

1 at Dallas Cowboys, Oct 06, 2019 1 vs. Carolina Panthers, Dec 19, 2020 Fumble Recoveries 1 vs. San Francisco 49ers, Oct 15, 2018

1 at Minnesota Vikings Dec 23 2019 s For Loss 1 vs. Carolina Panthers, Nov 10, 2019

...4 more at 1. 1 at Minnesota Vikings, Dec 23, 2019 ptions 1 at New York Giants, Dec 01, 2019 .4 more at 1.

Interception Return Yards 39 at Minnesota Vikings, Dec 23, 2019 15 at Dallas Cowboys, Oct 06, 2019 1 vs. San Francisco 49ers, Oct 15, 2018 Special Teams Tackles

1 vs. Chicago Bears, Sep 28, 2017

NFL debut: vs. Seattle, 9/10/17 First NFL start: vs. Cincinnati, 9/24/17 First NFL interception: vs. San Francisco, 10/15/18 (C.Beathard) First NFL sack: at Chicago, 9/5/19 (M.Trubisky)

CAREER TRANSACTIONS
2017 - Selected by Green Bay Packers as first of two choices in the second round (33rd overall) of '17 NFL Draft, April 28 (pick obtained from Cleveland along with a fourth-round choice for Packers' first-round pick)...Signed first contract, May 11...Placed on injured reserve (shoulder), Dec. 6.
2018 - Placed on injured reserve (hamstring), Dec. 5.

DATE	OPPONENT	P/S	TK S A	SK	YDS	INT	PD	FF	FR	TD
09/12	at Saints	S	110	0.0	0.0	0	0	0	0	0
09/20	Lions	S	422	0.0	0.0	0	1	0	0	0
09/26	at 49ers			ON	INAC	TIVE	ELI	ST		
10/03	Steelers			ON	INAC	TIVE	ELI	ST		
10/10	at Bengals	S	541	0.0	0.0	0	0	0	0	0
2021 T	OTALS	3-3	1073	0.0	0.0	0	1	0	0	0

### AT A GLANCE

Played in 47 games with 18 starts over three-plus seasons (2018-21), recording 99 tackles (50 solo), six tackles for a loss, 11/2

sacks, three QB hits, a pass defensed, a forced fumble and a fumble recovery.

Set career highs in 2019 in games played (16), games started (10), tackles (36), tackles for a loss (four), sacks (1½), forced fumbles (one) and fumble recoveries (one). Also started both postseason contests and led the defensive line with seven tackles (four solo).

Played in 40 games over four seasons at Northwestern, starting the final 39 contests for the Wildcats. Racked up 101 tackles

(46 solo), 18½ tackles for a loss, 3½ sacks, three passes defensed and two forced fumbles.

Started all 13 games at DT as a senior, serving as a captain and earning honorable mention All-Big Ten recognition as he helped the Wildcats rank No. 9 in the NCAA in run defense (107.7 ypg).

2021 SEASON: Has played in four games, totaling five tackles (two solo)...Was placed on the reserve-COVID-19 list on Sept. 28 prior to the Week 4 matchup vs. Pittsburgh...Returned from the COVID-19 list on Oct. 9 prior to Week 5 at Cincinnati...At New Orleans (Sept. 12): Logged two tackles (one solo), while playing 29 defensive snaps...Vs. Detroit (Sept. 20): Played on 18 snaps and had a tackle...At San Francisco (Sept. 26): Saw action on 17 defensive snaps, logging two tackles (one solo)...At Cincinnati (Oct. 10): Played on 13 defensive snaps and had two tackles (both assisted).

# **REGULAR-SEASON COMPARISON: DEFENSIVE - CHICAGO BEARS**

			- 1	ACKLES								N	/IISC	
DATE OPP	W/L	GP/GS	TOT	SOLO	ASST	SACK	YDS.	INT	TFL	PD	QBH	TD	FF	FR
12/16/18 GB @ CHI	L	S	10	6	4	0.0	0.0	0	0	0	0	0	0	0
12/15/19 GB vs. CHI	W	Р	4	4	0	0.0	0.0	0	0	0	0	0	0	0
1/3/21 GB @ CHI	W	Р	2	0	2	0.0	0.0	0	0	0	0	0	0	0
TOTALS	2/1	3/1	16	10	6	0.0	0.0	0	0	0	0	0	0	0

TYLE	ER LANC	ASTER'S N	FL R	EGI	UL.	AR-	SEA	SO	N DE	EFEN	ISI	VE S	ST/	ATI	ST	IC:	S								
						T/	CKLE	S			IN	TERC	EPT	TION	IS							ST		MI	SC
YEAR	TEAM	GP	GS TK	S	Α	TFL	YDS	SK	YDS	QBH	NO	YDS	LG	TD	PD	FF	FR	TD	YDS	TK	S	A F	F FR	S	Α
2018	Packers	12	5 33	21	12	2	4	0.0	0.0	2	0	0	0	0	0	0	0	0	0	0	0	0	0 0	0	0
2019	Packers	16	10 36	19	17	4	9	1.5	9.0	1	0	0	0	0	0	1	1	0	0	0	0	0	0 0	0	0
2020	Packers	15	3 23	8	15	0	0	0.0	0.0	0	0	0	0	0	1	0	0	0	0	0	0	0	0 0	0	0
2021	Packers	4	0 7	2	5	0	0	0.0	0.0	0	0	0	0	0	0	0	0	0	0	0	0	0	0 0	0	0
NFL T	OTALS	47	18 99	50	49	6	13	1.5	9.0	3	0	0	0	0	1	1	1	0	0	0	0	0	0 0	0	0

TYLE	R LANC	ASTER'S N	IFL	PC	S	T	SEA	102	l Di	EFEI	VISIV	E S	TAT	ΓIS	TIC	cs											
							T	ACKL	.ES			IN	TERC	EPT	TION	IS							ST			MI	SC
YEAR	TEAM	GP	GS	TK	S	Α	TFL	YDS	SK	YDS	QBH	NO	YDS	LG	TD	PD	FF	FR	TD	YDS	TK	S	Α	FF	FR	S	Α
2019	Packers	2	2	7	4	3	0	0	0.0	0.0	0	0	0	0	0	0	0	0	0	0	0	0	0	0	0	0	0
2020	Packers	2	1	3	1	2	0	0	0.0	0.0	0	0	0	0	0	0	0	0	0	0	0	0	0	0	0	0	0
NFL TO	OTALS	4	3	10	5	5	0	0	0.0	0.0	0	0	0	0	0	0	0	0	0	0	0	0	0	0	0	0	0

### SINGLE-GAME HIGHS: DEFENSIVE

Total Tackles 10 at Chicago Bears, Dec 16, 2018 Forced Fumbles 8 vs. Denver Broncos, Sep 22, 2019 **Fumble Recoveries** 1.0 vs. Carolina Panthers, Nov 10, 2019 Tackles For Loss 0.5 at Los Angeles Chargers, Nov 03, 2019 Passes Defensed 1 at Indianapolis Colts, Nov 22, 2020

1 at Kansas City Chiefs, Oct 27, 2019 1 at Kansas City Chiefs, Oct 27, 2019 1 vs. Washington, Dec 08, 2019 1 vs. Carolina Panthers, Nov 10, 2019

...4 more at 1

NFL debut: at Detroit, 10/7/18 First NFL start: at Minnesota, 11/25/18
First NFL sack: vs. Carolina, 11/10/19 (K.Allen)

CAREER TRANSACTIONS
2018 - Signed by Green Bay Packers as undrafted free agent, May 4...Released by Packers, Sept. 1...Signed by Packers to practice squad, Sept. 2...Signed from practice squad to active roster, Oct. 6.

2020 - Re-signed by Packers as exclusive-rights free agent, April 25. 2021 - Re-signed by Packers as free agent, March 30.

_v_ :	OVO HEOR									
DATE	OPPONENT	P/S	TK S A	SK	YDS	INT	ΡĎ	FF	FR	TD
09/12	at Saints		211				0		0	0
09/20	Lions	Р	101	0.0	0.0	0	0	0	0	0
09/26	at 49ers	Р	211						0	0
10/03	Steelers		F	RESI	ERVE	/C0\	/ID	-19		
10/10	at Bengals	Р	202	0.0	0.0	0	0	0	0	0
2021 T	OTALS	4-0	725	0.0	0.0	0	0	0	0	0

Ht: 6-5 | Wt: 227 | Born: December 11, 1995 | NFL Games Played/Started: 32/16 | Acquired: FA-18 (PS-Jax.)

- Appeared in 26 games with 12 starts over the last two seasons for Green Bay, posting 69 receptions for 935 yards (13.6 avg.)
- and six TDs, with 47 of his catches picking up first downs.
  Registered 22 receptions for 408 yards on third down over the past two seasons, an average of 18.5 yards per catch that ranks No. 2 in the NFL (min. 20 rec.)
- » Registered a career-high six receptions for a career-best 146 yards (24.3 avg.) and a TD at New Orleans last season in Week 3. His 146 receiving yards were the most by a Packer who entered the league as an undrafted player in the Common Draft Era since 1966)
- Played in all 16 games with three starts in 2019, ranking No. 2 on the team in receiving yards with a career-high 477 yards and three TDs on a career-best 35 receptions (13.6 avg.), with all of his catches coming in the final 11 contests. Entered the NFL as an undrafted free agent with the Jacksonville Jacquars in May 2018, spending the first 15 weeks of that season on Jacksonville's practice squad before being signed to Green Bay's active roster on Dec. 18, 2018.

2021 SEASON: Has played in all five games with four starts and has posted seven catches for 97 yards (13.9 avg.)...At New Orleans (Sept. 12): Started as the third WR and played 39 of 57 snaps, hauling in two passes for 16 yards (8.0 avg.)...Vs. Detroit (Sept. 20): Started as the third WR and played 42 of 65 snaps...At San Francisco (Sept. 26): Played 42 of 63 snaps and posted a 42-yard reception on Green Bay's opening drive, getting behind CB K'Waun Williams on third down for the big gain to the San Francisco 26...Vs. Pittsburgh (Oct. 3): Started and played 57 of 72 snaps, hauling in two passes for 33 yards (16.5 avg.). Made a 28-yard catch over the middle to the Pittsburgh 39 late in the third quarter...At Cincinnati (Oct. 10): Started and played 55 of 64 snaps, hauling in two passes for 6 yards (3.0 avg.).

ALLE	N LAZAF	RD'S NFL	REGI	ULAR-SEASON	I RECEIVING S	TATISTICS		
						RECEIVING		
DATE	TEAM	GP	GS	NO.	YDS.	AVG.	LG	TD
2018	Packers	1	0	1	7	7.0	7	0
2019	Packers	16	3	35	477	13.6	43	3
2020	Packers	10	9	33	451	13.7	72	3
2021	Packers	5	4	7	97	13.9	42	0
NFL T	OTALS	32	16	76	1,032	13.6	72	6

ALLE	N LAZAR	D'S NFL	POST	TSEASON REC	<b>EIVING STATI</b>	STICS		
						RECEIVING		
DATE	TEAM	GP	GS	NO.	YDS.	AVG.	LG	TD
2019	Packers	2	2	3	36	12.0	19	0
2020	Packers	2	1	7	158	22.6	58t	1
NFL TO	OTALS	4	3	10	194	19.4	58t	1

SINGLE-GAME	: HIGHS: RUSHING/RECEIVING		
Rush Attempts	1 at New Orleans Saints, Sep 27, 2020 1 at Minnesota Vikings, Sep 13, 2020 1 more at 1.	Receiving TDs	1 vs. Chicago Bears, Nov 29, 2020 1 at New Orleans Saints, Sep 27, 2020 4 more at 1.
Rushing Yards	21 at San Francisco 49ers, Nov 24, 2019 19 at Minnesota Vikings, Sep 13, 2020	All-Purpose Yards	144 at New Orleans Saints, Sep 27, 2020 103 at New York Giants, Dec 01, 2019
Longest Runs	21 at San Francisco 49ers, Nov 24, 2019 19 at Minnesota Vikings, Sep 13, 2020	Special Teams Tackles	2 at New York Giants, Dec 01, 2019 1 vs. Carolina Panthers, Nov 10, 2019
Receptions	6 at New Orleans Saints, Sep 27, 2020		3 more at 1.
	5 vs. Carolina Panthers, Dec 19, 2020 2 more at 5.	Most TDs	1 vs. Chicago Bears, Nov 29, 2020 1 at New Orleans Saints, Sep 27, 2020
Receiving Yards	146 at New Orleans Saints, Sep 27, 2020		4 more at 1.
	103 at New York Giants, Dec 01, 2019	Receiving Average	34.3 at New York Giants, Dec 01, 2019
Longest Receptions	72 at New Orleans Saints, Sep 27, 2020 48 at New Orleans Saints, Sep 27, 2020		24.3 at New Orleans Saints, Sep 27, 2020

### 100-YARD RECEIVING GAMES (2): REGULAR-SEASON

DATE	TEAM	NO.	YDS.	AVG.	LG	TD
12/01/19	at Giants	3	103	34.3	43	1
09/27/20	at Saints	6	146	24.3	72	1

NFL debut: vs. Detroit, 12/30/18

First NFL start: vs. Oakland, 10/20/19
First NFL reception: vs. Detroit, 12/30/18 (7 yards, D.Kizer) First NFL TD reception: vs. Detroit, 10/14/19 (35 yards, A.Rodgers)

## CAREER TRANSACTIONS

2018 - Signed by Jacksonville Jaguars as undrafted free agent, May 11...Signed to Green Bay Packers' active roster from Jaguars' practice squad, Dec. 18.
2019 - Waived by Packers, Aug. 31...Signed by Packers to practice squad, Sept. 1...Signed from practice squad to active roster, Sept. 4.
2020 - Re-signed by Packers as exclusive-rights free agent, April 27.

			NEU	EIVING		
DATE OPPONENT	P/S	NO.	YDS.	AVG.	LG	TD
09/12 at Saints	S	2	16	8.0	14	0
09/20 Lions	S	0	0	0.0	0	0
09/26 at 49ers	Р	1	42	42.0	42	0
10/03 Steelers	S	2	33	16.5	28	0
10/10 at Bengals	S	2	6	3.0	7	0
2021 TOTALS	5-4	7	97	13.9	42	0

Ht: 6-6 | Wt: 267 | Born: May 19, 1984 | NFL Games Played/Started: 222/192 | Acquired: FA-18

### AT A GLANCE

- » Is one of only four tight ends in NFL history (Antonio Gates, Tony Gonzalez, Jason Witten) to play in 215-plus regular-season games (222) and post 400-plus receptions (407).
- Has played in 222 games since entering the NFL in 2006, the second most among tight ends over that span behind only Jason Witten (224).

- Witten (224).

  Appeared in either 15 or 16 regular-season games in 12 of his first 15 seasons in the league.

  Finished his career with the Jacksonville Jaguars (2006-17) ranked No. 3 in team history in receiving yards (4,502), receptions (375) and games played (170) and No. 2 in receiving TDs (33).

  Was named to the Pro Bowl in 2010, the first tight end in Jaguars history to be honored, after posting career highs in receptions (58), receiving yards (700) and receiving TDs (10).

  Ranked No. 1 among NFL tight ends with an average of 16.2 yards per catch in 2009, the top mark by an NFL tight end (min. 32 rec.) since Jaguars TE Ernest Wilford registered a 16.6-yard average in 2005.

  Helped block for the top four single-season rushing-yardage totals in franchise history (2006-07, 2010, 2017). In 2017, helped the Jaguars lead the league in rushing (141.4 ypg) for the first time in franchise history.

2021 SEASON: Has started all five games and has posted four receptions for 60 yards (15.0 avg.)...At New Orleans (Sept. 12): Started and played 15 snaps, posting a 19-yard reception on Green Bay's opening drive of the second half...Vs. Detroit (Sept. 20): Started and played 36 snaps...At San Francisco (Sept. 26): Started and appeared on 25 snaps...Vs. Pittsburgh (Oct. 3): Started and played 35 snaps. halling in a 7-yard reception and helping to clear the way for the Packers' season-high 131 rushing yards on 33 carries (4.0 avg.)...At Cincinnati (Oct. 10): Played 29 snaps and posted two receptions for 34 yards (17.0 avg.), including a 20-yard reception to the Cincinnati 41 on the Packers' game-winning drive in OT.

**REGULAR-SEASON COMPARISON: RECEIVING - CHICAGO BEARS** 

DATE ODD		07/00	DEO	MDO	4110	TD	1.0	TOTO	1/10
DATE OPP	W/L	GP/GS	REC	YDS.	AVG.	TD	LG	TGTS	YAC
12/7/08 JAX @ CHI	L	S	4	43	10.8	0	27	0	0
10/7/12 JAX vs. CHI	L	S	5	24	4.8	0	14	7	10
10/16/16 JAX @ CHI	W	S	0	0	0	0	0	1	0
9/5/19 GB @ CHI	W	S	2	14	7.0	0	9	3	8
12/15/19 GB vs. CHI	W	S	1	6	6.0	0	6	1	6
11/29/20 GB vs. CHI	W	S	2	16	8.0	1	11	4	13
1/3/21 GB @ CHI	W	S	1	9	9.0	0	9	1	7
TOTALS	5/2	7/7	15	112	7.5	1	27	17	44

MAR	CEDES LI	EWIS' NF	L REG	ULAR-SEASON R	ECEIVING STA	TISTICS					
			RECEIVING								
DATE	TEAM	GP	GS	NO.	YDS.	AVG.	LG	TD			
2006	Jaguars	15	3	13	126	9.7	31	1			
2007	Jaguars	16	16	37	391	10.6	25	2			
2008	Jaguars	16	16	41	489	11.9	30t	2			
2009	Jaguars	15	15	32	518	16.2	47	2			
2010	Jaguars	16	16	58	700	12.1	42t	10			
2011	Jaguars	15	15	39	460	11.8	62	0			
2012	Jaguars	16	15	52	540	10.4	26	4			
2013	Jaguars	11	11	25	359	14.4	41	4			
2014	Jaguars	8	8	18	206	11.4	63t	2			
2015	Jaguars	16	16	16	226	14.1	45	0			
2016	Jaguars	10	10	20	169	8.5	37	1			
2017	Jaguars	16	16	24	318	13.3	37	5			
2018	Packers	16	4	3	39	13.0	30	0			
2019	Packers	16	11	15	156	10.4	25	1			
2020	Packers	15	15	10	107	10.7	36	3			
2021	Packers	5	5	4	60	15.0	20	0			
NFL TO	OTALS	222	192	407	4,864	12.0	63t	37			

MARCEDES LEWIS' NFL POSTSEASON RECEIVING STATISTICS									
	RECEIVING								
DATE	TEAM	GP	GS	NO.	YDS.	AVG.	LG	TD	
2007	Jaguars	2	2	6	90	15.0	34	0	
2017	Jaguars	3	3	4	21	5.3	16	1	
2019	Packers	2	2	2	14	7.0	11	0	
2020	Packers	2	2	3	28	9.3	14	0	
NFL TO	OTALS	9	9	15	153	10.2	34	1	

### SINGLE-GAME HIGHS: RECEIVING

Receptions 7 at Tennessee Titans, Dec 30, 2012 All-Purpose Yards 103 at Tennessee Titans, Dec 30, 2012 7 at Cleveland Browns, Nov 20, 2011 77 vs. Tampa Bay Buccaneers, Dec 11, 2011 Receiving Yards 103 at Tennessee Titans, Dec 30, 2012 Miscellaneous Tackles 1 vs. Philadelphia Eagles, Sep 26, 2019 77 vs. Tampa Bay Buccaneers, Dec 11, 2011 1 vs. Tennessee Titans, Dec 22, 2013 Longest Receptions 63t at Washington Football Team, Sep 14, 2014 ...10 more at 1. 62 vs. Tampa Bay Buccaneers. Dec 11, 2011 Most TDs 3 vs. Baltimore Bayens, Sep 24, 2017 3 vs. Baltimore Ravens, Sep 24, 2017 2 at Houston Texans. Nov 18, 2012 Receiving TDs 2 at Houston Texans, Nov 18, 2012 ...3 more at 2. ...3 more at 2. Receiving Average 23.3 at Indianapolis Colts, Dec 29, 2013 23.3 vs. Buffalo Bills, Nov 22, 2009

### 100-YARD RECEIVING GAMES (1): REGULAR-SEASON

DATE	TEAM	NO.	YDS.	AVG.	LG	TD
12/30/12	at Titans	7	103	14.7	25	0

NFL debut: vs. Pittsburgh, 9/18/06

First NFL start: vs. N.Y. Jets, 10/8/06 First NFL reception: at Washington, 10/1/06 (9 yards, B.Leftwich) First NFL touchdown: at Buffalo, 11/26/06 (1 yard, D.Garrard)

CAREER TRANSACTIONS
2006 - Selected by Jacksonville Jaguars in the first round (28th overall) of '06 NFL Draft, April 29...Signed first contract, July 28. 2011 - Signed by Jaguars as franchise player, March 3...Signed contract extension, Aug. 5. 2014 - Placed on injured reserve/designated for return (ankle), Sept. 16...Activated from injured reserve/designated for return, Nov.

17. 2016 - Re-signed by Jaguars as unrestricted free agent, March 16...Placed on injured reserve (calf), Nov. 21. 2018 - Released by Jaguars, March 20...Signed by Green Bay Packers as free agent, May 25. 2019 - Re-signed by Packers as unrestricted free agent, March 18. 2020 - Re-signed by Packers as unrestricted free agent, March 24.

2021 - Re-signed by Packers as unrestricted free agent, March 30.

			REC	CEIVING		
DATE OPPONENT	P/S	NO.	YDS.	AVG.	LG	TD
09/12 at Saints	S	1	19	19.0	19	0
09/20 Lions	S	0	0	0.0	0	0
09/26 at 49ers	S	0	0	0.0	0	0
10/03 Steelers	S	1	7	7.0	7	0
10/10 at Bengals	S	2	34	17.0	20	0
2021 TOTALS	5-5	4	60	15.0	20	0

Ht: 6-4 | Wt: 219 | Born: November 2, 1998 | NFL Games Played/Started: 2/0 | Acquired: D1-20

- Was inactive (third QB) for all 16 games and both postseason games as a rookie in 2020
- » Became just the fifth Utah State player in school history to be selected in the first round of the NFL draft, joining Bill Munson
- (L.A. Rams, 1964, No. 7 overall) as the only QBs in school history to be picked in the first round.

  Became the ninth QB in franchise history and the fourth since the 1970 AFL-NFL merger to be selected in the first round by the
- Finished his career at Utah State ranked No. 2 in school history in passing yards (8,600), completions (689) and attempts (1,125), tied for No. 2 in TD passes (60), and No. 3 in completion percentage (61.2) despite playing just three seasons.
   Set school career records for total offense (9,003 yards), 300-yard passing games (12) and completions of 80-plus yards
- Earned honorable mention All-Mountain West recognition as a junior in 2019 after setting a single-season school record with 293 completions and posting 3,402 passing yards, the second most in a season in school history.

  As a sophomore in 2018, set Utah State single-season records for TD passes (32), passing yards (3,567) and 300-yard
- nassing games (seven)

2021 SEASON: Has played in two games (Weeks 1-2), completing 5 of 7 passes for 68 yards (102.1 rating)...Dressed, but did not play in the other three contests (Weeks 3-5)...At New Orleans (Sept. 12): Made his NFL regular-season debut, taking over for QB Aaron Rodgers in the fourth quarter with the Packers trailing, 38-3. Completed 5 of 7 passes (71.4 pct.) for 68 yards (102.1 rating), including a 32-yarder to WR Randall Cobb down to the New Orleans 30 with just over the eminutes remaining. His first career completion came on a third-and-7 throw to WR Amari Rodgers that picked up 19 yards...Vs. Detroit (Sept. 20): Came in for the final series of the game (three kneel-downs) with the Packers leading, 35-17...At San Francisco (Sept. 26): Served as the No. 2 QB, but did not see any action...Vs. Pittsburgh (Oct. 3): Was the backup QB, but did not play...At Cincinnati (Oct. 10): Served as the No. 2 QB, but did not see any action...

JORDAN LOVE'S NFL REGULAR-SEASON PASSING/RUSHING STATISTICS																			
								PASS	ING							RUS	SHING		
DATE	TEAM	GP	GS	ATT.	CMP.	PCT.	YDS	AVG.	TD	INT.	LG	SK	LST	RATE	NO.	YDS.	AVG.	LG	TD
2021	Packers	2	0	7	5	71.4	68	9.7	0	0	32	1	4	102.1	3	-3	-1.0	0	0
TOTAL	.S	2	0	7	5	71.4	68	9.7	0	0	32	1	4	102.1	3	-3	-1.0	0	0

### CAREER TRANSACTIONS

2020 - Selected by Green Bay Packers in the first round (26th overall) of '20 NFL Draft, April 23... Signed first contract, July 1...Placed on reserve/COVID-19, Nov. 6...Activated from reserve/COVID-19, Nov. 10.

							P	ASSING	ì						RUSHI	NG	
DATE	OPPONENT	P/S	ATT	CMP	YDS	PCT	Y/A	Y/C	TD	INT	LG	SK/YD	RATE	ATT	YDS	LG	TD
09/12	at Saints	Р	7	5	68	71.4	9.7	13.6	0	0	32	1/4	102.1	0	0	0	0
09/20	Lions	Р	0	0	0	0.0	0.0	0.0	0	0	0	0/0	0.0	3	-3	-1	0
09/26	at 49ers			DID NOT PLAY (NON-INJURY)													
10/03	Steelers							DID NO	T PL	AY (NO	N-IN	JURY)					
10/10	at Bengals							DID NO	T PL	AY (NO	N-IN	JURY)					
2021 T	OTALS	2-0	7	5	68	71.4	9.7	13.6	0	0	32	1/4	102.1	3	-3	-1	0

Ht: 6-6 | Wt: 296 | Born: June 9, 1994 | NFL Games Played/Started: 84/56 | Acquired: D4b-16

Has only missed one game in his first five-plus seasons. Ranks No. 2 on the Packers in regular-season games played (84) and

- No. 7 in starts (56) since 2016.

  Joins K Mason Crosby as the only Packers to play in all 69 regular-season games since 2017.

  His 84 games played are tied for No. 3 in the NFL among defensive linemen since 2016, trailing only Cameron Jordan and Ndamukong Suh (85 each).
- >>> Was one of four players (Ádrian Amos, Aaron Rodgers, Za'Darius Smith) to start all 32 regular-season games for the Packers over the last two seasons.

Set a career high with three sacks in both 2018 and 2020.

Has registered sacks in back-to-back games three times in his career (Weeks 13-14 in 2020, Weeks 12-13 in 2018 and Weeks 13-14 in 2016).

Has appeared in seven postseason contests with four starts, recording 14 tackles (six solo).

2021 SEASON: Has started all five contests at DE and has 14 tackles (six solo), a half-sack and a OB hit on the season...At New Orleans (Sept. 12): Started and played 38 snaps, finishing with four tackles (three solo)...Vs. Detroit (Sept. 20): Started and played on 34 defensive snaps, logging three assisted tackles...At San Francisco (Sept. 26): Logged two tackles (one solo) and a OB hit in 44 defensive snaps of work...Vs. Pittsburgh (Oct. 3): Started and played on 38 snaps, logging two tackles (both solo)...At Cincinnati (Oct. 10): Played on 46 defensive snaps, recording a split sack shared with DL T.J. Slaton on Joe Burrow in the second quarter. Also redded the tender (both specied) and tidd bits green; bigh with the propose defensed. added two tackles (both assisted) and tied his career high with two passes defensed.

### **REGULAR-SEASON COMPARISON: DEFENSIVE - CHICAGO BEARS**

			1	<b>TACKLES</b>								N	/IISC	
DATE OPP	W/L	GP/GS	TOT	SOLO	ASST	SACK	YDS.	INT	TFL	PD	QBH	TD	FF	FR
12/18/16 GB @ CHI	W	Р	2	0	2	0.0	0.0	0	0	0	0	0	0	0
9/28/17 GB vs. CHI	W	S	1	0	1	0.0	0.0	0	0	0	0	0	0	0
11/12/17 GB @ CHI	W	S	1	0	1	0.0	0.0	0	0	0	0	0	0	0
9/9/18 GB vs. CHI	W	Р	1	1	0	0.0	0.0	0	1	0	0	0	0	0
12/16/18 GB @ CHI	L	S	5	2	3	0.0	0.0	0	0	0	0	0	1	1
9/5/19 GB @ CHI	W	S	4	1	3	0.0	0.0	0	0	0	1	0	0	0
12/15/19 GB vs. CHI	W	S	1	0	1	0.0	0.0	1	0	1	0	0	0	0
11/29/20 GB vs. CHI	W	S	1	0	1	0.0	0.0	0	0	0	0	0	0	0
1/3/21 GB @ CHI	W	S	5	2	3	0.0	0.0	0	0	0	0	0	0	0
TOTALS	8/1	9/7	21	6	15	0.0	0.0	1	1	1	1	0	1	1

<b>DEAN LOWRY'S NFL REGULAR-SEASON DEFENSIVE STATISTICS</b>

							TA	CKLE	S			IN	TERC	EPT	101	IS							ST			MIS	SC
YEAR	TEAM	GP	GS	TK	S	Α	TFL	YDS	SK	YDS	QBH	NO	YDS	LG	TD	PD	FF	FR	TD	YDS	TK	S	Α	FF	FR	S	Α
2016	Packers	15	0	14	8	6	3	20	2.0	19.0	2	0	0	0	0	1	0	0	0	0	0	0	0	0	0	0	0
2017	Packers	16	11	34	22	12	5	28	2.0	21.0	5	0	0	0	0	2	0	1	1	62	0	0	0	0	0	0	0
2018	Packers	16	8	57	39	18	6	27	3.0	23.0	4	0	0	0	0	4	1	1	0	0	0	0	0	0	0	0	0
2019	Packers	16	16	62	33	29	5	2	0.0	0.0	9	1	7	7	0	2	0	1	0	0	0	0	0	0	0	0	0
2020	Packers	16	16	36	14	22	2	19	3.0	19.0	4	0	0	0	0	2	0	0	0	0	0	0	0	0	0	0	0
2021	Packers	5	5	14	6	8	0	0	0.5	1.0	2	0	0	0	0	2	0	0	0	0	0	0	0	0	0	0	0
NFL TO	OTALS	84	56	217	122	95	21	96	10.5	83.0	26	1	7	7	0	13	1	3	1	62	0	0	0	0	0	0	0

								ACKL	<b>-</b> 0				TED		-101								07				00
												_IN	TERC	EP	IUN	18							<b>S</b> 1			MI	SU
YEAR	TEAM	GP	GS	TK	S	Α	TFL	YDS	SK	YDS	QBH	NO	YDS	LG	TD	PD	FF	FR	TD	YDS	TK	S	Α	FF	FR	S	Α
2016	Packers	3	0	2	1	1	0	0	0.0	0.0	0	0	0	0	0	0	0	0	0	0	0	0	0	0	0	0	0
2019	Packers	2	2	5	2	3	0	0	0.0	0.0	0	0	0	0	0	0	0	0	0	0	0	0	0	0	0	0	0
2020	Packers	2	2	7	3	4	0	0	0.0	0.0	0	0	0	0	0	0	0	0	0	0	0	0	0	0	0	0	0
NFL T	OTALS	7	4	14	6	8	0	0	0.0	0.0	0	0	0	0	0	0	0	0	0	0	0	0	0	0	0	0	0

### SINGLE-GAME HIGHS: DEFENSIVE

9 vs. Denver Broncos, Sep 22, 2019 **Fumble Recoveries** 1 vs. Minnesota Vikings, Sep 15, 2019 7 at Minnesota Vikings, Dec 23, 2019 1 at Chicago Bears, Dec 16, 2018

1.0 at Detroit Lions, Dec 13, 2020 ...1 more at 1.

1.0 vs. Philadelphia Eagles, Dec 06, 2020 Tackles For Loss 3 vs. Denver Broncos, Sep 22, 2019 ...7 more at 1.0. 2 at Minnesota Vikings, Nov 25, 2018

Passes Defensed 2 at Cincinnati Bengals, Oct 10, 2021 ...1 more at 2. 1 vs. Chicago Bears, Dec 15, 2019 7 vs. Chicago Bears, Dec 15, 2019

2 vs. Detroit Lions, Dec 30, 2018 1 at Chicago Bears, Dec 16, 2018 Interceptions
Interception Return Yards Forced Fumbles

NFL debut: at Jacksonville, 9/11/16

First NFL start: vs. Seattle, 9/10/17 First NFL start: vs. Seattle, 9/10/17 First NFL interception: vs. Chicago, 12/15/19 (M.Trubisky) Touchdowns (1): vs. Tampa Bay, 12/3/17, 62-yard fumble return

Sacks

CAREER TRANSACTIONS
2016 - Selected by Green Bay Packers as second of two choices in the fourth round (137th overall) of '16 NFL Draft, April 30...Signed first contract, May 6. 2019 - Signed contract extension, July 23.

2021	<b>GXG REGU</b>	LAR SEA	SON	(PA	CK	ER	S)			
DATE	OPPONENT	P/S	TK S A	A SK	YDS	INT	PD	FF	FR	TD
09/12	at Saints	S	43	1 0.0	0.0	0	0	0	0	0
09/20	Lions	S	404	4 0.0	0.0	0	0	0	0	0
09/26	at 49ers	S	21	1 0.0	0.0	0	0	0	0	0
10/03	Steelers	S	220	0.0	0.0	0	0	0	0	0
10/10	at Bengals	S	202	2 0.5	1.0	0	2	0	0	0
2021 T	OTALS	5-5	14 6 8	B 0.5	1.0	0	2	0	0	0

- » Earned second-team All-Atlantic Coast Conference honors in 2020 after ranking No. 5 in the nation and No. 2 in the ACC with a career-best 107 tackles (54 solo).
- According to stathead.com, was one of three players in the FBS to post at least 100 tackles (107), three sacks (three) and six tackles for a loss (61/2) in 2020.
- Was a preseason All-ACC selection by Athlon and Phil Steele's College Football, but missed all but the last four games of the 2019 season (starting three) due to injury and earned a redshirt.
- Saw action in all 12 games with six starts at strongside linebacker in 2018, finishing No. 2 on the team with 85 tackles (48
- » Appeared in all 13 games on special teams and earned some playing time at linebacker as a freshman in 2017, finishing with 11 tackles (three solo) and a pass defensed.
- Was a three-time captain as a two-way performer at linebacker and running back at Bennett High School in Buffalo, N.Y., setting school records for single-season tackles (161), single-game tackles (29), career touchdowns (70) and career rushing yards (5,529).

2021 SEASON: Has played in four games...At New Orleans (Sept. 12): Inactive (healthy scratch)...Vs. Detroit (Sept. 20): Made his NFL debut, playing on 10 special teams snaps...At San Francisco (Sept. 26): Played on 16 special teams snaps...Vs. Pittsburgh (Oct. 3): Played on 14 special teams snaps...At Cincinnati (Oct. 10): Played on 15 special teams snaps..

### **ISAIAH MCDUFFIE'S NFL REGULAR-SEASON DEFENSIVE STATISTICS** YEAR TEAM GS TK S A TFL YDS SK YDS QBH NO YDS LG TD PD FF FR TD YDS TK S A FF FR S A 0 0 0 0.0 0.0 0 0 0 0 0 0 0 0 0 0 0 0 0 0 0 0 2021 Packers 4 0 0 0 0 0 0.0 0.0 0 0 0 0 0 0 0 0 0 0 0 0 0 0 0 0 0 **NFL TOTALS**

### 2024 GVG BEGILLAR SEASON (BACKERS)

2021	GAG REGU	LAK SEA	SUR	(PA	UN		"			
DATE	OPPONENT	P/S	TKSA	SK	YDS	INT F	D	FF	FR	TD
09/12	at Saints					TIVE	LI	ST		
09/20	Lions	Р	000	0.0	0.0	0	0		0	0
09/26	at 49ers	P	000	0.0	0.0	0	0	0	0	0
10/03	Steelers	Р	000	0.0	0.0	0	0	0	0	0
10/10	at Bengals	P	000	0.0	0.0	0	0	0	0	0
2021 T	OTALS	4-0	000	0.0	0.0	0	0	0	0	0

Ht: 6-5 | Wt: 310 | Born: July 16, 1998 | NFL Games Played/Started: 4/4 | Acquired: D2-21

## AT A GLANCE

- Played in 31 games in three years (2018-20) at Ohio State and started his final 21 contests for the Buckeyes.
- \*\* Played in 31 gaines in three years (2016-20) at Onio State and started institute of the Buckeyes.
  \*\* Was a part of teams that only lost one game each season he played (2018-20), won three Big Ten titles with an overall record of 23-1, appeared in back-to-back College Football Playoffs for the first time in school history (2019-20), finished in the top three in the finial poll by *The Associated Press* all three years and won a Rose Bowl (2018) and Sugar Bowl (2020).
  \*\* In 2020, was a team captain, was named second-team All-American by *Sporting News* and first-team All-Big Ten by the coaches, and was a Rimington Trophy finalist, an award given to the nation's best center.
  \*\* Played every 000 effective proper in the first tree as extent (2010) and was proved exceed them All Big Ten by the modificance.
- Played over 900 offensive snaps in his first year as a starter (2019) and was named second-team All-Big Ten by the media and third team by the coaches.
- Part of a 2019 line that blocked for J.K. Dobbins, who became Ohio State's first 2,000-yard rusher (2,049), and QB Justin Fields, who was a Heisman Trophy finalist after finishing No. 3 in the nation with 51 total TDs.

2021 SEASON: Has started all four games at C that he has appeared in... Was inactive (finger) in Week 5... At New Orleans (Sept. 12): Started and played all 57 snaps in his NFL debut, becoming just the second Green Bay center to start in Week 1 as a rookie since the 1970 AFL-NFL merger (Corey Linsley, 2014)...Vs. Detroit (Sept. 20): Started at C and played all 65 snaps, protecting QB Aaron Rodgers as he connected on 22 of 27 passes for 255 yards and four TDs with no INTs (145.6 rating)...At San Francisco (Sept. 26): Started and played all 63 snaps, protecting Rodgers as he was sacked just once on the evening and as he completed 23 of 33 passes for 261 yards and two TDs (113.3 rating)...Vs. Pittsburgh (0ct. 3): Started and played all 72 snaps, helping to clear the way for the Packers' season-high 131 rushing yards on 33 carries (4.0 avg.). Protected Rodgers as he threw for 248 yards and two TDs on 20-of-36 passing...At Cincinnati (0ct. 10): Inactive (finger).

JOSH	I MYERS'	NFL REC	GULAR	R-SEASON STATISTICS
DATE	TEAM	GP	GS	
2021	Packers	4	4	
NFL TO	OTALS	4	4	

DATE	OPPONENT	P/S		W/L	SCORE
09/12	at Saints	S		L	3-38
09/20	Lions	S		W	35-17
09/26	at 49ers	S		W	30-28
10/03	Steelers	S		W	27-17
10/10	at Bengals		ON INACTIVE LIST	W	25-22+
2021 TO	TALS	4-4		4-1	

<sup>+ -</sup> Overtime

Ht: 6-5 | Wt: 310 | Born: August 17, 1997 | NFL Games Played/Started: 5/5 | Acquired: D4-21

### AT A GLANCE

- Played in 43 games over four seasons at Mississippi, starting the final 22 games in his last two seasons.
- Started all 10 games at right tackle in 2020 and helped Mississippi reach the Outback Bowl, its first bowl appearance since the
- In 2019, started all 12 games at left guard and allowed just one sack in 416 pass blocks.
- Appeared in 21 games as a reserve offensive lineman in his first two seasons (2017-18).

2021 SEASON: Has started all five games at RG...At New Orleans (Sept. 12): Started and played all 57 snaps in his NFL debut, becoming just the third Green Bay rookie to start at right guard in Week 1 since the 1970 AFL-NFL merger (William Whitticker, 2005; Tony Moll, 2006)...Vs. Detroit (Sept. 20): Started and played all 65 snaps, protecting 0B Aaron Rodgers as he connected on 22 of 27 passes for 255 yards and four TDs with no INTs (145.6 rating)...At San Francisco (Sept. 26): Started and played all 63 snaps, blocking for Rodgers as he was sacked just once on the evening and as he completed 23 of 33 passes for 261 yards and two TDs (113.3 rating)...Vs. Pittsburgh (Oct. 3): Started and played all 72 snaps, helping to clear the way for the Packers' season-high 131 rushing yards on 33 carries (4.0 avg.). Protected Rodgers as he threw for 248 yards and two TDs on 20-0f-36 passing...At Cincinnati (Oct. 10): Started and played all 64 snaps, helping the offense produce a 300-yard passer (Rodgers, 344), a 200-yard receiver (Davante Adams, 206) and a 100-yard rusher (Aaron Jones, 103) in the same game for the first time in team history as the Packers nosted a season-high 466 total yards for offense posted a season-high 466 total yards of offense.

## **ROYCE NEWMAN'S NFL REGULAR-SEASON STATISTICS**

DATE	TEAM	GP	GS
2021	Packers	5	5
NFL TO	TALS	5	5

DATE	OPPONENT	P/S	·	W/L	SCORE
09/12	at Saints	S		L	3-38
09/20	Lions	S		W	35-17
09/26	at 49ers	S		W	30-28
10/03	Steelers	S		W	27-17
10/10	at Bengals	S		W	25-22+
2021 TO	TALS	5-5		4-1	

<sup>+ -</sup> Overtime

- First name rhymes with Josh and last name is pronounced NY-man.
- Appeared in all 16 regular-season games and both playoff contests last season, seeing limited action on offense and special
- Saw his first NFL action from scrimmage vs. Detroit in Week 2, taking over at LT for David Bakhtiari for the final five plays of the game with the Packers leading, 42-21.
   Was inactive for three games (Weeks 13-15) in 2019 before being placed on injured reserve (elbow) on Dec. 21. Spent the first
- 11 games of the season on Green Bay's practice squad.
- Played in 45 games with 32 starts over four seasons at Virginia Tech, lining up as a starter at left tackle for two seasons (2016-17) before moving to right tackle for his senior season in 2018. Started all 14 games at LT as a sophomore in 2016 and blocked for record-setting QB Jerod Evans, who set single-season school marks for completions (268), passing yards (3,542) and passing TDs (29).

2021 SEASON: Has appeared in all five games with three starts at LT...At New Orleans (Sept. 12): Appeared on one snap on special teams...Vs. Detroit (Sept. 20): Played five snaps on special teams (extra points)...At San Francisco (Sept. 26): Made his first career NFL start, opening at LT in place of an injured Elgton Jenkins (ankle). Played all 63 snaps, protecting 0B Aaron Rodgers as he was sacked just once on the evening and as he completed 23 of 33 passes for 261 yards and two TDs (113.3 rating)...Vs. Pittsburgh (Oct. 3): Started and played all 72 snaps, helping to clear the way for the Packers' season-high 131 rushing yards on 33 carries (4.0 avg.). Protected Rodgers as he threw for 248 yards and two TDs on 20-of-36 passing...At Cincinnati (Oct. 10): Started at LT for the third straight week, appearing on all 64 snaps. Helped the offense produce a 300-yard passer (Rodgers, 344), a 200-yard receiver (Davante Adams, 206) and a 100-yard rusher (Aaron Jones, 103) in the same game for the first time in team history as the Packers posted a season-high 466 total yards of offense.

YOSI	H NIJMAI	N'S NFL F	REGUL	LAR-SEASON STATISTICS
DATE	TEAM	GP	GS	
2020	Packers	16	0	
2021	Packers	5	3	
NFL TO	OTALS	21	3	

YOSI	H NIJMAN	'S NFL P	OSTS	EASON STATISTICS
DATE	TEAN	0.0	00	
DATE	TEAM	GP	GS	
2020	Packers	2	0	
NFL TO	OTALS	2	0	

NFL debut: at Minnesota, 9/13/20

CAREER TRANSACTIONS
2019 - Signed by Packers as undrafted free agent, May 3...Waived by Packers, Aug. 31...Signed by Packers to practice squad, Sept.
1...Signed from practice squad to active roster, Nov. 26...Placed on injured reserve (elbow), Dec. 21. 2021 - Re-signed by Packers as exclusive-rights free agent, May 6.

DATE	OPPONENT	P/S		W/L	SCORE
09/12	at Saints	Р		L	3-38
09/20	Lions	P		W	35-17
09/26	at 49ers	S		W	30-28
10/03	Steelers	S		W	27-17
10/10	at Bengals	S		W	25-22+
2021 TOT/	ALS	5-3		4-1	

- Appeared in all 16 games last season for the first time as a pro, starting a career-high 15 contests (11 at RG, four at LG).
   Helped the Packers rank tied for No. 2 in the NFL in sacks allowed (21) in 2020, the fourth fewest by Green Bay in a 16-game season, and was part of a line that allowed one sack or zero sacks in a league-best 13 games.

- season, and was part of a rine that allowed one sack of zero sacks in a league-best 13 garnes.

  Played in 14 games in 2019, seeing significant time at center in relief of an injured Corey Linsley in Week 5 at Dallas (55 snaps) and in Week 17 at Detroit (68 snaps).

  Made four starts in 2018, opening two games at LG and two at RG.

  Spent the entire 2016 season on Green Bay's practice squad. Was originally signed by the Packers as an undrafted free agent on June 1, 2016, after participating in Green Bay's rookie orientation camp that May on a tryout basis.

  Appeared in 44 career games with 26 starts at Duke, closing out his career with 21 consecutive starts at LG.

2021 SEASON: Has played in all five games with two starts, opening at LG in Week 1 and at C in Week 5...At New Orleans (Sept. 12): Started at LG and played all 57 snaps...Vs. Detroit (Sept. 20): Was limited during the week due to a concussion sustained in Week 1, playing five snaps (extra points) on special teams...At San Francisco (Sept. 26): Appeared on six snaps on special teams...Vs. Pittsburgh (Oct. 3): Played six snaps on special teams...At Cincinnati (Oct. 10): Made his first career start at C and appeared on all 64 snaps. Helped the offense produce a 300-yard passer (Rodgers, 344), a 200-yard receiver (Davante Adams, 206) and a 100-yard rusher (Aaron Jones, 103) in the same game for the first time in team history as the Packers posted a season-high 466 total yards of offense

LUC	AS PATRIC	CK'S NFL	. REG	ULAR-SEASON ST	ATISTICS	
DATE	TEAM	GP	GS			
2017	Packers	12	2			
2018	Packers	14	4			
2019	Packers	14	0			
2020	Packers	16	15			
2021	Packers	5	2			
NFL TO	OTALS	61	23			

LUC	AS PATR	ICK'S NFL	POS	STSEASON STATISTICS
DATE	TEAM	GP	GS	
2019	Packers	2	0	
2020	Packers	2	2	
NFL T	OTALS	4	2	

NFL debut: at Atlanta, 9/17/17 First NFL start: vs. Chicago, 9/28/17

CAREER TRANSACTIONS
2016 - Signed by Green Bay Packers as undrafted free agent, June 1...Waived by Packers, Sept. 3...Signed by Packers to practice squad. Sept. 4.

2017 - Re-signed by Packers, Jan. 24.

2018 - Re-signed by Packers as exclusive-rights free agent, April 17.

2019 - Re-signed by Packers as exclusive-rights free agent, March 15...Signed contract extension, Dec. 28.

### 2021 GYG REGIII AR SEASON (DACKERS)

DATE	OPPONEN	T P/S		W/L	SCORE
09/12	at Saints	S		L	3-38
09/20	Lions	P		W	35-17
09/26	at 49ers	P		W	30-28
10/03	Steelers	P		W	27-17
10/10	at Bengals	S		W	25-22+
2021 TOT/	ALS	5-2		4-1	

AT A GLANCE

- Appeared in 12 games for the Packers in 2020, recording two tackles (one solo) on defense and nine tackles on special teams (No. 3 on the team). Also played in both postegon contests and registered a tackle on special teams.
- (No. 3 on the team). Also played in both postseason contests and registered a tackle on special teams.

  Originally signed by Green Bay as an undrafted free agent on May 3, 2019 and spent the entire 2019 season on the Packers' practice squad
- Played in 41 games with 22 starts over four seasons at Arkansas (2014, 2016-18), seeing action at linebacker and at defensive end. Totaled 105 tackles (54 solo), 18½ tackles for a loss, 7½ sacks, 16 QB hurries, four forced fumbles, two fumble recoveries and two passes defensed.

2021 SEASON: Placed on injured reserve on Aug. 12.

## RANDY RAMSEY'S NFL REGULAR-SEASON DEFENSIVE STATISTICS

							TACKI					TERC										ST			MI	SC
YEAR	TEAM	GP	GS	TK	SA	TFL	YDS	SK	YDS	QBH	NO	YDS	LG	TD	PD	FF	FR	TD Y								
2020	Packers	12	0	2	1 1	0	0	0.0	0.0	0	0	0	0	0	0	0	0	0						0		
NFL TO	TALS	12	0	2	1 1	0	0	0.0	0.0	0	0	0	0	0	0	0	0	0	0	9	4	5	0	0	0	0

## RANDY RAMSEY'S NFL POSTSEASON DEFENSIVE STATISTICS

					_																		٠.,				
П							1	ACKL	.ES			IN	ITERO	EPT	TION	IS							ST			MI	SC
YE	AR TEAM	GP	GS	TK	S	A	TFL	YDS	SK	YDS	QBH	NO	YDS	LG	TD	PD	FF	FR	TD	YDS	TK	S	Α	FF	FR	S	Α
202	20 Packers	2	0	0	0	0	0	0	0.0	0.0	0	0	0	0	0	0	0	0	0	0	1	0	1	0	0	0	0
NF	L TOTALS	2	0	0	0	0	0	0	0.0	0.0	0	0	0	0	0	0	0	0	0	0	1	0	1	0	0	0	0

Ht: 5-11 | Wt: 186 | Born: December 28, 1993 | NFL Games Played/Started: 31/5 | Acquired: FA-18

- In 2020, matched his career high with 13 games played, starting one, and posted 24 tackles (18 solo), two quarterback hits, one pass defensed and four special teams tackles. Also saw action on defense and special teams in both postseason contests.
- Set career highs in 2019 in games played (13), starts (four), total tackles (30), solo tackles (23) and passes defensed (one). Also led the team with a career-best eight tackles on special teams.
- After being released by the Kansas City Chiefs following the 2018 training camp, spent Weeks 2-9 on the Packers' practice squad before being elevated to Green Bay's active roster, where he would go on to play in five games before being placed on injured reserve (shoulder) on Dec. 22, 2018.
- Spent his entire rookie season (knee) and the first eight games of his second season (ankle) on injured reserve. After being released by the San Francisco 49ers on Oct. 31, 2017, was signed to the Kansas City Chiefs' practice squad on Nov. 9, 2017, where he would finish the season.
- Was selected by the San Francisco 49ers in the third round of the 2016 NFL Draft with the No. 68 overall pick.

2021 SEASON: Placed on injured reserve on Aug. 24.

### REGULAR-SEASON COMPARISON: DEFENSIVE - CHICAGO BEARS

				1	<b>TACKLES</b>								N	/IISC	
DATE	OPP	W/L	GP/GS	TOT	SOLO	ASST	SACK	YDS.	INT	TFL	PD	QBH	TD	FF	FR
11/29/2	0 GB vs. CHI	W	Р	3	3	0	0.0	0.0	0	0	0	0	0	0	0
1/3/21	GB @ CHI	W	Р	2	2	0	0.0	0.0	0	0	0	0	0	0	0
TOTALS	3	2/0	2/0	5	5	0	0.0	0.0	0	0	0	0	0	0	0

WILL	. REDMO	ND'S NFL I	REGU	LA	R-	SEA	<b>301</b>	l Di	EFE	NSI	/E :	STA	TI	STI	CS											
						T/	CKLE	S			IN	TERC	EP1	TION	IS							ST			MIS	SC
YEAR	TEAM	GP	GS TK	S	Α	TFL	YDS	SK	YDS	QBH	NO	YDS	LG	TD	PD	FF	FR	TD	YDS	TK	S	Α	FF	FR	S	Α
2018	Packers	5	0 0	0	0	0	0	0.0	0.0	0	0	0	0	0	0	0	0	0	0	1	1	0	0	0	0	0
2019	Packers	13	4 30	23	7	1	2	0.0	0.0	0	0	0	0	0	1	0	0	0	0	8	6	2	0	0	0	0
2020	Packers	13	1 24	18	6	0	0	0.0	0.0	2	0	0	0	0	1	0	0	0	0	4	3	1	0	0	0	0
NFL TO	OTALS	31	5 54	41	13	1	2	0.0	0.0	2	0	0	0	0	2	0	0	0	0	13	10	3	0	0	0	0

WILL	. REDMOI	ND'S NFL	POS	T	SE	Α	102	I DE	FE	NSI\	/E S	TA	TIST	IC	S												
							T	ACKL	.ES			IN	TERC	EPT	TION	IS							ST			MI	SC
YEAR	TEAM	GP	GS	ΤK	S	Α	TFL	YDS	SK	YDS	QBH	NO	YDS	LG	TD	PD	FF	FR	TD	YDS	TK	S	Α	FF	FR	S	Α
2019	Packers	2	0	1	1	0	0	0	0.0	0.0	0	0	0	0	0	0	0	0	0	0	1	1	0	0	0	0	0
2020	Packers	2	0	0	0	0	0	0	0.0	0.0	0	0	0	0	0	0	0	0	0	0	0	0	0	0	0	0	0
NFL TO	OTALS	4	0	1	1	0	0	0	0.0	0.0	0	0	0	0	0	0	0	0	0	0	1	1	0	0	0	0	0

## SINGLE-GAME HIGHS: DEFENSIVE

Total Tackles 8 vs. Oakland Raiders, Oct 20, 2019 8 vs. Philadelphia Eagles, Sep 26, 2019 Passes Defensed 1 vs. Detroit Lions, Sep 20, 2020

1 vs. Detroit Lions, Oct 14, 2019

**Tackles For Loss** 1 at Dallas Cowboys, Oct 06, 2019 **Special Teams Tackles** 3 at Los Angeles Chargers, Nov 03, 2019

3 at Dallas Cowboys, Oct 06, 2019

NFL debut: at Seattle, 11/15/18

First NFL start: vs. Philadelphia, 9/26/19

CAREER TRANSACTIONS
2016 - Selected by San Francisco 49ers in the third round of '16 NFL Draft (68th overall), April 29...Signed first contract, June 24...Placed on injured reserve (knee), Sept. 5.

2017 - Placed on injured reserve (ankle), Sept. 3...Released by 49ers, Oct. 31...Signed by Kansas City Chiefs to practice squad, Nov.

2.2018 - Released by Chiefs, Sept. 1...Signed by Green Bay Packers to practice squad, Sept. 11...Signed from practice squad to active roster, Nov. 6...Placed on injured reserve (shoulder), Dec. 22. 2020 - Re-signed by Packers as unrestricted free agent, March 27. 2021 - Re-signed by Packers as unrestricted free agent, April 2.

- Made his Packers debut in Week 1 against the New Orleans Saints.
- >> Had logged one game in his career prior to this season when a member of Baltimore, seeing 15 defensive snaps at Pit.
- Was one of the featured players on the Netflix docu-series "Last Chance U," which was filmed at East Mississippi Community College in Scooba, MS.

2021 SEASON: Has appeared in four games, seeing time on defense and special teams...Placed on injured reserve on Oct. 7... At New Orleans (Sept. 12): Made his Packers debut, playing 11 defensive snaps... Vs. Detroit (Sept. 20): Played on 11 defensive snaps and 19 special teams snaps... At San Francisco (Sept. 26): Played on 13 defensive snaps... Vs. Pittsburgh (Oct. 3): Played on 19 defensive snaps and logged one solo tackle.

OHA	IINOEVI	DIVERGI					4 ED .		00	M DI		101	·		-	O.T.	00										
CHA	UNCEY	RIVERS'	NFLF	Œ	ğυ	L	ARE	SEA	SU	N DI	EFER	151	VE S	5 T A	ш	511	CS										
							T.	ACKL	.ES			IN	ITERC	EPT	ION	IS							ST	,		MIS	SC
YEAR	TEAM	GP	GS	TK	S	Α	TFL	YDS	SK	YDS	QBH	NO	YDS	LG	TD	PD	FF	FR	TD	YDS	TK	S	Α	FF	FR	S	Α
2020	Ravens	1	0	0	0	0	0	0	0.0	0.0	0	0	0	0	0	0	0	0	0	0	0	0	0	0	0	0	0
2021	Packers	4	0	2	2	0	0	0	0.0	0.0	0	0	0	0	0	0	0	0	0	0	0	0	0	0	0	0	0
NFL TO	OTALS	5	0	2	2	0	0	0	0.0	0.0	0	0	0	0	0	0	0	0	0	0	0	0	0	0	0	0	0

NFL debut: at Pittsburgh, 12/2/2020.

## CAREER TRANSACTIONS

- Signed with the Ravens as an undrafted rookie free agent on 5/4/20.
- Waived by Baltimore on 9/5/20.
- Signed to the Ravens' practice squad on 9/6/20.
- Was activated from the practice squad (COVID replacement elevation) on 12/2/20 at Pit.
   Signed a Reserve/Future contract with Baltimore on 1/18/21.
- Claimed off waivers by Green Bay on 8/6/21.
   Placed on injured reserve on 10/7/21.

DATE	OPPONENT	P/S	TKSA	SK	YDS	INT	PD	FF	FR	TD
09/12	at Saints	Р	000						0	0
09/20	Lions			NO	T ON	ROS	STE	R		
09/26	at 49ers	Р	110	0.0	0.0	0	0	0	0	0
10/03	Steelers	Р	110	0.0	0.0	0	0	0	0	0
10/10	at Bengals			NJU	JRED	RES	ER	VE		
2021 T	OTALS	3-0	220	0.0	0.0	0	0	0	0	0

Ht: 6-2 | Wt: 225 | Born: December 2, 1983 | NFL Games Played/Started: 202/195 | Acquired: D1-05

Ranks No. 3 in NFL history (min. 1,500 attempts) in career passer rating (103.9), No. 2 in TD/INT ratio (4.59, 422/92) and No.

Hainks No. 3 in Nr.L instory (min. 1,300 attempts) in career passer rating (103.9), No. 2 in 10/liN1 ratio (4.39, 422/92) and No. 1 in interception percentage (1.36).

Has been named the NFL's Most Valuable Player by *The Associated Press* three times in his career (2011, 2014, 2020), one of only four players (since 1961) to win the league MVP three-plus times (Peyton Manning, Tom Brady, Brett Favre). Has posted the top two single-season passer-rating marks in league history (122.5 in 2011, 121.5 in 2020).

Was named to the 2010s All-Decade Team by the Pro Football Hall of Fame, one of two QBs (Brady) selected to the team by the HOF's 48-member selection committee.

the HDF's 48-member selection committee.

Has been selected to the Pro Bowl in nine of the last 12 seasons (2009, 2011-12, 2014-16, 2018-20), with his nine career selections tied for No. 1 in team history with Teorest Gregg and Favre.

Is the only player in league history to register 500-plus passing attempts and single-digit INTs in three straight seasons, having done it twice in his career (2014-16, 2018-20).

Among QBs with 30-plus passing TDs in a season, holds three of the top four single-season marks in NFL history for TD/INT ratio, including a league-record 9.60 mark (48/5) in 2020.

Has the only three seasons in NFL history with 40-plus TD passes and seven or fewer INTs (45/6 in 2011, 40/7 in 2016 and 48/5 in 2020).

48/5 in 2020).

Set an NFL single-season record in 2018 with his interception percentage of 0.34 (two INTs on 597 attempts), besting the previous mark held by Chiefs QB Damon Huard (0.41 in 2006). Also set a league record in 2018 for consecutive passing attempts without an INT (402).

alterings without an Int (402). In 195 career regular-season starts (since 2008), has posted 66 games with 300-plus passing yards (No. 5 in the NFL over that span), 122 without an interception (No. 1, min. 15 attempts) and 107 with a 100-plus passer rating (No. 2). In the franchise record books, holds eight of the top niewe single-season marks for passer rating (2009-14, 2016, 2020), five of the top seven for passing TDs (2011-12, 2014, 2016, 2020), seven of the top selven for passing TDs (2011-14, 2016, 2020), seven of the top seven for passing yards (2009, 2011, 2014, 2016, 2018).

2021 SEASON: Has started all five games and has completed 107 of 163 passes (65.6 pct.) for 1,241 yards and 10 TDs with three INTs for a 101.3 rating... Is tied for No. 9 in the NFL in TD passes At New Orleans (Sept. 12): Became the first player in franchise history to play in at least one regular-season game in 17 different seasons. Completed 15 of 28 passes (53.6 pct.) for 133 yards with two INTs (36.8 rating)... Vs. Detroit (Sept. 20): Threw for 255 yards and four TDs on 22-07-27 passing (81.5 pct.) with no INTs for a 145.6 rating. Found WR Davante Adams on a 50-yard completion early in the third quarter, moving past John Elway (51.475 yards) for No. 10.2 pc. 10.2 pc. No. 10.2 pc. 10.2 p 145.6 rating. Found WR Davante Adams on a 50-yard completion early in the third quarter, moving past John Elway (51,475 yards) for No. 10 on the NL's all-time passing-yardage list. It marked the seventh time in his career that he threw four-plus TD passes and completed 80-plus percent of his passes, good for No. 3 in league history behind only Peyton Manning and Drew Brees (eight games each). It marked his 25th career game with four-plus TD passes and zero INTs, one shy of the NFL all-time mark held by QBs Tom Brady and Brees (26 each). Alf San Francisco (Sept. 26): Connected on 23 of 33 passes (97 pct.) for 261 yards and two TDs with no INTs for a 113.3 rating. Found Adams for a 1-yard TD pass in the first quarter and then connected with WR Marquez Valdes-Scantling for a 1-yard score early in the fourth quarter to put the Packers up, 24-14. After the 49ers took a 28-27 lead with 37 seconds remaining and Green Bay holding no timeouts, led the offense down the field for a 54-yard, 28-yard drive that was capped off by K Mason Crosby's game-winning 51-yard FG. On first down, found Adams deep down the middle over the outstretched arm of LB Fred Warner for a 25-yard gain to midfield. After spiking the ball to stop the clock and an incompletion, connected with Adams again, this time for 17 yards to the San Francisco 33 to set up the game-winning kick. Us. Pittsburgh (0ct. 3): Threw for 248 yards and two TDs with no INTs on 20-of-36 passing (55.6 pct.) for a 95.6 rating and added a 4-yard rushing TD. It marked his 18th career game with multiple passing TDs and at least one rushing TD, the second most in NFL history behind only Cam Newton (21) as he moved past Steve Young (17). His second TD pass of the game, a 1-yarder to WR Randall Cobb late in the third quarter, was the 420th TD pass of his career as he moved gast Steve Young (18). Threw for a season-high 344 yards and two TDs with one INT on 27-of-39 passing (69.2 pct.). His 5-yard TD pass to Adams late in the first half was the 420th TD pass of his career as he mo

REGULAR-SEASON O	ОМР	ARISO	N: PAS	SING -	CHICAC	O BEA	RS					
DATE OPP	W/L	GP/GS	C	ATT	YDS.	AVG.	TD	LG	INT	SK	SKYD	RTG
11/16/08 GB vs. CHI	W	S	23	30	227	7.6	2	29	1	0	0	105.8
12/22/08 GB @ CHI	L	S	24	39	260	6.7	2	35	1	0	0	87.6
9/13/09 GB vs. CHI	W	S	17	28	184	6.6	1	50	0	4	34	92.0
12/13/09 GB @ CHI	W	S	16	24	180	7.5	0	25	0	3	23	88.9
9/27/10 GB @ CHI	L	S	34	45	316	7.0	1	28	1	0	0	92.5
1/2/11 GB vs. CHI	W	S	19	28	229	8.2	1	46	1	2	5	89.7
9/25/11 GB @ CHI	W	S	28	38	297	7.8	3	25	1	2	5	111.4
12/25/11 GB vs. CHI	W	S	21	29	283	9.8	5	55	0	0	0	142.7
9/13/12 GB vs. CHI	W	S	22	32	219	6.8	1	26	1	5	31	85.3
12/16/12 GB @ CHI	W	S	23	36	291	8.1	3	31	0	3	13	116.8
11/4/13 GB vs. CHI	L	S	1	2	27	13.5	0	27	0	1	3	95.8
12/29/13 GB @ CHI	W	S	25	39	318	8.2	2	48	2	3	5	85.2
9/28/14 GB @ CHI	W	S	22	28	302	10.8	4	46	0	1	0	151.2
11/9/14 GB vs. CHI	W	S	18	27	315	11.7	6	73	0	0	0	145.8
9/13/15 GB @ CHI	W	S	18	23	189	8.2	3	34	0	0	0	140.5
11/26/15 GB vs. CHI	L	S	22	43	202	4.7	1	32	1	2	14	62.4
10/20/16 GB vs. CHI	W	S	39	56	326	5.8	3	25	0	2	23	102.2
12/18/16 GB @ CHI	W	S	19	31	252	8.1	0	60	0	4	27	87.0
9/28/17 GB vs. CHI	W	S	18	26	179	6.9	4	58	0	2	10	128.0
9/9/18 GB vs. CHI	W	S	20	30	286	9.5	3	75	0	2	19	130.7
12/16/18 GB @ CHI	L	S	25	42	274	6.5	0	28	1	5	39	68.9
9/5/19 GB @ CHI	W	S	18	30	203	6.8	1	47	0	5	37	91.4
12/15/19 GB vs. CHI	W	S	16	33	203	6.2	1	49	0	1	11	78.2
11/29/20 GB vs. CHI	W	S	21	29	211	7.3	4	39	0	0	0	132.3
1/3/21 GB @ CHI	W	S	19	24	240	10.0	4	72	0	1	3	147.9
TOTALS	20/5	25/25	528	792	6,013	7.6	55	75	10	48	302	

POSTSEASON CON	POSTSEASON COMPARISON: PASSING - CHICAGO BEARS														
DATE OPP	W/L GF	P/GS	C ATT	YDS.	AVG.	TD	LG	INT	SK	SKYD	RTG				
1/23/11 GB @ CHI	W	S 1	7 30	244	8.1	0	26	2	1	8	55.4				
TOTALS	1/0 1	1/1 1	7 30	244	8.1	0	26	2	1	8					

AARO	ON RODG	ERS' NFL	. RE	GULA	R-SE	ASO	N PAS	SINC	3/RL	ISH	ING	ST	ATIS	TICS					
								PASS	ING							RUS	HING		
DATE	TEAM	GP	GS	ATT.	CMP.	PCT.	YDS	AVG.	TD	INT.	LG	SK	LST	RATE	NO.	YDS.	AVG.	LG	TD
2005	Packers	3	0	16	9	56.3	65	4.1	0	- 1	16	3	28	39.8	2	7	3.5	8	0
2006	Packers	2	0	15	6	40.0	46	3.1	0	0	16	3	18	48.2	2	11	5.5	6	0
2007	Packers	2	0	28	20	71.4	218	7.8	1	0	43	3	24	106.0	7	29	4.1	13	0
2008	Packers	16	16	536	341	63.6	4,038	7.5	28	13	71t	34	231	93.8	56	207	3.7	21	4
2009	Packers	16	16	541	350	64.7	4,434	8.2	30	7	83t	50	306	103.2	58	316	5.4	35	5
2010	Packers	15	15	475	312	65.7	3,922	8.3	28	11	86t	31	193	101.2	64	356	5.6	27	4
2011	Packers	15	15	502	343	68.3	4,643	9.2	45	6	93t	36	219	122.5	60	257	4.3	25	3
2012	Packers	16	16	552	371	67.2	4,295	7.8	39	8	73	51	293	108.0	54	259	4.8	27t	2
2013	Packers	9	9	290	193	66.6	2,536	8.7	17	6	83t	21	117	104.9	30	120	4.0	18	0
2014	Packers	16	16	520	341	65.6	4,381	8.4	38	5	80t	28	174	112.2	43	269	6.3	19	2
2015	Packers	16	16	572	347	60.7	3,821	6.7	31	8	65t	46	314	92.7	58	344	5.9	18	1
2016	Packers	16	16	610	401	65.7	4,428	7.3	40	7	66t	35	246	104.2	67	369	5.5	23	4
2017	Packers	7	7	238	154	64.7	1,675	7.0	16	6	72	22	168	97.2	24	126	5.3	18	0
2018	Packers	16	16	597	372	62.3	4,442	7.4	25	2	75t	49	353	97.6	43	269	6.3	23	2
2019	Packers	16	16	569	353	62.0	4,002	7.0	26	4	74t	36	284	95.4	46	183	4.0	17	1
2020	Packers	16	16	526	372	70.7	4,299	8.2	48	5	78t	20	182	121.5	38	149	3.9	14	3
2021	Packers	5	5	163	107	65.6	1,241	7.6	10	3	59	10	70	101.3	7	8	1.1	5	1
TOTAL	S	202	195	6,750	4,392	65.1	52,486	7.8	422	92	93t	478	3,220	103.9	659	3,279	5.0	35	32

## AARON RODGERS' NFL POSTSEASON PASSING/RUSHING STATISTICS

								PASS	ING							RUS	SHING		
DATE	TEAM	GP	GS	ATT.	CMP.	PCT.	YDS	AVG.	TD	INT.	LG	SK	LST	RATE	NO.	YDS.	AVG.	LG	TD
2007	Packers	1	0	0	0	0.0	0	0.0	0	0	0	0	0	0.0	0	0	0.0	0	0
2009	Packers	1	1	42	28	66.7	423	10.1	4	1	44	5	19	121.4	3	13	4.3	13	1
2010	Packers	4	4	132	90	68.2	1,094	8.3	9	2	38	8	53	109.8	14	54	3.9	25	2
2011	Packers	1	1	46	26	56.5	264	5.7	2	1	21	4	23	78.5	7	66	9.4	16	0
2012	Packers	2	2	72	49	68.1	531	7.4	3	1	44	4	33	97.6	5	40	8.0	17	0
2013	Packers	1	1	26	17	65.4	177	6.8	1	0	26	4	20	97.8	2	11	5.5	9	0
2014	Packers	2	2	69	43	62.3	494	7.2	4	2	46t	3	26	91.1	4	8	2.0	12	0
2015	Packers	2	2	80	45	56.3	471	5.9	4	1	60	2	15	84.9	3	20	6.7	19	0
2016	Packers	3	3	128	80	62.5	1,004	7.8	9	2	42t	10	79	103.8	8	62	7.8	28	0
2019	Packers	2	2	66	47	71.2	569	8.6	4	2	65	5	38	104.9	6	14	2.3	14	0
2020	Packers	2	2	84	56	66.7	642	7.6	5	1	58t	5	32	104.4	4	-3	-0.8	1t	1
TOTAL	S	21	20	745	481	64.6	5,669	7.6	45	13	65	50	338	100.5	56	285	5.1	28	4

## SINGLE-GAME HIGHS: QUARTERBACK

Pass Attempts	61 vs. Detroit Lions, Nov 15, 2015	Passer Rating	158.3 vs. Uakland Haiders, Oct 20, 2019
	56 vs. Chicago Bears, Oct 20, 2016		155.4 at Cleveland Browns, Oct 25, 2009
Pass Completions	39 vs. Chicago Bears, Oct 20, 2016	Rush Attempts	12 at Atlanta Falcons, Nov 28, 2010
	37 at New York Jets, Dec 23, 2018		10 at Detroit Lions, Jan 01, 2017
Yards Passing	480 vs. Washington Football Team, Sep 15, 2013	Rushing Yards	60 at Atlanta Falcons, Oct 30, 2016
	442 at New York Jets, Dec 23, 2018		57 at Indianapolis Colts, Oct 07, 2012
	1 more at 442.	Longest Runs	35 vs. Minnesota Vikings, Nov 01, 2009
TD Passes	6 vs. Chicago Bears, Nov 09, 2014		27t vs. Detroit Lions, Dec 09, 2012
	6 at Houston Texans, Oct 14, 2012		1 more at 27.
Long Passes	93t vs. St. Louis Rams, Oct 16, 2011	Rushing TDs	2 at New York Jets, Dec 23, 2018
	86t vs. Miami Dolphins, Oct 17, 2010		2 vs. Denver Broncos, Oct 02, 2011
<b>Completion Percentage</b>	86.4 vs. Carolina Panthers, Oct 19, 2014	Rushing Average	6.5 at San Diego Chargers, Nov 06, 2011
	84.0 vs. Tennessee Titans, Dec 27, 2020		4.9 vs. St. Louis Rams, Oct 11, 2015
			1 more at 4.9.

300-YARD PASSING GAMES (66): REGULAR-SEASON

300-YAI	RD PASSING G	AMES (66): REGULA	R-SEASON			
DATE	TEAM	NO.	YDS.	AVG.	LG	TD
09/14/08	at Lions	24	328	13.7	62	3
10/05/08	FALCONS	25	313	12.5	44t	3
11/02/08	at Titans	22	314	14.3	52	1
12/28/08	LIONS	21	308	14.7	71t	3
10/05/09	at Vikings	26	384	14.8	62t	2
10/18/09	LIONS	29	358	12.3	47t	2
11/22/09	49ERS	32	344	10.8	64t	2
11/26/09	at Lions	28	348	12.4	68	3
12/20/09	at Steelers	26	383	14.7	83t	3
09/27/10	at Bears	34	316	9.3	28	1
10/17/10	DOLPHINS	18	313	17.4	86t	1
11/21/10	at Vikings	22	301	13.7	47	4
11/28/10	at Falcons	26	344	13.2	35	1
12/26/10	GIANTS	25	404	16.2	80t	4
09/08/11	SAINTS	27	312	11.6	36	3
09/18/11	at Panthers	19	308	16.2	84t	2
10/02/11	BRONCOS	29	408	14.1	61	4
10/09/11	at Falcons	26	396	15.2	70t	2
10/16/11	RAMS	18	316	17.6	93t	3
10/23/11	at Vikings	24	335	14.0	79t	3
11/24/11	at Lions	22	307	14.0	65t	2
12/04/11	at Giants	28	369	13.2	33	4
09/09/12	49ERS	30	303	10.1	49	2
09/30/12	SAINTS	31	319	10.3	20	4
10/14/12	at Texans	24	338	14.1	48t	6
10/21/12	at Rams	30	342	11.4	52	3
12/23/12	TITANS	27	342	12.7	34	3
12/30/12	at Vikings	28	365	13.0	73	4
09/08/13	at 49ers	21	333	15.9	38	3
09/15/13	WASHINGTON	34	480	14.1	57	4
10/13/13	at Ravens	17	315	18.5	64t	1
12/29/13	at Bears	25	318	12.7	48t	2
09/14/14	JETS	25	346	13.8	80t	3
09/28/14	at Bears	22	302	13.7	46	4
10/26/14	at Saints	28	418	14.9	70t	1
11/09/14	BEARS	18	315	17.5	73t	6
11/16/14	EAGLES	22	341	15.5	64	3
11/30/14	PATRIOTS	24	368	15.3	45t	2
12/08/14	FALCONS	24	327	13.6	60t	3
12/21/14	at Buccaneers	31	318	10.3	30	1
09/28/15	CHIEFS	24	333	13.9	52	5
11/08/15	at Panthers	25	369	14.8	53t	4
11/15/15	LIONS	35	333	9.5	32	2
10/20/16	BEARS	39	326	8.4	25	3
11/13/16	at Titans	31	371	12.0	46	2
11/20/16	at Washington	26	351	13.5	47	3
11/28/16	at Eagles	30	313	10.4	50	2
12/24/16	VIKINGS	28	347	12.4	48	4
01/01/17	at Lions	27	300	11.1	39	4
09/10/17	SEAHAWKS	28	311	11.1	32t	1
09/17/17	at Falcons	33	343	10.4	33t	2
09/24/17	BENGALS	28	313	11.2	72	3
10/07/18	at Lions	32	442	13.8	54	3
10/15/18	49ERS	25	425	17.0	60	2

11/15/18	at Seahawks	21	332	15.8	57	2
12/23/18	at Jets	37	442	11.9	49t	2
09/26/19	EAGLES	34	422	12.4	58	2
10/20/19	RAIDERS	25	429	17.2	74t	5
10/27/19	at Chiefs	23	305	13.3	67t	3
12/29/19	at Lions	27	323	12.0	33	2
09/13/20	at Vikings	32	364	11.4	45t	4
10/05/20	FALCONS	27	327	12.1	29	4
11/05/20	at 49ers	25	305	12.2	52t	4
11/15/20	JAGUARS	24	325	13.5	78t	2
11/22/20	at Colts	27	311	11.5	47	3
10/10/21	at Bengals	27	344	12.7	59	2
300-YAF	RD PASSING GAMES (8):	POSTSEASON				
DATE	TEAM	NO.	YDS.	AVG.	LG	TD
01/10/10	at Cardinals	28	423	15.1	44	4
01/15/11	at Falcons	31	366	11.8	34	3
02/06/11	STEELERS	24	304	12.7	38	3
01/11/15	COWBOYS	24	316	13.2	46t	3
01/08/17	GIANTS	25	362	14.5	42t	4
01/15/17	at Cowboys	28	355	12.7	35	2
01/19/20	at 49ers	31	326	10.5	65	2
01/24/21	BUCCANEERS	33	346	10.5	50t	3

NFL debut: vs. New Orleans, 10/9/05 First NFL start: vs. Minnesota, 9/8/08 First passing TD: at Dallas, 11/29/07 (11 yds., G.Jennings) First rushing TD: vs. Minnesota, 9/8/08 (1 yd.) First INT: at Baltimore, 12/19/05 (C.Williams)

CAREER TRANSACTIONS
2005 - Selected by Green Bay Packers in the first round (24th overall) of '05 NFL Draft, April 23...Signed first contract, Aug. 1. 2006 - Placed on injured reserve (foot), Nov. 21. 2008 - Signed contract extension, Oct. 31. 2013 - Signed contract extension, April 26. 2017 - Placed on injured reserve (collarbone), Oct. 20...Activated from injured reserve/designated for return, Dec. 16...Placed on injured reserve (collarbone), Dec. 19. 2018 - Signed contract extension Aug. 29.

2018 - Signed contract extension, Aug. 29.

## 2024 CVC RECILIAR SEASON (BACKERS)

2021	2021 GXG REGULAR SEASON (PACKERS)																
							P#	SSING							RUSHII	NG	
DATE	OPPONENT	P/S	ATT	CMP	YDS	PCT	Y/A	Y/C	TD	INT	LG	SK/YD	RATE	ATT	YDS	LG	TD
09/12	at Saints	S	28	15	133	53.6	4.8	8.9	0	2	31	1/11	36.8	0	0	0	0
09/20	Lions	S	27	22	255	81.5	9.4	11.6	4	0	50	3/28	145.6	4	6	5	0
09/26	at 49ers	S	33	23	261	69.7	7.9	11.3	2	0	47	1/8	113.3	0	0	0	0
10/03	Steelers	S	36	20	248	55.6	6.9	12.4	2	0	28	3/12	95.6	3	2	4t	1
10/10	at Bengals	S	39	27	344	69.2	8.8	12.7	2	1	59	2/11	102.9	0	0	0	0
2021 T	OTALS	5-5	163	107	1,241	65.6	7.6	11.6	10	3	59	10/70	101.3	7	8	5	1

- Finished his career at Clemson ranked No. 6 in school history in receptions (181) and No. 12 in receiving yards (2,144).
- >> Was one of only five players at Clemson from 2000-20 to record a rushing touchdown, a receiving TD and a TD on a punt
- Earned first-team All-Atlantic Coast Conference honors as a senior in 2020 after recording career highs in receptions (77), receiving yards (1,020) and receiving TDs (seven).

- During the 2020 season, became the first player in school history to register six-plus receptions in seven straight games.
   Earned honorable mention All-ACC recognition at both WR and as an all-purpose player as a junior in 2019.
   Was named Mr. Football at the 4A level in the state of Tennessee in both his junior and senior seasons, finishing his career at Knoxville (Tenn.) Catholic High School with 3,498 receiving yards and 47 TD catches.

2021 SEASON: Has appeared in all five games and has posted a 19-yard catch and six punt returns for 34 yards (5.7 avg.) with two fair catches...At New Orleans (Sept. 12): Played on 15 snaps on offense and three on special teams in his NFL debut. Posted his first lair cacries...At **New Orleans (Sept. 12)**: Played on 15 snaps off offense and three on special teams in his NFL debot. Posted his first career reception with just over nine minutes remaining in the game, halling in a 19-yard pass from QB Jordan Love to pick up a first down on a third-and-7. Added a 17-yard punt return later in the fourth quarter...**Vs. Detroit (Sept. 20)**: Posted a 2-yard punt return along with one fair catch...**At San Francisco (Sept. 26)**: Played two snaps on offense and four on special teams, returning a 6-yard punt return...**Vs. Pittsburgh (Oct. 3)**: Appeared on seven plays on offense and four on special teams, returning one punt for zero yards...**At Cincinnati (Oct. 10)**: Played on five snaps on offense and six on special teams, returning two punts for 9 yards (4.5 avg.).

AMA	AMARI RODGERS' NFL REGULAR-SEASON RUSHING/RECEIVING STATISTICS														
				RUS	SHING										
DATE	TEAM	GP	GS	NO.	YDS.	AVG.	LG	TD	NO.	YDS.	AVG.	LG	TD		
2021	Packers	5	0	1	19	19.0	19	0	0	0	0.0	0	0		
NFL T	NFL TOTALS 5 0				19	19.0	19	0	0	0	0.0	0	0		

AMA	RI RODGE	RS' NFL RI	EGULAR	-SEASOI	N RETU	JRN S	STATISTI	CS				
			KICKOFF	RETURNS				PUNT RETU	JRNS			
DATE	TEAM	RET.	YDS.	AVG.	LG	TD	NO.	FC	YDS.	AVG.	LG	TD
2021							6	2	34	5.7	17	0
NFL T	OTALS	0	0	0.0	0	0	6	2	34	5.7	17	0

2021 GXG REGULAR SEASON (PACKERS)

202 :	OVO WEOG	LAIL OF	AUDIN (F)	TOILEILO	,							
				REC	EIVING				RUS	SHING		
DATE	OPPONENT	P/S	NO.	YDS.	AVG.	LG	TD	NO.	YDS.	AVG.	LG	TD
09/12	at Saints	Р	1	19	19.0	19	0	0	0	0.0	0	0
09/20	Lions	Р	0	0	0.0	0	0	0	0	0.0	0	0
09/26	at 49ers	Р	0	0	0.0	0	0	0	0	0.0	0	0
10/03	Steelers	Р	0	0	0.0	0	0	0	0	0.0	0	0
10/10	at Bengals	Р	0	0	0.0	0	0	0	0	0.0	0	0
2021 T	OTALS	5-0	1	19	19.0	19	0	0	0	0.0	0	0

2021 GXG REGULAR SEASON (PACKERS)

	0710 11200														
			I	KICKOFF	RETURI	VS			P	UNT REI	URNS				
DATE	OPPONENT	P/S	RET	YDS	AVG	LG	TD	NO	FC	YDS	AVG	LG	TD	W/L	SCORE
09/12	at Saints	Р	0	0	0.0	0	0	1	0	17	17.0	17	0	L	3-38
09/20	Lions	Р	0	0	0.0	0	0	1	1	2	2.0	2	0	W	35-17
09/26	at 49ers	Р	0	0	0.0	0	0	1	1	6	6.0	6	0	W	30-28
10/03	Steelers	Р	0	0	0.0	0	0	1	0	0	0.0	0	0	W	27-17
10/10	at Bengals	Р	0	0	0.0	0	0	2	0	9	4.5	8	0	W	25-22+
2021 T	OTALS	5-0	0	0	0.0	0	0	6	2	34	5.7	17	0	4-1	

+ - Overtime

Ht: 6-4 | Wt: 307 | Born: August 8, 1997 | NFL Games Played/Started: 21/4 | Acquired: D6a-20

- Played in all 16 contests last season, the only Green Bay rookie to appear in every game, seeing time at both guard spots.
   Became the first Green Bay OL to be drafted in the sixth round or later to appear in every game as a rookie since T Mark
- Tauscher (seventh round) in 2000.
  Saw significant action in Week 11 at Indianapolis and in Week 12 vs. Chicago due to injuries on the line, playing the final 50
- snaps of each game at left guard as the line allowed a total of one sack in those two contests
- » Earned first-team All-Big Ten honors from the conference's coaches as both a junior and a senior, also taking home first-team
- recognition from the media as a senior in 2019.
  Was a two-time recipient (2018-19) of the Hugh R. Radar Award as the University of Michigan's top offensive lineman and was named to the watch list for the Outland Trophy in 2019.
- Appeared in 32 career games with 25 starts for the Wolverines, opening 24 contests at left tackle and one at right tackle.

2021 SEASON: Has played in all five games with four starts at LG...At New Orleans (Sept. 12): Appeared on one snap on special teams...Vs. Detroit (Sept. 20): Made his first career NFL start, opening at LG with Lucas Patrick (concussion) limited during the practice week. Played all 65 snaps, protecting OB Aaron Rodgers as he connected on 22 of 27 passes for 255 yards and four TDs with no INTs (145.6 rating)...At San Francisco (Sept. 26): Started and played all 63 snaps, blocking for Rodgers as he was sacked just once on the evening and as he completed 23 of 33 passes for 261 yards and two TDs (113.3 rating)...Vs. Pittsburgh (Oct. 3): Started and played all 72 snaps, helping to clear the way for the Packers' season-high 131 rushing wards on 33 carries (4.0 avg.). Protected Rodgers as he threw for 248 yards and two TDs on 20-of-36 passing...At Cincinnati (Oct. 10): Started and played all 64 snaps, helping the offense produce a 300-yard passer (Rodgers, 344), a 200-yard receiver (Daver Adams, 206) and a 100-yard rusher (Aaron Jones, 103) in the same game for the first time in team history as the Packers posted a season-high 466 total yards of offense.

JON	RUNYAN'	S NFL RI	EGUL	AR-SEASON STATISTICS
DATE	TEAM	GP	GS	
2020	Packers	16	0	
2021	Packers	5	4	
NFL T	OTALS	21	4	

JON	<b>RUNYAN</b>	S NFL PO	OSTSI	EASON STATISTICS
DATE	TEAM	GP	GS	
2020	Packers	2	0	
			0	
NFL TO	UIALS	2	U	

NFL debut: at Minnesota, 9/13/20

CAREER TRANSACTIONS
2020 - Selected by Green Bay Packers as first of three choices in the sixth round (192nd overall) of '20 NFL Draft, April 25...Signed first contract, June 5.

## 2021 GXG REGULAR SEASON (PACKERS)

2021 TO	TALS	5-4	4-1	
10/10	at Bengals	S	W	25-22+
10/03	Steelers	S	W	27-17
09/26	at 49ers	S	W	30-28
09/20	Lions	S	W	35-17
09/12	at Saints	P	L	3-38
DATE	OPPONENT	P/S	W/L	SCORE

+ - Overtime

Ht: 5-11 | Wt: 198 | Born: July 30, 1997 | NFL Games Played/Started: 34/34 | Acquired: D1b-19

### AT A GLANCE

- Posted six interceptions in his first two seasons (2019-20), tied for No. 8 among NFL safeties over that span (stathead.com).
- His six INTs were the most by a Packers safety in their first two seasons since Tom Flynn (10) in 1984-85 (stathead.com).
   Became the first Packers safety to have two-plus interceptions in both of his first two NFL seasons since Aaron Rouse in 2007-08
- » Among NFL safeties, finished the 2020 regular season No. 2 in passes defensed (12) and tied for No. 5 with four interceptions (stathead.com)
- Earned PFWA All-Rookie team honors in 2019 after starting all 14 games he appeared in and recording 61 tackles (41 solo), a tackle for a loss, a team-high two forced fumbles, two INTs (tied for No. 2 on the team), seven passes defensed, a QB hit and two QB pressures.
- Earned All-Big Ten honors from media and coaches in each of his final two seasons at Maryland, being named honorable mention in 2017 and second team in 2018.

2021 SEASON: Has started all five contests and has posted 16 tackles (14 solo), a tackle for a loss and a pass defensed...At New Orleans (Sept. 12): Started and saw action on 51 defensive snaps, registering one tackle (assisted)...Vs. Detroit (Sept. 20): One of four players to play all 57 defensive snaps and finished with two tackles (both solo)...At San Francisco (Sept. 26): One of five players to play on all 70 defensive snaps and led the team with six solo tackles and recorded a tackle for a loss...Vs. Pittsburgh (Oct. 3): One of four players to appear on all 60 defensive snaps, recording one tackle (solo)...At Cincinnati (Oct. 10): One of two players to play on all 67 defensive snaps and tied for No. 3 on the team with six tackles (five solo).

## **REGULAR-SEASON COMPARISON: DEFENSIVE - CHICAGO BEARS**

			- 1	ACKLES								N	IISC	
DATE OPP	W/L	GP/GS	TOT	SOLO	ASST	SACK	YDS.	INT	TFL	PD	QBH	TD	FF	FR
9/5/19 GB @ CHI	W	S	3	3	0	0.0	0.0	0	0	1	1	0	0	0
12/15/19 GB vs. CHI	W	S	3	2	1	0.0	0.0	0	0	1	0	0	0	0
11/29/20 GB vs. CHI	W	S	1	0	1	0.0	0.0	2	0	2	0	0	0	0
1/3/21 GB @ CHI	W	S	10	8	2	0.0	0.0	0	0	0	0	0	0	0
TOTALS	4/0	4/4	17	13	4	0.0	0.0	2	0	4	1	0	0	0

# **DARNELL SAVAGE'S NFL REGULAR-SEASON DEFENSIVE STATISTICS**

							TA	CKLE	S			IN	TERC	EPI	TIOI	IS							ST		MI	SC
YEAR	TEAM	GP	GS	TK	S	Α	TFL	YDS	SK	YDS	QBH	NO	YDS	LG	TD	PD	FF	FR	TD	YDS	TK	S	A F	FF	S	Α
2019	Packers	14	14	61	41	20	1	2	0.0	0.0	1	2	37	28	0	7	2	0	0	0	0	0	וכ	0 0	0 (0	0
2020	Packers	15	15	75	56	19	3	14	1.0	10.0	2	4	13	9	0	12	0	1	0	0	0	0	וכ	0 0	0 (0	0
2021	Packers	5	5	16	14	2	1	1	0.0	0.0	0	0	0	0	0	1	0	0	0	0	0	0	וכ	0 0	0 (0	0
NFL T	OTALS	34	34	152	111	41	5	17	1.0	10.0	3	6	50	28	0	20	2	1	0	0	0	0	D	0 0	0	0

## **DARNELL SAVAGE'S NFL POSTSEASON DEFENSIVE STATISTICS**

							T	ACKL	ES			IN	TERC	EPT	TION	IS							ST			MI	SC
YEAR	TEAM	GP	GS	TK	S	Α	TFL	YDS	SK	YDS	QBH	NO	YDS	LG	TD	PD	FF	FR	TD	YDS	TK	S	Α	FF	FR	S	Α
2019	Packers	2	2	12	9	3	1	4	0.0	0.0	0	0	0	0	0	0	0	0	0	0	0	0	0	0	0	0	0
2020	Packers	2	2	4	3	1	0	0	0.0	0.0	1	0	0	0	0	0	0	0	0	0	0	0	0	0	0	0	0
NFL TO	OTALS	4	4	16	12	4	1	4	0.0	0.0	1	0	0	0	0	0	0	0	0	0	0	0	0	0	0	0	0

### SINGLE CAME HIGHS, DECENSIVE

OINOLL-OAN	IL IIIOIIO. DEI ENGIVE		
Total Tackles	10 at Chicago Bears, Jan 03, 2021	Fumble Recoveries	1 at Indianapolis Colts, Nov 22, 2020
	8 at Detroit Lions, Dec 13, 2020	Tackles For Loss	1 at San Francisco 49ers, Sep 26, 2021
Sacks	1.0 at Detroit Lions, Dec 13, 2020		1 vs. Carolina Panthers, Dec 19, 2020
Passes Defensed	3 vs. Tennessee Titans, Dec 27, 2020		3 more at 1.
	2 vs. Chicago Bears, Nov 29, 2020	Interceptions	2 vs. Chicago Bears, Nov 29, 2020
	2 more at 2.		1 vs. Tennessee Titans, Dec 27, 2020
Forced Fumbles	1 vs. Washington, Dec 08, 2019		3 more at 1.
	1 vs. Minnesota Vikings, Sep 15, 2019	Interception Return Yards	28 at New York Giants, Dec 01, 2019
	• • • • • • • • • • • • • • • • • • • •	• • • • • • • • • • • • • • • • • • • •	9 vs. Tennessee Titans, Dec 27, 2020

NFL debut/first start: at Chicago, 9/5/19

First NFL interception: vs. Denver, 9/22/19 (J.Flacco) First NFL sack: at Detroit, 12/13/20 (M.Stafford)

CAREER TRANSACTIONS
2019 - Selected by Green Bay Packers in the first round (21st overall) of '19 NFL Draft, April 25 (pick obtained from Seattle for Packers' first-round pick and two fourth-round choices)... Signed first contract, May 3.

2021 GREEN BAY PACKERS

...1 more at 9.

DATE	OPPONENT	P/S	TK	SA	SK	YDS	INT	PD	FF	FR	TD
09/12	at Saints	S	1	0 1	0.0	0.0	0	0	0	0	0
09/20	Lions	S	2	20	0.0	0.0	0	0	0	0	0
09/26	at 49ers	S	6	60	0.0	0.0	0	1	0	0	0
10/03	Steelers	S	1	10	0.0	0.0	0	0	0	0	0
10/10	at Bengals	S	6	5 1	0.0	0.0	0	0	0	0	0
2021 TO	DTALS	5-5	16	14 2	0.0	0.0	0	1	0	0	0

Appeared in 15 games as a rookie and finished No. 4 on the team with six special teams tackles. Also saw action in one postseason contest and recorded a tackle on special teams

\*\* Among players selected in the seventh round of the 2020 NFL Draft, was one of four players in the league to play in 15-plus games last season (Washington S Kamen Curl – 16, Atlanta P Sterling Hofrighter – 16, L.A. Chargers WR K.J. Hill – 15), according to stathead.com.

Saw action in 46 games with 12 starts in four seasons at TCU and posted 88 tackles (58 solo), two tackles for a loss, a sack, two interceptions, a fumble recovery, two forced fumbles and 12 passes defensed.
 Earned first-team all-district honors and all-state honorable mention as a junior and as a senior at Summit High School in

Arlington, Texas.

2021 SEASON: Has played in one game...At New Orleans (Sept. 12): Inactive (hamstring)...Vs. Detroit (Sept. 20): Inactive (hamstring)...At San Francisco (Sept. 26): Inactive...Vs. Pittsburgh (Oct. 3): Made his season debut and played three snaps on special teams...At Cincinnati (Oct. 10): Inactive (healthy scratch).

VER	NON SCO	TT'S NFL	REC	GU	L/	۱R	R-SE	ASC	) NC	DEF	ENS	IVE	ST	AT	ST	ICS	•										
							T	ACKL	.ES			IN	TERC	EPT	ION	S							<b>S</b> 1			MI	SC
YEAR	TEAM	GP	GS	ΤK	S	Α	TFL	YDS	SK	YDS	QBH	NO	YDS	LG	TD	PD	FF	FR	TD	YDS	TK	S	Α	FF	FR	S	Α
2020	Packers	15	0	7	7	0	2	4	1.0	1.0	1	0	0	0	0	0	0	0	0	0	6	4	2	0	0	0	0
2021	Packers	1	0	0	0	0	0	0	0.0	0.0	0	0	0	0	0	0	0	0	0	0	0	0	0	0	0	0	0
NFL TO	OTALS	16	0	7	7	0	2	4	1.0	1.0	1	0	0	0	0	0	0	0	0	0	6	4	2	0	0	0	0

VER	NON SC	OTT'S NE	L PO	ST	SE.	ASO	N DI	EFE	NSI	VE S	TA	TIS	ГІС	S												
							TACKI	.ES			IN	TERC	EPT	TION	S							ST			MI	SC
YEAR	TEAM	GP	GS	TK	S	A TFL	YDS	SK	YDS	QBH	NO	YDS	LG	TD	PD	FF	FR	ΓD	YDS	TK	S	Α	FF	FR	S	Α
2020	Packers	1	0	0	0	0 0	0	0.0	0.0	0	0	0	0	0	0	0	0	0	0	1	0	1	0	0	0	0
NFL TO	OTALS	1	0	0	0	0	0	0.0	0.0	0	0	0	0	0	0	0	0	0	0	1	0	1	0	0	0	0

### SINGLE-GAME HIGHS: DEFENSIVE

Total Tackles 2 vs. Tennessee Titans, Dec 27, 2020 2 vs. Detroit Lions, Sep 20, 2020 Sacks 1.0 vs. Detroit Lions, Sep 20, 2020

**Tackles For Loss** Special Teams Tackles 1 at Houston Texans, Oct 25, 2020 1 vs. Detroit Lions, Sep 20, 2020 2 vs. Chicago Bears, Nov 29, 2020

1 vs. Tennessee Titans, Dec 27, 2020

3 more at 1

NFL debut: at Minnesota, 9/13/20 First NFL sack: vs. Detroit, 9/20/20 (M.Stafford)

<u>CAREER TRANSACTIONS</u> 2020 - Selected by Green Bay Packers as the first of two choices in the seventh round (236th overall) of '20 NFL Draft, April 25...Signed first contract, June 1.

DATE OPPONE	NT P/S	TKS A SK YDS INT PD FF FR TD
09/12 at Saints	;	ON INACTIVE LIST
09/20 Lions		ON INACTIVE LIST
09/26 at 49ers		ON INACTIVE LIST
10/03 Steelers	Р	0 0 0 0.0 0.0 0 0 0 0 0
10/10 at Benga		ON INACTIVE LIST
2021 TOTALS	1-0	0000.0 0.0 0 0 0 0 0

Ht: 6-4 | Wt: 330 | Born: October 3, 1997 | NFL Games Played/Started: 5/0 | Acquired: D5a-21

### AT A GLANCE

- » Played in 45 games with 14 starts in four seasons at Florida (2017-20), recording 98 tackles (34 solo), 3½ sacks, 10 tackles for a loss, nine QB hurries, a pass defensed and a fumble recovery.
- >> Started all 12 games at defensive tackle for the Gators in 2020, recording a career-high 37 tackles (13 solo), 3½ tackles for a loss, 11/2 sacks and five QB hurries.
- » Appeared in 12 contests as a junior in 2019, posting 29 tackles (12 solo) and career highs in tackles for a loss (four) and sacks
- » Selected by the Packers in the fifth round (No. 173 overall) of the 2021 NFL Draft, the first defensive lineman drafted out of the
- University of Florida in franchise history.

  Was selected to the 2017 U.S. Army All-American Bowl as an offensive lineman following his senior season at American Heritage School (Plantation, Fla.), where he was coached by former NFL cornerback Patrick Surtain Sr.

  Earned first-team all-county recognition at right tackle as a senior in 2016 and helped the Patriots win FHSAA 5A state titles in
- 2014 and 2016.

2021 SEASON: Has played in all five games on defense, posting seven tackles (three solo) and a sack...At New Orleans (Sept. 12): Made his NFL debut and recorded two tackles (both solo) in 16 snaps of work...Vs. Detroit (Sept. 20): Played on six snaps and had one solo tackle...At San Francisco (Sept. 26): Appeared in two defensive snaps and was credited with a split sack with teammate Jonathan Garvin in the second quarter...Vs. Pittsburgh (Oct. 3): Played on nine defensive snaps and had one tackle (assist)...At Cincinnati (Oct. 10): Played on 13 defensive snaps and had a split sack with DL Dean Lowry, finishing the game with two tackles (bett persist) abolt cackle and two Op Briston (both assist), a half-sack and two QB hits.

## T.J. SLATON'S NFL REGULAR-SEASON DEFENSIVE STATISTICS

							T	ACKL	.ES			IN	TERC	EPT	TION	S							ST			MI	SC
YEAR	TEAM	GI	GS GS	TK	S	A 1	TFL	YDS	SK	YDS	QBH	NO	YDS	LG	TD	PD	FF	FR	TD	YDS	TK	S	Α	FF	FR	S	Α
2021	Packers		5 0	7	3	4	0	0	1.0	4.5	3	0	0	0	0	0	0	0	0	0	0	0	0	0	0	0	0
NFL TO	DTALS		5 0	7	3	4	0	0	1.0	4.5	3	0	0	0	0	0	0	0	0	0	0	0	0	0	0	0	0

## 2021 GYG PEGILI AP SEASON (PACKERS)

DATE	OPPONENT	P/S	TK S A	SK	YDS	INT	PD	FF	FR	TD
09/12	at Saints	Р	220	0.0	0.0	0	0	0	0	0
09/20	Lions	P	110	0.0	0.0	0	0	0	0	0
09/26	at 49ers	P	101	0.5	3.5	0	0	0	0	0
10/03	Steelers	Р	101	0.0	0.0	0	0	0	0	0
10/10	at Bengals	P	202	0.5	1.0	0	0	0	0	0
2021 T	OTALS	5-0	734	1.0	4.5	0	0	0	0	0

» Played in the first four games with two starts for Dallas racking up 18 tackles, before joining the Packers' on October 7, 2021. After a horrific knee injury in college, he rehabbed fully to play in all 16 games as a rookie in 2017, starting six of them and finishing just shy of 100 tackles and earning the team's Ed Block Courage award.

"Had a breakout year in 2018, finishing second on the unit with 150 tackles while adding 4.0 sacks, five tackles for losses, 13 pressures, four breakups, two forced fumbles and two fumble recoveries with one returned for a touchdown, starting all 16 games and both playoff contests.

» In 2019, he led all Dallas defenders with a career-high 168 tackles. For his work, he earned a spot in the Pro Bowl as an injury replacement for Luke Kuechly.

2021 SEASON: Signed with Green Bay on Oct. 7 after spending the first four weeks of the season with the Dallas Cowboys...At Cincinnati (Oct. 10): Inactive (healthy scratch).

## REGULAR-SEASON COMPARISON: DEFENSIVE - CHICAGO BEARS

INCODEAST-DEAGOST	OUNI	AILIO	/IN. DI	-1 -1401	A F - OI	HUAU	O DEA	10						
			1	ACKLES								IV	/IISC	
DATE OPP	W/L	GP/GS	TOT	SOLO	ASST	SACK	YDS.	INT	TFL	PD	QBH	TD	FF	FR
12/5/19 DAL @ CHI	L	S	9	7	2	0.0	0.0	0	1	3	0	0	0	1
TOTALS	0/1	1/1	9	7	2	0.0	0.0	0	1	3	0	0	0	1

JAYI	LON SMIT	H'S NFL F	REG	UL	AR-	SE	150	N D	EF	ENS	IVE	ST.	ATI	ST	ICS	5											
							TAC	KLES				IN.	TERC	EPT	101	IS							ST			MIS	SC
YEAR	TEAM	GP	GS	TK	S	Α	TFL	YDS	SK	YDS	QBH	NO	YDS	LG	TD	PD	FF	FR	TD	YDS	ΤK	S	Α	FF	FR	S	Α
2017	Cowboys	16	6	99	75	24	4	10	1.0	13.0	4	0	0	0	0	2	2	0	0	0	0	0	0	0	0	0	0
2018	Cowboys	16	16	150	101	49	4	16	4.0	4.0	13	0	0	0	0	4	2	2	1	69	0	0	0	0	0	0	0
2019	Cowboys	16	16	168	116	52	6	14	2.5	31.0	7	1	0	0	0	9	2	1	0	6	0	0	0	0	0	0	0
2020	Cowboys	16	16	161	102	59	5	13	1.5	2.0	6	1	43	43	0	5	0	2	0	21	0	0	0	0	0	0	0
2021	Cowboys	4	2	19	14	5	0	0	0.0	0.0	0	0	0	0	0	0	0	0	0	0	0	0	0	0	0	0	0
NFL T	OTALS	68	56	597	408	189	19	53	9.0	50.0	30	2	43	43	0	20	6	5	1	96	0	0	0	0	0	0	0

JAYI	LON SMIT	'H'S NFL I	POST	SE	AS	ON	DEF	FEN	SIV	E ST	ΆT	IST	ICS													
						T.	ACKL	ES			II	ITERO	EPT	TION	IS							ST			MIS	SC
YEAR	TEAM	GP	GS T	K S	Α	TFL	YDS	SK	YDS	QBH	NO	YDS	LG	TD	PD	FF	FR	TD	YDS	TK	S	Α	FF	FR	S	Α
2018	Cowboys	2	2 1	6 12	4	0	0	0.0	0.0	2	0	0	0	0	1	0	0	0	0	0	0	0	0	0	0	0
NFL T	OTALS	2	2 1	6 12	4	0	0	0.0	0.0	2	0	0	0	0	1	0	0	0	0	0	0	0	0	0	0	0

## SINGLE-GAME HIGHS: DEFENSIVE

Total Tackles	14 vs. Buffalo Bills, Nov 28, 2019	Tackles For Loss	3 vs. New York Giants, Oct 11, 2020
	14 vs. Minnesota Vikings, Nov 10, 2019		2 at Houston Texans, Oct 07, 2018
	4 more at 14.	Interceptions	1 vs. Washington, Nov 26, 2020
Sacks	1.0 at Minnesota Vikings, Nov 22, 2020		1 vs. Washington, Dec 29, 2019
	1.0 vs. Green Bay Packers, Oct 06, 2019	Interception Return Yards	43 vs. Washington, Nov 26, 2020
	6 more at 1.0.	Safeties	1 at Philadelphia Eagles, Nov 11, 2018

Passes Defensed 3 vs. Washington, Dec 29, 2019 Longest Opponent's Fumble Return 69 vs. Tampa Bay Buccaneers, Dec 23, 2018 3 at Chicago Bears, Dec 05, 2019 21 at Minnesota Vikings, Nov 22, 2020 Forced Fumbles

1 vs. Philadelphia Eagles, Oct 20, 2019 1 vs. Miami Dolphins, Sep 22, 2019 4 more at 1 **Fumble Recoveries** 1 vs. Philadelphia Eagles, Dec 27, 2020

1 at Cincinnati Bengals, Dec 13, 2020 ...3 more at 1.

## SINGLE-GAME HIGHS - POSTSEASON: DEFENSIVE

9 at Los Angeles Rams, Jan 12, 2019 Passes Defensed 1 vs. Seattle Seahawks, Jan 05, 2019 7 vs. Seattle Seahawks, Jan 05, 2019

S

<u>CAREER TRANSACTIONS</u> 4/29/16: Drafted in the second round (34th overall) by Dallas.

8/30/16: Placed on Reserve/NFI with a knee injury.
11/22/16: Returned to practice but reverted back to Reserve/NFI (12/13).

8/17/19: Signed a five-year contract extension with Dallas through 2025. 10/5/21: Released by Dallas.

10/7/21: Signed with Green Bay.

Ht; 6-5 | Wt; 265 | Born; November 17, 1992 | NFL Games Played/Started; 101/84 | Acquired; UFA (Was.)-19

### AT A GLANCE

- Was the only player in the NFL with 25-plus sacks (40.5), five-plus INTs (five) and four-plus forced fumbles (four) from 2015-20.
- \*\* Has never missed a game in his NFL career, joining Demario Davis as the only linebackers in the NFL to play all 101 regular-season games since 2015.
- Ranked No. 2 on the team in tackles for a loss (seven), tied for No. 2 in QB hits (11) and tied for No. 3 in sacks (four) in 2020.
- Was named a Pro Bowl alternate in 2019 in his first season with the Packers after ranking No. 8 in the NFL with a career-best 12 sacks and finishing No. 2 on the team with 29 QB hits and 43 QB pressures.
- In 2019, joined LB Za Darius Smith (13½) as the only duo in NFL history with 12-plus sacks each in their first season as teammates.
- Played in 64 games with 50 starts for the Washington Football Team (2015-18), including starts in all 48 games over his final three seasons with the team.
- Played collegiately at Mississippi State from 2011-14. As a senior, earned first-team All-SEC honors from the league's coaches and became the first player in conference history to be named SEC Defensive Lineman of the Week for three consecutive weeks.

2021 SEASON: Has started all five contests, recording 13 tackles (eight solo), a team-leading two sacks, two tackles for a loss and six QB hits (No. 2 on the team)...At New Orleans (Sept. 12): Started and played 38 defensive snaps, recording five tackles (four solo) and a QB hit...Vs. Detroit (Sept. 20): Started and led Packer OLBs with 46 snaps played, registering a QB hit and forcing QB Jared Goff into an intentional-grounding penalty on third-and-9 that sent Detroit back to a fourth-and-23 from its own 37-yard line early in the second quarter...At San Francisco (Sept. 26): Played on 57 defensive snaps, registering four tackles (three solo), a sack, a tackle for a loss and a game-high three QB hits...Vs. Pittsburgh (Oct. 3): Played on 36 defensive snaps in his 100th career game and missed some time due to a shoulder injury...At Cincinnati (Oct. 10): Saw action on 49 defensive snaps, recording four tackles (one solo), a sack, a QB hit and a tackle for a loss. Sacked QB Joe Burrow for a loss of 7 yards on third-and-4 early in the second quarter to force a nunt

### **REGULAR-SEASON COMPARISON: DEFENSIVE - CHICAGO BEARS**

			- 1	ACKLES								Λ	IISC	
DATE OPP	W/L	GP/GS	TOT	SOLO	ASST	SACK	YDS.	INT	TFL	PD	QBH	TD	FF	FR
12/13/15 WAS @ CHI	W	S	1	1	0	0.0	0.0	0	0	0	0	0	0	0
12/24/16 WAS @ CHI	W	S	1	1	0	1.0	5.0	0	1	0	2	0	0	0
9/5/19 GB @ CHI	W	S	8	3	5	1.5	11.0	0	1	1	5	0	0	0
12/15/19 GB vs. CHI	W	S	6	2	4	0.0	0.0	0	1	0	1	0	0	0
11/29/20 GB vs. CHI	W	Р	3	2	1	1.0	6.0	0	1	0	2	0	0	1
1/3/21 GB @ CHI	W	S	0	0	0	0.0	0.0	0	0	0	1	0	0	0
TOTALS	6/0	6/5	19	9	10	3.5	22.0	0	4	1	11	0	0	1

							TA	CKLE	S			IN.	TERC	EP1	ΠΟΙ	NS					
YEAR	TEAM	GP	GS	TK	S	Α	TFL	YDS	SK	YDS	QBH	NO	YDS	LG	TD	PD	FF	FR	TD	YDS	T
2015	Washington	16	2	30	20	10	6	39	8.0	77.0	10	0	0	0	0	4	2	1	0	0	
2016	Washington	16	16	38	22	16	8	37	4.5	31.5	12	1	22	22	l n	3	0	lο	l n	ا ا	

PRESTON SMITH'S NFL REGULAR-SEASON DEFENSIVE STATISTICS

2015	Washington	16	2	30	20	10	6	39	8.0	77.0	10	0	0	0	0	4	2	1	0	0	5	4	1	0	0	0
2016	Washington	16	16	38	22	16	8	37	4.5	31.5	12	1	22	22	0	3	0	0	0	0	0	0 0	0	0	0	0
2017	Washington	16	16	42	31	11	10	48	8.0	40.5	21	2	26	18	0	3	1	1	0	12	0	0 0	0	0	0	0
2018	Washington	16	16	53	30	23	5	26	4.0	32.5	16	1	3	3	0	3	0	1	1	1	0	0 0	0	0	0	0
2019	Packers	16	16	75	42	33	11	69	12.0	88.0	29	1	5	5	0	3	1	0	0	0	0	0 0	0	0	0	0
2020	Packers	16	13	42	29	13	7	25	4.0	24.0	11	0	0	0	0	3	0	1	1	14	0	0 0	0	0	0	0
2021	Packers	5	5	13	8	5	2	10	2.0	7.0	6	0	0	0	0	0	0	0	0	0	0	0 0	0	0	0	0
NFL T	OTALS	101	84	293	182	111	49	254	42.5	300.5	105	5	56	22	0	19	4	4	2	27	5	4	1	0	0	0

TKSAFFFRS A

POSTSEASON DEFENSIVE STATISTICS

							Ţ	ACKL	ES			IN	TERC	EPT	ION	IS							ST			MI	SC
YEAR	TEAM	GP	GS	TK	S	Α	TFL	YDS	SK	YDS	QBH	NO	YDS	LG	TD	PD	FF	FR	TD	YDS	ΤK	S	Α	FF	FR	S	Α
2015	Washington	1	0	3	2	1	1	5	1.0	5.0	1	0	0	0	0	0	0	0	0	0	0	0	0	0	0	0	0
2019	Packers	2	2	7	4	3	1	6	2.0	6.0	3	0	0	0	0	0	0	0	0	0	0	0	0	0	0	0	0
2020	Packers	2	2	6	4	2	0	0	0.0	0.0	2	0	0	0	0	2	0	0	0	0	0	0	0	0	0	0	0
NFL T	OTALS	5	4	16	10	6	2	11	3.0	11.0	6	0	0	0	0	2	0	0	0	0	0	0	0	0	0	0	0

### SINGLE-GAME HIGHS: DEFENSIVE

9 vs. Carolina Panthers, Nov 10, 2019 9 at Los Angeles Chargers, Nov 03, 2019 Sacks 3.0 vs. Denver Broncos, Sep 22, 2019

3.0 at Philadelphia Eagles, Dec 26, 2015

Passes Defensed 1 vs. Tennessee Titans, Dec 27, 2020 1 vs. Philadelphia Eagles, Dec 06, 2020 ..17 more at 1.

Forced Fumbles

1 vs. Denver Broncos, Sep 22, 2019 1 vs. Denver Broncos, Dec 24, 2017

...2 more at 1.

NFL debut: vs. Miami, 9/13/15 First NFL start: at Chicago, 12/13/15 First NFL sack: vs. Miami, 9/13/15 (R.Tannehill) First NFL interception: vs. Minnesota, 11/13/16 (S.Bradford) Touchdowns (1): vs. Dallas, 10/21/18, 1-yard fumble return

CAREER TRANSACTIONS
2015 - Selected by Washington Football Team in the second round (38th overall) of '15 NFL Draft, May 1...Signed first contract, May

Fumble Recoveries

Tackles For Loss

Intercentions

1 vs. Chicago Bears, Nov 29, 2020

1 vs. Dallas Cowboys, Oct 21, 2018

2 vs. Jacksonville Jaguars, Nov 15, 2020

2 vs. Carolina Panthers, Nov 10, 2019

1 vs. Minnesota Vikings, Sep 15, 2019 1 vs. Houston Texans, Nov 18, 2018

18 vs. Arizona Cardinals, Dec 17, 2017

...2 more at 1.

...8 more at 2.

..3 more at 1.

Interception Return Yards 22 vs. Minnesota Vikings, Nov 13, 2016

2019 - Signed by Green Bay Packers as unrestricted free agent, March 14.

DATE	OPPONENT	P/S	TK S	S A	SK	YDS	INT	PD	FF	FR	TD
09/12	at Saints	S	5 4	4 1	0.0	0.0	0	0	0	0	0
09/20	Lions	S	0 (	0 0	0.0	0.0	0	0	0	0	0
09/26	at 49ers	S	4:	3 1	1.0	0.0	0	0	0	0	0
10/03	Steelers	S	0 (	0 0	0.0	0.0	0	0	0	0	0
10/10	at Bengals	S	4	13	1.0	7.0	0	0	0	0	0
2021 T	OTALS	5-5	13	B 5	2.0	7.0	0	0	0	0	0

First name is pronounced zuh-DAIR-ee-us.

- In his first two years with the Packers, was named to the Pro Bowl twice (2019-20), earned second-team All-Pro honors from The Associated Press (2020) and was named to the All-NFC team by the Pro Football Writers of America (2020).
- Was the first Packer defensive player to earn a Pro Bowl selection in consecutive years since LB Clay Matthews in 2014-15.
- Posted the most sacks (26.0) by a player in his first two seasons (2019-20) with the Packers and tied for No. 3 in the NFL in sacks in 2019-20.
- >> With 13½ sacks in 2019 and 12½ in 2020, matched the longest streak in team history with back-to-back seasons with 12-plus sacks (five others), and was the first to do so since DE Aaron Kampman (2006-07).
  Was one of only three NFL players (Aaron Donald and T.J. Watt) with 12-plus sacks in both 2019 and 2020.

- was one of only three NFL players (Aaron Donald and 1.J. Watt) with 12-plus sacks in both 2019 and 2020.
   Posted the most sacks in franchise history by a player in his first season with the Packers, with his 13½ sacks ranking No. 6 in the NFL in 2019 and tying for No. 5 for a single season in team history.
   Spent the first four seasons of his career in Baltimore (2015-18), helping the Ravens rank in the top five in the league in overall defense (No. 3, 319.4 ypg), run defense (No. 9, 68.8 ypg) and scoring defense (No. 5, 20.5 ppg) over that span.
   Started all 24 games in his two seasons at Kentucky, recording 120 tackles (50 solo), 14 tackles for a loss, 10½ sacks, three nesses defensed and two furble recoveries.

passes defensed and two fumble recoveries.

2021 SEASON: Played in Week 1 and was placed on injured reserve on Sept. 17 (back)...At New Orleans (Sept. 12): Limited due to a back injury, appeared on 18 defensive snaps and recorded a solo tackle.

### **ZA'DARIUS SMITH'S NFL REGULAR-SEASON DEFENSIVE STATISTICS** INTERCEPTIO YEAR **TEAM** GP TK S A TFL YDS SK YDS QBH NO YDS LG TD PD FF FR TD YDS TK S A FF FR GS Δ 20 10 0 30 0 0 0 0 0 0 0 0 0 0 0 0 0 0 0 2015 Ravens 15 7 28 5.5 24.5 1 4 20 10 10 9.0 n 0 0 0 ololol ol 0 0 0 2016 Ravens 13 4 16 1.0 4 n 1 1 0 n 0 0 0 0 2017 Ravens 14 4 24 15 9 3 16 3.5 22.0 16 n 0 ol 0 1 1 0 0 n 0 0 0 0 0 0 0 0 0 0 0 0 0 0 0 0 45 26 19 56 25 2 0 2018 Ravens 16 8 10 8.5 61.0 1 ololol ol 0 ol 0 0 0 0 0 0 0 2019 **Packers** 16 16 78 44 34 19 126 13.5 112.5 51 0 0 1 0 0 0 0 ololol ol 0 0 2020 Packers 16 16 52 35 17 12 60 12.5 81.5 23 0 2 4 2 0 0 2021 Packers 1 n 1 0 0 0 0.0 0.0 0 0 0 0 0 0 0 0 0 0 00000 0 0 0

0 7 2 0

1 vs. Tennessee Titans, Dec 27, 2020.

1 at San Francisco 49ers, Nov 05, 2020 1 at New Orleans Saints, Sep 27, 2020

5 at Minnesota Vikings, Dec 23, 2019

4 vs. Atlanta Falcons, Oct 05, 2020

1 vs. Chicago Bears, Nov 29, 2020

.6 more at 1

ololol ol

0 0 0

0 0 0 8

ZA'D	ARIUS S	MITH'S N	FL P	05	T	SE/	ASON	DEI	FENS	SIVE	<b>S</b> 1	ITATI	ST	ICS	•											
							TACK	LES			IN	ITERC	EPT	ION	S							\$1			MI	SC
YEAR	TEAM	GP	GS	TK	S	A T	FL YDS	SK	YDS	QBH	NO	YDS	LG	TD	PD	FF	FR	TD	YDS	TK	S	Α	FF	FR	S	Α
2018	Ravens	1	1	1	1	0	0 0	0.0	0.0	0	0	0	0	0	0	0	0	0	0	0	0	0	0	0	0	0
2019	Packers	2	2	9	5	4	1 4	2.0	4.0	3	0	0	0	0	0	0	0	0	0	0	0	0	0	0	0	0
2020	Packers	2	2	5	3	2	1 7	1.0	7.0	2	0	0	0	0	0	0	0	0	0	0	0	0	0	0	0	0
NFL TO	OTALS	5	5	15	9	6	2 11	3.0	11.0	5	0	0	0	0	0	0	0	0	0	0	0	0	0	0	0	0

**Forced Fumbles** 

**Fumble Recoveries** 

Tackles For Loss

55 302 44.5 310.5 126

## SINGLE-GAME HIGHS: DEFENSIVE

10 at Los Angeles Chargers, Nov 03, 2019 Total Tackles 8 vs. Atlanta Falcons, Oct 05, 2020

91

48 250 151 99

.1 more at 8.

3.5 at Minnesota Vikings, Dec 23, 2019

3.0 vs. Atlanta Falcons, Oct 05, 2020 ...1 more at 3.0.

Passes Defensed 1 at Detroit Lions, Dec 13, 2020

1 at Indianapolis Colts, Nov 22, 2020

5 more at 1

NFL debut: at Oakland, 9/20/15 First NFL start: at N.Y. Giants, 10/16/16 First NFL sack: at Pittsburgh, 10/1/15 (M.Vick)

**NFL TOTALS** 

CAREER TRANSACTIONS
2015 - Selected by Baltimore Ravens as first of three choices in the fourth round (122nd overall) of '15 NFL Draft, May 2...Signed first contract, May 8.

2019 - Signed by Green Bay Packers as unrestricted free agent, March 14.

Sacks

- Was tied for No. 2 in the country in 2020 with two INT returns for TDs, posting a 30-yard TD at Arkansas and a 37-yard TD vs.
- Was named to the preseason watch lists for the Bednarik Award (collegiate defensive player of the year) and the Bronko
- Nagurski Trophy (nation's top defensive player) in 2020.

  \*\* Earned second-team AP All-SEC honors as a sophomore in 2019 after leading the Bulldogs with nine passes defensed and
- helping Georgia to a No. 1 national ranking in scoring defense (12.6 ppg).

  Selected by the Packers in the first round (No. 29 overall) of the 2021 NFL Draft, the first player drafted out of the University of
- Georgia in the first round in franchise history.

  Became the highest-drafted cornerback out of the University of Georgia since Champ Bailey, who was selected in the first round with the No. 4 overall pick by Washington in 1999.

  Earned Class 4A honorable mention from the Atlanta Journal-Constitution as a senior at Eastside High School (Covington, Ga.)
- in 2016 after posting 20 tackles, two INTs and five passes defensed.

2021 SEASON: Has played in all five games with three starts, logging 18 tackles (13 solo), a team-high seven PDs and an INT.. Ranks No. 3 in the NFL in PDs...His seven PDs are the most by a Packers rookie through the first five games dating back to 1999 (stathead). At New Orleans (Sept. 12): Made his NFL debut, playing eight defensive snaps. Recorded his first career pass defensed on a third-and-11, breaking up a pass intended for TE Adam Trautman to prevent the Saints from converting in the third quarter. Also played 17 snaps on special teams... Vs. Detroit (Sept. 20): Appeared as a reserve and played on 44 snaps, recording a tackle and two PDs. Also made a key defensive play in the third quarter, playing excellent coverage on a 4x stop on fourth-and-1 while Detroit was on the GB 25 yard-line...At San Francisco (Sept. 26): Made his first career start, playing on all 70 defensive snaps. Finished with five tackles (one solo) and a PD...Vs. Pittsburgh (Dct. 3): Started and logged career-high eight tackles (all solo), had two PDs and recorded his first career INT off of Roethlisberger in the fourth quarter...At Cincinnati (Dct. 10): Started and played on 65 snaps. recording four tackles (three solo) and one PD. Has had at least one PDI in all five games this season. 65 snaps, recording four tackles (three solo) and one PD. Has had at least one PD in all five games this season.

ERIC	STOKES	S' NFL REG	ULA	R-S	E/	ASO	N D	EFE	INS	VE S	ST/	ATIS	TI	CS											
						T.	ACKL	ES			IN	TERC	EPT	TION	S							ST		M	ISC
YEAR	TEAM	GP	GS TI	( 8	Α	TFL	YDS	SK	YDS	QBH	NO	YDS	LG	TD	PD	FF	FR	TD	YDS	TK	S	A	FF	RS	A
2021	Packers	5	3 18	3 13	5	0	0	0.0	0.0	0	1	0	0	0	7	0	0	0	0	0	0	0	0	0 0	0 (
NFL TO	OTALS	5	3 18	B 13	5	0	0	0.0	0.0	0	1	0	0	0	7	0	0	0	0	0	0	0	0	0 0	0 (

DATE	OPPONENT	P/S	TK	S	A SK	YDS	INT	PD	FF	FR	TD
09/12	at Saints	Р	0	0	0.0	0.0	0	1	0	0	0
09/20	Lions	Р	1	1	0.0	0.0	0	2	0	0	0
09/26	at 49ers	S	5	1.	4 0.0	0.0	0	1	0	0	0
10/03	Steelers	S	8	8	0.0	0.0	1	2	0	0	0
10/10	at Bengals	S	4	3	1 0.0	0.0	0	1	0	0	0
2021 T	OTALS	5-3	18	13	50.0	0.0	1	7	0	0	0

Ht: 5-11 | Wt: 189 | Born: August 7, 1996 | NFL Games Played/Started: 42/13 | Acquired: FA-19

Saw action in all 16 regular-season contests for the Packers in 2020 for the second straight season and set career highs in games started (10), tackles (40) and solo tackles (31) while also scoring his first touchdown. Also started both postseason contests and tied for the team lead with nine solo tackles and finished tied for No. 2 on the Packers with 12 total tackles.

Played in all 16 regular-season games in 2019 for Green Bay, seeing time on defense and special teams, and started one of

 Prayed in air of egular-season gaines in 2019 for Green bay, seeing time on defense and special teams, and started one or two playoff games he appeared in.
 In 2019, he posted 26 tackles (17 solo), an interception, a forced fumble, a QB hit and eight passes defensed on defense while returning three kickoffs for 48 yards (16.0 avg.) and adding two tackles on special teams.
 Originally entered the NFL as an undrafted free agent with Philadelphia in 2018 and spent the first seven weeks of the 2018 season on the Eagles' practice squad before being promoted to the active roster on Oct. 26, where he would appear in five games with one start

2021 SEASON: Has played in all five games with two starts and has posted seven tackles (five solo) and a PD...At New Orleans (Sept. 12): Played 35 defensive snaps and logged one solo tackle...Vs. Detroit (Sept. 20): Played on 18 defensive snaps and had one assisted tackle...At San Francisco (Sept. 26): Played on 44 defensive snaps, recording a PD...Vs. Pittsburgh (Oct. 3): Started as the third CB and played 50 snaps, totaling three tackles (two solo)...At Cincinnati (Oct. 10): Started and played on 58 snaps, logging two tackles (both solo) and also had a special teams tackle.

### PEGIII AP-SEASON COMPARISON: DEFENSIVE - CHICAGO REARS

CHANDON SULLIVAN'S NFL REGULAR-SEASON DEFENSIVE STATISTICS

			- 1	ACKLES									/IISC	
DATE OPP	W/L	GP/GS	TOT	SOLO	ASST	SACK	YDS.	INT	TFL	PD	QBH	TD	FF	FR
12/15/19 GB vs. CHI	W	Р	3	2	1	0.0	0.0	0	0	1	1	0	1	0
11/29/20 GB vs. CHI	W	S	1	1	0	0.0	0.0	0	0	0	0	0	0	0
1/3/21 GB @ CHI	W	S	6	3	3	0.0	0.0	0	0	1	0	0	0	0
TOTALS	3/0	3/2	10	6	4	0.0	0.0	0	0	2	1	0	1	0

					_		_						_	•••			_							
						T/	ACKLE	ES			IN	TERC	EPT	101	IS							ST		MI
YEAR	TEAM	GP	GS TI	S	Α	TFL	YDS	SK	YDS	QBH	NO	YDS	LG	TD	PD	FF	FR	TD	YDS	TK	S	A F	F FR	S
2018	Eagles	5	1 11	7	4	0	0	0.0	0.0	0	0	0	0	0	1	0	0	0	0	0	0	0	0 0	0
2019	Packers	16	0 26	17	9	0	0	0.0	0.0	1	1	7	7	0	8	1	0	0	0	2	1	1	ol c	ol ol

TEAN	I EAIVI	ur	นอ	IIV	ુ	A	ILL	ID9	OW	IDS	цbп	NU	IDS	LU	עון	ועיין	FF	гn	וטו	וסטו	IN	O H	4 F	rjrn	0	A
2018	Eagles	5	1	11	7	4	0	0	0.0	0.0	0	0	0	0	0	1	0	0	0	0	0	0 0	) (	0 0	0	0
2019	Packers	16	0	26	17	9	0	0	0.0	0.0	1	1	7	7	0	8	1	0	0	0	2	1 1	1	0 0	0	0
2020	Packers	16	10	40	31	9	0	0	0.0	0.0	0	1	7	7t	1	6	0	0	0	0	1	1 0	) (	0 0	0	0
2021	Packers	5	2	7	5	2	0	0	0.0	0.0	0	0	0	0	0	1	0	0	0	0	1	1 0	) (	0 0	0	0
NFL T	OTALS	42	13	84	60	24	0	0	0.0	0.0	1	2	14	7t	1	16	1	0	0	0	4	3 1	1	0 0	0	0

### **CHANDON SULLIVAN'S NFL POSTSEASON DEFENSIVE STATISTICS** YEAR TEAM S A TFL SK YDS QBH FF FR TD YDS TK S A FF FR 2019 2 1 1 0 0 0.0 0.0 0 0 0 0 0 0 0 0 0 0 0 0 0 0 Packers 1 2 2 12 9 3 0 0 0.0 0.0 ol 0 ol 0 0 0 0 0 0 0 1 1 1 0 0 0 0 0 2020 Packers 3 13 10 3 0 0 0 0 0 0 0 0 0 0 NFL TOTALS 0.0 0.0 0 Π 0 1 1 0

## SINGLE-GAME HIGHS: DEFENSIVE

6 at Chicago Bears, Jan 03, 2021 **Total Tackles** 

6 vs. Jacksonville Jaguars, Nov 15, 2020

..1 more at 6.

2 vs. Detroit Lions, Sep 20, 2020

Forced Fumbles

1 vs. Chicago Bears, Dec 15. 2019

2 at Detroit Lions, Dec 29, 2019

Interceptions

1 vs. Detroit Lions, Sep 20, 2020 1 at Dallas Cowboys, Oct 06, 2019

Interception Return Yards

7 vs. Detroit Lions, Sep 20, 2020 7 at Dallas Cowboys, Oct 06, 2019

Special Teams Tackles

1 at Cincinnati Bengals, Oct 10, 2021

1 vs. Carolina Panthers, Dec 19, 2020 ...2 more at 1.

NFL debut: at Jacksonville, 10/28/18

First NFL start: vs. N.Y. Giants, 11/25/18

First NFL interception: at Dallas, 10/6/19 (D.Prescott)

Touchdowns (1): vs. Detroit, 9/20/20, 7-yard INT return (M.Stafford)

Passes Defensed

CABEER TRANSACTIONS
2018 - Selected by Philadelphia Eagles as undrafted free agent, May 11...Waived by Eagles, Sept. 2...Signed by Eagles to practice squad, Sept. 2...Signed from practice squad to active roster, Oct. 26...Waived by Eagles, Dec. 25...Signed by Eagles to practice squad,

2019 - Re-signed by Eagles as reserve/future free agent, Jan. 14... Waived by Eagles, May 2... Signed by Green Bay Packers as free agent, May 6.

<b></b> .	OVO HER									
DATE	OPPONENT	P/S	TK S A	SK	YDS	INT	ΡĎ	FF	FR	TD
09/12	at Saints	Р	110	0.0	0.0	0	0	0	0	0
09/20	Lions	Р	101	0.0	0.0	0	0	0	0	0
09/26	at 49ers	Р	000	0.0	0.0	0	1	0	0	0
10/03	Steelers	S	321	0.0	0.0	0	0	0	0	0
10/10	at Bengals	S	220	0.0	0.0	0	0	0	0	0
2021 T	OTALS	5-2	752	0.0	0.0	0	1	0	0	0

Ht: 6-1 | Wt: 241 | Born: December 31, 1995 | NFL Games Played/Started: 37/1 | Acquired: D7-19

- Played in all 32 regular-season games (one start) and all four postseason contests in 2019-20, contributing on defense (27 total tackles, 19 solo) and special teams (16 tackles) during the regular season.
- Lead the Packers with 12 special teams tackles in 2020.
- " Joined LB Rashan Gary and G Elgton Jenkins as the only Green Bay rookies to play in all 16 games and both postseason contests in 2019.
- Played in 51 games with 32 starts for TCU (2014-18) and recorded 319 tackles (168 solo), the second most by a Horned Frog
  in the first 18 seasons of the tenure of head coach Gary Patterson.
   Tallied 14 games with 10-plus tackles from 2015-18, ranking No. 3 in the Big 12 over that time span (Kansas LB Joe Dineen,
- 22, and TCU LB Travin Howard, 17), according to sports-reference.com.

2021 SEASON: Has played in all five games, logging four tackles (all solo) on defense and three tackles on special teams...At New Orleans (Sept. 12): Appeared on 21 special teams snaps, tied for the team high and logged a special teams tackle...Vs. Detroit (Sept. 20): Played 18 special teams snaps with an assisted special teams tackle...At San Francisco (Sept. 26): Appeared on 20 defensive snaps, filling in for the injured Krys Barnes (concussion) and had three tackles (300)...Vs. Pitsburgh (Oct. 3): Played on nine defensive snaps and 17 special teams snaps, recording one solo tackle...At Cincinnati (Oct. 10): Played on 22 special teams snaps.

TY S	UMMERS	' NFL REC	GUL/	AR	<b>-S</b>	E/	150	N D	EFE	ENSI	VE :	ST	ATIS	TI	CS												
							T	ACKL	ES			IN	TERC	EPT	ION	IS							ST			MIS	SC
YEAR	TEAM	GP	GS	TK	S	Α	TFL	YDS	SK	YDS	QBH	NO	YDS	LG	TD	PD	FF	FR	TD	YDS	TK	S	Α	FF	FR	S	Α
2019	Packers	16	0	0	0	0	0	0	0.0	0.0	0	0	0	0	0	0	0	0	0	0	4	2	2	0	0	0	0
2020	Packers	16	1	27	19	8	0	0	0.0	0.0	0	0	0	0	0	1	0	0	0	0	12	8	4	0	0	0	0
2021	Packers	5	0	4	4	0	0	0	0.0	0.0	0	0	0	0	0	0	0	0	0	0	3	2	1	0	0	0	0
NFL TO	OTALS	37	1	31	23	8	0	0	0.0	0.0	0	0	0	0	0	1	0	0	0	0	19	12	7	0	0	0	0

TY S	UMMERS	' NFL POS	TSI	EΑ	S	10	l DE	FEN	ISI	VE S	TAT	'IS	rics														
							T	ACKL	ES.			IN	TERC	EPT	ION	IS							ST			MIS	SC
YEAR	TEAM	GP	GS	TK	S	Α	TFL	YDS	SK	YDS	QBH	NO	YDS	LG	TD	PD	FF	FR	TD	YDS	TK	S	Α	FF	FR	S	Α
2019	Packers	2	0	0	0	0	0	0	0.0	0.0	0	0	0	0	0	0	0	0	0	0	2	0	2	0	0	0	0
2020	Packers	2	0	2	2	0	1	1	0.0	0.0	0	0	0	0	0	0	0	0	0	0	1	1	0	0	0	0	0
NFL TO	OTALS	4	0	2	2	0	- 1	1	0.0	0.0	0	0	0	0	0	0	0	0	0	0	3	1	2	0	0	0	0

### SINGLE-GAME HIGHS: DEFENSIVE

Total Tackles 9 at New Orleans Saints, Sep 27, 2020 7 vs. Atlanta Falcons, Oct 05, 2020 Passes Defensed 1 vs. Tennessee Titans, Dec 27, 2020

Special Teams Tackles

3 vs. Carolina Panthers, Dec 19, 2020 2 vs. Tennessee Titans, Dec 27, 2020

...1 more at 2.

NFL debut: at Chicago, 9/5/19 First NFL start: vs. Atlanta, 10/5/20

CAREER TRANSACTIONS
2019 - Selected by Green Bay Packers in the seventh round (226th overall) of '19 NFL Draft. April 27...Signed first contract. May 3.

2021	OVO ICEO	JEAN OEA	OOI4 (F	7011		σ,			
DATE	OPPONENT	P/S	TKSASK	YDS	INT	PD	FF	FR	TD
09/12	at Saints	Р	0.000.0	0.0	0	0	0	0	0
09/20	Lions	Р	0.000.0	0.0	0	0	0	0	0
09/26	at 49ers	P	3 3 0 0.0	0.0	0	0	0	0	0
10/03	Steelers	Р	1 1 0 0.0	0.0	0	0	0	0	0
10/10	at Bengals	P	0.000.0	0.0	0	0	0	0	0
2021 T	OTALS	5-0	4400.0	0.0	0	0	0	0	0

Ht: 6-1 | Wt: 220 | Born: December 21, 1995 | NFL Games Played/Started: 20/1 | Acquired: FA-19

### AT A GLANCE

- Appeared in 15 games with one start in 2020, posting five receptions for 66 yards (13.2 avg.) and a TD, one carry for 9 yards, three tackles on special teams and nine kickoff returns for 167 yards (18.6 avg.).
- With injuries to WRs Davante Adams and Allen Lazard, made his first career start in Week 4 vs. Atlanta, posting a 20-yard reception on a fourth down to set up a Green Bay TD late in the first half.
- Sepent the entire 2019 season on Green Bay's practice squad. Originally signed with the Packers on July 7, 2019, after a brief
- stint with Tampa Bay in May 2019 as an undrafted free agent.

  Played in 45 games with 30 starts at Ferris State (2015-18) and posted 121 receptions for 2,091 yards (17.3 avg.) and 12 TDs, finishing the gener ranked No. 7 in explosed because in school bischool in the property of the pro
- inishing his career ranked No. 7 in school history in receiving yards.

  Earned first-team All-Great Lakes Intercollegiate Athletic Conference honors as a junior in 2017 after he led the team in receptions (61), receiving yards (906) and receiving TDs (six) as the Bulldogs advanced to the NCAA Super Region 3 Chamoionship.
- » Posted 47 receptions for a career-high and team-leading 1,017 yards (21.6 avg.) and five TDs as a sophomore in 2016 for a Ferris State team that advanced to the national semifinals.

2021 SEASON: Has appeared in all five games and has registered two receptions for 14 yards (7.0 avg.)...At New Orleans (Sept. 12): Appeared on 15 snaps on offense and hauled in two passes for 14 yards (7.0 avg.). Also played 15 snaps on special teams...Vs. Detroit (Sept. 20): Appeared on three plays on offense and 14 on special teams...At San Francisco (Sept. 26): Played two snaps on offense and 17 on special teams...Vs. Pittsburgh (Oct. 3): Appeared on 14 plays on special teams...At Cincinnati (Oct. 10): Played four snaps on offense and 18 on special teams...

## MALIK TAYLOR'S NFL REGULAR-SEASON RUSHING/RECEIVING STATISTICS

					REC	EIVING				RU	SHING		
DATE	TEAM	GP	GS	NO.	YDS.	AVG.	LG	TD	NO.	YDS.	AVG.	LG	TD
2020	Packers	15	1	5	66	13.2	26	1	1	9	9.0	9	0
2021	Packers	5	0	2	14	7.0	7	0	0	0	0.0	0	0
NFL T	OTALS	20	1	7	80	11.4	26	1	1	9	9.0	9	0

## MALIK TAYLOR'S NFL POSTSEASON RUSHING/RECEIVING STATISTICS

					REC	EIVING				RUS	SHING		
DATE	TEAM	GP	GS	NO.	YDS.	AVG.	LG	TD	NO.	YDS.	AVG.	LG	TD
2020	Packers	2	0	0	0	0.0	0	0	0	0	0.0	0	0
NFL T	OTALS	2	0	0	0	0.0	0	0	0	0	0.0	0	0

## MALIK TAYLOR'S NFL REGULAR-SEASON RETURN STATISTICS

			KICKOF		PUNT RETURNS							
DATE	TEAM	RET.	YDS.	AVG.	LG	TD	NO.	FC	YDS.	AVG.	LG	TD
2020	Packers	9	167	18.6	24	0	0	0	0	0.0	0	0
2021	Packers	0	0	0.0	0	0	0	0	0	0.0	0	0
NFL TOTALS 9			167	18.6	24	0	0	0	0	0.0	0	0

## **MALIK TAYLOR'S NFL POSTSEASON RETURN STATISTICS**

			KICKOFF	PUNT RETURNS								
DATE	TEAM	RET.	YDS.	AVG.	LG	TD	NO.	FC	YDS.	AVG.	LG	TD
2020	Packers	2	43	21.5	26	0	0	0	0	0.0	0	0
NFL TOTALS 2 43 21				21.5	26	0	0	0	0	0.0	0	0

### SINGLE-GAME HIGHS: RUSHING/RECEIVING

1 at San Francisco 49ers, Nov 05, 2020 Rushing Yards 9 at San Francisco 49ers, Nov 05, 2020 Longest Runs 9 at San Francisco 49ers, Nov 05, 2020 Receptions 2 at New Orleans Saints, Sep 12, 2021 2 at Houston Texans, Oct 25, 2020 Receiving Yards 26 vs. Minnesota Vikings, Nov 01, 2020 20 vs. Atlanta Falcons, Oct 05, 2020 26 vs. Minnesota Vikings, Nov 01, 2020 Longest Receptions 20 vs. Atlanta Falcons, Oct 05, 2020

Receiving TDs 1 at Houston Texans, Oct 25, 2020

59 vs. Philadelphia Eagles, Dec 06, 2020 Kickoff Returns 4 at Chicago Bears, Jan 03, 2021

79 at Chicago Bears, Jan 03, 2021 2 vs. Tennessee Titans, Dec 27, 2020

..1 more at 2.

Kickoff Return Yards 79 at Chicago Bears, Jan 03, 2021 45 vs. Philadelphia Eagles, Dec 06, 2020 24 vs. Tennessee Titans, Dec 27, 2020 Longest Kickoff Return

23 at Chicago Bears, Jan 03, 2021 ...1 more at 23.

Special Teams Tackles 1 at Chicago Bears, Jan 03, 2021

1 vs. Chicago Bears, Nov 29, 2020

..1 more at 1.

All-Purpose Yards

Miscellaneous Tackles 1 vs. Minnesota Vikings, Nov 01, 2020 1 at Houston Texans, Oct 25, 2020 Most The

NFL debut: at Minnesota, 9/13/20 First NFL start: vs. Atlanta, 10/5/20

First NFL reception: vs. Atlanta, 10/5/20 (20 yards, A.Rodgers)
First NFL TD reception: at Houston, 10/25/20 (1 yards, A.Rodgers)

CAREER TRANSACTIONS
2019 - Signed by Tampa Bay Buccaneers as undrafted free agent, May 10...Waived by Buccaneers, May 13...Signed by Green Bay Packers, July 7...Waived by Packers, Aug. 31...Signed by Packers to practice squad, Sept. 1.
2020 - Re-signed by Packers as exclusive-rights free agent, May 21.

			REC	EIVING		
DATE OPPONENT	P/S	NO.	YDS.	AVG.	LG	TD
09/12 at Saints	Р	2	14	7.0	7	0
09/20 Lions	Р	0	0	0.0	0	0
09/26 at 49ers	Р	0	0	0.0	0	0
10/03 Steelers	Р	0	0	0.0	0	0
10/10 at Bengals	Р	0	0	0.0	0	0
2021 TOTALS	5-0	2	14	7.0	7	0

AT A GLANCE

Last name is pronounced TUN-yin.

- Tied the single-season franchise record (Paul Coffman, 1984) for the most TD receptions by a tight end with 11 last season, which was also tied with Chiefs TE Travis Kelce for the league lead among TEs.
- Became the first Green Bay TE to lead the NFL in TD receptions since Bubba Franks in 2002 (tied for No. 1 with seven).
- \*\* Becards the Irist Green Bay I: to lead the N°L III ID receptions since Bubba Franks III 2002 (tied no No. 1 Will seven).
  Posted career highs for receptions (52) and receiving yards (586) in 2020, joining Coffman (54-814-11 in 1983) as the only TEs in team history to register 45-plus catches, 500-plus receiving yards and nine-plus receiving TDs in a season.
  Registered a TD catch in five straight games last season (Weeks 11-15), the longest streak by a TE in franchise history.
  Joined the Packers in December 2017 and spent the final four weeks that season on Green Bay's practice squad. Originally entered the NFL with the Detroit Lions in May 2017 as an undrafted free agent.
  Played WR for his final three seasons at Indiana State, where he finished as the school's leader in career TD receptions (20), single-season TD receptions (10, 2016) and most consecutive games with a reception (21, 2015-16).

2021 SEASON: Has played in all five games with three starts and has posted nine receptions for 82 yards (9.1 avg.) and a TD...At New Orleans (Sept. 12): Appeared on 28 plays on offense and posted two receptions for 8 yards (4.0 avg.)...Vs. Detroit (Sept. 20): Played 28 snaps on offense and posted three receptions for 52 yards (17.3 avg.), highlighted by a 22-yard TD grab early in the third quarter...At San Francisco (Sept. 26): Started and played 46 of 63 snaps, hauling in a 6-yard reception and also drawing a 24-yard pass interference on LB Fred Warner to convert a third down late in the third quarter on a drive capped off by a WR Marquez Valdes-Scantling TD catch...Vs. Pittsburgh (0ct. 3): Started and played 56 of 72 snaps, posting two receptions for 8 yards (4.0 avg.)...At Cincinnati (Oct. 10): Started and played 38 of 64 snaps, hauling in one pass for 8 yards (8.0 avg.).

### REGULAR-SEASON COMPARISON: RECEIVING - CHICAGO BEARS

DATE OPP	W/L GP/GS	REC	YDS.	AVG.	TD	LG	TGTS	YAC
9/5/19 GB @ CHI	W P	1	28	28.0	0	28	1	9
12/15/19 GB vs. CHI	W P	1	5	5.0	0	5	2	5
11/29/20 GB vs. CHI	W P	5	67	13.4	1	39t	5	26
1/3/21 GB @ CHI	W P	2	18	9.0	1	15	2	12
TOTALS	4/0 4/0	9	118	13.1	2	39t	10	52

ROBI	ROBERT TONYAN'S NFL REGULAR-SEASON RECEIVING STATISTICS												
						RECEIVING							
DATE	TEAM	GP	GS	NO.	YDS.	AVG.	LG	TD					
2018	Packers	16	1	4	77	19.3	54t	1					
2019	Packers	11	1	10	100	10.0	28	1					
2020	Packers	16	8	52	586	11.3	45	11					
2021	Packers	5	3	9	82	9.1	22t	1					
NFL TO	OTALS	48	13	75	845	11.3	54t	14					

ROB	ROBERT TONYAN'S NFL POSTSEASON RECEIVING STATISTICS												
	RECEIVING												
DATE	TEAM	GP	GS	NO.	YDS.	AVG.	LG	TD					
2019	Packers	2	0	0	0	0.0	0	0					
2020	Packers	2	0	8	82	10.3	33	1					
NFL T	OTALS	4	0	8	82	10.3	33	1					

### SINGLE-GAME HIGHS: RECEIVING

Receptions	6 vs. Atlanta Falcons, Oct 05, 2020
	5 at Detroit Lions, Dec 13, 2020
	4 more at 5

98 vs. Atlanta Falcons, Oct 05, 2020 79 vs. Minnesota Vikings, Nov 01, 2020 Longest Receptions 54t at Seattle Seahawks, Nov 15, 2018 45 vs. Minnesota Vikings, Nov 01, 2020 3 vs. Atlanta Falcons, Oct 05, 2020

Receiving TDs 1 vs. Detroit Lions, Sep 20, 2021 All-Purpose Yards

79 vs. Minnesota Vikings, Nov 01, 2020 Special Teams Tackles 1 at Chicago Bears, Dec 16, 2018 Most TDs 3 vs. Atlanta Falcons, Oct 05, 2020 1 vs. Detroit Lions, Sep 20, 2021

...10 more at 1. Receiving Average

17.3 vs. Detroit Lions, Sep 20, 2021 16.3 vs. Atlanta Falcons, Oct 05, 2020

98 vs. Atlanta Falcons, Oct 05, 2020

...10 more at 1.

NFL debut: vs. Chicago, 9/9/18

First NFL start: vs. Detroit, 12/30/18 First NFL reception/touchdown: at Seattle, 11/15/18 (54 yards, A.Rodgers)

Receiving Yards

CAREER TRANSACTIONS
2017 - Signed by Detroit Lions as undrafted free agent. May 16...Waived by Lions, Sept. 2...Signed by Green Bay Packers to practice

squad, Dec. 5.
2018 - Re-signed by Packers as reserve/future free agent, Jan. 2.
2019 - Re-signed by Packers as exclusive-rights free agent, April 8.
2020 - Re-signed by Packers as exclusive-rights free agent, April 24.
2021 - Re-signed by Packers as restricted free agent, May 27.

			REC	EIVING		
DATE OPPONENT	P/S	NO.	YDS.	AVG.	LG	TD
09/12 at Saints	Р	2	8	4.0	5	0
09/20 Lions	P	3	52	17.3	22t	1
09/26 at 49ers	S	1	6	6.0	6	0
10/03 Steelers	S	2	8	4.0	6	0
10/10 at Bengals	S	1	8	8.0	8	0
2021 TOTALS	5-3	9	82	9.1	22t	1

Ht; 6-5 | Wt; 310 | Born; October 17, 1991 | NFL Games Played/Started; 75/60 | Acquired; UFA (Den.)-19

- Has played in 75 games with 60 starts during his career and has started games at four different positions (34 at right quard,
- 13 at right tackle, eight at left guard, five at left tackle).
  Helped the Packers rank tied for No. 2 in the NFL in sacks allowed (21) in 2020, the fourth fewest by Green Bay in a 16-game
- season, and was part of a line that allowed one sack or zero sacks in a league-best 13 games.

  Started a career-high 16 games for Green Bay in 2019, opening every game at RG in his first season with the Packers.
- Appeared on 99.8 percent of the offensive snaps, the highest percentage on the team in '19.

  Appeared in 20 games with 11 starts for Denver from 2016-18, including 16 games played with 11 starts for the Broncos in
- Played in 20 games with 14 starts for the Miami Dolphins from 2014-16, including a 2015 campaign that saw him start 12 games (all at RG).
  Was selected by the Dolphins in the third round (No. 67 overall) of the 2014 NFL Draft, the highest-drafted offensive lineman to that point out of North Dakota State.

2021 SEASON: Has started all five games at RT...At New Orleans (Sept. 12): Started at RT and played all 57 snaps...Vs. Detroit (Sept. 20): Started an IT and played all 65 snaps, protecting QB Aaron Rodgers as he connected on 22 of 27 passes for 255 yards and four TDs with no INTs (145.6 rating). All San Francisco (Sept. 26): Started and played all 63 snaps, protecting Rodgers as he towards and four TDs with no INTs (145.6 rating). All San Francisco (Sept. 26): Started and played all 63 snaps, protecting Rodgers as he was sacked just once on the evening and as he completed 23 of 33 passes for 261 yards and two TDs (113.3 rating)...Vs. Pittsburgh (Oct. 3): Started and played all 72 snaps, helping to clear the way for the Packers' season-high 131 rushing yards on 33 carries (4.0 avg.). Protected Rodgers as he threw for 248 yards and two TDs on 20-01-36 passing...At Cincinnati (Oct. 10): Started and played all 64 snaps, helping the offense produce a 300-yard passer (Rodgers, 344), a 200-yard receive (Davante Adams, 206) and a 100-yard rusher (Aaron Jones, 103) in the same game for the first time in team history as the Packers posted a season-high 466 total yards of offense.

BILL	Y TURNE	R'S NFL I	REGU	LAR-SEASON STATISTICS	
DATE	TEAM	GP	GS		
2014	Dolphins	2	0		
2015	Dolphins	13	12		
2016	Dolphins	5	2		
2016	Broncos	3	0		
2016	TOTAL	8	2		
2017	Broncos	1	0		
2018	Broncos	16	11		
2019	Packers	16	16		
2020	Packers	14	14		
2021	Packers	5	5		
NFL TO	OTALS	75	60		

BILL	Y TURNE	ER'S NFL	POSTS	SEASON STATISTICS		
DATE	TEAM	GP	GS			
2019	Packers	2	2			
2020	Packers	2	2			
NFL TO	OTALS	4	4			

NFL debut: vs. Minnesota, 12/21/14 First NFL start: at Tennessee. 10/18/15

CAREER TRANSACTIONS
2014 - Selected by Miami Dolphins in the third round (67th overall) of '14 NFL Draft, May 9...Signed first contract, July 19.

2016 - Waived by Dolphins, Oct. 11...Claimed off waivers by Baltimore Ravens, Oct. 12...Waived by Ravens, Oct. 15...Claimed off waivers by Denver Broncos, Oct. 17.

2017 - Placed on injured reserve (hand), Oct. 17.

2018 - Re-signed by Broncos as unrestricted free agent, March 17. 2019 - Signed by Green Bay Packers as unrestricted free agent, March 14.

## 2021 GXG REGULAR SEASON (PACKERS)

DATE	OPPONENT	P/S	W/L	SCORE
09/12	at Saints	S	L	3-38
09/20	Lions	S	W	35-17
09/26	at 49ers	S	W	30-28
10/03	Steelers	S	W	27-17
10/10	at Bengals	S	W	25-22+
2021 TO	TALS	5-5	4-1	

+ - Overtime

Ht: 6-4 | Wt: 206 | Born: October 10, 1994 | NFL Games Played/Started: 51/35 | Acquired: D5c-18

### AT A GLANCE

- First name is pronounced mar-KWEZ
- Led the NFL with an average of 20.9 yards per catch last season (33-690), the first Packer to lead the league in that category (min. two rec. per team game) since WR James Lofton (22.0) in 1984.

- (min. two rec. per team game) since WR James Lofton (22.0) in 1984.

  \*\*Has averaged 17.5 yards per catch since entering the league in 2018, No. 3 in the NFL over that span.

  \*\*Ranks No. 1 in the NFL with three TD receptions of 70-plus yards since 2019 and ranks No. 3 in the league in receptions of 40-plus yards (16) and tied for No. 3 in receiving TDs of 40-plus yards (seeven) since 2018.

  \*\*His 15 receptions of 40-plus yards from 2018-20 were the second most by a Packer in his first three seasons among players whose careers began in the last 40 years, trailing only WR Greg Jennings (17).

  \*\*Is one of only three players in franchise history (WR Boyd Dowler and Lofton) to register 25-plus receptions and an average of 15-plus yards per catch in each of his first three NFL seasons.

  \*\*Has three career games with 100-plus receiving yards on three or fewer catches, the most in the NFL since 2018 and tied for the most in team history.
- the most in team history
- Posted 38 catches for 581 yards and two TDs in 2018, an average of 15.3 yards per catch that was the top mark posted by a Green Bay rookie (min. 25 rec.) since Lofton (17.8 in 1978).

2021 SEASON: Has started all three games he has played in and has recorded six catches for 76 yards (12.7 avg.) and a TD...Was placed on injured reserve (hamstring) on Oct. 2...At New Orleans (Sept. 12): Started and played 36 of 57 snaps, posting three receptions for 17 yards (5.7 avg.)...Vs. Detroit (Sept. 20): Started and appeared on 43 of 65 snaps...At San Francisco (Sept. 26): Started and played 40 of 63 snaps, hauling in three passes for 59 yards (19.7 avg.) and a TD. In the first quarter, came out of the slot and got behind S Jaquiski Tartt to make a 47-yard reception to the San Francisco 19. Early in the fourth quarter, caught a 12-yard TD pass from OB Aaron Rodgers to put the Packers up, 24-14, getting behind CB Deommodore Lenoir to make the grab in the corner of the end zone. Left the game in the fourth quarter (hamstring).

### **REGULAR-SEASON COMPARISON: RECEIVING - CHICAGO BEARS**

DATE OPP	W/L GP/GS	REC	YDS.	AVG.	TD	LG	TGTS	YAC
12/16/18 GB @ CHI	L P	1	12	12.0	0	12	2	5
9/5/19 GB @ CHI	W S	4	52	13.0	0	47	6	2
12/15/19 GB vs. CHI	W S	0	0	0	0	0	1	0
1/3/21 GB @ CHI	W P	2	87	43.5	1	72t	3	46
TOTALS	3/1 4/2	7	151	21.6	1	72t	12	53

## MARQUEZ VALDES-SCANTLING'S NFL REGULAR-SEASON RUSHING/RECEIVING STATISTICS

			RUSHING										
DATE	TEAM	GP	GS	NO.	YDS.	AVG.	LG	TD	NO.	YDS.	AVG.	LG	TD
2018	Packers	16	10	38	581	15.3	60	2	2	29	14.5	21	0
2019	Packers	16	10	26	452	17.4	74t	2	2	9	4.5	9	0
2020	Packers	16	12	33	690	20.9	78t	6	4	13	3.3	9	0
2021	Packers	3	3	6	76	12.7	47	1	0	0	0.0	0	0
NFL T	NFL TOTALS		35	103	1,799	17.5	78t	11	8	51	6.4	21	0

## MARQUEZ VALDES-SCANTLING'S NFL POSTSEASON RUSHING/RECEIVING STATISTICS

		RUSHING											
DATE	TEAM	GP	GS	NO.	YDS.	AVG.	LG	TD	NO.	YDS.	AVG.	LG	TD
2019	Packers	2	0	1	8	8.0	8	0	0	0	0.0	0	0
2020	Packers	2	2	8	148	18.5	50t	1	0	0	0.0	0	0
NFL T	OTALS	4	2	9	156	17.3	50t	1	0	0	0.0	0	0

## SINGLE-GAME HIGHS: RUSHING/RECEIVING

2 vs. Arizona Cardinals, Dec 02, 2018 Rush Attempts

1 at Chicago Bears, Jan 03, 2021

..5 more at 1.

**Rushing Yards** 29 vs. Arizona Cardinals, Dec 02, 2018 9 at Houston Texans, Oct 25, 2020

.. 1 more at 9.

21 vs. Arizona Cardinals, Dec 02, 2018 Longest Runs

9 at Houston Texans, Oct 25, 2020

...1 more at 9. Receptions 7 at Detroit Lions, Oct 07, 2018

6 at Detroit Lions, Dec 13, 2020

.2 more at 6. Receiving Yards

149 vs. Jacksonville Jaguars, Nov 15, 2020 133 vs. Oakland Raiders, Oct 20, 2019

**Longest Receptions** 78t vs. Jacksonville Jaguars, Nov 15, 2020 74t vs. Oakland Raiders, Oct 20, 2019 Receiving TDs

2 at San Francisco 49ers, Nov 05, 2020 1 at San Francisco 49ers, Sep 26, 2021

...8 more at 1. All-Purpose Yards 149 vs. Jacksonville Jaguars, Nov 15, 2020

133 vs. Oakland Raiders, Oct 20, 2019 Receiving Average 37.3 vs. Jacksonville Jaguars, Nov 15, 2020 34.3 vs. San Francisco 49ers, Oct 15, 2018

## 100-YARD RECEIVING GAMES (4): REGULAR-SEASON

DATE	TEAM	NO.	YDS.	AVG.	LG	TD
10/15/18	49ERS	3	103	34.3	60	0
11/04/18	at Patriots	3	101	33.7	51	0
10/20/19	RAIDERS	2	133	66.5	74t	1
11/15/20	JAGUARS	4	149	37.3	78t	1
100-YAI	RD RECEIVING	<b>GAMES (1): P</b>	OSTSEASON			
DATE	TEAM	NO.	YDS.	AVG.	LG	TD
01/24/21	BUCCANEERS	4	115	28.8	50t	1

NFL debut: vs. Chicago, 9/9/18 First NFL start: vs. Buffalo, 9/30/18 First NFL reception: vs. Minnesota, 9/16/18 (3 yards, A.Rodgers) First NFL TD reception: at Detroit, 10/7/18 (3 yards, A.Rodgers)

CAREER TRANSACTIONS
2018 - Selected by Green Bay Packers as third of three choices in the fifth round (174th overall) of '18 NFL Draft, April 28 (free agency compensatory pick)...Signed first contract, May 7.

			REC	EIVING		J							
DATE OPPONENT	P/S	NO.	YDS.	AVG.	LG	TD							
09/12 at Saints	S	3	17	5.7	10	0							
09/20 Lions	S	0	0	0.0	0	0							
09/26 at 49ers	S	3	59	19.7	47	1							
10/03 Steelers			INJURE	) RESER\	/E								
10/10 at Bengals		INJURED RESERVE											
2021 TOTALS	3-3	6	76	12.7	47	1							

Has played in 50 games with 19 starts in three-plus NFL seasons.

Totals include 105 tackles (74 solo), one interception, 12 passes defensed, one forced fumble and 12 special teams tackles. In his lone season with the Giants (2020), played in all 16 games with a career-high 10 starts and contributed 47 tackles (28 solo), a half-sack, five passes defensed and one forced fumble.

2021 SEASON: Has played in all five games, logging five tackles (four solo) on defense and three tackles on special teams...At New Orleans (Sept. 12): Made his Green Bay debut, playing six defensive snaps and recording a solo tackle. Also played 21 snaps on special teams, tied for the team high...Vs. Detroit (Sept. 20): Played on 18 special teams snaps...At San Francisco (Sept. 26): Played on 21 snaps on special teams...Vs. Pittsburgh (Oct. 3): Saw an increased workload on defense, filling in for an injured Jaire Alexander (shoulder). Played 18 defensive snaps, totaling three tackles (two solo), while also adding two tackles on special teams...At Cincinnati (Oct. 10): Played on 26 defensive snaps and logged one solo tackle. Also had a tackle on special teams.

### PEGIII AP-SEASON COMPARISON: DEFENSIVE - CHICAGO REARS

	TACKLES													
DATE OPP	W/L	GP/GS	TOT	SOLO	ASST	SACK	YDS.	INT	TFL	PD	QBH	TD	FF	FR
9/15/19 DEN vs. CHI	L	S	3	3	0	0.0	0.0	0	1	0	0	0	0	0
9/20/20 NYG @ CHI	L	Р	1	1	0	0.0	0.0	0	0	0	0	0	0	0
TOTALS	0/2	2/1	4	4	0	0.0	0.0	0	1	0	0	0	0	0

ISAA	C YIADO	M'S NFL	REG	UL	٩R	-SI	EAS	ON	DEI	FEN	SIVI	E S	TAT	IS'	TIC	S											
							TA	CKLE	S			IN	TERC	EP1	TION	IS							ST			MI	SC
YEAR	TEAM	GP	GS	TK	S	Α	TFL	YDS	SK	YDS	QBH	NO	YDS	LG	TD	PD	FF	FR	TD	YDS	TK	S	Α	FF	FR	S	Α
2018	Broncos	13	1	17	14	3	0	0	0.0	0.0	0	1	4	4	0	3	0	0	0	0	3	3	0	0	0	0	0
2019	Broncos	16	8	38	28	10	1	9	0.0	0.0	0	0	0	0	0	4	0	0	0	0	5	4	1	0	0	0	0
2020	Giants	16	10	45	28	17	0	0	0.5	7.5	1	0	0	0	0	5	1	0	0	0	1	1	0	0	0	0	0
2021	Packers	5	0	5	4	1	0	0	0.0	0.0	0	0	0	0	0	0	0	0	0	0	3	3	0	0	0	0	0
NFL TO	OTALS	50	19	105	74	31	1	9	0.5	7.5	1	1	4	4	0	12	1	0	0	0	12	11	1	0	0	0	0

## SINGLE-GAME HIGHS: DEFENSIVE

Total Tackles 8 vs. Tampa Bay Buccaneers, Nov 02, 2020 8 vs. San Francisco 49ers, Sep 27, 2020

..1 more at 8. 0.5 at Washington, Nov 08, 2020

Passes Defensed 2 at Seattle Seahawks, Dec 06, 2020

Forced Fumbles 1 at Los Angeles Rams, Oct 04, 2020

2 vs. Oakland Raiders, Dec 29, 2019

Tackles For Loss Interceptions Interception Return Yards Special Teams Tackles

1 vs. Chicago Bears, Sep 15, 2019 1 vs. Los Angeles Chargers, Dec 30, 2018 4 vs. Los Angeles Chargers, Dec 30, 2018 2 vs. Pittsburgh Steelers. Oct 03, 2021

1 at Chicago Bears, Sep 20, 2020

...8 more at 1.

NFL debut: at Baltimore, 9/23/2018 First NFL start: at San Francisco, 12/9/2018 First NFL INT: vs. L.A. Chargers, 12/30/2018 (P. Rivers)

## CAREER TRANSACTIONS

- Originally a third-round (99<sup>th</sup> pick overall) draft choice by the Denver Broncos in 2018.
   Traded to the Giants for a seventh-round draft choice on Sept. 3, 2020.
   Acquired from Giants for CB Josh Jackson on Aug 18, 2021.

## 2021 GYG PEGILI AP SEASON (PACKEPS)

DATE	OPPONENT	P/S	TKSA	SK	YDS	INT	PD	FF	FR	TD
09/12	at Saints	Р	110	0.0	0.0	0	0	0	0	0
09/20	Lions	P	000	0.0	0.0	0	0	0	0	0
09/26	at 49ers	Р	000	0.0	0.0	0	0	0	0	0
10/03	Steelers	P	321	0.0	0.0	0	0	0	0	0
10/10	at Bengals	P	110	0.0	0.0	0	0	0	0	0
2021 T	OTALS	5-0	541	n n	0.0	N	N	N	N	U