

GREEN BAY PACKERS
VS.
WASHINGTON FOOTBALL TEAM

SUNDAY, OCT. 24, 2021 12 P.M. CDT LAMBEAU FIELD



Packers Communications • Lambeau Field Atrium • 1265 Lombardi Avenue • Green Bay, WI 54304 920/569-7500 • 920/569-7201 fax

Jason Wahlers, Sarah Quick, Tom Fanning, Nathan LoCascio

VOL. XXIII; NO. 11



PACKERS RETURN HOME TO PLAY WASHINGTON In the middle of four road contests over a five-game stretch, the Green Bay Packers return to Lambeau Field to take on the Washington Football Team this Sunday.

The Packers have won five straight games at Lambeau

Field against Washington.

Overall, Green Bay has won three of the last five matchups between the two teams, including a 20-15 win at home in 2019.

Green Bay will visit the Arizona Cardinals on a Thursday night in Week 8 to finish an October slate in which the

Packers play five games for the first time since 2010. The Packers have started the season with a 5-1 record for the third consecutive season. Since 2019, Green Bay has a combined record of 15-3 in the first six games of the season, a .833 winning percentage that is the **best**

in the NFL over that span (stathead.com).

It is the first time the Packers have won at least five

of their first six games in three straight seasons since 1961-63 (5-1, 6-0, 5-1).

Green Bay is the **only team in the league** to get off to a 5-1 start in each of the last three seasons. The last NFL team to start three straight seasons with at least five wins in the first six games was the Denver Broncos in 2013-15 (6-0 in 2013, 5-1 in 2014, 6-0 in 2015).

Green Bay and Baltimore are the only teams in the league to have a winning streak of five-plus games in

each of the last three seasons (2019-21).

OWNING OCTOBER

Green Bay is one of five NFL teams to be undefeated in

October this season (3-0). Under Head Coach **Matt LaFleur**, the Packers are 9-1 in the month of October, a .900 winning percentage that ranks **No. 2 in the NFL** since 2019 (Baltimore, 9-0.

Green Bay is 4-0 at home in the month of October under LaFleur, one of three NFL teams to be undefeated at home in October since 2019 (Baltimore and Indianapolis, 4-0). The Packers are 5-1 on the road in October since 2019, an .833 winning percentage that ranks No. 4 in the league over that span.

The Packers have a plus-60 point differential in October

since 2019, **tied for No. 8 in the NFL** (Kansas City). Dating back to 2008, Green Bay is 37-13 in the month of October, a .740 winning percentage that ranks **No. 3 in**

October, a .740 winning percentage that ranks No. 3 in the NFL over that span.

Dating back to 2019, QB Aaron Rodgers ranks in the top 10 in the NFL in the month of October (min. 100 pass att.) in passer rating (111.0, No. 2), TD passes (24, No. 3), yards per attlempt (8.34, No. 6), 25-plus yards completions (26, T-No. 3), completions (224, No. 7), TD/INT percentage (6.00, No. 3) and interceptions (four, T-No. 10) according to Stats Pass.

Among quarterbacks with 600-plus pass attempts, Rodgers has the top passer rating in October (108.4) in NFL history.

108.4) in NFL history

RB Aaron Jones has posted 10 total TDs in the month of October since 2019, tied for No. 2 in the **NFL** over that span.

WITH THE CALL

FOX Sports, now in its 28th season as an NFL network television partner, will broadcast the

game Play-by-play man **Joe Davis** joins analyst **Greg Olsen** and sideline reporter **Pam Oliver**.

DIRECTV subscribers can watch the game with NFL

Sunday Ticket on Channel 708.
ESPN Radio will be broadcasting to a national audience with Marc Kestecher (play-by-play) and Max Starks (analyst) on the call and Dan Graziano reporting from

REGULAR-SEASON WEEK 7

the sidelines Milwaukee's WTMJ (620 AM), airing Green Bay games since November 1929, heads up the Packers Radio Network that is made up of 49 stations in four states. For Network that is made up of 49 stations in four states. For a full listing of radio affiliates, go to www.packers.com. Wayne Larrivee (play-by-play) and two-time Packers Pro Bowler Larry McCarren (analyst) call the action. McCarren first joined the team's broadcasts in 1995 and enters his 26th season calling Packers games. After originally being paired together in 1999, McCarren and Larrivee enter their 23rd season of broadcasts together. They surpassed Jim Juwin and May McGer for the most They surpassed Jim Irwin and Max McGee for the most regular-season and postseason games broadcast for the Packers with 313 at the 2018 season opener against Chicago. Both McCarren and Larrivee are members of the Wisconsin Broadcasters Hall of Fame.

The broadcast is also available on Sirius Satellite Radio

(WTMJ feed).

REGULAR SEASON

| ı | REGULAR SEASON | | | |
|---|------------------|---------------------------------|-----------------|---------|
| | Date | Opponent | Time (CT) | TV/Att. |
| | Sun., Sept. 12 | at New Orleans Saints (in Jax.) | L, 3-38 | 35,242 |
| | Mon., Sept. 20 | DETROIT LIONS | W, 35-17 | 77,240 |
| | Sun., Sept. 26 | at San Francisco 49ers | W, 30-28 | 69,853 |
| | Sun., Oct. 3 | PITTSBURGH STEELERS | W, 27-17 | 78,281 |
| | Sun., Oct. 10 | at Cincinnati Bengals | W, 25-22 (OT) | 64,195 |
| | Sun., Oct. 17 | at Chicago Bears | W, 24-14 | 62,332 |
| | Sun., Oct. 24 | WASHINGTON | 12 p.m. | FOX |
| | Thu., Oct. 28 | at Arizona Cardinals | 7:20 p.m. F0 | X/NFLN |
| | Sun., Nov. 7 | at Kansas City Chiefs | *3:25 p.m. | FOX |
| | Sun., Nov. 14 | SEATTLE SEAHAWKS | *3:25 p.m. | CBS |
| | Sun., Nov. 21 | at Minnesota Vikings | *12 p.m. | FOX |
| | Sun., Nov. 28 | LOS ANGELES RAMS | *3:25 p.m. | FOX |
| | | BYE WEEK | | |
| | Sun., Dec. 12 | CHICAGO BEARS | *7:20 p.m. | NBC |
| | Sun., Dec. 19 | at Baltimore Ravens | *12 p.m. | FOX |
| | Sun., Dec. 25 | CLEVELAND BROWNS | 3:30 p.m. F0 | OX/NFLN |
| | Sun., Jan. 2 | MINNESOTA VIKINGS | *7:20 p.m. | NBC |
| | Sun., Jan. 9 | at Detroit Lions | *12 p.m. | FOX |
| | *—Start time and | broadcast may shift due to N | FL flexible sch | eduling |

NEL POSTSEASON DATES

| | = 1 0010=/10011 =/11=0 |
|------------|---|
| Jan. 15-16 | AFC and NFC Wild Card Playoffs |
| Jan. 22-23 | AFC and NFC Divisional Playoffs |
| Jan. 30 | AFC and NFC Championship Games |
| Feb. 6 | Pro Bowl, Allegiant Stadium, Las Vegas |
| Feb. 13 | Super Bowl LVI, SoFi Stadium, Inglewood, Calif. |



THE DOPE SHEET

HEAD COACH MATT LAFLEUR

LAFLEUR LEADS THE PACK

Head Coach **Matt LaFleur** (la-flew-er) has led the Packers to back-to-back NFC North titles.

- ▶ According to the Elias Sports Bureau, LaFleur was the sixth head coach since 1970 to lead their team to the conference championship game in both of his first two seasons as a head coach, joining Jim Harbaugh (2011-12), Rex Ryan (2009-10), Barry Switzer (1994-95), George Seifert (1989-90) and Don McCafferty (1970-71).
- È LaFleur is just the second NFL head coach since the league went to a divisional format in 1967 to win 13-plus games and a division title in both of his first two seasons (2019-20). joining Seifert (1989-90).
- ▶ Dating back to 2019, the Packers have the best regular-season record in the NFL:

| <u>Team</u> 1. Green Bay | Regular-Season Record (Since 2019) 31-7 (.816) |
|--|--|
| 2. Baltimore 3. Kansas City 4. New Orleans | 30-8 (.789) 29-9 (.763) 28-9 (.757) |
| 5. Buffalo | 27-10 (.730) |

► LaFleur reached 30 wins in his first 37 games as a head coach, **tied for the third fastest** in NFL history to reach the 30-win mark (Elias Sports Bureau):

| | Fewest Games |
|-------------------|------------------|
| Head Coach | To Reach 30 Wins |
| 1. Guy Chamberlin | 35 |
| 2. George Seifert | 36 |
| 3t. Matt LaFleur | 37 |
| 3t. Paul Brown | 37 |

- ► LaFleur led Green Bay to a 20-5 record in his first 25 regular-season games, which tied for No. 4 in NFL history for the most wins by a head coach in his first 25 regular-season games (Elias Sports Bureau).
- LaFleur (26-6) posted the most regular-season wins by a Packer head coach in his first two seasons (Mike Sherman and Mike McCarthy, 21 each).
- ▶ LaFleur (26) posted the second-most wins in NFL history by a coach in his first two seasons behind only Seifert (28 in 1989-90).
- ► LaFleur guided the Packers to 26 wins in 2019-20 after the Packers won 13 games in 2017-18. That was the biggest two-season win improvement by a head coach in franchise history from the two seasons prior to him taking over, eclipsing the previous mark held by Vince Lombardi (15 victories in 1959-60 after the Packers won four games in 1957-58).
- ► LaFleur led the biggest one-year win improvement in franchise history in 2019:

| <u>Seasons</u> | Win Improvement |
|---------------------------|-----------------|
| 1. 2018 (6) to 2019 (13 | 3) +7 |
| 2t. 1928 (6) to 1929 (12) | +6 |
| 2t. 1958 (1) to 1959 (7) | +6 |
| 2t. 1971 (4) to 1972 (10) | +6 |
| 2t. 1988 (4) to 1989 (10) | +6 |
| 211 1000 (1) 10 1000 (10) | . • |

▶ LaFleur is now 13-1 in the NFC North (.929) after a victory over Chicago in Week 6, joining Steve Mariucci as the only NFL coaches to win 13 of their first 14 games in the division (Elias Sports Bureau).

- ► LaFleur's winning percentage of .917 (11-1) against division opponents in 2019-20 tied for the second best by a coach in his first two seasons as head coach, dating back to 1970 (Mike Tomlin, 11-1, .917 in 2007-08 / Steve Mariucci, 15-1, .938 in 1997-98).
- Among head coaches who began their career since 1970, LaFleur is the first one to win their first seven road divisional games (Elias Sports Bureau).
- ► LaFleur has not lost back-to-back games as a head coach
- Dating back to 2019 (including playoffs), LaFleur has led the Packers to a 16-4 record (.800) in games decided by single digits.
- Green Bay has forced two turnovers in four of its last five games. Under LaFleur, the Packers are 15-1 (.938) when posting two-plus takeaways in a game and have a plus-29 turnover margin (39/10) in those 16 contests.
- ► The Packers are 24-0 under LaFleur when they win the takeaway battle. In those 24 wins, Green Bay has turned the ball over a total of six times and created 46 turnovers for a turnover differential of plus-40. The Packers have scored 743 points in those 24 wins (31.0 ppg) while allowing 456 points (19.0 ppg), and have scored 30-plus points in 15 of those 24 games.
- Under LaFleur, Green Bay is 28-1 when forcing at least one turnover, a .966 winning percentage that ranks No. 1 in the NFL since 2019.
- Dating back to 2019, the Packers lead the league with 22 zero-giveaway games (Tennessee, 15 / Indianapolis, 14).
- Under LaFleur, Green Bay had six players register 30-plus receptions in 2019-20, marking the first time in franchise history that Green Bay had six players with 30-plus catches in back-to-back seasons.
- ▶ LaFleur recorded the best home winning percentage by a Packers head coach in his first two seasons since 1921:

Head Coach In First Two Seasons 1. Matt LaFleur, 2019-20 14-2 (.875) 2. Mike Sherman, 2000-01 13-3 (.813) 3. Mike Holmgren, 1992-93 12-4 (.750)

- 2019-20 was the first time Green Bay won seven-plus games in back-to-back seasons at Lambeau Field since doing it in three straight seasons from 2010-12.
- ► LaFleur (13-3) finished with the most NFL wins by a Packer head coach in their first season:

| Head Coach, 1st Season 1. Matt LaFleur, 2019 2t. Mike Holmgren, 1992 2t. Mike Sherman, 2000 | Regular-Season Record 13-3 9-7 9-7 |
|--|--|
|--|--|

- ► LaFleur (13-3) **tied for the third-most wins** by an NFL head coach in their first season (Jim Caldwell, IND, 2009, 14-2 / George Seifert, SF, 1989, 14-2 / Jim Harbaugh, SF, 2011, 13-3 / Steve Mariucci, SF, 1997, 13-3).
- LaFleur joined Jim Caldwell and Mariucci as the only head coaches with 13-plus wins to go undefeated in their division in their first season.
- ► LaFleur became the first Packer head coach to start both of his first two seasons 3-0 (2019-20)
- first two seasons 3-0 (2019-20).

 LaFleur joined Phil Bengston (1968-69) as the only head coaches in franchise history to win the season opener in their first two seasons.



Two years after he co-founded the Packers with Curly Lambeau, George Calhoun began writing a piece called The Dope Sheet, which served as the official press release from 1921-24.

THE DOPE SHEET (1941)

NOTES FROM WEEK 6 AT CHICAGO

- ► The Packers improved to 5-1 on the season with a 24-14 victory over the Chicago Bears at Soldier Field.
- Green Bay moved to 3-1 on the road this season, a .750 winning percentage that ranks No. 4 in the NFL.
- ▶ Including a 2010 playoff victory at Chicago, Green Bay has won 23 of the last 28 meetings between the rivals at Soldier Field, including 11 of the last 12.
- ► Including the postseason, the Packers have won 20 of the last 23 meetings overall.
- ► The Packers' seven-game road winning streak in the NFC North is the longest road divisional winning streak in franchise history (Elias Sports Bureau).
- ▶ It was the second game Green Bay played at 12 p.m. CT this season. The Packers are 13-1 under Head Coach Matt LaFleur in games played at 12 p.m. CT, a .929 winning percentage that ranks No. 1 in the NFL since 2019.
- Per the Elias Sports Bureau, the Packers joined the 1991 Detroit Lions (also five straight) as the only teams in NFL history to lose by 35-plus points in Week 1 and then win five consecutive games.
- Green Bay registered a season-high 154 rushing yards on 31 carries (5.0 avg.). It was the third straight week the Packers reached 130 yards rushing, their longest streak since four consecutive games in 2014.
- ► The Packers had three penalties in Week 6 and are No. 3 in the NFL in times penalized this season:

| <u>Team</u> | Times Penalized |
|------------------|-----------------|
| 1t. Indianapolis | 24 |
| 1t. L.A. Rams | 24 |
| 3. Green Bay | 25 |

► It is tied for the second-fewest penalties by the Packers in the first six games of a season since the merger:

| | Penalties In The First Six | |
|-------------|--------------------------------|--|
| <u>Year</u> | Games Of A Season (Since 1970) | |
| 1t. 24 | 1971, 1972, 1974, 1982 | |
| 2t. 25 | 1973, 2021 | |

- ► The Packers finished with a turnover differential of plus-1, improving to 24-0 under LaFleur when winning the turnover battle (4-1 when even and 3-6 when minus). Green Bay's 24 games with a positive turnover differential since 2019 rank No. 1 in the NFL over that span.
- Green Bay is No. 6 in the NFL this season in turnover differential (plus-4). Since 2019, the Packers rank No. 2 in the NFL in turnover differential:

| Team Turnove | r Differential (Since 2019) |
|---------------------------------|-----------------------------|
| New Orleans | plus-29 |
| 2. Green Bay | plus-23 |
| 3. New England | plus-21 |
| 4t. Buffalo | plus-19 |
| 4t. Indianapolis | plus-19 |

► Week 5 marked the fifth game this season the Packers have won the turnover differential, No. 1 in the NFL:

| <u>Team</u> | Games With A Positive Turnover Differential |
|--------------|--|
| 1. Green Bay | 5 |
| 2t. Arizona | 4 |
| 2t. Buffalo | 4 |
| 2t. Dallas | 4 |

Green Bay is 5-0 this season when winning the turnover battle. Through five weeks in the NFL, teams that win the turnover differential are 50-16 (.758), via stathead.com.

- ► The Packers are **tied for No. 7 in the NFL** with nine takeaways this season.
- S Darnell Savage registered his first interception of the season, becoming the fifth different Packer to register an INT this year. As a team, Green Bay is tied for No. 6 in the league this season with six interceptions.
- ► Green Bay ranks No. 5 in the NFL in total yards allowed/game:

| Team Total \ | ards Allowed Per Game |
|-----------------------------|-----------------------|
| Buffalo | 270.2 |
| Cleveland | 307.7 |
| Carolina | 308.3 |
| Denver | 314.7 |
| 5. Green Bay | 315.0 |

- ► This is the lastest in the season that the Packers have ranked in the top five in the NFL since the finish of the 2010 season.
- ► The Packer defense also ranks in the top 10 in the league in pass yards per game allowed (206.5, No. 4), pass yards per play allowed (6.13, No. 5), interception rate (2.97%, No. 7) and yards per play allowed (5.24, No. 6).
- ► The Packers have allowed 1,890 yards this season, marking the sixth-fewest yards Green Bay has given up through the first six games dating back to 2000.
- ► Green Bay has given up 15 plays of 20-plus yards this season, tied for the second fewest in the NFL:

| <u>Team</u> | 20-Plus-Yard Plays Allowed |
|----------------|----------------------------|
| 1. Buffalo | 12 |
| 2t. Green B | Bay 15 |
| 2t. Philadelph | nia 15 |
| · | |

- ▶ Dating back to 2000, it is the **second-fewest** plays of 20-plus yards that the Packers have given up in the first six games (14 in 2001).
- ➤ Two of the Packers' four scoring drives against Chicago lasted longer than five minutes (6:14 / 3:54 / 6:54 / 4:30).
- Green Bay is tied for No. 3 in the NFL this season in five-minute scoring drives:

| Team Fiv | e-Minute Scoring Drives |
|---------------------------------|-------------------------|
| Kansas City | 12 |
| 2. Minnesota | 11 |
| 3t. Green Bay | 9 |
| 3t. Arizona | 9 |
| 3t. Carolina | 9 |
| 3t. Cleveland | 9 |

- ► The Packers are tied for No. 2 in the league (11) this season in five-minute drives (Kansas City, 12).
- ▶ P Corey Bojorquez registered an 82-yard punt, the second longest punt in franchise history:

| <u>Player</u> | Longest Punt |
|-------------------------------|--------------|
| 1. Don Chandler, vs. SF, 1965 | 90 |
| 2. Corey Bojorguez, at CHI, | 2021 82 |
| 3. Jack Jacobs, vs. CHI, 1948 | 78 |
| 4t. Boyd Dowler, at MIN, 1961 | 75 |
| 4t. Boyd Dowler, vs. SF, 1962 | 75 |

THE DOPE SHEET

MORE FROM WEEK 6 AT CHICAGO

- ▶ QB Aaron Rodgers completed 17 of 23 passes for 195 yards, two touchdowns and a passer rating of 128.0. It was his fourth game in the last five contests with a passer rating of 100-plus.
- ▶ Rodgers also ran for a 16-yard TD, marking the 19th time he has posted two-plus passing TDs and at least one rushing TD in the same game, the second most alltime (Elias Sports Bureau):

| | h Two-Plus Passing |
|--|--------------------|
| Season TDs An | nd A Rushing TD |
| Cam Newton, CAR/NE | 21 |
| 2. Aaron Rodgers, GB | 19 |
| 3. Steve Young, TB/SF | 17 |
| 4. Fran Tarkenton, MIN | 16 |

- ► It also was the 13th time Rodgers recorded a game with multiple passing TDs/rushing TD/zero INTs, the most all-time (Donovan McNabb and Cam Newton, 11).
- Rodgers has thrown multiple TD passes and zero INTs in eight straight division games, tying his own mark (2014-15) for the longest streak in NFL history.
- ▶ Rodgers (25) tied Brett Favre for the most passing TDs by a Packer at Soldier Field. For Rodgers, it is tied with Ford Field (25) for the away stadium he has thrown the most TDs at.
- Overall, Rodgers has thrown a team-record 55 TDs against Chicago.
- ▶ Rodgers has posted a 100-plus passer rating in 13 matchups (min. 15 pass att.) and the Packers are 13-0 in those contests. Rodgers has the most 100-plus passer-rating games (min. 15 pass att.) against the Bears since 1950 (stathead.com), passing Favre (11) in Week 17 last season.
- ▶ Dating back to last season, Rodgers has registered three consecutive passer ratings of 125-plus (128.0, 132.2 and 147.9) against the Bears to give him nine games with a passer rating of 125-plus against the Bears, the most by any QB against the Bears since 1950 (min. 15 att.). Rodgers has six more than any other quarterback (stathead.com).
- ▶ With Rodgers as the starting quarterback, Green Bay is 22-5 (including playoffs) against the Bears, with one loss coming in 2013 after Rodgers left the game with an injury after the first series.
- ▶ Rodgers has thrown for a passer rating of 100-plus in 10 of the last 12 regular-season road games, ranking No. 1 in the NFL since the start of the 2020 season.
- WR Davante Adams hauled in four receptions for 89 yards (22.3 avg.), including catches of 32 and 41 yards.
- Adams leads the league in 20-plus yard receptions this season:

| 0000011. | | | |
|-------------------------|-------------------|--|--|
| Player 2 | 20-Plus-Yard Rec. | | |
| 1. Davante Adams, G | B 12 | | |
| 2t. Marquise Brown, BAL | 11 | | |
| 2t. Cooper Kupp, LAR | 11 | | |

Dating back to 2000, Adams tied for the second most 20-plus-yard receptions by a Packer in the first six games of the season:

| 20-Plus-Yard Rec. In | | Rec. In | |
|----------------------|---------------|---------|--------------|
| <u>Player</u> | First Six Gar | mes | (Since 2020) |
| 1t. Davante | Adams, 2021 | 12 | |
| 1t. Greg Jennir | ngs, 2008 | 12 | |
| 3. Jordy Nelso | n, 2013 | 10 | |

Adams is at the top of the NFL in receptions and receiving vards this season:

| <u>Player</u> | Receptions |
|--------------------------|------------|
| 1t. Davante Adams, GB | 46 |
| 1t. Cooper Kupp, LAR | 46 |
| 1t. Tyreek Hill, KC | 46 |
| 4. Justin Jefferson, MIN | 41 |
| 5t. Brandin Cooks, HOU | 40 |
| 5t. D.J. Moore, CAR | 40 |
| | |

| Player | Receiving Yards |
|-----------------------|-----------------|
| 1. Davante Adams, G | B 668 |
| 2. Cooper Kupp, LAR | 653 |
| 3. Tyreek Hill, KC | 592 |
| 4. Ja'Marr Chase, CIN | 553 |
| 5. Deebo Samuel, SF | 548 |

► Adams' 46 receptions for 668 yards (14.5 avg.) this season are among the best in the first six games of the season in team history:

| | eptions In | |
|---------------------------|------------|--|
| Player First | Six Games | |
| 1. Davante Adams, 2018 | 47 | |
| 2. Davante Adams, 2021 | 46 | |
| 3t. Jordy Nelson, 2014 | 43 | |
| 3t. Sterling Sharpe, 1993 | 43 | |

| | Receiving Yards In |
|---------------------|--------------------|
| Player | First Six Games |
| 1. Don Hutson, 1942 | 819 |
| 2. Don Hutson, 1945 | 675 |
| 3. Davante Adams | s, 2021 668 |

- ▶ Adams (576/63) is one start away from the 100th for his career. Dating back to 1970, Adams is **one of three players** with 575-plus catches and 60-plus TD receptions in their first 100 starts (Marvin Harrison, 598/70; Antonio Brown, 716/68).
- ► Adams (592) is four receptions shy of passing WR Sterling Sharpe (595) for the second most in team history (WR Donald Driver, 743).
- Adams is two TD receptions shy of passing Sharpe (65) for No. 3 in franchise history (Jordy Nelson, 69 / Don Hutson, 99).
- RB Aaron Jones totaled 76 yards on 13 rushes (5.8 avg.) and hauled in four passes for 34 yards (8.5 avg.), including a 12-yard TD.
- Dating back to 1950, Jones is the first Green Bay running back with four receiving TDs in the first six games of the season.
- ► Jones is **tied for No. 1 in the NFL among running backs** in receiving TDs (four) this season (Cordarrelle Patterson).
- ▶ DL Kenny Clark recorded two sacks in the matter of three plays in the fourth quarter, becoming the first Packers defensive lineman with two fourth-quarter sacks since Aaron Kampman vs. Washington on Oct. 14, 2007.
- ► LB **De'Vondre Campbell** led the Packers with six tackles (four solo).
- Campbell ranks No. 8 in the NFL in total tackles (54) this season and No. 9 in the league in solo tackles (34).

THE DOPE SHEET (1977)

HOME SWEET HOME

Green Bay has a long tradition of playing well at Lambeau Field, and it has continued under Head Coach Matt

- ► Green Bay is **one of five NFL teams** to be undefeated at home this season (2-0).
- ▶ In 2020, the Packers tied for the best home record in the NFL (7-1..875).
- Green Bay has allowed 17 or fewer points in each of the last five regular-season home games. Dating back to 1970, that is tied for the longest streak by the Packers (1985, 1994-95, 2007).
- ► Since 2019, the Packers are 15-2 at home during the regular season, an .889 winning percentage that ranks No. 1 in the NFL over that span:

| Team Record | l At Home (2019-21) | Pct. |
|-----------------|---------------------|------|
| 1. Green Bay | 16-2 | .889 |
| 2t. Baltimore | 15-4 | .789 |
| 2t. New Orleans | 13-5 | .722 |
| 4. Pittsburgh | 14-6 | .700 |

- Green Bay has 242 victories at Lambeau Field during the regular season, the most home wins by any franchise at one stadium in NFL history.
- ► Green Bay has won 18 of the last 21 games it has played against an AFC team at Lambeau Field (2011-21).
- ► The Packers have won nine straight home openers (2013-21), further extending the longest streak in team history. Since 2007, the Packers are 14-1 in their first game of the season at Lambeau Field.
- ▶ Green Bay ranks No. 5 in the NFL this season in points per game scored at home (31.0).
- Green Bay ranks in the top five in the NFL in points per game scored and point differential at home since 2019:

| _ | Points Per Game Scored |
|-------------------------------|------------------------|
| <u>Team</u> | At Home (Since 2019) |
| Dallas | 32.4 |
| Baltimore | 30.2 |
| New Orleans | 29.9 |
| 4. Tampa Bay | 29.1 |
| 5. Green Bay | 28.9 |

| | Point Differential | |
|-------------------------------|----------------------|--|
| <u>Team</u> | At Home (Since 2019) | |
| Baltimore | plus-214 | |
| 2. Green Bay | plus-174 | |
| 3. Buffalo | plus-131 | |
| 4. New Orleans | plus-128 | |

- The Packers have given up 30 sacks at home since 2019, No. 4 in the league over that span.
- ► Green Bay has finished with a record of .500 or better at home in each of the last 14 seasons (2007-20):

| <u>Season</u> | Home Record |
|---------------|-------------|
| 2021 | 2-0 |
| 2020 | 7-1 |
| 2019 | 7-1 |
| 2018 | 5-2-1 |
| 2017 | 4-4 |
| 2016 | 6-2 |
| 2015 | 5-3 |
| 2014 | 8-0 |
| 2013 | 4-3-1 |
| 2012 | 7-1 |
| 2011 | 8-0 |
| 2010 | 7-1 |
| 2009 | 6-2 |
| 2008 | 4-4 |
| 2007 | 7-1 |

- ➤ Since 2007, Green Bay (87-25-2, .772) ranks No. 2 in the NFL at home during the regular season (New England, 95-21, .819).
- QB Aaron Rodgers recorded a passer rating of 145.6 in the home opener against Detroit, marking the second-highest passer rating (min. 15 pass att.) in a home game by an NFL quarterback this season (LAR Matthew Stafford, 156.1, Week 1 vs. Chicago).
- ➤ Rodgers led the NFL in passer rating (122.4) at home last season (min. 50 pass att.) and ranks **No. 4 in the league** so far this season:

| Player | Passer Rating At Home (2021) |
|-----------------------|---------------------------------|
| 1. Jameis Winston, NO | 138.0 |
| 2. Dak Prescott, DAL | 133.8 |
| 3. Tom Brady, TB | 123.7 |
| 4. Aaron Rodgers, GB | 122.7 |

- ▶ Rodgers has started 96 home games during the regular season for Green Bay, with the Packers holding a 77-18-1 record in those contests. He has completed 2,155 of 3,250 passes (66.3 pct.) for 25,928 yards (270.1 per game), 224 touchdowns, 37 interceptions and a passer rating of 108.8.
- Rodgers ranks No. 1 in the NFL since 1950 in passer rating at home as a starter (min. 500 pass att.), according to Stats Pass:

| Player A | Passer Rating At Home (Since 1950) |
|------------------------|---------------------------------------|
| 1. Aaron Rodgers, G | B 108.8 |
| 2. Deshaun Watson, HO | U 106.8 |
| 3. Russell Wilson, SEA | 105.1 |
| 4. Drew Brees, SD/NO | 103.8 |
| 5. Dak Prescott, DAL | 103.7 |

- ▶ In his last 10 regular-season home starts, Rodgers has completed 225 of 318 passes (70.8 percent) for 2,566 yards and 29 TDs with two INTs (122.4 rating). He has thrown multiple TD passes in nine of those 10 games and posted a 100-plus rating in eight of those 10 and a 90-plus rating in all 10.
- Dating back to 2019, Green Bay is tied for the most games allowing 17 or fewer points at home in the NFL (11)
- When Rodgers has started at QB, the Packers are 47-1 (.979) at Lambeau Field when allowing 17 or fewer points. The lone loss was a 17-13 defeat to Chicago on Nov. 26. 2015.
- ▶ In his last 10 regular-season games at Lambeau Field (2019-21), WR Davante Adams has 11 TD catches.
- ▶ RB Aaron Jones has played in 28 home games in his career and has scored 29 touchdowns (23 rushing and six receiving), including a four-TD game in Week 2 to tie the single-game Lambeau Field record (last by Panthers RB DeAngelo Williams in 2008).
- ▶ Jones ranks in the top three in the NFL in both rushing TDs and total TDs at home since 2017 (Stats Pass):

| | Rushing TDs |
|--------------------------|-----------------|
| Player At Ho | me (Since 2017) |
| 1t. Todd Gurley, LAR/ATL | 24 |
| 1t. Derrick Henry, TEN | 24 |
| 3. Aaron Jones, GB | 23 |

| | Total TDs |
|-----------------------------|------------------|
| Diever At U | |
| | ome (Since 2017) |
| 1. Alvin Kamara, NO | 32 |
| 2. Aaron Jones, GB | 29 |
| 3. Todd Gurley, LAR/ATL | 27 |
| 4. Christian McCaffrey, CAI | R 26 |



THE DOPE ON THIS WEEK'S OPPONENT:

00

Packers vs. Washington: Regular season, all-time: 19-15-1 All-time, Postseason: 2-1

All-time, in Green Bay: 8-2-1 Streaks: The Packers have won five straight

Streaks: The Packers have won five straight meetings at Lambeau Field.

Last meeting, regular season: Dec. 8, 2019, Lambeau Field, Packers won, 20-15

COACHES CAPSULES

Matt LaFleur: 31-7-0, .816; (2-2 postseason); 3rd NFL season

Ron Rivera: 85-76-1, .528 (3-5 postseason); 12th

NFL season

Head to Head: LaFleur 1-0 vs. Rivera

vs. Opponent: LaFleur 1-0 vs. Washington; Rivera 2-3 vs. Packers (as coach of Carolina Panthers)

MATT LaFLEUR...In his third season as the Packers' 15th head coach.

- ▶ In his 13th season in the NFL, having previously served as an offensive coordinator for two seasons (Los Angeles Rams, 2017; Tennessee Titans, 2018), a quarterbacks coach for six seasons (Washington Football Team, 2010-13; Atlanta Falcons, 2015-16), and an offensive assistant for two seasons (Houston Texans, 2008-09).
- ▶ In his first two seasons leading the Packers, has authored one of the greatest starts to a head-coaching career in NFL history. For the second consecutive season in 2020, led Green Bay to a 13-3 record and captured the NFC North crown while also earning the No. 1 seed in the NFC for the first time since 2011. It was just the second time in team history that the Packers had won 13-plus games in back-to- back seasons (13-3 in 1996 and 1997)
- According to the Elias Sports Bureau, was the sixth head coach since 1970 to lead his team to the conference championship game in both of his first two seasons as a head coach, joining Jim Harbaugh (2011-12), Rex Ryan (2009-10), Barry Switzer (1994-95), George Seifert (1989-90) and Don McCafferty (1970-71).

Became just the second NFL head coach since the league went to a divisional format in 1967 to win 13-plus games and a division title in both of his first two seasons, joining Seifert (1989-90).

▶ In his first season leading the Packers in 2019, became the first coach in club history to lead the team to the playoffs in his debut season. Also led the largest one-year win improvement in team history (plus-seven wins).

RON RIVERA...In his 25th season coaching in the NFL and his second as Washington's head coach in 2021.

In his first season, led Washington to an NFC East title with a 7-9 record all while being diagnosed with cancer and undergoing treatment for it during the season.

▶ Prior to Washington, served as the head coach of the Carolina Panthers for nine seasons (2011-19), where he led the team to three straight divisional titles (2013-15) and an appearance in Super Bowl 50. Was also recognized twice as the NFL Coach of the Year by the Associated Press in 2013 and in 2015.

THE PACKERS-WASHINGTON SERIES

► The Packers first met the Washington Football Team (then Boston Braves) in 1932, five days after Franklin D. Roosevelt won his first presidential election. The Packers won, 21-0.

- ▶ The clubs met memorably in the 1936 NFL championship game. That year, team owner George Preston Marshall, upset with his fans' lack of support, was moving his team to Washington and didn't want to host the championship in Boston. The NFL moved the game to New York's Polo Grounds, where Green Bay claimed its fourth world championship, 21-6.
- ► The teams played in what was then the highest-scoring game in Monday Night Football history on Oct. 17, 1983, at Lambeau Field, a contest that featured 11 TDs and six FGs in the 48-47 Green Bay win.

LAST MEETING, REGULAR SEASON

Dec. 8, 2019, Lambeau Field, Packers won, 20-15

- ▶ RB Aaron Jones rushed for 134 yards and a TD on 16 carries, the fifth-most rushing yards of his career to lead the Packers over Washington.
- QB Aaron Rodgers added 195 passing yards on 18 -of-28 passing with a 12-yard TD pass to TE Robert Tonyan.

NOTABLE CONNECTIONS

Packers president & CEO Mark Murphy played eight seasons (1977-84) with the Washington Football Team, serving as co-captain from 1980-84, playing on the Super Bowl XVII championship team and earning All-Pro and Pro Bowl honors in 1983...Green Bay executive vice president/director of football operations Russ Ball spent the 2001 season as director of football administration for Washington...Packers head coach Matt LaFleur (2010-13) served as the Washington quarterbacks coach...Packers inside linebackers coach Kirk Olivadotti (2000-10; 2014-18) spent time on the Washington coaching staff in several roles... Packers defensive coordinator Joe Barry served in the same role for Washington from 2015-16...Packers defensive backs/passing game coordinator Jerry Gray spent four seasons (2006-09) as the secondary coach for the Washington Football Team...Packers DL Preston Smith played four seasons for the Washington Football Team (2015-18)...Washington senior offensive assistant Jim Hostler spent one season (2018) with Green Bay as the passing game coordinator... Gray coached defensive backs for the Minnesota Vikings (2014-19), where he coached on the same staff with Washington offensive coordinator Scott Turner, who was Minnesota's quarterbacks coach (2014-16)...Washington linebackers coach Steve Russ is from Stetsonville, Wis. ... Washington assistant defensive backs/nickel coach Brent Vieselmeyer is from Wauwatosa, Wis. ... Washington special teams coordinator Nate Kaczor was the assistant special teams coordinator in Jacksonville when Packers TE Marcedes Lewis was on the team (2008-11)...Packers chief of staff Darryl Franklin spent seven seasons in Washington's player personnel department (2012-18)...Packers S Adrian Amos played for the Chicago Bears from 2015-18, where he was teammates with Washington T Charles Leno Jr. (2014-20)...Packers T Dennis Kelly played for the Tennessee Titans (2016-20), where he was teammates with Washington WR Adam Humphries (2019-20)....Washington practice squad G Beau Benzschawel is from Grafton, Wis., and played at the University of Wisconsin...Packers with connections to the Washington D.C. area include: S Adrian Amos (Baltimore), LB Oren Burks (Lorton, Va.), S Darnell Savage (Salisbury, Md., University of Maryland).

THE DOPE SHEET (YA

| | _ | | son Rank Defense |
|--------------------------|-------|----|---------------------|
| at New Orleans Saints | (3-2) | 28 | 15 |
| Detroit Lions | (0-6) | 27 | 25 |
| at San Francisco 49ers | (2-3) | 14 | 6 |
| at Minnesota Vikings | (3-3) | 5 | 16 |
| Pittsburgh Steelers | (3-3) | 25 | 12 |
| Cincinnati Bengals | (4-2) | 21 | 8 |
| Chicago Bears | (3-3) | 32 | 7 |
| Washington Football Team | (2-4) | 24 | 31 |
| at Arizona Cardinals | (6-0) | 7 | 10 |
| at Kansas City Chiefs | (3-3) | 2 | 28 |
| Los Angeles Rams | (5-1) | 8 | 21 |
| at Baltimore Ravens | (5-1) | 4 | 18 |
| Cleveland Browns | (3-3) | 9 | 2 |

A LOOK AT THE SCHEDULE

The Green Bay Packers' 2021 NFL schedule features 17 regular-season games and three preseason games. It is highlighted by five prime-time contests (subject to flexible scheduling) on the original schedule for the eighth straight year (2014-21).

- ► Entering 2021, Green Bay had the fourth-highest strength of schedule (.542, 147-124-1) and leads the league with the most games (10) against 2020 playoff teams. The Packers face 10 teams who had a .500-or-better record in 2020, tied for the third most in the league.
- ► The Packers opened the season at the New Orleans Saints, marking the third straight year and the seventh time in the last nine seasons that Green Bay had started the season on the road.
- Week 2 brought a division opponent at home for the fourth consecutive season, and for the second straight year it was the Detroit Lions. The game was on Monday Night Football and was the first of three home primetime games against division opponents.
- ► The Packers went back on the road in Week 3 as they traveled to face the San Francisco 49ers on a Sunday night, marking the fourth consecutive season Green Bay faced the 49ers in a prime-time contest and the third consecutive year on the road.

- Over the next two weeks, Green Bay will play the first of two back-to-backs against the AFC North. The Packers welcomed the Pittsburgh Steelers to Lambeau Field in Week 4 and will traveled to Cincinnati to take on the Bengals in Week 5. The Cincinnati game was the first of four road contests in five weeks for the Packers.
- ► Week 6 brought a return to division play as Green Bay went to Chicago to face the Bears.
- ► The Packers then return to Lambeau for a Week 7 contest against the Washington Football Team before back-to-back road trips.
- ► The Packers will visit the Arizona Cardinals on a Thursday night in Week 8 to finish an October slate that will see them play five games for the first time since 2010, and then a trip to Kansas City to play the Chiefs in Week 9.
- ▶ Green Bay plays six of its final eight regular-season games against the NFC, starting with the Seattle Seahawks in Week 10 at home.
- ► After a trip to play the Minnesota Vikings in Week 11, Green Bay finishes the regular season with four of its last six games at home for the second straight year and the fourth time since 1940 (1969, 1977).
- ▶ Green Bay hosts the Los Angeles Rams before a Week 13 bye, marking the seventh straight season the Packers will play at home heading into their bye week. It is the latest bye ever for Green Bay, and it is the fourth time since 1990 that the Packers have had a bye in Week 10 or later (Week 11 in 2019, Week 10 in 2012 and 2010). It will be the first time since 2017 that Green Bay plays at home heading into the bye and coming out of the bye.
- ► The matchup versus Chicago on a Sunday night in Week 14 marks the 16th consecutive regular season that the Packers and Bears have squared off in a prime-time game.
- ▶ In Weeks 15-16, Green Bay will finish off its slate against the AFC North with a trip to face the Baltimore Ravens and then a home game on Christmas Day against the Cleveland Browns. It is just the third time the Packers will play on Christmas, having hosted the Bears in 2005 and 2011.
- Green Bay will end the regular season with back-to-back NFC North games for the fourth time in the last six seasons.
- ► The Packers' last regular-season home game is slated for a Sunday night versus the Vikings in Week 17.
- ► For the fourth time in the last six years, Green Bay will end the regular season in Detroit. The game at the Lions is scheduled for Sunday, but the league schedule does not list Saturday games or a Sunday night game in Week 18, and three games with playoff implications will be moved to those time slots no later than six days prior to January 9.

THE DOPE SHEET (1941)

BRIAN GUTEKUNST INTERVIEWS

▶ One-on-one interviews with Gutekunst should be arranged through Jason Wahlers (920-569-7210).

MATT LaFLEUR PRESS CONFERENCES

- During the regular season, LaFleur generally will be available in-person to a limited number of media and via Zoom on Monday, Wednesday, Thursday, Friday and after names.
- ► One-on-one interviews with LaFleur should be arranged through Jason Wahlers (920-569-7210).

PLAYER INTERVIEWS

- During the regular season, players will be availble in-person to a limited number of media and via Zoom generally on Monday, Wednesday, Thursday, Friday and following games.
- All interviews with players on the practice squad or injured reserve need to be requested and approved through the communications department.
- At the conclusion of all games, players will be made available via following the NFL's standard "cooling-off" period.
- Any requests to interview players other than on the aforementioned days should be directed to a member of the Packers' communications department.

ASSISTANT COACH AVAILABILITY

- Coordinators Nathaniel Hackett (offense), Joe Barry (defense) and Maurice Drayton (special teams) – will continue to serve as primary spokesmen in their respective areas.
- During the regular season, coordinators will be available in-person to a limited number of media and via Zoom once a week. Position coaches generally will be available in-person and via Zoom every week with offensive and defensive assistant alternating weeks. Specific availability will be included in our weekly advisory.
- ► Fóllowing games, LaFleur will be the only coach available to the media.
- Position coaches are available for questions on specific players and their position group only. Broader interview topics need to be directed to the respective coordinators.
- No assistant coach should be contacted directly by telephone (at his desk, home or on his cell phone), or by email. All interviews must be arranged through the communications department.
- Sarah Quick (920-569-7213) serves as the primary contact for assistant coaches. In her absence, feel free to contact another member of the communications staff.

PRACTICE ACCESS, PHOTOGRAPHY AND SOCIAL-MEDIA GUIDELINES

- During the regular season, practices will be open to 2M and 3-OA media who regularly cover the team for designated periods during the beginning of each session, similar to previous seasons. Also as in prior years, photo/video opportunities will be limited to the beginning portions of practice.
- ► The team reserves the right to limit photography/video to certain periods for competitive reasons. This restriction applies to both training-camp and regular-season practices
- During practice periods in which B-roll and still photography are NOT permitted, the media may not utilize camera phones, either. The communications staff will alert the media of the permissible "shooting" periods before and during each practice.
- Video of practice or Zoom press conferences by an individual or media outlet can be posted on social-media sites in compliance with the NFL online-content policy.
- ► No live-streaming or live broadcast of practice or Zoom

- press conferences is permitted by an individual or media outlet at any time on any platform.
- NO entries about specific schemes, personnel groupings or anything that might be related in any way to game planning. If you have ANY questions about this, please ask a member of the Packers' communications staff before posting.
- NO entries regarding "football communications," including specific exchanges between coaches and players that might be overheard. Acknowledgement that the conversation occurred is acceptable, but we ask that the details of the conversation be withheld.
- NO detailed speculation as to the potential nature or severity of an injury until LaFleur has addressed it following practice. Once again, acknowledging that an injury occurred and providing general details (i.e., "right leg ..." or "left wrist ...") is permitted, but anything beyond that would be purely speculative and possibly inaccurate.
- ▶ Photographers (video and still) are asked to avoid filming, photographing, printing and/or airing any shots of any injury situation, while the injury occurs, while trainers attend to/treat the injured player, and while the player is leaving the field, either on his own or with aid. This includes minor injuries. The team will allow shots of players after they've been treated. For instance, cameras are allowed to shoot a player on the sideline with ice on his knee, after trainers have left. However, cameras are not allowed to film a player on crutches, either on the field or in the locker room. If outlets choose not to respect this policy or any other policy the team will have no choice but to consider limiting access to the field and/or locker room.

ONLINE-CONTENT POLICY

 Accredited Organizations may supplement its traditional media distribution platform (e.g., newspaper, television, radio) with other new media distribution platforms that it controls (e.g., websites, official social media accounts, applications, podcasts), provided that, with respect to such new media distribution platforms: (i) any use of film or video or digital still images is limited to a reasonable amount or number (as applicable), and used only to illustrate or support news and editorial coverage of the Game or Event (as opposed to use in connection with or on commercial products (e.g., apparel, posters, commemorative programs, or other types of souvenir or other merchandise, or sponsored content) purposes; (ii) any use of film or video or digital still images is not used to create Simulated Video of game action; (iii) no video of game action is used (except that, if the Accredited Organization is a television broadcaster, Game or Event highlights may be shown as part of a single, non-archived, online "simulcast" of any regularly scheduled television news programming the Accredited Organization may broadcast, provided it adheres to the limits on such broadcasts set forth below); and (iv) use of non-game audio and video content obtained as a result of credentialed card access (e.g., press conferences, training camp, practice and/or interviews at NFL venues or events): (1) must be limited to 90 seconds maximum per day (180 seconds maximum -- 90 seconds per Member Club -- in two-Member Club markets), (2) may not be posted or streamed "live" or in real time in any form or medium and may not be archived (i.e., made available for on-demand public access for more than 24 hours after posting, etc.), (3) may appear only in an editorial context (i.e., no sponsorship, merchandising or advertising integrated with or around the content, including digital advertising, etc.), and (4) must be accompanied by links back to NFL.com and to the applicable Member Club's web site.

INJURY INFORMATION

All injury information will be issued by Head Coach Matt LaFleur. Please do not address injury questions to another coach or staff member.

CFLL PHONES

► The team does not tolerate cell-phone distractions at practice. Please set all phones to off or vibrate. Phone conversations are strongly discouraged, but if necessary, should be conducted well away from the field.

POOL REPORTER

►As assigned by the Professional Football Writers of America (PFWA), the Green Bay pool reporter for the 2021 season is Rob Demovsky of ESPN.com. Pete Dougherty of the *Green Bay Press-Gazette* is the alternate.

MISCELLANFOUS

- All items brought to practice (cameras, bags, tripods, equipment, etc.) should be stored against the wall, away from the field, for safety reasons.
- Food is not allowed during practice.
- Any equipment not stored should be held at all times; when avoiding oncoming action, it is important that anything in your possession moves as you move.
- ► No players or coaches may be actively engaged in conversation or interviewed while practice is in progress.

CREDENTIALS

▶ All credential requests may be requested through Sarah Quick, assistant director of communications, via email: quicks@packers.com. Credentials will not be mailed, unless the requesting outlet provides a Federal Express or UPS number, and if scheduled in advance, should be picked up in person at the Packers' corporate offices, located in the Lambeau Field Atrium. Credentials not obtained prior to gameday will be left at Media Will Call on the south side of the stadium near the South Gate. Media Will Call opens three hours prior to kickoff.

PHOTO CREDENTIALS

▶ Photo credentials will not be issued to freelance photographers unless on a specific assignment from an accredited organization. Credentials are not provided to "grips" due to space limitations.

GAME-CREDENTIAL DEADLINES

- ► Following are credential application deadlines for the Packers' regular-season games. All written requests should be directed to Sarah Quick via email at quicks@ packers.com.
- ▶ vs. Washington Wednesday, Oct. 20, by 5 p.m.
- ▶ at Arizona Wednesday, Oct. 20, by 10 a.m.
- ► at Kansas City Monday, Nov. 1, by 10 a.m.
- ▶ vs. Seattle Wednesday, Nov. 10, by 5 p.m.
- ▶ at Minnesota Monday, Nov. 15, by 10 a.m.
- ▶ vs. L.A. Rams Wednesday, Nov. 24, by 5 p.m.
- ▶ vs. Chicago Wednesday, Dec. 8, by 5 p.m.
- ▶ at Baltimore Monday, Dec. 13, by 10 a.m.
- ▶ vs. Cleveland Tuesday, Dec. 21, by noon
- ▶ vs. Minnesota Wednesday, Dec. 29, by 5 p.m.
- ▶ at Detroit Monday, Jan. 3, by 10 a.m.

PACKERS IN WEEKLY 2021 TEAM RANKINGS

| A 64 | | NFL | . Offei | ıse | NFI | _ Defe | Defense | | |
|-------|----------|-----|---------|-----|-----|--------|---------|--|--|
| After | | T | | | T | | | | |
| | Opp. | | | | | | | | |
| 1 | @NO (Jax | , | 32 | 26 | 9t | 30 | 3 | | |
| 2 | DET | 29 | 28 | 27 | 10 | 29 | 7 | | |
| 3 | @SF | 26 | 30 | 22 | 9 | 16 | 9 | | |
| 4 | PIT | 25 | 24 | 24 | 6 | 12 | 8 | | |
| 5 | @CIN | 22 | 21 | 16t | 6 | 11 | 10 | | |
| 6 | @CHI | 23 | 17t | 21 | 5 | 13 | 4 | | |
| GB in | | 5 | 8 | 9 | 9 | 13t | 7 | | |
| GB in | | 18 | 15 | 17 | 18 | 23 | 14 | | |
| GB in | | 12 | 22 | 9 | 18 | 22 | 12 | | |
| GB in | | 26 | 17 | 25 | 22 | 17 | 23 | | |
| GB in | | 8 | 20 | 7 | 22 | 8 | 31 | | |
| GB in | | 23 | 12 | 25t | 15 | 21 | 6 | | |
| GB in | | 6 | 11 | 8 | 15 | 23 | 10 | | |
| GB in | | 3 | 7 | 6 | 25 | 25 | 24 | | |
| GB in | | 13 | 20 | 9 | 11 | 17 | 11 | | |
| GB in | | 3 | 27 | 3 | 32 | 14 | 32 | | |
| GB in | | 9 | 24 | 5 | 5 | 18 | 5 | | |
| GB in | | 6 | 14 | 7 | 2 | 1 | 5 | | |
| GB in | | 8 | 17 | 8 | 20 | 26 | 12 | | |
| GB in | | 2 | 21 | 2 | 11 | 14 | 12 | | |
| GB in | | 9 | 23 | 8 | 12 | 13 | 17 | | |
| GB in | | 18 | 30 | 7 | 7 | 23 | 1 | | |
| GB in | | 3 | 10 | 3 | 25 | 14 | 25 | | |
| GB in | | 4 | 3 | 16 | 17 | 10 | 23 | | |
| GB in | 2002 | 12 | 12 | 10 | 12 | 21 | 3 | | |
| GB in | 2001 | 6 | 21 | 3 | 12 | 16 | 15 | | |
| GB in | 2000 | 15 | 23 | 8 | 15 | 8 | 19 | | |
| GB in | 1999 | 9 | 21 | 7 | 19 | 22 | 18 | | |
| GB in | 1998 | 5 | 25 | 3 | 4 | 4 | 10 | | |
| GB in | 1997 | 4 | 12 | 3 | 7 | 20 | 8 | | |
| GB in | 1996 | 5 | 11 | 5 | 1 | 4 | 1 | | |
| GB in | 1995 | 7 | 26 | 3 | 14 | 7 | 21 | | |
| GB in | 1994 | 9 | 19 | 9 | 6 | 3 | 15 | | |
| GB in | 1993 | 19 | 22 | 18 | 2 | 8 | 7 | | |
| GB in | 1992 | 15 | 21 | 9 | 23 | 16 | 23 | | |
| | | | | | | | | | |

THE DOPE SHEET (YA)

CONSECUTIVE-SELLOUT STREAK

Due to health and safety concerns, the Packers made the decision to first not have fans at home games and then to sell a limited number tickets to a few home games in 2020 due to the pandemic, which put a pause to the franchise's sellout streak. The Packers are happy to welcome back full crowds this season and after Week 4 against Pittsburgh, the sellout streak moved to 352 regular-season games (not including replacement games).

- The league's longest-tenured stadium, Lambeau Field is hosting its 65th season of football in 2021. For the victory over Seattle in the Divisional round of the 2019 playoffs, 78,998 Packers fans filled Lambeau Field for the second-highest paid attendance in stadium history (79,704 in the Divisional round of the 2014 playoffs versus Dallas).
- ► Across American professional sports, only Boston's Fenway Park (1912) and Chicago's Wrigley Field (1914) have longer tenures.

BREAKING DOWN THE ROSTER

The Packers enter Week 7 with a 52-man roster that is composed of 23 offensive players, 26 defensive players and three specialists.

- Of the 52 players on Green Bay's roster, 30 of them (57.7 percent) were draft picks of the Packers. Green Bay has seven players that were drafted in the first round, including six that were selected by the Packers.
- ► Green Bay has 10 players on the roster that began their careers as undrafted free agents.
- 40.3 percent of the players (21 of 52) on Green Bay's roster entered the league as a sixth-round or seventhround pick or as an undrafted player.
- ▶ Of the 52 players on the roster, 46 of them (88.5 percent) are 28 years old or younger (as of Oct 19) and 24 players (46.1 percent) are 24 years old or younger.
- ▶ Of the 52 players on the roster, 10 of them (19.2 percent) played collegiately outside of the "Power Five" conferences (ACC, Big 10, Big 12, Pac-12 and SEC).
- ► Over 28 percent of the players (15 of 52, 28.8 percent) attended high school in either California (9 players) or Texas (6 players). In total, Green Bay's roster is composed of players from 24 different states and two different countries (United States and Canada).

GREEN BAY'S ROSTER ...

BY AGE (as of Oct. 19)

 21-24
 22 players

 25-28
 24 players

 29-32
 3 players

 33-plus
 3 players

BY EXPERIENCE

R-1 11 players 2-3 17 players 4-5 12 players 6-9 8 players 10-plus 4 players

BY DRAFT ROUND

 1st
 7 players

 2nd/3rd
 16 players

 4th/5th
 9 players

 6th/7th
 10 players

 Undrafted
 10 players

BY COLLEGIATE CONFERENCE

SEC 10 players Bia Ten 10 players ACC 8 players Pac-12 6 players Mountain West 4 players 5 players Ria 12 NCAA Division I FCS 3 players Conference USA 2 players Division I FBS Independent 2 players American 1 player Sun Belt 1 player

PRONUNCIATION GUIDE

PLAYERS

| Jaire Alexander | ji-air |
|-----------------------|-------------------------|
| Adrian Amos | AY-miss |
| David Bakhtiari | bock-tee-R-ee |
| Corey Bojorquez | buh-HOR-kez |
| De'Vondre Campbell | duh-VONN-dray |
| Josiah Deguara | duh-gwa-rah |
| Kabion Ento | kay-be-on N-toe |
| Tipa Galeai | tee-puh nah-lee-eye |
| Elgton Jenkins | EL-ton |
| Bronson Kaufusi | cow-FOO-see |
| Kingsley Keke | kee-kee |
| Allen Lazard | luh-ZARD |
| Yosh Nijman | rhymes with Josh NY-man |
| Jaylon Smith | JAY-lin |
| Za'Darius Smith | zuh-DAIR-ee-us |
| Equanimeous St. Brown | eck-wah-nihm-ee-ous |
| Chandon Sullivan | CHAN dia |

| Robert Tonyan | TUN-yin |
|--------------------------|----------|
| Marquez Valdes-Scantling | mar-KWEZ |
| Juwann Winfree | iuh-WANN |

COACHES/FRONT OFFICE

| COACHES/I NONI OFFICE | |
|-----------------------|-------------------|
| Wendel Davis | WEN-del |
| Ryan Downard | DOWN-erd |
| Brian Gutekunst | GOO-tuh-kunst |
| Matt LaFleur | la-flew-er |
| Mark Lovat | luh-VOTT |
| Ryan Mahaffey | muh-haff-ee |
| Ruvell Martin | ROO-vell |
| Kirk Olivadotti | ah-luh-vuh-DOT-ee |
| Justin Outten | OW-ten |
| Adam Stenavich | STEN-uh-vitch |
| Rayna Stewart | ruh-NAY |

ROSTER/ALPHABETICAL

| NO. | NAME | POS | | WT | DOB | EXP | COLLEGE | HOMETOWN | HOW ACQ |
|----------|---------------------------|------|------|-----|------------|--------|--------------------------|-----------------------|-----------------|
| 17 | Adams, Davante | WR | 6-1 | | 12/24/1992 | 8 | Fresno State | Palo Alto, Calif. | D2-14 |
| 31 | Amos, Adrian | S | | 214 | 4/29/1993 | 7 | Penn State | Baltimore, Md. | UFA (Chi.)-19 |
| 51 | Barnes, Krys | LB | | 229 | 4/2/1998 | 2 | UCLA | Bakersfield, Calif. | FA-20 |
| 41 | Black, Henry | S | | 204 | 1/3/1997 | 2 | Baylor | Shreveport, La. | FA-20 |
| 7 | Bojorquez, Corey | P | | 217 | 9/13/1996 | 4 | New Mexico | Lakewood, Calif. | T-21 (via LAR) |
| 43 | Bradley, Hunter | LS | | 241 | 5/21/1994 | 4 | Mississippi State | Collierville, Tenn. | D7b-18 |
| 42 | Burks, Oren | LB | | 233 | 3/21/1995 | 4 | Vanderbilt | Lorton, Va. | D3-18 |
| 59 | Campbell, De'Vondre | LB | | 232 | 7/1/1993 | 6 | Minnesota | Fort Myers, Fla. | UFA-21 |
| 97 | Clark, Kenny | | 6-3 | | 10/4/1995 | 6 | UCLA | Rialto, Calif. | D1-16 |
| 18 | Cobb, Randall | | 5-10 | | 8/22/1990 | 11 | Kentucky | Alcoa, Tenn. | T-21 (via HOU) |
| 2 | Crosby, Mason | K | | 207 | 9/3/1984 | 15 | Colorado | Georgetown, Texas | D6c-07 |
| 84 | Davis, Tyler | TE | 6-4 | | 4/2/1997 | 2 | Georgia Tech | North Bellmore, N.Y. | FA-21 (PS-IND.) |
| 81 | Deguara, Josiah | | 6-2 | | 2/14/1997 | 2 | Cincinnati | Folsom, Calif. | D3-20 |
| 28 | Dillon, AJ | | 6-0 | | 5/2/1998 | 2 | Boston College | Groton, Mass. | D2-20 |
| 29 | Douglas, Rasul | | 6-2 | | 8/29/1994 | 5 | West Virginia | East Orange, N.J. | FA-21 (PS-ARI.) |
| 53 | Garvin, Jonathan | | 6-4 | | 7/28/1999 | 2 | Miami | Lake Worth, Fla. | D7b-20 |
| 52 | Gary, Rashan | | 6-5 | | 12/3/1997 | 3 | Michigan | Paramus, N.J. | D1a-19 |
| 54 | Hamilton, La'Darius | | 6-2 | | 1/18/1998 | 1 | North Texas | Corrigan, Texas. | FA-21 (PS-TB.) |
| 67 | Hanson, Jake | С | | 296 | 4/29/1997 | 1 | Oregon | Eureka, Calif. | D6b-20 |
| 90 | Heflin, Jack | | 6-3 | | 3/8/1998 | R | Iowa | Prophetstown, III. | FA-21 |
| 32 | Hill, Kylin | | 5-10 | | 8/18/1998 | R | Mississippi State | Columbus, Miss. | D7-21 |
| 22 | Jean-Charles, Shemar | CB | 5-10 | 184 | 6/20/1998 | R | Appalachian State | Miramar, Fla. | D5b-21 |
| 74 | Jenkins, Elgton | G | 6-5 | 311 | 12/26/1995 | 3 | Mississippi State | Clarksdale, Miss. | D2-19 |
| 33 | Jones, Aaron | RB | 5-9 | 208 | 12/2/1994 | 5 | Texas-El Paso | El Paso, Texas | D5b-17 |
| 96 | Keke, Kingsley | DL | 6-3 | 288 | 9/26/1996 | 3 | Texas A&M | Richmond, Texas | D5-19 |
| 79 | Kelly, Dennis | Т | 6-8 | 321 | 1/16/1990 | 10 | Purdue | Chicago Heights, III. | FA-21 |
| 20 | King, Kevin | | 6-3 | | 5/5/1995 | 5 | Washington | Oakland, Calif. | D2a-17 |
| 95 | Lancaster, Tyler | DL | | 313 | 11/4/1994 | 4 | Northwestern | Plainfield, III. | FA-18 |
| 13 | Lazard, Allen | | | 227 | | 3 | Iowa State | Urbandale, Iowa | FA-18 (PS-Jax.) |
| 89 | Lewis, Marcedes | TE | | 267 | 5/19/1984 | 16 | UCLA | Long Beach, Calif. | FA-18 |
| 10 | Love, Jordan | | 6-4 | | 11/2/1998 | 2 | Utah State | Bakersfield, Calif. | D1-20 |
| 94 | Lowry, Dean | | 6-6 | | 6/9/1994 | 6 | Northwestern | Rockford, III. | D4b-16 |
| 58 | McDuffie. Isaiah | | 6-1 | | 7/21/1999 | Ř | Boston College | Buffalo, N.Y. | D6b-21 |
| 71 | Myers, Josh | | 6-5 | | 7/16/1998 | R | Ohio State | Miamisburg, Ohio | D2-21 |
| 70 | Newman, Royce | | 6-5 | | 8/17/1997 | R | Mississippi | Nashville, III. | D4-21 |
| 73 | Nijman, Yosh | T | | 314 | 1/2/1996 | 2 | Virginia Tech | Maplewood, N.J. | FA-19 |
| 62 | Patrick, Lucas | Ġ | | 313 | 7/30/1993 | 5 | Duke | Brentwood, Tenn. | FA-16 |
| 12 | Rodgers, Aaron | | 6-2 | | 12/2/1983 | 17 | California | Chico, Calif. | D1-05 |
| 8 | Rodgers, Amari | | 5-9 | | 9/23/1999 | R | Clemson | Knoxville, Tenn. | D3-21 |
| 76 | Runyan, Jon | G | | 307 | 8/8/1997 | 2 | Michigan | Philadelphia, Pa. | D6a-20 |
| 26 | Savage, Darnell | | 5-11 | | 7/30/1997 | 3 | Maryland | Bear, Del. | D1b-19 |
| 36 | Scott, Vernon | S | | 202 | 9/11/1997 | 2 | TCU | Arlington, Texas | D7a-20 |
| 93 | Slaton, T.J. | | 6-4 | | 10/3/1997 | Ŕ | Florida | Plantation, Fla. | D5a-21 |
| 9 | Smith, Jaylon | | 6-2 | | 6/14/1995 | 5 | Notre Dame | Fort Wayne, Ind. | FA-21 |
| 91 | Smith, Preston | | 6-5 | | 11/17/1992 | 7 | Mississippi State | Stone Mountain, Ga. | UFA (Was.)-19 |
| 19 | St. Brown, Equanimeous | | 6-5 | | 9/30/1996 | 4 | Notre Dame | Anaheim, Calif. | D6-18 |
| | | | | | | R R | | | |
| 21 | Stokes, Eric | | 6-0 | | 3/1/1999 | | Georgia Coorgia State | Covington, Ga. | D1-21 |
| 39 | Sullivan, Chandon | | 5-11 | | 8/7/1996 | 4 | Georgia State | Winder, Ga. | FA-19 |
| 44 | Summers, Ty | | | | 12/31/1995 | 3 | TCU | San Antonio, Texas | D7-19 |
| 85 | Tonyan, Robert | | 6-5 | | 4/30/1994 | 4 | Indiana State | McHenry, III. | FA-17 |
| 77 | Turner, Billy | | | | 10/17/1991 | 8 | North Dakota State | Arden Hills, Minn. | UFA (Den.)-19 |
| 24 | Yiadom, Isaac | CB | 6-1 | 188 | 2/20/1996 | 4 | Boston College | Worcester, Mass. | T-21 (via NYG) |
| | | | | | | | | | |
| Practic | e Squad (16) | | | | | | | | |
| 6 | Benkert, Kurt | QB | 6-3 | 218 | 7/17/1995 | 2 | Virginia | Cape Coral, Fla. | FA-21 |
| 16 | Blair, Chris | | 6-2 | | 10/6/1997 | R | Alcorn State | Louisville, Miss. | FA-21 |
| 64 | Braden, Ben | | 6-6 | | 3/9/1994 | 2 | Michigan | Rockford, Mich. | FA-20 |
| 30 | Davis, Shawn | | | | 12/24/1998 | Ŕ | Florida | Miami, Fla. | FA-21 |
| 34 | Dunbar, Quinton | | 6-2 | | 7/22/1992 | 7 | Florida | Miami, Fla. | FA-21 |
| 48 | Ento, Kabion | | 6-1 | | 1/3/1996 | 2 | Colorado | Pine Bluff, Ark. | FA-19 |
| 38 | Gaines, Innis | S | | 202 | 8/29/1998 | Ŕ | TCU | Beaumont, Texas | FA-21 |
| 50 | Galeai, Tipa | | 6-5 | | 2/26/1997 | 1 | Utah State | Euless, Texas | FA-20 |
| 45 | Kaufusi, Bronson | | 6-6 | | 7/6/1991 | 3 | Brigham Young | Provo. Utah | FA-21 |
| 99 | McIntosh, RJ | | 6-5 | | 6/2/1996 | 4 | Miami (Fla.) | Fort Lauderdale, Fla. | FA-21 |
| 11 | Molson, JJ | | 5-11 | | 4/3/1997 | 1 | UCLA | Westmount, Quebec | FA-20 |
| 27 | Taylor, Patrick | | 6-2 | | 4/3/199/ | i | Memphis | Humble, Texas | FA-20 FA-20 |
| 78 | Van Lanen, Cole | | 6-4 | | 4/23/1998 | R | Wisconsin | Green Bay, Wis. | D6a-21 |
| 78 57 | Wilborn, Ray | | 6-3 | | 4/23/1998 | н 1 | Ball State | Lansing, Mich. | D6a-21 FA-21 |
| 57 88 | Winfree, Juwann | | 6-1 | | 9/4/1996 | 2 | Colorado | Englewood, N.J. | FA-21 FA-20 |
| 00 46 | Wirtel, Steven | | 6-4 | | | 1 | | Orland Park, III. | |
| 46 | wirtei, Steven | LS | 6-4 | 228 | 10/3/1997 | - 1 | Iowa State | Uriand Park, III. | FA-21 |
| | | | | | | | | | |
| Reserv | re/PUP (1) | | | | | | | | |
| 69 | Bakhtiari, David | T | 6-4 | 310 | 9/30/1991 | 9 | Colorado | San Mateo, Calif. | D4a-13 |
| | | | | | | | | | |
| Inimes d | I Reserve (7) | | | | | | | | |
| | | CD | E 40 | 100 | 0/0/4007 | 4 | Louisvillo | Charlette N.C | D4 40 |
| 23 | Alexander, Jaire | | 5-10 | | 2/9/1997 | | Louisville | Charlotte, N.C. | D1-18 |
| 49 | Dafney, Dominique | | 6-2 | | 6/3/1997 | 1 | Indiana State | West Des Moines, Iowa | FA-20 |
| 56 | Ramsey, Randy | | 6-3 | | 9/7/1995 | 2 | Arkansas | Fort Lauderdale, Fla. | FA-19 |
| 25 | Redmond, Will | | | | 12/28/1993 | | Mississippi State | Memphis, Tenn. | FA-18 |
| 47 | Rivers, Chauncey | | 6-2 | | 6/12/1997 | 1 | Mississippi State | Stone Mountain, Ga. | W-21 (via BAL) |
| 55 | Smith, Za'Darius | | 6-4 | | 9/8/1992 | 7 | Kentucky | Greenville, Ala. | UFA (Bal.)-19 |
| 83 | Valdes-Scantling, Marquez | WR | 6-4 | 206 | 10/10/1994 | 4 | South Florida | St. Petersburg, Fla. | D5c-18 |
| | | | | | | | | | |
| Reserv | re/COVID-19 (1) | | | | | | · | | |
| 86 | Taylor, Malik | WR | 6-1 | 220 | 12/21/1995 | 2 | Ferris State | Montrose, Mich. | FA-19 |
| | -y, | 20.1 | | | | - | | , | 10 |
| | | | | | | | | | |

ROSTER/NUMERICAL

| NO. | NAME | POS | HT | WT | DOB | EXP | COLLEGE | HOMETOWN | HOW ACQ |
|----------|--------------------------|------|------|-----|---------------------------------------|-----|--------------------|-----------------------|-----------------|
| 2 | Mason Crosby | K | 6-1 | 207 | 9/3/1984 | 15 | Colorado | Georgetown, Texas | D6c-07 |
| 7 | Corey Bojorquez | Р | | 217 | 9/13/1996 | 4 | New Mexico | Lakewood, Calif. | T-21 (via LAR) |
| 8 | Amari Rodgers | | 5-9 | | | Ŕ | Clemson | Knoxville, Tenn. | D3-21 |
| 9 | Jaylon Smith | LB | | 235 | 6/14/1995 | 5 | Notre Dame | Fort Wayne, Ind. | FA-21 |
| 10 | Jordan Love | QB | 6-4 | | 11/2/1998 | 2 | Utah State | Bakersfield, Calif. | D1-20 |
| 12 | Aaron Rodgers | QB | 6-2 | | 12/2/1983 | 17 | California | Chico, Calif. | D1-20 |
| | | | | | | | | | |
| 13 | Allen Lazard | | | | 12/11/1995 | 3 | Iowa State | Urbandale, Iowa | FA-18 (PS-Jax.) |
| 17 | Davante Adams | | | | 12/24/1992 | | Fresno State | Palo Alto, Calif. | D2-14 |
| 18 | Randall Cobb | | 5-10 | | 8/22/1990 | 11 | Kentucky | Alcoa, Tenn. | T-21 (via HOU) |
| 19 | Equanimeous St. Brown | | 6-5 | | 9/30/1996 | 4 | Notre Dame | Anaheim, Calif. | D6-18 |
| 20 | Kevin King | CB | 6-3 | 200 | 5/5/1995 | 5 | Washington | Oakland, Calif. | D2a-17 |
| 21 | Eric Stokes | CB | 6-0 | 194 | 3/1/1999 | R | Georgia | Covington, Ga. | D1-21 |
| 22 | Shemar Jean-Charles | CB | 5-10 | 184 | 6/20/1998 | R | Appalachian State | Miramar, Fla. | D5b-21 |
| 24 | Isaac Yiadom | | 6-1 | | 2/20/1996 | 4 | Boston College | Worcester, Mass. | T-21 (via NYG) |
| 26 | Darnell Savage | S | 5-11 | | 7/30/1997 | 3 | Maryland | Bear, Del. | D1b-19 |
| 28 | AJ Dillon | | 6-0 | | 5/2/1998 | 2 | Boston College | Groton, Mass. | D2-20 |
| 29 | Rasul Douglas | CB | 6-2 | | 8/29/1994 | 5 | West Virginia | East Orange, N.J. | FA-21 (PS-ARI.) |
| 31 | Adrian Amos | S | | 214 | 4/29/1993 | 7 | Penn State | Baltimore, Md. | UFA (Chi.)-19 |
| 32 | Kylin Hill | | 5-10 | | 8/18/1998 | Ŕ | Mississippi State | Columbus, Miss. | D7-21 |
| | | | 5-10 | | | | | El Paso, Texas | |
| 33 | Aaron Jones | | | | 12/2/1994 | 5 | Texas-El Paso | | D5b-17 |
| 36 | Vernon Scott | S | | 202 | 9/11/1997 | 2 | TCU | Arlington, Texas | D7a-20 |
| 39 | Chandon Sullivan | | 5-11 | | 8/7/1996 | 4 | Georgia State | Winder, Ga. | FA-19 |
| 41 | Henry Black | S | | 204 | 1/3/1997 | 2 | Baylor | Shreveport, La. | FA-20 |
| 42 | Oren Burks | LB | 6-3 | 233 | 3/21/1995 | 4 | Vanderbilt | Lorton, Va. | D3-18 |
| 43 | Hunter Bradley | LS | 6-3 | 241 | 5/21/1994 | 4 | Mississippi State | Collierville, Tenn. | D7b-18 |
| 44 | Ty Summers | LB | 6-1 | 241 | 12/31/1995 | 3 | TCU | San Antonio, Texas | D7-19 |
| 51 | Krys Barnes | LB | 6-2 | | 4/2/1998 | 2 | UCLA | Bakersfield, Calif. | FA-20 |
| 52 | Rashan Gary | LB | 6-5 | | 12/3/1997 | 3 | Michigan | Paramus, N.J. | D1a-19 |
| 53 | Jonathan Garvin | LB | | 257 | | 2 | Miami | Lake Worth, Fla. | D7b-20 |
| 54 | La'Darius Hamilton | LB | 6-2 | | | 1 | North Texas | Corrigan, Texas. | FA-21 (PS-TB.) |
| | | | | | | | | | |
| 58 | Isaiah McDuffie | LB | 6-1 | 227 | 7/21/1999 | R | Boston College | Buffalo, N.Y. | D6b-21 |
| 59 | De'Vondre Campbell | LB | | 232 | 7/1/1993 | 6 | Minnesota | Fort Myers, Fla. | UFA-21 |
| 62 | Lucas Patrick | G | | 313 | 7/30/1993 | 5 | Duke | Brentwood, Tenn. | FA-16 |
| 67 | Jake Hanson | С | | 296 | 4/29/1997 | 1 | Oregon | Eureka, Calif. | D6b-20 |
| 70 | Royce Newman | T/G | 6-5 | 310 | 8/17/1997 | R | Mississippi | Nashville, III. | D4-21 |
| 71 | Josh Myers | C/G | 6-5 | 310 | 7/16/1998 | R | Ohio State | Miamisburg, Ohio | D2-21 |
| 73 | Yosh Nijman | T | 6-7 | 314 | 1/2/1996 | 2 | Virginia Tech | Maplewood, N.J. | FA-19 |
| 74 | Elgton Jenkins | G | 6-5 | 311 | 12/26/1995 | 3 | Mississippi State | Clarksdale, Miss. | D2-19 |
| 76 | Jon Runyan | G | | | 8/8/1997 | 2 | Michigan | Philadelphia, Pa. | D6a-20 |
| 77 | Billy Turner | | | | 10/17/1991 | 8 | North Dakota State | Arden Hills, Minn. | UFA (Den.)-19 |
| 79 | Dennis Kelly | T | | 321 | 1/16/1990 | 10 | Purdue | Chicago Heights, III. | FA-21 |
| 81 | Josiah Deguara | ΤĖ | | 238 | 2/14/1997 | 2 | Cincinnati | Folsom, Calif. | D3-20 |
| | | | | | | | | | FA-21 (PS-IND.) |
| 84 | Tyler Davis | TE | 6-4 | | 4/2/1997 | 2 | Georgia Tech | North Bellmore, N.Y. | |
| 85 | Robert Tonyan | TE | | 240 | 4/30/1994 | 4 | Indiana State | McHenry, III. | FA-17 |
| 89 | Marcedes Lewis | TE | | 267 | 5/19/1984 | 16 | UCLA | Long Beach, Calif. | FA-18 |
| 90 | Jack Heflin | DL | 6-3 | | 3/8/1998 | R | Iowa | Prophetstown, III. | FA-21 |
| 91 | Preston Smith | LB | | | 11/17/1992 | | Mississippi State | Stone Mountain, Ga. | UFA (Was.)-19 |
| 93 | T.J. Slaton | DL | 6-4 | 330 | 10/3/1997 | R | Florida | Plantation, Fla. | D5a-21 |
| 94 | Dean Lowry | DL | 6-6 | 296 | 6/9/1994 | 6 | Northwestern | Rockford, III. | D4b-16 |
| 95 | Tyler Lancaster | DL | 6-3 | 313 | 11/4/1994 | 4 | Northwestern | Plainfield, III. | FA-18 |
| 96 | Kingsley Keke | DL | 6-3 | 288 | 9/26/1996 | 3 | Texas A&M | Richmond, Texas | D5-19 |
| 97 | Kenny Clark | | 6-3 | | 10/4/1995 | 6 | UCLA | Rialto, Calif. | D1-16 |
| | , | | | | | - | | , | |
| | | | | | | | | | |
| | e Squad (16) | | | | | | | | |
| 6 | Kurt Benkert | QB | 6-3 | 218 | 7/17/1995 | 2 | Virginia | Cape Coral, Fla. | FA-21 |
| 11 | JJ Molson | K | 5-11 | 180 | 4/3/1997 | 1 | UCLA | Westmount, Quebec | FA-20 |
| 16 | Chris Blair | | 6-2 | | 10/6/1997 | R | Alcorn State | Louisville, Miss. | FA-21 |
| 27 | Patrick Taylor | | 6-2 | | 4/29/1998 | 1 | Memphis | Humble, Texas | FA-20 |
| 30 | Shawn Davis | S | | | 12/24/1998 | Ř | Florida | Miami, Fla. | FA-21 |
| 34 | Quinton Dunbar | | 6-2 | | 7/22/1992 | 7 | Florida | Miami, Fla. | FA-21 |
| 38 | Innis Gaines | S | | 202 | 8/29/1998 | Ŕ | TCU | Beaumont, Texas | FA-21 |
| 30 45 | Bronson Kaufusi | | 6-6 | | 7/6/1991 | 3 | Brigham Young | Provo, Utah | FA-21 |
| | | | 6-4 | | 10/3/1991 | | | | |
| 46 | Steven Wirtel | | | | | 1 | Iowa State | Orland Park, III. | FA-21 |
| 48 | Kabion Ento | | 6-1 | | 1/3/1996 | 2 | Colorado | Pine Bluff, Ark. | FA-19 |
| 50 | Tipa Galeai | LB | 6-5 | | 2/26/1997 | 1 | Utah State | Euless, Texas | FA-20 |
| 57 | Ray Wilborn | | 6-3 | | 4/1/1997 | 1 | Ball State | Lansing, Mich. | FA-21 |
| 64 | Ben Braden | G | | 329 | 3/9/1994 | 2 | Michigan | Rockford, Mich. | FA-20 |
| 78 | Cole Van Lanen | T/G | 6-4 | 305 | 4/23/1998 | R | Wisconsin | Green Bay, Wis. | D6a-21 |
| 88 | Juwann Winfree | | 6-1 | | 9/4/1996 | 2 | Colorado | Englewood, N.J. | FA-20 |
| 99 | RJ McIntosh | | 6-5 | | 6/2/1996 | 4 | Miami (Fla.) | Fort Lauderdale, Fla. | FA-21 |
| | | | | | | | | | |
| <u></u> | re/PUP (1) | | | | | | | | |
| 69 | | Т | 6-4 | 310 | 9/30/1991 | 9 | Colorado | San Matao, Calif | D4a-13 |
| 09 | David Bakhtiari | ' | 0-4 | 310 | 3/30/1331 | 9 | GUIUIAUU | San Mateo, Calif. | D4d*10 |
| | | | | | | | | | |
| | Reserve (7) | | | 400 | 0/0// 00= | , | Lautaudha | 01 | B |
| 23 | Jaire Alexander | | 5-10 | | 2/9/1997 | 4 | Louisville | Charlotte, N.C. | D1-18 |
| 25 | Will Redmond | | | | 12/28/1993 | | Mississippi State | Memphis, Tenn. | FA-18 |
| 47 | Chauncey Rivers | LB | 6-2 | 259 | 6/12/1997 | 1 | Mississippi State | Stone Mountain, Ga. | W-21 (via BAL) |
| 49 | Dominique Dafney | TE | 6-2 | 243 | 6/3/1997 | 1 | Indiana State | West Des Moines, Iowa | FA-20 |
| 55 | Za'Darius Smith | | 6-4 | | 9/8/1992 | 7 | Kentucky | Greenville, Ala. | UFA (Bal.)-19 |
| 56 | Randy Ramsey | | 6-3 | | 9/7/1995 | 2 | Arkansas | Fort Lauderdale, Fla. | FA-19 |
| 83 | Marquez Valdes-Scantling | | | | 10/10/1994 | | South Florida | St. Petersburg, Fla. | D5c-18 |
| | . , | | | | | · | | | |
| Reserv | re/COVID-19 (1) | | | | | | | | |
| 86 | Malik Taylor | WR | 6-1 | 220 | 12/21/1995 | 2 | Ferris State | Montrose, Mich. | FA-19 |
| | | •••• | ٠, | | , _ , , , , , , , , , , , , , , , , , | - | 0 0 | | 17.15 |
| | | | | | | | | | |

ROSTER/POSITIONAL

| Outdan Love | MO | NAME | poo | UT | MIT | AOF | EVD | COLLEGE | HOMETOWN | HOW ACQ. |
|--|------------------|------------------------|------|------|-------|-------|--------|-------------------|-----------------------|-----------------|
| 10 | NU. | NAME | PUS. | HI. | WI. | AGE | EXP. | CULLEGE | HUWETUWN | HUW ACU |
| 22 | | | | | | QUAR | TERB/ | ACKS (2) | | |
| RUNNING BACKS (3) | | | | | | | | | | D1-20 |
| 28 | 12 | Aaron Rodgers | QB | 6-2 | 225 | 37 | 17 | California | Chico, Calif. | D1-05 |
| 22 Kyin Hill RB 5-10 214 22 R Mississippi State Columbus, Miss. D72-2 Columbus D72-2 | | | | | | RUNNI | NG B | ACKS (3) | | |
| Aaron Jones | 10 | | | | D2-20 | | | | | |
| WIDE RECEIVERS (5) Strown D3-2 Richard Strown D3-2 Richard Strown D3-2 Richard Richa | QUARTERBACKS (2) | | | | D7-21 | | | | | |
| 8 | 33 | Aaron Jones | RB | 5-9 | 208 | 26 | 5 | Texas-El Paso | El Paso, Texas | D5b-17 |
| 13 Allen Lazard WR 6-5 227 25 3 lowa State Urbandale, lowa FA-18 (PS-Just Park | | | | | | | | | | |
| 17 Davarde Adams | | | | | | | | | | |
| Registrict Reg | | | | | | | | | | |
| Figure F | | | | | | | - | | | |
| Tight ENDS (4) Tight ENDS (4) Tight ENDS (4) | | | | | | | | | | |
| Tell | 15 | Equalificous St. Drown | VVII | 0.0 | 217 | | | | Alialicilli, Galli. | D0-10 |
| Tyler Davis | 04 | Janiah Danuara | TE | 6-2 | 220 | | | | Calaana Calif | D0.00 |
| Robert Tonyan | | | | | | | | | | |
| | | | | | | | | | | |
| | | | | | | | | | | FA-18 |
| Section | | | | | | OFFEN | SIVE | LINE (Q) | 3 , | |
| Section | 62 | Lucas Patrick | G | 6-3 | | | | (- / | Brentwood Tenn | FA-16 |
| 70 | | | С | 6-4 | 296 | | | | | D6b-20 |
| | | | T/G | 6-5 | 310 | 24 | R | | | D4-21 |
| Facing | 71 | Josh Myers | | | 310 | | | | Miamisburg, Ohio | D2-21 |
| Fig. | | | | | | | | | | FA-19 |
| | | | | | | | | | | |
| | | | | | | | | | | |
| Section Content Cont | | | | | | | | | | |
| Sample S | 79 | Definis Kelly | - 1 | 0-0 | 321 | | | | Chicago Heights, III. | FA-21 |
| 12 | 0 | Jaylon Smith | I R | 6-2 | 235 | | | | Fort Wayne Ind | EA_01 |
| 144 Ty Summers | | | | | | | | | | |
| Factor F | | | | | | | | | | D7-19 |
| 52 Rashan Gary LB 6-5 277 23 3 Michigan Paramus, N.J. D1a-15 53 Jonathan Garvin LB 6-4 257 22 2 Miami Lake Worth, Fla. D7b-26 54 La'D'arius Hamilton LB 6-2 261 23 1 North Texas Corrigan, Texas. FA-21 (PS-TB. 58 Isaiah McDuffie LB 6-1 227 22 R Boston College Buffalo, N.Y. D6b-2* 59 De Vondre Campbell LB 6-3 232 28 6 Minnesota Fort Myers, Fla. UFA-2* 91 Preston Smith LB 6-5 265 28 7 Mississippi State Stone Mountain, Ga. UFA (Was.)-19 20 Kevin King CB 6-3 200 26 5 Washington Oakland, Calif. D2a-1* 21 Eric Stokes CB 6-0 194 22 R Georgia Covington, Ga. | 51 | | LB | 6-2 | 229 | 23 | 2 | UCLA | | FA-20 |
| 54 La'Darius Hamilton LB 6-2 261 23 1 North Texas Corrigan, Texas. FA-21 (PS-TB. Bobs-22) 58 Isaiah McDuffie LB 6-1 227 22 R Boston College Buffalo, N.V. D6b-2* 91 Preston Smith LB 6-3 232 28 6 Minsesora Fort Myers, Fla. UFA-2* 91 Preston Smith LB 6-5 265 28 7 Mississippi State Stone Mountain, Ga. UFA (Was.)-15 DEFENSIVE BACKS (10) DEFENSIVE CINE (Stone Mountain, Ga. UFA (Was.)-14 D1-2 DEFENSIVE LINE (Stone Mountain, Ga. | | Rashan Gary | | | | | | Michigan | Paramus, N.J. | D1a-19 |
| Saiah McDuffie | | | | | | | | | | D7b-20 |
| Del Vondre Campbell LB 6-3 232 28 6 Minnesota Fort Myers, Fla. UFA-2 | | | | | | | | | | |
| Defensive Backs (10) Defensive Backs (10) | | | | | | | | | | |
| DEFENSIVE BACKS (10) | | | | | | | | | | |
| New in King CB 6-3 200 26 5 Washington Oakland, Calif. D2a-17 | 91 | FIESTON SHIRM | LD | 0.0 | | | | | Storie Mouritain, da. | UFA (Was.)-19 |
| 21 | 20 | Vavin Vina | CB | 6-2 | | | | | Ookland Calif | D20 17 |
| Shemar Jean-Charles | | | | | | | | | | |
| 24 Isaac Yiadom CB 6-1 188 25 4 Boston College Worcester, Mass. T-21 (via NYG 26 Darnell Savage S 5-11 198 24 3 Maryland Bear, Del. D1b-11 29 Rasul Douglas CB 6-2 209 27 5 West Virginia East Orange, N.J. FA-21 (PS-ARI. 31 Adrian Amos S 6-0 214 28 7 Penn State Baltimore, Md. UFA (Chi.)-18 36 Vernon Scott S 6-2 202 24 2 TCU Arlington, Texas D7a-20 39 Chandon Sullivan CB 5-11 189 25 4 Georgia State Winder, Ga. FA-14 41 Henry Black S 6-0 204 24 2 Baylor Shreveport, La. FA-20 90 Jack Heflin DL 6-3 304 23 R Iowa Prophetstown, III. FA-2 | | | | | | | | | | |
| 26 Darnell Savage S 5-11 198 24 3 Maryland Bear, Del. D1b-15 29 Rasul Douglas CB 6-2 209 24 3 Maryland Bear, Del. D1b-15 31 Adrian Amos S 6-2 209 24 28 7 Penn State Baltimore, Md. UFA (Chi.)-15 36 Vernon Scott S 6-2 202 24 2 TCU Arlington, Texas D7a-26 39 Chandon Sullivan CB 5-11 189 25 4 Georgia State Winder, Ga. FA-15 41 Henry Black S 6-0 204 24 2 Baylor Shreveport, La. FA-26 41 Henry Black S 6-0 204 24 2 Baylor Shreveport, La. FA-26 41 Henry Black S 6-0 204 23 R Iowa Prophetstown, III. FA-22 | | | CB | 6-1 | 188 | 25 | 4 | | | |
| Adrian Amos | | | S | 5-11 | 198 | 24 | 3 | | | D1b-19 |
| Section Scott Section Sectio | 29 | Rasul Douglas | | | | | | West Virginia | East Orange, N.J. | FA-21 (PS-ARI.) |
| Chandon Sullivan CB 5-11 189 25 4 Georgia State Winder, Ga. FA-14 Henry Black S 6-0 204 24 2 Baylor Shreveport, La. FA-26 | | | | | | | | | | UFA (Chi.)-19 |
| Henry Black S 6-0 204 24 2 Baylor Shreveport, La. FA-2t | | | | | | | | | | |
| Defensive Line (6) DL G-3 304 23 R Iowa Prophetstown, III. FA-2 | | | | | | | | | | |
| 90 Jack Heflin DL 6-3 304 23 R Iowa Prophetstown, III. FA-2: 930 T.J. Slaton DL 6-4 330 24 R Florida Plantation, Fla. D5a-2: 941 Dean Lowry DL 6-6 296 27 6 Northwestern Rockford, III. D4b-16 95 Tyler Lancaster DL 6-3 313 26 4 Northwestern Plainfield, III. FA-18 96 Kingsley Keke DL 6-3 288 25 3 Texas A&M Richmond, Texas D5-18 97 Kenny Clark DL 6-3 314 26 6 UCLA Rialto, Calif. D1-16 **SPECIALISTS** (3) 2 Mason Crosby K 6-1 207 37 15 Colorado Georgetown, Texas D6c-07 7 Corey Bojorquez P 6-0 217 25 4 New Mexico Lakewood, Calif. T-21 (via LAR | 41 | Henry Black | 5 | 0-0 | | | | | Shreveport, La. | FA-20 |
| 33 T.J. Slaton DL 6-4 330 24 R Florida Plantation, Fla. D5a-2 44 Dean Lowry DL 6-6 296 27 6 Northwestern Rockford, III. D4b-14 55 Tyler Lancaster DL 6-3 313 26 4 Northwestern Plainfield, III. FA-18 56 Kingsley Keke DL 6-3 288 25 3 Texas A&M Richmond, Texas D5-18 77 Kenny Clark DL 6-3 314 26 6 UCLA Rialto, Calif. D1-16 78 Mason Crosby K 6-1 207 37 15 Colorado Georgetown, Texas D6c-07 79 Torey Bojorquez P 6-0 217 25 4 New Mexico Lakewood, Calif. T-21 (via LAR | 00 | leal-Haffia | DI | 6.2 | | | | | Duen hetete III | E4.04 |
| 94 Dean Lowry DL 6-6 296 27 6 Northwestern Rockford, III. D4b-1f 95 Tyler Lancaster DL 6-3 313 26 4 Northwestern Plainfield, III. FA-16 96 Kingsley Keke DL 6-3 288 25 3 Texas A&M Richmond, Texas D5-16 97 Kenny Clark DL 6-3 314 26 6 UCLA Rialto, Calif. D1-16 SPECIALISTS (3) 2 Mason Crosby K 6-1 207 37 15 Colorado Georgetown, Texas D6c-0 7 Corey Bojorquez P 6-0 217 25 4 New Mexico Lakewood, Calif. T-21 (via LAR | | | | | | | | | | |
| 10 10 10 10 10 10 10 10 | | | | | | | | | | |
| 96 Kingsley Keke DL 6-3 288 25 3 Texas A&M Richmond, Texas D5-19 7 Kenny Clark DL 6-3 314 26 6 UCLA Rialto, Calif. D1-16 SEC | | | | | | | | | | FA-18 |
| 97 Kenny Clark DL 6-3 314 26 6 UCLA Rialto, Calif. D1-16 SPECIALISTS (3) 2 Mason Crosby K 6-1 207 37 15 Colorado Georgetown, Texas D6c-00 7 Corey Bojorquez P 6-0 217 25 4 New Mexico Lakewood, Calif. T-21 (via LAR | | | | | | | | | | D5-19 |
| 2 Mason Crosby K 6-1 207 37 15 Colorado Georgetown, Texas D6c-0; 7 Corey Bojorquez P 6-0 217 25 4 New Mexico Lakewood, Calif. T-21 (via LAR | | | | | | | | | | D1-16 |
| 2 Mason Crosby K 6-1 207 37 15 Colorado Georgetown, Texas D6c-0; 7 Corey Bojorquez P 6-0 217 25 4 New Mexico Lakewood, Calif. T-21 (via LAR | | | | | | SPEC | CIALIS | STS (3) | | |
| Total Monte Control Co | | Mason Crosby | | | | 37 | 15 | | Georgetown, Texas | D6c-07 |
| 43 Hunter Bradley LS 6-3 241 27 4 Mississippi State Collierville, Tenn. D7b-18 | | | | | | | | | | T-21 (via LAR) |
| | 43 | Hunter Bradley | LS | 6-3 | 241 | 27 | 4 | Mississippi State | Collierville, Tenn. | D7b-18 |

ROSTER/HOW BUILT

| | | | ., | ·= · | |
|------|--|--|--|--|----------------------------------|
| YEAR | DRAFTEES (30) | FREE AGENTS (11) | COLLEGE FREE AGENTS (6) | TRADES/WAIVERS (3) | PRACTICE SQUAD (2) |
| 2005 | QB A. Rodgers (1) | | | | |
| 2007 | K M. Crosby (6c) | | | | |
| 2014 | WR D. Adams (2) | | | | |
| 2016 | DL K. Clark (1) DL D. Lowry (4b) | | G L. Patrick (FA-16) | | |
| 2017 | CB K. King (2a) RB A. Jones (5b) | TE R. Tonyan (FA-17) | | | |
| 2018 | LB O. Burks (3) WR E. St. Brown (6) LS H. Bradley (7b) | TE M. Lewis (FA-18) | DL T. Lancaster (FA-18) | | WR A. Lazard (FA-18 PS- Jax.) |
| 2019 | LB R. Gary (1a) S D. Savage (1b) G E. Jenkins (2) DL K. Keke (5) LB T. Summers (7) | S A. Amos (UFA Chi19) LB P. Smith (UFA Was19) CB C. Sullivan (FA-19) G/T B. Turner (UFA Den19) | T Y. Nijman (FA-19) | | |
| 2020 | QB J. Love (1) RB A. Dillon (2) TE J. Deguara (3) G J. Runyan (6a) C J. Hanson (6b) S V. Scott (7a) LB J. Garvin (7b) | | LB K. Barnes (FA-20) S H. Black (FA-20) | | |
| 2021 | CB E. Stokes (1) C/G J. Myers (2) WR A. Rodgers (3) T/G R. Newman (4) DL T. Slaton (5a) CB S. Jean-Charles (5b) LB I. McDuffle (6b) RB K. Hill (7) | LB D. Campbell (UFA-21) TE T. Davis (FA-21 PS-IND.) CB R. Douglas (FA-21 PS-ARI.) T D. Kelly (FA-21) LB J. Smith (FA-21) | DL J. Heflin (FA-21) | P C. Bojorquez (T-21 via LAR) WR R. Cobb (T-21 via HOU) CB I. Yiadom (T-21 via NYG) | LB L. Hamilton (FA-21 PS-TB.) |

DEPTH CHART

Unofficial, Oct. 18, 2021

OFFENSE

Fausnimsous Ct Brown

| WR: | 17 | Davante Adams | 19 | Equanimeous St. Brown | | |
|------|-----------|--------------------|-----------|-----------------------|-----------|-----------------|
| LT: | 74 | Elgton Jenkins | 73 | Yosh Nijman | | |
| LG: | 76 | Jon Runyan | 62 | Lucas Patrick | | |
| C: | <u>71</u> | Josh Myers | 67 | Jake Hanson | | |
| RG: | <u>70</u> | Royce Newman | 62 | Lucas Patrick | | |
| RT: | 77 | Billy Turner | 79 | Dennis Kelly | | |
| TE: | 89 | Marcedes Lewis | 81 | Josiah Deguara | | |
| TE: | 85 | Robert Tonyan | 84 | Tyler Davis | | |
| WR: | 13 | Allen Lazard | 18 | Randall Cobb | 8 | Amari Rodgers |
| QB: | 12 | Aaron Rodgers | 10 | Jordan Love | | |
| RB: | 33 | Aaron Jones | 28 | AJ Dillon | <u>32</u> | Kylin Hill |
| | | | | | | |
| | | | [| DEFENSE | | |
| DE: | 94 | Dean Lowry | 95 | Tyler Lancaster | | |
| NT: | 97 | Kenny Clark | <u>93</u> | T.J. Slaton | | |
| DE: | 96 | Kingsley Keke | <u>90</u> | Jack Heflin | | |
| OLB: | 91 | Preston Smith | 54 | La'Darius Hamilton | | |
| ILB: | 51 | Krys Barnes | 42 | Oren Burks | <u>58</u> | Isaiah McDuffie |
| ILB: | 59 | De'Vondre Campbell | 9 | Jaylon Smith | 44 | Ty Summers |
| OLB: | 52 | Rashan Gary | 53 | Jonathan Garvin | | |

SPECIAL TEAMS

Chandon Sullivan

Rasul Douglas

Vernon Scott

Henry Black

22

24

Shemar Jean-Charles

Isaac Yiadom

39

29

36

41

| K: | 2 | Mason Crosby |
|----|---|-----------------|
| P: | 7 | Corey Bojorquez |
| H: | 7 | Corey Bojorquez |

20 Kevin King

21 Eric Stokes

31

Adrian Amos

26 Darnell Savage

CB:

CB:

S:

S:

PR: 8 Amari Rodgers

Davanta Adama

18 Randall Cobb KR: 32 8 Amari Rodgers 39 Chandon Sullivan Kylin Hill

LS: 43 Hunter Bradley ## Rookies are underlined ##

COACH LOCATIONS AT LAMBEAU FIELD

- ► Coaches' Box: Luke Butkus (assistant offensive line), Wendel Davis (defensive quality control), Ryan Downard (assistant defensive backs), John Dunn (senior analyst), Nathaniel Hackett (offensive coordinator), Justin Hood (defensive quality control), Connor Lewis (special teams assistant/game management specialist), Ryan Mahaffey (offensive quality control) and Tim Zetts (offensive quality control).
- ► Sideline: Joe Barry (defensive coordinator), Maurice Drayton (special teams coordinator), Chris Gizzi (strength & conditioning coordinator), Luke Getsy (quarterbacks/passing game coordinator), Jerry Gray (defensive backs/passing game coordinator), Ruvell Martin (coaching assistant - minority fellowship), Jerry Montgomery (defensive line), Kirk Olivadotti (inside linebackers), Justin Outten (tight ends), Ben Sirmans (running backs), Mike Smith (outside linebackers), Adam Stenavich (offensive line/run game coordinator), Jason Vrable (wide receivers) and Rayna Stewart (assistant special teams).

*Locations may vary in away stadiums

GAME-BY-GAME STARTERS

2021 REGULAR SEASON OFFENSE OPPONENT DATE WR LT LG C RG RT TE WR WR QB RB TE at New Orleans A. Lazard E. Jenkins L. Patrick J. Myers R. Newman B. Turner M. Lewis M. Valdes-Scantling D. Adams A. Rodgers A. Jones 9/12 J. Myers R. Newman B. Turner M. Lewis M. Valdes-Scantling A. Lazard A. Rodgers A. Jones 9/20 Detroit D. Adams E. Jenkins J. Runyan 9/26 at San Francisco D. Adams Y. Nijman J. Runyan J. Myers R. Newman B. Turner M. Lewis M. Valdes-Scantling A. Rodgers A. Jones R. Tonyan 10/3 Pittsburgh D. Adams Y. Nijman J. Runyan J. Myers R. Newman B. Turner M. Lewis A. Lazard A. Rodgers A. Jones R. Tonyan Y. Nijman J. Runyan L. Patrick R. Newman B. Turner M. Lewis 10/10 at Cincinnati D Adams A Lazard A. Rodgers A. Jones R. Tonvan 10/17 at Chicago D. Adams E. Jenkins J. Runyan J. Myers R. Newman B. Turner M. Lewis A. Lazard A. Rodgers A. Jones R. Tonyan 10/24 Washington 10/28 at Arizona --------11/7 at Kansas City 11/14 Seattle 11/21 at Minnesota ----11/28 L.A. Rams 12/12 Chicago 12/10 at Baltimore 12/25 Cleveland 1/2 Minnesota at Detroit 1/9 --------

GAME-BY-GAME STARTERS

2021 REGULAR SEASON DEFENSE OPPONENT DATE DE NT DE OLB OLB ILB ILB СВ СВ s S СВ at New Orleans K. Keke K. Clark D. Lowry P. Smith R. Gary K. Barnes D. Campbell J. Alexander K. King A. Amos D. Savage --9/12 R. Gary K. King 9/20 Detroit D. Lowry K. Clark K. Keke P. Smith K. Barnes D. Campbell J. Alexander A. Amos D. Savage --9/26 at San Francisco D. Lowry K. Clark P. Smith R. Gary K. Barnes D. Campbell J. Alexander E. Stokes A. Amos D. Savage 10/3 Pittsburgh D. Lowry K. Clark K. Keke P. Smith R. Gary D. Campbell J. Alexander E. Stokes A. Amos D. Savage C. Sullivan 10/10 at Cincinnati D. Lowry K Clark P Smith R. Garv O Burks D Campbell E. Stokes A Amos C. Sullivan --K. Kina D. Savage 10/17 at Chicago D. Lowry K. Clark K. Keke P. Smith R. Gary K. Barnes D. Campbell E. Stokes I. Yiadom A. Amos D. Savage 10/24 Washington 10/28 at Arizona ------------------11/7 at Kansas City 11/14 Seattle 11/21 at Minnesota --------11/28 L.A. Rams 12/12 Chicago at Baltimore 12/10 .. 12/25 Cleveland 1/2 Minnesota 1/9 at Detroit ------------

Rookies <u>underlined</u>.

PLAYER PARTICIPATION

| J. Abecander C8 C8 C8 C8 C8 C8 C8 C | | | | | | 204 DE0 | | | DEFEND. | | | | | | | | | | | | | |
|--|----------------------|------|------|------|------|---------|-------|-------|---------|------|-------|-------|-------|-------|-------|-------|-----|-------|----|----|-----|----|
| D. Adamos | | @ NO | DET | @ SF | | | | | | | | | | CHI | @ BAL | CLE | MIN | @ DET | | | | |
| J. Abecander C8 C8 C8 C8 C8 C8 C8 C | PLAYERS | 9/12 | 9/20 | 9/26 | 10/3 | 10/10 | 10/17 | 10/24 | 10/28 | 11/7 | 11/14 | 11/21 | 11/28 | 12/12 | 12/19 | 12/25 | 1/2 | 1/9 | GP | GS | DNP | IN |
| A Annos S S S S S S S S S S S S S S S S S S S | D. Adams | | | | | | | - | - | - | - | - | - | - | - | - | - | - | | | | |
| D. Bakhtam | J. Alexander | | | | | | | | | | | | - | | | | - | - | | | | |
| K Banes ILS IL | | | | | | | | | - | | - | - | - | - | - | - | - | - | | | | |
| K Deminant | | | | | | | | - | - | - | - | - | - | - | - | - | - | | | | | |
| C. Baier PS P | K. Benkert | | | | | PS | | - | - | - | - | - | - | - | - | - | - | - | | | | |
| Britaden P P P P P P P P P | H. Black | | | | | | | - | - | - | - | - | - | - | - | - | - | - | | | | |
| B. Bracken PS PS PS PS PS PS PS P | C. Blair | | | | | | | | | - | | | - | | | | - | | | | | |
| H. Bradeley P P P P P P P P P P P P P P P P P P P | | | | | | | | | | | | | | | | | - | | | | | |
| O. Burks | | | | | | | | - | | - | | - | | - | | | - | | | | | |
| K. Clark NT NT NT NT NT NT NT NT NT N | O. Burks | | | | | | | - | - | - | | - | - | - | - | - | - | - | | | | |
| R. Cools P. P | D. Campbell | | | | | | | _ | | _ | - | | | | | | | | | | | |
| M. Oricelyy | | | | | | | | | | _ | - | _ | | | | | | | | | | |
| D. Daffery | | | | | | | | - | - | - | - | - | - | - | - | - | - | - | | | | |
| T. Davis NOT | | | | | | | | - | - | - | - | -:- | - | - | - | -:- | - | - | | | | |
| J. Deguara | T. Davis | | | | | | | | | - | | - | - | | | | - | - | | | | |
| R. Dougles NOT | J. Deguara | P | N | P | | P | Р | - | - | - | - | - | - | - | - | | - | - | | 0 | 0 | 1 |
| K. Ento PS | A. Dillon | | | | | | | - | - | - | - | _ | - | - | - | - | - | | | | | |
| Licalness | | | | | | | | - | - | - | - | - | - | - | - | - | - | | | | | |
| T. Galeala PS | | | | | | | | - | - | - | - | - | - | - | - | - | - | | | | | |
| J.Garvin | | PS | | | | | | - | | _ | - | _ | | - | | _ | _ | | | | | |
| R. Gary | | | | | | | | | - | - | - | - | - | - | - | | - | | | | | |
| L. Hamillion | R. Gary | | | | | | | - | - | - | - | - | - | - | - | _ | - | | | | | |
| J. Hefflin | L. Hamilton | NOT | N | N | N | P | P | - | - | - | - | | | - | | - | - | | 2 | 0 | 0 | 3 |
| K. Hill | | | | | | | | - | - | - | - | - | | - | - | - | - | | 2 | | | |
| S. Jean-Charles N N N P P P P P N N N D P P P P N N N D P P P P | | | | | | | | - | - | | - | - | | - | - | - | | | | | | |
| E. Jenkins L. T. LT N. N. N. N. LT 3 3 3 0 3 8 A Jones RB | | | | | | | | | | | - | | | | | | | | | | | |
| A Jones RB RB RB RB RB RB RB R | | | | | | | | _ | | _ | - | | | | | | | | | | | |
| B. Kaufusis | | | | | | | | - | - | - | - | - | - | - | - | - | - | | | | | |
| D. Kelly | B. Kaufusi | | PS | | | PS | | - | - | - | - | - | - | - | - | - | - | - | | | | |
| K.King CB CB N N N CB N 3 3 0 0 3 T. Lancaster P P P P RiCTy P P 5 0 0 0 0 | K. Keke | | | | DE | | | | | | - | | | | | | | | 6 | 5 | | 0 |
| T. Lancaster P P P P P RC19 P P P P P P P P P P P P P P P P P P P | | | | | | | | | | _ | | | | | | | _ | | | | | |
| A Lazard Will Will Will Provided Will | | | | | | | | _ | | _ | _ | | | | | _ | _ | | | | | |
| M. Lewis TE TE TE TE TE TE TE T | | | | | | | | | | | - | | | | | | _ | | | | | |
| J. Love | | | | | | | | - | - | ÷ | - | - | _ | - | - | - | ÷ | | | | | |
| D. Lowry DE DE DE DE DE DE DE D | | | | | | | | | - | | - | - | - | | - | | - | | | | | |
| R. Melntosh NOT NOT PS | D. Lowry | DE | DE | DE | DE | DE | DE | - | - | - | - | - | - | - | - | - | - | - | 6 | 6 | 0 | 0 |
| J.Molson | I. McDuffie | | | | | | | | - | | - | - | - | - | - | | - | | | | | |
| J. Myers | | | | PS | | | | | | _ | - | | | | | | | | | | | |
| R. Newman R. B. R. | | | | | | | | - | - | - | - | | _ | - | - | - | - | | | | | |
| Y. Njiman P P P L T LT LT P P 6 3 0 0 R. Ramsey IR R R IR | | | | | | | | - | - | - | - | | _ | - | - | -:- | - | | | | | |
| L Patrick LG P P P P C P 6 2 0 0 0 R. Ramsey IR | | | | | | | | - | - | - | - | - | - | - | - | - | _ | | | | | |
| R. Ramsey R R R IR IR R R R R | L. Patrick | | P | P | | | Р | - | - | - | - | - | - | - | - | | | | | 2 | 0 | 0 |
| C. Rivers P. P. P. P. P. R. IR. IR 4 0 0 0 Amarin Rodgers P. P | R. Ramsey | IR | | | | IR | | - | - | - | - | - | - | - | - | - | - | - | 0 | 0 | | 0 |
| Aaron Rodgers QB | | | | | | | | - | - | - | - | - | - | - | - | - | - | | | | | |
| Amarl Rodgers P P P P P P P P P P P P O O O O O O O | | | | | | | | | - | - | - | | - | - | - | | - | | | | | |
| J. Rumyan | | | | | | | | - | - | | - | | | - | - | | | | | | | |
| D. Savage S S S S S S S S S S S S S S S S S S S | | | | | | | | | | | - | | - | | | | | | | | | |
| V. Scott N. N. N. N. P. | D. Savage | | | | | | | - | - | _ | - | - | - | - | - | - | - | | | | | |
| J.Smith NOT | V. Scott | N | N | N | P | N | N | - | | | - | - | | - | | - | _ | | 1 | 0 | 0 | 5 |
| P. Smith OLB OLB OLB OLB OLB OLB OLB OL | T. Slaton | | | | | | | - | - | - | - | - | - | - | - | - | - | - | | | | |
| Z. Smith P IR IR IR IR IR IR IR | J. Smith | | | | | | | - | | | - | | | | | | | | | | | |
| E.St. Brown PS P P PS P P P P | | | | | | | | | | | | | | | | | | | | | | |
| E. Stokes P P P CB CB CB CB CB 6 4 0 0 C S. Sullivan P P P P CB CB CB P 6 2 0 0 0 M Taylor P P P P P P P P P P P P P P P P P P P | | | | | | | | _ | | _ | _ | _ | _ | | _ | _ | _ | | | | | |
| C. Sulliban P P P CB CB P <td>E. Stokes</td> <td></td> <td>_</td> <td></td> <td></td> <td></td> <td></td> <td></td> | E. Stokes | | | | | | | | | | | | | | | | _ | | | | | |
| T. Summers P P P P P P P P P P P | | | | | | | | - | - | - | - | - | - | - | - | - | - | - | | | 0 | |
| P. Taylor PS | T. Summers | P | | P | Р | P | Р | - | - | - | - | - | | - | - | - | - | | 6 | 0 | 0 | 0 |
| R. Tonyan P P T TE TE TE TE 6 4 0 0 0 B. Turner RT | M. Taylor | | | | | | | - | - | - | - | - | - | - | - | - | - | - | 5 | | | |
| B. Turner RT RT RT RT RT RT RT RT RT | P. Taylor | | | | | | | - | - | - | - | - | - | - | - | - | - | - | | | | |
| M. Valdes-Scantling MR WR WR IR IR IR IR | | | | | | | | _ | | _ | - | _ | | - | | - | _ | | | | | |
| C. Van Lanen PS PS PS PS PS PS PS O 0 | | | | | | | | - | - | | - | - | - | - | - | - | | - | | | | |
| R. Wilborn PS | | | | | | | | | - | | - | | - | | - | - | | | | | | |
| J. Winfree PS PS PS PS PS P | R. Wilborn | | | | | | | - | - | - | - | - | - | - | - | | - | - | | | | |
| I.Yiadom | J. Winfree | PS | PS | | | PS | P | - | - | - | - | - | - | | - | | - | - | | | | |
| | S. Wirtel | | | | | | | | - | | - | | - | - | - | - | | | | | | |
| | I. Yiadom LEGEND: | P | P | P | P | P | CB | - | - | - | - | - | - | - | - | - | - | - | 6 | 1 | 0 | 0 |

CAPS=Starter, P=Player was a substitution, N=On Inactive List, X=Did Not Play (Non-injury), NOT=Not on Roster, PS=Practice Squad, IR=Injured Reserve, R/PUP=Reserve/PUP, R/C19=Reserve/COVID-19

WEEKLY INACTIVES


9/12/21 at New Orleans: J. Hanson, J. Heflin, S. Jean-Charles, I. McDuffie, V. Scott 9/20/21 vs. Detroit: J. Deguara, L. Hamilton, J. Hanson, J. Heflin, S. Jean-Charles, V. Scott

9/26/21 at San Francisco: L. Hamilton, E. Jenkins, K. King, V. Scott 10/3/21 vs. Pittsburgh: K. Barnes, K. King, L. Hamilton, E. Jenkins

10/10/21 at Cincinnati: R. Douglas, J. Heflin, E. Jenkins, J. Myers, J. Smith, V. Scott

10/17/21 at Chicago: J. Heflin, D. Kelly, K. King, I. McDuffie, V. Scott

SEASON TOTALS: K. Barnes (1), J. Deguara(1), R. Douglas (1), L. Hamilton (3), J. Hanson (2), J. Heflin (4), E. Jenkins (3), D. Kelly (1), K. King (3), S. Jean-Charles (2), I. McDuffie (2), J. Myers (1), V. Scott (5), J. Smith (1).



Supplemental Stats



| GREEN BAY PACKE | ERS / REGU | LAR | SEASO | ON W | EEK 6 / | THRO | UGH | SUN | DAY, O | CTOBER 17, 2021 | | | | | | |
|-----------------------------|--------------|----------|-------|--------|----------|-------|------------------|------|------------|--|----------|-----------|----------|------------------|------------|------|
| | | | | | | | | | | RUSHING | NO. | YDS | S A1 | VG | LONG | TI |
| WON 5, LOST 1 | | | | | | LAFLE | UK | | 1 | Aaron Jones | 83 | 385 | 4 | .6 | 57 | : |
| 09/12 L | 3-38 | | | | Orleans | | | | ,242 | AJ Dillon | 49 | 225 | | .6 | 36 | (|
| 19/20 W | 35-17 | | | roit | | | | | ,240 | Aaron Rodgers | 14 | 27 | | .9 | 16 | : |
| 9/26 W | 30-28 | | | | rancisco |) | | | ,853 | Kylin Hill | 7 | 22 | | .1 | 8 | (|
| 0/03 W | 27-17 | | | sbur | | | | | ,281 | Randall Cobb | - 1 | 1 | | .0 | 1 | (|
| 0/10 W | 25-22 (OT |) | | Cincir | | | | | ,195 | Jordan Love | 3 | -3 | | 1.0 | -1 | (|
| 0/17 W | 24-14 | | at C | Chica | go | | | 62, | ,332 | TEAM | 157 | 657 | | .2 | 57 | 4 |
| | 2021 | I TEA | M STA | ATIS | TICS | | | | | OPPONENTS | 145 | 651 | 4 | .5 | 26 | |
| IRST DOWNS | | | | | | | GB 26 | | PP. 123 | RECEIVING | TAR | NO. | YDS | AVG | | |
| Rush | ina | | | | | | 2 6 35 | | 45 | Davante Adams | 66 | 46 | 668 | 14.5 | | |
| | | | | | | | აა 77 | | 69 | Aaron Jones | 23 | 21 | 166 | 7.9 | 26 | |
| Passi | | | | | | | 14 | | 9 | Robert Tonyan | 20 | 11 | 92 | 8.4 | 22t | |
| Penal | | ~ / A ++ | | | | 26/ | | 00 | 9 1/66 | Marquez Valdes- | 16 | 6 | 76 | 12.7 | 47 | |
| | Down-Mad | | | | | | | | | Scantling | 15 | 10 | 124 | 12.4 | 42 | |
| | Down Effici | | | | | 40.6 | | 43. | | Allen Lazard | | | | | | |
| | h Down-Ma | | | | | | 3/6 | | /10 | Randall Cobb | 14 | 11 | 157 | 14.3 | | : |
| | h Down Effi | cienc | y | | | 50.0 | | 50. | | AJ Dillon | 10 | 9 | 88 | 9.8 | 24 | |
| OTAL NET YARDS | | | | | | 2,0 | | | 890 | Marcedes Lewis | 7 | 6 | 77 | 12.8 | | |
| | Per Game | | | | | 343 | | | 5.0 | Malik Taylor | 3 | 2 | 14 | 7.0 | . 7 | |
| Total | | | | | | | 64 | | 361 | Amari Rodgers | 2 | 2 | 33 | 16.5 | | |
| | Per Play | | | | | | 5.7 | | 5.2 | Josiah Deguara | 2 | 2 | 8 | 4.0 | 4 | (|
| IET YARDS RUSH | | | | | | | 57 | | 651 | Equanimeous St. Brown | 2 | 1 | 0 | 0.0 | 0 | (|
| | Per Game | | | | | 109 | | | 8.5 | Kylin Hill | 1 | 1 | 5 | 5.0 | 5 | (|
| | Rushes | | | | | | 57 | | 145 | Aaron Rodgers | 1 | 1 | -4 | -4.0 | | (|
| Avg. | Per Rush | | | | | | 1.2 | | 4.5 | TEAM | 182 | 129 | 1,504 | 11.7 | | 12 |
| IET YARDS PAŠSI | | | | | | 1,4 | | | 239 | OPPONENTS | 194 | 134 | 1,341 | 10.0 | 70t | 10 |
| Avg. l | Per Game | | | | | 234 | 1.0 | 20 | 06.5 | INTERCEPTIONS | NO | VD | | | 1.0110 | TE |
| Sacke | ed/Yards Lo | st | | | | 14/1 | 00 | 14/ | 102 | INTERCEPTIONS | NO. 2 | YDS 15 | | VG '.5 | LONG 13 | |
| Gross | s Yards | | | | | 1,5 | 04 | 1, | 341 | De'Vondre Campbell | 1 | | | .o 0.0 | | |
| Atten | npts/Comple | etions | | | | 193/1 | 29 | 202/ | 134 | Jaire Alexander | 1 | 30 0 | | J.U 1.0 | 30 0 | |
| | of Completio | | | | | 66.8 | | 66. | 3% | Eric Stokes | | | | | | 9 |
| | ntercepted | | | | | | 3 | | 6 | Darnell Savage | 1 | 0 | | 1.0 | 0 | (|
| PUNTS/AVERAGE | | | | | | 18/47 | .4 | 20/4 | 4.0 | Adrian Amos | 1 | 0 | | 1.0 | 0 | (|
| | unting Aver | ane | | | | 42 | | | 9.5 | TEAM | 6 | 45 | | .5 | 30 | |
| UNT RETURN/AV | | ugo | | | | 8/6 | | | 9.1 | OPPONENTS | 3 | 128 | 3 42 | 2.7 | 53 | 1 |
| ICKOFF RETURN/ | | | | | | 10/19 | | 16/3 | | FUMBLES | FUN | l LS1 | | F | REC | TI |
| NTERCEPTION RE | | | | | | 6/7 | | 3/4 | | Aaron Jones | 2 | 1 | | 0 | 0 | " |
| ENALTIES/YARDS | | | | | | 25/2 | | 33/ | | | 1 | i | | Ö | ő | |
| UMBLES/BALL LO | | | | | | | 3/2 | | 6/3 | Jordan Love | 3 | 2 | | 0 | 0 | - |
| OUCHDOWNS | ,,,, | | | | | | 16 | | 18 | TEAM OPPONENTS | ა 6 | 3 | | 0 | 2 | |
| Rush | ing | | | | | | 4 | | 5 | | - | | | - | | |
| Passi | ng | | | | | | 12 | | 13 | | NO. | YDS AV | | TB | IN | LG I |
| Retur | ns | | | | | | 0 | | 0 | Corey Bojorquez | 18 | 853 47. | | 1 | 6 | 82 (|
| EXTRA POINTS/AT | TEMPTS | | | | | 15/ | 16 | 17 | /17 | TEAM | 18 | | 4 42.2 | 1 | 6 | 82 (|
| TWO POINT CONVI | | Γ. | | | | | 0/0 | | 1/1 | OPPONENTS | 20 | 880 44. | 0 39.5 | 2 | 12 | 59 (|
| IELD GOALS/ATTI | | | | | | 11/ | | | 3/5 | PUNT RETURNS | RET | FC | YDS | AVG | LON | G TI |
| AVG. TIME OF POS | SSESSION | | | | | 30: | 59 | 29 | :01 | Amari Rodgers | 8 | 3 | 50 | 6.3 | 17 | - (|
| SCORE BY PERIOD | S | 01 | 02 | 7 | 03 | 04 | | OT | PTS | TEAM | 8 | 3 | 50 | 6.3 | 17 | |
| EAM | | 17 | 60 | | 34 | 30 | | 3 | 144 | OPPONENTS | 8 | 2 | 73 | 9.1 | 14 | |
| PPONENTS | | 31 | 41 | | 14 | 50 | | ŏ | 136 | KICKOFF RETURNS | NO. | YDS | | VG | LONG | TE |
| CORING | TD | RU | PA | RT | K-PAT | FG 2 | PT | S | PTS | Kylin Hill | NU. | 186 | A 20 | 0.7 | 41 | - " |
| Mason Crosby | TD | 0 | 0 | 0 | | 11/1 | 0 | 0 | 48 | Aaron Jones | 1 | 10 | | 0.0 | 10 | i |
| nason crosby | U | U | U | U | 15/16 | 4 | U | U | 48 | | 10 | 196 | | 3.6 | 41 | |
| aron Jones | 6 | 2 | 4 | 0 | 0/0 | 0/0 | 0 | 0 | 36 | TEAM | | | | | | |
| aron Jones Davante Adams | 2 | 0 | 2 | 0 | 0/0 | 0/0 | 0 | 0 | 12 | OPPONENTS | 16 | 487 | 30 |).4 | 68 | 1 |
| | 2 | 0 | 2 | 0 | 0/0 | 0/0 | 0 | 0 | | FIELD GOALS | 1-19 | 20-2 | g 30 | -39 | 40-49 | 50- |
| Randall Cobb | 2 | 2 | 0 | 0 | 0/0 | 0/0 | 0 | 0 | 12 | Mason Crosby | 0/0 | 3/3 | | /4 | 3/4 | 2/ |
| aron Rodgers | 1 | 0 | 1 | 0 | | | 0 | 0 | 12 | TEAM | 0/0 | 3/3 | | /4 | 3/4 | 2/ |
| J Dillon | 1 | 0 | 1 | 0 | 0/0 | 0/0 | 0 | 0 | 6 | OPPONENTS | 0/0 | 0/0 | | /0 | 2/3 | 1/ |
| llen Lazard | | | | | 0/0 | 0/0 | | | 6 | | -,- | | | | | |
| Robert Tonyan | 1 | 0 | 1 | 0 | 0/0 | 0/0 | 0 | 0 | 6 | Mason Crosby: (39G) (-) (5 36WL, 51WL, 40WL, 49G) OPP: (44G) (43G) (52G) (5 | 54G, 3 | 8G, 51G) | (26G, 29 | G) (44 | G, 44G, | 22G, |
| Marquez Valdes- | 1 | 0 | 1 | 0 | 0/0 | 0/0 | 0 | 0 | 6 | 36WL, 51WL, 40WL, 49G) | (39G) | | | | | |
| Scantling | 16 | 4 | 12 | 0 | 45.40 | 44/4 | n | 0 | 144 | UPP: (44G) (43G) (52G) (5 | /KU, | 49WL) | | | | |
| EAM | 16 | 4 | 12 | U | 15/16 | 11/1 | U | U | 144 | | | | | | | |
| PPONENTS | 18 | 5 | 13 | 0 | 17/17 | | 1 | 0 | 136 | | | | | | | |
| ALLONEM 19 | 10 | J | 10 | U | 17/17 | 3/3 | | U | 100 | | | | | | | |

| 2-Ft Colly. TWI 0-0, OFF | . 1-1 | | | | | | | | | | | | |
|--------------------------|-------|-----|-------|------|---------|----|-----|-----|------|------|------|------|--------|
| PASSING | ATT | CMP | YDS | CMP% | YDS/ATT | TD | TD% | INT | INT% | LONG | SACK | LOST | RATING |
| Aaron Rodgers | 186 | 124 | 1,436 | 66.7 | 7.7 | 12 | 6.5 | 3 | 1.6 | 59 | 13.0 | 96 | 104.6 |
| Jordan Love | 7 | 5 | 68 | 71.4 | 9.7 | 0 | 0.0 | 0 | 0.0 | 32 | 1.0 | 4 | 102.1 |
| TEAM | 193 | 129 | 1,504 | 66.8 | 7.8 | 12 | 6.2 | 3 | 1.6 | 59 | 14 | 100 | 104.5 |
| OPPONENTS | 202 | 134 | 1,341 | 66.3 | 6.6 | 13 | 6.4 | 6 | 3.0 | 70t | 14 | 102 | 94.1 |

DEFENSIVE STATS

| | 202 | 1 REGULAR | SEASON G | REEN BA | Y PACKERS DEF | ENSIVE S | TATS | | | |
|-----------------|------|-------------|----------|---------|---------------|-----------|------|----|-----------|----|
| | 202 | I IILUOLIII | | ROUGH | | -110112 0 | | | | |
| PLAYER | SOLO | ASST. | TOTAL | TFL | SACKS/YDS. | QBH | FR | FF | INT./YDS. | PD |
| D. Campbell | 34 | 20 | 54 | 1 | 0.0/0.0 | 1 | 1 | 0 | 2/15 | 3 |
| A. Amos | 33 | 8 | 41 | 0 | 0.0/0.0 | 0 | 0 | 0 | 1/0 | 1 |
| K. Clark | 14 | 12 | 26 | 5 | 3.0/38.0 | 5 | 1 | 0 | 0/0 | 0 |
| K. Barnes | 16 | 6 | 22 | 1 | 1.0/8.0 | 1 | 1 | 0 | 0/0 | 0 |
| E. Stokes | 15 | 5 | 20 | 0 | 0.0/0.0 | 0 | 0 | 0 | 1/0 | 7 |
| D. Savage | 17 | 2 | 19 | 1 | 0.0/0.0 | 0 | 0 | 0 | 1/0 | 2 |
| D. Lowry | 10 | 9 | 19 | 1 | 1.5/11.0 | 3 | 0 | 0 | 0/0 | 2 |
| R. Gary | 9 | 9 | 18 | 1 | 1.5/8.0 | 11 | 0 | 0 | 0/0 | 0 |
| J. Alexander | 9 | 4 | 13 | 0 | 0.0/0.0 | 0 | 0 | 0 | 1/30 | 3 |
| P. Smith | 8 | 5 | 13 | 2 | 2.0/7.0 | 6 | 0 | 0 | 0/0 | 0 |
| O. Burks | 7 | 5 | 12 | 1 | 0.5/2.0 | 2 | 0 | 0 | 0/0 | 0 |
| K. Keke | 4 | 7 | 11 | 0 | 1.0/6.0 | 0 | 0 | 1 | 0/0 | 1 |
| K. King | 7 | 3 | 10 | 0 | 0.0/0.0 | 1 | 0 | 0 | 0/0 | 1 |
| T. Lancaster | 4 | 5 | 9 | 0 | 0.0/0.0 | 0 | 0 | 0 | 0/0 | 0 |
| T. Slaton | 4 | 4 | 8 | 0 | 1.0/4.5 | 2 | 0 | 0 | 0/0 | 0 |
| C. Sullivan | 5 | 2 | 7 | 0 | 0.0/0.0 | 0 | 0 | 0 | 0/0 | 1 |
| J. Garvin | 5 | 1 | 6 | 1 | 1.5/7.5 | 4 | 0 | 0 | 0/0 | 0 |
| H. Black | 4 | 2 | 6 | 0 | 0.0/0.0 | 0 | 0 | 0 | 0/0 | 0 |
| R. Douglas | 5 | 0 | 5 | 0 | 0.0/0.0 | 0 | 0 | 0 | 0/0 | 0 |
| I. Yiadom | 4 | 1 | 5 | 0 | 0.0/0.0 | 0 | 0 | 0 | 0/0 | 0 |
| T. Summers | 4 | 0 | 4 | 0 | 0.0/0.0 | 0 | 0 | 0 | 0/0 | 0 |
| C. Rivers | 2 | 0 | 2 | 0 | 0.0/0.0 | 0 | 0 | 0 | 0/0 | 0 |
| S. Jean-Charles | 1 | 0 | 1 | 0 | 0.0/0.0 | 0 | 0 | 0 | 0/0 | 0 |
| Z. Smith | 1 | 0 | 1 | 0 | 0.0/0.0 | 0 | 0 | 0 | 0/0 | 0 |
| L. Hamilton | 0 | 0 | 0 | 0 | 0.0/0.0 | 1 | 0 | 0 | 0/0 | 0 |
| TOTALS | 222 | 110 | 332 | 14 | 13.0/92.0 | 37 | 3 | 1 | 6/45 | 21 |

DEFENSIVE SCORES

INT (0)

FR (0)

Safety (0)

SPECIAL TEAMS BIG PLAYS

FR (0)

Regular Season defensive and special teams statistics are based on press box statistics.

SPECIAL TEAMS STATS

| | | - 1 | 2021 REGUL | AR SEASON SPECI | AL TEAMS STATS | 3 | | |
|--------------------------|---------|------|------------|-----------------|----------------|---------|----------|-----------|
| PLAYER | TACKLES | SOLO | ASSISTS | FOR FUMBLES | FUMBLE REC | BLKD FG | BLKD PAT | BLKD PUNT |
| Henry Black | 4 | 3 | 1 | 0 | 0 | 0 | 0 | 0 |
| Equanimeous St. Brown | 4 | 3 | 1 | 0 | 0 | 0 | 0 | 0 |
| Oren Burks | 3 | 2 | 1 | 0 | 0 | 0 | 0 | 0 |
| Ty Summers | 3 | 2 | 1 | 0 | 0 | 0 | 0 | 0 |
| Isaac Yiadom | 3 | 3 | 0 | 0 | 0 | 0 | 0 | 0 |
| Tyler Davis | 2 | 2 | 0 | 0 | 0 | 0 | 0 | 0 |
| Shemar Jean- Charles | 2 | 1 | 1 | 0 | 0 | 0 | 0 | 0 |
| De'Vondre Campbell | 1 | 1 | 0 | 0 | 0 | 0 | 0 | 0 |
| Mason Crosby | 1 | 1 | 0 | 0 | 0 | 0 | 0 | 0 |
| Kylin Hill | 1 | 1 | 0 | 0 | 0 | 0 | 0 | 0 |
| Allen Lazard | 1 | 1 | 0 | 0 | 0 | 0 | 0 | 0 |
| Chandon Sullivan | 1 | 1 | 0 | 0 | 0 | 0 | 0 | 0 |
| Malik Taylor | 1 | 0 | 1 | 0 | 0 | 0 | 0 | 0 |
| 2021 TOTALS | 27 | 21 | 6 | 0 | 0 | 0 | 0 | 0 |
| OPPONENTS | 21 | 16 | 5 | 0 | 0 | 0 | 0 | 0 |

OPPONENT STATS

| | | | | | | | ~ | • | ~ | | III O I AI O | | | | | | | | |
|----------------|------------------------|----------------|--------|-------|------------------|--------|-------|-------------------------|---------|------------------|-------------------------|-------------|-------|--------------|---------|--------------------|---------------------|----|-------------------|
| WASHINGTON | N FOOTB | ALL TE | AM / I | REGU | LAR | SEASO! | WEE | K 6 / | THRO | UGH S | UNDAY, OCTOBER 17, 2021 | | | | | | | | |
| WON O LOCK | | | | | | | DOM D | WED | . (0.0) | MATO) | RUSHING | NO. | | YDS | А | VG | LONG | | TD |
| WON 2, LOST | | | | | | | RON R | IVER | | | A. Gibson | 89 | | 357 | | 4.0 | 27 | | 3 |
| 09/12 09/16 | L W | 16-20 30-29 | | | | argers | | | | ,753 .118 | T. Heinicke | 25 | | 127 | | 5.1 | 20 | | - 1 |
| 09/16 | L VV | 21-43 | | | Y. Gia Buffal | | | | | .434 | J. McKissic | 25 | | 100 | | 4.0 | 11 | | - 1 |
| 10/03 | W | 34-30 | | | Buna Atlani | | | | | | J. Patterson | 9 | | 28 | | 3.1 | 9 | | 0 |
| 10/03 | L | 22-33 | | | w Orl | | | | | ,259 .137 | D. Carter | 2 | | 13 | | 6.5 | 11 | | 0 |
| 10/10 | Ĺ | 13-31 | | | w on nsas | | | | | ,137 | C. Samuel | 1 | | 8 | | B.0 | 8 | | 0 |
| 10/17 | - | | | | | - | | | JI | ,522 | C. Sims | 1 | | 7 | | 7.0 | 7 | | 0 |
| | | 20: | 21 TE/ | AM ST | ATIST | TICS | | | | | R. Fitzpatrick | 1 | | 2 | | 2.0 | 2 | | 0 |
| | | | | | | | | WAS | | PP. | D. Brown | 1 | | -4 | | 4.0 | -4 | | 0 |
| FIRST DOWNS | | | | | | | | 120 | | 148 | TEAM | 154 | | 638 | | 1.1 | 27 | | 5 |
| | Rushing | | | | | | | 42 | | 39 | OPPONENTS | 169 | 9 | 681 | 4 | 4.0 | 46 | | 6 |
| | Passing | | | | | | | 62 | | 98 | RECEIVING | TAR | NO | | YDS | AVG | LON | IG | TD |
| | Penalty | | /844 | | | | | 16 | - | 11 | T. McLaurin | 57 | 3 | 3 | 428 | 13.0 | 37 | | 3 |
| | Third Dov | | | | | | | 25/73 4.2% | | 2/90 .8% | J. McKissic | 28 | 2 | | 215 | 10.2 | 56 | | - 1 |
| | Third Dov Fourth Do | | | | | | 3 | 4.2% 6/10 | 3/ | 2/4 | A. Humphries | 22 | 1 | 5 | 149 | 9.9 | 27 | | 0 |
| | Fourth Do | | | | | | c | 0.0% | E0 | .0% | R. Seals-Jones | 20 | 1 | | 137 | 11.4 | 39 | | 2 |
| TOTAL NET YAI | | IWII EIIIC | lency | | | | | 2,017 | | 538 | D. Brown | 20 | 8 | | 81 | 10.1 | 22 | | 0 |
| | Avg. Per (| Same | | | | | | 336.2 | | 23.0 | A. Gibson | 16 | 1: | | 119 | 9.9 | 73 | t | 1 |
| | Total Play | | | | | | | 364 | | 423 | L. Thomas | 14 | 1: | | 117 | 9.8 | 24 | | 2 |
| | Avg. Per f | | | | | | | 5.5 | | 6.0 | D. Carter | 10 | 5 | | 86 | 17.2 | 26 | | 0 |
| NET YARDS RU | | iuy | | | | | | 638 | | 681 | C. Samuel | 5 | 4 | | 19 | 4.8 | 10 | | 0 |
| | Avg. Per (| Game | | | | | | 106.3 | | 13.5 | C. Sims | 3 | 2 | | 32 | 16.0 | 17 | | 0 |
| | Total Rus | | | | | | | 154 | | 169 | J. Patterson | 2 | 2 | | 9 | 4.5 | 11 | | 0 |
| | Avg. Per F | | | | | | | 4.1 | | 4.0 | D. Milne | 2 | 1 | | 6 | 6.0 | 6 7 | | 0 |
| NET YARDS PA | | | | | | | 1 | .379 | 1. | 857 | J. Bates | 1 | 1 | | 7 -2 | 7.0 -2.0 | -2 | | 0 |
| | Avg. Per 0 | Game | | | | | : | 229.8 | 30 | 09.5 | T. Heinicke | | | | | | | | 0 |
| ; | Sacked/Ya | ards Los | t | | | | | 6/24 | 12 | 2/47 | TEAM | 201 | 12 | | 1,403 | 10.9 | 73 | | 9 |
| | Gross Yar | rds | | | | | | ,403 | 1, | 904 | OPPONENTS | 235 | 15 | 98 | 1,904 | 12.1 | 72 | t | 16 |
| | Attempts/ | Complet | ions | | | | 204 | 1/129 | 242/ | 158 | INTERCEPTIONS | NO. | | YDS | | VG | LONG | | TD |
| 1 | Pct. of Co | mpletion | 1 | | | | 6 | 3.2% | 65 | .3% | C. Holcomb | 1 | | 23 | | 3.0 | 23 | | 0 |
| | Had Interd | cepted | | | | | | 6 | | 4 | B. McCain | 1 | | 5 | | 5.0 | 5 | | 0 |
| PUNTS/AVERA | | | | | | | 21 | 49.7 | 18/4 | | W. Jackson III | 1 | | 0 | | 0.0 | 0 | | 0 |
| | Net Puntir | ng Avera | ge | | | | | 42.6 | | 12.4 | K. Fuller | 1 | | 0 | | 0.0 | 0 | | 0 |
| PUNT RETURN, | | | | | | | | 4/9.5 | | 9.8 | TEAM | 4 | | 28 | | 7.0 | 23 | | 0 |
| KICKOFF RETU | | | | | | | | 25.8 | | 22.9 | OPPONENTS | 6 | | 42 | 7 | 7.0 | 26 | | 0 |
| INTERCEPTION | | /AVG. | | | | | | 4/7.0 | | 7.0 | FUMBLES | FUN | VI. | LST | | FF | REC | | TD |
| PENALTIES/YA | | | | | | | 3 | 9/341 | 40/ | 333 | A. Gibson | 3 | | 2 | | 0 | 0 | | 0 |
| FUMBLES/BALI | | | | | | | | 6/3 | | 6/3 | L. Thomas | 1 | | 1 | | 0 | 1 | | ō |
| TOUCHDOWNS | | | | | | | | 15 | | 22 | C. Roullier | 1 | | 0 | | 0 | 0 | | 0 |
| | Rushing | | | | | | | 5 | | 6 | R. Fitzpatrick | 1 | | 0 | | 0 | 0 | | 0 |
| | Passing | | | | | | | 9 | | 16 | T. Heinicke | - 1 | | 0 | | 0 | 2 | | 0 |
| EXTRA POINTS | Returns | T0 | | | | | | 1 10/12 | | 0 3/20 | TEAM | 7 | | 3 | | 0 | 3 | | 0 |
| TWO POINT CO | | | | | | | | 0/3 | 10 | 0/2 0/2 | OPPONENTS | 6 | | 3 | | 0 | - 1 | | 0 |
| FIELD GOALS/A | | | | | | | | _{0/3} 12/14 | 11 | 2/12 | PUNTING | NO. | YDS | AVG | NET | ТВ | IN | LG | В |
| AVG. TIME OF | | | | | | | | 28:05 | | 1:55 | T. Way | 21 | 1,043 | 49.7 | 42.6 | | 6 | 66 | 0 |
| | | ,,,,,,, | | | | | | .0.00 | | | TEAM | 21 | 1.043 | | | | 6 | 66 | 0 |
| SCORE BY PER | IODS | | Q1 | | 12 | Q3 | Q4 | | OT | PTS | OPPONENTS | 18 | 802 | 44.6 | | | 8 | 60 | 0 |
| TEAM | | | 12 | | 64 | 22 | 38 | | 0 | 136 | | | | | | | | | |
| OPPONENTS | | | 38 | 5 | 9 | 32 | 57 | | 0 | 186 | PUNT RETURNS | RET | F | | YDS | AVG | LON | IG | TD |
| SCORING | | TD | RU | PA | RT | K-PAT | FG | 2PT | S | PTS | D. Carter | 4 | 4 | | 38 | 9.5 | 14 | | 0 |
| D. Hopkins | | 0 | 0 | 0 | 0 | 10/12 | | 0 | 0 | 46 | TEAM | 4 | 4 | | 38 | 9.5 | 14 | | 0 |
| A. Gibson | | 4 | 3 | 1 | 0 | 0/0 | 0/0 | 0 | 0 | 24 | OPPONENTS | 13 | 4 | 1 | 128 | 9.8 | 31 | | 0 |
| T. McLaurin | | 3 | 0 | 3 | 0 | 0/0 | 0/0 | 0 | 0 | 18 | KICKOFF RETURNS | NO. | | YDS | Α | VG | LONG | | TD |
| J. McKissic | | 2 | 1 | 1 | 0 | 0/0 | 0/0 | 0 | 0 | 12 | D. Carter | 17 | | 438 | | 5.8 | 101t | | 1 |
| R. Seals-Jones | | 2 | 0 | 2 | 0 | 0/0 | 0/0 | 0 | 0 | 12 | TEAM | 17 | | 438 | 2 | 5.8 | 101t | | 1 |
| L. Thomas | | 2 | 0 | 2 | 0 | 0/0 | 0/0 | 0 | 0 | 12 | OPPONENTS | 8 | | 183 | | 2.9 | 32 | | 0 |
| D. Carter | | 1 | 0 | 0 | 1 | 0/0 | 0/0 | 0 | 0 | 6 | FIELD GOALS | | | 00.00 | ~- | | 40.40 | | |
| T. Heinicke | | 1 | 1 | 0 | 0 | 0/0 | 0/0 | 0 | 0 | 6 | | 1-19 0/0 | | 20-29 3/3 | | 1-39 2/2 | 40-49 6/7 | | 50+ 1/2 |
| TEAM | | 15 | 5 | 9 | 1 | 10/12 | | 0 | 0 | 136 | D. Hopkins TEAM | 0/0 | | 3/3 | | 2/2 | 6/7 | | 1/2 |
| OPPONENTS | | 22 | 6 | 16 | 0 | 18/20 | 12/12 | 0 | 0 | 186 | IEAW | U/U | | 3/3 | - 4 | LIK | 0/1 | | 1/2 |

2-Pt Conv: J. McKissic 0, **TM** 0-3, **OPP** 0-2

D. Hopkins: (30G, 43G, 48G, 51WL) (49G, 37G, 43G) (-) (21G) (45G, 23G, 24G) (50G, 43G, 42WL) **OPP:** (33G, 27G) (23G, 47G, 52G, 55G, 35G) (21G, 48G, 29G) (25G) (52G)

5/5

2/2

2/2

0/0

| | | | | | | | ,, | (===, . | ,, . | ,, (- | ,, . | , (, , | () |
|----------------|-----|-----|-------|------|---------|----|-----|---------|------|-------|------|--------|--------|
| PASSING | ATT | CMP | YDS | CMP% | YDS/ATT | TD | TD% | INT | INT% | LONG | SACK | LOST | RATING |
| T. Heinicke | 198 | 126 | 1,390 | 63.6 | 7.0 | 9 | 4.5 | 6 | 3.0 | 73t | 5.0 | 22 | 86.9 |
| R. Fitzpatrick | 6 | 3 | 13 | 50.0 | 2.2 | 0 | 0.0 | 0 | 0.0 | 6 | 1.0 | 2 | 56.3 |
| TEAM | 204 | 129 | 1,403 | 63.2 | 6.9 | 9 | 4.4 | 6 | 2.9 | 73t | 6 | 24 | 85.9 |
| OPPONENTS | 242 | 158 | 1,904 | 65.3 | 7.9 | 16 | 6.6 | 4 | 1.7 | 72t | 12 | 47 | 104.4 |

OPPONENTS

OFFENSE - TEAM STATS - GAME-BY-GAME

| 4 | | | | | | . ~ . | | | | 2.2. | | | | | | | | |
|------------------------------------|---------|--------|---------|--------|----------|----------|-------|----------|---------|-------|--------|-------|-------|----------|-------|--------|----------|--------|
| | | | | | | ASON PA | | | | | | | | | | | | |
| | 09/12 | 09/20 | 09/26 | 10/03 | 10/10 | 10/17 | 10/24 | | | 11/14 | | 11/28 | 12/12 | | 12/25 | 01/02 | 01/09 | |
| | @ NO | DET | @ SF | PIT | @ CIN | @ CHI | WAS | @ ARI | @ KC | CEA | @ | LAD | СПІ | @ BAL | CLE | MIN | @ DET | Totals |
| FIDET DOWNE | NU | DET | 51 | PII | CIN | СПІ | WAS | AKI | KU. | SEA | IVIIIV | LAR | CHI | BAL | ULE | IVIIIV | DEI | Totals |
| FIRST DOWNS Total | 14 | 25 | 21 | 23 | 21 | 22 | | | | | | | | | | | | 126 |
| | 2 | 5 | 5 | 9 | 4 | 10 | | | | | | | | | | | | 35 |
| Rushing Passing | 9 | 16 | 13 | 13 | 16 | 10 | | | | | | | | | | | | 77 |
| Penalty | 3 | 4 | 3 | 1 | 1 | 2 | | | | | | | | | | | | 14 |
| | | | | | | | | | | | | | | | | | | |
| THIRD DOWNS Attempts | 10 | 9 | 11 | 15 | 11 | 8 | | | | | | | | | | | | 64 |
| Converted | 1 | 5 | 5 | 9 | 4 | 2 | | | | | | | | | | | | 26 |
| Percentage | | 55.6% | 45.5% | | 36.4% | 25.0% | | | | | | | | | | | | 40.6% |
| FOURTH DOWNS | 10.070 | 00.070 | 10.070 | 00.070 | 00.170 | 20.070 | | | | | | | | | | | | 10107 |
| Attempts | 3 | 0 | 1 | 1 | 0 | 1 | | | | | | | | | | | | 6 |
| Converted | 2 | 0 | Ö | Ö | 0 | i | | | | | | | | | | | | 3 |
| Percentage | 66.7% | 0 | 0.0% | 0.0% | 0 | 100.0% | | | | | | | | | | | | 50.0% |
| TOT. OFFENSE | 00.770 | - | 0.070 | 0.070 | - | 100.070 | | | | | | | | | | | | 00.070 |
| Net Yards | 229 | 323 | 353 | 367 | 466 | 323 | | | | | | | | | | | | 2,061 |
| Plays | 52 | 61 | 59 | 72 | 63 | 57 | | | | | | | | | | | | 364 |
| Avg./Play | 4.4 | 5.3 | 6.0 | 5.1 | 7.4 | 5.7 | | | | | | | | | | | | 5.7 |
| RUSHING | | | | | | | | | | | | | | | | | | |
| Net Yards | 43 | 96 | 100 | 131 | 133 | 154 | | | | | | | | | | | | 657 |
| Rush. Att. | 15 | 31 | 25 | 33 | 22 | 31 | | | | | | | | | | | | 157 |
| Avg./Att. | 2.9 | 3.1 | 4.0 | 4.0 | 6.0 | 5.0 | | | | | | | | | | | | 4.2 |
| PASSING | | | | | | | | | | | | | | | | | | |
| Net Yards | 186 | 227 | 253 | 236 | 333 | 169 | | | | | | | | | | | | 1.404 |
| Attempts | 35 | 27 | 33 | 36 | 39 | 23 | | | | | | | | | | | | 193 |
| Completions | 20 | 22 | 23 | 20 | 27 | 17 | | | | | | | | | | | | 129 |
| Intercepted | 2 | 0 | 0 | 0 | 1 | 0 | | | | | | | | | | | | 3 |
| Gross Yards | 201 | 255 | 261 | 248 | 344 | 195 | | | | | | | | | | | | 1,504 |
| Sacked | 2.0 | 3.0 | 1.0 | 3.0 | 2.0 | 3.0 | | | | | | | | | | | | 14.0 |
| Yards Lost | 15 | 28 | 8 | 12 | 11 | 26 | | | | | | | | | | | | 100 |
| ADVANCES | | | | | | | | | | | | | | | | | | |
| Rushes | 15 | 31 | 25 | 33 | 22 | 31 | | | | | | | | | | | | 157 |
| Completions | 20 | 22 | 23 | 20 | 27 | 17 | | | | | | | | | | | | 129 |
| Totals | 35 | 53 | 48 | 53 | 49 | 48 | | | | | | | | | | | | 286 |
| Total Drives | 9 | 10 | 10 | 11 | 13 | 9 | | | | | | | | | | | | 62 |
| PENALTIES | | | | | | | | | | | | | | | | | | |
| Number | 5 | 5 | 7 | 3 | 2 | 3 | | | | | | | | | | | | 25 |
| Yards | 33 | 50 | 87 | 25 | 10 | 51 | | | | | | | | | | | | 256 |
| FUMBLES | | | | _ | | - | | | | | | | | | | | | |
| Number | 1 | 0 | 1 | 1 | 0 | 0 | | | | | | | | | | | | 3 |
| Lost | 1 | 0 | 0 | 1 | 0 | Ō | | | | | | | | | | | | 2 |
| PUNTING | | | | | | | | | | | | | | | | | | |
| Yards | 176 | 140 | 164 | 138 | 67 | 168 | | | | | | | | | | | | 853 |
| Punts | 4 | 3 | 3 | 3 | 2 | 3 | | | | | | | | | | | | 18 |
| Net Avg. | 40.8 | 43.3 | 47.0 | 41.3 | 32.5 | 45.7 | | | | | | | | | | | | 42.2 |
| Gross Avg. | 44.0 | 46.7 | 54.7 | 46.0 | 33.5 | 56.0 | | | | | | | | | | | | 47.4 |
| SCORING | | | | | | | | | | | | | | | | | | |
| Points | 3 | 35 | 30 | 27 | 25 | 24 | | | | | | | | | | | | 144 |
| Q1 | 0 | 7 | 10 | 0 | 0 | 0 | | | | | | | | | | | | 17 |
| Q2 | 3 | 7 | 7 | 17 | 16 | 10 | | | | | | | | | | | | 60 |
| Q3 | 0 | 14 | 0 | 10 | 3 | 7 | | | | | | | | | | | | 34 |
| Q4 | 0 | 7 | 13 | 0 | 3 | 7 | | | | | | | | | | | | 30 |
| OT | 0 | 0 | 0 | 0 | 3 | 0 | | | | | | | | | | | | 3 |
| TD Rushing | 0 | 1 | 1 | 1 | 0 | 1 | | | | | | | | | | | | 4 |
| TD Passing | 0 | 4 | 2 | 2 | 2 | 2 | | | | | | | | | | | | 12 |
| TD KO Returns | 0 | 0 | 0 | 0 | 0 | 0 | | | | | | | | | | | | 0 |
| TD Punt Returns | 0 | 0 | 0 | 0 | 0 | 0 | | | | | | | | | | | | 0 |
| TD Sp. Teams | 0 | 0 | 0 | 0 | 0 | 0 | | | | | | | | | | | | 0 |
| TD Def. Returns | 0 | 0 | 0 | 0 | 0 | 0 | | | | | | | | | | | | 0 |
| FG Attempts | 1 | 0 | 3 | 2 | 7 | 1 | | | | | | | | | | | | 14 |
| | 1 | 0 | 3 | 2 | 4 | 1 | | | | | | | | | | | | 11 |
| FG Made | | | | | | | | | | | | | | | | | | |
| FG Made Safety | 0 | 0 | 0 | 0 | 0 | 0 | | | | | | | | | | | | 0 |
| FG Made Safety 2-Pt Attempts | 0 | 0 | 0 | 0 | 0 | 0 | | | | | | | | | | | | 0 |
| FG Made Safety | 0 | | | | | | | | | | | | | | | | | |

DEFENSE - TEAM STATS - GAME-BY-GAME

| | | | 0004 DI | | 05400 | N DAOI | /EDO | 0.000 | DW (| 0.0.00 | DEE | LUGE | | | | | | |
|--------------------------|------------|----------|------------|----------|------------|------------|-------|------------|------------|--------|------------|-------|-------|------------|-------|--------|------------|----------|
| | 00/40 | _ | | | R SEASO | _ | | _ | | | | | 40/40 | 10/10 | 10/05 | 04/00 | 04/00 | |
| | 09/12 @ | 09/20 | 09/26 @ | 10/03 | 10/10 @ | 10/17 @ | 10/24 | 10/28 @ | 11/U/ @ | 11/14 | 11/21 @ | 11/28 | 12/12 | 12/19 @ | 12/25 | 01/02 | 01/09 @ | |
| | NO | DET | SF | PIT | CIN | - | WAS | - | KC | SΕΔ | - | ΙΔΒ | СНІ | _ | CLE | MIN | - | Totals |
| FIRST DOWNS | IVO | DLI | OI . | | Ollv | OIII | WAO | AIII | INU | ULA | IVIIIV | LAIT | OIII | DAL | OLL | IVIIIV | DLI | Totals |
| Total | 22 | 19 | 26 | 17 | 18 | 21 | | | | | | | | | | | | 123 |
| Rushing | 11 | 7 | 6 | 5 | 6 | 10 | | | | | | | | | | | | 45 |
| Passing | 10 | 11 | 15 | 11 | 12 | 10 | | | | | | | | | | | | 69 |
| Penalty | 1 | 1 | 5 | 1 | 0 | 1 | | | | | | | | | | | | 9 |
| THIRD DOWNS | | | | | | | | | | | | | | | | | | |
| Attempts | 10 | 9 | 11 | 11 | 14 | 11 | | | | | | | | | | | | 66 |
| Converted | 5 | 4 | 7 | 4 | 5 | 4 | | | | | | | | | | | | 29 |
| Percentage | 50.0% | 44.4% | 63.6% | 36.4% | 35.7% | 36.4% | | | | | | | | | | | | 43.9% |
| FOURTH DOWNS | | | | | | | | | | | | | | | | | | |
| Attempts | 2 | 2 | 0 | 2 | 2 | 2 | | | | | | | | | | | | 10 |
| Converted | 2 | 0 | 0 | 0 | 2 | 1 | | | | | | | | | | | | 5 |
| Percentage | 100.0% | 0.0% | 0 | 0.0% | 100.0% | 50.0% | | | | | | | | | | | | 50.0% |
| TOT. OFFENSE | | | | | | | | | | | | | | | | | | |
| Net Yards | 322 | 344 | 298 | 282 | 367 | 277 | | | | | | | | | | | | 1,890 |
| Plays | 60 | 56 | 65 | 58 | 65 | 57 | | | | | | | | | | | | 361 |
| Avg./Play | 5.4 | 6.1 | 4.6 | 4.9 | 5.6 | 4.9 | | | | | | | | | | | | 5.2 |
| RUSHING | | | | | | | | | | | | | | | | | | |
| Net Yards | 171 | 108 | 67 | 62 | 103 | 140 | | | | | | | | | | | | 651 |
| Rush. Att. | 39 | 19 | 21 | 16 | 24 | 26 | | | | | | | | | | | | 145 |
| Avg./Att. | 4.4 | 5.7 | 3.2 | 3.9 | 4.3 | 5.4 | | | | | | | | | | | | 4.5 |
| PASSING | 45. | 000 | 001 | 000 | 001 | 407 | | | | | | | | | | | | 4 |
| Net Yards | 151 | 236 | 231 | 220 | 264 | 137 | | | | | | | | | | | | 1,239 |
| Attempts | 21 | 36 26 | 40 | 40 26 | 38 | 27 | | | | | | | | | | | | 202 |
| Completions | 15 0 | 26 | 25 1 | 26 | 26 2 | 16 1 | | | | | | | | | | | | 134 6 |
| Intercepted | 151 | 246 | 257 | 232 | 281 | 174 | | | | | | | | | | | | 1,341 |
| Gross Yards Sacked | 0.0 | 1.0 | 4.0 | 2.0 | 3.0 | 4.0 | | | | | | | | | | | | 14.0 |
| Yards Lost | 0.0 | 10 | 26 | 12 | 17 | 37 | | | | | | | | | | | | 102 |
| ADVANCES | | | | | | | | | | | | | | | | | | |
| Rushes | 39 | 19 | 21 | 16 | 24 | 26 | | | | | | | | | | | | 145 |
| Completions | 15 | 26 | 25 | 26 | 26 | 16 | | | | | | | | | | | | 134 |
| Totals | 54 | 45 | 46 | 42 | 50 | 42 | | | | | | | | | | | | 279 |
| Total Drives | 9 | 9 | 10 | 11 | 12 | 8 | | | | | | | | | | | | 59 |
| PENALTIES | | | | | | | | | | | | | | | | | | |
| Number | 6 | 9 | 4 | 5 | 2 | 7 | | | | | | | | | | | | 33 |
| Yards | 36 | 78 | 86 | 34 | 21 | 54 | | | | | | | | | | | | 309 |
| FUMBLES | | | | | | | | | | | | | | | | | | |
| Number | 0 | 2 | 2 | 1 | 0 | 1 | | | | | | | | | | | | 6 |
| Lost | 0 | 1 | 1 | 1 | 0 | 0 | | | | | | | | | | | | 3 |
| PUNTING | | | | | | | | | | | | | | | | | | |
| Yards | 103 | 107 | 213 | 102 | 194 | 161 | | | | | | | | | | | | 880 |
| Punts | 2 | 2 | 4 | 3 | 5 | 4 | | | | | | | | | | | | 20 |
| Net Avg. | 43.0 | 52.5 | 46.8 | 34.0 | 33.0 | 36.3 | | | | | | | | | | | | 39.5 |
| Gross Avg. | 51.5 | 53.5 | 53.3 | 34.0 | 38.8 | 40.3 | | | | | | | | | | | | 44.0 |
| SCORING | | | | | | | | | | | | | | | | | | |
| Points | 38 | 17 | 28 | 17 | 22 | 14 | | | | | | | | | | | | 136 |
| Q1 | 3 | 7 | 0 | 7 | 7 | 7 | | | | | | | | | | | | 31 |
| Q2 | 14 | 10 | 7 | 3 | 7 | 0 | | | | | | | | | | | | 41 |
| Q3 | 7 | 0 | 7 | 0 | 0 | 0 | | | | | | | | | | | | 14 |
| Q4 | 14 | 0 | 14 | 7 | 8 | 7 | | | | | | | | | | | | 50 |
| OT TD Bushing | 0 | 0 | 0 | 0 1 | 0 1 | 0 | | | | | | | | | | | | 0 5 |
| TD Rushing TD Passing | 5 | 2 | 2 | 1 | 2 | 1 | | | | | | | | | | | | อ 13 |
| TD KO Returns | 0 | 0 | 0 | 0 | 0 | Ö | | | | | | | | | | | | 0 |
| TD Punt Returns | 0 | 0 | 0 | 0 | 0 | 0 | | | | | | | | | | | | Ö |
| TD Sp. Teams | 0 | 0 | 0 | 0 | 0 | 0 | | | | | | | | | | | | Ö |
| TD Def. Returns | 0 | Ö | 0 | 0 | 0 | Ö | | | | | | | | | | | | Ŏ |
| FG Attempts | 1 | 1 | Ö | 1 | 2 | Ö | | | | | | | | | | | | 5 |
| FG Made | i | i | Ö | i | 0 | Ö | | | | | | | | | | | | 3 |
| Safety | 0 | Ö | Ö | 0 | Ö | Ö | | | | | | | | | | | | Ŏ |
| 2-Pt Attempts | 0 | 0 | 0 | 0 | 1 | 0 | | | | | | | | | | | | 1 |
| 2-Pt Made | 0 | 0 | 0 | 0 | 1 | 0 | | | | | | | | | | | | 1 |
| TOP | 34:36 | 26:35 | 29:52 | 25:19 | 34:06 | 27:43 | | | | | | | | | | | | 29:41 |
| | | | | | | | | | | | | | | | | _ | | |

SACKS / QB HITS / PASSES DEFENSED

| | | | | 2021 REGULAR SEASON |
|-------|------------------|-------|-------|---|
| | | | | QUARTERBACK SACKS |
| DATE | OPPONENT | SACKS | YARDS | PLAYERS |
| 09/12 | at New Orleans | 0.0 | 0 | |
| 09/20 | Detroit | 0.0 | 0 | |
| 09/26 | at San Francisco | 4.0 | 26 | Kenny Clark 1.0-15.0, Preston Smith 1.0-0.0, Oren Burks 0.5-2.0, Jonathan Garvin 0.5-3.5, Rashan Gary 0.5-2.0, T.J. Slaton 0.5-3.5 |
| 10/03 | Pittsburgh | 2.0 | 12 | Rashan Gary 1.0-6.0, Kingsley Keke 1.0-6.0 |
| 10/10 | at Cincinnati | 3.0 | 17 | Krys Barnes 1.0-8.0, Preston Smith 1.0-7.0, Dean Lowry 0.5-1.0, T.J. Slaton 0.5-1.0 |
| 10/17 | at Chicago | 4.0 | 37 | Kenny Clark 2.0-23.0, Jonathan Garvin 1.0-4.0, Dean Lowry 1.0-10.0 |
| 10/24 | Washington | | | |
| 10/28 | at Arizona | | | |
| 11/07 | at Kansas City | | | |
| 11/14 | Seattle | | | |
| 11/21 | at Minnesota | | | |
| 11/28 | L.A. Rams | | | |
| 12/12 | Chicago | | | |
| 12/19 | at Baltimore | | | |
| 12/25 | Cleveland | | | |
| 01/02 | Minnesota | | | |
| 01/09 | at Detroit | | | |
| TOTAL | S | 13.0 | 92 | KENNY CLARK 3.0-38.0, PRESTON SMITH 2.0-7.0, JONATHAN GARVIN 1.5-7.5, RASHAN GARY 1.5-8.0, DEAN LOWRY 1.5-11.0, T.J. SLATON 1.0-4.5, KINGSLEY KEKE 1.0-6.0, KRYS BARNES 1.0-8.0, OREN BURKS 0.5-2.0 |

| | | | QUARTERBACK HITS |
|-------|------------------|-----|---|
| DATE | OPPONENT | QBH | PLAYERS |
| 09/12 | at New Orleans | 3 | Rashan Gary 2, Preston Smith 1 |
| 09/20 | Detroit | 6 | Rashan Gary 2, Kenny Clark 1, Jonathan Garvin 1, Kevin King 1, Preston Smith 1 |
| 09/26 | at San Francisco | 11 | Preston Smith 3, Jonathan Garvin 2, Rashan Gary 2, Oren Burks 1, Kenny Clark 1, Dean Lowry 1, T.J. Slaton 1 |
| 10/03 | Pittsburgh | 5 | Rashan Gary 3, De'Vondre Campbell 1, Kenny Clark 1 |
| 10/10 | at Cincinnati | 8 | Krys Barnes 1, Oren Burks 1, Jonathan Garvin 1, Rashan Gary 1, La'Darius Hamilton 1, Dean Lowry 1, T.J. Slaton 1, Preston Smith 1 |
| 10/17 | at Chicago | 4 | Kenny Clark 2, Rashan Gary 1, Dean Lowry 1 |
| 10/24 | Washington | | |
| 10/28 | at Arizona | | |
| 11/07 | at Kansas City | | |
| 11/14 | Seattle | | |
| 11/21 | at Minnesota | | |
| 11/28 | L.A. Rams | | |
| 12/12 | Chicago | | |
| 12/19 | at Baltimore | | |
| 12/25 | Cleveland | | |
| 01/02 | Minnesota | | |
| 01/09 | at Detroit | | |
| TOTAL | S | 37 | RASHAN GARY 11, PRESTON SMITH 6, KENNY CLARK 5, JONATHAN GARVIN 4, DEAN LOWRY 3, OREN BURKS 2, T.J. SLATON 2, KEVIN KING 1, KRYS BARNES 1, DE'VONDRE CAMPBELL 1, LA'DARIUS HAMILTON 1 |

| | | | PASSES DEFENSED |
|-------|------------------|----|---|
| DATE | OPPONENT | PD | PLAYERS |
| 09/12 | at New Orleans | 1 | Eric Stokes 1 |
| 09/20 | Detroit | 4 | Eric Stokes 2, De'Vondre Campbell 1, Kevin King 1 |
| 09/26 | at San Francisco | 6 | Jaire Alexander 3, Darnell Savage 1, Eric Stokes 1, Chandon Sullivan 1 |
| 10/03 | Pittsburgh | 4 | Eric Stokes 2, De'Vondre Campbell 1, Kingsley Keke 1 |
| 10/10 | at Cincinnati | 5 | Dean Lowry 2, Adrian Amos 1, De'Vondre Campbell 1, Eric Stokes 1 |
| 10/17 | at Chicago | 1 | Darnell Savage 1 |
| 10/24 | Washington | | - |
| 10/28 | at Arizona | | •• |
| 11/07 | at Kansas City | | |
| 11/14 | Seattle | | |
| 11/21 | at Minnesota | | •• |
| 11/28 | L.A. Rams | | |
| 12/12 | Chicago | | |
| 12/19 | at Baltimore | | •• |
| 12/25 | Cleveland | | •• |
| 01/02 | Minnesota | | •• |
| 01/09 | at Detroit | | |
| TOTAL | S | 21 | ERIC STOKES 7, JAIRE ALEXANDER 3, DE'VONDRE CAMPBELL 3, DEAN LOWRY 2, DARNELL SAVAGE 2, KEVIN KING 1, ADRIAN AMOS 1, KINGSLEY KEKE 1, CHANDON SULLIVAN 1 |

INTERCEPTIONS - FUMBLES

| INTERCEPTIONS | | | 10.05.00 | T40 0004 44 40 | ASS ODT) | 0004 DEGULAR OF 4004 | | | | | | | |
|--|--|-------------|------------------|--------------------|---------------|----------------------------|--|--|--|--|--|--|--|
| INTERCEPTIONS | | (| AS UF UU | T 19, 2021, 11:16 | AWI CDT) | 2021 : REGULAR SEASON | | | | | | | |
| PACKERS INTERCEPTIONS | | | | | | | | | | | | | |
| PLAYERS | TIMES | WHERE/W | /HEN | | | | | | | | | | |
| De'Vondre Campbell | 2 | 1 Detroit - | (9/20); 1 at Cin | ncinnati - (10/10) | | | | | | | | | |
| Adrian Amos | 1 | 1 at Cincin | nati - (10/10) | | | | | | | | | | |
| arnell Savage 1 1 at Chicago - (10/17) | | | | | | | | | | | | | |
| Eric Stokes | 1 1 Pittsburgh - (10/3) | | | | | | | | | | | | |
| Jaire Alexander | 1 | 1 at San Fr | ancisco - (9/26 | 5) | | | | | | | | | |
| 2021 TOTALS | 6 | | | | | | | | | | | | |
| | | (| AS OF OC | T 19, 2021, 11:16 | AM CDT) | 2021 : REGULAR SEASON | | | | | | | |
| PLAYER | FUI | ABLES | LOST | OWN RECOVERED | OWN REC YARDS | FUMBLED GAMES | | | | | | | |
| Jordan Love | | 1 | 1 | 0 | 0 | 1 - at New Orleans (9/12); | | | | | | | |
| Aaron Jones | Aaron Jones 2 1 0 0 0 - at San Francisco (9/26); 1 - vs Pittsburgh (10/3); | | | | | | | | | | | | |
| 2021 TOTALS | | 3 | 2 | 0 | 0 | | | | | | | | |

INDIVIDUAL GXG STATS: PASSING

| | | | 2021 | REGUL | AR SEAS | ON INDI | VIDUAL (| GAME-E | BY-GAME | STATS | | | | | |
|-------|------------------|-----|----------------|-------|---------|---------|----------|-----------|---------|-------|------|----|-------|------|--|
| PASS | ING: | | | | | | KUR | T BENI | (ERT | | | | | | |
| DATE | OPP. | ATT | CMP | YDS | CMP% | Y/A | Y/C | TD | TD% | INT | INT% | LG | SK/YD | RATE | |
| 09/12 | at New Orleans | | | | | | PRA | ACTICE SQ | UAD | | | | | | |
| 09/20 | Detroit | | | | | | PRA | ACTICE SQ | UAD | | | | | | |
| 09/26 | at San Francisco | | | | | | PRA | ACTICE SQ | UAD | | | | | | |
| 10/03 | Pittsburgh | | | | | | PRA | ACTICE SQ | UAD | | | | | | |
| 10/10 | at Cincinnati | | PRACTICE SQUAD | | | | | | | | | | | | |
| 10/17 | at Chicago | | PRACTICE SQUAD | | | | | | | | | | | | |
| 10/24 | Washington | | THO THE GOOD | | | | | | | | | | | | |
| 10/28 | at Arizona | | | | | | | | | | | | | | |
| 11/07 | at Kansas City | | | | | | | | | | | | | | |
| 11/14 | Seattle | | | | | | | | | | | | | | |
| 11/21 | at Minnesota | | | | | | | | | | | | | | |
| 11/28 | L.A. Rams | | | | | | | | | | | | | | |
| 12/12 | Chicago | | | | | | | | | | | | | | |
| 12/19 | at Baltimore | | | | | | | | | | | | | | |
| 12/25 | Cleveland | | | | | | | | | | | | | | |
| 01/02 | Minnesota | | | | | | | | | | | | | | |
| 01/09 | at Detroit | | | | | | | | | | | | | | |
| TOTA | LS | 0 | 0 | 0 | 0.0% | 0.0 | 0.0 | 0 | 0.0% | 0 | 0.0% | | 0/0 | 0.0 | |
| CARE | ER TOTALS | 0 | 0 | 0 | 0.0% | 0.0 | 0.0 | 0 | 0.0% | 0 | 0.0% | 0 | 0/0 | 0.0 | |

| PASS | ING: | | | | | | JOR | DAN L | OVE | | | | | |
|-------|------------------|-----|---------------------------|-----|-------|-----|---------|-----------|-----------|-----|------|----|-------|-------|
| DATE | OPP. | ATT | CMP | YDS | CMP% | Y/A | Y/C | TD | TD% | INT | INT% | LG | SK/YD | RATE |
| 09/12 | at New Orleans | 7 | 5 | 68 | 71.4% | 9.7 | 13.6 | 0 | 0.0% | 0 | 0.0% | 32 | 1/4 | 102.1 |
| 09/20 | Detroit | 0 | 0 | 0 | 0.0% | 0.0 | 0.0 | 0 | 0.0% | 0 | 0.0% | | 0/0 | 0.0 |
| 09/26 | at San Francisco | | | | | | DID NOT | PLAY (NOI | V-INJURY) | | | | | |
| 10/03 | Pittsburgh | | | | | | DID NOT | PLAY (NOI | V-INJURY) | | | | | |
| 10/10 | at Cincinnati | | DID NOT PLAY (NON-INJURY) | | | | | | | | | | | |
| 10/17 | at Chicago | | | | | | DID NOT | PLAY (NOI | V-INJURY) | | | | | |
| 10/24 | Washington | | | | | | | | | | | | | |
| 10/28 | at Arizona | | | | | | | | | | | | | |
| 11/07 | at Kansas City | | | | | | | | | | | | | |
| 11/14 | Seattle | | | | | | | | | | | | | |
| 11/21 | at Minnesota | | | | | | | | | | | | | |
| 11/28 | L.A. Rams | | | | | | | | | | | | | |
| 12/12 | Chicago | | | | | | | | | | | | | |
| 12/19 | at Baltimore | | | | | | | | | | | | | |
| 12/25 | Cleveland | | | | | | | | | | | | | |
| 01/02 | Minnesota | | | | | | | | | | | | | |
| 01/09 | at Detroit | | | | | | | | | | | | | |
| TOTA | LS | 7 | 5 | 68 | 71.4% | 9.7 | 13.6 | 0 | 0.0% | 0 | 0.0% | 32 | 1/4 | 102.1 |
| CARE | ER TOTALS | 7 | 5 | 68 | 71.4% | 9.7 | 0.0 | 0 | 0.0% | 0 | 0.0% | 32 | 1/4 | 102.1 |

| PASS | ING: | | | | | | AAR | ON RO | DGERS | | | | | |
|-------|------------------|-------|-------|--------|-------|-----|------|-------|-------|-----|------|-----|-----------|-------|
| DATE | OPP. | ATT | CMP | YDS | CMP% | Y/A | Y/C | TD | TD% | INT | INT% | LG | SK/YD | RATE |
| 09/12 | at New Orleans | 28 | 15 | 133 | 53.6% | 4.8 | 8.9 | 0 | 0.0% | 2 | 7.1% | 31 | 1/11 | 36.8 |
| 09/20 | Detroit | 27 | 22 | 255 | 81.5% | 9.4 | 11.6 | 4 | 14.8% | 0 | 0.0% | 50 | 3/28 | 145.6 |
| 09/26 | at San Francisco | 33 | 23 | 261 | 69.7% | 7.9 | 11.3 | 2 | 6.1% | 0 | 0.0% | 47 | 1/8 | 113.3 |
| 10/03 | Pittsburgh | 36 | 20 | 248 | 55.6% | 6.9 | 12.4 | 2 | 5.6% | 0 | 0.0% | 28 | 3/12 | 95.6 |
| 10/10 | at Cincinnati | 39 | 27 | 344 | 69.2% | 8.8 | 12.7 | 2 | 5.1% | 1 | 2.6% | 59 | 2/11 | 102.9 |
| 10/17 | at Chicago | 23 | 17 | 195 | 73.9% | 8.5 | 11.5 | 2 | 8.7% | 0 | 0.0% | 41 | 3/26 | 128.0 |
| 10/24 | Washington | | | | | | | | | | | | | |
| 10/28 | at Arizona | | | | | | | | | | | | | |
| 11/07 | at Kansas City | | | | | | | | | | | | | |
| 11/14 | Seattle | | | | | | | | | | | | | |
| 11/21 | at Minnesota | | | | | | | | | | | | | |
| 11/28 | L.A. Rams | | | | | | | | | | | | | |
| 12/12 | Chicago | | | | | | | | | | | | | |
| 12/19 | at Baltimore | | | | | | | | | | | | | |
| 12/25 | Cleveland | | | | | | | | | | | | | |
| 01/02 | Minnesota | | | | | | | | | | | | | |
| 01/09 | at Detroit | | | | | | | | | | | | | |
| TOTA | | 186 | 124 | 1,436 | 66.7% | 7.7 | 11.6 | 12 | 6.5% | 3 | 1.6% | 59 | 13/96 | 104.6 |
| CARE | ER TOTALS | 6,773 | 4,409 | 52,681 | 65.1% | 7.8 | 0.0 | 424 | 6.3% | 92 | 1.4% | 93t | 481/3,246 | 103.9 |

30

INDIVIDUAL GXG STATS: RUSHING

| | | | 2021 | REGU | LAR SE | ASON | INDIV | DUAL | GAME- | BY-GA | ME ST | ATS | | | | |
|-------|------------------|-----|------|--------|--------|------|-------|------|-------|-------|-------|-----|-----|--------|----|----|
| RUSHI | NG: | | RAN | DALL C | OBB | | | A. | DILLO | N | | | KY | LIN HI | LL | |
| DATE | OPP. | NO. | YDS | AVG | LG | TD | NO. | YDS | AVG | LG | TD | NO. | YDS | AVG | LG | TD |
| 09/12 | at New Orleans | 1 | 1 | 1.0 | 1 | 0 | 4 | 19 | 4.8 | 6 | 0 | 5 | 14 | 2.8 | 8 | 0 |
| 09/20 | Detroit | 0 | 0 | 0.0 | | 0 | 5 | 18 | 3.6 | 8 | 0 | 2 | 8 | 4.0 | 5 | 0 |
| 09/26 | at San Francisco | 0 | 0 | 0.0 | | 0 | 6 | 18 | 3.0 | 6 | 0 | 0 | 0 | 0.0 | | 0 |
| 10/03 | Pittsburgh | 0 | 0 | 0.0 | | 0 | 15 | 81 | 5.4 | 25 | 0 | 0 | 0 | 0.0 | | 0 |
| 10/10 | at Cincinnati | 0 | 0 | 0.0 | | 0 | 8 | 30 | 3.8 | 17 | 0 | 0 | 0 | 0.0 | | 0 |
| 10/17 | at Chicago | 0 | 0 | 0.0 | | 0 | 11 | 59 | 5.4 | 36 | 0 | 0 | 0 | 0.0 | | 0 |
| 10/24 | Washington | | | | | | | | | | | | | | | |
| 10/28 | at Arizona | | | | | | | | | | | | | | | |
| 11/07 | at Kansas City | | | | | | | | | | | | | | | |
| 11/14 | Seattle | | | | | | | | | | | | | | | |
| 11/21 | at Minnesota | | | | | | | | | | | | | | | |
| 11/28 | L.A. Rams | | | | | | | | | | | | | | | |
| 12/12 | Chicago | | | | | | | | | | | | | | | |
| 12/19 | at Baltimore | | | | | | | | | | | | | | | |
| 12/25 | Cleveland | | | | | | | | | | | | | | | |
| | Minnesota | | | | | | | | | | | | | | | |
| 01/09 | at Detroit | | | | | | | | | | | | | | | |
| TOTAL | S | 1 | _ 1 | 1.0 | 1 | 0 | 49 | 225 | 4.6 | 36 | 0 | 7 | 22 | 3.1 | 8 | 0 |
| CAREE | R TOTALS | 63 | 364 | 5.8 | 67 | 0 | 95 | 467 | 4.9 | 36 | 2 | 7 | 22 | 3.1 | 8 | 0 |

| RUSI | HING: | | AAR | ON JO | NES | | | JOF | RDAN L | OVE | | | AARO | N ROD | GERS | |
|-------|------------------|-----|-------|-------|-----|----|-----|---------|-----------|-----------|----|-----|-------|-------|------|----|
| DATE | OPP. | NO. | YDS | AVG | LG | TD | NO. | YDS | AVG | LG | TD | NO. | YDS | AVG | LG | TD |
| 09/12 | at New Orleans | 5 | 9 | 1.8 | 3 | 0 | 0 | 0 | 0.0 | | 0 | 0 | 0 | 0.0 | | 0 |
| 09/20 | Detroit | 17 | 67 | 3.9 | 9 | 1 | 3 | -3 | -1.0 | -1 | 0 | 4 | 6 | 1.5 | 5 | 0 |
| 09/26 | at San Francisco | 19 | 82 | 4.3 | 12 | 1 | | DID NOT | PLAY (NON | I-INJURY) | | 0 | 0 | 0.0 | | 0 |
| 10/03 | Pittsburgh | 15 | 48 | 3.2 | 15 | 0 | | DID NOT | PLAY (NON | I-INJURY) | | 3 | 2 | 0.7 | 4t | 1 |
| 10/10 | at Cincinnati | 14 | 103 | 7.4 | 57 | 0 | | DID NOT | PLAY (NON | I-INJURY) | | 0 | 0 | 0.0 | | 0 |
| 10/17 | at Chicago | 13 | 76 | 5.8 | 28 | 0 | | DID NOT | PLAY (NON | I-INJURY) | | 7 | 19 | 2.7 | 16 | 1 |
| 10/24 | Washington | | | | | | | | | | | | | | | |
| 10/28 | at Arizona | | | | | | | | | | | | | | | |
| 11/07 | at Kansas City | | | | | | | | | | | | | | | |
| 11/14 | Seattle | | | | | | | | | | | | | | | |
| 11/21 | at Minnesota | | | | | | | | | | | | | | | |
| 11/28 | L.A. Rams | | | | | | | | | | | | | | | |
| 12/12 | Chicago | | | | | | | | | | | | | | | |
| 12/19 | at Baltimore | | | | | | | | | | | | | | | |
| 12/25 | Cleveland | | | | | | | | | | | | | | | |
| 01/02 | Minnesota | | | | | | | | | | | | | | | |
| 01/09 | at Detroit | | | | | | | | | | | | | | | |
| TOTA | | 83 | 385 | 4.6 | 57 | 2 | 3 | -3 | -1.0 | -1 | 0 | 14 | 27 | 1.9 | 16 | 2 |
| CARE | ER TOTALS | 734 | 3,749 | 5.1 | 77t | 39 | 3 | -3 | -1.0 | 0 | 0 | 666 | 3,298 | 5.0 | 35 | 33 |

INDIVIDUAL GXG STATS: RECEIVING

| | | | 20 | 21 RFG | III AR S | SEASON | INDIV | IDUAL (| AMF-B | Y-GAN | AF STAT | S | | | | |
|-------|------------------|-----|-------|--------|----------|--------|-------|---------|--------|-------|---------|-----|-------|------------|-------|----|
| RECE | IVING: | | | NTE AD | | | | | DALL C | | | | JOSIA | AH DEG | IIARA | |
| DATE | | NO. | YDS | AVG | LG | TD | NO. | YDS | AVG | LG | TD | NO. | YDS | AVG | LG | TD |
| 09/12 | at New Orleans | 5 | 56 | 11.2 | 31 | 0 | 1 | 32 | 32.0 | 32 | 0 | 0 | 0 | 0.0 | | 0 |
| 09/20 | Detroit | 8 | 121 | 15.1 | 50 | 0 | 3 | 26 | 8.7 | 14 | 0 | | ON | INACTIVE L | .IST | |
| 09/26 | at San Francisco | 12 | 132 | 11.0 | 25 | 1 | 0 | 0 | 0.0 | | 0 | 1 | 4 | 4.0 | 4 | 0 |
| 10/03 | Pittsburgh | 6 | 64 | 10.7 | 21 | 0 | 5 | 69 | 13.8 | 25 | 2 | 0 | 0 | 0.0 | | 0 |
| 10/10 | at Cincinnati | 11 | 206 | 18.7 | 59 | 1 | 2 | 30 | 15.0 | 15 | 0 | 0 | 0 | 0.0 | | 0 |
| 10/17 | at Chicago | 4 | 89 | 22.3 | 41 | 0 | 0 | 0 | 0.0 | | 0 | 1 | 4 | 4.0 | 4 | 0 |
| 10/24 | Washington | | | | | | | | | | | | | | | |
| 10/28 | at Arizona | | | | | | | | | | | | | | | |
| 11/07 | at Kansas City | | | | | | | | | | | | | | | |
| 11/14 | Seattle | | | | | | | | | | | | | | | |
| 11/21 | at Minnesota | | | | | | | | | | | | | | | |
| 11/28 | L.A. Rams | | | | | | | | | | | | | | | |
| 12/12 | Chicago | | | | | | | | | | | | | | | |
| 12/19 | at Baltimore | | | | | | | | | | | | | | | |
| 12/25 | Cleveland | | | | | | | | | | | | | | | |
| 01/02 | Minnesota | | | | | | | | | | | | | | | |
| 01/09 | at Detroit | | | | | | | | | | | | | | | |
| TOTA | LS | 46 | 668 | 14.5 | 59 | 2 | 11 | 157 | 14.3 | 32 | 2 | 2 | 8 | 4.0 | 4 | 0 |
| CARE | ER TOTALS | 592 | 7,236 | 12.2 | 66t | 64 | 574 | 6,950 | 12.1 | 75t | 49 | 3 | 20 | 6.7 | 12 | 0 |

| RECEIVING: | | А | J DILLO | N | | | Κ' | LIN HI | LL | | | AAF | RON JOI | NES | |
|------------------------|-----|-----|---------|----|----|-----|-----|--------|----|----|-----|-------|---------|-----|----|
| DATE OPP. | NO. | YDS | AVG | LG | TD | NO. | YDS | AVG | LG | TD | NO. | YDS | AVG | LG | TD |
| 09/12 at New Orleans | 1 | 7 | 7.0 | 7 | 0 | 0 | 0 | 0.0 | | 0 | 2 | 13 | 6.5 | 7 | 0 |
| 09/20 Detroit | 1 | 8 | 8.0 | 8 | 0 | 0 | 0 | 0.0 | | 0 | 6 | 48 | 8.0 | 13 | 3 |
| 09/26 at San Francisco | 2 | 8 | 4.0 | 6 | 0 | 0 | 0 | 0.0 | | 0 | 2 | 14 | 7.0 | 11 | 0 |
| 10/03 Pittsburgh | 1 | 16 | 16.0 | 16 | 0 | 0 | 0 | 0.0 | | 0 | 3 | 51 | 17.0 | 26 | 0 |
| 10/10 at Cincinnati | 4 | 49 | 12.3 | 24 | 1 | 1 | 5 | 5.0 | 5 | 0 | 4 | 6 | 1.5 | 5 | 0 |
| 10/17 at Chicago | 0 | 0 | 0.0 | | 0 | 0 | 0 | 0.0 | | 0 | 4 | 34 | 8.5 | 12t | 1 |
| 10/24 Washington | | | | | | | | | | | | | | | |
| 10/28 at Arizona | | | | | | | | | | | | | | | |
| 11/07 at Kansas City | | | | | | | | | | | | | | | |
| 11/14 Seattle | | | | | | | | | | | | | | | |
| 11/21 at Minnesota | | | | | | | | | | | | | | | |
| 11/28 L.A. Rams | | | | | | | | | | | | | | | |
| 12/12 Chicago | | | | | | | | | | | | | | | |
| 12/19 at Baltimore | | | | | | | | | | | | | | | |
| 12/25 Cleveland | | | | | | | | | | | | | | | |
| 01/02 Minnesota | | | | | | | | | | | | | | | |
| 01/09 at Detroit | | | | | | | | | | | | | | | |
| TOTALS | 9 | 88 | 9.8 | 24 | 1 | 1 | 5 | 5.0 | 5 | 0 | 21 | 166 | 7.9 | 26 | 4 |
| CAREER TOTALS | 11 | 109 | 9.9 | 24 | 1 | 1 | 5 | 5.0 | 5 | 0 | 152 | 1.223 | 8.0 | 67t | 10 |

| RECEIVING: | | ALL | EN LAZ | ARD | | | MARC | EDES L | EWIS | | | AARC | N ROD | GERS | |
|------------------------|-----|-------|--------|-----|----|-----|-------|--------|------|----|-----|------|-------|------|----|
| DATE OPP. | NO. | YDS | AVG | LG | TD | NO. | YDS | AVG | LG | TD | NO. | YDS | AVG | LG | TD |
| 09/12 at New Orleans | 2 | 16 | 8.0 | 14 | 0 | 1 | 19 | 19.0 | 19 | 0 | 0 | 0 | 0.0 | | 0 |
| 09/20 Detroit | 0 | 0 | 0.0 | | 0 | 0 | 0 | 0.0 | | 0 | 0 | 0 | 0.0 | | 0 |
| 09/26 at San Francisco | 1 | 42 | 42.0 | 42 | 0 | 0 | 0 | 0.0 | | 0 | 1 | -4 | -4.0 | -4 | 0 |
| 10/03 Pittsburgh | 2 | 33 | 16.5 | 28 | 0 | 1 | 7 | 7.0 | 7 | 0 | 0 | 0 | 0.0 | | 0 |
| 10/10 at Cincinnati | 2 | 6 | 3.0 | 7 | 0 | 2 | 34 | 17.0 | 20 | 0 | 0 | 0 | 0.0 | | 0 |
| 10/17 at Chicago | 3 | 27 | 9.0 | 13 | 1 | 2 | 17 | 8.5 | 9 | 0 | 0 | 0 | 0.0 | | 0 |
| 10/24 Washington | | | | | | | | | | | | | | | |
| 10/28 at Arizona | | | | | | | | | | | | | | | |
| 11/07 at Kansas City | | | | | | | | | | | | | | | |
| 11/14 Seattle | | | | | | | | | | | | | | | |
| 11/21 at Minnesota | | | | | | | | | | | | | | | |
| 11/28 L.A. Rams | | | | | | | | | | | | | | | |
| 12/12 Chicago | | | | | | | | | | | | | | | |
| 12/19 at Baltimore | | | | | | | | | | | | | | | |
| 12/25 Cleveland | | | | | | | | | | | | | | | |
| 01/02 Minnesota | | | | | | | | | | | | | | | |
| 01/09 at Detroit | | | | | | | | | | | | | | | |
| TOTALS | 10 | 124 | 12.4 | 42 | 1 | 6 | 77 | 12.8 | 20 | 0 | 1 | -4 | -4.0 | -4 | 0 |
| CAREER TOTALS | 79 | 1,059 | 13.4 | 72 | 7 | 409 | 4,881 | 11.9 | 63t | 37 | 3 | -11 | -3.7 | 0 | 0 |

INDIVIDUAL GXG STATS: RECEIVING

| RECEIVING: | | AMA | RI ROD | GERS | | | MAI | LIK TAY | LOR | | | ROBI | ERT TO | NYAN | |
|------------------------|-----|-----|--------|------|----|-----|-----|-----------|------|----|-----|------|--------|------|----|
| DATE OPP. | NO. | YDS | AVG | LG | TD | NO. | YDS | AVG | LG | TD | NO. | YDS | AVG | LG | TD |
| 09/12 at New Orleans | 1 | 19 | 19.0 | 19 | 0 | 2 | 14 | 7.0 | 7 | 0 | 2 | 8 | 4.0 | 5 | 0 |
| 09/20 Detroit | 0 | 0 | 0.0 | | 0 | 0 | 0 | 0.0 | | 0 | 3 | 52 | 17.3 | 22t | 1 |
| 09/26 at San Francisco | 0 | 0 | 0.0 | | 0 | 0 | 0 | 0.0 | | 0 | 1 | 6 | 6.0 | 6 | 0 |
| 10/03 Pittsburgh | 0 | 0 | 0.0 | | 0 | 0 | 0 | 0.0 | | 0 | 2 | 8 | 4.0 | 6 | 0 |
| 10/10 at Cincinnati | 0 | 0 | 0.0 | | 0 | 0 | 0 | 0.0 | | 0 | 1 | 8 | 8.0 | 8 | 0 |
| 10/17 at Chicago | 1 | 14 | 14.0 | 14 | 0 | | RES | ERVE/COVI | D-19 | | 2 | 10 | 5.0 | 6 | 0 |
| 10/24 Washington | | | | | | | | | | | | | | | |
| 10/28 at Arizona | | | | | | | | | | | | | | | |
| 11/07 at Kansas City | | | | | | | | | | | | | | | |
| 11/14 Seattle | | | | | | | | | | | | | | | |
| 11/21 at Minnesota | | | | | | | | | | | | | | | |
| 11/28 L.A. Rams | | | | | | | | | | | | | | | |
| 12/12 Chicago | | | | | | | | | | | | | | | |
| 12/19 at Baltimore | | | | | | | | | | | | | | | |
| 12/25 Cleveland | | | | | | | | | | | | | | | |
| 01/02 Minnesota | | | | | | | | | | | | | | | |
| 01/09 at Detroit | | | | | | | | | | | | | | | |
| TOTALS | 2 | 33 | 16.5 | 19 | 0 | 2 | 14 | 7.0 | 7 | 0 | 11 | 92 | 8.4 | 22t | 1 |
| CAREER TOTALS | 2 | 33 | 16.5 | 19 | 0 | 7 | 80 | 11.4 | 26 | 1 | 77 | 855 | 11.1 | 54t | 14 |

| RECEI | VING: | MAF | QUEZ V | ALDES- | SCANT | LING |
|-------|------------------|-----|--------|-----------|-------|------|
| DATE | OPP. | NO. | YDS | AVG | LG | TD |
| 09/12 | at New Orleans | 3 | 17 | 5.7 | 10 | 0 |
| 09/20 | Detroit | 0 | 0 | 0.0 | | 0 |
| 09/26 | at San Francisco | 3 | 59 | 19.7 | 47 | 1 |
| 10/03 | Pittsburgh | | INJ | JRED RESE | RVE | |
| 10/10 | at Cincinnati | | INJ | JRED RESE | RVE | |
| 10/17 | at Chicago | | INJ | JRED RESE | RVE | |
| 10/24 | Washington | | | | | |
| 10/28 | at Arizona | | | | | |
| 11/07 | at Kansas City | | | | | |
| 11/14 | Seattle | | | | | |
| 11/21 | at Minnesota | | | | | |
| 11/28 | L.A. Rams | | | | | |
| 12/12 | Chicago | | | | | |
| 12/19 | at Baltimore | | | | | |
| 12/25 | Cleveland | | | | | |
| 01/02 | Minnesota | | | | | |
| 01/09 | at Detroit | | | | | |
| TOTAL | _S | 6 | 76 | 12.7 | 47 | 1 |
| CARE | ER TOTALS | 103 | 1,799 | 17.5 | 78t | 11 |

INDIVIDUAL GXG STATS: DEFENSIVE

| | | | | | | | | | | | | | | | | | | | | | | | | | | | | | | | | | | | | | _ |
|--------|------------------|-----|----|-----|-----|------|------|------|------|------|------|------|----|------|------|-------|------|-------|------|-------|------|-------|-----|----|----|----|----|-----|-----|------|------|------|------|-----|----|----|----|
| | | _ | | | | | | 202 | 21 R | EGUL | AR : | SEAS | ON | INDI | VIDL | IAL D | DEFE | ISIVE | GAN | 1E-BY | -GAN | ME ST | ATS | : | | _ | | | | | | | | | | | |
| | | | | | | JAIR | E AL | EXAN | DER | | | | | | | | | ΑD | RIAN | I AMC | IS | | | | | | | | | KF | ₹YS | BARN | ES | | | | |
| DATE | OPP. | S | Α | TK | TFL | TFLY | SK | SKY | INT | FR | FF | PR | PD | S | Α | TK | TFL | TFLY | SK | SKY | INT | FR | FF | PR | PD | S | Α | TK | TFL | TFLY | SH | SKY | INT | FR. | FF | PR | PD |
| 09/12 | at New Orleans | 2 | 2 | 4 | 0 | 0 | 0.0 | 0.0 | 0 | 0 | 0 | 0 | 0 | 7 | 2 | 9 | 0 | 0 | 0.0 | 0.0 | 0 | 0 | 0 | 0 | 0 | 7 | 1 | 8 | 0 | 0 | 0.0 | 0.0 | 0 | 0 | 0 | 0 | 0 |
| 09/20 | Detroit | 3 | -1 | 4 | 0 | 0 | 0.0 | 0.0 | 0 | 0 | 0 | 0 | 0 | 9 | 1 | 10 | 0 | 0 | 0.0 | 0.0 | 0 | 0 | 0 | 0 | 0 | 4 | 0 | 4 | 0 | 0 | 0.0 | 0.0 | 0 | 1 | 0 | 0 | 0 |
| 09/26 | at San Francisco | 4 | 1 | 5 | 0 | 0 | 0.0 | 0.0 | 1 | 0 | 0 | 0 | 3 | 5 | 0 | 5 | 0 | 0 | 0.0 | 0.0 | 0 | 0 | 0 | 0 | 0 | 1 | 2 | 3 | 0 | 0 | 0.0 | 0.0 | 0 | 0 | 0 | 0 | 0 |
| 10/03 | Pittsburgh | 0 | 0 | 0 | 0 | 0 | 0.0 | 0.0 | 0 | 0 | 0 | 0 | 0 | 3 | 2 | 5 | 0 | 0 | 0.0 | 0.0 | 0 | 0 | 0 | 0 | 0 | | | | | ON | INAC | TIVE | LIST | | | | П |
| 10/10 | at Cincinnati | | | | | INJU | RED | RESE | RVE | | | | | 6 | 3 | 9 | 0 | 0 | 0.0 | 0.0 | 1 | 0 | 0 | 0 | 1 | 3 | 3 | 6 | 1 | 8 | 1.0 | 8.0 | 0 | 0 | 0 | 1 | 0 |
| 10/17 | at Chicago | | | | | INJU | RED | RESE | RVE | | | | | 3 | 0 | 3 | 0 | 0 | 0.0 | 0.0 | 0 | 0 | 0 | 0 | 0 | 1 | 0 | 1 | 0 | 0 | 0.0 | 0.0 | 0 | 0 | 0 | 0 | 0 |
| 10/24 | Washington | | | | | | | | | | | | | | | | | | | | | | | | | | | | | | | | | | | | |
| 10/28 | at Arizona | | | | | | | | | | | | | | | | | | | | | | | | | | | | | | | | | | | | П |
| 11/07 | at Kansas City | | | | | | | | | | | | | | | | | | | | | | | | | | | | | | | | | | | | |
| 11/14 | Seattle | | | | | | | | | | | | | | | | | | | | | | | | | | | | | | | | | | | | П |
| 11/21 | at Minnesota | | | | | | | | | | | | | | | | | | | | | | | | | | | | | | | | | | | | |
| 11/28 | L.A. Rams | | | | | | | | | | | | | | | | | | | | | | | | | | | | | | | | | | | | П |
| 12/12 | Chicago | | | | | | | | | | | | | | | | | | | | | | | | | | | | | | | | | | | | |
| 12/19 | at Baltimore | | | | | | | | | | | | | | | | | | | | | | | | | | | | | | | | | | | | П |
| 12/25 | Cleveland | | | | | | | | | | | | | | | | | | | | | | | | | | | | | | | | | | | | |
| 01/02 | Minnesota | | | | | | | | | | | | | | | | | | | | | | | | | | | | | | | | | | | | |
| 01/09 | at Detroit | | | | | | | | | | | | | | | | | | | | | | | | | | | | | | | | | | | | |
| TOTALS | | 9 | 4 | 13 | 0 | 0 | 0.0 | 0.0 | 1 | 0 | 0 | 0 | 3 | 33 | 8 | 41 | 0 | 0 | 0.0 | 0.0 | 1 | 0 | 0 | 0 | 1 | 16 | 6 | 22 | 1 | 8 | 1.0 | 8.0 | 0 | 1 | 0 | 1 | 0 |
| CAREER | TOTALS | 151 | 52 | 203 | 7 | 37 | 1.5 | 7.0 | 5 | 1 | 2 | 2 | 54 | 406 | 110 | 516 | 23 | 56 | 5.0 | 25.0 | 8 | 4 | 3 | 6 | 35 | 63 | 37 | 100 | 6 | 23 | 2.0 | 13.0 | 0 | 1 | 1 | 2 | 0 |

| | | | | | | HE | NRY | / BLAC | K | | | | | | | | | 0 | REN B | BURK | S | | | | | | | | D | E'VON | IDRE | CAM | PBEL | L | | | |
|--------|------------------|---|---|----|-----|------|-----|--------|-----|----|----|----|----|----|----|----|-----|------|-------|------|-----|----|----|----|----|-----|-----|-----|-----|-------|------|------|------|----|----|----|----|
| DATE | OPP. | S | A | TK | TFL | TFLY | SK | SKY | INT | FR | FF | PR | PD | S | A | TK | TFL | TFLY | SK | SKY | INT | FR | FF | PR | PD | S | Α | TK | TFL | TFLY | SK | SKY | INT | FR | FF | PR | PD |
| 09/12 | at New Orleans | 0 | 0 | 0 | 0 | 0 | 0.0 | 0.0 | 0 | 0 | 0 | 0 | 0 | 1 | 0 | 1 | 0 | 0 | 0.0 | 0.0 | 0 | 0 | 0 | 0 | 0 | 5 | 1 | 6 | 0 | 0 | 0.0 | 0.0 | 0 | 0 | 0 | 0 | 0 |
| 09/20 | Detroit | 0 | 0 | 0 | 0 | 0 | 0.0 | 0.0 | 0 | 0 | 0 | 0 | 0 | 0 | 0 | 0 | 0 | 0 | 0.0 | 0.0 | 0 | 0 | 0 | 0 | 0 | 10 | 3 | 13 | 0 | 0 | 0.0 | 0.0 | 1 | 0 | 0 | 0 | 1 |
| 09/26 | at San Francisco | 0 | 1 | 1 | 0 | 0 | 0.0 | 0.0 | 0 | 0 | 0 | 0 | 0 | 1 | 1 | 2 | 0 | 0 | 0.5 | 2.0 | 0 | 0 | 0 | 1 | 0 | 5 | 6 | 11 | 0 | 0 | 0.0 | 0.0 | 0 | 1 | 0 | 0 | 0 |
| 10/03 | Pittsburgh | 0 | 0 | 0 | 0 | 0 | 0.0 | 0.0 | 0 | 0 | 0 | 0 | 0 | 3 | 3 | 6 | 1 | 0 | 0.0 | 0.0 | 0 | 0 | 0 | 0 | 0 | 5 | 4 | 9 | 0 | 0 | 0.0 | 0.0 | 0 | 0 | 0 | 1 | 1 |
| 10/10 | at Cincinnati | 0 | 1 | 1 | 0 | 0 | 0.0 | 0.0 | 0 | 0 | 0 | 0 | 0 | 1 | 1 | 2 | 0 | 0 | 0.0 | 0.0 | 0 | 0 | 0 | 1 | 0 | 5 | 4 | 9 | 1 | 0 | 0.0 | 0.0 | 1 | 0 | 0 | 0 | 1 |
| 10/17 | at Chicago | 4 | 0 | 4 | 0 | 0 | 0.0 | 0.0 | 0 | 0 | 0 | 0 | 0 | 1 | 0 | 1 | 0 | 0 | 0.0 | 0.0 | 0 | 0 | 0 | 0 | 0 | 4 | 2 | 6 | 0 | 0 | 0.0 | 0.0 | 0 | 0 | 0 | 0 | 0 |
| 10/24 | Washington | | | | | | | | | | | | | | | | | | | | | | | | | | | | | | | | | | | | |
| 10/28 | at Arizona | | | | | | | | | | | | | | | | | | | | | | | | | | | | | | | | | | | | |
| 11/07 | at Kansas City | | | | | | | | | | | | | | | | | | | | | | | | | | | | | | | | | | | | |
| 11/14 | Seattle | | | | | | | | | | | | | | | | | | | | | | | | | | | | | | | | | | | | П |
| 11/21 | at Minnesota | | | | | | | | | | | | | | | | | | | | | | | | | | | | | | | | | | | | |
| 11/28 | L.A. Rams | | | | | | | | | | | | | | | | | | | | | | | | | | | | | | | | | | | | |
| 12/12 | Chicago | | | | | | | | | | | | | | | | | | | | | | | | | | | | | | | | | | | | |
| 12/19 | at Baltimore | | | | | | | | | | | | | | | | | | | | | | | | | | | | | | | | | | | | П |
| 12/25 | Cleveland | | | | | | | | | | | | | | | | | | | | | | | | | | | | | | | | | | | | |
| 01/02 | Minnesota | | | | | | | | | | | | | | | | | | | | | | | | | | | | | | | | | | | | П |
| 01/09 | at Detroit | | | | | | | | | | | | | | | | | | | | | | | | | | | | | | | | | | | | |
| TOTALS | | 4 | 2 | 6 | 0 | 0 | 0.0 | 0.0 | 0 | 0 | 0 | 0 | 0 | 7 | 5 | 12 | 1 | 0 | 0.5 | 2.0 | 0 | 0 | 0 | 2 | 0 | 34 | 20 | 54 | 1 | 0 | 0.0 | 0.0 | 2 | 1 | 0 | 1 | 3 |
| CAREER | TOTALS | 7 | 2 | 9 | 0 | 0 | 0.0 | 0.0 | 0 | 0 | 1 | 0 | 0 | 32 | 15 | 47 | 2 | 1 | 0.5 | 2.0 | 0 | 0 | 1 | 2 | 0 | 337 | 179 | 516 | 26 | 108 | 7.5 | 61.5 | 5 | 2 | 6 | 14 | 22 |

| | | | | | | V | EMM | CLAR | v | | | | | | | | | DAG | 111 1 | OOUG | 1 40 | | | | | | | _ | | IOM | THA | N GA | DVIN | _ | | | |
|--------|------------------|-----|--------------|-----|-----|-----|------|-------|---|------|------|----|------|-----|-----|-----|-----|------|-------|------|------|-----|-------------|----|----|---|-----|-----|---|-----|-----|------|------|---|-----|----|-----|
| DATE | OPP. | | - | TIV | TEL | | | SKY | | · rn | - CC | DD | , nn | | _ | TV | TEL | | | | | rn. | rr. | PR | DD | S | Α : | rv. | | | | SKY | | | rr. | DD | DD. |
| | | 9 | _ <u></u> | | _ | | | | | | | | | , | _ А | IK. | IFL | | | | | _rn | <u>. FF</u> | PH | PU | | | | | | | | | | | | _ |
| 09/12 | at New Orleans | 3 | | 5 | 0 | 0 | 0.0 | | 0 | 0 | 0 | 0 | 0 | | | | | | | ROS | | | | | | _ | | 0 | 0 | 0 | | 0.0 | | 0 | 0 | 0 | 0 |
| 09/20 | Detroit | 2 | 3 | 5 | 0 | 0 | 0.0 | 0.0 | 0 | 0 | 0 | 1 | 0 | | | | | | | ROS | | | | | | 1 | 0 | 1 | 0 | 0 | 0.0 | 0.0 | 0 | 0 | 0 | 1 | 0 |
| 09/26 | at San Francisco | 2 | 1 | 3 | 0 | 0 | 1.0 | 15.0 | 0 | 0 | 0 | 1 | 0 | | | | | NO | T ON | ROS | TER | | | | | 1 | 1 | 2 | 0 | 0 | 0.5 | 3.5 | 0 | 0 | 0 | 2 | 0 |
| 10/03 | Pittsburgh | 1 | 3 | 4 | 1 | 2 | 0.0 | 0.0 | 0 | - 1 | 0 | 1 | 0 | П | | | | NO: | T ON | ROS | TER | | | | | 1 | 0 | 1 | 0 | 0 | 0.0 | 0.0 | 0 | 0 | 0 | 0 | 0 |
| 10/10 | at Cincinnati | 3 | 3 | 6 | 2 | 1 | 0.0 | 0.0 | 0 | 0 | 0 | 0 | 0 | | | | | ON I | NAC | TIVE | LIST | | | | | 0 | 0 | 0 | 0 | 0 | 0.0 | 0.0 | 0 | 0 | 0 | 1 | 0 |
| 10/17 | at Chicago | 3 | 0 | 3 | 2 | 23 | 2.0 | 23.0 | 0 | 0 | 0 | 2 | 0 | 5 | 0 | 5 | 0 | 0 | 0.0 | 0.0 | 0 | 0 | 0 | 0 | 0 | 2 | 0 | 2 | 1 | 4 | 1.0 | 4.0 | 0 | 0 | 0 | 0 | 0 |
| 10/24 | Washington | | | | | | | | | | | | | | | | | | | | | | | | | | | | | | | | | | | | П |
| 10/28 | at Arizona | | | | | | | | | | | | | | | | | | | | | | | | | | | | | | | | | | | | |
| 11/07 | at Kansas City | | | | | | | | | | | | | | | | | | | | | | | | | | | | | | | | | | | | П |
| 11/14 | Seattle | | | | | | | | | | | | | | | | | | | | | | | | | | | | | | | | | | | | |
| 11/21 | at Minnesota | | | | | | | | | | | | | | | | | | | | | | | | | | | | | | | | | | | | |
| 11/28 | L.A. Rams | | | | | | | | | | | | | | | | | | | | | | | | | | | | | | | | | | | | |
| 12/12 | Chicago | | | | | | | | | | | | | | | | | | | | | | | | | | | | | | | | | | | | |
| 12/19 | at Baltimore | | | | | | | | | | | | | | | | | | | | | | | | | | | | | | | | | | | | П |
| 12/25 | Cleveland | | | | | | | | | | | | | | | | | | | | | | | | | | | | | | | | | | | | |
| 01/02 | Minnesota | | | | | | | | | | | | | | | | | | | | | | | | | | | | | | | | | | | | |
| 01/09 | at Detroit | | | | | | | | | | | | | | | | | | | | | | | | | | | | | | | | | | | | |
| TOTALS | | 14 | 12 | 26 | 5 | 26 | 3.0 | 38.0 | 0 | 1 | 0 | 5 | 0 | 5 | 0 | 5 | 0 | 0 | 0.0 | 0.0 | 0 | 0 | 0 | 0 | 0 | 5 | 1 | 6 | 1 | 4 | 1.5 | 7.5 | 0 | 0 | 0 | 4 | 0 |
| CAREER | TOTALS | 193 | 148 | 341 | 37 | 147 | 21.5 | 156.0 | 0 | 5 | 4 | 56 | 6 | 149 | 34 | 183 | 10 | 20 | 0.0 | 0.0 | 5 | 0 | 0 | 1 | 34 | 7 | 4 | 11 | 1 | 4 | 1.5 | 7.5 | 0 | 0 | 0 | 4 | 0 |

| | | | | | | RA | SHA | AN GAI | RY | | | | | | | | LA | 'DAF | RIUS | HAN | ILTO | N | | | | | | | SH | IEMA | R JE | AN-CI | HARL | ES | | | |
|--------|------------------|----|----|----|-----|------|-----|--------|-----|----|----|----|----|---|-----|-----|-------|------|-------|------|------|----|----|----|----|---|---|----|-----|------|------|--------|------|----|----|----|----|
| DATE | OPP. | S | Α | TK | TFL | TFLY | SI | SKY | INT | FR | FF | PR | PD | S | A 1 | K I | TFL 1 | FLY | SK | SKY | INT | FR | FF | PR | PD | S | A | TK | TFL | TFL | SK | SKY | INT | FR | FF | PR | PD |
| 09/12 | at New Orleans | 0 | 0 | 0 | 0 | 0 | 0.0 | 0.0 | 0 | 0 | 0 | 2 | 0 | | | | | E | Висса | neer | s | | | | | | | | | ON | INAC | TIVE | LIST | | | | |
| 09/20 | Detroit | 0 | 2 | 2 | 0 | 0 | 0.0 | 0.0 | 0 | 0 | 0 | 2 | 0 | | | | | ON I | NAC | TIVE | LIST | | | | | | | | | ON | INAC | TIVE . | LIST | | | | |
| 09/26 | at San Francisco | 0 | 1 | 1 | 0 | 0 | 0.5 | 5 2.0 | 0 | 0 | 0 | 2 | 0 | | | | | ON I | NAC | TIVE | LIST | | | | | 0 | 0 | 0 | 0 | 0 | 0.0 | 0.0 | 0 | 0 | 0 | 0 | 0 |
| 10/03 | Pittsburgh | 4 | 2 | 6 | 1 | 6 | 1.0 | 6.0 | 0 | 0 | 0 | 3 | 0 | | | | | ON I | NAC | TIVE | LIST | | | | | 1 | 0 | 1 | 0 | 0 | 0.0 | 0.0 | 0 | 0 | 0 | 0 | 0 |
| 10/10 | at Cincinnati | 1 | 4 | 5 | 0 | 0 | 0.0 | 0.0 | 0 | 0 | 0 | 1 | 0 | 0 | 0 | 0 | 0 | 0 | 0.0 | 0.0 | 0 | 0 | 0 | 1 | 0 | 0 | 0 | 0 | 0 | 0 | 0.0 | 0.0 | 0 | 0 | 0 | 0 | 0 |
| 10/17 | at Chicago | 4 | 0 | 4 | 0 | 0 | 0.0 | 0.0 | 0 | 0 | 0 | 1 | 0 | 0 | 0 | 0 | 0 | 0 | 0.0 | 0.0 | 0 | 0 | 0 | 0 | 0 | 0 | 0 | 0 | 0 | 0 | 0.0 | 0.0 | 0 | 0 | 0 | 0 | 0 |
| 10/24 | Washington | | | | | | | | | | | | | | | | | | | | | | | | | | | | | | | | | | | | П |
| 10/28 | at Arizona | | | | | | | | | | | | | | | | | | | | | | | | | | | | | | | | | | | | |
| 11/07 | at Kansas City | | | | | | | | | | | | | | | | | | | | | | | | | | | | | | | | | | | | |
| 11/14 | Seattle | | | | | | | | | | | | | | | | | | | | | | | | | | | | | | | | | | | | |
| 11/21 | at Minnesota | | | | | | | | | | | | | | | | | | | | | | | | | | | | | | | | | | | | |
| 11/28 | L.A. Rams | | | | | | | | | | | | | | | | | | | | | | | | | | | | | | | | | | | | |
| 12/12 | Chicago | | | | | | | | | | | | | | | | | | | | | | | | | | | | | | | | | | | | |
| 12/19 | at Baltimore | | | | | | | | | | | | | | | | | | | | | | | | | | | | | | | | | | | | |
| 12/25 | Cleveland | | | | | | | | | | | | | | | | | | | | | | | | | | | | | | | | | | | | |
| 01/02 | Minnesota | | | | | | | | | | | | | | | | | | | | | | | | | | | | | | | | | | | | |
| 01/09 | at Detroit | | | | | | | | | | | | | | | | | | | | | | | | | | | | | | | | | | | | |
| TOTALS | | 9 | 9 | 18 | 1 | 6 | 1.5 | 5 8.0 | 0 | 0 | 0 | 11 | 0 | 0 | 0 | 0 | 0 | 0 | 0.0 | 0.0 | 0 | 0 | 0 | 1 | 0 | 1 | 0 | 1 | 0 | 0 | 0.0 | 0.0 | 0 | 0 | 0 | 0 | 0 |
| CAREER | TOTALS | 42 | 41 | 83 | 9 | 49 | 8. | 5 52.0 | 0 | 2 | 0 | 29 | 1 | 0 | 0 | 0 | 0 | 0 | 0.0 | 0.0 | 0 | 0 | 0 | 1 | 0 | 1 | 0 | 1 | 0 | 0 | 0.0 | 0.0 | 0 | 0 | 0 | 0 | 0 |

INDIVIDUAL GXG STATS: DEFENSIVE

| | | | | | | KIN | IGS | LEY KE | KE | | | | | Т | | | | К | EVIN | KING | | | | | | | | | | TYLE | RL | ANCAS | TER | | _ | | |
|--------|------------------|----|----|----|-----|------|------|--------|-----|----|----|----|----|-----|----|-----|-----|------|------|--------|-----|----|----|----|----|----|----|-----|-----|------|------|-------|------|----|----|----|--------|
| DATE | OPP. | S | Α | TK | TFL | TFLY | ' SI | SKY | INT | FR | FF | PR | PD | S | Α | TK | TFL | TFLY | SK | SKY | INT | FR | FF | PR | PD | S | Α | TK | TFL | TFL | / SI | SKY | INT | FR | FF | PR | PD |
| 09/12 | at New Orleans | 0 | 2 | 2 | 0 | 0 | 0.0 | 0.0 | 0 | 0 | 0 | 0 | 0 | 1 | 0 | 1 | 0 | 0 | 0.0 | 0.0 | 0 | 0 | 0 | 0 | 0 | 1 | 1 | 2 | 0 | 0 | 0.0 | 0.0 | 0 | 0 | 0 | 0 | 0 |
| 09/20 | Detroit | 0 | 1 | 1 | 0 | 0 | 0.0 | 0.0 | 0 | 0 | 0 | 0 | 0 | 2 | 2 | 4 | 0 | 0 | 0.0 | 0.0 | 0 | 0 | 0 | 1 | 1 | 0 | 1 | 1 | 0 | 0 | 0.0 | 0.0 | 0 | 0 | 0 | 0 | 0 |
| 09/26 | at San Francisco | 0 | 2 | 2 | 0 | 0 | 0.0 | 0.0 | 0 | 0 | 0 | 0 | 0 | | | | | | | TIVE L | | | | | | 1 | 1 | 2 | 0 | 0 | | 0.0 | | 0 | 0 | 0 | 0 |
| 10/03 | Pittsburgh | 1 | 0 | 1 | 0 | 0 | 1.0 | 6.0 | 0 | 0 | 1 | 0 | 1 | | | | | ON I | NAC | TIVE L | IST | | | | | | | | | RESI | RVE | /COV | D-19 | 1 | | | П |
| 10/10 | at Cincinnati | 0 | 2 | 2 | 0 | 0 | 0.0 | 0.0 | 0 | 0 | 0 | 0 | 0 | 4 | 1 | 5 | 0 | 0 | 0.0 | 0.0 | 0 | 0 | 0 | 0 | 0 | 0 | 2 | 2 | 0 | 0 | 0.0 | 0.0 | 0 | 0 | 0 | 0 | 0 |
| 10/17 | at Chicago | 3 | 0 | 3 | 0 | 0 | 0.0 | 0.0 | 0 | 0 | 0 | 0 | 0 | | | | | ON I | NAC | TIVE L | IST | | | | | 2 | 0 | 2 | 0 | 0 | 0.0 | 0.0 | 0 | 0 | 0 | 0 | 0 |
| 10/24 | Washington | | | | | | | | | | | | | П | | | | | | | | | | | | | | | | | | | | | | | \neg |
| 10/28 | at Arizona | | | | | | | | | | | | | | | | | | | | | | | | | | | | | | | | | | | | П |
| 11/07 | at Kansas City | | | | | | | | | | | | | П | | | | | | | | | | | | | | | | | | | | | | | |
| 11/14 | Seattle | | | | | | | | | | | | | | | | | | | | | | | | | | | | | | | | | | | | |
| 11/21 | at Minnesota | | | | | | | | | | | | | | | | | | | | | | | | | | | | | | | | | | | | |
| 11/28 | L.A. Rams | | | | | | | | | | | | | | | | | | | | | | | | | | | | | | | | | | | | |
| 12/12 | Chicago | | | | | | | | | | | | | | | | | | | | | | | | | | | | | | | | | | | | |
| 12/19 | at Baltimore | | | | | | | | | | | | | | | | | | | | | | | | | | | | | | | | | | | | |
| 12/25 | Cleveland | | | | | | | | | | | | | | | | | | | | | | | | | | | | | | | | | | | | |
| 01/02 | Minnesota | | | | | | | | | | | | | | | | | | | | | | | | | | | | | | | | | | | | |
| 01/09 | at Detroit | | | | | | | | | | | | | | | | | | | | | | | | | | | | | | | | | | | | |
| TOTALS | | 4 | 7 | 11 | 0 | 0 | 1.0 | 0 6.0 | 0 | 0 | 1 | 0 | 1 | 7 | 3 | 10 | 0 | 0 | 0.0 | 0.0 | 0 | 0 | 0 | 1 | 1 | 4 | 5 | 9 | 0 | 0 | 0.1 | 0.0 | 0 | 0 | 0 | 0 | 0 |
| CAREER | TOTALS | 23 | 20 | 43 | 3 | 21 | 5. | 0 33.0 | 0 | 0 | 2 | 9 | 3 | 136 | 43 | 179 | 6 | 10 | 1.0 | 2.0 | 6 | 2 | 2 | 2 | 35 | 52 | 49 | 101 | 6 | 13 | 1.5 | 9.0 | 0 | 1 | 1 | 3 | 1 |

| | | | _ | | | п | FΔN | LOWR | Y | | | | _ | | _ | | | CHAU | INCE | Y RIV | FRS | _ | _ | _ | | | _ | | | DΔR | NELL | SAV | AGE | | | | |
|--------|------------------|-----|----|-----|-----|-----|------|--------|---|----|----|----|----|---|---|----|---|------|------|-------|-----|----|----|----|----|-----|----|-----|-----|-----|------|------|-----|----|----|------|--------|
| DATE | OPP. | S | Α | TK | TFL | | | SKY | | FR | FF | PR | PD | S | Α | TK | | TFLY | | | | FR | FF | PR | PD | S | Α | TK | TFL | | | SKY | | FR | FF | PR I | 2D |
| 09/12 | at New Orleans | 3 | 1 | 4 | 0 | 0 | 0.0 | 0.0 | 0 | 0 | 0 | 0 | 0 | 0 | 0 | 0 | 0 | 0 | 0.0 | 0.0 | 0 | 0 | 0 | 0 | 0 | 0 | 1 | 1 | 0 | 0 | 0.0 | 0.0 | 0 | 0 | 0 | 0 | 0 |
| 09/20 | Detroit | 0 | 4 | 4 | 0 | 0 | 0.0 | 0.0 | 0 | 0 | 0 | 0 | 0 | | | | | NOT | ON | ROST | ER | | | | | 2 | 0 | 2 | 0 | 0 | 0.0 | 0.0 | 0 | 0 | 0 | 0 | 0 |
| 09/26 | at San Francisco | 1 | 1 | 2 | 0 | 0 | 0.0 | 0.0 | 0 | 0 | 0 | 1 | 0 | 1 | 0 | 1 | 0 | 0 | 0.0 | 0.0 | 0 | 0 | 0 | 0 | 0 | 6 | 0 | 6 | 1 | 1 | 0.0 | 0.0 | 0 | 0 | 0 | 0 | 1 |
| 10/03 | Pittsburgh | 2 | 0 | 2 | 0 | 0 | 0.0 | 0.0 | 0 | 0 | 0 | 0 | 0 | 1 | 0 | 1 | 0 | 0 | 0.0 | 0.0 | 0 | 0 | 0 | 0 | 0 | 1 | 0 | 1 | 0 | 0 | 0.0 | 0.0 | 0 | 0 | 0 | 0 | 0 |
| 10/10 | at Cincinnati | 0 | 2 | 2 | 0 | 0 | 0.5 | 1.0 | 0 | 0 | 0 | 1 | 2 | | | | | INJU | RED | RESE | RVE | | | | | 5 | 1 | 6 | 0 | 0 | 0.0 | 0.0 | 0 | 0 | 0 | 0 | 0 |
| 10/17 | at Chicago | 4 | 1 | 5 | 1 | 10 | 1.0 | 10.0 | 0 | 0 | 0 | 1 | 0 | | | | | INJU | RED | RESE | RVE | | | | | 3 | 0 | 3 | 0 | 0 | 0.0 | 0.0 | 1 | 0 | 0 | 0 | 1 |
| 10/24 | Washington | | | | | | | | | | | | | | | | | | | | | | | | | | | | | | | | | | | | \neg |
| 10/28 | at Arizona | | | | | | | | | | | | | | | | | | | | | | | | | | | | | | | | | | | | \neg |
| 11/07 | at Kansas City | | | | | | | | | | | | | | | | | | | | | | | | | | | | | | | | | | | | П |
| 11/14 | Seattle | | | | | | | | | | | | | | | | | | | | | | | | | | | | | | | | | | | | \neg |
| 11/21 | at Minnesota | | | | | | | | | | | | | | | | | | | | | | | | | | | | | | | | | | | | П |
| 11/28 | L.A. Rams | | | | | | | | | | | | | | | | | | | | | | | | | | | | | | | | | | | | \neg |
| 12/12 | Chicago | П | | | | | | | | | | | | | | | | | | | | | | | | | | | | | | | | | | | П |
| 12/19 | at Baltimore | | | | | | | | | | | | | | | | | | | | | | | | | | | | | | | | | | | | \neg |
| 12/25 | Cleveland | Г | | | | | | | | | | | | | | | | | | | | | | | | | | | | | | | | | | | П |
| 01/02 | Minnesota | | | | | | | | | | | | | | | | | | | | | | | | | | | | | | | | | | | | |
| 01/09 | at Detroit | | | | | | | | | | | | | | | | | | | | | | | | | | | | | | | | | | | | \neg |
| TOTALS | | 10 | 9 | 19 | 1 | 10 | 1.5 | 11.0 | 0 | 0 | 0 | 3 | 2 | 2 | 0 | 2 | 0 | 0 | 0.0 | 0.0 | 0 | 0 | 0 | 0 | 0 | 17 | 2 | 19 | 1 | 1 | 0.0 | 0.0 | 1 | 0 | 0 | 0 | 2 |
| CAREER | TOTALS | 126 | 96 | 222 | 22 | 106 | 11.5 | 5 93.0 | 1 | 3 | 1 | 27 | 13 | 2 | 0 | 2 | 0 | 0 | 0.0 | 0.0 | 0 | 0 | 0 | 0 | 0 | 114 | 41 | 155 | 5 | 17 | 1.0 | 10.0 | 7 | 1 | 2 | 3 | 21 |

| | | | | | | T. | .J. S | LATO | N | | | _ | | | | | | PR | ESTO | IN SMIT | Н | | | | | | | | | ZA' | DARI | US S | SMIT | н | | _ | _ | |
|--------|------------------|---|---|----|-----|------|-------|------|-----|----|----|----|----|-----|-----|-----|-----|------|------|---------|-----|----|----|-----|----|-----|----|-----|-----|------|------|-------|------|-----|----|-----|------|--------|
| DATE | OPP. | S | Α | TK | TFL | TFLY | SK | SKY | INT | FR | FF | PR | PD | S | Α | TK | TFL | TFLY | SK | SKY | INT | FR | FF | PR | PD | S | Α | TK | TFL | TFLY | SK | SF | (Y | INT | FR | FF | PR I | D |
| 09/12 | at New Orleans | 2 | 0 | 2 | 0 | 0 | 0.0 | 0.0 | 0 | 0 | 0 | 0 | 0 | 4 | 1 | 5 | 0 | 0 | 0.0 | 0.0 | 0 | 0 | 0 | 1 | 0 | 1 | 0 | 1 | 0 | 0 | 0.0 | 0. | .0 | 0 | 0 | 0 | 0 | 0 |
| 09/20 | Detroit | 1 | 0 | 1 | 0 | 0 | 0.0 | 0.0 | 0 | 0 | 0 | 0 | 0 | 0 | 0 | 0 | 0 | 0 | 0.0 | 0.0 | 0 | 0 | 0 | 1 | 0 | | | | | INJ | UREL |) RE | SERI | VE | | | | П |
| 09/26 | at San Francisco | 0 | 1 | 1 | 0 | 0 | 0.5 | 3.5 | 0 | 0 | 0 | 1 | 0 | 3 | 1 | 4 | 1 | 3 | 1.0 | 0.0 | 0 | 0 | 0 | 3 | 0 | П | | | | INJ | UREL |) RE | SERI | VE | | | | П |
| 10/03 | Pittsburgh | 0 | 1 | 1 | 0 | 0 | 0.0 | 0.0 | 0 | 0 | 0 | 0 | 0 | 0 | 0 | 0 | 0 | 0 | 0.0 | 0.0 | 0 | 0 | 0 | 0 | 0 | П | | | | INJ | UREL |) RE | SERI | VE | | | | П |
| 10/10 | at Cincinnati | 0 | 2 | 2 | 0 | 0 | 0.5 | 1.0 | 0 | 0 | 0 | 1 | 0 | 1 | 3 | 4 | 1 | 7 | 1.0 | 7.0 | 0 | 0 | 0 | 1 | 0 | | | | | | UREL | | | | | | | |
| 10/17 | at Chicago | 1 | 0 | 1 | 0 | 0 | 0.0 | 0.0 | 0 | 0 | 0 | 0 | 0 | 0 | 0 | 0 | 0 | 0 | 0.0 | 0.0 | 0 | 0 | 0 | 0 | 0 | | | | | INJ | UREL |) RE | SERI | VE | | | | \neg |
| 10/24 | Washington | | | | | | | | | | | | | | | | | | | | | | | | | | | | | | | | | | | | | П |
| 10/28 | at Arizona | | | | | | | | | | | | | | | | | | | | | | | | | П | | | | | | | | | | | | П |
| 11/07 | at Kansas City | | | | | | | | | | | | | | | | | | | | | | | | | | | | | | | | | | | | | П |
| 11/14 | Seattle | | | | | | | | | | | | | | | | | | | | | | | | | | | | | | | | | | | | | П |
| 11/21 | at Minnesota | | | | | | | | | | | | | | | | | | | | | | | | | | | | | | | | | | | | | П |
| 11/28 | L.A. Rams | | | | | | | | | | | | | | | | | | | | | | | | | | | | | | | | | | | | | П |
| 12/12 | Chicago | | | | | | | | | | | | | | | | | | | | | | | | | П | | | | | | | | | | | _ | П |
| 12/19 | at Baltimore | | | | | | | | | | | | | | | | | | | | | | | | | | | | | | | | | | | | | П |
| 12/25 | Cleveland | | | | | | | | | | | | | | | | | | | | | | | | | | | | | | | | | | | | | \neg |
| 01/02 | Minnesota | | | | | | | | | | | | | | | | | | | | | | | | | | | | | | | | | | | | | \neg |
| 01/09 | at Detroit | | | | | | | | | | | | | | | | | | | | | | | | | | | | | | | | | | | | | \neg |
| TOTALS | | 4 | 4 | 8 | 0 | 0 | 1.0 | 4.5 | 0 | 0 | 0 | 2 | 0 | 8 | 5 | 13 | 2 | 10 | 2.0 | 7.0 | 0 | 0 | 0 | 6 | 0 | 1 | 0 | 1 | 0 | 0 | 0.0 | 0. | .0 | 0 | 0 | 0 | 0 | 0 |
| CAREER | TOTALS | 4 | 4 | 8 | 0 | 0 | 1.0 | 4.5 | 0 | 0 | 0 | 2 | 0 | 182 | 111 | 293 | 49 | 254 | 42.5 | 300.5 | 5 | 4 | 4 | 105 | 19 | 151 | 99 | 250 | 55 | 302 | 44.5 | 5 310 | 0.5 | 0 | 2 | 8 1 | 126 | 7 |

| | | | | | | EF | RIC S | TOKE | S | | | | | | | | 9 | CHAN | DON SUL | LIVA | N | | | | | | | | TY | SUMI | MER | S | | | | |
|--------|------------------|----|---|----|-----|------|-------|------|-----|----|----|----|----|----|----|----|-----|------|---------|------|----|----|----|----|----|---|----|-----|------|------|-----|-----|----|----|----|----|
| DATE | OPP. | S | Α | TK | TFL | TFLY | SK | SKY | INT | FR | FF | PR | PD | S | Α | TK | TFL | TFLY | SK SKY | INT | FR | FF | PR | PD | S | Α | TK | TFL | TFLY | SK S | | INT | FR | FF | PR | PD |
| 09/12 | at New Orleans | 0 | 0 | 0 | 0 | 0 | 0.0 | 0.0 | 0 | 0 | 0 | 0 | 1 | 1 | 0 | 1 | 0 | 0 | 0.0 0.0 | 0 | 0 | 0 | 0 | 0 | 0 | 0 | 0 | 0 | 0 | 0.0 | 0.0 | 0 | 0 | 0 | 0 | 0 |
| 09/20 | Detroit | 1 | 0 | 1 | 0 | 0 | 0.0 | 0.0 | 0 | 0 | 0 | 0 | 2 | 0 | 1 | 1 | 0 | 0 | 0.0 0.0 | 0 | 0 | 0 | 0 | 0 | 0 | 0 | 0 | 0 | 0 | 0.0 | 0.0 | 0 | 0 | 0 | 0 | 0 |
| 09/26 | at San Francisco | 1 | 4 | 5 | 0 | 0 | 0.0 | 0.0 | 0 | 0 | 0 | 0 | 1 | 0 | 0 | 0 | 0 | 0 | 0.0 0.0 | 0 | 0 | 0 | 0 | 1 | 3 | 0 | 3 | 0 | 0 | 0.0 | 0.0 | 0 | 0 | 0 | 0 | 0 |
| 10/03 | Pittsburgh | 8 | 0 | 8 | 0 | 0 | 0.0 | 0.0 | 1 | 0 | 0 | 0 | 2 | 2 | 1 | 3 | 0 | 0 | 0.0 0.0 | 0 | 0 | 0 | 0 | 0 | 1 | 0 | 1 | 0 | 0 | 0.0 | 0.0 | 0 | 0 | 0 | 0 | 0 |
| 10/10 | at Cincinnati | 3 | 1 | 4 | 0 | 0 | 0.0 | 0.0 | 0 | 0 | 0 | 0 | 1 | 2 | 0 | 2 | 0 | 0 | 0.0 0.0 | 0 | 0 | 0 | 0 | 0 | 0 | 0 | 0 | 0 | 0 | 0.0 | 0.0 | 0 | 0 | 0 | 0 | 0 |
| 10/17 | at Chicago | 2 | 0 | 2 | 0 | 0 | 0.0 | 0.0 | 0 | 0 | 0 | 0 | 0 | 0 | 0 | 0 | 0 | 0 | 0.0 0.0 | 0 | 0 | 0 | 0 | 0 | 0 | 0 | 0 | 0 | 0 | 0.0 | 0.0 | 0 | 0 | 0 | 0 | 0 |
| 10/24 | Washington | | | | | | | | | | | | | | | | | | | | | | | | | | | | | | | | | | | |
| 10/28 | at Arizona | | | | | | | | | | | | | | | | | | | | | | | | | | | | | | | | | | | |
| 11/07 | at Kansas City | | | | | | | | | | | | | | | | | | | | | | | | | | | | | | | | | | | |
| 11/14 | Seattle | | | | | | | | | | | | | | | | | | | | | | | | | | | | | | | | | | | |
| 11/21 | at Minnesota | | | | | | | | | | | | | | | | | | | | | | | | | | | | | | | | | | | |
| 11/28 | L.A. Rams | | | | | | | | | | | | | | | | | | | | | | | | | | | | | | | | | | | |
| 12/12 | Chicago | | | | | | | | | | | | | | | | | | | | | | | | | | | | | | | | | | | |
| 12/19 | at Baltimore | | | | | | | | | | | | | | | | | | | | | | | | | | | | | | | | | | | |
| 12/25 | Cleveland | | | | | | | | | | | | | | | | | | | | | | | | | | | | | | | | | | | |
| 01/02 | Minnesota | | | | | | | | | | | | | | | | | | | | | | | | | | | | | | | | | | | |
| 01/09 | at Detroit | | | | | | | | | | | | | | | | | | | | | | | | | | | | | | | | | | | |
| TOTALS | | 15 | 5 | 20 | 0 | 0 | 0.0 | 0.0 | 1 | 0 | 0 | 0 | 7 | | 2 | 7 | 0 | 0 | 0.0 0.0 | | 0 | 0 | 0 | 1 | 4 | 0 | 4 | 0 | 0 | 0.0 | 0.0 | 0 | 0 | 0 | 0 | 0 |
| CAREER | TOTALS | 15 | 5 | 20 | 0 | 0 | 0.0 | 0.0 | 1 | 0 | 0 | 0 | 7 | 60 | 24 | 84 | 0 | 0 | 0.0 0.0 | 2 | 0 | 1 | 1 | 16 | 23 | 8 | 31 | 0 | 0 | 0.0 | 0.0 | 0 | 0 | 0 | 0 | 1 |

INDIVIDUAL GXG STATS: DEFENSIVE

| | | | | | | ISA | AC Y | IADO | M | | | | |
|--------|------------------|----|----|-----|-----|------|------|------|-----|----|----|----|----|
| DATE | OPP. | S | Α | TK | TFL | TFLY | SK | SKY | INT | FR | FF | PR | PD |
| 09/12 | at New Orleans | 1 | 0 | 1 | 0 | 0 | 0.0 | 0.0 | 0 | 0 | 0 | 0 | 0 |
| 09/20 | Detroit | 0 | 0 | 0 | 0 | 0 | 0.0 | 0.0 | 0 | 0 | 0 | 0 | 0 |
| 09/26 | at San Francisco | 0 | 0 | 0 | 0 | 0 | 0.0 | 0.0 | 0 | 0 | 0 | 0 | 0 |
| 10/03 | Pittsburgh | 2 | 1 | 3 | 0 | 0 | 0.0 | 0.0 | 0 | 0 | 0 | 0 | 0 |
| 10/10 | at Cincinnati | 1 | 0 | 1 | 0 | 0 | 0.0 | 0.0 | 0 | 0 | 0 | 0 | 0 |
| 10/17 | at Chicago | 0 | 0 | 0 | 0 | 0 | 0.0 | 0.0 | 0 | 0 | 0 | 0 | 0 |
| 10/24 | Washington | | | | | | | | | | | | |
| 10/28 | at Arizona | | | | | | | | | | | | |
| 11/07 | at Kansas City | | | | | | | | | | | | |
| 11/14 | Seattle | | | | | | | | | | | | |
| 11/21 | at Minnesota | | | | | | | | | | | | |
| 11/28 | L.A. Rams | | | | | | | | | | | | |
| 12/12 | Chicago | | | | | | | | | | | | |
| 12/19 | at Baltimore | | | | | | | | | | | | |
| 12/25 | Cleveland | | | | | | | | | | | | |
| 01/02 | Minnesota | | | | | | | | | | | | |
| 01/09 | at Detroit | | | | | | | | | | | | |
| TOTALS | | 4 | 1 | 5 | 0 | 0 | 0.0 | 0.0 | 0 | 0 | 0 | 0 | 0 |
| CAREER | TOTALS | 74 | 31 | 105 | 1 | 9 | 0.5 | 7.5 | 1 | 0 | 1 | 1 | 12 |

INDIVIDUAL GXG STATS: FIELD GOALS

| | | | 2021 | REGULAR SE | ASON INDIVI | DUAL GAME | -BY-GAME ST | TATS | | | |
|-------|------------------|------|-------|------------|-------------|-----------|-------------|------|-----|--------|----|
| FIELD | GOALS: | | | | | MASON | CROSBY | | | | |
| DATE | OPP. | 0-19 | 20-29 | 30-39 | 40-49 | 50+ | TOTAL | FGM | FGA | PCT | LG |
| 09/12 | at New Orleans | 0/0 | 0/0 | 1/1 | 0/0 | 0/0 | 1/1 | 1 | 1 | 100.0% | 39 |
| 09/20 | Detroit | 0/0 | 0/0 | 0/0 | 0/0 | 0/0 | 0/0 | 0 | 0 | 0.0% | 0 |
| 09/26 | at San Francisco | 0/0 | 0/0 | 1/1 | 0/0 | 2/2 | 3/3 | 3 | 3 | 100.0% | 54 |
| 10/03 | Pittsburgh | 0/0 | 2/2 | 0/0 | 0/0 | 0/0 | 2/2 | 2 | 2 | 100.0% | 29 |
| 10/10 | at Cincinnati | 0/0 | 1/1 | 0/1 | 3/4 | 0/1 | 4/7 | 4 | 7 | 57.1% | 49 |
| 10/17 | at Chicago | 0/0 | 0/0 | 1/1 | 0/0 | 0/0 | 1/1 | 1 | 1 | 100.0% | 39 |
| 10/24 | Washington | | | | | | | | | | |
| 10/28 | at Arizona | | | | | | | | | | |
| 11/07 | at Kansas City | | | | | | | | | | |
| 11/14 | Seattle | | | | | | | | | | |
| 11/21 | at Minnesota | | | | | | | | | | |
| 11/28 | L.A. Rams | | | | | | | | | | |
| 12/12 | Chicago | | | | | | | | | | |
| 12/19 | at Baltimore | | | | | | | | | | |
| 12/25 | Cleveland | | | | | | | | | | |
| 01/02 | Minnesota | | | | | | | | | | |
| 01/09 | at Detroit | | | | | | | | | | |
| TOTAL | S | 0/0 | 3/3 | 3/4 | 3/4 | 2/3 | 11/14 | 11 | 14 | 78.6% | 54 |

INDIVIDUAL GXG STATS: PUNTING

| | | | 2021 REGUL | AR SEASON IND | IVIDUAL GAME | -BY-GAME STATS | 3 | | |
|-------|------------------|-----|------------|---------------|--------------|----------------|----|------|-----|
| PASSI | NG: | | | | COREY BO | OJORQUEZ | | | |
| DATE | OPP. | NO. | YDS | AVG | ТВ | IN 20 | LG | NET | BLK |
| 09/12 | at New Orleans | 4 | 176 | 44.0 | 0 | 1 | 59 | 40.8 | 0 |
| 09/20 | Detroit | 3 | 140 | 46.7 | 0 | 2 | 56 | 43.3 | 0 |
| 09/26 | at San Francisco | 3 | 164 | 54.7 | 0 | 1 | 63 | 47.0 | 0 |
| 10/03 | Pittsburgh | 3 | 138 | 46.0 | 0 | 1 | 57 | 41.3 | 0 |
| 10/10 | at Cincinnati | 2 | 67 | 33.5 | 0 | 1 | 36 | 32.5 | 0 |
| 10/17 | at Chicago | 3 | 168 | 56.0 | 1 | 0 | 82 | 45.7 | 0 |
| 10/24 | Washington | | | | | | | | |
| 10/28 | at Arizona | | | | | | | | |
| 11/07 | at Kansas City | | | | | | | | |
| 11/14 | Seattle | | | | | | | | |
| 11/21 | at Minnesota | | | | | | | | |
| 11/28 | L.A. Rams | | | | | | | | |
| 12/12 | Chicago | | | | | | | | |
| 12/19 | at Baltimore | | | | | | | | |
| 12/25 | Cleveland | | | | | | | | |
| 01/02 | Minnesota | | | | | | | | |
| 01/09 | at Detroit | | | | | | | | |
| TOTAL | S | 18 | 853 | 47.4 | 1 | 6 | 82 | 42.2 | 0 |

INDIVIDUAL GXG STATS: KICKOFF RETURNS

| | | | 2 | 021 REGUL | AR SEASO | N INDIVIDI | JAL GAME | -BY-GAME | STATS | | | | |
|-------|------------------|-----|-----|-----------|----------|------------|----------|----------|-------|-------|-------|----|----|
| KICKO | FF RETURNS: | | | KYLIN | HILL | | | | | AARON | JONES | | |
| DATE | OPP. | NO. | YDS | AVG | LG | FC | TD | NO. | YDS | AVG | LG | FC | TD |
| 09/12 | at New Orleans | 2 | 29 | 14.5 | 17 | 0 | 0 | 0 | 0 | 0.0 | | 0 | 0 |
| 09/20 | Detroit | 2 | 60 | 30.0 | 41 | 0 | 0 | 0 | 0 | 0.0 | | 0 | 0 |
| 09/26 | at San Francisco | 1 | 21 | 21.0 | 21 | 0 | 0 | 0 | 0 | 0.0 | | 0 | 0 |
| 10/03 | Pittsburgh | 2 | 37 | 18.5 | 21 | 0 | 0 | 1 | 10 | 10.0 | 10 | 0 | 0 |
| 10/10 | at Cincinnati | 1 | 16 | 16.0 | 16 | 0 | 0 | 0 | 0 | 0.0 | | 0 | 0 |
| 10/17 | at Chicago | 1 | 23 | 23.0 | 23 | 0 | 0 | 0 | 0 | 0.0 | | 0 | 0 |
| 10/24 | Washington | | | | | | | | | | | | |
| 10/28 | at Arizona | | | | | | | | | | | | |
| 11/07 | at Kansas City | | | | | | | | | | | | |
| 11/14 | Seattle | | | | | | | | | | | | |
| 11/21 | at Minnesota | | | | | | | | | | | | |
| 11/28 | L.A. Rams | | | | | | | | | | | | |
| 12/12 | Chicago | | | | | | | | | | | | |
| 12/19 | at Baltimore | | | | | | | | | | | | |
| 12/25 | Cleveland | | | | | | | | | | | | |
| 01/02 | Minnesota | | | | | | | | | | | | |
| 01/09 | at Detroit | | | | | | | | | | | | |
| TOTAL | S | 9 | 186 | 20.7 | 41 | 0 | 0 | 1 | 10 | 10.0 | 10 | 0 | 0 |

INDIVIDUAL GXG STATS: PUNT RETURNS

| | | | 2021 REGULAR SEASO | N INDIVIDUAL GAME- | BY-GAME STATS | | |
|-------|------------------|-----|--------------------|--------------------|---------------|----|----|
| PUNT | RETURNS: | | | AMARI R | ODGERS | | |
| DATE | OPP. | NO. | YDS | AVG | LG | FC | TD |
| 09/12 | at New Orleans | 1 | 17 | 17.0 | 17 | 0 | 0 |
| 09/20 | Detroit | 1 | 2 | 2.0 | 2 | 1 | 0 |
| 09/26 | at San Francisco | 1 | 6 | 6.0 | 6 | 1 | 0 |
| 10/03 | Pittsburgh | 1 | 0 | 0.0 | | 0 | 0 |
| 10/10 | at Cincinnati | 2 | 9 | 4.5 | 8 | 0 | 0 |
| 10/17 | at Chicago | 2 | 16 | 8.0 | 16 | 1 | 0 |
| 10/24 | Washington | | | | | | |
| 10/28 | at Arizona | | | | | | |
| 11/07 | at Kansas City | | | | | | |
| 11/14 | Seattle | | | | | | |
| 11/21 | at Minnesota | | | | | | |
| 11/28 | L.A. Rams | | | | | | |
| 12/12 | Chicago | | | | | | |
| 12/19 | at Baltimore | | | | | | |
| 12/25 | Cleveland | | | | | | |
| 01/02 | Minnesota | | | | | | |
| 01/09 | at Detroit | | | | | | |
| TOTAL | S | 8 | 50 | 6.3 | 17 | 3 | 0 |

INDIVIDUAL SINGLE-GAME HIGHS

| 2021 REGULAR SEASON PACKERS INDIVIDU | AL SINGLE-GAM | E HIGHS | | |
|--------------------------------------|----------------|--------------------|--------------|-------|
| Touchdowns | 4 | Aaron Jones | vs. Lions | 09/20 |
| Passes Attempted | 39 | Aaron Rodgers | at Bengals | 10/10 |
| Passes Completed | 27 | Aaron Rodgers | at Bengals | 10/10 |
| Completion Percentage | 81.4 | Aaron Rodgers | vs. Lions | 09/20 |
| Passing Yards | 344 | Aaron Rodgers | at Bengals | 10/10 |
| Yards Per Attempt | 9.7 | Jordan Love | at Saints | 09/12 |
| Touchdown Passes | 4 | Aaron Rodgers | vs. Lions | 09/20 |
| Pass Receptions | 12 | Davante Adams | at 49ers | 09/26 |
| Receiving Yards | 206 | Davante Adams | at Bengals | 10/10 |
| Touchdown Receptions | 3 | Aaron Jones | vs. Lions | 09/20 |
| Rushing Yards | 103 | Aaron Jones | at Bengals | 10/10 |
| Rushing Attempts | 19 | Aaron Jones | at 49ers | 09/26 |
| Rushing Average | 7.4 | Aaron Jones | at Bengals | 10/10 |
| Rushing Touchdowns | 1 | Aaron Rodgers | at Bears | 10/17 |
| | | Aaron Rodgers | vs. Steelers | 10/03 |
| | | Aaron Jones | at 49ers | 09/26 |
| | | Aaron Jones | vs. Lions | 09/20 |
| Yards From Scrimmage | 206 | Davante Adams | at Bengals | 10/10 |
| Combined Net Yards | 206 | Davante Adams | at Bengals | 10/10 |
| Interceptions Made | 11 | Darnell Savage | at Bears | 10/17 |
| | | Adrian Amos | at Bengals | 10/10 |
| | | De'Vondre Campbell | at Bengals | 10/10 |
| | | Eric Stokes | vs. Steelers | 10/03 |
| | | Jaire Alexander | at 49ers | 09/26 |
| | | De'Vondre Campbell | vs. Lions | 09/20 |
| Interceptions Thrown | 2 | Aaron Rodgers | at Saints | 09/12 |
| INT Return Yards | 30 | Jaire Alexander | at 49ers | 09/26 |
| Tackles | 13 | De'Vondre Campbell | vs. Lions | 09/20 |
| Sacks | 2.0 | Kenny Clark | at Bears | 10/17 |
| Punts | 4 | Corey Bojorquez | at Saints | 09/12 |
| Punts Inside the 20 | 2 | Corey Bojorquez | vs. Lions | 09/20 |
| Punting Average | 56.0 | Corey Bojorquez | at Bears | 10/17 |
| Punt Returns | 2 | Amari Rodgers | at Bears | 10/17 |
| | | Amari Rodgers | at Bengals | 10/10 |
| Punt Return Yards | 17 | Amari Rodgers | at Saints | 09/12 |
| Kickoff Returns | 2 | Kylin Hill | vs. Steelers | 10/03 |
| | | Kylin Hill | vs. Lions | 09/20 |
| | | Kylin Hill | at Saints | 09/12 |
| Kickoff Return Yards | 60 | Kylin Hill | vs. Lions | 09/20 |
| Field Goals Attempted | 7 | Mason Crosby | at Bengals | 10/10 |
| Field Goals Made | 4 | Mason Crosby | at Bengals | 10/10 |
| 2021 REGULAR SEASON GREEN BAY PACKER | RS LONGEST PLA | YS | | |
| Run From Scrimmage | 57 | Aaron Jones | at Bengals | 10/10 |
| Touchdown Run | 6 | Aaron Rodgers | at Bears | 10/17 |
| Passing Long | 59 | Aaron Rodgers | at Bengals | 10/10 |
| Touchdown Pass Long | 23 | Aaron Rodgers | vs. Steelers | 10/03 |
| Pass Reception | 59 | Davante Adams | at Bengals | 10/10 |
| Touchdown Reception | 23 | Randall Cobb | vs. Steelers | 10/03 |
| Interception Return | 30 | Jaire Alexander | at 49ers | 09/26 |
| Longest Opponent's Fumble Return | 3 | De'Vondre Campbell | at 49ers | 09/26 |
| Punt Return | 17 | Amari Rodgers | at Saints | 09/12 |
| Kickoff Return | 41 | Kylin Hill | vs. Lions | 09/20 |
| Punt | 82 | Corey Bojorquez | at Bears | 10/17 |
| Field Goal | 54 | Mason Crosby | at 49ers | 09/26 |
| Field Goal Attempt | 54 | Mason Crosby | at 49ers | 09/26 |

SCORING DRIVES

| | | | PACKE | RS 2021 | REGIII AE | R SEASON SC | ORING DRIV | /FS | | |
|-------|------------------|--------------------|-----------------|----------|-----------|--------------------|------------|--|---------|---------|
| | | | DRIVE | 10 2021 | IILUULAI | I SEASON SO | FIRST | i Lo | | |
| DATE | OPPONENT | ACQUIRED | | PI AVS | YARDS | QITIME | DOWNS | SCORING PLAY | GB | 0PP |
| 09/12 | at New Orleans | Kickoff | GB 25 | 6 | 54 | Q2 1:07 | 3 | M. Crosby: 39-yard FG | 3 | 17 |
| | | | | | | | | | | |
| 09/20 | Detroit | Kickoff Kickoff | GB 25 GB 44 | 11 10 | 75 | Q1 6:51 | 6 5 | A. Jones: 4-yard pass from A. | 7 14 | 7 14 |
| | | Kickoff | GB 13 | 8 | 56 87 | Q2 5:30 Q3 4:34 | 3 | Rodgers A. Jones: 1-yard pass from A. | 21 | 17 |
| | | Downs | GB 25 | 11 | 75 | Q3 5:46 | 6 | Rodgers | 28 | 17 |
| | | Fumble | DET | 5 | 23 | Q3 2:21 | 3 | R. Tonyan: 22-yard pass from A. | 35 | 17 |
| | | | 23 | | | | | Rodgers | | |
| | | | | | | | | A. Jones: 11-yard pass from A. | | |
| | | | | | | | | Rodgers Q4: A. Jones: 1-yard run | | |
| 09/26 | at San Francisco | Kickoff | GB 25 | 8 | 39 | Q1 4:54 | 2 | M. Crosby: 54-yard FG | 3 | 0 |
| | | Punt | GB 20 | 7 | 80 | Q1 4:06 | 4 | D. Adams: 1-yard pass from A. | 10 | 0 |
| | | Punt | GB 13 | 9 | 87 | Q2 3:46 | 4 | Rodgers | 17 | 0 |
| | | Punt | GB 14 | 10 | 86 | Q3 5:57 | 5 | A. Jones: 3-yard run | 24 | 14 |
| | | Fumble | SF 38 | 5 | 18 | Q4 2:19 | 1 | Q4: M. Valdes-Scantling: 12-yard | 27 | 21 |
| | | Kickoff | GB 25 | 6 | 42 | Q4 0:37 | 2 | pass from A. Rodgers | 30 | 28 |
| | | | | | | | | M. Crosby: 38-yard FG | | |
| 40/00 | District | Dt | 00.00 | 40 | 0.4 | 0414-54 | - | M. Crosby: 51-yard FG | | 7 |
| 10/03 | Pittsburgh | Punt Fumble | GB 36 | 13 4 | 64 | Q1 4:51 | 5 1 | Q2: A. Rodgers: 4-yard run | 7 14 | 7 7 |
| | | Kickoff | PIT 23 GB 16 | 13 | 23 76 | Q2 1:33 | 5 | R. Cobb: 23-yard pass from A. Rodgers | 17 | 10 |
| | | Kickoff | GB 25 | 12 | 64 | Q2 5:36 Q3 5:29 | 4 | M. Crosby: 26-yard FG | 20 | 10 |
| | | Punt | PIT 40 | 4 | 40 | Q3 2:15 | 3 | M. Crosby: 29-yard FG | 27 | 10 |
| | | · uni | | • | .0 | u0 2.10 | Ü | R. Cobb: 1-yard pass from A. Rodgers | | |
| 10/10 | at Cincinnati | Kickoff | GB 25 | 7 | 75 | Q1 4:26 | 4 | Q2: A. Dillon: 12-yard pass from A. | 6 | 7 |
| | | Punt | GB 38 | 6 | 36 | Q2 2:20 | 2 | Rodgers | 9 | 7 |
| | | Punt | GB 19 | 9 | 81 | Q2 4:48 | 4 | M. Crosby: 44-yard FG | 16 | 7 |
| | | Interception | GB 18 | 12 | 56 | Q3 7:38 | 3 | D. Adams: 5-yard pass from A. | 19 | 14 |
| | | Punt | GB 15 | 7 | 81 | Q3 3:48 | 2 | Rodgers | 22 | 14 |
| | | Missed FG | GB 39 | 6 | 29 | 0T 2:19 | 1 | M. Crosby: 44-yard FG | 25 | 22 |
| | | | | | | | | Q4: M. Crosby: 22-yard FG M. Crosby: 49-yard FG | | |
| 10/17 | at Chicago | Interception | GB 20 | 12 | 80 | Q1 6:14 | 5 | Q2: A. Lazard: 1-yard pass from A. | 7 | 7 |
| 10/17 | at Officago | Punt | GB 42 | 7 | 38 | Q2 3:54 | 2 | Rodgers | 10 | 7 |
| | | Punt | GB 10 | 10 | 90 | Q3 6:54 | 6 | M. Crosby: 39-yard FG | 17 | 7 |
| | | Kickoff | GB 25 | 7 | 75 | Q4 4:14 | 4 | A. Jones: 12-yard pass from A. | 24 | 14 |
| | | | | | | | | Rodgers | | |
| | | | | | | | | A. Rodgers: 6-yard run | | |
| 10/24 | Washington | | | | | | | | | |
| 10/28 | at Arizona | | | | | | | | | |
| 44.07 | | | | | | | | | | |
| 11/07 | at Kansas City | | | | | | | | | |
| 11/14 | Seattle | | | | | | | | | |
| 11/21 | at Minnesota | | | | | | | | | |
| 11/28 | L.A. Rams | | | | | | | | | |
| | | | | | | | | | | |
| 12/12 | Chicago | | | | | | | | | |
| 12/19 | at Baltimore | | | | | | | | | |
| 12/25 | Cleveland | | | | | | | | | - |
| 01/02 | Minnesota | | | | | | | | | |
| 01/09 | at Detroit | | | | | | | | | |
| | AVG | | | 8.3 | 60.4 4 | :13 | 3.5 | | | |
| | | | | | | | | | | |
| | TOTALS | | | 00- | 1,630 1 | 44.0- | 95 | | | |

DRIVE CHARTS - OPENING DRIVES

| | | | | | | 202 | 1 RE | GULAF | SEAS | ON | | | | | | | |
|-------|------------------|-------|------|--------|--------|-------|-------|--------|--------|-------|------|--------|--------|-------|------|--------|--------|
| | | | | | PACK | (ERS | | | | | | | 0PP0 | NENT | | | |
| | | | FIRS | T HALF | | | SECOI | ND HAL | F | | FIRS | T HALF | | | SECO | ND HAL | F |
| DATE | OPPONENT | PLAYS | YDS | TIME | RESULT | PLAYS | YDS | TIME | RESULT | PLAYS | YDS | TIME | RESULT | PLAYS | YDS | TIME | RESULT |
| 09/12 | at New Orleans | 7 | 13 | 3:51 | Punt | 10 | 66 | 5:30 | INT | 9 | 49 | 4:00 | FG | 6 | 10 | 3:19 | Punt |
| 09/20 | Detroit | 11 | 75 | 6:51 | TD | 8 | 87 | 4:34 | TD | 7 | 75 | 4:24 | TD | 8 | 50 | 4:33 | Downs |
| 09/26 | at San Francisco | 8 | 39 | 4:54 | FG | 3 | 8 | 1:43 | Punt | 5 | 16 | 2:41 | Punt | 13 | 83 | 7:19 | TD |
| 10/03 | Pittsburgh | 8 | 38 | 5:54 | Punt | 12 | 64 | 5:29 | FG | 8 | 75 | 4:56 | TD | 5 | 12 | 2:30 | Punt |
| 10/10 | at Cincinnati | 6 | 33 | 3:02 | Punt | 12 | 56 | 7:38 | FG | 3 | 9 | 2:19 | Punt | 3 | 32 | 1:37 | INT |
| 10/17 | at Chicago | 6 | 31 | 3:51 | Punt | 10 | 90 | 6:54 | TD | 8 | 80 | 4:24 | TD | 4 | 19 | 2:06 | Punt |
| 10/24 | Washington | | | | | | | | | | | | | | | | |
| 10/28 | at Arizona | | | | | | | | | | | | | | | | |
| 11/07 | at Kansas City | | | | | | | | | | | | | | | | |
| 11/14 | Seattle | | | | | | | | | | | | | | | | |
| 11/21 | at Minnesota | | | | | | | | | | | | | | | | |
| 11/28 | L.A. Rams | | | | | | | | | | | | | | | | |
| 12/12 | Chicago | | | | | | | | | | | | | | | | |
| 12/19 | at Baltimore | | | | | | | | | | | | | | | | |
| 12/25 | Cleveland | | | | | | | | | | | | | | | | |
| 01/02 | Minnesota | | | | | | | | | | | | | | | | |
| 01/09 | at Detroit | | | | | | | | | | | | | | | | |

DRIVE EFFICIENCY - GAME-BY-GAME

| | | | 2021 | REGULAI | R SEASON | I GREEN B (Throug | AY PACKE H WEEK 6 | | S ENDED | ВҮ | | | | |
|--------|------------------|--------|-------|---------|----------|----------------------|----------------------|-----|---------|-----|-----|--------|---------|-------|
| DATE | TEAMS | DRIVES | 3/0UT | TD | FGA | FGM | PNT | DWN | TRN | SAF | CLK | POINTS | PTS/DRV | EFF |
| 9/12 | Green Bay | 9 | 3 | 0 | 1 | 1 | 4 | - 1 | 3 | 0 | 0 | 3 | 0.33 | 0.111 |
| | at New Orleans | 9 | 2 | 5 | 1 | 1 | 2 | 0 | 0 | 0 | 1 | 38 | 4.22 | 0.667 |
| 9/20 | Green Bay | 10 | 4 | 5 | 0 | 0 | 3 | 0 | 0 | 0 | 2 | 35 | 3.50 | 0.500 |
| | Detroit | 9 | 1 | 2 | 1 | 1 | 2 | 2 | 2 | 0 | 0 | 17 | 1.89 | 0.333 |
| 9/26 | Green Bay | 10 | 2 | 3 | 3 | 3 | 3 | 1 | 0 | 0 | 0 | 30 | 3.00 | 0.600 |
| | at San Francisco | 10 | 3 | 4 | 0 | 0 | 4 | 0 | 2 | 0 | 0 | 28 | 2.80 | 0.400 |
| 10/3 | Green Bay | 11 | 2 | 3 | 2 | 2 | 3 | 1 | 1 | 0 | 1 | 27 | 2.45 | 0.455 |
| | Pittsburgh | 11 | 3 | 2 | 1 | 1 | 3 | 2 | 2 | 0 | 0 | 17 | 1.55 | 0.273 |
| 10/10 | Green Bay | 13 | 3 | 2 | 7 | 4 | 2 | 0 | 1 | 0 | 1 | 25 | 1.92 | 0.462 |
| | at Cincinnati | 12 | 5 | 3 | 2 | 0 | 5 | 0 | 2 | 0 | 0 | 22 | 1.83 | 0.250 |
| 10/17 | Green Bay | 9 | 2 | 3 | 1 | 1 | 3 | 0 | 0 | 0 | 2 | 24 | 2.67 | 0.444 |
| | at Chicago | 8 | 1 | 2 | 0 | 0 | 4 | 1 | 1 | 0 | 0 | 14 | 1.75 | 0.250 |
| 10/24 | Green Bay | | | | | | | | | | | | | |
| | Washington | | | | | | | | | | | | | |
| 10/28 | Green Bay | | | | | | | | | | | | | |
| | at Arizona | | | | | | | | | | | | | |
| 11/7 | Green Bay | | | | | | | | | | | | | |
| | at Kansas City | | | | | | | | | | | | | |
| 11/14 | Green Bay | | | | | | | | | | | | | |
| | Seattle | | | | | | | | | | | | | |
| 11/21 | Green Bay | | | | | | | | | | | | | |
| | at Minnesota | | | | | | | | | | | | | |
| 11/28 | Green Bay | | | | | | | | | | | | | |
| | L.A. Rams | | | | | | | | | | | | | |
| 12/12 | Green Bay | | | | | | | | | | | | | |
| | Chicago | | | | | | | | | | | | | |
| 12/19 | Green Bay | | | | | | | | | | | | | |
| | at Baltimore | | | | | | | | | | | | | |
| 12/25 | Green Bay | | | | | | | | | | | | | |
| | Cleveland | | | | | | | | | | | | | |
| 1/2 | Green Bay | | | | | | | | | | | | | |
| | Minnesota | | | | | | | | | | | | | |
| 1/9 | Green Bay | | | | | | | | | | | | | |
| | at Detroit | | | | | | | | | | | | | |
| TOTALS | PACKERS | 62 | 16 | 16 | 14 | 11 | 18 | 3 | 5 | 0 | 6 | 144 | 2.32 | 0.435 |
| | OPPONENTS | 59 | 15 | 18 | 5 | 3 | 20 | 5 | 9 | 0 | 1 | 136 | 2.31 | 0.356 |

YARDS GAINED BY DOWN

| | | | | | | | | | | • • • • | | | | | | | | | | | | | | | |
|-------|---------------------|-----|-------|-----|-----|------|------|-----|-------|---------|-----|-------|-------|------|------|-----|-----|------|------|----|-------|-----|----|-------|-----|
| | | | | | | PAC | KERS | 202 | 1 REG | ULAR | SEA | SON Y | /ARDS | GAIN | ED B | DOW | N | | | | | | | | |
| | | | | | | | PACK | | | | | | | | | | | | OPPO | | | | | | |
| | | | ST DO | | | D DO | | | RD DO | | | H DO | | | T DO | | | D DO | | | RD DO | | | TH DO | |
| Date | Opponent | _ | Yds | | Att | | | _ | Yds | | - | Yds | | | Yds | | | Yds | | | Yds | | _ | Yds | _ |
| 09/12 | at New Orleans | 22 | 87 | 4.0 | 17 | 98 | 5.8 | 10 | 39 | 3.9 | 3 | 5 | 1.7 | 26 | 122 | | 22 | | | 10 | 34 | 3.4 | 2 | 13 | 6.5 |
| 09/20 | Detroit | 29 | 110 | 3.8 | 23 | 130 | 5.7 | 9 | 83 | 9.2 | 0 | 0 | 0.0 | 26 | 147 | 5.7 | 19 | 134 | 7.1 | 9 | 63 | 7.0 | 2 | 0 | 0.0 |
| 09/26 | at San Francisco | 28 | 156 | 5.6 | 19 | 100 | 5.3 | 11 | 97 | 8.8 | 1 | 0 | 0.0 | 32 | 128 | 4.0 | 22 | 88 | 4.0 | 11 | 82 | 7.5 | 0 | 0 | 0.0 |
| 10/03 | Pittsburgh | 31 | 134 | 4.3 | 25 | 150 | 6.0 | 15 | 83 | 5.5 | 1 | 0 | 0.0 | 25 | 111 | 4.4 | 20 | 121 | 6.1 | 11 | 49 | 4.5 | 2 | 1 | 0.5 |
| 10/10 | at Cincinnati | 32 | 272 | 8.5 | 20 | 112 | 5.6 | 11 | 82 | 7.5 | 0 | 0 | 0.0 | 27 | 104 | 3.9 | 22 | 179 | 8.1 | 14 | 77 | 5.5 | 3 | 7 | 2.3 |
| 10/17 | at Chicago | 28 | 157 | 5.6 | 20 | 158 | 7.9 | 8 | 6 | 0.8 | 1 | 2 | 2.0 | 26 | 154 | 5.9 | 18 | 95 | 5.3 | 11 | 27 | 2.5 | 2 | 1 | 0.5 |
| 10/24 | Washington | | | | | | | | | | | | | | | | | | | | | | | | |
| 10/28 | at Arizona | | | | | - | | | | | | | | | | | | | | | - | | | | |
| 11/07 | at Kansas City | | | | | | | | | | | | | | | | | | | | | | | | |
| 11/14 | Seattle | | | | | | | | | | | | | | | | | | | | - | | | | |
| 11/21 | at Minnesota | | | | | | | | | | | | | | | | | | | | | | | | |
| 11/28 | L.A. Rams | | | | | | | | | | | | | | | | | | | | | | | | |
| 12/12 | Chicago | | | | | | | | | | | | | | | | | | | | | | | | |
| 12/19 | at Baltimore | | | | | | | | | | | | | | | | | | | | | | | | |
| 12/25 | Cleveland | | | | | | | | | | | | | | | | | | | | | | | | |
| 01/02 | Minnesota | | | | | | | | | | | | | | | | | | | | | | | | |
| 01/09 | at Detroit | | | | | | | | | | | | | | | | | | | | | | | | |
| | TOTALS | 170 | 916 | 5.4 | 124 | 748 | 6.0 | 64 | 390 | 6.1 | 6 | 7 | 1.2 | 162 | 766 | 4.7 | 123 | 770 | 6.3 | 66 | 332 | 5.0 | 11 | 22 | 2.0 |

THIRD-DOWN EFFICIENCY

| | | | PACKE | RS 2021 RE | | | D-DOWN EF | FICIENCY | | | | |
|-------|------------------|---------|-------------|------------|---------|---------------|-----------|----------|------------|-------------|-----------|---------|
| | | | | | | CKERS | | | | | | |
| Date | Opponent | 3rd & 1 | 3rd & 2 | 3rd & 3 | 3rd & 4 | 3rd & 5 | 3rd & 6 | 3rd & 7 | 3rd & 8 | 3rd & 9 | 3rd & 10+ | Total |
| 09/12 | at New Orleans | 0/0 | 0/0 | 0/1 | 0/0 | 0/1 | 0/0 | 1/4 | 0/0 | 0/2 | 0/2 | 1 / 10 |
| 09/20 | Detroit | 1/1 | 0/1 | 0/0 | 0/0 | 0/1 | 1/1 | 1/1 | 0/0 | 0/0 | 2/4 | 5/9 |
| 09/26 | at San Francisco | 0/0 | 0/1 | 2/2 | 1/3 | 0/0 | 1/1 | 0/0 | 0/1 | 0/0 | 1/3 | 5 / 11 |
| 10/03 | Pittsburgh | 3/3 | 0/0 | 1/2 | 1/3 | 0/0 | 1/1 | 1/1 | 0/0 | 1/2 | 1/3 | 9 / 15 |
| 10/10 | at Cincinnati | 0/0 | 0/0 | 1/1 | 1/2 | 0/0 | 1/1 | 0/1 | 0/0 | 0/1 | 1/5 | 4 / 11 |
| 10/17 | at Chicago | 2/2 | 0/0 | 0/0 | 0/0 | 0/0 | 0/0 | 0/1 | 0/0 | 0/1 | 0/4 | 2/8 |
| 10/24 | Washington | | | | | | | | | | | |
| 10/28 | at Arizona | | | | | | | | | | | |
| 11/07 | at Kansas City | | | | | | | | | | | |
| 11/14 | Seattle | | | | | | | | | | | |
| 11/21 | at Minnesota | | | | | | | | | | | |
| 11/28 | L.A. Rams | | | | | | | | | | | |
| 12/12 | Chicago | | | | | | | | | | | |
| 12/19 | at Baltimore | | | | | | | | | | | |
| 12/25 | Cleveland | | | | | | | | | | | |
| 01/02 | Minnesota | | | | | | | | | | | |
| 01/09 | at Detroit | | | | | | | | | | | |
| | TOTALS | 6/6 | 0/2 | 4/6 | 3/8 | 0/2 | 4/4 | 3/8 | 0/1 | 1/6 | 5 / 21 | 26 / 64 |
| | | 100.0% | 0.0% | 66.7% | 37.5% | 0.0% | 100.0% | 37.5% | 0.0% | 16.7% | 23.8% | 40.6% |
| | | 3RD & 1 | -3: 10 / 14 | = 71.4% | 3RD & | 4-6: 7 / 14 = | = 50.0% | 3R | D & 7-10+: | 9 / 36 = 25 | .0% | |

| | | | OPPON | ENT 2021 R | EGULAR SE | ASON THIF | D-DOWN E | FFICIENCY | | | | |
|-------|------------------|---------|-------------|------------|-----------|---------------|----------|-----------|------------|-------------|-----------|---------|
| | | | | | | ONENT | | | | | | |
| Date | Opponent | 3rd & 1 | 3rd & 2 | 3rd & 3 | 3rd & 4 | 3rd & 5 | 3rd & 6 | 3rd & 7 | 3rd & 8 | 3rd & 9 | 3rd & 10+ | Total |
| 09/12 | at New Orleans | 2/2 | 1/2 | 0/0 | 0/0 | 0/0 | 0/0 | 0/1 | 2/2 | 0/0 | 0/3 | 5 / 10 |
| 09/20 | Detroit | 3/3 | 0/0 | 1/3 | 0/0 | 0/0 | 0/0 | 0/0 | 0/1 | 0/2 | 0/0 | 4/9 |
| 09/26 | at San Francisco | 2/4 | 0/0 | 0/1 | 1/1 | 0/0 | 0/1 | 0/0 | 1/1 | 1/1 | 2/2 | 7/11 |
| 10/03 | Pittsburgh | 1/1 | 1/1 | 1/1 | 1/3 | 0/2 | 0/1 | 0/0 | 0/1 | 0/0 | 0/1 | 4/11 |
| 10/10 | at Cincinnati | 0/2 | 2/4 | 0/1 | 1/2 | 0/1 | 2/2 | 0/0 | 0/0 | 0/0 | 0/2 | 5 / 14 |
| 10/17 | at Chicago | 0/0 | 2/2 | 2/2 | 0/0 | 0/1 | 0/1 | 0/2 | 0/0 | 0/1 | 0/2 | 4/11 |
| 10/24 | Washington | | | | | | | | | | | |
| 10/28 | at Arizona | | | | | | | | | | | |
| 11/07 | at Kansas City | | | | | | | | | | | |
| 11/14 | Seattle | | | | | | | | | | | |
| 11/21 | at Minnesota | | | | | | | | | | | |
| 11/28 | L.A. Rams | | | | | | | | | | | |
| 12/12 | Chicago | | | | | | | | | | | |
| 12/19 | at Baltimore | | | | | | | | | | | |
| 12/25 | Cleveland | | | | | | | | | | | |
| 01/02 | Minnesota | | | | | | | | | | | |
| 01/09 | at Detroit | | | | | | | | | | | |
| | TOTALS | 8 / 12 | 6/9 | 4/8 | 3/6 | 0/4 | 2/5 | 0/3 | 3/5 | 1/4 | 2/10 | 29 / 66 |
| | | 66.7% | 66.7% | 50.0% | 50.0% | 0.0% | 40.0% | 0.0% | 60.0% | 25.0% | 20.0% | 43.9% |
| | | 3RD & 1 | -3: 18 / 29 | = 62.1% | 3RD & | 4-6: 5 / 15 = | 33.3% | 3R | D & 7-10+: | 6 / 22 = 27 | .3% | |

FOURTH-DOWN EFFICIENCY

| | | | | 2021 DE | CIII AD CE | SON EUII | оти поми | EFFICIENC | ٠v | | | | |
|-------|------------------|---------|---------|---------|------------|-----------|-------------|-----------|---------|---------|---------|----------|--------|
| | | | | PACI | | AOUN FUUI | יואי טע-חור | EFFICIENC | υI | Oppo | NENT | | |
| Date | Opponent | 4th & 1 | 4th & 2 | 4th & 3 | 4th & 4 | 4th & 5+ | Total | 4th & 1 | 4th & 2 | 4th & 3 | 4th & 4 | 4th & 5+ | Total |
| 09/12 | at New Orleans | 2/3 | 0/0 | 0/0 | 0/0 | 0/0 | 2/3 | 1/1 | 0/0 | 0/0 | 0/0 | 1/1 | 2/2 |
| | Detroit | 0/0 | 0/0 | 0/0 | 0/0 | 0/0 | 0/0 | 0/1 | 0/0 | 0/1 | 0/0 | 0/0 | 0/2 |
| 09/20 | | | | | | | | | | | | | |
| 09/26 | at San Francisco | 0/1 | 0/0 | 0/0 | 0/0 | 0/0 | 0/1 | 0/0 | 0/0 | 0/0 | 0/0 | 0/0 | 0/0 |
| 10/03 | Pittsburgh | 0/0 | 0/0 | 0/0 | 0/1 | 0/0 | 0/1 | 0/0 | 0/0 | 0/0 | 0/1 | 0/1 | 0/2 |
| 10/10 | at Cincinnati | 0/0 | 0/0 | 0/0 | 0/0 | 0/0 | 0/0 | 0/0 | 1/1 | 1/1 | 0/0 | 0/0 | 2/2 |
| 10/17 | at Chicago | 1/1 | 0/0 | 0/0 | 0/0 | 0/0 | 1/1 | 1/1 | 0/0 | 0/0 | 0/0 | 0/1 | 1/2 |
| 10/24 | Washington | | | | | | | | | | | | |
| 10/28 | at Arizona | | | | | | | | | | | | |
| 11/07 | at Kansas City | | | | | | | | | | | | |
| 11/14 | Seattle | | | | | | | | | | | | |
| 11/21 | at Minnesota | | | | | | | | | | | | |
| 11/28 | L.A. Rams | | | | | | | | | | | | |
| 12/12 | Chicago | | | | | | | | | | | | |
| 12/19 | at Baltimore | | | | | | | | | | | | |
| 12/25 | Cleveland | | | | | | | | | | | | |
| 01/02 | Minnesota | | | | | | | | | | | | |
| 01/09 | at Detroit | | | | | | | | | | | | |
| | TOTALS | 3/5 | 0/0 | 0/0 | 0/1 | 0/0 | 3/6 | 2/3 | 1/1 | 1/2 | 0/1 | 1/3 | 5 / 10 |
| | | 60.0% | 0.0% | 0.0% | 0.0% | 0.0% | 50.0% | 66.7% | 100.0% | 50.0% | 0.0% | 33.3% | 50.0% |

INSIDE THE 20

| DATE | OPPONENT | OFFENSE | DEFENSE |
|-------|------------------|----------------------------|-----------------------|
| 09/12 | at New Orleans | Interception | TD - Pass |
| | | Fumble | TD - Pass |
| | | | TD - Pass |
| | | | TD - Pass |
| 09/20 | Detroit | TD - Pass | TD - Pass |
| | | TD - Pass | TD - Pass |
| | | TD - Pass TD - Run | |
| 00/00 | -t O Fi | | TD D |
| 09/26 | at San Francisco | FG - 54 yards TD - Pass | TD - Run TD - Pass |
| | | Downs Downs | TD - Pass |
| | | TD - Run | TD - Pass |
| | | TD - Pass | 15 1 433 |
| 10/03 | Pittsburgh | TD - Run | TD - Run |
| | | FG - 26 yards | |
| | | FG - 29 yards | |
| | | TD - Pass | |
| 10/10 | at Cincinnati | TD - Pass | TD - Pass |
| | | TD - Pass | TD - Run |
| | | FG - 22 yards | |
| | | Missed FG Missed FG | |
| 10/17 | at Chicago | TD - Pass | TD - Run |
| 10/17 | at Unicago | FG - 39 yards | TD - Pass |
| | | TD - Pass | 10 -1 655 |
| | | TD - Run | |
| 10/24 | Washington | | |
| 10/28 | at Arizona | | |
| 11/07 | at Kansas City | | |
| 11/14 | Seattle | | |
| 11/21 | at Minnesota | | |
| 11/28 | L.A. Rams | | |
| 12/12 | Chicago | | |
| 12/19 | at Baltimore | | - |
| 12/25 | Cleveland | | |
| 01/02 | Minnesota | | - |
| 01/09 | at Detroit | | |

| | OFFENSE | DEFENSE |
|---------------------|---------|---------|
| Inside the 20 | 24 | 15 |
| Scores | 19 | 15 |
| Touchdowns | 14 | 15 |
| Field Goals | 5 | 0 |
| Total Points in 20 | 112 | 106 |
| Fumbles | 1 | 0 |
| Interceptions | 1 | 0 |
| Missed Field Goals | 2 | 0 |
| Lost on Downs | 1 | 0 |
| End of Half/Game | 0 | 0 |
| TDs Outside | 2 | 3 |
| Red-Zone Percentage | 58.3 | 100.0 |

GOAL-TO-GO SITUATIONS

| DATE | OPPONENT | OFFENSE | DEFENSE |
|-------|------------------|-----------------------|-----------|
| 09/12 | at New Orleans | Fumble | TD - Pass |
| | | | TD - Pass |
| | | | TD - Pass |
| 09/20 | Detroit | TD - Pass | TD - Pass |
| | | TD - Pass | TD - Pass |
| | | TD - Run | |
| 09/26 | at San Francisco | TD - Pass | TD - Run |
| | | TD - Run | TD - Pass |
| | | | TD - Run |
| 10/03 | Pittsburgh | TD - Run | TD - Run |
| | | Field Goal - 29 yards | |
| | | TD - Pass | |
| 10/10 | at Cincinnati | Field Goal - 22 yards | TD - Pass |
| 10/17 | at Chicago | TD - Pass | TD - Run |
| | | Field Goal - 39 yards | TD - Pass |
| | | TD - Run | |
| 10/24 | Washington | | |
| 10/28 | at Arizona | | |
| 11/07 | at Kansas City | | |
| 11/14 | Seattle | | |
| 11/21 | at Minnesota | | |
| 11/28 | L.A. Rams | | |
| 12/12 | Chicago | | |
| 12/19 | at Baltimore | | |
| 12/25 | Cleveland | | |
| 01/02 | Minnesota | | |
| 01/09 | at Detroit | | |

| | OFFENSE | DEFENSE |
|-----------------------|---------|---------|
| Goal-To-Go Situations | 13 | 12 |
| Scores | 12 | 12 |
| Touchdowns | 9 | 12 |
| Field Goals | 3 | 0 |
| Total Points | 72 | 84 |
| Fumbles | 1 | 0 |
| Interceptions | 0 | 0 |
| Missed Field Goals | 0 | 0 |
| Lost on Downs | 0 | 0 |
| End of Half/Game | 0 | 0 |
| Goal-to-Go Percentage | 69.2 | 100.0 |

BIG PLAYS OF 20+ YARDS

| 2021 REG | GULAR SEASON - | BIG P | LAYS OF 20+ YARDS | | | | | | | | | | |
|----------|----------------|-------|---|-----|------|-------------|---------|-----|--|-----|------|-------------|---------|
| DATE | OPPONENT | QTR | PACKERS PLAYER | RUN | PASS | DOWN | RESULT | QTR | OPP. PLAYER | RUN | PASS | DOWN | RESULT |
| 09/12 | at New Orleans | 2 | Aaron Rodgers -> Davante Adams | | 31 | 1-10-GB 48 | FG | 4 | Jameis Winston -> Deonte Harris | | 55t | 2-10-NO 45 | TD |
| | | 4 | Jordan Love -> Randall Cobb | | 32 | 2-9-GB 38 | FUM | | | | | | |
| 09/20 | Detroit | 3 | Aaron Rodgers -> Davante Adams | | 50 | 3-12-GB 24 | TD | 1 | Jared Goff -> Quintez Cephus | | 46 | 3-1-DET 34 | TD |
| | | 3 | Aaron Rodgers -> Robert Tonyan | | 22t | 3-6-DET 22 | TD | 2 | Jared Goff -> T.J. Hockenson | | 20 | 2-8-GB 45 | FG |
| | | 3 | Aaron Rodgers -> Davante Adams | | 22 | 2-5-DET 33 | TD | 4 | Jared Goff run | 26 | | 2-10-DET 19 | INT |
| | | | | | | | | 4 | Jared Goff -> Trinity Benson | | 24 | 1-10-DET 21 | Downs |
| 09/26 | at San | 1 | Aaron Rodgers -> Allen Lazard | | 42 | 3-3-GB 32 | FG | 4 | Jimmy Garoppolo -> George Kittle | | 39 | 3-10-SF 25 | TD |
| | Francisco | 1 | Aaron Rodgers -> Marquez Valdes-Scantling | | 47 | 2-8-GB 34 | TD | | | | | | |
| | | 4 | Aaron Rodgers -> Davante Adams | | 25 | 1-10-GB 25 | FG | | | | | | |
| 10/03 | Pittsburgh | 1 | Aaron Rodgers -> Davante Adams | | 21 | 2-7-GB 38 | Punt | 1 | Ben Roethlisberger -> Diontae Johnson | | 45t | 3-4-GB 45 | TD |
| | | 2 | Aaron Rodgers -> Randall Cobb | | 23t | 3-10-PIT 23 | TD | 4 | Ben Roethlisberger -> James Washington | | 30 | 2-10-GB 39 | TD |
| | | 3 | Aaron Rodgers -> Randall Cobb | | 25 | 3-7-GB 28 | FG | | | | | | |
| | | 3 | Aaron Rodgers -> Aaron Jones | | 26 | 2-10-PIT 37 | FG | | | | | | |
| | | 3 | AJ Dillon run | 25 | | 2-7-PIT 26 | TD | | | | | | |
| | | 3 | Aaron Rodgers -> Allen Lazard | | 28 | 1-10-GB 33 | FUM | | | | | | |
| 10/10 | at Cincinnati | 2 | Aaron Rodgers -> Davante Adams | | 34 | 3-12-GB 40 | TD | 2 | Joe Burrow -> Ja'Marr Chase | | 70t | 2-5-CIN 30 | TD |
| | | 2 | Aaron Rodgers -> Davante Adams | | 24 | 1-10-CIN 49 | FG | 3 | Joe Burrow -> Ja'Marr Chase | | 28 | 2-6-CIN 27 | INT |
| | | 2 | Aaron Rodgers -> AJ Dillon | | 24 | 2-7-GB 41 | TD | 5 | Joe Burrow -> Ja'Marr Chase | | 21 | 3-2-CIN 38 | Miss FG |
| | | 2 | Aaron Rodgers -> Davante Adams | | 22 | 2-10-CIN 35 | TD | | | | | | |
| | | 4 | Aaron Rodgers -> Davante Adams | | 59 | 1-10-GB 35 | FG | | | | | | |
| | | 4 | Aaron Jones run | 57 | | 1-10-GB 25 | Miss FG | | | | | | |
| | | 4 | Aaron Rodgers -> Davante Adams | | 20 | 1-10-GB 47 | Miss FG | | | | | | |
| | | 5 | Aaron Rodgers -> Marcedes Lewis | | 20 | 2-10-GB 39 | FG | | | | | | |
| 10/17 | at Chicago | 2 | Aaron Rodgers -> Davante Adams | | 32 | 2-10-GB 46 | TD | 1 | Justin Fields -> Allen Robinson II | | 20 | 3-3-GB 47 | TD |
| | | 2 | AJ Dillon run | 36 | | 1-10-GB 42 | FG | 1 | Khalil Herbert run | 25 | | 1-10-CHI 15 | INT |
| | | 3 | Aaron Jones run | 28 | | 1-10-GB 21 | TD | 4 | Justin Fields -> Allen Robinson II | | 20 | 3-3-CHI 27 | TD |
| | | 4 | Aaron Rodgers -> Davante Adams | | 41 | 2-10-GB 38 | TD | 4 | Justin Fields -> Cole Kmet | | 21 | 1-10-CHI 47 | TD |
| 10/24 | Washington | | - | | | | | | - | | | | |
| 10/28 | at Arizona | | - | | | | | | - | | | | |
| 11/07 | at Kansas City | | - | | | | | | | | | | |
| 11/14 | Seattle | | - | | | - | | | - | | | | |
| 11/21 | at Minnesota | | - | | | | | | - | | | | |
| 11/28 | L.A. Rams | | | | | | | | - | | | | |
| 12/12 | Chicago | | - | | | | | | - | | | | |
| 12/19 | at Baltimore | | - | | | - | | | - | | | | |
| 12/25 | Cleveland | | - | | | | | | | | | | |
| 01/02 | Minnesota | | | | - | - | | | | | | | |
| 01/09 | at Detroit | | | | - | | | | | | | | |
| | | | | | | | | | | | | | |

TOTALS 26 - 816 (31.4), 2 TDS (4 RUNS, 0 TDS, 22 PASSES, 2 TDS) 15 - 490 (32.7), 3 TDS (2 RUNS, 0 TDS, 13 PASSES, 3 TDS)

BIG PLAYS: RUSH 10+, RECEPTIONS 20+, RETURNS 30+

| | | | RUSHES | | | | RECEPTIONS | | | | RETURNS | | |
|-------|------------------|------|---------------|-----|---------|------|--------------------------|-----|---------|------|-----------------------|-----|-------|
| | OPPONENT | GAIN | PLAYER | QTR | RESULT | GAIN | PLAYER | QTR | RESULT | GAIN | PLAYER | QTR | RESUL |
| 09/12 | at New Orleans | | | | | 31 | Davante Adams | 2 | FG | | | | |
| | | | | | | 32 | Randall Cobb | 4 | Fumble | | | | |
| 09/20 | Detroit | | | | | 50 | Davante Adams | 3. | TD | 41 | Kylin Hill (KR) | 2 | TD |
| | | | | | | 22t | Robert Tonyan | 3' | TD | | | | |
| | | | | | | 22 | Davante Adams | 3 | TD | | | | |
| 09/26 | at San Francisco | 10 | Aaron Jones | 2 | Downs | 42 | Allen Lazard | 1 | FG | 30 | Jaire Alexander (INT) | 2 | INT |
| | | 12 | Aaron Jones | 3 | TD | 47 | Marquez Valdes-Scantling | 1 | TD | | | | |
| | | 12 | Aaron Jones | 4 | FG | 25 | Davante Adams | 4 | FG | | | | |
| 10/03 | Pittsburgh | 15 | Aaron Jones | 2 | FG | 21 | Davante Adams | 1 | Punt | | | | |
| | | 25 | AJ Dillon | 3 | TD | 23t | Randall Cobb | 2 | TD | | | | |
| | | | | | | 25 | Randall Cobb | 3' | FG | | | | |
| | | | | | | 26 | Aaron Jones | 3' | FG | | | | |
| | | | | | | 28 | Allen Lazard | 3 | Fumble | | | | |
| 10/10 | at Cincinnati | 14 | Aaron Jones | 1' | Punt | 34 | Davante Adams | 2 | TD | | | | |
| | | 11 | Aaron Jones | 1' | Punt | 24 | Davante Adams | 2 | FG | | | | |
| | | 17 | AJ Dillon | 3 | FG | 24 | AJ Dillon | 2' | TD | | | | |
| | | 57 | Aaron Jones | 4 | Miss FG | 22 | Davante Adams | 2' | TD | | | | |
| | | | | | | 59 | Davante Adams | 4 | FG | | | | |
| | | | | | | 20 | Davante Adams | 4 | Miss FG | | | | |
| | | | | | | 20 | Marcedes Lewis | 5 | FG | | | | |
| 10/17 | at Chicago | 16 | Aaron Rodgers | 1 | Punt | 32 | Davante Adams | 2 | TD | | | | |
| | | 36 | AJ Dillon | 2 | FG | 41 | Davante Adams | 4 | TD | | | | |
| | | 28 | Aaron Jones | 3 | TD | | | | | | | | |
| 10/24 | Washington | | | | | | | | | | | | |
| 10/28 | at Arizona | | | | | | | | | | | | |
| 11/07 | at Kansas City | | | | | | | | | | | | |
| 11/14 | Seattle | | | | | | | | | | | | |
| 11/21 | at Minnesota | | | | | | | | | | | | |
| 11/28 | L.A. Rams | | | | | | | | | | | | |
| 12/12 | Chicago | | | | | | | | | | | | |
| 12/19 | at Baltimore | | | | | | | | | | | | |
| 12/25 | Cleveland | | | | | | | | | | | | |
| 01/02 | Minnesota | | | | | | | | | | | | |
| | at Detroit | | | | | | | | | | | | |

^{01/09} at Detroit
- result within the same drive

BIG-YARDAGE GAMES

| | | 2021 REGULAR SEASON BIG-YARDA | AGE GAMES | | | | |
|-------|------------------|-------------------------------|-----------|------|------|----|----|
| | | 100-YARD PASS RECEIVER | RS | | | | |
| DATE | OPPONENT | PLAYER | REC. | YDS. | AVG. | LG | TD |
| 9/20 | vs. Detroit | Davante Adams | 8 | 121 | 15.1 | 50 | 0 |
| 9/26 | at San Francisco | Davante Adams | 12 | 132 | 11.0 | 25 | 1 |
| 10/10 | at Cincinnati | Davante Adams | 11 | 206 | 18.7 | 59 | 1 |

| DATE | OPPONENT | PLAYER | REC. | YDS. | AVG. | LG | TD |
|-------|------------------|------------------|------|------|------|----|----|
| 9/20 | vs. Detroit | Davante Adams | 8 | 121 | 15.1 | 50 | 0 |
| 9/26 | at San Francisco | Davante Adams | 12 | 132 | 11.0 | 25 | 1 |
| 10/10 | at Cincinnati | Davante Adams | 11 | 206 | 18.7 | 59 | 1 |
| | | 100-YARD RUSHERS | | | | | |
| DATE | OPPONENT | PLAYER | ATT. | YDS. | AVG. | LG | TD |
| 10/10 | at Cincinnati | Aaron Jones | 14 | 103 | 7.4 | 57 | 0 |
| | | | | | | | |

| | | 300-YARD PASSERS | | | | | |
|-------|---------------|------------------|------|------|-------|----|----|
| DATE | OPPONENT | PLAYER | ATT. | YDS. | COMP. | LG | TD |
| 10/10 | at Cincinnati | Aaron Rodgers | 39 | 344 | 27 | 59 | 2 |
| | | · | | | | | |
| | | | | | | | |

| | 2021 OPPONENTS BIG-YARDAGE GAMES | | | | | | | | | |
|-------------------------|----------------------------------|---------------|------|------|------|-----|----|--|--|--|
| 100-YARD PASS RECEIVERS | | | | | | | | | | |
| DATE | OPPONENT | PLAYER | REC. | YDS. | AVG. | LG | TD | | | |
| 10/10 | at Cincinnati | Ja'Marr Chase | 6 | 159 | 26.5 | 70t | 1 | | | |
| | | | | | | | | | | |

COMPLETIONS BY DISTANCE

| | | | | 2021 REG | ULAR SEA | SON | | | |
|-------|------------------|-------------|------|----------|----------|--------|-------|-------|-----|
| Date | Opponent | Quarterback | Loss | 0-9 | 10-19 | 20-29 | 30-39 | 40-49 | 50+ |
| 09/12 | at New Orleans | Love | | 3 | 1 | | 1 | | |
| 09/12 | at New Orleans | Rodgers | | 11 | 3 | | 1 | | |
| 09/20 | Detroit | Rodgers | | 11 (2) | 8 (1) | 2 (1) | | | 1 |
| 09/26 | at San Francisco | Rodgers | 1 | 11 (1) | 8 (1) | 1 | | 2 | |
| 10/03 | Pittsburgh | Rodgers | 1 | 8 (1) | 6 | 4 (1) | 1 | | |
| 10/10 | at Cincinnati | Rodgers | 2 | 11 (1) | 7 (1) | 5 | 1 | | 1 |
| 10/17 | at Chicago | Rodgers | | 8 (1) | 7 (1) | | 1 | 1 | |
| 10/24 | Washington | | | | | | | | |
| 10/28 | at Arizona | | | | | | | | |
| 11/07 | at Kansas City | | | | | | | | |
| 11/14 | Seattle | | | | | | | | |
| 11/21 | at Minnesota | | | | | | | | |
| 11/28 | L.A. Rams | | | | | | | | |
| 12/12 | Chicago | | | | | | | | |
| 12/19 | at Baltimore | | | | | | | | |
| 12/25 | Cleveland | | | | | | | | |
| 01/02 | Minnesota | | | | | | | | |
| 01/09 | at Detroit | | | | | | | | |
| | PLAYER TOTALS | Love | | 3 | 1 | | 1 | | |
| | | Rodgers | 4 | 60 (6) | 39 (4) | 12 (2) | 4 | 3 | 2 |
| | | TEAM TOTALS | 4 | 63 (6) | 40 (4) | 12 (2) | 5 | 3 | 2 |

WEEKLY INDIVIDUAL STATISTICAL LEADERS

| | | | | 2021 REGULAR SI | EASON (| REEN | BAY PACKE | RS WE | EK-BY-WE | K LI | EADERS (THROUGH WEE | K 6) | | |
|-----------|--------------|--|----|-----------------|---------------------|-------|-----------|-------|----------------------|------|---------------------|--------------------------|------------------------|---------------------------|
| | | SCORING | | PASSING YARDS | CAR | RIES | RUSHING | YARDS | RECEPTION | INS | RECEIVING YARDS | TACKLES | SOLO TACKLES | SACKS |
| DATE | OPPONENT | PLAYER N | 0. | PLAYER NO. | PLAYE | R NO. | PLAYER | NO. | PLAYER | NO. | PLAYER NO. | PLAYER NO | PLAYER NO | PLAYER NO. |
| 09/12 | at Saints | M. Crosby | 3 | A. Rodgers 133 | A. Jone K. Hill | s 5 | A. Dillon | 19 | D. Adams | 5 | D. Adams 56 | A. Amos 9 | A. Amos 7 K. Barnes | - |
| 09/20 | Lions | A. Jones 2 | 24 | A. Rodgers 255 | A. Jone | s 17 | A. Jones | 67 | D. Adams | 8 | D. Adams 121 | D. Campbell 13 | D. Campbell 10 | - |
| 09/26 | at 49ers | M. Crosby 1 | 12 | A. Rodgers 261 | A. Jone | s 19 | A. Jones | 82 | D. Adams | 12 | D. Adams 132 | D. Campbell 11 | D. Savage 6 | P. Smith 1.0 K. Clark |
| 10/03 | Steelers | R. Cobb 1 | 12 | | A. Jone A. Dillo | | A. Dillon | 81 | D. Adams | 6 | R. Cobb 69 | D. Campbell 9 | E. Stokes 8 | R. Gary 1.0 K. Keke |
| 10/10 | at Bengals | M. Crosby 1 | 13 | A. Rodgers 344 | A. Jone | s 14 | A. Jones | 103 | D. Adams | 11 | D. Adams 206 | A. Amos 9 D. Campbell | A. Amos 6 | K. Barnes 1.0 P. Smith |
| 10/17 | | A. Rodgers A. Jones A. Lazard M. Crosby | 6 | A. Rodgers 195 | A. Jone | s 13 | A. Jones | | D. Adams A. Jones | 4 | D. Adams 89 | D. Campbell 6 | R. Douglas 5 | K. Clark 2.0 |
| 10/24 | Washington | | | - | | | | | | | - | - | - | - |
| 10/28 | at Cardinals | | | | | | | | | | - | | | - |
| 11/07 | at Chiefs | | | | | | | | | | - | | - | - |
| 11/14 | Seahawks | | | | | | | | | | - | | | - |
| 11/21 | at Vikings | | | | | | | | | | - | | | - |
| 11/28 | Rams | | | | | | | | | | - | | | - |
| 12/12 | Bears | | | | | | | | | | - | | - | - |
| 12/19 | at Ravens | | | | | | | | | | - | | | - |
| 12/25 | Browns | | | | | | | | | | - | | | - |
| 01/02 | Vikings | | | | | | | | | | - | | - | - |
| 01/09 | at Lions | | | | | | | | | | - | | | - |
| MOST TIMI | | M. CROSBY | 4 | A. RODGERS 6 | A. JON | ES 6 | A. JONES | 4 | D. ADAMS | 6 | D. ADAMS 5 | D. CAMPBELL 5 | A. AMOS 2 | P. SMITH 2 K. CLARK |

| | | | | | | | | OF | PONE | NTS | | | | | | | | | |
|-------|--------------|--|-----|----------------------|-----|------------|-----|------------|------|--|-----|----------------|-----|---|-----|---|-----|---------------------------------|--------|
| | | SCORING | | PASSING YAI | RDS | CARRIES | 3 | RUSHING Y | | | S | RECEIVING YA | RDS | TACKLES | | SOLO TACKLE | S | SACKS | |
| DATE | OPPONENT | PLAYER | NO. | PLAYER | NO. | PLAYER | NO. | PLAYER | NO. | PLAYER | NO. | PLAYER | NO. | PLAYER | NO. | PLAYER | NO. | PLAYER | NO. |
| 09/12 | at Saints | J. Johnson | 12 | J. Winston | 148 | A. Kamara | 20 | A. Kamara | 83 | A. Kamara J. Johnson A. Trautman | 3 | D. Harris | 72 | Z. Baun | 5 | Z. Baun | | M. Davenport T. Kpassagnor | |
| 09/20 | Lions | T. Hockenson Q. Cephus | 6 | J. Goff | 246 | D. Swift | 8 | J. Goff | 46 | T. Hockenson | 8 | T. Hockenson | 66 | A. Anzalone | 10 | A. Anzalone | 8 | M. Brockers C. Harris | 1.0 |
| 09/26 | at 49ers | T. Sermon T. Lance K. Juszczyk B. Aiyuk | 6 | J. Garoppolo | 257 | T. Sermon | 10 | T. Sermon | 31 | G. Kittle | 7 | G. Kittle | 92 | A. Al-Shaair | | A. Al-Shaair F. Warner E. Moseley | 5 | A. Armstead | 1.0 |
| 10/03 | Steelers | N. Harris D. Johnson | | B. Roethlisberger | | N. Harris | 15 | N. Harris | 62 | D. Johnson | 9 | D. Johnson | | M. Fitzpatrick C. Heyward J. Schobert | 8 | M. Fitzpatrick T. Edmunds | 6 | T. Watt | 2.0 |
| 10/10 | at Bengals | J. Mixon S. Perine J. Chase | 6 | J. Burrow | 281 | S. Perine | 11 | S. Perine | 59 | J. Chase | 6 | J. Chase | 159 | J. Bates III V. Bell | 9 | J. Bates III V. Bell | 8 | T. Hendrickson | 2.0 |
| 10/17 | at Bears | K. Herbert D. Mooney | 6 | J. Fields | 174 | K. Herbert | 19 | K. Herbert | 97 | D. Mooney | 5 | A. Robinson II | 53 | R. Smith | 12 | R. Smith E. Jackson | 6 | K. Mack R. Quinn A. Hicks | 1.0 |
| 10/24 | Washington | | | - | | | | | | - | | - | | - | | | | - | |
| 10/28 | at Cardinals | | | | | | | | | - | | - | | - | | | | - | \neg |
| 11/07 | at Chiefs | | | | | | | | | | | | | - | | | | - | |
| 11/14 | Seahawks | | | - | | | | | | - | | - | | - | | | | - | \neg |
| 11/21 | at Vikings | | | - | | | | | | - | | | | | | | | - | |
| 11/28 | Rams | | | - | | | | | | - | | - | | - | | | | | \neg |
| 12/12 | Bears | | | - | | | | | | - | | | | | | | | - | |
| 12/19 | at Ravens | | | - | | | | | | - | | - | | - | | | | - | |
| 12/25 | Browns | - | | - | | | | | | - | | - | | - | | | | - | |
| 01/02 | Vikings | - | | | | | | | | - | | | | - | | | | - | |
| 01/09 | at Lions | | | - | | | | | | - | | - | | - | | | | - | |

TURNOVER CHART

| | | 2021 REGULAR SEASON - DEFENSIVE TAKEAWAYS | | | | |
|-------|------------------|---|--------|----------------|-----------------|-----------------|
| DATE | OPPONENT | TAKEAWAY | QTR. | SCORE | YD-LINE | RESULT |
| 09/12 | at New Orleans | None | | | | |
| 09/20 | Detroit | K. Barnes FR (J. Goff fumble) D. Campbell INT (J. Goff) | 3 4 | 28-17 35-17 | DET-23 GB-43 | TD Punt |
| 09/26 | at San Francisco | J. Alexander INT (J. Garoppolo) D. Campbell FR (J. Garoppolo fumble) | 2 4 | 10-0 24-21 | GB-38 SF-41 | Downs FG |
| 10/03 | Pittsburgh | K. Clark FR (K. Keke FF) E. Stokes INT (B. Roethlisberger) | 2 | 7-7 27-17 | PIT-23 GB-42 | TD EOG |
| 10/10 | at Cincinnati | A. Amos INT (J. Burrow) D. Campbell INT (J. Burrow) | 3 5 | 16-14 22-22 | GB-18 CIN-30 | FG Missed FG |
| 10/17 | at Chicago | D. Savage INT (J. Fields: touchback) | 1 | 0-7 | GB-(-7) | TD |
| 10/24 | Washington | - | | | | |
| 10/28 | at Arizona | - | | | | |
| 11/07 | at Kansas City | - | | | | |
| 11/14 | Seattle | - | | | | |
| 11/21 | at Minnesota | - | | | | |
| 11/28 | L.A. Rams | - | | | | |
| 12/12 | Chicago | - | | | | |
| 12/19 | at Baltimore | - | | | | |
| 12/25 | Cleveland | - | | | | |
| 01/02 | Minnesota | | | | | |
| 01/09 | at Detroit | | | | | |

| | | 2021 REGULAR SEASON - OFFENSIVE GIVEAWAYS | | | | |
|-------|------------------|--|-------------|----------------------|-----------------------|-------------------|
| DATE | OPPONENT | TAKEAWAY | QTR. | SCORE | YD-LINE | RESULT |
| 09/12 | at New Orleans | A. Rodgers INT (P. Adebo) A. Rodgers INT (M. Williams) J. Love fumble (T. Kpassagnon FF; K. Elliss FR) | 3 3 4 | 3-17 3-17 3-38 | NO-7 NO-35 NO-2 | Punt TD EOG |
| 09/20 | Detroit | None | | | | |
| 09/26 | at San Francisco | None | | | | |
| 10/03 | Pittsburgh | A. Jones fumble (C. Wormley FF; T. Watt FR) | 3 | 27-10 | PIT-35 | Punt |
| 10/10 | at Cincinnati | A. Rodgers INT (C. Awuzie) | 1 | 0-0 | CIN-16 | Punt |
| 10/17 | at Chicago | None | | | | |
| 10/24 | Washington | | | | | |
| 10/28 | at Arizona | | | | | |
| 11/07 | at Kansas City | | | | | |
| 11/14 | Seattle | | | | | |
| 11/21 | at Minnesota | - | | | | |
| 11/28 | L.A. Rams | | | | | |
| 12/12 | Chicago | | | | | |
| 12/19 | at Baltimore | •• | | | | |
| 12/25 | Cleveland | | | | | |
| 01/02 | Minnesota | | | | | |
| 01/09 | at Detroit | •• | | | | |
| | | | | | | |

| 2021 REGULAR SEASON - TURNOVERS | | | | | | | | | |
|---------------------------------|---------------------------------------|----------------------------|--|--|--|--|--|--|--|
| Offense: | 5 Giveaways 7 Points (1 TD, 0 FG) | Ratio | | | | | | | |
| Defense: | 9 Takeaways 27 Points (3 TD, 2 FG) | +4 (9 takes, 5 gives) | | | | | | | |
| Special Teams: | 0 Giveaways 0 Points (0 TD, 0 FG) | Points Off Turnovers Ratio | | | | | | | |
| | 0 Takeaways 0 Points (0 TD, 0 FG) | +20 (27 scored, 7 allowed) | | | | | | | |

TAKEAWAY/GIVEAWAY CHART

| | | GB +/- | GB | POINTS OFF | GB | POINTS OFF | POINTS OFF |
|-------|------------------|--------|------------------|------------|-------------------|------------|------------|
| DATE | OPPONENT | RATIO | TAKES | TAKES | GIVES | GIVES | TO RATIO |
| 09/12 | at New Orleans | -3 | 0 (0 FUM, 0 INT) | 0 | 3 (1 FUM, 2 INT) | 7 | -7 |
| 09/20 | Detroit | +2 | 2 (1 FUM, 1 INT) | 7 | 0 (0 FUM, 0 INT) | 0 | +7 |
| 09/26 | at San Francisco | +2 | 2 (1 FUM, 1 INT) | 3 | 0 (0 FUM, 0 INT) | 0 | +3 |
| 10/03 | Pittsburgh | +1 | 2 (1 FUM, 1 INT) | 7 | 1 (1 FUM, 0 INT) | 0 | +7 |
| 10/03 | at Cincinnati | +1 | 2 (0 FUM, 2 INT) | 3 | 1 (0 FUM, 1 INT) | 0 | +3 |
| 10/17 | at Chicago | +1 | 1 (0 FUM, 1 INT) | 7 | 0 (0 FUM, 0 INT) | 0 | +7 |
| 10/17 | | | | | (U FOINI, U INI) | | |
| | Washington | | | | | | |
| 10/28 | at Arizona | | | | | | |
| 11/07 | at Kansas City | | | | | | |
| 11/14 | Seattle | | | | | | |
| 11/21 | at Minnesota | | | | | | |
| 11/28 | L.A. Rams | | | | | | |
| 12/12 | Chicago | | | | | | |
| 12/19 | at Baltimore | | | | | | |
| 12/25 | Cleveland | | | | | | |
| 01/02 | Minnesota | | | | | | |
| 01/09 | at Detroit | | | | | | |
| | TOTALS | +4 | 9 (3 FUM, 6 INT) | 27 | 5 (2 FUM, 3 INT) | 7 | +20 |

TEAM HIGHS AND LOWS

| | | 2021 RE | EGULAR SEASON GREEN BAY PACKERS OFFENSIVE HIGHS AN | D LOWS | | |
|----------|--------------|--------------------------------|--|----------------------------------|----------------|------------|
| | | | (THROUGH WEEK 6) | | | |
| HIGH | DATE | OPPONENT | CATEGORY | OPPONENT | DATE | LOW |
| 35 17 | 9/20 10/3 | vs. Detroit | Points Points in a Quarter | at New Orleans at New Orleans | 9/12 9/12 | 3 |
| 17 | 10/3 | vs. Pittsburgh | Points in a quarter | | | 0 |
| | | | | at San Francisco | 9/26 | |
| | | | | vs. Pittsburgh at Cincinnati | 10/3 10/10 | |
| | | | | at Chicago | 10/17 | |
| 21 | 9/20 | vs. Detroit | Points in a Half | at New Orleans | 9/12 | 0 |
| 5 | 9/20 | vs. Detroit | Total Touchdowns | at New Orleans | 9/12 | 0 |
| 72 | 10/3 | vs. Pittsburgh | Total Plays | at New Orleans | 9/12 | 52 |
| 466 | 10/10 | at Cincinnati | Total Net Yards | at New Orleans | 9/12 | 229 |
| 25 | 9/20 | vs. Detroit | Total First Downs | at New Orleans | 9/12 | 14 |
| 10 | 10/17 | at Chicago | First Downs Rushing | at New Orleans | 9/12 | 2 |
| 16 | 9/20 | vs. Detroit | First Downs Passing | at New Orleans | 9/12 | 9 |
| 4 | 9/20 | vs. Detroit | First-Down Penalties | vs. Pittsburgh | 10/3 | 1 |
| | 0,20 | 10.20.00 | | at Cincinnati | 10/10 | |
| 60.0% | 10/3 | vs. Pittsburgh | Third-Down Efficiency | at New Orleans | 9/12 | 10.0% |
| 7.4 | 10/10 | at Cincinnati | Average Yards Per Play | at New Orleans | 9/12 | 4.4 |
| 154 | 10/17 | at Chicago | Total Net Yards Rushing | at New Orleans | 9/12 | 43 |
| 33 | 10/3 | vs. Pittsburgh | Rushing Attempts | at New Orleans | 9/12 | 15 |
| 6 | 10/10 | at Cincinnati | Rushing Average Yards | at New Orleans | 9/12 | 2.9 |
| 1 | 9/20 | vs. Detroit | Rushing Touchdowns | at New Orleans | 9/12 | 0 |
| | | | · | at Cincinnati | 10/10 | |
| 333 | 10/10 | at Cincinnati | Total Net Yards Passing | at Chicago | 10/17 | 169 |
| 39 | 10/10 | at Cincinnati | Passing Attempts | at Chicago | 10/17 | 23 |
| 27 | 10/10 | at Cincinnati | Passing Completions | at Chicago | 10/17 | 17 |
| 4 | 9/20 | vs. Detroit | Passing Touchdowns | at New Orleans | 9/12 | 0 |
| 8.1 | 10/10 | at Cincinnati | Passing Yards Average | at New Orleans | 9/12 | 5 |
| 2 | 9/12 | at New Orleans | Passes Thrown for Interception | vs. Detroit | 9/20 | 0 |
| | | | | at San Francisco | 9/26 | |
| | | | | vs. Pittsburgh | 10/3 | |
| _ | | | | at Chicago | 10/17 | |
| 3 | 9/20 | vs. Detroit | Times Sacked | at San Francisco | 9/26 | 1 |
| 3 | 9/20 | vs. Detroit | QB Sacks | at San Francisco | 9/26 | 1 |
| 28 | 9/20 | vs. Detroit | Sack Yards Lost | at San Francisco | 9/26 | 8 |
| 4 176 | 9/12 9/12 | at New Orleans | Total Punts Total Punt Yards | at Cincinnati at Cincinnati | 10/10 10/10 | 2 |
| 56 | 10/17 | at New Orleans | | at Cincinnati | 10/10 | 67 33.5 |
| 47 | 9/26 | at Chicago at San Francisco | Punt Gross Average Yards Punt Net Average Yards | at Cincinnati | 10/10 | 32.5 |
| 2 | 10/10 | at Cincinnati | Punt Net Average Tarus Punt Returns | at New Orleans | 9/12 | 32.5 |
| 2 | 10/10 | at Gilicilliati | Fulli neturiis | vs. Detroit | 9/20 | ' ' |
| | | | | at San Francisco | 9/26 | |
| | | | | vs. Pittsburgh | 10/3 | |
| 17 | 9/12 | at New Orleans | Punt Return Yards | vs. Pittsburgh | 10/3 | 0 |
| 17.0 | 9/12 | at New Orleans | Punt Return Yards Average | vs. Pittsburgh | 10/3 | 0.0 |
| 3 | 10/3 | vs. Pittsburgh | Kickoff Returns | at San Francisco | 9/26 | 1 |
| Ü | 1 .0,0 | | | at Cincinnati | 10/10 | |
| | I | | | at Chicago | 10/17 | |
| 60 | 9/20 | vs. Detroit | Kickoff Return Yards | at Cincinnati | 10/10 | 16 |
| 7 | 9/26 | at San Francisco | Total Penalties | at Cincinnati | 10/10 | 2 |
| 87 | 9/26 | at San Francisco | Penalty Yards | at Cincinnati | 10/10 | 10 |
| 1 | 9/12 | at New Orleans | Total Fumbles | vs. Detroit | 9/20 | ő |
| | | | | at Cincinnati | 10/10 | 1 |
| | 1 | | | at Chicago | 10/17 | |
| 1 | 9/12 | at New Orleans | Fumbles Lost | vs. Detroit | 9/20 | 0 |
| | | | | at San Francisco | 9/26 | |
| | | | | at Cincinnati | 10/10 | |
| | | | | at Chicago | 10/17 | |
| 34:41 | 10/3 | vs. Pittsburgh | Time of Possession | at New Orleans | 9/12 | 25:24 |
| 3 | 9/12 | at New Orleans | Turnovers | vs. Detroit | 9/20 | 0 |
| | | | | at San Francisco | 9/26 | |
| | | | | at Chicago | 10/17 | |
| 78,281 | 10/3 | vs. Pittsburgh | Attendance | at New Orleans | 9/12 | 35,242 |

| HIGH DATE OPPONENT CATEGORY OPPONENT CATEGORY OPPONENT CATEGORY OPPONENT OPPONE | 10,201 | 1 10/3 | vs. rittsburgii | Attenuance | at New Orleans | 9/12 | 33,242 |
|--|--------|--------|-------------------|--------------------------------|------------------|-------|--------|
| HIGH DATE OPPONENT DATE LOW | | | | | | | |
| HIGH DATE OPPONENT CATEGORY OPPONENT DATE LOW | | | 2021 R | | D LOWS | | |
| 14 9/12 at New Orleans Points in a Quarter vs. Detroit 9/20 0 at San Francisco Vs. Detroit 9/20 0 0 0 0 0 0 0 0 0 | HIGH | I DATE | OPPONENT | | OPPONENT | DATE | LOW |
| 14 9/12 at New Orleans Points in a Quarter vs. Detroit at San Francisco vs. Pittsburgh 10/3 at Cincinnati 10/10 at Chicago 10/17 vs. Detroit 9/20 0 vs. Detroit 9/20 0 0 0 0 0 0 0 0 0 | | | | | | | |
| 10.73 | 14 | 9/12 | at New Orleans | Points in a Quarter | | 9/20 | |
| 10/10 | | | | | at San Francisco | | |
| 21 9/12 at New Orleans Points in a Half vs. Detroit 9/20 0 0 0 0 0 0 0 0 0 | | | | | | | |
| 21 9/12 at New Orleans Points in a Half vs. Detroit 9/20 0 0 0 0 0 0 0 0 0 | | | | | | | |
| Section Sect | | | | | at Chicago | | |
| 10.73 | | | | | | | 0 |
| A | 5 | 9/12 | at New Orleans | Total Touchdowns | | | 2 |
| Section Sect | | | | | | 10/3 | |
| 367 10/10 | 0.5 | 0.000 | | m | at Chicago | | |
| 26 9/26 32 32 34 34 35 37 37 37 37 37 37 37 | | | | | | | |
| 11 | | | | | | | 2// |
| 15 9/26 at San Francisco First Down Passing at New Orleans 9/12 at Chicago 10/17 color 10/16 at Chicago 10/16 at Chicago 10/16 at Chicago 10/16 at Chicago 10/17 color 10/16 color 10/17 color 10/17 color 10/16 color 10/17 color 10/17 color 10/17 color 10/16 color 10/17 color 10/17 color 10/17 color 10/16 color 10/17 color 10/ | | | | | | | 1/ |
| A | | | | | | | |
| 5 9/26 at San Francisco First-Down Penalties at Cincinnati 10/10 0 0 0 0 0 0 0 0 0 | 15 | 9/26 | at San Francisco | First Downs Passing | | | 10 |
| 63.6% 9/26 at San Francisco vs. Detroit Average Yards Per Play at San Francisco vs. Detroit vs. Detroi | | 0/26 | at Can Francisco | First Down Populties | at Cincippati | | 0 |
| 6.1 9/20 vs. Detroit Average Yards Per Play at San Francisco 9/26 4.6 171 9/12 at New Orleans Total Net Yards Rushing vs. Pittsburgh 10/3 62 8.5 7 9/20 vs. Detroit Rushing Average Yards at San Francisco 9/26 3.2 2 9/26 at San Francisco Rushing Touchdowns at San Francisco 9/26 3.2 2 0/26 at San Francisco Rushing Touchdowns at New Orleans 9/12 0 vs. Detroit 9/20 at Cincinnati Total Net Yards Passing at Chicago 10/17 137 at New Orleans 9/26 at San Francisco Passing Atlempts at New Orleans 9/12 21 26 9/20 vs. Detroit Passing Completions at New Orleans 9/12 21 15 vs. Detroit Passing Touchdowns vs. Pittsburgh 10/3 1 at Chicago 10/17 | | | | | | | |
| 171 9/12 at New Orleans Total Net Yards Rushing Vs. Pittsburgh 10/3 62 39 9/12 at New Orleans Rushing Attempts Vs. Pittsburgh 10/3 16 3.2 2 9/26 vs. Detroit Rushing Average Yards at San Francisco 9/26 3.2 at New Orleans 9/12 0 0 0 0 0 0 0 0 0 | 6.1 | | | | | | |
| 39 9/12 at New Orleans Rushing Attempts vs. Pittsburgh 10/3 16 16 16 17 17 16 17 17 | 171 | | | | | | |
| S.7 9/20 vs. Detroit Rushing Average Yards at San Francisco 9/26 3.2 at San Francisco Rushing Touchdowns at New Orleans 9/12 0 vs. Detroit 9/20 at San Francisco Passing Attempts at New Orleans 9/12 0 at Clinicago 10/17 137 1 | | | | | | | |
| 2 9/26 at San Francisco Rushing Touchdowns at New Orleans y. Detroit 9/20 0 264 10/10 at Cincinnati Total Net Yards Passing at Chicago at Chicago 10/7 137 40 9/26 at San Francisco Passing Attempts at New Orleans 9/12 21 26 9/20 vs. Detroit Passing Completions at New Orleans 9/12 21 15 5 9/12 at New Orleans Passing Touchdowns vs. Pittsburyth 10/3 1 7.2 9/12 at New Orleans Passing Yards Average at Chicago 10/17 4.4 2 10/10 at Cincinnati Passes Thrown for Interception at New Orleans 9/12 0 4 9/26 at San Francisco 08 Sacks at New Orleans 9/12 0 4 9/26 at San Francisco 08 Sacks at New Orleans 9/12 0 4 9/26 at San Francisco Sack Yards Lost at New Orleans 9/12 | 5.7 | | | Rushing Average Vards | | 9/26 | 3.2 |
| 264 10/10 at Cincinnati Total Net Yards Passing at Chicago 10/17 137 137 40 9/26 at San Francisco Passing Attempts at New Orleans 9/12 21 21 25 9/12 at New Orleans Passing Touchdowns at New Orleans 9/12 21 25 9/12 at New Orleans Passing Touchdowns at New Orleans 9/12 15 27 27 27 27 27 27 27 2 | | | | Rushing Touchdowns | | | |
| 264 10/10 at Cincinnati Total Net Yards Passing at Chicago 10/17 137 | _ | 0,20 | ut our i runoioco | Tubining Touchastino | | | " |
| 40 9/26 at San Francisco Passing Attempts at New Orleans 9/12 21 | 264 | 10/10 | at Cincinnati | Total Net Yards Passing | | | 137 |
| 26 9/20 vs. Detroit Passing Completions at New Orleans 9/12 15 5 9/12 at New Orleans Passing Touchdowns vs. Pittsburgh 10/3 1 7.2 9/12 at New Orleans Passing Yards Average at Chicago 10/17 4.4 2 10/10 at Cincinnati Passes Thrown for Interception at New Orleans 9/12 0 4 9/26 at San Francisco Passes Thrown for Interception at New Orleans 9/12 0 4 9/26 at San Francisco QB Sacks at New Orleans 9/12 0 5 10/17 at Chicago Sack Yards Lost at New Orleans 9/12 0 5 10/10 at Chicago Sack Yards Lost at New Orleans 9/12 0 6 10/17 at Chicago Total Punts at New Orleans 9/12 0 7 10/17 at Chicago Total Punts at New Orleans 9/12 0 8 10/17 at Chicago Total Punts at New Orleans 9/12 0 9/26 at San Francisco Total Punt Yards vs. Detroit 9/20 9/26 21/3 9/26 at San Francisco Total Punt Yards vs. Pittsburgh 10/3 34 | | 9/26 | at San Francisco | | at New Orleans | | |
| 5 9/12 at New Orleans Passing Touchdowns vs. Pittsburgh 10/3 1 10/77 7.2 9/12 at New Orleans Passing Yards Average at Chicago 10/17 4.4 4.5 10/10 2 10/10 4.5 10/10 2 10/10 4.5 10/10 4.5 10/10 4.5 10/10 4.5 10/10 4.5 10/10 4.5 10/10 4.5 10/10 | 26 | 9/20 | | | at New Orleans | 9/12 | 15 |
| 7.2 9/12 at New Orleans Passing Yards Average at Chicagio 10/17 4,4 2 10/10 at Clincinnati Passe Thrown for Interception at New Orleans 9/12 0 4 9/26 at San Francisco 10/18 20/ | 5 | 9/12 | at New Orleans | Passing Touchdowns | vs. Pittsburgh | | 1 |
| 2 10/10 at Cinicinnati Passes Thrown for Interception at New Orleans 9/12 0 4 9/26 at San Francisco Times Sacked at New Orleans 9/12 0 4 9/26 at San Francisco US Sacks at New Orleans 9/12 0 37 10/17 at Chicago Sack Yards Lost at New Orleans 9/12 0 5 10/10 at Cinicinnati Total Punts at New Orleans 9/12 0 213 9/26 at San Francisco Total Punt Yards vs. Pittsburgh 10/3 10/2 53.5 9/20 vs. Detroit Punt Gross Average Yards vs. Pittsburgh 10/3 34 | | | | • | | | |
| 4 9/26 at San Francisco Times Sacked at New Orleans 9/12 0 37 10/17 at Chicago Sack Tards Lost at New Orleans 9/12 0 5 10/10 at Cincinnati Total Punts at New Orleans 9/12 0 213 9/26 at San Francisco Total Punt Yards vs. Detroit 9/20 213 9/20 vs. Detroit Punt Gross Average Yards vs. Pittsburgh 10/3 34 | | | | Passing Yards Average | | | |
| 4 9/26 at San Francisco OB Sacks at New Orleans 9/12 0 37 10/17 at Chicago Sack Yards Lost at New Orleans 9/12 0 5 10/10 at Cincinnati Total Punts at New Orleans 9/12 2 213 9/26 at San Francisco Total Punt Yards vs. Pittsburgh 10/3 10/2 53.5 9/20 vs. Detroit Punt Gross Average Yards vs. Pittsburgh 10/3 34 | | | | Passes Thrown for Interception | | | |
| 37 10/17 at Chicago Sack Yards Lost at New Orleans 9/12 0 5 10/10 at Cincinnati Total Punts at New Orleans 9/12 2 213 9/26 at San Francisco Total Punt Yards vs. Detroit 9/20 23 9/20 vs. Detroit Punt Grass Average Yards vs. Pittsburgh 10/3 34 | | | | | | | |
| 5 10/10 at Cincinnati Total Punts at New Orleans 9/12 2 213 9/26 at San Francisco Total Punt Yards vs. Detroit 9/20 53.5 9/20 vs. Detroit Punt Gross Average Yards vs. Pittsburgh 10/3 34 | | | | | | | |
| 213 9/26 at San Francisco Total Punt Yards vs. Detroit 9/20 53.5 9/20 vs. Detroit Punt Gross Average Yards vs. Pittsburgh 10/3 34 | | | | | | | 0 |
| 53.5 9/20 vs. Detroit Punt Gross Average Yards vs. Pittsburgh 10/3 34 | 5 | 10/10 | at Cincinnati | Total Punts | | | 2 |
| | 213 | | | | vs. Pittsburgh | | 102 |
| 52.5 9/20 vs. Detroit Punt Net Average Yards at Cincinnati 10/10 33 | | | | Punt Gross Average Yards | vs. Pittsburgh | | 34 |
| | 52.5 | 9/20 | vs. Detroit | Punt Net Average Yards | at Cincinnati | 10/10 | 33 |

TEAM HIGHS AND LOWS

| 2 | 9/26 | at San Francisco | Punt Returns | at New Orleans vs. Detroit vs. Pittsburgh at Cincinnati | 9/12 9/20 10/3 10/10 | 1 |
|--------|-------|------------------|---------------------------|--|-------------------------------|--------|
| 23 | 9/26 | at San Francisco | Punt Return Yards | at Cincinnati | 10/10 | 2 |
| 14.0 | 10/3 | vs. Pittsburgh | Punt Return Yards Average | at Cincinnati | 10/10 | 2.0 |
| 4 | 10/10 | at Cincinnati | Kickoff Returns | at New Orleans | 9/12 | 0 |
| 120 | 10/10 | at Cincinnati | Kickoff Return Yards | at New Orleans | 9/12 | 0 |
| 9 | 9/20 | vs. Detroit | Total Penalties | at Cincinnati | 10/10 | 2 |
| 86 | 9/26 | at San Francisco | Penalty Yards | at Cincinnati | 10/10 | 21 |
| 2 | 9/20 | vs. Detroit | Total Fumbles | at New Orleans at Cincinnati | 9/12 10/10 | 0 |
| 1 | 9/20 | vs. Detroit | Fumbles Lost | at New Orleans at Cincinnati at Chicago | 9/12 10/10 10/17 | 0 |
| 34:36 | 9/12 | at New Orleans | Time of Possession | vs. Pittsburgh | 10/3 | 25:19 |
| 2 | 9/20 | vs. Detroit | Turnovers | at New Orleans | 9/12 | 0 |
| 78,281 | 10/3 | vs. Pittsburgh | Attendance | at New Orleans | 9/12 | 35,242 |

INDIVIDUAL SINGLE-GAME HIGHS

| Touchdowns | 4 | DUAL SINGLE-GAME HIGHS Aaron Jones | vs. Lions | 09/20 | 2 | Juwan Johnson | at Saints | 09 |
|----------------------------|------------|------------------------------------|--------------|-------|------|--------------------|--------------|-----|
| Passes Attempted | 39 | Aaron Rodgers | at Bengals | 10/10 | 40 | Ben Roethlisberger | vs. Steelers | 10 |
| asses Attempted | 39 | Adioii hougeis | at Deliyais | 10/10 | 40 | Jimmy Garoppolo | at 49ers | 09 |
| asses Completed | 27 | Aaron Rodgers | at Bengals | 10/10 | 26 | Joe Burrow | at Bengals | 10 |
| asses completed | - 21 | Aaron nougers | at Deligais | 10/10 | 20 | Ben Roethlisberger | vs. Steelers | 10 |
| | | | | | _ | Jared Goff | vs. Lions | 09 |
| ompletion Percentage | 81.4 | Aaron Rodgers | vs. Lions | 09/20 | 72.2 | Jared Goff | vs. Lions | 09 |
| assing Yards | 344 | Aaron Rodgers | at Bengals | 10/10 | 281 | Joe Burrow | at Bengals | 10 |
| ards Per Attempt | 9.7 | Jordan Love | at Saints | 09/12 | 7.4 | Joe Burrow | at Bengals | 10 |
| arus i ci Attempt | J.1 | OGIGAN LOVE | at oants | 03/12 | 1.4 | Jameis Winston | at Saints | 09 |
| ouchdown Passes | 4 | Aaron Rodgers | vs. Lions | 09/20 | 5 | Jameis Winston | at Saints | 09 |
| Pass Receptions | 12 | Davante Adams | at 49ers | 09/26 | 9 | Diontae Johnson | vs. Steelers | 1 |
| leceiving Yards | 206 | Davante Adams | at Bengals | 10/10 | 159 | Ja'Marr Chase | at Bengals | 1 |
| ouchdown Receptions | 3 | Aaron Jones | vs. Lions | 09/20 | 2 | Juwan Johnson | at Saints | 0 |
| lushing Yards | 103 | Aaron Jones | at Bengals | 10/10 | 97 | Khalil Herbert | at Bears | 1 |
| Rushing Attempts | 19 | Aaron Jones | at 49ers | 09/26 | 20 | Alvin Kamara | at Saints | 0 |
| lushing Average | 7.4 | Aaron Jones | at Bengals | 10/10 | 5.4 | Samaie Perine | at Bengals | 1 |
| lushing Touchdowns | 1 | Aaron Rodgers | at Bears | 10/17 | 1 | Khalil Herbert | at Bears | 1 |
| idening redended in | | Aaron Rodgers | vs. Steelers | 10/03 | i i | Joe Mixon | at Bengals | 1 |
| | | Aaron Jones | at 49ers | 09/26 | | Najee Harris | vs. Steelers | 1 |
| | | Aaron Jones | vs. Lions | 09/20 | | Trey Lance | at 49ers | 0 |
| | | , | VJ. LIUIIJ | 03/20 | | Trey Sermon | at 49ers | 0 |
| ards From Scrimmage | 206 | Davante Adams | at Bengals | 10/10 | 159 | Ja'Marr Chase | at Bengals | 1 |
| ombined Net Yards | 206 | Davante Adams | at Bengals | 10/10 | 159 | Ja'Marr Chase | at Bengals | 1 |
| nterceptions Made | 1 | Davante Adams Darnell Savage | at Bears | 10/10 | 1 | Chidobe Awuzie | at Bengals | 1 |
| iterceptions made | | Adrian Amos | at Bengals | 10/17 | - | Paulson Adebo | at Saints | 0 |
| | | De'Vondre Campbell | at Bengals | 10/10 | | Marcus Williams | at Saints | 0 |
| | | Eric Stokes | vs. Steelers | 10/10 | - | Marcus Williams | at Samis | |
| | | Jaire Alexander | at 49ers | 09/26 | | | | |
| | | De'Vondre Campbell | vs. Lions | 09/20 | - | | | |
| | 2 | | | | | 1 5 | | 1 |
| nterceptions Thrown | | Aaron Rodgers | at Saints | 09/12 | 2 | Joe Burrow | at Bengals | |
| NT Return Yards | 30 | Jaire Alexander | at 49ers | 09/26 | 53 | Marcus Williams | at Saints | 0 |
| Tackles | 13 | De'Vondre Campbell | vs. Lions | 09/20 | 12 | Roquan Smith | at Bears | 1 |
| Sacks | 2.0 | Kenny Clark | at Bears | 10/17 | 2.0 | Trey Hendrickson | at Bengals | 1 |
| | | 0 | | 00/40 | - | T.J. Watt | vs. Steelers | |
| Punts | 4 | Corey Bojorquez | at Saints | 09/12 | 5 | Kevin Huber | at Bengals | _ 1 |
| Punts Inside the 20 | 2 | Corey Bojorquez | vs. Lions | 09/20 | 3 | Pat O'Donnell | at Bears | 1 |
| | 50.0 | 0 P.: | | 10/17 | 50.5 | Mitch Wishnowsky | at 49ers | 0 |
| Punting Average | 56.0 | Corey Bojorquez | at Bears | 10/17 | 53.5 | Jack Fox | vs. Lions | 0 |
| Punt Returns | 2 | Amari Rodgers | at Bears | 10/17 | 2 | Jakeem Grant Sr. | at Bears | 1 |
| | | Amari Rodgers | at Bengals | 10/10 | | Brandon Aiyuk | at 49ers | 0 |
| Punt Return Yards | 17 | Amari Rodgers | at Saints | 09/12 | 23 | Brandon Aiyuk | at 49ers | 0 |
| Cickoff Returns | 2 | Kylin Hill | vs. Steelers | 10/03 | 4 | Brandon Wilson | at Bengals | _ 1 |
| | | Kylin Hill | vs. Lions | 09/20 | | | | |
| | | Kylin Hill | at Saints | 09/12 | | | | |
| Cickoff Return Yards | 60 | Kylin Hill | vs. Lions | 09/20 | 120 | Brandon Wilson | at Bengals | 1 |
| Field Goals Attempted | 7 | Mason Crosby | at Bengals | 10/10 | 2 | Evan McPherson | at Bengals | 1 |
| Field Goals Made | 4 | Mason Crosby | at Bengals | 10/10 | 1 | Chris Boswell | vs. Steelers | 1 |
| | | | | | | Austin Seibert | vs. Lions | 0 |
| | | | | | | Aldrick Rosas | at Saints | 0 |
| | | | | | | | | |
| 2021 REGULAR SEASON GREE | N BAY PACK | | | | | | | |
| Run From Scrimmage | 57 | Aaron Jones | at Bengals | 10/10 | | Jared Goff | vs. Lions | 0 |
| ouchdown Run | 6 | Aaron Rodgers | at Bears | 10/17 | 8 | Joe Mixon | at Bengals | _ 1 |
| assing Long | 59 | Aaron Rodgers | at Bengals | 10/10 | 70 | Joe Burrow | at Bengals | 1 |
| ouchdown Pass Long | 23 | Aaron Rodgers | vs. Steelers | 10/03 | 70 | Joe Burrow | at Bengals | 1 |
| ass Reception | 59 | Davante Adams | at Bengals | 10/10 | 70 | Ja'Marr Chase | at Bengals | 1 |
| ouchdown Reception | 23 | Randall Cobb | vs. Steelers | 10/03 | 70 | Ja'Marr Chase | at Bengals | 1 |
| nterception Return | 30 | Jaire Alexander | at 49ers | 09/26 | 53 | Marcus Williams | at Saints | 0 |
| ongest Opponent's Fumble R | | De'Vondre Campbell | at 49ers | 09/26 | 1 | | | |
| Punt Return | 17 | Amari Rodgers | at Saints | 09/12 | 14 | Ray-Ray McCloud | vs. Steelers | 1 |
| um moturii | | , and i flougois | at oants | 03/12 | 1.4 | Brandon Aiyuk | at 49ers | 0 |
| Kickoff Return | 41 | Kylin Hill | vs. Lions | 09/20 | 68 | Trenton Cannon | at 49ers | 0 |
| | 82 | Corey Bojorquez | at Bears | 10/17 | 59 | Mitch Wishnowsky | at 49ers | 0 |
|)t | | | | | | | | |
| Punt Field Goal | 54 | Mason Crosby | at 49ers | 09/26 | 52 | Chris Boswell | vs. Steelers | 1 |

TEAM RECORD WHEN...

| | PACK | ERS REGULAR S | EASON RECORD WHEN | | |
|---------------------------------|--------|----------------------|------------------------------------|--------|-----------|
| | 2021 | | | 2021 | |
| | SEASON | FROM 1992 | | SEASON | FROM 1992 |
| CATEGORY | W-L-T | W-L-T | CATEGORY | W-L-T | W-L-T |
| PACKERS AT LAMBEAU FIELD | 2-0 | 177-55-2 | ON SUNDAY NIGHT | 1-0 | 31-15 |
| PACKERS ON THE ROAD | 3-1 | 121-115 | ON THURSDAY NIGHT | 0-0 | 13-10 |
| PACKERS ON GRASS | 4-0 | 243-101-2 | ON MONDAY NIGHT | 1-0 | 29-22 |
| PACKERS ON ARTIFICIAL TURF | 1-1 | 55-69 | ON SATURDAY | 0-0 | 5-1 |
| PACKERS IN DOMES | 0-0 | 44-43 | | | |
| PACKERS OUTDOORS | 0-0 | 249-126-2 | KICKOFF AT 12:00 CDT | 2-0 | 158-84-2 |
| | | | KICKOFF AT 3:00/3:05/3:15/3:35 CDT | 1-1 | 61-38 |
| PACKERS SCORE FIRST | 1-0 | 194-65-2 | | | |
| OPPONENT SCORES FIRST | 4-1 | 102-105 | VS. NFC | 3-1 | 226-124-2 |
| | | | VS. OWN DIVISION OVERALL | 2-0 | 131-63-2 |
| PACKERS LEAD AFTER 1ST QUARTER | 1-0 | 167-44-1 | VS. OWN DIVISION AT HOME | 1-0 | 75-21-2 |
| PACKERS TRAIL AFTER 1ST QUARTER | 3-1 | 60-81 | VS. OWN DIVISION ON THE ROAD | 1-0 | 56-42 |
| PACKERS LEAD AT HALFTIME | 4-0 | 230-42-2 | VS. AFC | 2-0 | 72-46 |
| PACKERS TRAIL AT HALFTIME | 1-1 | 54-109-1 | | | |
| SCORE TIED AT HALFTIME | 0-0 | 14-18 | OPPONENTS HAVE 100-YARD RUSHER | 0-0 | 52-56-1 |
| PACKERS LEAD AFTER 3RD QUARTER | 5-0 | 251-29-2 | WITH A 300-YARD PASSER | 1-0 | 83-40 |
| PACKERS TRAIL AFTER 3RD QUARTER | 0-1 | 31-133-1 | VERSUS A 100-YARD RECEIVER | 1-0 | 92-64-2 |
| GAME GOES TO OVERTIME | 1-0 | 11-9-2 | VERSUS A 300-YARD PASSER | 0-0 | 47-32-2 |
| | | | WITH A 100-YARD RECEIVER | 3-0 | 59-40 |
| PACKERS HAVE 100-YARD RUSHER | 1-0 | 83-20-1 | OPPONENTS HAVE 100-YARD RECEIVER | 1-0 | 37-45 |

82-40

141-58

1-0

3-0

PACKERS HAVE 300 NET PASSING YARDS

PACKERS HAVE 100-YARD RECEIVER

THE LAST TIME

| | THE LAST TIME | |
|--|--------------------------------------|--|
| BY PACKERS | | BY OPPONENT |
| | PASSING | |
| * Never Has Happened * | 500 YARDS PASSING | 503 yards, Philip Rivers vs. San Diego, 10/18/15 |
| 41 att., Aaron Rodgers vs. Minnesota, 11/01/20 | 40+ PASS ATTEMPTS | 40 att., Ben Roethlisberger vs. Pittsburgh, 10/03/2 |
| 55 att., Aaron Rodgers @ Detroit, 12/29/19 | 50+ PASS ATTEMPTS | 53 att., Mitchell Trubisky vs. Chicago, 12/15/19 |
| 429 yards, Aaron Rodgers vs. Oakland, 10/20/19 | 400 YARDS PASSING | 463 yards, Dak Prescott @ Dallas, 10/06/19 |
| 344 yards, Aaron Rodgers @ Cincinnati, 10/10/21 | 300 YARDS PASSING | 309 yards, Deshaun Watson @ Houston, 10/25/20 |
| * Never Has Happened * | SEVEN TOUCHDOWN PASSES | * Never Has Happened * |
| 6 tds, Aaron Rodgers: (1, 4, 73, 40, 56, 18) vs. Chicago, 11/09/14 | SIX TOUCHDOWN PASSES | 6 tds, Tommy Kramer (23, 13, 36, 2, 17, 7) @ Minnesota, 09/28/86 |
| 5 tds, Aaron Rodgers: (21, 2, 37, 3, 74) vs. Oakland, 10/20/19 | FIVE TOUCHDOWN PASSES | 5 tds, Jameis Winston: (3, 1, 10, 8, 55) @ New Orleans 09/12/21 |
| 4 tds, Aaron Rodgers: (4, 1, 22, 11) vs. Detroit, 09/20/21 | FOUR TOUCHDOWN PASSES | 4 tds, Kirk Cousins: (14, 3, 75, 22) vs. Minnesota 09/16/18 |
| 3 tds, Aaron Rodgers: (56, 14, 4) @ Detroit, 12/13/20 | THREE TOUCHDOWN PASSES | 3 tds, Mitchell Trubisky: (1, 6, 3) vs. Chicago 11/29/20 |
| * Never Has Happened * | SIX INTERCEPTIONS THROWN | * Never Has Happened * |
| 5 ints, Brett Favre @ Cincinnati, 10/30/05 | FIVE INTERCEPTIONS THROWN | 5 ints, Russell Wilson vs. Seattle, 12/11/16 |
| 4 ints, Brett Favre vs. Chicago, 12/25/05 | FOUR INTERCEPTIONS THROWN | 4 ints, Nick Foles vs. St. Louis, 10/11/15 |
| 3 ints, Aaron Rodgers @ Carolina, 12/17/17 | THREE INTERCEPTIONS THROWN | 3 ints, Daniel Jones @ N.Y. Giants, 12/01/19 |
| 2 ints, Aaron Rodgers @ New Orleans, 09/12/21 | TWO INTERCEPTIONS THROWN RUSHING | 2 ints, Joe Burrow @ Cincinnati, 10/10/21 |
| * Never Has Happened * | 300 YARDS RUSHING | * Never Has Happened * |
| 218 yards, Ahman Green vs. Denver, 12/28/03 | 200 YARDS RUSHING | 210 yards, Adrian Peterson vs. Minnesota, 12/02/12 |
| 103 yards, Aaron Jones @ Cincinnati, 10/10/21 | 100 YARDS RUSHING | 103 yards, David Montgomery vs. Chicago, 11/29/20 |
| 106 yards/106 yards, DeShawn Wynn/Ryan Grant vs. Detroit, 12/28/08 | TWO 100-YARD RUSHERS | 149 yards/101 yards, Tony Dorsett/Rober Newhouse vs. Dallas, 11/12/78 |
| * Never Has Happened * | FIVE TOUCHDOWNS RUSHING | * Never Has Happened * |
| 4 tds, Aaron Jones: (18, 3, 5, 1) @ Dallas, 10/06/19 | FOUR TOUCHDOWNS RUSHING | 4 tds, DeAngelo Williams: (1, 1, 1, 1) vs. Carolina 11/30/08 |
| 3 tds, Aaron Jones: (5, 1, 13) vs. Carolina, 11/10/19 | THREE TOUCHDOWNS RUSHING | 3 tds, Dalvin Cook: (21, 1, 1) vs. Minnesota, 11/01/20 |
| 2 tds, AJ Dillon: (30, 7) vs. Tennessee, 12/27/20 | TWO TOUCHDOWNS RUSHING | 2 tds, Ronald Jones II: (2, 1) @ Tampa Bay, 10/18/20 |
| Brandon Jackson: (6, 4)/Ryan Grant: (3, 56) vs. Seattle, 12/27/09 | TWO PLAYERS WITH TWO TD RUSHING | Tony Dorsett (9, 33)/Robert Newhouse (14, 3) vs Dallas, 11/12/78 |
| 1 td, Edgar Bennett (3, 1, 13)/Reggie Cobb (9)/Brett Favre (36) @ Chicago, 10/31/94 | THREE PLAYERS WITH ONE TO RUSHING | 1 td, Alfred Anderson (8)/Ted Brown (12)/Darrin Nelson (12) vs. Minnesota, 12/07/86 |
| 59 yards, AJ Dillon @ Chicago, 10/17/21 | 50-74 YARDS RUSHING | 59 yards, Samaje Perine @ Cincinnati, 10/10/21 |
| 76 yards, Aaron Jones @ Chicago, 10/17/21 | 75+ YARDS RUSHING | 97 yards, Khalil Herbert @ Chicago, 10/17/21 |
| 234 yards, Green Bay 40, Tennessee 14 vs. Tennessee, 12/27/20 | 200-299 YARDS RUSHING (TEAM) | 235 yards, Green Bay 38, Chicago 17 @ Chicago 09/28/14 |
| 234 yards, Green Bay 40, Tennessee 14 vs. Tennessee, 12/27/20 | 200+ YARDS RUSHING (TEAM) | 235 yards, Green Bay 38, Chicago 17 @ Chicago 09/28/14 |
| 303 yards, Green Bay 37, Baltimore Colts 14 @ Green Bay, 10/18/53 | 300+ YARDS RUSHING (TEAM) RECEIVING | 313 yards, Dallas 42, Green Bay 14 @ Milwaukee, 11/12/78 |
| 132 yards/104/103 yards, Davante Adams/Jimmy Graham/Marquez Valdes-Scantling vs. San Francisco, 10/15/18 | TWO 100-YARD RECEIVERS | 125 yards/118 yards, Allen Robinson II/Anthony Miller vs. Chicago, 12/15/19 |
| 206 yards, Davante Adams @ Cincinnati, 10/10/21 | 200 YARDS RECEIVING | 226 yards, Amari Cooper @ Dallas, 10/06/19 |
| 132 yards, Davante Adams @ San Francisco, 09/26/21 | 100 YARDS RECEIVING | 159 yards, Ja'Marr Chase @ Cincinnati, 10/10/21 |
| * Never Has Happened * | FIVE TOUCHDOWN RECEPTIONS | * Never Has Happened * |
| 4 tds, Sterling Sharpe (1, 36, 30, 5) @ Dallas, 11/24/94 | FOUR TOUCHDOWN RECEPTIONS | * Never Has Happened * |
| 3 tds, Aaron Jones: (4, 1, 11) vs. Detroit, 09/20/21 | THREE TOUCHDOWN RECEPTIONS | 3 tds, Vincent Jackson: (23, 5, 29) @ San Diego 11/06/11 |
| 2 tds, Randall Cobb: (23, 1) vs. Pittsburgh, 10/03/21 | TWO TOUCHDOWN RECEPTIONS | 2 tds, Juwan Johnson: (1, 8) @ New Orleans 09/12/21 |
| Jordy Nelson: (3, 11)/Randall Cobb: (22, 3) @ Chicago, 09/28/14 | TWO PLAYERS WITH TWO TD RECEPTIONS | Hassan Jones (36, 17)/Steve Jordan (23, 2) @ Minnesota, 09/28/86 |
| | | |

THE LAST TIME

COMBINED YARDS

| | COMBINED YARDS | |
|--|--|--|
| 103 yards/344 yards, Aaron Jones/Aaron Rodgers @ Cincinnati, 10/10/21 | 100-YARD RUSHER AND 300-YARD PASSER | 108 yards/307 yards, Christian McCaffrey/Kyle Allen vs. Carolina, 11/10/19 |
| 206 yards/344 yards, Davante Adams/Aaron Rodgers @ Cincinnati, 10/10/21 | 100-YARD RECEIVER AND 300-YARD PASSER | 125/118 yards/334 yards, Allen Robinson II/Anthony Miller/Mitchell Trubisky vs. Chicago, 12/15/19 |
| 103 yards/206 yards, Aaron Jones/Davante Adams @ Cincinnati, 10/10/21 | 100-YARD RUSHER AND 100-YARD RECEIVER | 108 yards/120 yards, Christian McCaffrey/DJ Moore vs. Carolina, 11/10/19 |
| 103 yards/344 yards/206 yards, Aaron Jones/Aaron Rodgers Davante Adams @ Cincinnati, 10/10/21 | 100-YARD RUSHER, 300-YARD PASSER, 100-YARD Receiver | 108 yards/307 yards/120 yards, Christian McCaffrey/Kyle Allen DJ Moore vs. Carolina, 11/10/19 |
| | DEFENSE | |
| 7 yards, Chandon Sullivan: (8:37) 9-M.Stafford pass short left intended for 80-D.Amendola INTERCEPTED by 39-C.Sullivan at DET 7, 39-C.Sullivan for 7 yards, TOUCHDOWN. VS. Detroit, 09/20/20 | INTERCEPTED PASS RETURNED FOR A Touchdown | 32 yards, Jamel Dean: (12:50) (Shotgun) 12-A-Rodgers pass short left intended for 17-D Adams INTERCEPTED by 35-J Dean at GB 32. 35-J.Dean for 32 yards, TOUCHDOWN. @ Tampa Bay, 10/18/20 |
| 14 yards, Preston Smith: (3.20) (Shotgun) 10-M Trubisky sacked at CHI 11 for -7 yards (55-Z.Smith), FUMBLES (55-Z.Smith), IS-Z.Smith), RECOVERED by GB-91-P.Smith at CHI 14. 91-P.Smith for 14 yards, TOUCHDOWN, Vs. Chicago, 11/29/20 | FUMBLE RETURNED FOR A TOUCHDOWN | 0 yards, Leonard Floyd: (14:43) (Shotgun) 12-A Rodgers sacked at GB 5 for -10 yards (94-L Floyd). FUMBLES (94-L Floyd) [94-L Floyd], touched at GB 1, RECOVERED by CHI-94-L Floyd at GB -4. TOUCHDOWN. Penalty on GB-69-D Bak |
| Jaire Alexander: (11:43) 8-K.Cousins sacked in End Zone for -4 yards, SAFETY (23-J.Alexander). @ Minnesota, 09/13/20 | SAFETY SCORED | Mark Barron: (2:54) 33-A.Jones up the middle tackled in End Zone for -1 yards, SAFETY (26-M.Barron). @ L.A. Rams, 10/28/18 |
| Green Bay 22, Buffalo 0 vs. Buffalo, 09/30/18 | SHUTOUT | Detroit 31, Green Bay 0 vs. Detroit, 12/30/18 |
| 4.0 sk, Kabeer Gbaja-Biamila @ Chicago, 01/02/05 | FOUR-SACK GAME | 4.0 sk, Chris Clemons @ Seattle, 09/24/12 |
| 3.0 sk, Za'Darius Smith vs. Atlanta, 10/05/20 | THREE-SACK GAME | 3.0 sk, Ezekiel Ansah @ Detroit, 12/31/17 |
| 2.0 sk, Kenny Clark @ Chicago, 10/17/21 | TWO-SACK GAME | 2.0 sk, Trey Hendrickson @ Cincinnati, 10/10/21 |
| 4 ints, Willie Buchanon @ San Diego, 09/24/78 | FOUR-INTERCEPTION GAME | * Never Has Happened * |
| 3 ints, Tom Flynn vs. Detroit, 10/28/84 | THREE-INTERCEPTION GAME | 3 ints, Vencie Glenn @ Minnesota, 12/27/92 |
| 2 ints, Darnell Savage vs. Chicago, 11/29/20 | TWO-INTERCEPTION GAME | 2 ints, Harrison Smith vs. Minnesota, 12/23/17 |
| 62 yards, Green Bay 27, Pittsburgh 17 vs. Pittsburgh, 10/03/21 | LESS THAN 100 RUSHING YARDS | 96 yards, Green Bay 35, Detroit 17 vs. Detroit, 09/20/21 |
| 137 yards, Green Bay 24, Chicago 14 @ Chicago, 10/17/21 | LESS THAN 150 NET PASSING YARDS | 96 yards, Green Bay 24, Carolina 16 vs. Carolina, 12/19/20 |
| 139 yards, Green Bay 23, Minnesota 10 @ Minnesota, 12/23/19 | LESS THAN 200 YARDS NET OFFENSE | 198 yards, San Francisco 37, Green Bay 8 @ San Francisco, 11/24/19 |
| 277 yards, Green Bay 24, Chicago 14 @ Chicago, 10/17/21 | LESS THAN 300 YARDS NET OFFENSE | 229 yards, New Orleans 38, Green Bay 3 @ New Orleans, 09/12/21 |
| 1 to, Green Bay 25, Cincinnati 22 @ Cincinnati, 10/10/21 | AT LEAST ONE TURNOVER | 1 to, Green Bay 24, Chicago 14 @ Chicago, 10/17/21 |
| 3 to, Green Bay 41, Chicago 25 vs. Chicago, 11/29/20 | FORCED THREE+ TURNOVERS | 3 to, New Orleans 38, Green Bay 3 @ New Orleans, 09/12/21 |
| | SPECIAL TEAMS | |
| 108 yards, Randall Cobb: 6-T.Morstead kicks 73 yards from NO 35 to GB -8. 18-R.Cobb for 108 yards, TOUCHDOWN. vs. New Orleans, 09/08/11 | KICKOFF RETURNED FOR A TOUCHDOWN | 99 yards, Andre Roberts: 2-M.Crosby kicks 64 yards from GB 35 to NYJ 1. 19-A.Roberts for 99 yards, TOUCHDOWN. @ N.Y. Jets, 12/23/18 |
| 55 yards, Micah Hyde: (5:04) 6-S.Martin punts 45 yards to GB 45, Center-48-D.Muhlbach. 33-M.Hyde for 55 yards, TOUCHDOWN. vs. Detroit, 12/28/14 | PUNT RETURNED FOR A TOUCHDOWN | 73 yards, Jalen Reagor; (6:48) 6-J Scott punts 52 yards to PHI 27, Center-43-H.Bradley; 18-J.Reagor MUFFS catch, and recovers at PHI 27: 18-J.Reagor for 73 yards, TOUCHDOWN. GB-24-R.Greene was injured during the play, Vs. Philadelphia, 12/06/20 |
| 57 yards, Willie Buchanon: Chester Marcol, kicker @ New Orleans, 12/17/72 | BLOCKED FIELD GOAL RETURNED FOR A TOUCHDOWN | Lamar King: (8:10) 8-R.Longwell 50 yard field goal is BLOCKED (92-LKing), Center-60-R.Davis, Holder-11-M.Hasselbeck, RECOVERED by SEA-24-S.Springs at SEA 39, 24-5-Springs for 61 yards, TOUCHDOWN. PENALTY on GB-11-M.Hasselbeck, Unsportsmanilike Conduct, 15 yards, enforced between down |
| Geronimo Allison: (7:33) 6-M.Wile punt is BLOCKED by 81- G.Allison, Center-47-K.McDermott, RECOVERED by GB-37- J.Jackson at MIN -1. TOUCHDOWN. vs. Minnesota, 09/16/18 | BLOCKED PUNT RETURNED FOR A TOUCHDOWN | Bryan Braman: (5:35) 8-T.Masthay punt is BLOCKED by 50- B.Braman, Center-61-B.Goode, RECOVERED by HST-11-D.Posey at GB 0. TOUCHDOWN. @ Houston, 10/14/12 |
| 51 yards, Mason Crosby: (:03) 2-M.Crosby 51 yard field goal is G000, Center-43-H.Bradley, Holder-7-C.Bojorquez. @ San Francisco, 09/26/21 | MADE FIELD GOAL OF 50 YARDS OR LONGER | 52 yards, Chris Boswell: (5:46) 9-C.Boswell 52 yard field goal is GOOD, Center-46-C.Kuntz, Holder-6-P.Harvin. VS. Pittsburgh, 10/03/21 |
| 38 yards, Mason Crosby: (6:50) 2-M.Crosby 38 yard field goal is BLOCKED (91-A.Robinson), Center-54-D.Hart, Holder-8-J.Vogel. VS. Detroit, 11/06/17 | BLOCKED FIELD GOAL | 50 yards, Greg Zuerlein: (4:19) 4-G.Zuerlein 50 yard field goal is BLOCKED (95-D.Jones), Center-44-J.McQuaide, Holder-6- J.Hekker. VS. St. Louis, 10/11/15 |
| JK Scott: (12:17) 6-J.Scott punt is BLOCKED by 38-B.Howell, Center-43-H.Bradley, RECOVERED by HST-51-D.Cole at GB 32. PENALTY on GB-29-K.Hollman, Illegal Use of Hands, 10 yards, enforced at GB 32. @ HOUStOn, 10/25/20 | BLOCKED PUNT | Matt Wile: (7:33) 6-M.Wile punt is BLOCKED by 81-6.Allison, Center-47-K.McDermott, RECOVERED by GB-37-J.Jackson at MIN -1. TOUCHDOWN. vs. Minnesota, 09/16/18 |

THE LAST TIME

| | THE EAST THE | |
|---|--|---|
| Mason Crosby: 2-M.Crosby extra point is No Good, Hit Left Upright, Center-43-H.Bradley, Holder-7-C.Bojorquez. @ Cincinnati, 10/10/21 | MISSED POINT AFTER TOUCHDOWN ATTEMPT | Jake Elliott: 4-J.Elliott extra point is No Good, Wide Right, Center-45-R.Lovato, Holder-1-C.Johnston. VS. Philadelphia, 12/06/20 |
| Dan Bailey [Tony Brown blocked]: 5-D.Bailey extra point is Blocked (28-T.Brown), Center-58-A.Cutting, Holder-2-B.Colquitt. vs. Minnesota, 09/15/19 | POINT AFTER TOUCHDOWN ATTEMPT BLOCKED | Mason Crosby [Ra'Shede Hageman blocked]: 2- M.Crosby extra point is Blocked (77-R.Hageman), Center-61- B.Goode, Holder-8-T.Masthay. vs. Atlanta, 12/08/14 |
| Jermaine Whitehead: 2-M.Crosby kicks onside 14 yards from GB 35 to GB 49. RECOVERED by GB-35-J.Whitehead. @ Detroit, 12/31/17 | SUCCESSFUL ONSIDE KICK | Michael Thomas: 7-K.Fairbairn kicks onside 18 yards from HST 35 to GB 47. RECOVERED by HST-28-M.Thomas. @ Houston, 10/25/20 |
| 5 fg, Mason Crosby: (37, 40, 31, 48, 36) vs. Minnesota, 09/16/18 | FIVE FIELD GOALS | 5 fg, Matt Prater: (26, 22, 41, 51, 54) vs. Detroit, 10/14/19 |
| 4 fg, Mason Crosby: (44, 44, 22, 49) @ Cincinnati, 10/10/21 | FOUR FIELD GOALS | 4 fg, Rodrigo Blankenship: (37, 32, 43, 39) @ Indianapolis, 11/22/20 |
| 3 fg, Mason Crosby: (54, 38, 51) @ San Francisco, 09/26/21 | THREE FIELD GOALS | 3 fg, Cairo Santos: (30, 27, 20) @ Chicago, 01/03/21 |
| | TEAM/MISCELLANEOUS | |
| 522 yards, Green Bay 522, Minnesota 382 @ Minnesota, 09/13/20 | 500 TOTAL YARDS OF OFFENSE | 563 yards, Dallas 563, Green Bay 335 @ Dallas, 10/06/19 |
| 466 yards, Green Bay 466, Cincinnati 367 @ Cincinnati, 10/10/21 | 400 TOTAL YARDS OF OFFENSE | 420 yards, Indianapolis 420, Green Bay 367 @ Indianapolis, 11/22/20 |
| ST: (3:38) (Shotgun) A Rodgers pass short right to D.Adams for 6 yards, TOUCHDOWN ST: (10-45) (Ne) Huddle, Shotguni) A Rodgers pass deep right to J.Melson for 27 yards, TOUCHDOWN ST: (204) Expose a pass agen gind to J.Melson for 27 yards, TOUCHDOWN ST: (204) Expose and J.Tretter reported in as eligible. ELacy right tackle for 1 yard, TOUCHDOWN.DEF: (60-7) (No! Huddle, Shotgun) M. Sanchez pass short right intended for 8 Celek INTERCEPTED by J.Peppers at GB 48. J.Peppers for 52 yards, TOUCHDOWN, PENALTY on PHI-M.Sanchez, Low Block, 15 yards, enforced between downs.DEF: (10-49) (No! Huddle, Shotgun) M.Sanchez FUMBLES (Abrodred) at GB 39, RECOVERD by GB-C.Hayward at PHI 49. C.Hayward for 49 yards, TOUCHDOWN, PENALTY on GB. (12-18) Jones punts 50 yards to GB 25, Center-J.Dorenbos. M.Hyde for 75 yards, TOUCHDOWN. PENALTY on GB. (Impoprostmaniles Conduct, 15 yards, enforced between downs. Vs. Philadelphia, 11/16/14 | TOUCHDOWN ON OFFENSE, DEFENSE AND Special Teams | ST: (8:52) (Shotgun) J.Freeman pass short right to D.Ward for 6 yards, TOUCHDOWN.ST: (11:44) (Shotgun) J.Freeman pass short left to K.Winslow for 7 yards, TOUCHDOWN.ST: (420) (Shotgun) J.Freeman pass short right to S.Stroughter for 7 yards, TOUCHDOWN.DEF: (52) (Shotgun) a Rodgers pass deep left intended for D.Driver INTERCEPTED by T.Jackson at 68 35. T.Jackson for 35 yards, TOUCHDOWN.DF: (12:09) (Punt formation) J.Kapinos punt is BLOCKED by G.Hayes, Center-B. G.Goode, RECOVERED by TB-Raber at 68 31. Raber for 31 yards, TOUCHDOWN. @ Tampa Bay, 11/08/09 |
| Jamaal Williams: TWO-POINT CONVERSION ATTEMPT. 30- J.Williams rushes up the middle. ATTEMPT FAILS. The Replay Official reviewed he short of the goal line ruling, and the play was REVERSED. TWO-POINT CONVERSION ATTEMPT. 30-J.Williams rushes up the middle. ATTEMPT SUCCEEDS. VS. Minnesota, 11/01/20 | MADE TWO-POINT CONVERSION | Joe Burrow: TWO-POINT CONVERSION ATTEMPT. 9-J.Burrow pass to 85-T.Higgins is complete. ATTEMPT SUCCEEDS. @ Cincinnati, 10/10/21 |
| Aaron Jones: TWO-POINT CONVERSION ATTEMPT. 33- A.Jones rushes right guard. ATTEMPT FAILS. vs. Tennessee, 12/27/20 | FAILED TWO-POINT CONVERSION | Dwayne Haskins Jr.: TWO-POINT CONVERSION ATTEMPT. 7-D.Haskins rushes left tackle. ATTEMPT FAILS. VS. Washington, 12/08/19 |
| Green Bay 53, Philadelphia 20 vs. Philadelphia, 11/16/14 | 50 POINTS | New Orleans 51, Green Bay 29 @ New Orleans, 11/24/08 |
| Green Bay 40, Tennessee 14 vs. Tennessee, 12/27/20 | 40 POINTS | Washington 42, Green Bay 24 @ Washington, 11/20/16 |
| Green Bay 25, Cincinnati 22 @ Cincinnati, 10/10/21 | OVERTIME WIN | Indianapolis 34, Green Bay 31 @ Indianapolis, 11/22/20 |
| Indianapolis 34, Green Bay 31 @ Indianapolis, 11/22/20 | OVERTIME LOSS | Green Bay 25, Cincinnati 22 @ Cincinnati, 10/10/21 |
| Minnesota 29, Green Bay 29 vs. Minnesota, 09/16/18 | OVERTIME TIE | Minnesota 29, Green Bay 29 vs. Minnesota, 09/16/18 |
| 0 to, Green Bay 24, Chicago 14 @ Chicago, 10/17/21 | NO TURNOVERS | 0 to, New Orleans 38, Green Bay 3 @ New Orleans, 09/12/21 |

| DATE | POS. | PLAYER | TRANSACTION | 8/25 | WR | Devin Funchess | Placed on injured reserve |
|--------------|----------|---|--|--------------|----------|-----------------------------------|--|
| | | Juwann Winfree | Elevated from the practice squad to the active roster for gameday as a | 8/24 8/24 | DL CB | Josh Avery Ka'dar Hollman | Released Traded to Houston Texans in exchan |
| 0/4 E | WD | Molik Toules | COVID-19 replacement | 0.00.4 | | 12 188 11 | for a 2022 seventh-round pick |
| 0/15 0/13 | | Malik Taylor Quinton Dunbar | Placed on reserve/COVID-19 list Signed to practice squad | 8/24 | LB | Kamal Martin | Released |
| 0/13 | | Equanimeous St. Brown | Signed to practice squad Signed to active roster from practice | 8/24 | S | Will Redmond | Placed on injured reserve |
| 0/10 | vvit | Equamineous of Drown | squad | 8/20 | TE WR | Daniel Crawford Damon Hazelton | Released Signed |
| 0/9 | СВ | Jaire Alexander | Placed on injured reserve | 8/20 | CB | Dominique Martin | Released |
| 0/9 | G | Ben Braden | Elevated from the practice squad to the | 8/18 | QB | Jake Dolegala | Signed |
| 0/9 | DL | Tyler Lancaster | active roster for gameday Activated from reserve/COVID-19 list | 8/18 | CB | Josh Jackson | Traded to New York Giants in exchar for CB Isaac Yiadom |
| 0/9 | WR | Equanimeous St. Brown | Elevated from the practice squad to the active roster for gameday | 8/18 8/18 | CB CB | Stanford Samuels Isaac Yiadom | Released Acquired from New York Giants in |
| 0/7 | LB | Chauncey Rivers | Placed on injured reserve | 0/10 | UB | ISddc FlduUIII | exchange for CB Josh Jackson |
| 0/7 | LB | Jaylon Smith | Signed | 8/17 | G/T | Zack Johnson | Released |
| 0/6 | CB | Rasul Douglas | Signed off of Arizona Cardinals | 8/17 | TE | Isaac Nauta | Placed on injured reserve |
| 0/2 | WR | Equanimeous St. Brown | Practice Sqaud Elevated from the practice squad to the | 8/17 | WR | DeAndre Thompkins | Placed on injured reserve |
| 0/2 | **** | Equaminous of Brown | active roster for gameday as a | 8/16 | G/T | Jon Dietzen | Released |
| | | | COVID-19 replacement | 8/16 | P | Ryan Winslow | Released |
| 0/2 | WR | | g Placed on injured reserve | 8/12 | CB | Dominique Martin | Signed |
| /28 | TE | Tyler Davis | Signed off of Indinapolis Colts Practice Squad | 8/12 | LB LB | Randy Ramsey | Placed on injured reserve |
| /28 | DL | Tyler Lancaster | Placed on reserve/COVID-19 list | 8/6 | | Chauncey Rivers | Claimed off waivers from BAL |
| /25 | TE | Dominique Dafney | Placed on injured reserve | 8/5 | LS DL | Joe Fortunato Josh Avery | Released Signed |
| /21 | DL | Abdullah Anderson | Released from practice squad | 8/4 | LB | Ray Wilborn | Activated from reserve/COVID-19 lis |
| /21 | G/T | Jacob Capra | Released from practice squad | 8/3 | TE | Daniel Crawford | Signed |
| /21 | S | Shawn Davis | Signed to practice squad | 8/3 | WR | Bailey Gaither | Placed on reserve/retired list |
| /21 | DL | RJ McIntosh | Signed to practice squad | 7/31 | G | Simon Stepaniak | Placed on reserve/retired list |
| /21 | TE | Jace Sternberger | Released | 7/29 | T | Dennis Kelly | Signed |
| /20 | WR | Equanimeous St. Brown | Elevated from the practice squad to the active roster for gameday | 7/28 | WR | Randall Cobb | Acquired via Trade from Houston Texans |
| /17 | LB | La'Darius Hamilton | Signed off of Tampa Bay Buccaneers | 7/27 | QB | Blake Bortles | Released |
| | | | Practice Sqaud | 7/27 | QB | Jake Dolegala | Released |
| 4 | P | Corey Bojorquez | Acquired from Los Angeles Rams in | 7/24 | LB | Ray Wilborn | Placed on reserve/COVID-19 list |
| | | | exchange for 2023 sixth-round draft pick | 7/23 | WR | Amari Rodgers | Signed |
| /2 | DL | Willington Previlon | Released from practice squad | 6/10 | QB | Jake Dolegala | Signed |
| /2 | LS | Steven Wirtel | Signed to practice squad | 6/10 | DL | Anthony Rush | Released |
| 1 | DT | Abdullah Anderson | Signed to practice squad | 6/9 | LB | De'Vondre Campbell | Signed |
| /1 | QB | Kurt Benkert | Signed to practice squad | 6/9 | RB | Mike Weber | Released |
| /1 | WR | Chris Blair | Signed to practice squad | 6/2 | CB | Eric Stokes | Signed |
| /1 | G | Ben Braden | Signed to practice squad | 5/26 | WR | DeAndre Thompkins | Signed |
| /1 | G/T | Jacob Capra | Signed to practice squad | 5/24 | CB | KeiVarae Russell | Released |
| /1 | CB | Kabion Ento | Signed to practice squad | 5/17 | QB | Kurt Benkert | Signed |
| /1 | S | Innis Gaines | Signed to practice squad | 5/14 | RB CB | Kylin Hill Shemar Jean-Charles | Signed |
| /1 | LB | Tipa Galeai | Signed to practice squad | 5/14 | LB | Isaiah McDuffie | Signed Signed |
| /1 | TE | Bronson Kaufusi | Signed to practice squad | 5/14 | C/G | Josh Myers | Signed |
| /1 | K | JJ Molson | Signed to practice squad | 5/14 | T/G | Royce Newman | Signed |
| /1 /1 | DL WR | Willington Previlon | Signed to practice squad | 5/14 | DL | T.J. Slaton | Signed |
| /1 | RB | Equanimeous St. Brown Patrick Taylor | Signed to practice squad Signed to practice squad | 5/14 | T/G | Cole Van Lanen | Signed |
| /1 | T/G | Cole Van Lanen | Signed to practice squad | 5/13 | QB | Blake Bortles | Signed |
| /1 | LB | Ray Wilborn | Signed to practice squad | 5/3 | G/T | Jacob Capra | Agreed to terms |
| /1 | WR | Juwann Winfree | Signed to practice squad | 5/3 | G/T | Coy Cronk | Agreed to terms |
| /31 | DT | Abdullah Anderson | Released | 5/3 | G/T | Jon Dietzen | Agreed to terms |
| /31 | T | David Bakhtiari | Placed on reserve/physically unable to | 5/3 | WR | Bailey Gaither | Agreed to terms |
| | | | perform | 5/3 | DL | Jack Heflin | Agreed to terms |
| /31 | WR | Reggie Begelton | Released | 5/3 | DL | Carlo Kemp | Agreed to terms |
| /31 | QB | Kurt Benkert | Released | 5/3 | S | Christian Uphoff | Agreed to terms |
| /31 | G | Ben Braden | Released | 4/2 | S | Will Redmond | Re-signed |
| /31 | G/T | Jacob Capra | Released | 3/30 | DL | Tyler Lancaster | Re-signed |
| /31 | G/T | Coy Cronk | Released | 3/30 | TE RB | Marcedes Lewis Aaron Jones | Re-signed |
| /31 | CB | Stephen Denmark | Released | 3/26 | CB | Kevin King | Re-signed Re-signed |
| 31 | CB | Kabion Ento | Released | 3/26 | LS | Joe Fortunato | Signed |
| /31 /31 | S | Rojesterman Farris Innis Gaines | Released Released | 3/12 | TE | John Lovett | Released |
| /31 | LB | Tipa Galleai | Released | 2/19 | LB | Christian Kirksey | Released |
| /31 | LB | De'Jon Harris | Released | 2/19 | T | Rick Wagner | Released |
| /31 | WR | Damon Hazelton | Released | 1/26 | WR | Reggie Begelton | Signed |
| /31 | TE | Bronson Kaufusi | Released | 1/26 | С | Jake Hanson | Signed |
| /31 | DL | Carlo Kemp | Released | 1/26 | K | JJ Molson | Signed |
| /31 | K | JJ Molson | Released | 1/26 | CB | KeiVarae Russell | Signed |
| /31 | DL | Willington Previlon | Released | 1/26 | DL | Delontae Scott | Signed |
| 31 | LB | Delontae Scott | Released | 1/26 | WR | Juwann Winfree | Signed |
| 31 | Р | JK Scott | Released | 1/25 | LB | Tipa Galeai | Signed |
| 31 | WR | Equanimeous St. Brown | Released | 1/25 | LB | De'Jon Harris | Signed |
| /31 | TE | Jace Sternberger | Placed on reserve/suspended | 1/25 | G | Zack Johnson | Signed |
| 31 | RB | Patrick Taylor | Released | 1/25 | TE | Isaac Nauta | Signed |
| /31 | S | Christian Uphoff | Released | 1/25 | | Willington Previlon | Signed |
| /31 | T/G | Cole Van Lanen | Released | 1/25 | DL | Anthony Rush | Signed |
| /31 | LB | Ray Wilborn | Released | 1/25 | CB | Stanford Samuels | Signed |
| 31 | RB | Dexter Williams | Released | 1/25 | RB | Mike Weber | Signed |
| 31 | WR | Juwann Winfree | Released | 1/25 | RB | Dexter Williams | Signed |
| 27 | QB | Jake Dolegala | Released | 1/25 | P | Ryan Winslow | Signed |
| /27 | CB | Rojesterman Farris | Signed | 1/25 | DL | Brian Price | Reverted to practice squad |
| /25 /25 | DL WR | Abdullah Anderson | Signed | 1/25 | CB | KeiVarae Russell | Reverted to practice squad |
| | | Chris Blair | Released | 1/25 | CB | Tramon Williams | Reverted to practice squad |

TRANSACTIONS BY PLAYER

Gaines, Innis - S 8/31/21 Released 9/1/21 Signed to practice squad Previlon, Willlington - DL 1/25/21 Signed 8/31/21 Released 9/1/12 Signed to practice squad 9/2/21 Released from practice squad Alexander, Jaire - CB 10/9/21 Placed on injured reserve Anderson, Abdullah - DL 8/25/21 Signed 8/31/21 Released 9/1/12 Signed to practice squad 9/21/21 Released from practice squad Gaither, Bailey - WR 5/3/21 Agreed to terms 8/3/21 Placed on reserve/retired list Galeai, Tipa - LB 1/25/21 Signed 8/31/21 Released 9/1/21 Signed to practice squad Ramsey, Randy - LB 8/12/21 Placed on injured reserve Avery, Josh - DL 8/4/21 Signed 8/24/21 Released Redmond, Will - S 4/2/21 Re-signed 8/24/21 Placed on injured reserve Hamilton, La'Darius - LB 9/20/21 Signed off of Tampa Bay Buccaneers practice sqaud Bakhtiari, David - T 8/31/21 Placed on reserve/physically unable to perform Rivers, Chauncey - LB 8/6/21 Claimed off waivers from BAL 10/7/21 Placed on injured reserve Hanson, Jake - C 1/26/21 Signed Rodgers, Amari - WR 7/23/21 Signed rookie contract Begelton, Reggie - WR 1/26/21 Signed 8/31/21 Released Harris, De'Jon - LB 1/25/21 Signed 8/31/21 Released Russell, KeiVarae - CB 1/26/21 Signed 5/24/21 Released Benkert, Kurt - QB 5/17/21 Signed 8/31/21 Released 9/1/21 Signed to practice squad Hazelton, Damon - WR 8/20/21 Signed 8/31/21 Released Rush, Anthony - DL 1/25/21 Signed 6/10/21 Released Blair, Chris - WR 8/25/21 Released 9/1/21 Signed to practice squad Heflin, Jack - DL 5/3/21 Agreed to terms Samuels, Stanford - CB 1/25/21 Signed 8/18/21 Released Bojorquez, Corey - P 9/4/21 Acquired from Los Angeles Rams in exchange for 2023 sixth-round draft pick Hill, Kylin - RB 5/14/21 Signed rookie contract Scott, Delontae - LB 1/26/21 Signed 8/31/21 Released Hollman, Ka'dar - CB 8/24/21 Traded to Houston Texans in exchange for a 2022 sev-enth-round pick Bortles, Blake - QB 5/13/21 Signed 7/27/21 Released Scott, JK - P 8/31/21 Released Jackson, Josh - CB 8/18/21 Traded to New York Giants in exchange for CB Isaac Yiadom Braden, Ben - G 8/31/21 Released 9/1/21 Signed to practice squad 10/9/21 Elevated from the practice squad to the active roster for nameday Slaton, T.J. - DL 5/14/21 Signed rookie contract Jean-Charles, Shemar - CB 5/14/21 Signed rookie contract Smith, Jaylon - LB 10/7/21 Signed St. Brown, Equanimeous - WR
8/31/21 Released
9/1/21 Signed to practice squad
9/20/21 Elevated from the practice
squad to the active roster for
gameday
10/2/21 Elevated from the practice
cound to the active roster Johnson, Zack - G/T 1/25/21 Signed 8/17/21 Released Campbell, De'Vondre - LB 6/9/21 Signed Capra, Jacob - G/T 5/3/21 Agreed to terms 8/31/21 Released 9/1/21 Signed to practice squad 9/21/21 Released from practice squad Jones, Aaron - RB 3/26/31 Re-signed Kaufusi, Bronson - TE 8/31/21 Released 9/1/21 Signed to practice squad 10/2/21 Elevated from the practice
guard to the active roster
for gameday as a COVID-19
replacement
10/9/21 Elevated from the practice
squad to the active roster for
gameday Cobb., Randall - WR 7/28/21 Acquired via Trade from Houston Texans Kelly, Dennis - T 7/29/21 Signed Crawford, Daniel - TE 8/3/21 Signed 8/23/21 Released Kemp, Carlo - DL 5/3/21 Agreed to terms 8/31/21 Released Stepaniak, Simon - G 7/31/21 Placed on reserve/retired list Sternberger, Jace - TE 8/31/21 Placed on reserve/suspended 9/21/21 Released Cronk, Coy - G/T 5/3/21 Agreed to terms 8/31/21 Released King, Kevin - CB 3/26/31 Re-signed Kirksey, Christian - LB 2/19/21 Released Stokes, Eric - CB 6/2/21 Signed rookie contract Davis, Tyler - TE 9/28/21 Signed off of Indianapolis Colts practice sqaud Taylor, Malik - WR 10/15/21 Placed on reserve/ COVID-19 list Lancaster, Tyler - DL 3/30/31 Re-signed 9/28/21 Placed on reserve/COVID-19 Davis, Shawn - S 9/21/21 Signed to practice squad Taylor, Patrick - RB 8/31/21 Released 9/1/21 Signed to practice squad 10/9/21 Activated from reserve/ COVID-19 list Dafney, Dominique - TE 9/25/21 Placed on injured reserve Lewis, Marcedes - TE 3/30/31 Re-signed Denmark, Stephen - CB 8/25/21 Signed 8/31/21 Released Thompkins, DeAndre - WR 5/26/21 Signed 8/17/21 Placed on injured reserve Lovett, John - TE 3/12/21 Released Dietzen, Jon - G/T 5/3/21 Agreed to terms 8/16/21 Released Uphoff, Christian - S 5/3/21 Agreed to terms 8/31/21 Released Martin, Dominique -CB 8/12/21 Signed 8/20/21 Released Douglas, Rasul - CB 10/6/21 Signed off of Arizona Cardinals practice sqaud Van Lanen, Cole - T/G 5/14/21 Signed rookie contract 8/31/21 Released 9/1/21 Signed to practice squad Martin, Kamal - LB 8/24/21 Released **Dolegala, Jacob - QB** 6/10/21 Signed 7/27/21 Released 8/18/21 Signed 8/27/21 Released McDuffie, Isaiah - LB 5/14/21 Signed rookie contract Wagner, Rick - T 2/19/21 Released McIntosh, RJ - DL 9/21/21 Signed to practice squad Weber, Mike -RB 1/25/21 Signed 6/9/21 Released Molson, JJ - K 1/26/21 Signed 8/31/21 Released 9/1/21 Signed to practice squad Ento, Kabion - CB 8/31/21 Released 9/1/21 Signed to practice squad Wilborn, Ray - LB 7/24/21 Placed on reserve/COVID-19 8/4/21 Activated from reserve/ COVID-19 list 8/31/21 Released 9/1/21 Signed to practice squad Farris, Rojesterman - CB 8/27/21 Signed 8/31/21 Released Myers, Josh - C/G 5/14/21 Signed rookie contract Fortunato, Joe - LS 3/24/21 Signed 8/15/21 Released Newman, Royce - T/G 5/14/21 Signed rookie contract

Nauta, Isaac - TE 1/25/21 Signed 8/17/21 Placed on injured reserve

Funchess, Devin - WR 8/25/21 Placed on injured reserve

Williams, Dexter - RB 1/25/21 Signed 8/31/21 Released

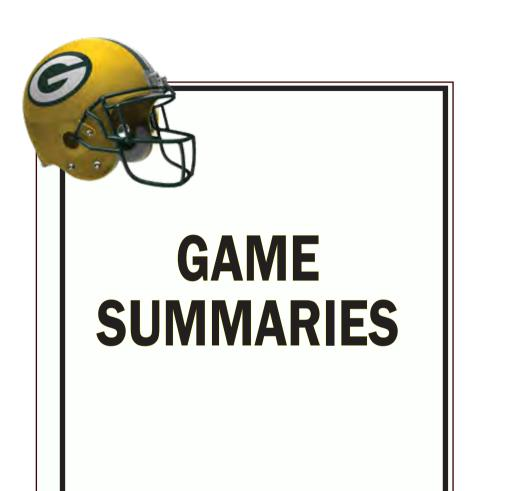
Winfree, Juwann - WR
1/26/21 Signed
8/31/21 Released
91/21 Signed to practice squad
10/16/21 Elevated from the practice
squad to the active roster
for gameday as a COVID-19
replacement

Winslow, Ryan - P 1/25/21 Signed 8/16/21 Released

Wirtel, Steven - LS 9/2/21 Signed to practice squad

Valdes-Scantling, Marquez - WR 10/2/21 Placed on injured reserve

Yiadom, Isaac - CB 8/18/21 Acquired from New York Giants in exchange for CB Josh Jackson







2019 WEEK 14

Green Bay Packers 20, Washington Football Team 15 77,296 🕒 Lambeau Field 🕞 Dec 8, 2019



| Washington Football Team | 0 | 6 | 3 | 6 | _ | 15 |
|--------------------------|------|---|---|---|---|----|
| Green Bay Packers | . 14 | 0 | 3 | 3 | _ | 20 |

| Wa | ashi | ington Foot | ball Te | am | Starters | Green Bay Packers Starters | | | | | | |
|------|------|----------------|---------|-----|--------------|----------------------------|-----|----------------|------|------|--------------|--|
| OFFE | NSE | | DEFE | NSE | | OFFEI | NSE | | DEFE | ENSE | | |
| WR | 17 | T. McLaurin | DL | 93 | J. Allen | WR | 17 | D. Adams | LB | 93 | B. Goodson | |
| G | 79 | E. Flowers Sr. | DL | 98 | M. Ioannidis | TE | 80 | J. Graham | LB | 50 | B. Martinez | |
| G | 75 | B. Scherff | DL | 94 | D. Payne | TE | 89 | M. Lewis | LB | 91 | P. Smith | |
| С | 73 | C. Roullier | LB | 53 | J. Bostic | TE | 87 | J. Sternberger | LB | 55 | Z. Smith | |
| 0L | 66 | T. Bergstrom | LB | 55 | C. Holcomb | LG | 74 | E. Jenkins | CB | 23 | J. Alexander | |
| TE | 86 | H. Hentges | LB | 91 | R. Kerrigan | С | 63 | C. Linsley | CB | 38 | T. Williams | |
| T | 76 | M. Moses | LB | 90 | M. Sweat | RT | 69 | D. Bakhtiari | S | 31 | A. Amos | |
| T | 79 | D. Penn | CB | 23 | Q. Dunbar | RT | 75 | B. Bulaga | S | 26 | D. Savage | |
| QB | 7 | D. Haskins Jr. | S | 26 | L. Collins | QB | 12 | A. Rodgers | | | | |
| RB | 26 | A. Peterson | S | 35 | M. Nicholson | RB | 33 | A. Jones | | | | |
| | | | S | 39 | J. Reaves | | | | | | | |

SCORING DRIVES

| TEAM Packers Packers Washington Packers Washington Packers | QTR 1 1 2 3 3 4 | TIME 09:06 00:34 03:44 10:08 00:11 02:34 | SCORING PLAY A Jones 4 yd. run (M.Crosby kick) (7-50, 3:44) R.Tonyan 12 yd. pass from A.Rodgers (M.Crosby kick) (5-57, 3:06) A.Peterson 2 yd. run (kick failed, wr) (11-95, 5:46) M.Crosby 32 yd. Field Goal (10-60, 4:52) D.Hopkins 52 yd. Field Goal (12-46, 6:34) M.Crosby 33 yd. Field Goal (14-74, 7:24) | WAS 0 0 6 6 9 9 | 7 14 14 17 17 20 |
|--|-----------------------------------|--|---|-----------------------------------|---------------------------------|
| | 4 | | | 9 15 | 20 20 |

| • | | | | | | , , , , , | | | | |
|---|--------------------------------|------------------------------------|--------------------------------------|----------------------------------|-----------------------------|---|---|--|---|---|
| WASHINGTON | FOOT | BAL | L TEA | M | | GREEN I | BAY P | ACKE | ERS | |
| PASSING Dwayne Haskins Jr. TOTAL | 27 16 1 27 16 1 27 16 1 | 170 4 | /YD TD L /29 13 / 29 13 | 0 1 | 74.6 74.6 | PASSING Aaron Rodgers TOTAL | 28 18 28 18 | 195 4 | /YD TD L0 4/28 1 2 4/28 1 2 | |
| RUSHING Adrian Peterson Derrius Guice Wendell Smallwood Dwayne Haskins Jr. TOTAL | ATT 20 5 2 1 28 | YDS 76 42 4 -1 121 | 3.8 8.4 2.0 -1.0 4.3 | LG 13 23 4 -1 23 | TD 1 0 0 0 1 | RUSHING Aaron Jones Jamaal Williams Aaron Rodgers TOTAL | ATT 16 7 5 28 | YDS 134 24 16 174 | 8.4 3.4 3.2 6.2 | LG TD 42 1 7 0 13 0 42 1 |
| RECEIVING Chris Thompson Terry McLaurin Steven Sims Sr. Kelvin Harmon TOTAL | NO 7 4 4 1 16 | YDS 43 57 40 30 170 | 6.1 14.3 10.0 30.0 10.6 | LG 14 21 13 30 30 | TD 0 1 0 0 1 | RECEIVING Aaron Jones Davante Adams Jimmy Graham Allen Lazard Robert Tonyan Geronimo Allison Marcedes Lewis TOTAL | NO 6 4 3 2 1 1 1 18 | YDS 58 41 49 19 12 11 5 | 9.7 10.3 16.3 9.5 12.0 11.0 5.0 10.8 | LG TD 25 0 15 0 25 0 17 0 12t 1 11 0 5 0 25 1 |
| TOP DEFENSE Cole Holcomb Jimmy Moreland Jon Bostic | TOT SO 7 7 6 | OLO A: 6 6 3 | ST SCK 1 0.0 1 0.0 3 0.0 | YDS 0.0 0.0 0.0 | INT 0 0 0 | TOP DEFENSE Blake Martinez Adrian Amos Tyler Lancaster | TOT \$ 11 7 7 | 5 4 4 | 6 0.0 3 1.0 3 0.0 | YDS INT 0.0 0 4.0 1 0.0 0 |
| FIELD GOALS Dustin Hopkins TOTAL | | GA PE -1 -1 | 100.0 100.0 | RESU | JLTS (52) | FIELD GOALS Mason Crosby TOTAL | FGM/ | FGA P 2-2 2-2 | 100.0 100.0 | RESULTS (32, 33) |

| TEAM STATISTICS | WASHINGTON | PACKERS |
|------------------------------|------------|----------------|
| First Downs | 18 | 18 |
| 3rd-Down Eff. (Made/Att/Pct) | 4/11/36% | 5/13/38% |
| 4th-Down Eff. (Made/Att/Pct) | 0/0/0% | 2/2/100% |
| Total Net Yards | 262 | 341 |
| Total Plays | 59 | 60 |
| Yards Per Play | 4.4 | 5.7 |
| Rushes/Net Yards | 28/121 | 28/174 |
| Net Passing | 141 | 167 |
| Pass Attempts/Completions | 27/16 | 28/18 |
| Had Intercepted | 1 | 0 |
| Sacked/Yards Lost | 4/29 | 4/28 |
| Punts/Average | 6/44.0 | 4/40.3 |
| Penalties/Yards | 3/25 | 5/34 |
| Fumbles/Lost | 2/0 | 1/1 |
| Possession Time | 29:36 | 30:24 |

AME SUMMARIES



WEEK 1 New Orleans Saints 38, Green Bay Packers 3 35,242 & TIAA Bank Field & Sep 12, 2021



Green Bay Packers

| Ne | w (| Orleans | Saints | Star | ter | s |
|-------|-----|-------------|--------|---------|-----|--------------|
| OFFEN | SE | | | DEFENSE | | |
| WR | 1 | M. Callaway | | RDE | 92 | M. Davenport |
| WR | 84 | L. Humphrey | | DT | 70 | C. Ringo |
| LT | 72 | T. Armstead | | DT | 97 | M. Roach |
| LG | 75 | A. Peat | | LDE | 94 | C. Jordan |
| C | 78 | E. McCoy | | WILL | 5 | K. Alexander |
| RG | 51 | C. Ruiz | | MLB | 56 | D. Davis |
| RT | 71 | R. Ramczyk | | LCB | 23 | M. Lattimore |
| TE | 82 | A. Trautman | | FS | 43 | M. Williams |
| TE | 45 | G. Griffin | | SS | 27 | M. Jenkins |
| QB | 2 | J. Winston | | RCB | 29 | P. Adebo |
| | | | | | | |

| GI | eei | i bay Packei | 5 Starte | 13 | | |
|-------|-----|---------------------|----------|----|--------------|--|
| OFFEN | SE | | DEFENSI | | | |
| WR | 13 | A. Lazard | DE | 96 | K. Keke | |
| LT | 74 | E. Jenkins | NT | 97 | K. Clark | |
| LG | 62 | L. Patrick | DE | 94 | D. Lowry | |
| C | 71 | J. Myers | OLB | 91 | P. Smith | |
| RG | 70 | R. Newman | OLB | 52 | R. Gary | |
| RT | 77 | B. Turner | ILB | 51 | K. Barnes | |
| TE | 89 | M. Lewis | ILB | 59 | D. Campbell | |
| WR | 83 | M. Valdes-Scantling | CB | 23 | J. Alexander | |
| WR | 17 | D. Adams | CB | 20 | K. King | |
| QB | 12 | A. Rodgers | S | 31 | A. Amos | |
| RB | 33 | A. Jones | S | 26 | D. Savage | |

ers (51), Umpire: Tra Blake (33), Down Judge: Jerry Bergman (91), Line Judge: Jeff Seeman (45), Field Judge: Nathan Jones (42), Side Judge: Eugene Hall (103), Back Judge: Matt Edwards (96)

SCOPING DRIVES

| | OOOKING DIVELO | | | | | | | |
|---------|----------------|-------|--|----|----|--|--|--|
| TEAM | QTR | TIME | SCORING PLAY | GB | NO | | | |
| Saints | 1 | 11:00 | A.Rosas 44 yd. Field Goal (9-49, 4:00) | 0 | 3 | | | |
| Saints | 2 | 14:18 | A.Kamara 3 yd. pass from J.Winston (A.Rosas kick) (15-76, 7:51) | 0 | 10 | | | |
| Saints | 2 | 01:07 | J.Johnson 1 yd. pass from J.Winston (A.Rosas kick) (15-80,10:00) | 0 | 17 | | | |
| Packers | 2 | 00:00 | M.Crosby 39 yd. Field Goal (6-54, 1:07) | 3 | 17 | | | |
| Saints | 3 | 03:07 | C.Hogan 10 yd. pass from J.Winston (A.Rosas kick) (3-12, 1:26) | 3 | 24 | | | |
| Saints | 4 | 14:54 | J.Johnson 8 yd. pass from J.Winston (A.Rosas kick) (4-21, 1:41) | 3 | 31 | | | |
| Saints | 4 | 10:46 | D.Harris 55 yd. pass from J.Winston (A.Rosas kick) (4-66, 2:14) | 3 | 38 | | | |

PASSING Jameis Winston

Taysom Hill

| GREEN | DAV | DA | CKEDS |
|-------|-----|----|-------|
| UKEEN | DAI | PA | CKEKS |

| PASSING | ATT | CP | YDS | SK/YD | TD | LG | INT | RTG |
|--------------------------|-----|-----|-----|-------|------|----|-----|-------|
| Aaron Rodgers | 28 | 15 | 133 | 1/11 | 0 | 31 | 2 | 36.8 |
| Jordan Love | 7 | 5 | 68 | 1/4 | 0 | 32 | 0 | 102.1 |
| TOTAL | 35 | 20 | 201 | 2/15 | 0 | 32 | 2 | 49.8 |
| RUSHING | | ATT | YE | os | AVG | | LG | TD |
| AJ Dillon | | 4 | | 19 | 4.8 | | 6 | 0 |
| Kylin Hill | | 5 | | 14 | 2.8 | | 8 | 0 |
| Aaron Jones | | 5 | | 9 | 1.8 | | 3 | 0 |
| Randall Cobb | | 1 | | 1 | 1.0 | | - 1 | 0 |
| TOTAL | | 15 | 4 | 43 | 2.9 | | 8 | 0 |
| RECEIVING | | NO. | YD | S | AVG | | LG | TD |
| Davante Adams | | 5 | 5 | i6 | 11.2 | | 31 | 0 |
| Marquez Valdes-Scantling | | 3 | 1 | 7 | 5.7 | | 10 | 0 |
| Allen Lazard | | 2 | 1 | 6 | 8.0 | | 14 | 0 |
| Malik Taylor | | 2 | 1 | 4 | 7.0 | | 7 | 0 |
| Aaron Jones | | 2 | 1 | 3 | 6.5 | | 7 | 0 |
| Robert Tonyan | | 2 | | 8 | 4.0 | | 5 | 0 |
| Randall Cobb | | 1 | 3 | 2 | 32.0 | | 32 | 0 |
| Amari Rodgers | | 1 | 1 | 9 | 19.0 | | 19 | 0 |
| Marcedes Lewis | | 1 | 1 | 9 | 19.0 | | 19 | 0 |
| AJ Dillon | | 1 | | 7 | 7.0 | | 7 | 0 |
| TOTAL | | 20 | 20 | 11 | 10.1 | | 32 | 0 |
| | | | | | | | | |

| TOTAL | 21 1 | 5 151 | 0/0 5 | 55t 0 | 131.2 |
|------------------|------|-------|-------|--------|-------|
| RUSHING | AT | T YDS | AVG | LG | TD |
| Alvin Kamara | 2 | 0 83 | 3 4.2 | 14 | 0 |
| Tony Jones Jr. | 1 | 1 50 |) 4.5 | 9 | 0 |
| Jameis Winston | | 6 37 | 6.2 | 15 | 0 |
| Taysom Hill | | 2 1 | 0.5 | 2 | 0 |
| TOTAL | 3 | 9 171 | 4.4 | 15 | 0 |
| RECEIVING | NO | YDS | AVG | LG | TD |
| Juwan Johnson | 3 | 21 | 7.0 | 12 | 2 |
| Adam Trautman | 3 | 18 | 6.0 | 8 | 0 |
| Alvin Kamara | 3 | 8 | 2.7 | 3t | 1 |
| Deonte Harris | 2 | 72 | 36.0 | 55t | 1 |
| Marquez Callaway | 1 | 14 | 14.0 | 14 | 0 |
| Chris Hogan | 1 | 10 | 10.0 | 10t | 1 |
| Ty Montgomery II | 1 | 5 | 5.0 | 5 | 0 |
| Tony Jones Jr. | 1 | 3 | 3.0 | 3 | 0 |
| TOTAL | 15 | 151 | 10.1 | 55t | 5 |
| | | | | | |
| TOP DEFENSE | TOT | SOLO | AST S | CK YDS | S INT |
| Zack Baun | 5 | 5 | 0 (| 0.0 | n n |

NEW ORLEANS SAINTS

20 14 148

1 1 3

0/0 5 55t 0 130.8

0/0 0 3 0 79.2

| IOL DELENGE | 101 | OULU | AOI | SUK | 109 | 11/01 |
|--------------------|-----|-------|-----|------|-----|-------|
| Adrian Amos | 9 | 7 | 2 | 0.0 | 0.0 | 0 |
| Krys Barnes | 8 | 7 | 1 | 0.0 | 0.0 | 0 |
| De'Vondre Campbell | 6 | 5 | 1 | 0.0 | 0.0 | 0 |
| FIFI D GOALS | FG | M/FGA | PER | CENT | RES | ULTS |

100.0

100.0

39G

| Dellialio Davis | * | | ~ | 0.0 | 0.0 | U |
|-----------------|---|--------|------|------|------|-----|
| Albert Huggins | 3 | 2 | 1 | 0.0 | 0.0 | 0 |
| FIELD GOALS | F | GM/FGA | PERC | ENT | RESU | LTS |
| Aldrick Rosas | | 1-1 | 10 | 0.00 | | 44G |
| TOTAL | | 1-1 | 10 | 0.00 | | |

JACKSONVILLE, Fla. (AP) — Jameis Winston passed for five touchdowns and New Orleans intercepted reigning NFL MVP Aaron Rodgers twice, and the Saints kicked off the post-Drew Brees era with a 38-3 victory over the Green Bay Packers on Sunday. The game, originally scheduled for the Superdome, was moved while the New Orleans area continues to clean up wreckage left by Hurricane Ida, which struck southeast Louisiana as a Category 4 storm on Aug. 29, 16 years to the day after Hurricane Katrina devastated the same region. Winston, who led the NFL with 30 interceptions in his last season as a starter with Tampa Bay in 2019, was largely cautious and accurate in going an efficient 14 of 20 for 148 yards without an interception. New Orleans also rushed for 171 yards. Winston didn't take a sack, but did take off and run for a few key third-down conversions in the first half. The only risky throw that backfired on him - a deflected pass caught by Packers defensive back Darnell Savage in the end zone — was negated by a contested roughing-the-passer penalty called against edge rusher Z'Darius Smith. The penalty set up the second touchdown catch of the game by Juwan Johnson, who came in with four career catches and was converted from receiver to a tight end this offseason. Opening the third quarter down 17-3, the Packers squandered a chance to trim their deficit when Rodgers' wobbly pass under pressure was intercepted by rookie defensive back Paulson Adebo at the New Orleans 7 early in the third quarter. On Green Bay's next drive, Marcus Williams intercepted Rodgers' deep overthrow and returned it to the Packers 12, setting up Winston's 10vard TD to Chris Hogan.

TEAM STATISTICS DACKEDS SAINTS

| I EAW STATISTICS | PACKERS | SAINIS |
|------------------------------|----------|----------|
| First Downs | 14 | 22 |
| 3rd-Down Eff. (Made/Att/Pct) | 1/10/10% | 5/10/50% |
| 4th-Down Eff. (Made/Att/Pct) | 2/3/67% | 2/2/100% |
| Total Net Yards | 229 | 322 |
| Total Plays | 52 | 60 |
| Yards Per Play | 4.4 | 5.4 |
| Rushes/Net Yards | 15/43 | 39/171 |
| Net Passing | 186 | 151 |
| Pass Attempts/Completions | 35/20 | 21/15 |
| Had Intercepted | 2 | 0 |
| Sacked/Yards Lost | 2/15 | 0/0 |
| Punts/Average | 4/44.0 | 2/51.5 |
| Penalties/Yards | 5/33 | 6/36 |
| Fumbles/Lost | 1/1 | 0/0 |
| Possession Time | 25:24 | 34:36 |

Mason Crosby

TOTAL



WEEK 2 Green Bay Packers 35, Detroit Lions 17 77,240 🐑 Lambeau Field 🌑 Sep 20, 2021



Detroit Lions Green Bay Packers

| De | tro | it Lions Sta | arters | | | |
|-------|-----|--------------|--------|----|----------------|--|
| OFFEN | SE | | DEFENS | E | | |
| WR | 11 | K. Raymond | DE | 91 | M. Brockers | |
| WR | 87 | Q. Cephus | DE | 97 | N. Williams | |
| LT | 58 | P. Sewell | ILB | 8 | J. Collins Sr. | |
| LG | 73 | J. Jackson | ILB | 34 | A. Anzalone | |
| C | 77 | F. Ragnow | CB | 26 | I. Melifonwu | |
| RG | 72 | H. Vaitai | CB | 41 | A. Parker | |
| RT | 67 | M. Nelson | CB | 24 | A. Oruwariye | |
| TE | 80 | D. Fells | S | 25 | W. Harris | |
| TE | 88 | T. Hockenson | S | 21 | T. Walker | |
| QB | 16 | J. Goff | OLB | 90 | T. Flowers | |
| | | | | | | |

| \sim | | Day I donci | 3 Otalite | | | |
|--------|----|---------------------|-----------|-----|--------------|--|
| OFFEN | SE | | DEFENSE | | | |
| WR | 17 | D. Adams | DE | 94 | D. Lowry | |
| LT | 74 | E. Jenkins | NT | 97 | K. Clark | |
| LG | 76 | J. Runyan | DE | 96 | K. Keke | |
| C | 71 | J. Myers | OLB | 91 | P. Smith | |
| RG | 70 | R. Newman | OLB | 52 | R. Gary | |
| RT | 77 | B. Turner | ILB | 51 | K. Barnes | |
| TE | 89 | M. Lewis | ILB | 59 | D. Campbell | |
| WR | 83 | M. Valdes-Scantling | CB | 23 | J. Alexander | |
| WR | 13 | A. Lazard | CB | 20 | K. King | |
| QB | 12 | A. Rodgers | S | 31 | A. Amos | |
| DD. | 22 | A lames | c | ne. | D. Courses | |

Green Ray Packers Starters

ree: Adrian Hill (29), Umpire: Roy Ellison (81), Line Judge: David Oliver (24), Line Judge: Mark Stewart (75), Side Judge: Meari Robinson (31), Field Judge: Jim Quirk (5), Back Judge: Keith Ferguson (61), Replay mss. Renlay Assistant-Line Wollan

SCOPING DRIVES

| | | | SCORING DRIVES | | |
|---------|-----|-------|---|-----|----|
| TEAM | QTR | TIME | SCORING PLAY | DET | GB |
| Lions | 1 | 10:36 | Q.Cephus 5 yd. pass from J.Goff (A.Seibert kick) (7-75, 4:24) | 7 | 0 |
| Packers | 1 | 03:49 | A.Jones 4 yd. pass from Aa.Rodgers (M.Crosby kick) (11-75, 6:51) | 7 | 7 |
| Lions | 2 | 07:22 | T.Hockenson 8 yd. pass from J.Goff (A.Seibert kick) (9-61, 4:59) | 14 | 7 |
| Packers | 2 | 01:52 | A.Jones 1 yd. pass from Aa.Rodgers (M.Crosby kick) (10-56, 5:30) | 14 | 14 |
| Lions | 2 | 00:03 | A.Seibert 43 yd. Field Goal (7-35, 1:49) | 17 | 14 |
| Packers | 3 | 10:26 | R.Tonyan 22 yd. pass from Aa.Rodgers (M.Crosby kick) (8-87, 4:34) | 17 | 21 |
| Packers | 3 | 00:07 | A.Jones 11 yd. pass from Aa.Rodgers (M.Crosby kick) (11-75, 5:46) | 17 | 28 |
| Packers | 4 | 12:42 | A.Jones 1 yd. run (M.Crosby kick) (5-23, 2:21) | 17 | 35 |
| | | | | | |

0

PASSING

| | DETROIT | | ON | | | | | |
|-----------------|---------|----------|------------|----------|------|----|-----|------|
| | DETROIT | <u> </u> | <u>IUN</u> | <u> </u> | | | | |
| PASSING | ATT | CP | YDS | SK/YD | TD | LG | INT | RTG |
| Jared Goff | 36 | 26 | 246 | 1/10 | 2 | 46 | - 1 | 97.7 |
| TOTAL | 36 | 26 | 246 | 1/10 | 2 | 46 | - 1 | 97.7 |
| | | | | | | | | |
| RUSHING | A | TT | YD | S | AVG | | LG | TD |
| Jared Goff | | 4 | 4 | 16 | 11.5 | | 26 | 0 |
| D'Andre Swift | | 8 | 3 | 37 | 4.6 | | 12 | 0 |
| Jamaal Williams | | 7 | 2 | 25 | 3.6 | | 8 | 0 |
| ΤΠΤΑΙ | | 19 | 10 | 18 | 5.7 | | 26 | n |

| RECEIVING | NO | YDS | AVG | LG | TD |
|-------------------|-----|------|--------|-------|-------|
| T.J. Hockenson | 8 | 66 | 8.3 | 20 | - 1 |
| Quintez Cephus | 4 | 63 | 15.8 | 46 | 1 |
| D'Andre Swift | 4 | 41 | 10.3 | 16 | 0 |
| Amon-Ra St. Brown | 3 | 18 | 6.0 | 7 | 0 |
| Jamaal Williams | 3 | 12 | 4.0 | 6 | 0 |
| Kalif Raymond | 2 | 18 | 9.0 | 10 | 0 |
| Trinity Benson | 1 | 24 | 24.0 | 24 | 0 |
| Jason Cabinda | 1 | 4 | 4.0 | 4 | 0 |
| TOTAL | 26 | 246 | 9.5 | 46 | 2 |
| | | | | | |
| TOP DEFENSE | TOT | SOLO | AST SC | K YDS | S INT |
| | | | | | |

| WIII Mailis | 0 | 0 | U | 0.0 | 0.0 | U |
|-------------------|-------|-----|------|------|------|------|
| Jamie Collins Sr. | 5 | 4 | 1 | 0.0 | 0.0 | 0 |
| FIELD GOALS | FGM/I | FGA | PERO | CENT | RESU | JLTS |
| Auctin Seihert | | 1.1 | - 1 | 00.0 | | 43G |

| ODEEN DAY ME (AD) DO A |
|---|
| GREEN BAY, Wis. (AP) — RB Aaron Jones caught three of Aaron Rodgers' |
| four TD passes and rushed for a fourth score, and the Packers had a |
| |
| welcome return to normal, dominating the second half in a 35-17 win over |
| the division rival Lions on Monday night. Jones became the first Packers |
| running back to catch three touchdown passes in a game since Andy Uram |
| against the Chicago Cardinals in 1942. He had 17 carries for 67 yards and six |
| catches for 48 yards. Rodgers went 22 of 27 for 255 yards and surpassed |
| |
| John Elway for 10th all-time in passing yards with 51,633. Rodgers has |
| followed up each of the Packers' last five regular-season losses by throwing |
| four touchdown passes and no interceptions in his next game. Detroit's |
| Jared Goff completed 13 of his first 14 passes but struggled the rest of the |
| way as the Lions (0-2) blew a 17-14 halftime lead. Goff finished 26 of 36 for |
| |
| 246 yards. He connected on touchdown passes to Quintez Cephus and T.J. |
| Hockenson but also threw an interception and lost a fumble. The Packers |
| faced third-and-12 on their opening series of the second half when Rodgers |
| threw a 50-yard completion to Davante Adams, who ended the night with |
| eight catches for 121 yards. Rodgers capped that drive with a 22-yard |
| |
| touchdown pass to Robert Tonyan. Detroit's next series ended when Goff |
| threw an incompletion on fourth-and-1 from the Green Bay 25. Rodgers |
| threw an 11-yard touchdown pass to Jones to extend the Packers' lead to |
| 28-17. Green Bay's Krys Barnes recovered Goff's fumble at the Detroit 23 on |
| the Lione' next enan. Jones ecored on a 1-yard run and that was that |

| GREEN | BAY | P/ | <u> ACI</u> | <u>KER</u> | <u>s_</u> | | | |
|-------|------------|----|-------------|------------|-----------|----|-----|-------|
| | ATT | CP | YDS | SK/YD | TD | LG | INT | RTG |
| | 27 | 22 | 255 | 3/28 | 4 | 50 | 0 | 145.6 |
| | 27 | 22 | 255 | 3/28 | 4 | 50 | 0 | 145.6 |

| Aaron Rodgers | 27 | 22 | 255 | 3/28 | 4 | 50 | 0 | 145.6 |
|-----------------------|----|-----|-----|------|------|----|-----|-------|
| TOTAL | 27 | 22 | 255 | 3/28 | 4 | 50 | 0 | 145.6 |
| | | | | | | | | |
| RUSHING | | ATT | Y | DS | AVG | | LG | TD |
| Aaron Jones | | 17 | | 67 | 3.9 | | 9 | 1 |
| AJ Dillon | | 5 | | 18 | 3.6 | | 8 | 0 |
| Kylin Hill | | 2 | | 8 | 4.0 | | 5 | 0 |
| Aaron Rodgers | | 4 | | 6 | 1.5 | | 5 | 0 |
| Jordan Love | | 3 | | -3 | -1.0 | | -1 | 0 |
| TOTAL | | 31 | | 96 | 3.1 | | 9 | 1 |
| | | | | | | | | |
| RECEIVING | | NO | YE | IS | AVG | | LG | TD |
| Davante Adams | | 8 | 12 | 21 | 15.1 | | 50 | 0 |
| Aaron Jones | | 6 | 4 | 18 | 8.0 | | 13 | 3 |
| Robert Tonyan | | 3 | | 52 | 17.3 | | 22t | 1 |
| Randall Cobb | | 3 | 2 | 26 | 8.7 | | 14 | 0 |
| AJ Dillon | | 1 | | 8 | 8.0 | | 8 | 0 |
| Equanimeous St. Brown | | 1 | | 0 | 0.0 | | 0 | 0 |
| TOTAL | | 22 | 25 | 55 | 11.6 | | 50 | 4 |
| | | | | | | | | |

| TOP DEFENSE | TOT | SOLO | AST | SCK | YDS | INT |
|--------------------|-----|------|-----|-----|-----|-----|
| De'Vondre Campbell | 13 | 10 | 3 | 0.0 | 0.0 | - 1 |
| Adrian Amos | 10 | 9 | 1 | 0.0 | 0.0 | (|
| Kenny Clark | 5 | 2 | 3 | 0.0 | 0.0 | (|
| | | | | | | |

| Reility Olark | , | , | ~ | U | 0.0 | 0.0 | • |
|---------------|---|-------|----|------|-----|------|-----|
| | | | | | | | |
| FIELD GOALS | F | GM/F0 | GA | PERC | ENT | RESU | LTS |
| | | | | | | | |

| TEAM STATISTICS | LIONS P | ACKERS |
|------------------------------|---------|---------|
| First Downs | 19 | 25 |
| 3rd-Down Eff. (Made/Att/Pct) | 4/9/44% | 5/9/56% |
| 4th-Down Eff. (Made/Att/Pct) | 0/2/0% | 0/0/0% |
| Total Net Yards | 344 | 323 |
| Total Plays | 56 | 61 |
| Yards Per Play | 6.1 | 5.3 |
| Rushes/Net Yards | 19/108 | 31/96 |
| Net Passing | 236 | 227 |
| Pass Attempts/Completions | 36/26 | 27/22 |
| Had Intercepted | 1 | 0 |
| Sacked/Yards Lost | 1/10 | 3/28 |
| Punts/Average | 2/53.5 | 3/46.7 |
| Penalties/Yards | 9/78 | 5/50 |
| Fumbles/Lost | 2/1 | 0/0 |
| Poccession Time | 26:35 | 33.25 |

Alex Anzalone

TOTAL

AME SUMMARIES



Green Bay Packers

PASSING

De'Vondre Campbell

TOTAL

WEEK 3

Green Bay Packers 30, San Francisco 49ers 28 69,853 🚱 Levi's Stadium 🚱 Sep 26, 2021



YDS SK/YD TD LG INT RTG

4/26 2 39 87.2

FGM/FGA PERCENT RESULTS

San Francisco 49ers Starters

| OFFEN | SE | | DEFENSE | | | |
|-------|----|---------------|---------|----|--------------|--|
| WR | 11 | B. Aiyuk | LDE | 91 | A. Armstead | |
| WR | 19 | D. Samuel | LDT | 99 | J. Kinlaw | |
| LT | 71 | T. Williams | RDT | 93 | D. Jones | |
| LG | 75 | L. Tomlinson | RDE | 97 | N. Bosa | |
| C | 50 | A. Mack | SAM | 51 | A. Al-Shaair | |
| RG | 60 | D. Brunskill | MIKE | 54 | F. Warner | |
| RT | 69 | M. McGlinchey | WILL | 36 | M. Harris | |
| TE | 85 | G. Kittle | LCB | 26 | J. Norman | |
| RB | 28 | T. Sermon | RCB | 4 | E. Moseley | |
| QB | 10 | J. Garoppolo | FS | 1 | J. Ward | |
| FB | 44 | K Juszczyk | SS | 3 | .l Tartt | |

| GI | eei | i bay racker | 5 Starte | # S | | |
|-------|-----|---------------------|----------|-----|--------------|--|
| OFFEN | SE | | DEFENS | E | | |
| WR | 17 | D. Adams | DE | 94 | D. Lowry | |
| LT | 73 | Y. Nijman | NT | 97 | K. Clark | |
| LG | 76 | J. Runyan | DE | 96 | K. Keke | |
| C | 71 | J. Myers | OLB | 91 | P. Smith | |
| RG | 70 | R. Newman | OLB | 52 | R. Gary | |
| RT | 77 | B. Turner | ILB | 51 | K. Barnes | |
| TE | 89 | M. Lewis | ILB | 59 | D. Campbell | |
| WR | 83 | M. Valdes-Scantling | CB | 23 | J. Alexander | |
| QB | 12 | A. Rodgers | CB | 21 | E. Stokes | |
| RB | 33 | A. Jones | S | 31 | A. Amos | |
| TF | 85 | R Tonyan | S | 26 | D Savane | |

OFFICIALS: Referee: Bill Vinovich (52), Down Judge: Jerry Bergman (91), Side Judge: Don Willard (58)

SCOPING DRIVES

| TEAM | QTR | TIME | SCORING PLAY | GB | SF |
|---------|-----|-------|--|----|----|
| Packers | 1 | 10:06 | M.Crosby 54 yd. Field Goal (8-39, 4:54) | 3 | 0 |
| Packers | 1 | 03:19 | D.Adams 1 yd. pass from Aa.Rodgers (M.Crosby kick) (7-80, 4:06) | 10 | 0 |
| Packers | 2 | 01:02 | A.Jones 3 yd. run (M.Crosby kick) (9-87, 3:46) | 17 | 0 |
| 49ers | 2 | 00:00 | T.Lance 1 yd. run (R.Gould kick) (8-32, 1:02) | 17 | 7 |
| 49ers | 3 | 07:41 | B.Aiyuk 8 yd. pass from J.Garoppolo (R.Gould kick) (13-83, 7:19) | 17 | 14 |
| Packers | 4 | 13:27 | M.Valdes-Scantling 12 yd. pass from Aa.Rodgers (M.Crosby kick) (10-86, 5:57) | 24 | 14 |
| 49ers | 4 | 07:48 | T.Sermon 1 yd. run (R.Gould kick) (9-81, 5:39) | 24 | 21 |
| Packers | 4 | 02:39 | M.Crosby 38 yd. Field Goal (5-18, 2:19) | 27 | 21 |
| 49ers | 4 | 00:37 | K.Juszczyk 12 yd. pass from J.Garoppolo (R.Gould kick) (8-75, 2:02) | 27 | 28 |
| Packers | 4 | 00:00 | M.Crosby 51 vd. Field Goal (6-42, 0:37) | 30 | 28 |

PASSING

Jimmy Garoppolo

FIELD GOALS

GREEN BAY PACKERS

| Maioli nouyers | 00 20 | 201 | 1/0 2 | 4/ 0 | 110.0 |
|----------------|-------|-----|-------|------|-------|
| TOTAL | 33 23 | 261 | 1/8 2 | 47 0 | 113.3 |
| | | | | | |
| RUSHING | ATT | YDS | AVG | LG | TD |
| Aaron Jones | 19 | 82 | 4.3 | 12 | 1 |
| AJ Dillon | 6 | 18 | 3.0 | 6 | 0 |
| TOTAL | 25 | 100 | 4.0 | 12 | 1 |
| | | | | | |

ATT CP YDS SK/YD TD LG INT RTG

0.0

| TUTAL | 40 2 | 0 201 | 4/20 2 | 99 I | 01.2 |
|-----------------|------|-------|--------|------|------|
| | | | | | |
| RUSHING | ATT | YDS | AVG | LG | TD |
| Trey Sermon | 10 | 31 | 3.1 | 16 | - 1 |
| Kyle Juszczyk | 5 | 14 | 2.8 | 5 | 0 |
| George Kittle | 1 | 9 | 9.0 | 9 | 0 |
| Brandon Aiyuk | 1 | 8 | 8.0 | 8 | 0 |
| Jimmy Garoppolo | 1 | 4 | 4.0 | 4 | 0 |
| Trey Lance | 1 | - 1 | 1.0 | 1t | 1 |
| Deebo Samuel | 2 | 0 | 0.0 | 0 | 0 |
| TOTAL | 21 | 67 | 3.2 | 16 | 2 |
| | | | | | |

SAN FRANCISCO 49ERS

40 25 257

| RECEIVING | NO | YDS | AVG | LG | TE |
|--------------------------|-----|------|-------|--------|-------|
| Davante Adams | 12 | 132 | 11.0 | 25 | 1 |
| Marquez Valdes-Scantling | 3 | 59 | 19.7 | 47 | 1 |
| Aaron Jones | 2 | 14 | 7.0 | 11 | (|
| AJ Dillon | 2 | 8 | 4.0 | 6 | (|
| Allen Lazard | 1 | 42 | 42.0 | 42 | (|
| Robert Tonyan | 1 | 6 | 6.0 | 6 | (|
| Josiah Deguara | 1 | 4 | 4.0 | 4 | (|
| Aaron Rodgers | 1 | -4 | -4.0 | -4 | (|
| TOTAL | 23 | 261 | 11.3 | 47 | 2 |
| | | | | | |
| TOP DEFENSE | TOT | SOLO | AST S | CK YDS | S INT |

| RECEIVING | NO | YDS | AVG | LG | TD |
|---------------|----|-----|------|-----|----|
| George Kittle | 7 | 92 | 13.1 | 39 | 0 |
| Deebo Samuel | 5 | 52 | 10.4 | 19 | 0 |
| Brandon Aiyuk | 4 | 37 | 9.3 | 16 | 1 |
| Kyle Juszczyk | 4 | 37 | 9.3 | 12t | 1 |
| Mohamed Sanu | 3 | 36 | 12.0 | 16 | 0 |
| Trey Sermon | 2 | 3 | 1.5 | 3 | 0 |
| TOTAL | 25 | 257 | 10.3 | 39 | 2 |
| | | | | | |

| Darrier Javaye | U | U | 0 1 | 0.0 | 0.0 | |
|----------------|---------|---|---------|------|------|------|
| Adrian Amos | 5 | 5 | 0 | 0.0 | 0.0 | C |
| FIELD GOALS | FGM/FGA | | PERCENT | | RESU | JLTS |
| Maeon Croeby | 3-3 | | 100.0 | 5/IG | 386 | 516 |

3-3

100.0

| TOP DEFENSE | TOT | SOLO | AST | SCK | YDS | INT |
|------------------|-----|------|-----|-----|-----|-----|
| Azeez Al-Shaair | 10 | 5 | 5 | 0.0 | 0.0 | 0 |
| Fred Warner | 9 | 5 | 4 | 0.0 | 0.0 | 0 |
| Emmanuel Moseley | 6 | 5 | 1 | 0.0 | 0.0 | 0 |

No Field Goals

SANTA CLARA, Calif. (AP) - With only seconds to play and no timeouts, Aaron Rodgers had no doubt where he'd look to drive the Green Bay Packers to a game-winning kick. Rodgers completed two deep passes to Davante Adams on a last-minute drive, setting up Mason Crosby's 51-yard field goal on the final play of the game that gave the Packers a 30-28 victory over the San Francisco 49ers on Sunday night. Rodgers did it twice on passes of 25 and 17 yards to Adams after the Packers took over at their 25 with 37 seconds left and no timeouts following Jimmy Garoppolo's 12-yard TD pass to Kyle Juszczyk. Adams came back after taking a hard hit from Jimmie Ward that looked like it could knock him out of the game and finished with 12 catches for 132 yards. All that was left was for Crosby to make the kick and the Packers (2-1) to celebrate a win that came after they blew a 17-point lead. The comeback spoiled the first game for the 49ers (2-1) with fans since beating Green Bay in the 2019 NFC title game. San Francisco had rallied from 17 points down to take the lead before getting crushed by Rodgers. Rodgers threw for 261 yards and two touchdowns to lead the Packers to back-to-back wins after a season-opening 38-3 loss to New Orleans. Rodgers had six TD passes and no interceptions in wins over San Francisco (2-1) and Detroit.

TEAM STATISTICS PACKERS

| I LAM STATISTICS | FAUILLIA | TOLICO |
|------------------------------|----------|----------|
| First Downs | 21 | 26 |
| 3rd-Down Eff. (Made/Att/Pct) | 5/11/45% | 7/11/64% |
| 4th-Down Eff. (Made/Att/Pct) | 0/1/0% | 0/0/0% |
| Total Net Yards | 353 | 298 |
| Total Plays | 59 | 65 |
| Yards Per Play | 6.0 | 4.6 |
| Rushes/Net Yards | 25/100 | 21/67 |
| Net Passing | 253 | 231 |
| Pass Attempts/Completions | 33/23 | 40/25 |
| Had Intercepted | 0 | 1 |
| Sacked/Yards Lost | 1/8 | 4/26 |
| Punts/Average | 3/54.7 | 4/53.3 |
| Penalties/Yards | 7/87 | 4/86 |
| Fumbles/Lost | 1/0 | 2/1 |
| Possession Time | 30:08 | 29:52 |
| | | |

GAME SUMMARIES



WEEK 4

Green Bay Packers 27, Pittsburgh Steelers 17 78,281 🖨 Lambeau Field 🖨 Oct 3, 2021



Pittsburgh Steelers Green Bay Packers

PASSING Ben Roethlisberger

Joe Schobert Minkah Fitzpatrick

| OFFEN | SE | | DEFENSE | | | |
|-------|----|-------------------|---------|----|----------------|--|
| WR | 19 | J. Smith-Schuster | DT | 97 | C. Heyward | |
| LT | 65 | D. Moore Jr. | NT | 96 | I. Buggs | |
| LG | 69 | K. Dotson | DL | 95 | C. Wormley | |
| C | 53 | K. Green | LOLB | 90 | T. Watt | |
| RG | 51 | T. Turner | LILB | 55 | D. Bush | |
| RT | 71 | J. Haeg | RILB | 93 | J. Schobert | |
| TE | 88 | P. Freiermuth | ROLB | 56 | A. Highsmith | |
| RB | 22 | N. Harris | LCB | 23 | J. Haden | |
| QB | 7 | B. Roethlisberger | FS | 39 | M. Fitzpatrick | |
| WR | 18 | D. Johnson | SS | 34 | T. Edmunds | |
| TE | 85 | E. Ebron | RCB | 20 | C. Sutton | |
| | | | | | | |

Pittsburgh Steelers Starters

| Gre | en | Bay Packers | Start | ers | |
|---------|----|-------------|---------|-----|--------------|
| OFFENSE | | | DEFENSE | | |
| WR | 17 | D. Adams | DE | 94 | D. Lowry |
| LT | 73 | Y. Nijman | NT | 97 | K. Clark |
| LG | 76 | J. Runyan | DE | 96 | K. Keke |
| C | 71 | J. Myers | OLB | 91 | P. Smith |
| RG | 70 | R. Newman | OLB | 52 | R. Gary |
| RT | 77 | B. Turner | ILB | 59 | D. Campbell |
| TE | 89 | M. Lewis | CB | 23 | J. Alexander |
| WR | 13 | A. Lazard | CB | 21 | E. Stokes |
| QB | 12 | A. Rodgers | S | 31 | A. Amos |
| RB | 33 | A. Jones | S | 26 | D. Savage |
| TE | 85 | R. Tonyan | CB | 39 | C. Sullivan |

OFFICIALS: Referee: Scott Novak (1), Umpire: Ramon George (128), Bown Judge: Derick Bowers (74), Line Judge: Walt Coleman IV (65), Field Judge: Mike Weatherford (116), Side Judge: David Meslow (118), Back Judge: Terrence

SCOPING DRIVES

| | SCOKING DRIVES | | | | |
|----------|----------------|-------|---|-----|----|
| TEAM | QTR | TIME | SCORING PLAY | PIT | GB |
| Steelers | 1 | 10:04 | D.Johnson 45 yd. pass from B.Roethlisberger (C.Boswell kick) (8-75, 4:56) | 7 | 0 |
| Packers | 2 | 13:22 | Aa.Rodgers 4 yd. run (M.Crosby kick) (13-64, 4:51) | 7 | 7 |
| Packers | 2 | 10:55 | R.Cobb 23 yd. pass from Aa.Rodgers (M.Crosby kick) (4-23, 1:33) | 7 | 14 |
| Steelers | 2 | 05:41 | C.Boswell 52 yd. Field Goal (10-41, 5:14) | 10 | 14 |
| Packers | 2 | 00:05 | M.Crosby 26 yd. Field Goal (13-76, 5:36) | 10 | 17 |
| Packers | 3 | 09:31 | M.Crosby 29 yd. Field Goal (12-64, 5:29) | 10 | 20 |
| Packers | 3 | 04:46 | R.Cobb 1 yd. pass from Aa.Rodgers (M.Crosby kick) (4-40, 2:15) | 10 | 27 |
| Steelers | 4 | 04:04 | N.Harris 1 yd. run (C.Boswell kick) (8-65, 2:53) | 17 | 27 |
| | | | | | |

PASSING

FIELD GOALS

Mason Crosby TOTAL

| <u>PITTSBUR</u> | <u>GH</u> | S. | TEE | ELER | <u> 28</u> | | | |
|-----------------|-----------|----|-----|-------|------------|-----|-----|------|
| | ATT | CP | YDS | SK/YD | TD | LG | INT | RTG |
| er | 40 | 26 | 232 | 2/12 | - 1 | 45t | - 1 | 78.3 |

| TOTAL | 40 2 | 6 232 | 2/12 1 | 45t | 1 78.3 |
|---------------------|------|-------|--------|--------|--------|
| | | | | | |
| RUSHING | ATT | YDS | AVG | LG | TD |
| Najee Harris | 15 | 62 | 4.1 | 11 | 1 |
| Benny Snell Jr. | 1 | 0 | 0.0 | 0 | 0 |
| TOTAL | 16 | 62 | 3.9 | 11 | 1 |
| | | | | | |
| RECEIVING | NO | YDS | AVG | LG | TD |
| Diontae Johnson | 9 | 92 | 10.2 | 45t | 1 |
| Najee Harris | 6 | 29 | 4.8 | 9 | 0 |
| James Washington | 4 | 69 | 17.3 | 30 | 0 |
| JuJu Smith-Schuster | 2 | - 11 | 5.5 | 9 | 0 |
| Eric Ebron | 2 | 8 | 4.0 | 4 | 0 |
| Pat Freiermuth | 1 | - 11 | 11.0 | 11 | 0 |
| Zach Gentry | 1 | 10 | 10.0 | 10 | 0 |
| Ray-Ray McCloud | 1 | 2 | 2.0 | 2 | 0 |
| TOTAL | 26 | 232 | 8.9 | 45t | 1 |
| TOP DEFENSE | TOT | SOLO | AST SC | K YDS | INT |
| Cameron Heyward | 8 | 5 | 3 0 | .0 0.0 | 0 (|
| | | | | | |

| FIELD GOALS | FGM/FGA | PERCENT | RESULTS |
|---------------|---------|---------|---------|
| Chris Boswell | 1-1 | 100.0 | 52G |
| TOTAL | 1-1 | 100.0 | |

0.0 0.0 0

0.0 0.0

GREEN BAY PACKERS ATT CP YDS SK/YD TD LG INT RTG

| i Addilled | 711 | O1 | 100 | OIQ I D | 10 | Lu | | IIIU |
|--------------------|-----|-----|------|---------|------|----|-----|------|
| Aaron Rodgers | 36 | 20 | 248 | 3/12 | 2 | 28 | 0 | 95.6 |
| TOTAL | 36 | 20 | 248 | 3/12 | 2 | 28 | 0 | 95.6 |
| | | | | | | | | |
| RUSHING | 1 | ATT | YD | S | AVG | | LG | TD |
| AJ Dillon | | 15 | 8 | 1 | 5.4 | | 25 | 0 |
| Aaron Jones | | 15 | 4 | 8 | 3.2 | | 15 | 0 |
| Aaron Rodgers | | 3 | | 2 | 0.7 | | 4t | 1 |
| TOTAL | | 33 | 13 | 1 | 4.0 | | 25 | 1 |
| | | | | | | | | |
| RECEIVING | - 1 | ON | YD: | S | AVG | | LG | TD |
| Davante Adams | | 6 | 6 | 4 | 10.7 | | 21 | 0 |
| Randall Cobb | | 5 | 6 | 9 | 13.8 | | 25 | 2 |
| Aaron Jones | | 3 | 5 | 1 | 17.0 | | 26 | 0 |
| Allen Lazard | | 2 | 3 | 3 | 16.5 | | 28 | 0 |
| Robert Tonyan | | 2 | | В | 4.0 | | 6 | 0 |
| AJ Dillon | | 1 | - 1 | 6 | 16.0 | | 16 | 0 |
| Marcedes Lewis | | 1 | | 7 | 7.0 | | 7 | 0 |
| TOTAL | | 20 | 24 | В | 12.4 | | 28 | 2 |
| | | | | | | | | |
| | | | | | | | | |
| TOP DEFENSE | TO | T | SOLO | AST | SC | | YDS | INT |
| De'Vondre Campbell | | 9 | 5 | 4 | 0. | | 0.0 | 0 |
| Eric Stokes | | 8 | 8 | 0 | 0. | | 0.0 | 1 |
| Oren Burks | | 6 | 3 | 3 | 0. | 0 | 0.0 | 0 |
| | | | | | | | | |

FGM/FGA

PERCENT

100.0

RESULTS

26G, 29G

| TEAM STATISTICS | STEELERS I | PACKERS |
|------------------------------|------------|----------|
| First Downs | 17 | 23 |
| 3rd-Down Eff. (Made/Att/Pct) | 4/11/36% | 9/15/60% |
| 4th-Down Eff. (Made/Att/Pct) | 0/2/0% | 0/1/0% |
| Total Net Yards | 282 | 367 |
| Total Plays | 58 | 72 |
| Yards Per Play | 4.9 | 5.1 |
| Rushes/Net Yards | 16/62 | 33/131 |
| Net Passing | 220 | 236 |
| Pass Attempts/Completions | 40/26 | 36/20 |
| Had Intercepted | 1 | 0 |
| Sacked/Yards Lost | 2/12 | 3/12 |
| Punts/Average | 3/34.0 | 3/46.0 |
| Penalties/Yards | 5/34 | 3/25 |
| Fumbles/Lost | 1/1 | 1/1 |
| Possession Time | 25:19 | 34:41 |

GAME SUMMARIES



WEEK 5

Green Bay Packers 25, Cincinnati Bengals 22 (OT) 64,195 1 Paul Brown Stadium 1 Oct 10, 2021



Green Bay Packers

QB

| Cir | 1cir | ınati B | engals | Sta | rte | 'S | |
|--------|------|-------------|--------|--------|-----|----------------|--|
| OFFENS | SE . | | | DEFENS | E | | |
| WR | 1 | J. Chase | | LDE | 94 | S. Hubbard | |
| WR | 83 | T. Boyd | | DT | 65 | L. Ogunjobi | |
| WR | 85 | T. Higgins | | DT | 68 | J. Tupou | |
| LT | 73 | J. Williams | | NT | 98 | D. Reader | |
| LG | 67 | Q. Spain | | RDE | 91 | T. Hendrickson | |
| | | | | | | | |

T. Waynes

J. Bates III

| Gre | en | Day Packers | Start | ers | |
|---------|------|-------------|---------|-----|-------------|
| OFFENSE | | | DEFENSE | | |
| WR | 17 | D. Adams | DE | 94 | D. Lowry |
| LT | 73 | Y. Nijman | NT | 97 | K. Clark |
| LG | 76 | J. Runyan | OLB | 91 | P. Smith |
| C | 62 | L. Patrick | OLB | 52 | R. Gary |
| RG | 70 | R. Newman | ILB | 42 | O. Burks |
| RT | 77 | B. Turner | ILB | 59 | D. Campbell |
| TE | 89 | M. Lewis | CB | 21 | E. Stokes |
| WR | 13 | A. Lazard | CB | 20 | K. King |
| QB | 12 | A. Rodgers | S | 31 | A. Amos |
| RB | 33 | A. Jones | S | 26 | D. Savage |
| TE | O.C. | D. Tanana | CD | 20 | C Cullinan |

lek (115), Down Judge: Patrick Holt (106), Line Judge: Mark Perlman (9), Field Judge: Joe Blubaugh (57), Side Judge: Jimmy Buchanan (86), Back Judge: Jim

SCOPING DRIVES

| | | | SCORING DRIVES | | |
|---------|-----|-------|--|----|-----|
| TEAM | QTR | TIME | SCORING PLAY | GB | CIN |
| Bengals | 1 | 01:15 | S.Perine 4 yd. pass from J.Burrow (E.McPherson kick) (10-51, 4:58) | 0 | 7 |
| Packers | 2 | 11:49 | A.Dillon 12 yd. pass from Aa.Rodgers (kick failed, hlu) (7-75, 4:26) | 6 | 7 |
| Packers | 2 | 07:24 | M.Crosby 44 yd. Field Goal (6-36, 2:20) | 9 | 7 |
| Packers | 2 | 01:07 | D.Adams 5 yd. pass from Aa.Rodgers (M.Crosby kick) (9-81, 4:48) | 16 | 7 |
| Bengals | 2 | 00:36 | J.Chase 70 yd. pass from J.Burrow (E.McPherson kick) (2-75, 0:31) | 16 | 14 |
| Packers | 3 | 05:45 | M.Crosby 44 yd. Field Goal (12-56, 7:38) | 19 | 14 |
| Packers | 4 | 11:20 | M.Crosby 22 yd. Field Goal (7-81, 3:48) | 22 | 14 |
| Bengals | 4 | 03:27 | J.Mixon 8 yd. run (J.Burrow-T.Higgins pass) (13-75, 7:53) | 22 | 22 |
| Packers | OT | 01:55 | M.Crosby 49 yd. Field Goal (6-29, 2:19) | 25 | 22 |

DASSING

Joe Burrow

TOTAL

TOTAL

TOP DEFENSE

| | GREEN | BAY | P | ACK | 13: | 85 | | | |
|------------------|-------|-------|-----|--------------|-------|------|------|------|-------|
| PASSING | - | ATT | CP | YDS | SK/YD | TD | LG | INT | RTG |
| Aaron Rodgers | | 39 | 27 | 344 | 2/11 | 2 | 59 | - 1 | 102.9 |
| TOTAL | | 39 | 27 | 344 | 2/11 | 2 | 59 | 1 | 102.9 |
| | | | | | | | | | |
| RUSHING | | | ATT | YD | S | AVG | | LG | TD |
| Aaron Jones | | | 14 | 10 | 3 | 7.4 | | 57 | 0 |
| AJ Dillon | | | 8 | 3 | 0 | 3.8 | | 17 | 0 |
| TOTAL | | | 22 | 13 | 3 | 6.0 | | 57 | 0 |
| | | | | | | | | | |
| RECEIVING | | | NO | YDS | 3 | AVG | | LG | TD |
| Davante Adams | | | 11 | 20 | 3 | 18.7 | | 59 | 1 |
| AJ Dillon | | | 4 | 49 | 9 | 12.3 | | 24 | - 1 |
| Aaron Jones | | | 4 | | ŝ | 1.5 | | 5 | 0 |
| Marcedes Lewis | | | 2 | 34 | 4 | 17.0 | | 20 | 0 |
| Randall Cobb | | | 2 | 30 |) | 15.0 | | 15 | 0 |
| Allen Lazard | | | 2 | | 3 | 3.0 | | 7 | 0 |
| Robert Tonyan | | | 1 | | 3 | 8.0 | | 8 | 0 |
| Kylin Hill | | | 1 | | 5 | 5.0 | | 5 | 0 |
| TOTAL | | | 27 | 34 | 1 | 12.7 | | 59 | 2 |
| | | | | | | | | | |
| TOP DEFENSE | | T0 | T | SOLO | AST | | K | YDS | INT |
| Adrian Amos | | | 9 | 6 | 3 | | | 0.0 | - 1 |
| De'Vondre Campbe | II | | 9 | 5 | 4 | 0 | .0 | 0.0 | - 1 |
| Darnell Savage | | | 6 | 5 | 1 | 0 | .0 | 0.0 | 0 |
| FIELD GOALS | | FORM | -04 | PERCEN | - | | | DE | SULTS |
| | | rul/l | | PERCEN 57 | | 440 | 440 | | |
| Mason Crosby | | | 4-7 | 5/. | 1 | 44G, | 446, | 226, | 36WL, |

ODEEN DAY DAGKEDS

| 101712 | 00 20 | 201 | 0, | ,,, | 00.0 |
|---------------|-------|-----|------|-----|------|
| | | | | | |
| RUSHING | ATT | YDS | AVG | LG | TD |
| Samaje Perine | 11 | 59 | 5.4 | 11 | 0 |
| Joe Mixon | 10 | 33 | 3.3 | 10 | 1 |
| Joe Burrow | 3 | 11 | 3.7 | 9 | 0 |
| TOTAL | 24 | 103 | 4.3 | 11 | 1 |
| | | | | | |
| RECEIVING | NO | YDS | AVG | LG | TD |
| Ja'Marr Chase | 6 | 159 | 26.5 | 70t | - 1 |
| Tee Higgins | 5 | 32 | 6.4 | 10 | 0 |
| Samaje Perine | 4 | 24 | 6.0 | 10 | 1 |
| Tyler Boyd | 4 | 24 | 6.0 | 9 | 0 |
| C.J. Uzomah | 2 | 16 | 8.0 | 9 | 0 |
| Chris Evans | 2 | 15 | 7.5 | 8 | 0 |
| Drew Sample | 2 | 9 | 4.5 | 6 | 0 |
| Joe Mixon | 1 | 2 | 2.0 | 2 | 0 |

CINCINNATI BENGALS

38

26 281

ATT CP YDS SK/YD TD LG INT RTG

10.8 701

YDS

85.5

3/17 2 70t

| De'Vondre Campbell | 9 | 5 | 4 | 0.0 | 0.0 | - 1 |
|--------------------|------------|-------|----|-----|-----------------------|------|
| Darnell Savage | 6 | 5 | -1 | 0.0 | 0.0 | 0 |
| | | | | | | |
| FIELD GOALS | FGM/FGA PE | RCENT | | | RESI | JLTS |
| Mason Crosby | 4-7 | 57.1 | 4 | | , 22G, 3I L, 40WL, | |
| TOTAL | 4-7 | 57.1 | | | | |

| JESSIE DAIES III | 3 | 0 | | 0.0 | 0.0 | U |
|------------------|-------|-----|-------|-----|----------|-----|
| Vonn Bell | 9 | 8 | 1 | 0.0 | 0.0 | 0 |
| Chidobe Awuzie | 6 | 5 | 1 | 0.0 | 0.0 | 1 |
| FIELD GOALS | FGM/F | GA | PERCE | NT | RESU | LTS |
| Evan McPherson | 0 | 1-2 | (| 0.0 | 57RU, 49 | 3WL |

TOT

CINCINNATI (AP) — Green Bay Packers kicker Mason Crosby fell into a nightmarish Sunday as the afternoon grew late and a stiff wind kept the flag billowing right to left in Paul Brown Stadium. The historically reliable kicker missed three straight potential winning field-goal attempts before hitting a 49-yarder in overtime to lift Green Bay (4-1) to a wild 25-22 win over the Bengals. Crosby had a chance to hit a potentially decisive kick with 2:12 left, and again with 3 seconds remaining in regulation. Both went wide left. He got another chance to win it in overtime, but again he missed left. Cincinnati had tied the score late in the fourth period. Joe Mixon bounced right for an 8-yard touchdown run, and Joe Burrow hit Tee Higgins in the back of the end zone for the 2-point conversion with 3:27 left. Crosby was set up for a 36-yard shot with 2:12 left. After that miss, the Bengals drove to the Packers 47, but McPherson's attempt bounced off the right upright with 26 seconds left. Then it was Crosby's turn to miss again, a 51-yard attempt. Aaron Rodgers threw two touchdown passes to move into fifth place on the all-time list. Davante Adams had 11 catches for a career-high 206 yards. Rodgers threw a 12-yard TD pass to AJ Dillon in the first quarter to tie for fifth place all-time with Philip Rivers. His 5-yard scoring toss to Adams in the second quarter put him ahead of Rivers. He finished 27 for 39 for 344 yards and an interception as the Packers won their fourth straight since losing the opener to New Orleans.

TEAM STATISTICS DACKEDS DENGALS

| I EAIVI STATISTICS | PACKERS D | DENGALS |
|------------------------------|-----------|----------|
| First Downs | 21 | 18 |
| 3rd-Down Eff. (Made/Att/Pct) | 4/11/36% | 5/14/36% |
| 4th-Down Eff. (Made/Att/Pct) | 0/0/0% | 2/2/100% |
| Total Net Yards | 466 | 367 |
| Total Plays | 63 | 65 |
| Yards Per Play | 7.4 | 5.6 |
| Rushes/Net Yards | 22/133 | 24/103 |
| Net Passing | 333 | 264 |
| Pass Attempts/Completions | 39/27 | 38/26 |
| Had Intercepted | 1 | 2 |
| Sacked/Yards Lost | 2/11 | 3/17 |
| Punts/Average | 2/33.5 | 5/38.8 |
| Penalties/Yards | 2/10 | 2/21 |
| Fumbles/Lost | 0/0 | 0/0 |
| Possession Time | 33:59 | 34:06 |

GAME SUMMARIES



WEEK 6

Green Bay Packers 24, Chicago Bears 14 62,332 C Soldier Field C Oct 17, 2021



Chicago Bears

Green Bay Packers

| Ch | nica | go Bears | Starters | | | |
|-------|------|----------------|----------|----|---------------|--|
| OFFEN | SE | | DEFENS | E | | |
| WR | 11 | D. Mooney | DE | 98 | B. Nichols | |
| WR | 12 | A. Robinson II | NT | 90 | A. Blackson | |
| LT | 71 | J. Peters | DT | 96 | A. Hicks | |
| LG | 65 | C. Whitehair | OLB | 52 | K. Mack | |
| C | 67 | S. Mustipher | ILB | 44 | A. Ogletree | |
| RG | 68 | J. Daniels | ILB | 58 | R. Smith | |
| RT | 70 | E. Wilkinson | OLB | 94 | R. Quinn | |
| TE | 85 | C. Kmet | CB | 22 | K. Vildor | |
| TE | 18 | J. James | S | 4 | E. Jackson | |
| QB | 1 | J. Fields | S | 38 | T. Gipson Sr. | |
| RB | 24 | K Herhert | CB | 33 | .l .lohnson | |

| Gre | en | Bay Packers | Start | ers | |
|---------|----|--------------------|---------|-----|-------------|
| OFFENSE | | | DEFENSE | | |
| WR | 17 | D. Adams | DE | 94 | D. Lowry |
| LT | 74 | E. Jenkins | NT | 97 | K. Clark |
| LG | 76 | J. Runyan | DE | 96 | K. Keke |
| C | 71 | J. Myers | OLB | 91 | P. Smith |
| RG | 70 | R. Newman | OLB | 52 | R. Gary |
| RT | 77 | B. Turner | ILB | 51 | K. Barnes |
| TE | 89 | M. Lewis | ILB | 59 | D. Campbell |
| WR | 13 | A. Lazard | CB | 21 | E. Stokes |
| QB | 12 | A. Rodgers | CB | 24 | I. Yiadom |
| | | | | | |

ellii (124), Down Judge: Kent Payne (79), Line Judge: Thomas Eaton (87), Field Judge: Aaron Santi (50), Field Judge: Dominique Pender (114), Back Judge: Greg Steed

SCOPING DRIVES

| | | | SCOKING DKIVES | | |
|---------|-----|-------|---|----|-----|
| TEAM | QTR | TIME | SCORING PLAY | GB | CHI |
| Bears | 1 | 06:45 | K.Herbert 1 yd. run (C.Santos kick) (8-80, 4:24) | 0 | 7 |
| Packers | 2 | 09:59 | A.Lazard 1 yd. pass from Aa.Rodgers (M.Crosby kick) (12-80, 6:14) | 7 | 7 |
| Packers | 2 | 04:09 | M.Crosby 39 yd. Field Goal (7-38, 3:54) | 10 | 7 |
| Packers | 3 | 06:00 | A.Jones 12 yd. pass from Aa.Rodgers (M.Crosby kick) (10-90, 6:54) | 17 | 7 |
| Bears | 4 | 08:44 | D.Mooney 5 yd. pass from J.Fields (C.Santos kick) (10-80, 6:16) | 17 | 14 |
| Packers | 4 | 04:30 | Aa.Rodgers 6 yd. run (M.Crosby kick) (7-75, 4:14) | 24 | 14 |

| PASSING | ATT | CP | YDS | SK/YD | TD | LG | INT | RTG |
|--------------------|-----|-----|------|-------|------|-----|------|-------|
| Aaron Rodgers | 23 | 17 | 195 | 3/26 | 2 | 41 | 0 | 128.0 |
| TOTAL | 23 | 17 | 195 | 3/26 | 2 | 41 | 0 | 128.0 |
| | | | | | | | | |
| RUSHING | A | TT | | os | AVG | | LG | TD |
| Aaron Jones | | 13 | | 76 | 5.8 | | 28 | 0 |
| AJ Dillon | | 11 | | 59 | 5.4 | | 36 | 0 |
| Aaron Rodgers | | 7 | | 19 | 2.7 | | 16 | 1 |
| TOTAL | | 31 | - 1 | 54 | 5.0 | | 36 | 1 |
| RECEIVING | | 10 | YD | ç | AVG | | LG | TD |
| Davante Adams | • | 4 | | | 22.3 | | 41 | |
| Aaron Jones | | 4 | | 4 | 8.5 | | 12t | 1 |
| Allen I azard | | 3 | 2 | 7 | 9.0 | | 13 | 1 |
| Marcedes Lewis | | 2 | 1 | 7 | 8.5 | | 9 | 0 |
| Robert Tonyan | | 2 | 1 | 0 | 5.0 | | 6 | 0 |
| Amari Rodgers | | 1 | 1 | 4 | 14.0 | | 14 | 0 |
| Josiah Deguara | | 1 | | 4 | 4.0 | | 4 | 0 |
| TOTAL | | 17 | 19 | 5 | 11.5 | | 41 | 2 |
| TOP DEFENSE | TO: | | SOLO | AST | SC | · V | YDS | INT |
| De'Vondre Campbell | 10 | | 4 | A 2 1 | | .0 | 0.0 | |
| Dean Lowry | | | 4 | 1 | | .0 | 10.0 | |
| Rasul Douglas | | | 5 | 0 | | .0 | 0.0 | |
| nasui Dougias | , | , | J | U | 0 | | 0.0 | U |
| FIELD GOALS | ı | GM, | /FGA | PEI | RCEN | Т | RE | SULTS |
| Mason Crosby | | | 1-1 | | 100. | 0 | | 39G |
| TOTAL | | | 1-1 | | 100. | 0 | | |
| | | | | | | | | |

GREEN BAY PACKERS

| | CHICAGO | В | EAR | lS_ | | | | |
|--------------------|---------|------|------|-------|------|----|-----|-------|
| PASSING | ATT | CP | YDS | SK/YD | TD | LG | INT | RTG |
| Justin Fields | 27 | 16 | 174 | 4/37 | - 1 | 21 | - 1 | 75.2 |
| TOTAL | 27 | 16 | 174 | 4/37 | 1 | 21 | 1 | 75.2 |
| | | | | | | | | |
| RUSHING | Į. | ١T٢ | YD | S | AVG | | LG | TD |
| Khalil Herbert | | 19 | 9 | 7 | 5.1 | | 25 | 1 |
| Justin Fields | | 6 | 4 | 3 | 7.2 | | 16 | 0 |
| Cole Kmet | | 1 | | 0 | 0.0 | | 0 | 0 |
| TOTAL | | 26 | 14 | 0 | 5.4 | | 25 | 1 |
| | | | | | | | | |
| RECEIVING | 1 | 10 | YDS | 3 | AVG | | LG | TD |
| Darnell Mooney | | 5 | 45 | 5 | 9.0 | | 15 | - 1 |
| Allen Robinson II | | 4 | 53 | 3 | 13.3 | | 20 | 0 |
| Cole Kmet | | 4 | 49 | 9 | 12.3 | | 21 | 0 |
| Khalil Herbert | | 2 | 15 | 5 | 7.5 | | 8 | 0 |
| Marquise Goodwin | | 1 | 12 | 2 | 12.0 | | 12 | 0 |
| TOTAL | | 16 | 174 | 1 . | 10.9 | | 21 | 1 |
| | | | | | | | | |
| TOP DEFENSE | TO' | T | SOLO | AST | SC | K | YDS | INT |
| Roquan Smith | 1: | | 6 | 6 | 0. | 0 | 0.0 | 0 |
| Eddie Jackson | | В | 6 | 2 | 0. | 0 | 0.0 | 0 |
| Tashaun Gipson Sr. | | 5 | 4 | 1 | 0. | 0 | 0.0 | 0 |
| FIELD GOALS | 1 | FGM, | /FGA | PEF | CENT | Ī | RES | SULTS |

passes for 34, helping the Packers remain unbeaten since a season-opening 38-3 loss to New Orleans in Jacksonville. Mason Crosby made his lone field goal and all three extra points coming off a shaky outing. A week earlier against Cincinnati, he missed three field goals and an extra point before booting the winning 49-yarder in overtime. Fields led the Bears on an 80-yard touchdown drive on their first possession, only to cool off after that. The No. 11 overall draft pick was 16 for 27 for 174 yards with a touchdown and an interception.

| TEAM STATISTICS | PACKERS | BEARS |
|------------------------------|----------------|----------|
| First Downs | 22 | 21 |
| 3rd-Down Eff. (Made/Att/Pct) | 2/8/25% | 4/11/36% |
| 4th-Down Eff. (Made/Att/Pct) | 1/1/100% | 1/2/50% |
| Total Net Yards | 323 | 277 |
| Total Plays | 57 | 57 |
| Yards Per Play | 5.7 | 4.9 |
| Rushes/Net Yards | 31/154 | 26/140 |
| Net Passing | 169 | 137 |
| Pass Attempts/Completions | 23/17 | 27/16 |
| Had Intercepted | 0 | 1 |
| Sacked/Yards Lost | 3/26 | 4/37 |
| Punts/Average | 3/56.0 | 4/40.3 |
| Penalties/Yards | 3/51 | 7/54 |
| Fumbles/Lost | 0/0 | 1/0 |
| Possession Time | 32:17 | 27:43 |
| | | |

No Field Goals

National Football League Game Summary

NFL Copyright © 2021 by The National Football League. All rights reserved. This summary and play-by-play is for the express purpose of assisting media in their coverage of the game; any other use of this material is prohibited without the written permission of the National Football League.

| Date. Sun | iuay, 10/1// | 2021 | | | at Soldier Fie | ld, Chicago, Il | _ | bears | | Start | 1 Tillie. 12.02 F | -IVI CDI |
|-------------------------------------|---|--------------------------------------|---------------------|---------------|--|--|----------------------------|--|--|------------------|-----------------------------------|----------|
| | | | | | Game Day | Weather — | | | | | | |
| | ather: Sunn oen Stadium | - | Grass | | | | | Temp: 6 | 2° F (16.7° C) Hum | - | 39%, Wind: S tdoor Weather | |
| | | | | | Offic | cials — | | | | | | |
| | Referee: Br | adley Ro | gers (126) | | Umpire: Carl F | aganelli (124) | | | Down Judge: Kei | nt Pay | ne (79) | |
| | e Judge: Th | | | | Field Judge: Aaror | | | | Side Judge: Do | miniq | ue Pender (114 | 1) |
| Bac | k Judge: Gr | eg Steed | (12) | | Replay Official: Brown | n, Kevin (0) | | | | | | |
| | | | | | Line | eups | | | | | | |
| | | Gi | reen Bay Packers | | | | | | Chicago Bears | | | |
| | Offen | se | | | Defense | | | Offense | | | Defense | |
| WR | 17 D.Adar | ns | DE | 94 | D.Lowry | WR | 11 | D.Mooney | D. | Г 96 | A.Hicks | |
| LT | 74 E.Jenk | ins | NT | 97 | K.Clark | TE | 85 | C.Kmet | N ⁻ | Г 90 | A.Blackson | |
| LG | 76 J.Runy | an | DE | 96 | K.Keke | RT | 70 | E.Wilkinson | DI | 98 | B.Nichols | |
| C | 71 J.Myer | s | OLB | 91 | P.Smith | RG | 68 | J.Daniels | OLI | 3 52 | K.Mack | |
| RG | 70 R.New | man | ILB | 51 | K.Barnes | С | 67 | S.Mustipher | ILI | 3 44 | A.Ogletree | |
| RT | 77 B.Turn | er | ILB | 59 | D.Campbell | LG | 65 | C.Whitehair | ILI | 3 58 | R.Smith | |
| TE | 89 M.Lewi | is | OLB | 52 | R.Gary | LT | 71 | J.Peters | OLI | 3 94 | R.Quinn | |
| TE | 85 R.Tony | ran | CB | 21 | E.Stokes | QB | 1 | J.Fields | CI | 3 33 | Ja.Johnson | |
| WR | 13 A.Laza | rd | CB | 24 | I.Yiadom | НВ | 24 | K.Herbert | ; | 38 | Ta.Gipson | |
| QB | 12 Aa.Roo | | S | 31 | A.Amos | WR | | A.Robinson | | | E.Jackson | |
| RB | 33 A.Jone | S | S | 26 | D.Savage | WR | 18 | J.James | CI | 3 22 | K.Vildor | |
| | | | - Substitutions — | | | | | | - Substitutions — | | | |
| R.Douglas H.Bradley C 67 J.Ha | s, RB 32 K.H r, LB 44 T.Su nson, T 73 \ | ill, CB 39 ımmers, l /.Nijman, | | Black 4 L. | k, LB 42 O.Burks, LS 43 Hamilton, G 62 L.Patrick, | RB 31 A.Pier LS 48 P.Scal A.Bars, TE 8 | rce, I Ies, L 30 J.(| RB 35 R.Nall, E B 55 S.Kamara Graham, WR 8 | 1 X.Crawford, DB 2 DB 36 D.Houston-Ca a, LB 57 C.Jones, O 4 M.Goodwin, TE 8 LB 99 T.Gipson | arson, L 60 [| LB 45 J.Iyiegb D.Eiselen, OL 6 | uniwe, |
| | | | Did Not Play — | | | | | | Did Not Play — | | | |
| QB 10 J.L | ove | | | | | QB 14 A.Dal | lton, | OL 73 L.Simm | ons | | | |
| | | | Not Active — | | | | | | Not Active — | | | |
| CB 20 K.K | King, S 36 V. | Scott, LB | 58 I.McDuffie, T 79 | D.k | Kelly, DL 90 J.Heflin | QB 9 N.Fole C.Johnson, I | | | nn, DB 25 A.Burns, | TE 81 | J.Holtz, LB 92 | |
| | | | | | Field Goals (ma | de () & miss | ed) . | | | | | |
| M.Crosby | | | (39) | | | | | | | | | |
| | | | | | | 1 | | 2 | 3 4 | | ОТ | Total |
| VISITOR: | Gr | een Bay | Packers | | | 0 | | 10 | 7 7 | | 0 | 24 |
| HOME: | Ch | nicago Be | ars | | | 7 | | 0 | 0 7 | | 0 | 14 |
| | | | | | Scorin | g Plays — | | | | | | |
| eam | Qtr | Time | Play Description | 1 (E: | xtra Point) (Drive Info |) | | | | | Visitor | Home |
| ears | 1 | | | - | .Santos kick) (8-80, 4:24) | | | | | | 0 | 7 |
| ackers | 2 | | , | • | om Aa.Rodgers (M.Crosby | | 6:14 |) | | | 7 | 7 |
| ackers | 2 | | M.Crosby 39 yd. F | | | , (00) | | , | | | 10 | 7 |
| ackers | 3 | | | | om Aa.Rodgers (M.Crosby | kick) (10-90. | 6:5 | 1) | | | 17 | 7 |
| ears | 4 | | | | from J.Fields (C.Santos kid | | | | | | 17 | 14 |
| ackers | 4 | 4:30 | Aa.Rodgers 6 yd. | run | (M.Crosby kick) (7-75, 4: | 14) | | | | | 24 | 14 |
| aid Atten | dance: 62,3 | 32 | | | | | | | | | Tin | ne: 3:01 |
| | | | | | | | | | | | | |

Final Individual Statistics

| | Gree | en Bay | y Pac | kers | | | | | | | | | С | hicag | o Bea | ırs | | | | |
|-----------------|--------|--------|-------|-------|------|------|----|--------|---------|--------|------|-------|-----|-------|-------|-------|------|------|----|------|
| RUSHING | | | ATT | YDS | AVG | | LG | TD | RUSH | ING | | | | | ATT | YDS | AVG | - 1 | LG | TD |
| A.Jones | | | 13 | 76 | 5.8 | | 28 | 0 | K.Herl | ert | | | | | 19 | 97 | 5.1 | | 25 | 1 |
| A.Dillon | | | 11 | 59 | 5.4 | | 36 | 0 | J.Field | s | | | | | 6 | 43 | 7.2 | | 16 | 0 |
| Aa.Rodgers | | | 7 | 19 | 2.7 | | 16 | 1 | C.Kme | et | | | | | 1 | 0 | 0.0 | | 0 | 0 |
| Total | | | 31 | 154 | 5.0 | | 36 | 1 | Total | | | | | | 26 | 140 | 5.4 | | 25 | 1 |
| PASSING | ATT | СМР | YDS | SK/YD | TD | LG 1 | ΙN | RT | PASS | ING | | | ATT | СМР | YDS | SK/YD | TD | LG I | N | RT |
| Aa.Rodgers | 23 | 17 | 195 | 3/26 | 2 | 41 | 0 | 128.0 | J.Field | s | | | 27 | 16 | 174 | 4/37 | 1 | 21 | 1 | 75.2 |
| Total | 23 | 17 | 195 | 3/26 | 2 | 41 | 0 | 128.0 | Total | | | | 27 | 16 | 174 | 4/37 | 1 | 21 | 1 | 75.2 |
| PASS RECEIVING | | TAR | REC | YDS | AVG | | LG | TD | PASS | RECI | EIVI | NG | | TAR | REC | YDS | AVG | ı | LG | TD |
| D.Adams | | 5 | 4 | 89 | 22.3 | | 41 | 0 | D.Mod | ney | | | | 8 | 5 | 45 | 9.0 | | 15 | 1 |
| A.Jones | | 4 | 4 | 34 | 8.5 | | 12 | 1 | A.Rob | inson | | | | 7 | 4 | 53 | 13.3 | | 20 | 0 |
| A.Lazard | | 5 | 3 | 27 | 9.0 | | 13 | 1 | C.Kme | et | | | | 5 | 4 | 49 | 12.3 | | 21 | 0 |
| M.Lewis | | 2 | 2 | 17 | 8.5 | | 9 | 0 | K.Herl | pert | | | | 3 | 2 | 15 | 7.5 | | 8 | 0 |
| R.Tonyan | | 3 | 2 | 10 | 5.0 | | 6 | 0 | M.Goo | dwin | | | | 1 | 1 | 12 | 12.0 | | 12 | 0 |
| Am.Rodgers | | 1 | 1 | 14 | 14.0 | | 14 | 0 | D.Byr | t | | | | 1 | 0 | 0 | 0.0 | | 0 | 0 |
| J.Deguara | | 1 | 1 | 4 | 4.0 | | 4 | 0 | | | | | | | | | | | | |
| Total | | 21 | 17 | 195 | 11.5 | | 41 | 2 | Total | | | | | 25 | 16 | 174 | 10.9 | | 21 | 1 |
| INTERCEPTIONS | | | NO | YDS | AVG | | LG | TD | INTE | RCEP | тіо | NS | | | NO | YDS | AVG | - | LG | TD |
| D.Savage | | | 1 | 0 | 0.0 | | 0 | 0 | | | | | | | | | | | | |
| Total | | | 1 | 0 | 0.0 | | 0 | 0 | Total | | | | | | 0 | 0 | 0 | | 0 | 0 |
| PUNTING | NO | YDS | AVG | NET | ТВ | IN | 20 | LG | PUNT | ING | | | NO | YDS | AVG | NET | ТВ | IN | 20 | LG |
| C.Bojorquez | 3 | 168 | 56.0 | 45.7 | 1 | | 0 | 82 | P.O'De | onnell | | | 4 | 161 | 40.3 | 36.3 | 0 | | 3 | 48 |
| Total | 3 | 168 | 56.0 | 45.7 | 1 | | 0 | 82 | Total | | | | 4 | 161 | 40.3 | 36.3 | 0 | | 3 | 48 |
| PUNT RETURNS | | NO | YDS | AVG | FC | | LG | TD | PUNT | RET | URN | IS | | NO | YDS | AVG | FC | | LG | TD |
| Am.Rodgers | | 2 | 16 | 8.0 | 1 | | 16 | 0 | J.Gran | it | | | | 2 | 11 | 5.5 | 0 | | 11 | 0 |
| [DOWNED] | | 1 | 0 | 0.0 | 0 | | 0 | 0 | [TOU | CHBAC | CK] | | | 1 | 0 | 0.0 | 0 | | 0 | 0 |
| Total | | 2 | 16 | 8.0 | 1 | | 16 | 0 | Total | | | | | 2 | 11 | 5.5 | 0 | | 11 | 0 |
| KICKOFF RETURNS | | NO | YDS | AVG | FC | | LG | TD | кіск | OFF F | RETU | JRNS | | NO | YDS | AVG | FC | ı | LG | TD |
| K.Hill | | 1 | 23 | 23.0 | 0 | | 23 | 0 | J.Grar | ıt | | | | 3 | 83 | 27.7 | 0 | | 30 | 0 |
| [TOUCHBACK] | | 2 | 0 | 0.0 | 0 | | 0 | 0 | A.Pier | ce | | | | 1 | 27 | 27.0 | 0 | | 27 | 0 |
| | | | | | | | | | [TOU | CHBAC | CK] | | | 1 | 0 | 0.0 | 0 | | 0 | 0 |
| Total | | 1 | 23 | 23.0 | 0 | | 23 | 0 | Total | | | | | 4 | 110 | 27.5 | 0 | | 30 | 0 |
| Green Bay P | ackers | | | | | | | | | | | | | | | | | | | |
| FUMBLES | | | | FUM | | | OV | WN-REC | | TD | | ORCED | OPF | -REC | YDS | TD | OUT | -BDS | | |
| Total | | | | 0 | 1 | 0 | | 0 | 0 | 0 | | 0 | | 0 | 0 | 0 | | 0 | | |
| Chicago Bea | ırs | | | | | | | | | | | | | | | | | | | |

OWN-REC YDS TD FORCED

0

0

0

0

0

1

1 -4 0

OPP-REC YDS

0 0 0

TD

0

OUT-BDS

0

0

0

FUM LOST

0 0

1 0

0

FUMBLES

S.Mustipher

K.Herbert

Total

Final Team Statistics

| | Visitor | Home |
|---|------------|------------|
| | Packers | Bears |
| TOTAL FIRST DOWNS | 22 | 21 |
| By Rushing | 10 | 10 |
| By Passing | 10 | 10 |
| By Penalty | 2 | 1 |
| THIRD DOWN EFFICIENCY | 2-8-25.0% | 4-11-36.4% |
| FOURTH DOWN EFFICIENCY | 1-1-100.0% | 1-2-50.0% |
| TOTAL NET YARDS | 323 | 277 |
| Total Offensive Plays (inc. times thrown passing) | 57 | 57 |
| Average gain per offensive play | 5.7 | 4.9 |
| NET YARDS RUSHING | 154 | 140 |
| Total Rushing Plays | 31 | 26 |
| Average gain per rushing play | 5.0 | 5.4 |
| Tackles for a loss-number and yards | 1-6 | 0-0 |
| NET YARDS PASSING | 169 | 137 |
| Times thrown - yards lost attempting to pass | 3-26 | 4-37 |
| Gross yards passing | 195 | 174 |
| PASS ATTEMPTS-COMPLETIONS-HAD INTERCEPTED | 23-17-0 | 27-16-1 |
| Avg gain per pass play (inc.# thrown passing) | 6.5 | 4.4 |
| KICKOFFS Number-In End Zone-Touchbacks | 5-3-1 | 3-2-2 |
| PUNTS Number and Average | 3-56.0 | 4-40.3 |
| Had Blocked | 0 | 0 |
| FGs - PATs Had Blocked | 0-0 | 0-0 |
| Net Punting Average | 45.7 | 36.3 |
| TOTAL RETURN YARDAGE (Not Including Kickoffs) | 16 | 11 |
| No. and Yards Punt Returns | 2-16 | 2-11 |
| No. and Yards Kickoff Returns | 1-23 | 4-110 |
| No. and Yards Interception Returns | 1-0 | 0-0 |
| PENALTIES Number and Yards | 3-51 | 7-54 |
| FUMBLES Number and Lost | 0-0 | 1-0 |
| TOUCHDOWNS | 3 | 2 |
| Rushing | 1 | 1 |
| Passing | 2 | 1 |
| EXTRA POINTS Made-Attempts | 3-3 | 2-2 |
| Kicking Made-Attempts | 3-3 | 2-2 |
| FIELD GOALS Made-Attempts | 1-1 | 0-0 |
| RED ZONE EFFICIENCY | 3-4-75% | 2-2-100% |
| GOAL TO GO EFFICIENCY | 2-3-67% | 2-2-100% |
| SAFETIES | 0 | 0 |
| FINAL SCORE | 24 | 14 |
| TIME OF POSSESSION | 32:17 | 27:43 |

Ball Possession And Drive Chart

Green Bay Packers

| # | Time Recd | Time Lost | | How Ball Obtained | Drive Began | # Play | Yds Gain | Yds Pen | Net Yds | 1st Down | Last Scrm | How Given Up |
|---|--------------|--------------|------|----------------------|----------------|-----------|-------------|------------|------------|-------------|--------------|-----------------|
| 1 | 15:00 | 11:09 | 3:51 | Kickoff | GB 24 | 6 | 26 | 5 | 31 | 2 | CHI 45 | Punt |
| 2 | 6:45 | 4:25 | | Kickoff | GB 25 | 3 | 0 | 0 | 0 | 0 | GB 25 | Punt |
| 3 | 1:13 | 9:59 | | Interception | GB 20 | 12 | 65 | 15 | 80 | 5 | * CHI 1 | Touchdown |
| 4 | 8:03 | 4:09 | 3:54 | Punt | GB 42 | 7 | 48 | -10 | 38 | 2 | * CHI 20 | Field Goal |
| 5 | 0:11 | 0:00 | 0:11 | Punt | GB 5 | 1 | -1 | 0 | -1 | 0 | GB 5 | End of Half |
| 6 | 12:54 | 6:00 | 6:54 | Punt | GB 10 | 10 | 86 | 4 | 90 | 6 | * CHI 12 | Touchdown |
| 7 | 2:25 | 0:00 | | Punt | GB 13 | 5 | 5 | 0 | 5 | 1 | GB 18 | Punt |
| 8 | 8:44 | 4:30 | | Kickoff | GB 25 | 7 | 75 | 0 | 75 | 4 | * CHI 6 | Touchdown |
| 9 | 2:14 | 0:00 | 2:14 | Downs | GB 48 | 7 | 19 | 0 | 19 | 2 | CHI 32 | End of Game |

(212) Average GB 24

| Chicago Bears |
|---------------|
|---------------|

| # | Time Recd | Time Lost | | How Ball Obtained | Drive Began | # Play | Yds Gain | Yds Pen | Net Yds | 1st Down | Last Scrm | How Given Up |
|---|--------------|--------------|------|----------------------|----------------|-----------|-------------|------------|------------|-------------|--------------|-----------------|
| 1 | 11:09 | 6:45 | 4:24 | Punt | CHI 20 | 8 | 54 | 26 | 80 | 5 | * GB 1 | Touchdown |
| 2 | 4:25 | 1:13 | | Punt | CHI 15 | 8 | 38 | 0 | 38 | 2 | GB 47 | Interception |
| 3 | 9:59 | 8:03 | | Kickoff | CHI 29 | 3 | -3 | 0 | -3 | 0 | CHI 26 | Punt |
| 4 | 4:09 | 0:11 | 3:58 | Kickoff | CHI 32 | 9 | 25 | -5 | 20 | 3 | GB 48 | Punt |
| 5 | 15:00 | 12:54 | 2:06 | Kickoff | CHI 28 | 4 | 19 | 0 | 19 | 1 | CHI 47 | Punt |
| 6 | 6:00 | 2:25 | 3:35 | Kickoff | CHI 25 | 8 | 35 | 0 | 35 | 3 | GB 40 | Punt |
| 7 | 15:00 | 8:44 | 6:16 | Punt | CHI 20 | 10 | 90 | -10 | 80 | 5 | * GB 5 | Touchdown |
| 8 | 4:30 | 2:14 | 2:16 | Kickoff | CHI 42 | 7 | 15 | -5 | 10 | 2 | GB 48 | Downs |
| | | | | | | | | | | | | |

(211) Average CHI 26

* inside opponent's 20

| Time of | Possession by Quarter | 1st | 2nd | 3rd | 4th | ОТ | Total |
|---------|-----------------------|------|------|------|------|----|-------|
| Visitor | Green Bay Packers | 7:24 | 9:06 | 9:19 | 6:28 | | 32:17 |
| Home | Chicago Bears | 7:36 | 5:54 | 5:41 | 8:32 | | 27:43 |

Kickoff Drive No.-Start Average Packers: 3 - GB 25 Bears: 5 - CHI 31

Final Defensive Statistics

| Green Bay Packers | | | R | egular | Defens | ive Pl | ays | | | | | 5 | pecial | Team | ıs | | | Misc | | |
|-------------------|-----|-----|------|--------|--------|--------|-----|----|----|----|----|-----|--------|------|----|----|-----|------|----|----|
| | TKL | AST | сомв | SK | / YDS | TFL | Q | IN | PD | FF | FR | TKL | AST | FF | FR | BL | TKL | AST | FF | FR |
| D.Campbell | 4 | 2 | 6 | 0 | 0 | 0 | 0 | 0 | 0 | 0 | 0 | 0 | 0 | 0 | 0 | 0 | 0 | 0 | 0 | 0 |
| R.Douglas | 5 | 0 | 5 | 0 | 0 | 0 | 0 | 0 | 0 | 0 | 0 | 0 | 0 | 0 | 0 | 0 | 0 | 0 | 0 | 0 |
| D.Lowry | 4 | 1 | 5 | 1 | 10 | 1 | 1 | 0 | 0 | 0 | 0 | 0 | 0 | 0 | 0 | 0 | 0 | 0 | 0 | 0 |
| R.Gary | 4 | 0 | 4 | 0 | 0 | 0 | 1 | 0 | 0 | 0 | 0 | 0 | 0 | 0 | 0 | 0 | 0 | 0 | 0 | 0 |
| H.Black | 4 | 0 | 4 | 0 | 0 | 0 | 0 | 0 | 0 | 0 | 0 | 0 | 0 | 0 | 0 | 0 | 0 | 0 | 0 | 0 |
| K.Clark | 3 | 0 | 3 | 2 | 23 | 2 | 2 | 0 | 0 | 0 | 0 | 0 | 0 | 0 | 0 | 0 | 0 | 0 | 0 | 0 |
| D.Savage | 3 | 0 | 3 | 0 | 0 | 0 | 0 | 1 | 1 | 0 | 0 | 0 | 0 | 0 | 0 | 0 | 0 | 0 | 0 | 0 |
| K.Keke | 3 | 0 | 3 | 0 | 0 | 0 | 0 | 0 | 0 | 0 | 0 | 0 | 0 | 0 | 0 | 0 | 0 | 0 | 0 | 0 |
| A.Amos | 3 | 0 | 3 | 0 | 0 | 0 | 0 | 0 | 0 | 0 | 0 | 0 | 0 | 0 | 0 | 0 | 0 | 0 | 0 | 0 |
| J.Garvin | 2 | 0 | 2 | 1 | 4 | 1 | 0 | 0 | 0 | 0 | 0 | 0 | 0 | 0 | 0 | 0 | 0 | 0 | 0 | 0 |
| E.Stokes | 2 | 0 | 2 | 0 | 0 | 0 | 0 | 0 | 0 | 0 | 0 | 0 | 0 | 0 | 0 | 0 | 0 | 0 | 0 | 0 |
| T.Lancaster | 2 | 0 | 2 | 0 | 0 | 0 | 0 | 0 | 0 | 0 | 0 | 0 | 0 | 0 | 0 | 0 | 0 | 0 | 0 | 0 |
| T.Slaton | 1 | 0 | 1 | 0 | 0 | 0 | 0 | 0 | 0 | 0 | 0 | 0 | 0 | 0 | 0 | 0 | 0 | 0 | 0 | 0 |
| O.Burks | 1 | 0 | 1 | 0 | 0 | 0 | 0 | 0 | 0 | 0 | 0 | 0 | 0 | 0 | 0 | 0 | 0 | 0 | 0 | 0 |
| K.Barnes | 1 | 0 | 1 | 0 | 0 | 0 | 0 | 0 | 0 | 0 | 0 | 0 | 0 | 0 | 0 | 0 | 0 | 0 | 0 | 0 |
| E.St. Brown | 0 | 0 | 0 | 0 | 0 | 0 | 0 | 0 | 0 | 0 | 0 | 2 | 0 | 0 | 0 | 0 | 0 | 0 | 0 | 0 |
| S.Jean-Charles | 0 | 0 | 0 | 0 | 0 | 0 | 0 | 0 | 0 | 0 | 0 | 1 | 0 | 0 | 0 | 0 | 0 | 0 | 0 | 0 |
| A.Lazard | 0 | 0 | 0 | 0 | 0 | 0 | 0 | 0 | 0 | 0 | 0 | 1 | 0 | 0 | 0 | 0 | 0 | 0 | 0 | 0 |
| K.Hill | 0 | 0 | 0 | 0 | 0 | 0 | 0 | 0 | 0 | 0 | 0 | 1 | 0 | 0 | 0 | 0 | 0 | 0 | 0 | 0 |
| T.Davis | 0 | 0 | 0 | 0 | 0 | 0 | 0 | 0 | 0 | 0 | 0 | 1 | 0 | 0 | 0 | 0 | 0 | 0 | 0 | 0 |
| Total | 42 | 3 | 45 | 4 | 37 | 4 | 4 | 1 | 1 | 0 | 0 | 6 | 0 | 0 | 0 | 0 | 0 | 0 | 0 | 0 |

TKL = Tackle AST = Assist COMB = Combined QH=QB Hit IN = Interception PD = Pass Defense FF = Forced Fumble FR = Fumble Recovery

| Chicago Bears | | | Re | egular | Defens | ive Pl | ays | | | | | 9 | Special [*] | Team | S | | | Misc | | |
|------------------|-----|-----|------|--------|--------|--------|-----|----|----|----|----|-----|----------------------|------|----|----|-----|------|----|----|
| | TKL | AST | СОМВ | SK | / YDS | TFL | QН | IN | PD | FF | FR | TKL | AST | FF | FR | BL | TKL | AST | FF | FR |
| R.Smith | 6 | 6 | 12 | 0 | 0 | 0 | 0 | 0 | 0 | 0 | 0 | 0 | 0 | 0 | 0 | 0 | 0 | 0 | 0 | 0 |
| E.Jackson | 6 | 2 | 8 | 0 | 0 | 0 | 0 | 0 | 0 | 0 | 0 | 0 | 0 | 0 | 0 | 0 | 0 | 0 | 0 | 0 |
| Ta.Gipson | 4 | 1 | 5 | 0 | 0 | 0 | 0 | 0 | 0 | 0 | 0 | 0 | 0 | 0 | 0 | 0 | 0 | 0 | 0 | 0 |
| K.Mack | 3 | 1 | 4 | 1 | 9 | 1 | 1 | 0 | 0 | 0 | 0 | 0 | 0 | 0 | 0 | 0 | 0 | 0 | 0 | 0 |
| R.Quinn | 3 | 1 | 4 | 1 | 7 | 2 | 1 | 0 | 0 | 0 | 0 | 0 | 0 | 0 | 0 | 0 | 0 | 0 | 0 | 0 |
| K.Vildor | 2 | 2 | 4 | 0 | 0 | 0 | 0 | 0 | 0 | 0 | 0 | 0 | 0 | 0 | 0 | 0 | 0 | 0 | 0 | 0 |
| X.Crawford | 2 | 1 | 3 | 0 | 0 | 0 | 0 | 0 | 0 | 0 | 0 | 0 | 0 | 0 | 0 | 0 | 0 | 0 | 0 | 0 |
| Ja.Johnson | 2 | 1 | 3 | 0 | 0 | 0 | 0 | 0 | 0 | 0 | 0 | 0 | 0 | 0 | 0 | 0 | 0 | 0 | 0 | 0 |
| D.Trevathan | 1 | 2 | 3 | 0 | 0 | 0 | 0 | 0 | 0 | 0 | 0 | 0 | 0 | 0 | 0 | 0 | 0 | 0 | 0 | 0 |
| E.Goldman | 1 | 2 | 3 | 0 | 0 | 0 | 0 | 0 | 0 | 0 | 0 | 0 | 0 | 0 | 0 | 0 | 0 | 0 | 0 | 0 |
| B.Nichols | 0 | 2 | 2 | 0 | 0 | 0 | 0 | 0 | 0 | 0 | 0 | 0 | 0 | 0 | 0 | 0 | 0 | 0 | 0 | 0 |
| D.Houston-Carson | 0 | 2 | 2 | 0 | 0 | 0 | 0 | 0 | 0 | 0 | 0 | 0 | 0 | 0 | 0 | 0 | 0 | 0 | 0 | 0 |
| A.Hicks | 1 | 0 | 1 | 1 | 10 | 1 | 1 | 0 | 0 | 0 | 0 | 0 | 0 | 0 | 0 | 0 | 0 | 0 | 0 | 0 |
| T.Gipson | 1 | 0 | 1 | 0 | 0 | 0 | 0 | 0 | 0 | 0 | 0 | 0 | 0 | 0 | 0 | 0 | 0 | 0 | 0 | 0 |
| A.Blackson | 1 | 0 | 1 | 0 | 0 | 0 | 0 | 0 | 0 | 0 | 0 | 0 | 0 | 0 | 0 | 0 | 0 | 0 | 0 | 0 |
| S.Kamara | 1 | 0 | 1 | 0 | 0 | 0 | 0 | 0 | 0 | 0 | 0 | 0 | 0 | 0 | 0 | 0 | 0 | 0 | 0 | 0 |
| A.Ogletree | 0 | 1 | 1 | 0 | 0 | 0 | 0 | 0 | 1 | 0 | 0 | 1 | 0 | 0 | 0 | 0 | 0 | 0 | 0 | 0 |
| M.Edwards | 0 | 0 | 0 | 0 | 0 | 0 | 1 | 0 | 0 | 0 | 0 | 0 | 0 | 0 | 0 | 0 | 0 | 0 | 0 | 0 |
| J.Horsted | 0 | 0 | 0 | 0 | 0 | 0 | 0 | 0 | 0 | 0 | 0 | 1 | 0 | 0 | 0 | 0 | 0 | 0 | 0 | 0 |
| D.Bush | 0 | 0 | 0 | 0 | 0 | 0 | 0 | 0 | 0 | 0 | 0 | 1 | 0 | 0 | 0 | 0 | 0 | 0 | 0 | 0 |
| K.Herbert | 0 | 0 | 0 | 0 | 0 | 0 | 0 | 0 | 0 | 0 | 0 | 0 | 0 | 0 | 0 | 0 | 0 | 0 | 0 | 1 |
| Total | 34 | 24 | 58 | 3 | 26 | 4 | 4 | 0 | 1 | 0 | 0 | 3 | 0 | 0 | 0 | 0 | 0 | 0 | 0 | 1 |

First Half Summary

PERIOD SCORES

Packers Bears 0 10 = 10

TIME OF POSSESSION

7 0 = 7

Packers Bears 16:30 13:30

| | | | Scoring Plays — | | |
|---------|-----|------|---|---------|------|
| Team | Qtr | Time | Play Description (Extra Point) (Drive Info) | Visitor | Home |
| Bears | 1 | 6:45 | K.Herbert 1 yd. run (C.Santos kick) (8-80, 4:24) | 0 | 7 |
| Packers | 2 | 9:59 | A.Lazard 1 yd. pass from Aa.Rodgers (M.Crosby kick) (12-80, 6:14) | 7 | 7 |
| Packers | 2 | 4:09 | M.Crosby 39 yd. Field Goal (7-38, 3:54) | 10 | 7 |

| rackers 2 4.09 W.Crosby 39 yd. Fleid Godi (7-36, 3.34) | | 10 / |
|--|-------------------|---------------|
| | Green Bay Packers | Chicago Bears |
| TOTAL FIRST DOWNS | 9 | 10 |
| First Downs Rushing-Passing-by Penalty | 4 - 4 - 1 | 5 - 4 - 1 |
| THIRD DOWN EFFICIENCY | 1-5-20.0% | 2-6-33.3% |
| TOTAL NET YARDS | 138 | 118 |
| Total Offensive Plays | 28 | 28 |
| NET YARDS RUSHING | 81 | 63 |
| NET YARDS PASSING | 57 | 55 |
| Gross Yards Passing | 73 | 69 |
| Times thrown-yards lost attempting to pass | 2-16 | 2-14 |
| Pass Attempts-Completions-Had Intercepted | 11 - 8 - 0 | 12 - 7 - 1 |
| Punts-Number and Average | 2 - 43.0 | 2 - 45.5 |
| Penalties-Number and Yards | 2 - 36 | 4 - 35 |
| Fumbles-Number and Lost | 0 - 0 | 1 - 0 |
| Red Zone Efficiency | 1-2-50% | 1-1-100% |
| Average Drive Start | GB 23 | CHI 24 |

| | Gr | een Ba | y Pack | ers | | | | | | c | hicago | Bears | | | | | |
|----------------|-----|--------|--------|-------|------|----|----|-------|----------------|-----|--------|-------|-------|-----|----|----|------|
| RUSHING | | | ATT | YDS | AVG | 3 | LG | TD | RUSHING | | | ATT | YDS | AV | G | LG | TD |
| A.Dillon | | | 5 | 34 | 6.8 | В | 36 | 0 | K.Herbert | | | 10 | 52 | 5. | 2 | 25 | 1 |
| A.Jones | | | 7 | 30 | 4.3 | 3 | 8 | 0 | J.Fields | | | 3 | 11 | 3. | 7 | 7 | C |
| Aa.Rodgers | | | 3 | 17 | 5.7 | 7 | 16 | 0 | C.Kmet | | | 1 | 0 | 0. | 0 | 0 | C |
| Total | | | 15 | 81 | 5.4 | 4 | 36 | 0 | Total | | | 14 | 63 | 4. | 5 | 25 | 1 |
| PASSING | ATT | СМР | YDS | SK/YD | TD | LG | IN | RT | PASSING | ATT | СМР | YDS | SK/YD | TD | LG | IN | RT |
| Aa.Rodgers | 11 | 8 | 73 | 2/16 | 1 | 32 | 0 | 120.6 | J.Fields | 12 | 7 | 69 | 2/14 | 0 | 20 | 1 | 39.9 |
| Total | 11 | 8 | 73 | 2/16 | 1 | 32 | 0 | 120.6 | Total | 12 | 7 | 69 | 2/14 | 0 | 20 | 1 | 39.9 |
| PASS RECEIVING | | TAR | REC | YDS | AVG | 3 | LG | TD | PASS RECEIVING | | TAR | REC | YDS | AV | G | LG | TD |
| D.Adams | | 3 | 2 | 37 | 18.5 | 5 | 32 | 0 | A.Robinson | | 4 | 2 | 25 | 12. | 5 | 20 | C |
| A.Lazard | | 3 | 2 | 14 | 7.0 | 0 | 13 | 1 | C.Kmet | | 3 | 2 | 18 | 9. | 0 | 15 | C |
| A.Jones | | 2 | 2 | 12 | 6.0 | 0 | 12 | 0 | D.Mooney | | 4 | 2 | 14 | 7. | 0 | 11 | C |
| R.Tonyan | | 2 | 2 | 10 | 5.0 | 0 | 6 | 0 | M.Goodwin | | 1 | 1 | 12 | 12. | 0 | 12 | C |
| Total | | 10 | 8 | 73 | 9.1 | 1 | 32 | 1 | Total | | 12 | 7 | 69 | 9. | 9 | 20 | C |

| Green Bay Packers | | | R | egular | Defens | ive Pl | ays | | | Special Teams Misc | | | | | | | | | | |
|--------------------------|-----|-----|------|--------|--------|--------|-----|----|----|--------------------|----|-----|-----|----|----|----|-----|-----|----|----|
| | TKL | AST | СОМВ | SK | / YDS | TFL | Q | IN | PD | FF | FR | TKL | AST | FF | FR | BL | TKL | AST | FF | FR |
| D.Campbell | 2 | 2 | 4 | 0 | 0 | 0 | 0 | 0 | 0 | 0 | 0 | 0 | 0 | 0 | 0 | 0 | 0 | 0 | 0 | 0 |
| R.Douglas | 3 | 0 | 3 | 0 | 0 | 0 | 0 | 0 | 0 | 0 | 0 | 0 | 0 | 0 | 0 | 0 | 0 | 0 | 0 | 0 |
| R.Gary | 3 | 0 | 3 | 0 | 0 | 0 | 0 | 0 | 0 | 0 | 0 | 0 | 0 | 0 | 0 | 0 | 0 | 0 | 0 | 0 |
| D.Lowry | 2 | 1 | 3 | 1 | 10 | 1 | 1 | 0 | 0 | 0 | 0 | 0 | 0 | 0 | 0 | 0 | 0 | 0 | 0 | 0 |
| Total | 10 | 3 | 13 | 1 | 10 | 1 | 1 | 0 | 0 | 0 | 0 | 0 | 0 | 0 | 0 | 0 | 0 | 0 | 0 | 0 |

First Half Summary

| Chicago Bears | | | R | egular | Defens | ive Pla | iys | | | | | Special Teams | | | | | | Misc | | | |
|---------------|-----|-----|------|--------|--------|---------|-----|----|----|----|----|---------------|-----|----|----|----|-----|------|----|----|--|
| | TKL | AST | сомв | SK | / YDS | TFL (| QН | IN | PD | FF | FR | TKL | AST | FF | FR | BL | TKL | AST | FF | FR | |
| R.Smith | 3 | 3 | 6 | 0 | 0 | 0 | 0 | 0 | 0 | 0 | 0 | 0 | 0 | 0 | 0 | 0 | 0 | 0 | 0 | 0 | |
| E.Jackson | 2 | 1 | 3 | 0 | 0 | 0 | 0 | 0 | 0 | 0 | 0 | 0 | 0 | 0 | 0 | 0 | 0 | 0 | 0 | 0 | |
| D.Trevathan | 1 | 2 | 3 | 0 | 0 | 0 | 0 | 0 | 0 | 0 | 0 | 0 | 0 | 0 | 0 | 0 | 0 | 0 | 0 | 0 | |
| K.Vildor | 1 | 2 | 3 | 0 | 0 | 0 | 0 | 0 | 0 | 0 | 0 | 0 | 0 | 0 | 0 | 0 | 0 | 0 | 0 | 0 | |
| Total | 7 | 8 | 15 | 0 | 0 | 0 | 0 | 0 | 0 | 0 | 0 | 0 | 0 | 0 | 0 | 0 | 0 | 0 | 0 | 0 | |

| | Green Bay Packers vs Chicago Bears at Soldier Field | |
|--|--|------------|
| Play By Play | First Quarter | 10/17/2021 |
| CHI wins the coin to | oss and elects to defer. GB elects to Receive, and CHI elects to defend the south goal. | |
| C.Santos kicks 64 y | ards from CHI 35 to GB 1. K.Hill to GB 24 for 23 yards (J.Horsted). | |
| Green Bay Packers | at 15:00, (1st play from scrimmage 14:54) | |
| 1-10-GB 24 | (14:54) (Shotgun) PENALTY on CHI-R.Quinn, Neutral Zone Infraction, 5 yards, enforced at GB 24 - No Play. | |
| 1-5-GB 29 | (14:54) (Shotgun) Aa.Rodgers scrambles right end ran ob at GB 45 for 16 yards (Ta.Gipson). | R1 |
| 1-10-GB 45 | (14:17) A.Jones left guard to CHI 49 for 6 yards (K.Vildor). | |
| 2-4-CHI 49 | (13:33) (Shotgun) Aa.Rodgers pass short right to A.Lazard to CHI 36 for 13 yards (X.Crawford). | P2 |
| 1-10-CHI 36 | (12:50) A.Dillon right tackle to CHI 36 for no gain (Ta.Gipson). GB-J.Myers was injured during the play. He is Out. | |
| Timeout at 12:38. | | |
| 2-10-CHI 36 | (12:15) (Shotgun) Aa.Rodgers pass incomplete deep left to D.Adams. | |
| 3-10-CHI 36 | (12:10) (Shotgun) Aa.Rodgers sacked at CHI 45 for -9 yards (K.Mack). | |
| 4-19-CHI 45 | (11:23) C.Bojorquez punts 36 yards to CHI 9, Center-H.Bradley. J.Grant to CHI 20 for 11 yards (S.Jean-Charles). | |
| Timeout at 11:09. | | |
| Chicago Bears at 1 | 1:09 | |
| 1-10-CHI 20 | (11:09) K.Herbert left tackle to CHI 29 for 9 yards (K.Keke). | |
| 2-1-CHI 29 | (10:46) (No Huddle, Shotgun) K.Herbert left guard to CHI 31 for 2 yards (K.Clark). | R1 |
| 1-10-CHI 31 | (10:10) J.Fields pass short right to C.Kmet to CHI 46 for 15 yards (D.Savage). | P2 |
| 1-10-CHI 46 | (9:26) J.Fields Aborted. S.Mustipher FUMBLES at CHI 46, recovered by CHI-K.Herbert at CHI 42. | |
| 2-14-CHI 42 | (8:45) (Shotgun) J.Fields pass short left to D.Mooney pushed ob at GB 47 for 11 yards (E.Stokes). | |
| 3-3-GB 47 | (8:09) (Shotgun) J.Fields pass deep left to A.Robinson pushed ob at GB 27 for 20 yards (A.Amos). | P3 |
| 1-10-GB 27 | (7:32) (Shotgun) J.Fields pass incomplete deep right to M.Goodwin. | |
| | PENALTY on GB-I. Yiadom, Defensive Pass Interference, 26 yards, enforced at GB 27 - No Play. | X4 |
| <u>1-1-GB 1</u> | (7:27) C.Kmet right end to GB 1 for no gain (D.Campbell; D.Lowry). | |
| 2-1-GB 1 | (6:48) A.Bars reported in as eligible. K.Herbert left guard for 1 yard, TOUCHDOWN. | R5 |
| | C.Santos extra point is GOOD, Center-P.Scales, Holder-P.O'Donnell. | |
| Timeout at 06:45. | | |
| | GB 0 CHI 7, 8 plays, 80 yards, 1 penalty, 4:24 drive, 8:15 elapsed | |
| C.Santos kicks 65 y | ards from CHI 35 to end zone, Touchback. | |
| Green Bay Packers | at 6:45 | |
| 1-10-GB 25 | (6:45) A.Dillon right tackle to GB 28 for 3 yards (K.Mack). | |
| 2-7-GB 28 | (6:06) (Shotgun) Aa.Rodgers sacked at GB 21 for -7 yards (R.Quinn). | |
| 3-14-GB 21 | (5:26) (Shotgun) Aa.Rodgers pass short left to R.Tonyan to GB 25 for 4 yards (X.Crawford). | |
| 4-10-GB 25 | (4:43) C.Bojorquez punts 50 yards to CHI 25, Center-H.Bradley. J.Grant pushed ob at GB 48 for 27 yards (A.Lazard). | |
| | PENALTY on CHI-M.Christian, Illegal Block Above the Waist, 10 yards, enforced at CHI 25. | |
| Timeout at 04:25. | Penalty on CHI-D.Houston-Carson, Offensive Holding, declined. | |
| Chicago Bears at 4 | :25 | |
| 1-10-CHI 15 | (4:25) (Shotgun) K.Herbert right guard pushed ob at CHI 40 for 25 yards (D.Savage). GB-K.Clark was injured during the play. | R6 |
| 1-10-CHI 40 | (4:02) A.Bars reported in as eligible. K.Herbert left guard to CHI 45 for 5 yards (T.Slaton). | |
| 2-5-CHI 45 | (3:25) (Shotgun) J.Fields pass incomplete short right to D.Mooney. | |
| 3-5-CHI 45 | (3:22) (Shotgun) J.Fields scrambles up the middle to CHI 49 for 4 yards (R.Gary). | |
| 4-1-CHI 49 | (2:55) (No Huddle, Shotgun) K.Herbert left tackle to 50 for 1 yard (A.Amos). | R7 |
| | | |
| <u>1-10-50</u> | Green Bay challenged the first down ruling, and the play was Upheld. The ruling on the field stands. (Timeout #1 at 02:12.) (2:12) J.Fields pass incomplete deep left to D.Mooney. | |
| | Green Bay challenged the first down ruling, and the play was Upheld. The ruling on the field stands. (Timeout #1 at 02:12.) | |
| <u>1-10-50</u> | Green Bay challenged the first down ruling, and the play was Upheld. The ruling on the field stands. (Timeout #1 at 02:12.) (2:12) J.Fields pass incomplete deep left to D.Mooney. | |
| 1-10-50 2-10-50 | Green Bay challenged the first down ruling, and the play was Upheld. The ruling on the field stands. (Timeout #1 at 02:12.) (2:12) J.Fields pass incomplete deep left to D.Mooney. (2:06) J.Fields pass short left to D.Mooney to GB 47 for 3 yards (R.Douglas). (1:23) (Shotgun) J.Fields pass deep middle intended for A.Robinson INTERCEPTED by D.Savage at GB -7. Touchback. | |
| 1-10-50 2-10-50 3-7-GB 47 | Green Bay challenged the first down ruling, and the play was Upheld. The ruling on the field stands. (Timeout #1 at 02:12.) (2:12) J.Fields pass incomplete deep left to D.Mooney. (2:06) J.Fields pass short left to D.Mooney to GB 47 for 3 yards (R.Douglas). (1:23) (Shotgun) J.Fields pass deep middle intended for A.Robinson INTERCEPTED by D.Savage at GB -7. Touchback. | |
| 1-10-50 2-10-50 3-7-GB 47 Green Bay Packers | Green Bay challenged the first down ruling, and the play was Upheld. The ruling on the field stands. (Timeout #1 at 02:12.) (2:12) J.Fields pass incomplete deep left to D.Mooney. (2:06) J.Fields pass short left to D.Mooney to GB 47 for 3 yards (R.Douglas). (1:23) (Shotgun) J.Fields pass deep middle intended for A.Robinson INTERCEPTED by D.Savage at GB -7. Touchback. sat 1:13 | Х3 |
| 1-10-50 2-10-50 3-7-GB 47 Green Bay Packers | Green Bay challenged the first down ruling, and the play was Upheld. The ruling on the field stands. (Timeout #1 at 02:12.) (2:12) J.Fields pass incomplete deep left to D.Mooney. (2:06) J.Fields pass short left to D.Mooney to GB 47 for 3 yards (R.Douglas). (1:23) (Shotgun) J.Fields pass deep middle intended for A.Robinson INTERCEPTED by D.Savage at GB -7. Touchback. 1 at 1:13 (1:13) Aa.Rodgers pass incomplete short right [M.Edwards]. | X3 |

| END OF QUARTER | | Time | F | irst D | owns | | Efficiencies | | | |
|-------------------|-------|------|---|--------|------|---|--------------|--------|--|--|
| | Score | Poss | R | P | X | T | 3 Down | 4 Down | | |
| Green Bay Packers | 0 | 7:24 | 1 | 1 | 1 | 3 | 0/2 | 0/0 | | |
| Chicago Bears | 7 | 7:36 | 4 | 2 | 1 | 7 | 1/3 | 1/1 | | |

| | Green Bay Packers vs Chicago Bears at Soldier Field | |
|-----------------------------------|---|------------|
| Play By Play Green Bay Packers | Second Quarter | 10/17/2021 |
| 3-7-GB 38 | (15:00) (Shotgun) Aa.Rodgers pass short middle to R.Tonyan to GB 45 for 7 yards (R.Smith). Chicago challenged the first down ruling, and the play was REVERSED. (Shotgun) Aa.Rodgers pass short middle to R.Tonyan to GB 44 for 6 yards (R.Smith). Timeout #1 by CH1 at 14:57. | |
| 4-1-GB 44 | (14:57) Aa.Rodgers up the middle to GB 46 for 2 yards (D.Trevathan). | R4 |
| 1-10-GB 46 | (14:16) A.Jones left guard to GB 46 for no gain (R.Smith; D.Trevathan). | |
| 2-10-GB 46 | (13:34) (Shotgun) Aa.Rodgers pass short middle to D.Adams to CHI 22 for 32 yards (Ja.Johnson). | P5 |
| 1-10-CHI 22 | (12:46) A.Jones left guard to CHI 17 for 5 yards (E.Goldman, R.Smith). | |
| 2-5-CHI 17 | (12:04) A.Jones left guard to CHI 9 for 8 yards (K.Vildor; E.Jackson). | R6 |
| 1-9-CHI 9 | (11:23) A.Jones left guard to CHI 7 for 2 yards (T.Gipson). | |
| 2-7-CHI 7 | (10:45) (Shotgun) A.Jones right guard to CHI 1 for 6 yards (R.Smith, A.Ogletree). | |
| 3-1-CHI 1 | (10:02) (Shotgun) Aa.Rodgers pass short middle to A.Lazard for 1 yard, TOUCHDOWN. M.Crosby extra point is GOOD, Center-H.Bradley, Holder-C.Bojorquez. | P7 |
| Timeout at 09:59. | | |
| | GB 7 CHI 7, 12 plays, 80 yards, 1 penalty, 6:14 drive, 5:01 elapsed | |
| M.Crosby kicks 62 | yards from GB 35 to CHI 3. J.Grant to CHI 29 for 26 yards (K.Hill). | |
| Chicago Bears at 9 | :59, (1st play from scrimmage 9:52) | |
| 1-10-CHI 29 | (9:52) (Shotgun) J.Fields pass incomplete short middle to C.Kmet. | |
| 2-10-CHI 29 | (9:49) (Shotgun) K.Herbert left guard to CHI 30 for 1 yard (D.Lowry). | |
| 3-9-CHI 30 | (9:04) (Shotgun) J.Fields sacked ob at CHI 26 for -4 yards (J.Garvin). | |
| 4-13-CHI 26 | (8:15) P.O'Donnell punts 48 yards to GB 26, Center-P.Scales. Am.Rodgers to GB 42 for 16 yards (A.Ogletree). | |
| Timeout at 08:03. | | |
| Green Bay Packers | s at 8:03 | |
| 1-10-GB 42 | (8:03) A.Dillon left guard pushed ob at CHI 22 for 36 yards (E.Jackson). | R8 |
| 1-10-CHI 22 | (7:18) A.Dillon left tackle to CHI 21 for 1 yard (R.Smith). | |
| | Timeout #2 by GB at 06:35. | |
| 2-9-CHI 21 | (6:35) Aa.Rodgers pass short left to A.Jones pushed ob at CHI 9 for 12 yards (R.Smith; Ja.Johnson). | P9 |
| 1-9-CHI 9 | (5:51) (Shotgun) A.Dillon left guard to CHI 15 for -6 yards (R.Quinn, K.Vildor). | |
| 2-15-CHI 15 | (5:05) (Shotgun) Aa.Rodgers pass incomplete short right to A.Lazard. | |
| 3-15-CHI 15 | (5:00) (Shotgun) Aa.Rodgers pass short right to E.St. Brown for 15 yards, TOUCHDOWN NULLIFIED by Penalty. | |
| | PENALTY on GB-E.St. Brown, Offensive Pass Interference, 10 yards, enforced at CHI 15 - No Play. Timeout #2 by CHI at 04:54. | |
| 3-25-CHI 25 | (4:54) (Shotgun) Aa.Rodgers pass short right to D.Adams to CHI 20 for 5 yards (A.Blackson). | |
| 4-20-CHI 20 | (4:13) M.Crosby 39 yard field goal is GOOD, Center-H.Bradley, Holder-C.Bojorquez. | |
| | GB 10 CHI 7, 7 plays, 38 yards, 3:54 drive, 10:51 elapsed | |
| M.Crosby kicks 60 | yards from GB 35 to CHI 5. J.Grant to CHI 32 for 27 yards (E.St. Brown). | |
| Chicago Bears at 4 | :09, (1st play from scrimmage 4:01) | |
| 1-10-CHI 32 | (4:01) K.Herbert left guard to CHI 35 for 3 yards (K.Keke). | |
| 2-7-CHI 35 | (3:22) J.Fields scrambles right guard to CHI 42 for 7 yards (R.Gary). | R8 |
| 1-10-CHI 42 | (2:30) (Shotgun) J.Fields pass short right to A.Robinson ran ob at CHI 47 for 5 yards (R.Douglas). | |
| Two-Minute Warnin | ng | |
| 2-5-CHI 47 | (2:00) (Shotgun) K.Herbert right guard to 50 for 3 yards (D.Campbell). | |
| 3-2-50 | (1:26) (Shotgun) J.Fields pass short middle to C.Kmet to GB 47 for 3 yards (D.Campbell). | P9 |
| 1-10-GB 47 | (1:04) (No Huddle, Shotgun) J.Fields pass short left to M.Goodwin pushed ob at GB 35 for 12 yards (R.Douglas). | P10 |
| 1-10-GB 35 | (:59) (Shotgun) J.Fields scrambles left guard to GB 31 for 4 yards (R.Douglas). | |
| 1-10-GB 35 | Penalty on GB-R.Douglas, Unnecessary Roughness, offsetting, enforced at GB 35 - No Play. Penalty on CH1-J.Daniels, Offensive Holding, offsetting. (:52) (Shotgun) K.Herbert left tackle to GB 33 for 2 yards (R.Gary, D.Campbell). | |
| 2-8-GB 33 3-8-GB 33 | (:33) (No Huddle, Shotgun) J.Fields pass incomplete deep left to A.Robinson. The Replay Official reviewed the incomplete pass ruling, and the play was Upheld. The ruling on the field stands. (:25) (Shotgun) PENALTY on CHI, Delay of Game, 5 yards, enforced at GB 33 - No Play. | |
| 3-6-GB 33 3-13-GB 38 | (:25) (Shotgun) J.Fields sacked at GB 48 for -10 yards (D.Lowry). | |
| J=1J=GD 30 | (122) (Shirigan) 3.1 tetus sakacu at OD 40 tot *10 yatus (D.E.OWIY). | |

Timeout #3 by GB at 00:20.

4-23-GB 48 (:20) P.O'Donnell punts 43 yards to GB 5, Center-P.Scales, downed by CHI-D.Bush.

Green Bay Packers at 0:11

1-10-GB 5 (:11) Aa.Rodgers kneels to GB 4 for -1 yards.

| END OF QUARTER | | Time | F | irst D | owns | | Efficiencies | | | |
|-------------------|-------|------|---|--------|------|---|--------------|--------|--|--|
| | Score | Poss | R | P | X | T | 3 Down | 4 Down | | |
| Green Bay Packers | 10 | 9:06 | 3 | 3 | 0 | 6 | 1/3 | 1/1 | | |
| Chicago Bears | 7 | 5:54 | 1 | 2 | 0 | 3 | 1/3 | 0/0 | | |

| | | Gr | | | | | ago bears a | it Solo | ier rieid | | | |
|-----------------------|----------------------------------|---------------|---------|---------|---------|-----------|-----------------|---------|------------------------|--------------|-----------|----|
| Play By Play | | | , | Thi | rd | Qu | arter | | | | 10/17/202 | 21 |
| CHI elects to Receive | and GB elects to defend the So | uth goal. | | | | | | | | | | |
| M.Crosby kicks 67 ya | rds from GB 35 to CHI -2. J.Gra | int to CHI | 28 for | 30 yaı | ds (E. | St. Bro | wn). | | | | | |
| Chicago Bears at 15: | 00, (1st play from scrimmage | 14:54) | | | | | | | | | | |
| 1-10-CHI 28 | (14:54) K.Herbert right tackle | to CHI 41 f | or 13 | yards | (D.Sav | age). C | GB-D.Savage | e was | injured during the pla | y. He is Out | R11 | l |
| 1-10-CHI 41 | (14:28) K.Herbert left tackle to | CHI 45 fo | r 4 ya | rds (R | .Gary) | | | | | | | |
| 2-6-CHI 45 | (13:53) J.Fields pass incomple | te short rigl | nt to I | C.Herb | ert. | | | | | | | |
| 3-6-CHI 45 | (13:48) (Shotgun) J.Fields scra | mbles left | guard | to CH | I 47 fc | r 2 yar | ds (J.Garvin) |). | | | | |
| 4-4-CHI 47 | (13:02) P.O'Donnell punts 43 y | ards to GB | 10, 0 | Center- | P.Scal | es. Am | .Rodgers to | GB 10 |) for no gain (D.Bush |). | | |
| Timeout at 12:54. | | | | | | | | | | | | |
| Green Bay Packers a | t 12:54 | | | | | | | | | | | |
| 1-10-GB 10 | (12:54) Aa.Rodgers pass short | left to D.A | dams | pushe | d ob at | GB 21 | for 11 yards | s (Ja.J | ohnson). | | P10 |) |
| 1-10-GB 21 | (12:16) (Shotgun) A.Jones left | guard to G | B 49 | for 28 | yards | (E.Jack | son, K.Macl | k). | | | R11 | l |
| 1-10-GB 49 | (11:32) A.Jones left tackle to 5 | 0 for 1 yard | d (R.C | Quinn; | E.Gol | dman). | | | | | | |
| 2-9-50 | (10:47) A.Jones left guard to C | HI 45 for 5 | yard | s (R.Sı | mith). | | | | | | | |
| 3-4-CHI 45 | (10:01) (Shotgun) Aa.Rodgers | pass incom | plete | short i | ight to | D.Ada | ams. | | | | | |
| | PENALTY on CHI-Ja.Johnson | , Defensive | Pass | Interfe | rence, | 4 yard | ls, enforced o | at CH | 1 45 - No Play. | | X12 | 2 |
| 1-10-CHI 41 | (9:57) Aa.Rodgers pass short r | ight to M.L | ewis | pushed | l ob at | CHI 32 | 2 for 9 yards | (Ta.G | ipson; R.Smith). | | | |
| 2-1-CHI 32 | (9:11) A.Dillon right tackle to | CHI 31 for | 1 yar | d (K.N | Iack). | | | | | | R13 | 3 |
| 1-10-CHI 31 | (8:21) Aa.Rodgers pass short r | ight to J.De | guara | pushe | d ob a | t CHI 2 | 7 for 4 yard | s (Ta. | Gipson). | | | |
| 2-6-CHI 27 | (7:41) (Shotgun) A.Jones left g | guard to CH | II 22 f | or 5 ya | ards (T | a.Gips | on). | | | | | |
| 3-1-CHI 22 | (6:55) Aa.Rodgers pass short le | eft to A.Jor | es pu | shed o | b at Cl | HI 12 fo | or 10 yards (| (S.Kan | nara). | | P14 | 1 |
| 1-10-CHI 12 | (6:09) Aa.Rodgers pass short | left to A.J | ones | for 12 | yards | , TOU | CHDOWN. | | | | P15 | 5 |
| | M.Crosby extra point is GOOI | O, Center-H | .Brad | ley, H | older-0 | C.Bojor | quez. | | | | | |
| Timeout at 06:00. | | | | | | | | | | | | |
| | GB 1 | 7 CHI 7, 1 | 10 pla | ys, 90 | yards | , 1 pen | alty, 6:54 d | lrive, | 9:00 elapsed | | | |
| | rds from GB 35 to end zone, To | uchback. | | | | | | | | | | |
| Chicago Bears at 6:0 | | | | | | | | | | | | |
| 1-10-CHI 25 | (6:00) K.Herbert right tackle to | | - | | | | | | | | | |
| 2-8-CHI 27 | (5:20) (Shotgun) J.Fields pass | | | | | | - | | | | P12 | 2 |
| 1-10-CHI 35 | (4:40) A.Bars reported in as eli | - | - | | - | | - | - | | | | |
| 2-10-CHI 35 | (4:36) (Shotgun) J.Fields pass | | | | - | | | | | | P13 | |
| 1-10-CHI 46 | (4:01) A.Bars reported in as eli | - | | | - | | at GB 43 for | r 11 ya | ards (O.Burks). | | R14 | ļ |
| 1-10-GB 43 | (3:25) K.Herbert right tackle to | | - | | | | | | | | | |
| 2-7-GB 40 | (2:43) A.Bars reported in as eli | | | | | | right to A.F | Robins | on. | | | |
| 3-7-GB 40 | (2:37) (Shotgun) J.Fields pass | - | | - | | - | | | | | | |
| 4-7-GB 40 | (2:32) P.O'Donnell punts 27 ya | ards to GB | 13, C | enter-F | Scale. | s, fair c | atch by Am. | .Rodg | ers. | | | |
| Timeout at 02:25. | | | | | | | | | | | | |
| Green Bay Packers a | | | | | | | | | | | | |
| 1-10-GB 13 | (2:25) Aa.Rodgers pass incomp | | | | | | | | | | | |
| 2-10-GB 13 | (2:20) (Shotgun) Aa.Rodgers p | | | | | | | | 4 yards (R.Smith). | | P16 | j |
| 1-10-GB 27 | (1:42) (Shotgun) A.Dillon left | | | - | | | | | | | | |
| 2-9-GB 28 | (:56) (Shotgun) Aa.Rodgers pa | - | | - | | | | tree). | | | | |
| 3-9-GB 28 | (:52) (Shotgun) Aa.Rodgers sa | | | - | | | | | | | | |
| 4-19-GB 18 | (:10) C.Bojorquez punts 82 yan | | | | | dley, T | | | | | | |
| END OF QUARTER | Score | Time Poss | Fi R | irst Do | wns | Т | Effic 3 Down | iencie | s Down | | | |
| Green Bay Packers | Score 17 | 9:19 | 2 | 4 | 1 | 7 | 3 Down 1/2 | | 0/0 | | | |
| Chicago Bears | 7 | 5:41 | 2 | 2 | 0 | 4 | 0/2 | | 0/0 | | | |
| | | | | | | | | | | | | |

| | Green Bay Packers vs Chicago Bears at Soldier Field | |
|---------------------|---|------------|
| Play By Play | Fourth Quarter | 10/17/2021 |
| Chicago Bears cont | inued. | |
| Chicago Bears at 1 | 5:00 | |
| 1-10-CHI 20 | (15:00) K.Herbert left tackle to CHI 26 for 6 yards (H.Black). | |
| 2-4-CHI 26 | (14:23) (Shotgun) K.Herbert left guard to CHI 27 for 1 yard (K.Keke). | |
| 3-3-CHI 27 | (13:41) (Shotgun) J.Fields pass deep middle to A.Robinson to CHI 47 for 20 yards (H.Black). | P15 |
| 1-10-CHI 47 | (12:57) J.Fields pass deep middle to C.Kmet to GB 32 for 21 yards (H.Black). | P16 |
| 1-10-GB 32 | (12:21) A.Bars reported in as eligible. K.Herbert right tackle to GB 30 for 2 yards (D.Lowry). | |
| 2-8-GB 30 | (11:39) J.Fields scrambles left end pushed ob at GB 16 for 14 yards (D.Campbell). | R17 |
| 1-10-GB 16 | (10:57) K.Herbert left tackle for 16 yards, TOUCHDOWN NULLIFIED by Penalty. | |
| | PENALTY on CHI-S.Mustipher, Offensive Holding, 10 yards, enforced at GB 16 - No Play. | |
| 1-20-GB 26 | (10:52) (Shotgun) J.Fields pass short left to A.Robinson pushed ob at GB 18 for 8 yards (D.Campbell). | |
| 2-12-GB 18 | (10:14) (Shotgun) J.Fields pass short middle to C.Kmet to GB 8 for 10 yards (A.Amos). | |
| 3-2-GB 8 | (9:33) A.Bars reported in as eligible. K.Herbert right tackle to GB 5 for 3 yards (T.Lancaster). | R18 |
| 1-5-GB 5 | (8:49) (Shotgun) J.Fields pass short right to D.Mooney for 5 yards, TOUCHDOWN. | P19 |
| | C.Santos extra point is GOOD, Center-P.Scales, Holder-P.O'Donnell. | |
| Timeout at 08:44. | | |
| | GB 17 CHI 14, 10 plays, 80 yards, 6:16 drive, 6:16 elapsed | |
| C.Santos kicks 65 y | ards from CHI 35 to end zone, Touchback. | |
| Green Bay Packer | s at 8:44 | |
| 1-10-GB 25 | (8:44) (Shotgun) A.Jones right tackle to GB 25 for no gain (R.Quinn). | |
| 2-10-GB 25 | (8:05) Aa.Rodgers pass short middle to A.Lazard to GB 38 for 13 yards (K.Vildor). | P17 |
| 1-10-GB 38 | (7:21) Aa.Rodgers pass incomplete deep right. | |
| 2-10-GB 38 | (7:15) (Shotgun) Aa.Rodgers pass deep right to D.Adams pushed ob at CHI 21 for 41 yards (E.Jackson). | P18 |
| | Timeout #1 by GB at 06:11. | |
| 1-10-CHI 21 | (6:11) Aa.Rodgers pass short left to M.Lewis to CHI 13 for 8 yards (E.Jackson). | |
| 2-2-CHI 13 | (5:23) A.Jones right tackle to CHI 6 for 7 yards (E.Jackson). | R19 |
| 1-6-CHI 6 | (4:38) (Shotgun) Aa.Rodgers scrambles right end for 6 yards, TOUCHDOWN. | R20 |
| | M.Crosby extra point is GOOD, Center-H.Bradley, Holder-C.Bojorquez. | |
| Timeout at 04:30. | | |
| | GB 24 CHI 14, 7 plays, 75 yards, 4:14 drive, 10:30 elapsed | |
| M.Crosby kicks 65 | yards from GB 35 to CHI 0. A.Pierce to CHI 27 for 27 yards (T.Davis). | |
| PENALTY on GB-K | Hill, Unnecessary Roughness, 15 yards, enforced at CHI 27. | |
| Chicago Bears at 4 | 3:30, (1st play from scrimmage 4:24) | |
| 1-10-CHI 42 | (4:24) (Shotgun) J.Fields pass incomplete short left to D.Mooney. | |
| 2-10-CHI 42 | (4:18) (Shotgun) J.Fields scrambles left guard pushed ob at GB 42 for 16 yards (R.Douglas). | R20 |
| 1-10-GB 42 | (4:09) (Shotgun) J.Fields pass short left to M.Goodwin ran ob at GB 33 for 9 yards (R.Douglas). | |
| | PENALTY on CHI-J.Daniels, Ineligible Downfield Pass, 5 yards, enforced at GB 42 - No Play. | |
| 1-15-GB 47 | (4:05) (Shotgun) J.Fields pass short left to D.Mooney to GB 32 for 15 yards (R.Douglas). | P21 |
| 1-10-GB 32 | (3:39) (No Huddle, Shotgun) J.Fields sacked at GB 44 for -12 yards (K.Clark). | |
| | Timeout #2 by GB at 03:12. | |
| 2-22-GB 44 | (3:12) (Shotgun) J.Fields pass short right to K.Herbert pushed ob at GB 37 for 7 yards (K.Barnes). | |
| 3-15-GB 37 | (3:02) (Shotgun) J.Fields sacked at GB 48 for -11 yards (K.Clark). | |
| | Timeout #3 by GB at 02:26. | |
| 4-26-GB 48 | (2:26) (Shotgun) J.Fields pass incomplete deep right. | |
| | Penalty on CHI-E.Wilkinson, Offensive Holding, declined. | |
| Green Bay Packer | | |
| 1-10-GB 48 | (2:14) A.Dillon right tackle to CHI 44 for 8 yards (R.Smith). | |
| | Timeout #1 by CHI at 02:10. | |
| | | |

R21

2-2-CHI 44

Two-Minute Warning

(2:10) A.Dillon left tackle to CHI 41 for 3 yards (R.Smith; X.Crawford).

| 1-10-CHI 41 | (2:00) A.Dillon right guard to CHI 32 for 9 yards (E.Jackson; D.Houston-Carson). | |
|-------------|--|-----|
| | Timeout #2 by CHI at 01:53. | |
| 2-1-CHI 32 | (1:53) A.Dillon right guard to CHI 29 for 3 yards (D.Houston-Carson; E.Goldman). | R22 |
| | Timeout #3 by CHI at 01:48. | |
| 1-10-CHI 29 | (1:48) Aa.Rodgers kneels to CHI 31 for -2 yards. | |
| 2-12-CHI 31 | (1:07) Aa.Rodgers kneels to CHI 32 for -1 yards. | |
| | | |

| 3-13-CHI 32 | (:29) Aa.Rodgers kneels to C | HI 33 for - | l yards | | | | | | | |
|--------------------------|------------------------------|-------------|---------|--------|------|---|--------------|--------|--|--|
| END OF QUARTER | | Time | F | irst D | owns | | Efficiencies | | | |
| | Score | Poss | R | P | X | T | 3 Down | 4 Down | | |
| Green Bay Packers | 24 | 6:28 | 4 | 2 | 0 | 6 | 0/1 | 0/0 | | |
| Chicago Bears | 14 | 8:32 | 3 | 4 | 0 | 7 | 2/3 | 0/1 | | |

Miscellaneous Statistics Report

Green Bay Packers vs Chicago Bears 10/17/2021 at Soldier Field

Ten Longest Plays for Green Bay Packers

| Tell Lu | nyesi | Plays IUI GIE | en bay Fackers |
|---------|-------|---------------|--|
| Yards | Qtr | Play Start | Play Description |
| 41 | 4 | 2-10-GB 38 | (7:15) (Shotgun) Aa.Rodgers pass deep right to D.Adams pushed ob at CHI 21 for 41 yards (E.Jackson). |
| 36 | 2 | 1-10-GB 42 | (8:03) A.Dillon left guard pushed ob at CHI 22 for 36 yards (E.Jackson). |
| 32 | 2 | 2-10-GB 46 | (13:34) (Shotgun) Aa.Rodgers pass short middle to D.Adams to CHI 22 for 32 yards (Ja.Johnson). |
| 28 | 3 | 1-10-GB 21 | (12:16) (Shotgun) A.Jones left guard to GB 49 for 28 yards (E.Jackson, K.Mack). |
| 16 | 1 | 1-5-GB 29 | (14:54) (Shotgun) Aa.Rodgers scrambles right end ran ob at GB 45 for 16 yards (Ta.Gipson). |
| 15 | 1 | 1-10-GB 20 | (1:13) Aa.Rodgers pass incomplete short right [M.Edwards]. PENALTY on CHI-M.Edwards, Unsportsmanlike Conduct, 15 yards, enforced at GB 20. |
| 14 | 3 | 2-10-GB 13 | (2:20) (Shotgun) Aa.Rodgers pass short left to Am.Rodgers pushed ob at GB 27 for 14 yards (R.Smith). |
| 13 | 1 | 2-4-CHI 49 | (13:33) (Shotgun) Aa.Rodgers pass short right to A.Lazard to CHI 36 for 13 yards (X.Crawford). |
| 13 | 4 | 2-10-GB 25 | (8:05) Aa.Rodgers pass short middle to A.Lazard to GB 38 for 13 yards (K.Vildor). |
| 12 | 2 | 2-9-CHI 21 | (6:35) Aa.Rodgers pass short left to A.Jones pushed ob at CHI 9 for 12 yards (R.Smith; Ja.Johnson). |
| | | | |

Ten Longest Plays for Chicago Bears

Touchdown Scoring Information

Yards Qtr Play Start Play Description

| | | | , |
|----|---|-------------|---|
| 25 | 1 | 1-10-CHI 15 | (4:25) (Shotgun) K.Herbert right guard pushed ob at CHI 40 for 25 yards (D.Savage). GB-K.Clark was injured during the play. |
| 21 | 4 | 1-10-CHI 47 | (12:57) J.Fields pass deep middle to C.Kmet to GB 32 for 21 yards (H.Black). |
| 20 | 1 | 3-3-GB 47 | (8:09) (Shotgun) J.Fields pass deep left to A.Robinson pushed ob at GB 27 for 20 yards (A.Amos). |
| 20 | 4 | 3-3-CHI 27 | (13:41) (Shotgun) J.Fields pass deep middle to A.Robinson to CHI 47 for 20 yards (H.Black). |
| 16 | 4 | 2-10-CHI 42 | (4:18) (Shotgun) J.Fields scrambles left guard pushed ob at GB 42 for 16 yards (R.Douglas). |
| 15 | 1 | 1-10-CHI 31 | (10:10) J.Fields pass short right to C.Kmet to CHI 46 for 15 yards (D.Savage). |
| 15 | 4 | 1-15-GB 47 | (4:05) (Shotgun) J.Fields pass short left to D.Mooney to GB 32 for 15 yards (R.Douglas). |
| 14 | 4 | 2-8-GB 30 | (11:39) J.Fields scrambles left end pushed ob at GB 16 for 14 yards (D.Campbell). |
| 13 | 3 | 1-10-CHI 28 | (14:54) K.Herbert right tackle to CHI 41 for 13 yards (D.Savage). GB-D.Savage was injured during the play. He is Out. |
| 12 | 2 | 1-10-GB 47 | (1:04) (No Huddle, Shotgun) J.Fields pass short left to M.Goodwin pushed ob at GB 35 for 12 yards (R.Douglas). |
| | | | |

Defense Special Teams

| VISITOR HOME | Green Bay Packers Chicago Bears | | | | | 3 | | 0 | | 0 | | | | | |
|---------------------|---------------------------------|----|----------------|--------|------|---------|------|----------------|----------------|----|----|-----------|----------|------|--------|
| Player S Club Pl | coring Information layer | TD | Rush | Rec KO |) TD | Punt In | t TD | Fum | Misc | FG | ХP | 2Pt | | Sfty | Points |
| GB Aa | a.Rodgers | 0 | TD 1 | 0 | 0 | 0 | 0 | TD 0 | TD 0 | 0 | 0 | Rush 0 | Rec 0 | 0 | 6 |
| | Jones | 0 | 0 | 1 | 0 | 0 | 0 | 0 | 0 | 0 | 0 | 0 | 0 | 0 | 6 |
| GB A. | Lazard | 0 | 0 | 1 | 0 | 0 | 0 | 0 | 0 | 0 | 0 | 0 | 0 | 0 | 6 |

| GB | M.Crosby | 0 | 0 | 0 | 0 | 0 | 0 | 0 | 0 | 1 | 3 | 0 | 0 | 0 |
|--------|---------------|---------|-----|----|---|--------|-------|------|---|---|-----|------|-----|---|
| CHI | K.Herbert | 0 | 1 | 0 | 0 | 0 | 0 | 0 | 0 | 0 | 0 | 0 | 0 | 0 |
| CHI | D.Mooney | 0 | 0 | 1 | 0 | 0 | 0 | 0 | 0 | 0 | 0 | 0 | 0 | 0 |
| CHI | C.Santos | 0 | 0 | 0 | 0 | 0 | 0 | 0 | 0 | 0 | 2 | 0 | 0 | 0 |
| Poss | ession Detail | First H | alf | | | Seco | nd Ha | alf | | | | Game | 2 | |
| | | Visitor | Hon | ne | | Visito | r | Home | | | Vis | itor | Hom | е |
| Large | st Lead | 3 | | 7 | | 1 | 0 | 0 | | | | 10 | | 7 |
| Drives | s Leading | 1 | | 1 | | | 4 | 0 | | | | 5 | | 1 |
| | | | _ | | | | _ | | | | | | | _ |


| | Visitor | Home | Visitor | Home | Visitor | Home |
|-----------------------------|---------|------|---------|-------|---------|-------|
| Largest Lead | 3 | 7 | 10 | 0 | 10 | 7 |
| Drives Leading | 1 | 1 | 4 | 0 | 5 | 1 |
| Time of Possession Leading | 0:11 | 3:12 | 15:47 | 0:00 | 15:58 | 3:12 |
| Largest Deficit | -7 | -3 | 0 | -10 | -7 | -10 |
| Drives Trailing | 2 | 1 | 0 | 4 | 2 | 5 |
| Time of Possession Trailing | 8:34 | 3:58 | 0:00 | 14:13 | 8:34 | 18:11 |
| Times Score Tied Up | | 1 | | 0 | | 1 |
| Lead Changes | | 2 | | 0 | | 2 |

Playtime Percentage

Percent of playtime per player on offense, defense and special teams (Unofficial)

| | Green Bay Packers | | | | | | Chicago Bears | | | | | | |
|----------------|-------------------|---------|---------|-----------|-------|-------------------|---------------|----------|------|------|-----|---------|----------------------|
| | | Offense | Defense | Special ' | Teams | 1 | | Offe | ense | Defe | nse | Special | Teams |
| J Runyan | G | 59 100% | | 4 | 19% | C Whitehair | G | 61 | 100% | | | 2 | 10% |
| R Newman | Т | 59 100% | | 4 | 19% | E Wilkinson | Т | 61 | 100% | | | 2 | 10% |
| A Rodgers | QB | 59 100% | | | | J Daniels | G | 61 | 100% | | | 2 | 10% |
| B Turner | Т | 59 100% | | | | S Mustipher | С | 61 | 100% | | | 2 | 10% |
| E Jenkins | G | 59 100% | | | | J Peters | Т | | 100% | | | | |
| L Patrick | G | 55 93% | | 3 | 14% | J Fields | QB | | 100% | | | | |
| A Lazard | WR | 50 85% | | 3 | 14% | | WR | 57 | 93% | | | | |
| D Adams | WR | 50 85% | | | | A Robinson | WR | 56 | 92% | | | | |
| M Lewis | TE | 40 68% | | | | K Herbert | RB | 54 | 89% | | | | |
| R Tonyan | TE | 37 63% | | | | C Kmet | TE | 48 | 79% | | | 7 | 33% |
| A Jones | RB | 35 59% | | | | M Goodwin | WR | 29 | 48% | | | , | 3370 |
| A Dillon | RB | 25 42% | | 9 | 43% | | TE | 19 | 31% | | | | |
| R Cobb | WR | 23 39% | | | | 3 Granam | WR | 15 | 25% | | | 1 | 5% |
| J Deguara | TE | 15 25% | | 18 | 86% | D Byrd | | | | | | | |
| E St. Brown | WR | 12 20% | | 13 | 62% | J James A Bars | TE | 11 10 | 18% | | | 7 2 | 33% 10% |
| A Rodgers | WR | 6 10% | | 6 | 29% | A bais | G | | 16% | | | | |
| J Myers | С | 4 7% | | | | A Pierce | RB | 3 | 5% | | | 2 | 10% |
| J Winfree | WR | 2 3% | | | | J Grant | WR | 2 | 3% | | | 6 | 29% |
| E Stokes | СВ | | 61 100% | 5 1 | 5% | R Nall | RB | 1 | 2% | | | 14 | 67% |
| D Campbell | LB | | 61 100% | | 5% | R Smith | LB | | | 59 1 | | 5 | 24% |
| A Amos | FS | | 61 100% | | | K Vildor | CB | | | 59 1 | | 5 | 24% |
| R Douglas | СВ | | 52 85% | | 33% | J Johnson | CB | | | 59 1 | 00% | 1 | 5% |
| K Clark | NT | | 50 82% | | 0070 | E Jackson | SS | | | 59 1 | 00% | | |
| R Gary | LB | | 49 80% | | 5% | K Mack | LB | | | | 81% | | |
| D Lowry | DE | | 46 75% | | 29% | R Quinn | LB | | | 47 | 80% | 1 | 5% |
| C Sullivan | СВ | | 46 75% | | 19% | A Ogletree | LB | | | 44 | 75% | 5 | 24% |
| J Garvin | LB | | 44 72% | | 29% | T Gipson | FS | | | 40 | 68% | 1 | 5% |
| H Black | SS | | 37 61% | | 81% | B Nichols | DE | | | 38 | 64% | 5 | 24% |
| D Savage | SS | | 31 51% | | 0170 | X Crawford | CB | | | 37 | 63% | 11 | 52% |
| K Keke | DE | | 26 43% | | 14% | D Houston-Carson | FS | | | 34 | 58% | 18 | 86% |
| O Burks | LB | | 19 319 | | 81% | A Blackson | DT | | | 29 | 49% | 5 | 24% |
| T Lancaster | NT | | 19 31% | | 33% | E Goldman | NT | | | 27 | 46% | 4 | 19% |
| J Smith | LB | | 17 28% | | | A Hicks | DT | | | 24 | 41% | | |
| K Barnes | LB | | 13 21% | | 38% | T Gipson | LB | | | 18 | 31% | 1 | 5% |
| L Hamilton | LB | | 12 20% | | 0070 | M Edwards | DT | | | 11 | 19% | 4 | 19% |
| I Yiadom | СВ | | 9 15% | | 43% | D Trevathan | LB | | | 9 | 15% | | |
| P Smith | LB | | 8 13% | | 1070 | S Kamara | LB | | | 5 | 8% | 10 | 48% |
| T Slaton | DT | | 7 119 | | 29% | D Bush | SS | | | 2 | 3% | 14 | 67% |
| S Jean-Charles | СВ | | 3 5% | | 71% | C Jones | LB | | | | | 18 | 86% |
| T Summers | LB | | 3 3/ | 16 | 76% | J lyiegbuniwe | LB | | | | | 18 | 86% |
| K Hill | RB | | | 11 | 52% | M Christian | SS | | | | | 15 | 71% |
| M Crosby | K | | | 9 | 43% | | TE | | | | | 14 | 67% |
| T Davis | TE | | | 8 | 38% | D Shelley | СВ | | | | | 10 | 48% |
| H Bradley | LS | | | 7 | 33% | P O'Donnell | Р | | | | | 6 | 29% |
| C Bojorquez | P | | | 7 | 33% | P Scales | LS | | | | | 6 | 29% |
| o bojorquez | | | | , | 33 /0 | | - | | | | | • | - · · · - |

| Y Nijman | T | 4 | 19% C Santos | K | 5 | 24% |
|----------|---|---|--------------|---|---|-----|
| J Hanson | С | 1 | 5% D Eiselen | G | 2 | 10% |



UPDATED BIOGRAPHIES



Ht: 6-1 | Wt: 215 | Born: December 24, 1992 | NFL Games Played/Started: 106/99 | Acquired: D2-14

- Set a franchise single-season record with 115 receptions in 2020 and tied WR Sterling Sharpe (1994) for the most receiving TDs in a season in team history with a league-best 18, becoming the first player in NFL history with 100-plus receptions and 18-plus receiving TDs in a season.
- Earned first-team All-Pro honors from *The Associated Press* last season, becoming the first Green Bay WR to receive first-team recognition since Antonio Freeman in 1998, and was selected to his fourth straight Pro Bowl (2017-20) as he joined

- team recognition since Antonio Freeman in 1998, and was selected to his fourth straight Pro Bowl (2017-20) as he joined James Lofton (1980-85) as the only WRs in team history to be selected in four-plus consecutive seasons. Led the NFL in receiving TDs, receiving yards per game (98.1) and receptions per game (8.2) in 2020, becoming the first NFL player to lead the league in all three categories since Sharpe in 1992. Leads the NFL in receiving TDs (60), red-zone receiving TDs (45) and games with at least one TD catch (45) since 2016. Was the only player in the league to rank in the top five in the NFL in receiving yards per game and receptions per game in each of the last three seasons (2018-20).
- Has posted 10-plus catches in a game 16 times in his career, the most in team history (Sharpe and WR Donald Driver, seven each)
- Registered 546 receptions from 2014-20, the second most in franchise history by a player in his first seven NFL seasons behind only Sharpe (595). Reached 500 catches in his 95th career game, the fastest in team history (Sharpe, 96). Posted 62 receiving TDs in his first 100 games in the league, tied for No. 9 in league history.
- » Ranks No. 3 in franchise history in receptions (592), No. 4 in receiving TDs (64) and No. 6 in receiving yards (7,236).

2021 SEASON: Has started all six games and leads the team with 46 receptions for 668 yards (14.5 avg.) and two TDs...Leads the league in receiving yards, and his yardage total is the third most through the first six games of the season behind only Don Hutson's totals in 1942 (819) and 1945 (675)...Is tied for the NFL lead in receptions, the second most in team annals through six contests behind only his total of 47 in 2018...Is tied for the league lead with 31 receiving first downs and has posted an NFL-best 12 receptions of 20-plus yards...Al New Orleans (Sept. 12): Started and played 40 of 57 snaps, pacing the team with five receptions for 56 yards (11.2 avg.). Hauled in a 31-yard pass down to the New Orleans 21 with seven seconds remaining in the first half to set up K Mason Crosby's 39-yard field goal. With his five catches on the day, brought his career reception total to 551 as he moved past WR Jordy Nelson (550) for No. 3 in team history...Vs. Detroit (Sept. 20): Started and appeared on 57 of 65 snaps, leading the team with eight receptions for 121 yards (15.1 avg.), the 24th 100-yard receiving game of his career as he moved into a tie with WR Don Hutson for the fourth most in team history. It also marked his 14th career game with eight-plus catches and 100-plus receiving yards, the second most by a Packer since 1950 (WR Sterling Sharpe, 17). Posted a 50-yard reception on a third-and-12 early in the third quarter to the Detroit 26, his sixth straight season recording at least one catch of 50-plus yards...At San Francisco (Sept. 26): Started and played 56 of 63 snaps, leading the team with 12 receptions for 132 yards (11.0 avg.) and a TD. It marked his sixth career game with 12-plus receptions, with Hutson (two games) the only other player in franchise history to do so more than once. Posted a 1-yard TD catch in the first quarter, going in motion before coming back to make the wide-open catch in the flat. After being shaken up on a deep pass down the middle midway through the fourth quarter, returned to m remaining in the fourth quarter to extend Green Bay's drive and take time off the clock. It marked his 16th consecutive game with five-plus receptions, the longest current streak in the league and No. 2 in team history behind only Sharpe's 18-game streak in 1993-94...At Cincinnati (Oct. 10): Started and played 58 of 64 snaps, posting 11 receptions for a career-high 206 yards (18.7 avg.) and a TD, the most receiving yards by a Packer since Netson registered 209 yards vs. the N.Y. Jets on Sept. 14, 2014. Recorded a career-high six receptions (59, 34, 24, 22, 20, 17) of 16-plus yards, the most by a Packer since WR Bill Schroeder had six vs. Indianapolis on Nov. 19, 2000. It marked the 26th 100-yard receiving game of his career as he moved past Nelson (25) for sole possession of the No. 3 spot in franchise history. Matched his season high with nine receiving first downs. The performance was his seventh game since 2020 with 10-plus receptions, 100-plus receiving vards and a receiving TD, three more than any other player in the league over that span. Became only the second Packer (Hutson, 1942) to post 10-plus catches, 100-plus receiving yards and a receiving TD in back-to-back road games...At Chicago (Oct. 17): Started and played 50 of 59 snaps, leading the team with 89 receiving yards on four catches (22.3 avg.). Midway through the fourth quarter, came out of the slot and beat CB Jaylon Johnson off the line before hauling in a pass down the sideline for a 41-vard oain to the Chicago 21. the line before hauling in a pass down the sideline for a 41-yard gain to the Chicago 21.

REGULAR-SEASON COMPARISON: RECEIVING - WASHINGTON FOOTBALL TEAM

| DATE | OPP | W/L | GP/GS | REC | YDS. | AVG. | TD | LG | TGTS | YAC |
|--------|--------------|-----|-------|-----|------|------|----|----|------|-----|
| 11/20/ | 16 GB @ WAS | L | S | 3 | 42 | 14.0 | 0 | 37 | 6 | 29 |
| 9/23/1 | 8 GB @ WAS | L | S | 7 | 52 | 7.4 | 1 | 16 | 9 | 19 |
| 12/8/1 | 9 GB vs. WAS | W | S | 4 | 41 | 10.3 | 0 | 15 | 6 | 12 |
| TOTAL | .S | 1/2 | 3/3 | 14 | 135 | 9.6 | 1 | 37 | 21 | 60 |

POSTSFASON COMPARISON: RECEIVING . WASHINGTON FOOTBALL TEAM

| ı | DATE | OPP | W/L | GP/GS | REC | YDS. | AVG. | TD | LG | TGTS | YAC |
|---|---------|----------|-----|-------|-----|------|------|----|----|------|-----|
| - | 1/10/16 | GB @ WAS | W | Р | 4 | 48 | 12.0 | 1 | 20 | 4 | 22 |
| - | TOTALS | | 1/0 | 1/0 | 4 | 48 | 12.0 | 1 | 20 | 4 | 22 |

2021 GREEN BAY PACKERS

| DAV | DAVANTE ADAMS' NFL REGULAR-SEASON RECEIVING STATISTICS | | | | | | | | | |
|--------|--|----|----|-----|-------|------|-----|----|--|--|
| | RECEIVING | | | | | | | | | |
| DATE | TEAM | GP | GS | NO. | YDS. | AVG. | LG | TD | | |
| 2014 | Packers | 16 | 11 | 38 | 446 | 11.7 | 45 | 3 | | |
| 2015 | Packers | 13 | 12 | 50 | 483 | 9.7 | 40 | 1 | | |
| 2016 | Packers | 16 | 15 | 75 | 997 | 13.3 | 66t | 12 | | |
| 2017 | Packers | 14 | 14 | 74 | 885 | 12.0 | 55t | 10 | | |
| 2018 | Packers | 15 | 15 | 111 | 1,386 | 12.5 | 57 | 13 | | |
| 2019 | Packers | 12 | 12 | 83 | 997 | 12.0 | 58 | 5 | | |
| 2020 | Packers | 14 | 14 | 115 | 1,374 | 11.9 | 56t | 18 | | |
| 2021 | Packers | 6 | 6 | 46 | 668 | 14.5 | 59 | 2 | | |
| NFL TO | NFL TOTALS 106 99 592 7,236 12.2 66t 64 | | | | | | | | | |

| DAV | ANTE ADA | AMS' NFL | . POST | SEASON RECEIV | ING STATISTI | CS | | | | |
|--------|-----------|----------|--------|---------------|--------------|------|-----|----|--|--|
| | RECEIVING | | | | | | | | | |
| DATE | TEAM | GP | GS | NO. | YDS. | AVG. | LG | TD | | |
| 2014 | Packers | 2 | 2 | 8 | 124 | 15.5 | 46t | 1 | | |
| 2015 | Packers | 1 | 0 | 4 | 48 | 12.0 | 20 | 1 | | |
| 2016 | Packers | 3 | 3 | 16 | 217 | 13.6 | 32 | 2 | | |
| 2019 | Packers | 2 | 2 | 17 | 298 | 17.5 | 65 | 2 | | |
| 2020 | Packers | 2 | 2 | 18 | 133 | 7.4 | 21 | 2 | | |
| NFL TO | OTALS | 10 | 9 | 63 | 820 | 13.0 | 65 | 8 | | |

| SINGLE-GAMI | E HIGHS: RECEIVING | | |
|--------------------|---|-------------------|---|
| Receptions | 14 at Minnesota Vikings, Sep 13, 2020 | All-Purpose Yards | 206 at Cincinnati Bengals, Oct 10, 2021 |
| | 13 at Houston Texans, Oct 25, 2020 | | 196 at Houston Texans, Oct 25, 2020 |
| | 2 more at 13. | Most TDs | 3 vs. Tennessee Titans, Dec 27, 2020 |
| Receiving Yards | 206 at Cincinnati Bengals, Oct 10, 2021 | | 3 vs. Minnesota Vikings, Nov 01, 2020 |
| | 196 at Houston Texans, Oct 25, 2020 | Receiving Average | 26.6 at Los Angeles Rams, Oct 28, 2018 |
| Longest Receptions | 66t vs. Seattle Seahawks, Dec 11, 2016 | | 26.0 vs. Seattle Seahawks, Dec 11, 2016 |
| | 59 at Cincinnati Bengals, Oct 10, 2021 | | 1 more at 26.0. |
| Receiving TDs | 3 vs. Tennessee Titans, Dec 27, 2020 | | |

| | 3 vs. Minnesota Vikings, Nov 01, 2020 | | |
|--------------------|--|-------------------|--|
| SINGLE-GAM | E HIGHS - POSTSEASON: RECEIV | VING | |
| Receptions | 9 vs. Tampa Bay Buccaneers, Jan 24, 2021 9 vs. Los Angeles Rams, Jan 16, 2021 1 more at 9. | Receiving TDs | 2 vs. Seattle Seahawks, Jan 12, 2020 1 vs. Tampa Bay Buccaneers, Jan 24, 2021 5 more at 1. |
| Receiving Yards | 160 vs. Seattle Seahawks, Jan 12, 2020 138 at San Francisco 49ers, Jan 19, 2020 | All-Purpose Yards | 160 vs. Seattle Seahawks, Jan 12, 2020 138 at San Francisco 49ers, Jan 19, 2020 |
| Longest Receptions | 65 at San Francisco 49ers, Jan 19, 2020 46t vs. Dallas Cowboys, Jan 11, 2015 | Most TDs | 2 vs. Seattle Seahawks, Jan 12, 2020 1 vs. Tampa Bay Buccaneers, Jan 24, 2021 5 more at 1. |

100-YARD RECEIVING GAMES (26): REGULAR-SEASON

| DATE | TEAM | NO. | YDS. | AVG. | LG | TD |
|----------|----------------|-----|------|------|-----|----|
| 11/30/14 | PATRIOTS | 6 | 121 | 20.2 | 45 | 0 |
| 10/20/16 | BEARS | 13 | 132 | 10.2 | 24 | 2 |
| 11/13/16 | at Titans | 6 | 156 | 26.0 | 46 | 0 |
| 11/28/16 | at Eagles | 5 | 113 | 22.6 | 50 | 2 |
| 12/11/16 | SEAHAWKS | 4 | 104 | 26.0 | 66t | 1 |
| 11/19/17 | RAVENS | 8 | 126 | 15.8 | 33 | 0 |
| 10/07/18 | at Lions | 9 | 140 | 15.6 | 30 | 1 |
| 10/15/18 | 49ERS | 10 | 132 | 13.2 | 38 | 2 |
| 10/28/18 | at Rams | 5 | 133 | 26.6 | 48 | 0 |
| 11/15/18 | at Seahawks | 10 | 166 | 16.6 | 57 | 0 |
| 12/16/18 | at Bears | 8 | 119 | 14.9 | 28 | 0 |
| 09/15/19 | VIKINGS | 7 | 106 | 15.1 | 39 | 0 |
| 09/26/19 | EAGLES | 10 | 180 | 18.0 | 58 | 0 |
| 11/10/19 | PANTHERS | 7 | 118 | 16.9 | 38 | 0 |
| 12/15/19 | BEARS | 7 | 103 | 14.7 | 34 | 1 |
| 12/23/19 | at Vikings | 13 | 116 | 8.9 | 18 | 0 |
| 09/13/20 | at Vikings | 14 | 156 | 11.1 | 40 | 2 |
| 10/25/20 | at Texans | 13 | 196 | 15.1 | 45t | 2 |
| 11/05/20 | at 49ers | 10 | 173 | 17.3 | 49 | 1 |
| 11/22/20 | at Colts | 7 | 106 | 15.1 | 33 | 1 |
| 12/06/20 | EAGLES | 10 | 121 | 12.1 | 42 | 2 |
| 12/13/20 | at Lions | 7 | 115 | 16.4 | 56t | 1 |
| 12/27/20 | TITANS | 11 | 142 | 12.9 | 32 | 3 |
| 09/20/21 | LIONS | 8 | 121 | 15.1 | 50 | 0 |
| 09/26/21 | at 49ers | 12 | 132 | 11.0 | 25 | 1 |
| 10/10/21 | at Bengals | 11 | 206 | 18.7 | 59 | 1 |
| | RD RECEIVING (| | | | | |
| DATE | TEAM | NO. | YDS. | AVG. | LG | TD |
| 01/11/15 | COWBOYS | 7 | 117 | 16.7 | 46t | 1 |
| 01/08/17 | GIANTS | 8 | 125 | 15.6 | 31 | 1 |

01/12/20 SEAHAWKS

01/19/20 at 49ers

NFL debut: at Seattle, 9/4/14 First NFL start: vs. Minnesota, 10/2/14 First NFL reception: vs. N.Y. Jets, 9/14/14 (4 yards, A.Rodgers) First NFL TD reception: vs. Minnesota, 10/2/14 (11 yards, A.Rodgers)

8

9

CAREER TRANSACTIONS
2014 - Selected by Green Bay Packers in the second round (53rd overall) of '14 NFL Draft, May 9...Signed first contract, June 12. 2017 - Signed contract extension, Dec. 29.

160

138

20.0

15.3

40t

65

2

0

2021 GXG REGULAR SEASON (PACKERS)

| JLAK | SEASU | | | | |
|------|------------------------------|-----------------------------------|---|---|------------------------|
| | | REC | EIVING | | |
| P/S | NO. | YDS. | AVG. | LG | TD |
| S | 5 | 56 | 11.2 | 31 | 0 |
| S | 8 | 121 | 15.1 | 50 | 0 |
| S | 12 | 132 | 11.0 | 25 | 1 |
| S | 6 | 64 | 10.7 | 21 | 0 |
| S | 11 | 206 | 18.7 | 59 | 1 |
| S | 4 | 89 | 22.3 | 41 | 0 |
| 6-6 | 46 | 668 | 14.5 | 59 | 2 |
| | P/S S S S S S | P/S NO. S 5 S 8 S 12 S 6 S 11 S 4 | P/S NO. YDS. S 5 56 S 8 121 S 12 132 S 6 64 S 11 206 S 4 89 | S 5 56 11.2 S 8 121 15.1 S 12 132 11.0 S 6 64 10.7 S 11 206 18.7 S 4 89 22.3 | P/S NO. YDS. AVG. LG |

Ht: 5-10 | Wt: 196 | Born: February 9, 1997 | NFL Games Played/Started: 48/46 | Acquired: D1-18

- After leading the team in passes defensed for the third straight season (13, 23, 15), was named to his first career Pro Bowl, earned second-team All-Pro honors from *The Associated Press* and was selected to the All-NFC team by the Pro Football Writers of America in 2020.
- » Named a Pro Bowl afternate after starting all 16 games and posting a career-high 23 passes defensed in 2019. Also started both postseason contests and ranked No. 2 on the team with 13 tackles (10 solo).
 » Was named to the PFWA's All-Rookie team in 2018, becoming just the second Packers CB to be honored since 1974 (CB
- Casey Hayward, 2012).
- Appeared in 13 games with 11 starts as a rookie and ranked No. 2 on the team with 76 tackles (61 solo) while adding a halfsack, three tackles for a loss, an interception and a QB pressure.
- In Week 8 at the Los Angeles Rams, finished with five passes defensed, the most by a Green Bay defender during the 2018 season
- Earned second-team All-Atlantic Coast Conference recognition as a sophomore in 2016 after posting a team-high five INTs (tied for No. 11 in the country) along with a career-best 39 tackles (31 solo) and 14 passes defensed.

2021 SEASON: Started the first four contests, posting 13 tackles (nine solo), an interception and three passes defensed...Voted a captain by his teammates for the first time in his career...Suffered a shoulder injury in Week 4 and was placed on injured reserve on Oct. 9...At New Orleans (Sept. 12): Started and tied for the second-most snaps played on defense (56), recording four tackles (two solo)...Ws. Detroit (Sept. 20): Tied for No. 4 on the team with four tackles (three solo)...At San Francisco (Sept. 26): Tied for No. 3 on the team with five tackles (four solo), led the team with a season-high three passes defensed and posted first interception of the season, picking off OB Jimmy Garroppolo and returning the INT 30 yards to the SF 32-yard line in the second quarter. It was the second-longest INT return of his career (37 yards at Dallas, Oct. 6, 2019)...Vs. Pittsburgh (Oct. 3): Started and played 36 snaps before a shoulder injury sidelined him late in the third quarter.

REGULAR-SEASON COMPARISON: DEFENSIVE - WASHINGTON FOOTBALL TEAM

| | | | | - 1 | ACKLES | | | | | | | | - 1 | /IISC | |
|---------|------------|-----|-------|-----|--------|------|------|------|-----|-----|----|-----|-----|-------|----|
| DATE | OPP | W/L | GP/GS | TOT | SOLO | ASST | SACK | YDS. | INT | TFL | PD | QBH | TD | FF | FR |
| 9/23/18 | GB @ WAS | L | S | 7 | 5 | 2 | 0.0 | 0.0 | 0 | 0 | 0 | 0 | 0 | 0 | 0 |
| 12/8/19 | GB vs. WAS | W | S | 3 | 1 | 2 | 0.0 | 0.0 | 0 | 0 | 1 | 0 | 0 | 0 | 0 |
| TOTALS | | 1/1 | 2/2 | 10 | 6 | 4 | 0.0 | 0.0 | 0 | 0 | 1 | 0 | 0 | 0 | 0 |

JAIRE ALEXANDER'S NFL REGULAR-SEASON DEFENSIVE STATISTICS

| | | | | | | | | | | | | | | _ | | | | | | | | | - | | | | |
|--------|---------|----|----|-----|-----|----|----------|-----|-----|-----|-----|----|------|-----|-----|----|----|----|----|-----|----|---|-----|----|----|-----|---|
| | | | | | | | <u> </u> | KLE | 8 | | | IN | TERC | EPI | IUI | 18 | _ | | | | | | SŢ | | | MIS | |
| YEAR | TEAM | GP | GS | TK | S | Α | TFL | YDS | SK | YDS | QBH | NO | YDS | LG | TD | PD | FF | FR | TD | YDS | TK | S | A ۱ | FF | FR | S | Α |
| 2018 | Packers | 13 | 11 | 76 | 61 | 15 | 3 | 27 | 0.5 | 3.0 | 1 | 1 | 27 | 27 | 0 | 15 | 0 | 0 | 0 | 0 | 2 | 2 | 0 | 0 | 2 | 0 | 0 |
| 2019 | Packers | 16 | 16 | 63 | 41 | 22 | 2 | 4 | 0.0 | 0.0 | 0 | 2 | 37 | 37 | 0 | 23 | 1 | 1 | 0 | 0 | 0 | 0 | 0 | 0 | 0 | 0 | 0 |
| 2020 | Packers | 15 | 15 | 51 | 40 | 11 | 2 | 6 | 1.0 | 4.0 | 1 | 1 | -4 | 0 | 0 | 13 | 1 | 0 | 0 | 0 | 0 | 0 | 0 | 0 | 0 | 0 | 0 |
| 2021 | Packers | 4 | 4 | 13 | 9 | 4 | 0 | 0 | 0.0 | 0.0 | 0 | 1 | 30 | 30 | 0 | 3 | 0 | 0 | 0 | 0 | 0 | 0 | 0 | 0 | 0 | 0 | 0 |
| NFL TO | OTALS | 48 | 46 | 203 | 151 | 52 | 7 | 37 | 1.5 | 7.0 | 2 | 5 | 90 | 37 | 0 | 54 | 2 | 1 | 0 | 0 | 2 | 2 | 0 | 0 | 2 | 0 | 0 |

JAIRE ALEXANDER'S NFL POSTSEASON DEFENSIVE STATISTICS

| | | | | | | T | ACKL | ES | | | IN | TERC | EPT | TION | S | | | | | | | ST | | | MI | SC |
|-------|---------|------|------|----|---|-----|------|-----|-----|-----|----|------|-----|------|----|----|----|----|-----|----|---|----|----|----|----|----|
| YEAR | TEAM | GP G | S TK | S | Α | TFL | YDS | SK | YDS | QBH | NO | YDS | LG | TD | PD | FF | FR | TD | YDS | TK | S | Α | FF | FR | S | Α |
| 2019 | Packers | 2 | 2 13 | 10 | 3 | 0 | 0 | 0.0 | 0.0 | 0 | 0 | 0 | 0 | 0 | 1 | 0 | 0 | 0 | 0 | 0 | 0 | 0 | 0 | 0 | 0 | 0 |
| 2020 | Packers | 2 | 2 4 | 3 | 1 | 1 | 3 | 0.0 | 0.0 | 0 | 2 | 16 | 16 | 0 | 3 | 0 | 0 | 0 | 0 | 0 | 0 | 0 | 0 | 0 | 0 | 0 |
| NFL T | OTALS | 4 | 4 17 | 13 | 4 | 1 | 3 | 0.0 | 0.0 | 0 | 2 | 16 | 16 | 0 | 4 | 0 | 0 | 0 | 0 | 0 | 0 | 0 | 0 | 0 | 0 | 0 |

SINGLE-GAME HIGHS: DEFENSIVE

| Total Tackles | 12 vs. Atlanta Falcons, Dec 09, 2018 |
|-----------------|---|
| | 10 vs. Minnesota Vikings, Sep 16, 2018 |
| Sacks | 1.0 at Minnesota Vikings, Sep 13, 2020 |
| | 0.5 vs. Minnesota Vikings, Sep 16, 2018 |
| Passes Defensed | 5 at Los Angeles Rams, Oct 28, 2018 |

4 vs. Minnesota Vikings, Sep 15, 2019 Forced Fumbles 1 at Chicago Bears, Jan 03, 2021 1 vs. Denver Broncos, Sep 22, 2019

Fumble Recoveries 1 vs. Denver Broncos, Sep 22, 2019

NFL debut: vs. Chicago, 9/9/18 First NFL start: at Washington, 9/23/18 First NFL sack: vs Minnesota, 9/16/18 (½, K.Cousins)

First NFL interception: vs. Buffalo, 9/30/18 (J.Allen)

Tackles For Loss 1 at New Orleans Saints, Sep 27, 2020

1 at Minnesota Vikings, Sep 13, 2020 .5 more at 1.

Interceptions 1 at San Francisco 49ers, Sep 26, 2021 1 at Minnesota Vikings, Sep 13, 2020 ..3 more at 1.

Interception Return Yards 37 at Dallas Cowboys, Oct 06, 2019 27 vs. Buffalo Bills, Sep 30, 2018 Safeties 1 at Minnesota Vikings, Sep 13, 2020

CAREER TRANSACTIONS

2021 GREEN BAY PACKERS

2018 - Selected by Green Bay Packers in the first round (18th overall) of '18 NFL Draft, April 26 (pick obtained from Seattle along with a seventh-round choice for Packers' first-round pick that was originally obtained from New Orleans and a third-round choice and sixth-round pick)...Signed first contract, May 7.

2021 GXG REGULAR SEASON (PACKERS)

| DATE | OPPONENT | P/S | TK S | A SK | YDS | INT | PD | FF | FR | TD |
|--------|------------|-----|------|-------|------|-----|-----|----|----|----|
| 09/12 | at Saints | S | 42 | 2 0.0 | 0.0 | 0 | 0 | 0 | 0 | 0 |
| 09/20 | Lions | S | 43 | 1 0.0 | 0.0 | 0 | 0 | 0 | 0 | 0 |
| 09/26 | at 49ers | S | 5 4 | 1 0.0 | 0.0 | 1 | 3 | 0 | 0 | 0 |
| 10/03 | Steelers | S | 0.0 | 0.00 | 0.0 | 0 | 0 | 0 | 0 | 0 |
| 10/10 | at Bengals | | | INJU | JRED | RES | SER | VE | | |
| 10/17 | at Bears | | | | JRED | | | | | |
| 2021 T | OTALS | 4-4 | 13 9 | 40.0 | 0.0 | 1 | 3 | 0 | 0 | 0 |

AT A GLANCE

In both of his first two years with the Packers (2019-20), has registered 80-plus tackles (87, 83), 60-plus solo tackles (64, 65), eight-plus passes defensed (eight, nine) and multiple interceptions (two, two) while starting all 32 contests.

Finished the 2020 regular season ranked No. 1 on the team in both tackles (63) and solo tackles (65), tied for No. 2 and tied a career high in INTs (two), and ranked No. 3 on the team and set a career high in passes defensed (nine) while also posting career highs in sacks (two) and OB hits (three).

career highs in sacks (two) and OB hits (three).

Named an alternate for the Pro Bowl in 2019 after starting all 16 games and finishing No. 3 on the team with 87 tackles (64 solo) in his first season with the Packers.

39 Played in 60 games with 56 starts for the Chicago Bears over four seasons (2015-18), recording 305 tackles (244 solo), 17 passes defensed, three interceptions, three forced fumbles, three fumble recoveries, 13 tackles for a loss, two sacks and six tackles on special teams. The Bears finished in the top 10 in the NFL in points allowed in each of his final two seasons (No. 1 in 2018 and No. 9 in 2017).

» Named to PFWA's All-Rookie team in 2015 after he became the first Bears rookie to lead the team in tackles (based on coaches' review) since LB Brian Urlacher in 2000.

In 49 career games (38 starts) at Penn State, notched 149 tackles, seven interceptions, 19 pass breakups, three sacks and nine tackles for a loss and earned All-Big Ten honorable mention three times.

2021 SEASON: Has started all six contests and ranks No. 2 on the team with 41 tackles and 33 solo tackles...Also has an interception and a pass defensed...At New Orleans (Sept. 12): Started and set team highs in defensive snaps played (60) and total tackles (nine) while tying for the team lead in solo tackles (seven)...Vs. Detroit (Sept. 20): Finished No. 2 on the team with a season-high 10 tackles (nine solo) while playing all 57 defensive snaps. It was the fifth 10-plus tackle game of his career and second as a Packer...At San Francisco (Sept. 26): One of five GB defenders to play all 70 snaps on defense and tied for No. 3 on the team with five tackles (all solo)...Vs. Pittsburgh (Oct. 3): One of four GB defenders to play on all 60 snaps, posting five tackles (three solo)...At Cincinnati (Oct. 10): Tied for the team lead with eight tackles (six solo) while also recording a pass defensed and intercepting QB Joe Burrow on the first drive of the third quarter on a deep ball to give the Packers the ball at their own 18-yard line. Green Bay's ensuing drive resulted in a 44-yard field goal by Mason Crosby to extend the lead to 19-14...At Chicago (Oct. 17): One of three players to play all 61 defensive snaps, recording three tackles (all solo).

REGULAR-SEASON COMPARISON: DEFENSIVE - WASHINGTON FOOTBALL TEAM

| | | | | - 1 | TACKLES | | | | | | | | | /IISC | |
|---------|------------|-----|-------|-----|---------|------|------|------|-----|-----|----|-----|----|-------|----|
| DATE | OPP | W/L | GP/GS | TOT | SOLO | ASST | SACK | YDS. | INT | TFL | PD | QBH | TD | FF | FR |
| 12/8/19 | GB vs. WAS | W | S | 7 | 4 | 3 | 1.0 | 4.0 | 1 | 1 | 2 | 0 | 0 | 0 | 0 |
| TOTALS | | 1/0 | 1/1 | 7 | 4 | 3 | 1.0 | 4.0 | 1 | 1 | 2 | 0 | 0 | 0 | 0 |

| ADR | IAN AMO | S' NFL REC | GUI | LAR | -SE | AS | ON | DEF | EN | ISIV | E 51 | Αī | IST | 'ICS | • | | | | | | | | | | | | |
|-------|---------|------------|-----|-----|-----|-----|-----|------|-----|------|------|------|------|------|-----|----|----|----|----|-----|----|---|----|----|----|----|-----|
| | | | | | | | TAC | KLES | | | | IM | TERO | EDT | ION | 10 | | | | | | | ST | | | MI | 0.0 |
| | | | | _ | _ | | | | | | | 1114 | | | IUI | _ | | _ | _ | | _ | _ | - | _ | | _ | 36 |
| YEAR | TEAM | GP | GS | TK | S | Α | TFL | YDS | SK | YDS | QBH | NO | YDS | LG | TD | PD | FF | FR | TD | YDS | TK | S | A | FF | FR | S | Α |
| 2015 | Bears | 16 | 16 | 108 | 78 | 30 | 2 | 8 | 1.0 | 7.0 | 1 | 0 | 0 | 0 | 0 | 2 | 0 | 0 | 0 | 0 | 0 | 0 | 0 | 0 | 0 | 0 | 0 |
| 2016 | Bears | 15 | 14 | 60 | 50 | 10 | 3 | 8 | 0.0 | 0.0 | 0 | 0 | 0 | 0 | 0 | 4 | 1 | 1 | 0 | 21 | 3 | 3 | 0 | 0 | 0 | 0 | 0 |
| 2017 | Bears | 13 | 10 | 66 | 59 | 7 | 6 | 11 | 0.0 | 0.0 | 0 | 1 | 90 | 90t | 1 | 3 | 2 | 1 | 0 | 4 | 2 | 2 | 0 | 0 | 0 | 0 | 0 |
| 2018 | Bears | 16 | 16 | 71 | 57 | 14 | 2 | 4 | 1.0 | 2.0 | 1 | 2 | 27 | 26 | 0 | 8 | 0 | 1 | 0 | 15 | 1 | 1 | 0 | 0 | 0 | 0 | 0 |
| 2019 | Packers | 16 | 16 | 87 | 64 | 23 | 6 | 8 | 1.0 | 4.0 | 1 | 2 | 12 | 9 | 0 | 8 | 0 | 0 | 0 | 0 | 3 | 3 | 0 | 0 | 0 | 0 | 0 |
| 2020 | Packers | 16 | 16 | 83 | 65 | 18 | 4 | 17 | 2.0 | 12.0 | 3 | 2 | 47 | 24 | 0 | 9 | 0 | 1 | 0 | 0 | 0 | 0 | 0 | 0 | 0 | 0 | 0 |
| 2021 | Packers | 6 | 6 | 41 | 33 | 8 | 0 | 0 | 0.0 | 0.0 | 0 | 1 | 0 | 0 | 0 | 1 | 0 | 0 | 0 | 0 | 0 | 0 | 0 | 0 | 0 | 0 | 0 |
| NFL T | OTALS | 98 | 94 | 516 | 406 | 110 | 23 | 56 | 5.0 | 25.0 | 6 | 8 | 176 | 90t | 1 | 35 | 3 | 4 | 0 | 40 | 9 | 9 | 0 | 0 | 0 | 0 | 0 |

| ADRI | AN AMO | S' NFL PO | STS | E/ | 150 | 10 | l Di | EFEI | NSI | VE S | TAT | ris' | TICS | 5 | | | | | | | | | | | | |
|-------|---------|-----------|-----|----|-----|----|------|------|-----|------|-----|------|------|-----|-----|----|----|----|----|-----|----|---|------|-----|---|----|
| | | | | | | | T | ACKL | ES | | | IN | TERC | EPT | ION | S | | | | | | | ST | | M | SC |
| YEAR | TEAM | GP | GS | TK | S | Α | TFL | YDS | SK | YDS | QBH | NO | YDS | LG | TD | PD | FF | FR | TD | YDS | TK | S | A FI | FR | S | Α |
| 2018 | Bears | 1 | 1 | 6 | 5 | 1 | 0 | 0 | 0.0 | 0.0 | 0 | 1 | 0 | 0 | 0 | 2 | 0 | 0 | 0 | 0 | 0 | 0 | 0 (| 0 (| 0 | 0 |
| 2019 | Packers | 2 | 2 | 6 | 3 | 3 | 0 | 0 | 0.0 | 0.0 | 0 | 0 | 0 | 0 | 0 | 1 | 0 | 0 | 0 | 0 | 0 | 0 | 0 (| 0 (| 0 | 0 |
| 2020 | Packers | 2 | 2 | 8 | 6 | 2 | 0 | 0 | 0.0 | 0.0 | 0 | 1 | 0 | 0 | 0 | 1 | 0 | 0 | 0 | 0 | 0 | 0 | 0 0 | 0 (| 0 | 0 |
| NFL T | OTALS | 5 | 5 | 20 | 14 | 6 | 0 | 0 | 0.0 | 0.0 | 0 | 2 | 0 | 0 | 0 | 4 | 0 | 0 | 0 | 0 | 0 | 0 | 0 (| 0 | 0 | 0 |

SINGLE-GAME HIGHS: DEFENSIVE

11 at Minnesota Vikings, Dec 31, 2017 Fumble Recoveries 1 at Houston Texans, Oct 25, 2020 11 vs. Detroit Lions, Oct 02, 2016 1 vs. Detroit Lions, Nov 11, 2018

...1 more at 11. ...2 more at 1.

1.0 vs. Carolina Panthers, Dec 19, 2020 Tackles For Loss 2 vs. Minnesota Vikings, Sep 15, 2019 1.0 at Houston Texans, Oct 25, 2020 2 at Minnesota Vikings, Dec 31, 2017

.3 more at 1.0. ..1 more at 2. Intercentions

Passes Defensed 3 vs. Carolina Panthers, Dec 19, 2020 2 vs. Washington Football Team, Dec 08, 2019 1 at Cincinnati Bengals, Oct 10, 2021 1 at Chicago Bears, Jan 03, 2021

...3 more at 2. ...6 more at 1.

Forced Fumbles 1 at Philadelphia Eagles, Nov 26, 2017 Interception Return Yards 90 at Baltimore Ravens, Oct 15, 2017 1 at New Orleans Saints, Oct 29, 2017 26 vs. Minnesota Vikings, Nov 18, 2018

...1 more at 1.

NFL debut/first start: vs. Green Bay, 9/13/15 First NFL interception: at Baltimore, 10/15/17 (J.Flacco) First NFL sack: vs. Denver, 11/22/15 (B.Osweiler) Touchdowns: at Baltimore, 10/15/17, 90-yard INT return (J.Flacco)

Sacks

CAREER TRANSACTIONS
2015 - Selected by Chicago Bears in the fifth round (142nd overall) of '15 NFL Draft, May 2...Signed first contract, May 8.
2019 - Signed by Green Bay Packers as unrestricted free agent, March 14.

2021 GXG REGULAR SEASON (PACKERS)

| DATE | OPPONENT | P/S | TK | SA | SK | YDS | INT | PD | FF | FR | TD |
|--------|------------|-----|----|------|-----|-----|-----|----|----|----|----|
| 09/12 | at Saints | S | 9 | 72 | 0.0 | 0.0 | 0 | 0 | 0 | 0 | 0 |
| 09/20 | Lions | S | 10 | 9 1 | 0.0 | 0.0 | 0 | 0 | 0 | 0 | 0 |
| 09/26 | at 49ers | S | 5 | 50 | 0.0 | 0.0 | 0 | 0 | 0 | 0 | 0 |
| 10/03 | Steelers | S | 5 | 32 | 0.0 | 0.0 | 0 | 0 | 0 | 0 | 0 |
| 10/10 | at Bengals | S | 9 | 63 | 0.0 | 0.0 | 1 | 1 | 0 | 0 | 0 |
| 10/17 | at Bears | S | 3 | 30 | 0.0 | 0.0 | 0 | 0 | 0 | 0 | 0 |
| 2021 T | OTALS | 6-6 | 41 | 33 8 | 0.0 | 0.0 | 1 | 1 | 0 | 0 | 0 |
| | | | | | | | | | | | |

Ht: 6-2 | Wt: 229 | Born: April 2, 1998 | NFL Games Played/Started: 18/14 | Acquired: FA-20

- Played in 13 games with 10 starts as a rookie in 2020, leading NFL undrafted rookies with 78 tackles (47 solo) and five tackles
- Played in 43 games with 10 statists as a 100kie in 2020, leading MPL unualted 100kies with 10 statists as a 100kie in 2020, leading MPL unualted 100kies with 13 tackles (eight solo).

 Became just the third undrafted player since 2000 to record 75-plus tackles as a rookie (Paul Worrilow and Joplo Bartu, 2013). Played in 43 games with 31 starts in his four seasons at UCLA, recording 212 tackles (139 solo), 21 tackles for a loss, five sacks, a forced fumble, two interceptions and 15 passes defensed.
- Was presented the Kenneth S. Washington Most Outstanding Senior Award at UCLA's team banquet following the 2019 season.
- Attended Liberty High School in Bakersfield, Calif., where he was a teammate of Packers QB Jordan Love. Was named to the PrepStar Dream Team and was selected to the Tacoma News-Tribune's Western 100 as a senior.

2021 SEASON: Has started four of the five games he has appeared in at ILB, logging 22 tackles (16 solo), a sack and one fumble recovery...Ranks No. 4 on the team in tackles...At New Orleans (Sept. 12): Started and finished with eight tackles (seven solo), which was the third-highest total for his career and was good for second on the team behind S Adrian Amos' nine tackles... Vs. Detroit (Sept. 26): Started and recorded four solo tackles and recovered a fumbled snap from Lions DB Jared Goff late in the third quarter, which set the Green Bay offense up at the DET 23 yard-line and led to a Packers TD to extend the lead... At San Francisco (Sept. 26): Made three tackles (one solo) before exiting the game with a concussion in the second quarter... Vs. Pittsburgh (Oct. 3): Inactive (concussion)... At Cincinnati (Oct. 10): Returned from his one-game absence and played on 23 snaps. Logged his first sack of the season, taking down QB Joe Burrow for a loss of 8 yards in the first quarter. Finished with six tackles (three solo), a sack and a QB bit At Phisman (Oct. 17). Storted and played 12 snaps, recording a sole tackle. QB hit...At Chicago (Oct. 17): Started and played 13 snaps, recording a solo tackle.

KRYS BARNES' NFL REGULAR-SEASON DEFENSIVE STATISTIC YFΔR TFΔM GP S A TFL YDS SK YDS QBH NO YDS LG TD PD FF FR TD YDS TK S A FF FR S A 13 78 47 31 5 15 1.0 1 0 0 0 0 0 1 0 0 0 2 2 0 0 2020 Packers 10 5.0 0 0 0 0 ololol ol ol ol o 5 4 22 16 6 1 8 1.0 8.0 0 0 1 0 0 2021 Packers 1 2 2 0 0 NFL TOTALS 18 14 100 63 37 6 23 2.0 13.0 2 0 0 0 0 0 1 1 0 0 0 0

| KRY | S BARNE | S' NFL P | OSTS | SE, | AS | 0 | N D | EFE | NS | IVE | STA | TIS | TIC | S | | | | | | | | | | | | | |
|-------|---------|----------|------|-----|----|---|-----|------|-----|-----|-----|-----|------|-----|------|----|----|----|----|-----|----|---|----|----|----|----|----|
| | | | | | | | _ | ACKL | ES | | | IN | TERO | EPT | TION | S | | | | | | | ST | | | MI | SC |
| YEAR | TEAM | GP | GS | TK | S | Α | TFL | YDS | SK | YDS | QBH | NO | YDS | LG | TD | PD | FF | FR | TD | YDS | TK | S | Α | FF | FR | S | Α |
| 2020 | Packers | 2 | 2 | 13 | 8 | 5 | 0 | 0 | 0.0 | 0.0 | 0 | 0 | 0 | 0 | 0 | 1 | 0 | 0 | 0 | 0 | 0 | 0 | 0 | 0 | 0 | 0 | 0 |
| NFL T | OTALS | 2 | 2 | 13 | 8 | 5 | 0 | 0 | 0.0 | 0.0 | 0 | 0 | 0 | 0 | 0 | 1 | 0 | 0 | 0 | 0 | 0 | 0 | 0 | 0 | 0 | 0 | 0 |

SINGLE-GAME HIGHS: DEFENSIVE

14 at Chicago Bears, Jan 03, 2021 Total Tackles 10 at Tampa Bay Buccaneers, Oct 18, 2020 1.0 at Houston Texans, Oct 25, 2020 Sacks Forced Fumbles 1 vs. Carolina Panthers, Dec 19, 2020

1 vs. Detroit Lions, Sep 20, 2021 Fumble Recoveries 2 at Minnesota Vikings, Sep 13, 2020 Tackles For Loss 1 at Chicago Bears, Jan 03, 2021

...2 more at 1.

Special Teams Tackles 1 at New Orleans Saints, Sep 27, 2020

1 at Minnesota Vikings, Sep 13, 2020

NFL debut/first start: at Minnesota, 9/13/20 First NFL sack: at Houston, 10/25/20 (D.Watson)

CAPEER TRANSACTIONS
2020 - Signed by Green Bay Packers as undrafted free agent, April 30...Signed by Packers to practice squad, Sept. 6...Signed from practice squad to active roster, Sept. 12...Placed on reserve/COVID-19 list, Nov. 6...Activated from reserve/COVID-19 list, Dec. 2.

2021 GXG REGULAR SEASON (PACKERS)

| DATE | OPPONENT | P/S | TK | S | A SK | YDS | INT | PD | FF | FR | TD |
|--------|------------|-----|----|----|-------|------|------|-----|----|----|----|
| 09/12 | at Saints | S | 8 | 7 | 1 0.0 | 0.0 | 0 | 0 | 0 | 0 | 0 |
| 09/20 | Lions | S | 4 | 4 | 0.00 | 0.0 | 0 | 0 | 0 | 1 | 0 |
| 09/26 | at 49ers | S | 3 | 1 | 2 0.0 | 0.0 | 0 | 0 | 0 | 0 | 0 |
| 10/03 | Steelers | | | | ON I | NAC' | TIVE | LIS | ST | | |
| 10/10 | at Bengals | P | 6 | 3 | 3 1.0 | 8.0 | 0 | 0 | 0 | 0 | 0 |
| 10/17 | at Bears | S | 1 | 1 | 0.00 | 0.0 | 0 | 0 | 0 | 0 | 0 |
| 2021 T | OTALS | 5-4 | 22 | 16 | 61.0 | 8.0 | 0 | 0 | 0 | 1 | 0 |

Ht: 6-0 | Wt: 204 | Born: January 3, 1997 | NFL Games Played/Started: 14/0 | Acquired: FA-20

- Appeared in eight regular-season games and both postseason contests as a rookie. Finished the regular season ranked No. 5 on the team with five special teams tackles and led the team with four special teams tackles in the playoffs
- Played in 52 games with 24 starts in four seasons (2016-19) at Baylor and registered 119 tackles (77 solo), four tackles for a loss, two sacks, two forced fumbles and eight passes defensed for his career
- Started all 14 contests as a senior in 2019, finishing with a career-high 62 tackles (40 solo), a tackle for a loss, a forced fumble, an INT and six passes defensed.
- Earned Class 4A all-state honorable mention at CB as a senior in 2014 at Woodlawn High School (Shreveport, La.). Earned first-team all-district recognition at CB and second-team honors at WR as a senior.

2021 SEASON: Has appeared in all six games and is tied for the team lead with four special teams tackles...At New Orleans (Sept. 12): Appeared on a career-high 14 defensive snaps and also 19 plays on special teams...Vs. Detroit (Sept. 20): Logged 16 snaps on special teams and recorded a tackle...At San Francisco (Sept. 26): Played on 13 defensive snaps, recording one tackle (assist). Also logged two tackles on special teams...Vs. Pittsburgh (Oct. 3): Played on 16 defensive snaps and 16 on special teams.. At Cincinnati (Oct. 10): Played on 19 defensive snaps, recording one tackle (assist). Also played on 22 special teams snaps, posting two tackles (both assists)...At Chicago (Oct. 17): Played on a season-high 37 defensive snaps and recorded a career-high four tackles (all solo).

HENRY BLACK'S NFL REGULAR-SEASON DEFENSIVE STATISTICS YFΔR TFΔM GP GS TK S A TFL YDS SK YDS QBH NO YDS LG TD PD FF FR TD YDS TK S A FF FR 3 3 0 0 0.0 0.0 N 0 0 0 0 0 1 0 0 n 5 3 2 0 0 0 2020 Packers 8 0 0 6 4 2 0 0 0 0 0 4 3 1 0 0 0 2021 Packers 6 0.0 0.0 0 0 0 0 0 0 0 9 7 2 **NFL TOTALS** 14 0 0.0 0.0 0 0 0 0 0 0 1 0 0 0 9 6 3 0 0 0

| HEN | RY BLAC | K'S NFL | POS' | TS | EΑ | S | ON | DEF | EN | SIVI | E ST | 'ΑΤ | ISTI | CS | | | | | | | | | | | | | |
|--------|---------|---------|------|----|----|---|-----|------|-----|------|------|-----|------|-----|------|----|----|----|----|-----|----|---|----|----|----|-----|----|
| | | | | | | | ī | ACKL | .ES | | | IN | TERO | EPT | TION | S | | | | | | | ST | | | MIS | SC |
| YEAR | TEAM | GP | GS | TK | S | Α | TFL | YDS | SK | YDS | QBH | NO | YDS | LG | TD | PD | FF | FR | TD | YDS | TK | S | Α | FF | FR | S | Α |
| 2020 | Packers | 2 | 0 | 0 | 0 | 0 | 0 | 0 | 0.0 | 0.0 | 0 | 0 | 0 | 0 | 0 | 0 | 0 | 0 | 0 | 0 | 4 | 2 | 2 | 0 | 0 | 0 | 0 |
| NFL TO | OTALS | 2 | 0 | 0 | 0 | 0 | 0 | 0 | 0.0 | 0.0 | 0 | 0 | 0 | 0 | 0 | 0 | 0 | 0 | 0 | 0 | 4 | 2 | 2 | 0 | 0 | 0 | 0 |

NFL Debut: at Houston, 10/25/21

CAREER TRANSACTIONS
2020 - Signed by Green Bay Packers as undrafted free agent, April 30... Released by Packers Sept. 5... Signed by Packers to practice squad, Sept. 6... Elevated from practice squad to active roster for gameday, Oct. 24... Elevated from practice squad to active roster for gameday, Oct. 31... Elevated from practice squad to active roster for gameday as a COVID-19 replacement, Nov. 5... Elevated from practice squad to active roster for gameday as a COVID-19 replacement, Nov. 14... Signed from practice squad to active roster, Dec.

2021 GYG REGIII AD SEASON (DACKEDS)

| 2021 | GAG REGU | ILAK SEA | SUN | (PF | 4CN | EK | ວ) | | | |
|--------|------------|----------|--------|-----|-----|-----|----|----|----|----|
| DATE | OPPONENT | P/S | TK S A | SK | YDS | INT | PD | FF | FR | TD |
| 09/12 | at Saints | Р | 000 | 0.0 | 0.0 | 0 | 0 | 0 | 0 | 0 |
| 09/20 | Lions | Р | 000 | 0.0 | 0.0 | 0 | 0 | 0 | 0 | 0 |
| 09/26 | at 49ers | Р | 101 | 0.0 | 0.0 | 0 | 0 | 0 | 0 | 0 |
| 10/03 | Steelers | Р | 000 | | | 0 | 0 | 0 | 0 | 0 |
| 10/10 | at Bengals | Р | 101 | 0.0 | 0.0 | 0 | 0 | 0 | 0 | 0 |
| 10/17 | at Bears | Р | 440 | 0.0 | 0.0 | 0 | 0 | 0 | 0 | 0 |
| 2021 T | OTALS | 6-0 | 642 | 0.0 | 0.0 | 0 | 0 | 0 | 0 | 0 |

Has played in 46 career games with the Buffalo Bills (40 games) and the Green Bay Packers.
For his career, has a 45.0 avg. on 184 punts with 80 punts inside the 20 yard-line.
In 2020, led the NFL in gross yards per punt (50.8), which was tied for fourth-best mark in league history.
Posted a career-long 82-yard punt in Week 6 of 2021, the longest punt recorded in the NFL since Andy Lee also hit an 82-yarder in 2008 and also broke his previous longest punt of 72-yards set in 2020 when he was a member of the Buffalo Bills.

2021 SEASON: Has played in all six games and has punted 18 times for 853 yards (47.4 gross avg., 42.2 net avg (10th in NFL)) with six punts downed inside the 20... At New Orleans (Sept. 12): In his Packers debut, punted four times for 176 yards (44.0 gross avg., 40.8 net avg.), including a long of 59 and one punt inside the 20... Vs. Detroit (Sept. 20): Punted three times for 140 yards (46.7 avg.) with a long of 56 and two inside the 20... At San Francisco (Sept. 26): Punted three times for 164 yards (54.7 gross avg., 47.0 net avg.), including a season-long punt of 63 yards ... Vs. Pittsburgh (0ct. 3): Punted three times for 138 yards (46.0 gross avg., 41.3 net avg.), including a long of 57 and one punt downed inside the 20... At Chicago (0ct. 17): Nailed a career-long 82-yard punt in the third quarter, the longest punt in the NFL since Andy Lee also hit an 82-yarder in 2008. It was also the second-longest punt in team history behind Don Chandler's 90-yard punt in 1965.Finished the game with three punts for 168 yards (56.0 net avg., 45.7 gross avg.), his best net average of the season.

PEGLI AP-SEASON COMPARISON: PLINTING - WASHINGTON FOOTBALL TEAM

| DATE | OPP | W/L | GP/GS | NO. | YDS. | AVG. | TB | 120 | LG |
|---------|----------------|-----|-------|-----|------|------|----|-----|----|
| 11/3/19 | BUF vs. WAS | W | Р | 3 | 120 | 40.0 | 0 | 1 | 59 |
| TOTALS | | 1/0 | 1/0 | 3 | 120 | 40.0 | 0 | 1 | 59 |

| COR | EY BOJO | RQUE | Z'S NF | L REGUL | LAR-SEA | ASON P | UNTING | STATIS | TICS | | | | |
|--------|---------|------|--------|---------|---------|--------------|--------|-------------|------|----|------|----|----|
| DATE | TEAM | GP | NO. | YDS. | AVG. | OPP. RET. | YDS. | NET YDS. | AVG. | ТВ | IN20 | LG | ВК |
| 2018 | Bills | 8 | 46 | 2,028 | 44.1 | 20 | 137 | 1,811 | 38.5 | 4 | 22 | 60 | 1 |
| 2019 | Bills | 16 | 79 | 3,313 | 41.9 | 18 | 157 | 3,016 | 37.7 | 7 | 34 | 67 | 1 |
| 2020 | Bills | 16 | 41 | 2,082 | 50.8 | 16 | 138 | 1,804 | 44.0 | 7 | 18 | 72 | 0 |
| 2021 | Packers | 6 | 18 | 853 | 47.4 | 8 | 73 | 760 | 42.2 | 1 | 6 | 82 | 0 |
| NFL TO | OTALS | 46 | 184 | 8,276 | 45.0 | 62 | 505 | 7,391 | 39.7 | 19 | 80 | 82 | 2 |

| COR | EY BOJ | ORQUE | Z'S NFI | L POSTS | SEASON | PUNTI | NG STA | TISTICS | ; | | | | |
|-------|--------|-------|---------|---------|--------|-------|--------|---------|------|----|------|----|----|
| | | | | | | OPP. | | NET | | | | | |
| DATE | TEAM | GP | NO. | YDS. | AVG. | RET. | YDS. | YDS. | AVG. | TB | IN20 | LG | BK |
| 2019 | Bills | 1 | 4 | 179 | 44.8 | 1 | 11 | 148 | 37.0 | 1 | 1 | 56 | 0 |
| 2020 | Bills | 3 | 11 | 483 | 43.9 | 2 | 14 | 449 | 40.8 | 1 | 5 | 58 | 0 |
| NFL T | OTALS | 4 | 15 | 662 | 44.1 | 3 | 25 | 597 | 39.8 | 2 | 6 | 58 | 0 |

SINGLE-GAME HIGHS: PUNTER

| Punts | 8 at Green Bay Packers, Sep 30, 2018 | Longest Punts | 82 at Chicago Bears, Oct 17, 2021 |
|----------------------------|---|-----------------------|--|
| | 8 at Baltimore Ravens, Sep 09, 2018 | | 72 vs. Los Ángeles Rams, Sep 27, 2020 |
| Gross Punting Yards | 397 at Baltimore Ravens, Sep 09, 2018 | Inside the 20 | 5 at Minnesota Vikings, Sep 23, 2018 |
| | 348 at Green Bay Packers, Sep 30, 2018 | | 4 vs. Kansas City Chiefs, Oct 19, 2020 |
| Gross Punting Avg | 68.0 at San Francisco 49ers, Dec 07, 2020 | | 3 more at 4. |
| | 64.0 at Tennessee Titans, Oct 13, 2020 | Pass Attempts | 1 vs. Tennessee Titans, Oct 07, 2018 |
| Net Punting Yards | 343 at Baltimore Ravens, Sep 09, 2018 | Rush Attempts | 1 at Baltimore Ravens, Sep 09, 2018 |
| | 328 at Green Bay Packers, Sep 30, 2018 | Special Teams Tackles | 1 at Tennessee Titans, Oct 13, 2020 |
| Net Punting Avg | 63.0 at Denver Broncos, Dec 19, 2020 | | |
| | 58.0 vs. Los Angeles Rams, Sep 27, 2020 | | |

| | 00.0 vo. 200 ringoloo riamo, cop 21, 2020 | | |
|---------------------|---|-----------------|---|
| SINGLE-GAME | HIGHS - POSTSEASON: PUNTER | | |
| Punts | 4 vs. Baltimore Ravens, Jan 16, 2021 4 vs. Indianapolis Colts, Jan 09, 2021 | Net Punting Avg | 49.3 at Kansas City Chiefs, Jan 24, 2021 43.5 vs. Indianapolis Colts, Jan 09, 2021 |
| | 1 more at 4. | Longest Punts | 58 vs. Indianapolis Colts, Jan 09, 2021 |
| Gross Punting Yards | 188 vs. Indianapolis Colts, Jan 09, 2021 179 at Houston Texans, Jan 04, 2020 | | 56 at Kansas City Chiefs, Jan 24, 20211 more at 56. |
| Gross Punting Avg | 49.3 at Kansas City Chiefs, Jan 24, 2021 47.0 vs. Indianapolis Colts, Jan 09, 2021 | Inside the 20 | 2 at Kansas City Chiefs, Jan 24, 2021 2 vs. Baltimore Ravens, Jan 16, 2021 |
| Net Punting Yards | 174 vs. Indianapolis Colts, Jan 09, 2021 148 at Kansas City Chiefs, Jan 24, 2021 1 more at 148. | Pass Attempts | 1 at Houston Texans, Jan 04, 2020 |

2021 GXG REGULAR SEASON (PACKERS)

| | | | | | | OPP. | | NET | | | | | |
|--------|------------|---|-----|------|------|------|------|------|------|----|------|----|----|
| DATE | OPPONENT | | NO. | YDS. | AVG. | RET. | YDS. | YDS. | AVG | TB | IN20 | LG | BK |
| 09/12 | at Saints | Р | 4 | 176 | 44.0 | 1 | 13 | 163 | 40.8 | 0 | 1 | 59 | 0 |
| 09/20 | Lions | Р | 3 | 140 | 46.7 | 1 | 10 | 130 | 43.3 | 0 | 2 | 56 | 0 |
| 09/26 | at 49ers | Р | 3 | 164 | 54.7 | 2 | 23 | 141 | 47.0 | 0 | 1 | 63 | 0 |
| 10/03 | Steelers | Р | 3 | 138 | 46.0 | 1 | 14 | 124 | 41.3 | 0 | 1 | 57 | 0 |
| 10/10 | at Bengals | Р | 2 | 67 | 33.5 | 1 | 2 | 65 | 32.5 | 0 | 1 | 36 | 0 |
| 10/17 | at Bears | Р | 3 | 168 | 56.0 | 2 | 11 | 137 | 45.7 | 1 | 0 | 82 | 0 |
| 2021 1 | OTALS | 6 | 18 | 853 | 47.4 | 8 | 73 | 760 | 42.2 | 1 | 6 | 82 | 0 |

» Has handled snapping duties in all 54 regular-season games in his three-plus seasons (2018-21) while also appearing in four playoff contests.

Recorded one special teams tackle in each of his first three seasons (2018-20).

Played in 41 career games for Mississippi State, serving as the primary long snapper since Week 2 of the 2015 season. The Bulldogs went to a bowl game all six seasons he was at MSU.
 Participated in the 2018 East-West Shrine Game.

» Entered college as a tight end, but suffered two knee injuries in his first two years and moved to long snapper.

2021 SEASON: Has handled the snapping duties on all FG and XP attempts this season...At New Orleans (Sept. 12): Handled all snapping duties, including K Mason Crosby's 39-yard FG...Vs. Detroit (Sept. 20): Delivered snaps on all five of Crosby's XP makes...At San Francisco (Sept. 26): Handled all snapping duties, including Crosby's game-winning 51-yard FG as time expired...Vs. Pittsburgh (Oct. 3): Handled all snapping duties...At Cincinnati (Oct. 10): Handled all snapping duties, including Crosby's game-winning 49-yard FG in OT...At Chicago (Oct. 17): Handled all snapping duties.

| HUN | TER BRA | ADLEY'S NE | L F | RE | Gι | JL/ | AR- | SEA | 50 | N D | EFEI | NSI | VE S | ST/ | ATI | ST | ICS | 5 | | | | | | | | | |
|--------|---------|------------|-----|----|----|-----|-----|------|-----|-----|------|-----|------|-----|-----|----|-----|----|----|-----|----|---|----|------|----|----|----|
| | | | | | | | T | ACKL | E\$ | | | IN | TERC | EPT | ION | S | | | | | | | ST | | | MI | SC |
| YEAR | TEAM | GP | GS | ΤK | S | A. | TFL | YDS | SK | YDS | QBH | NO | YDS | LG | TD | PD | FF | FR | TD | YDS | TK | S | Α | FF I | FR | S | Α |
| 2018 | Packers | 16 | 0 | 0 | 0 | 0 | 0 | 0 | 0.0 | 0.0 | 0 | 0 | 0 | 0 | 0 | 0 | 0 | 0 | 0 | 0 | 1 | 1 | 0 | 0 | 0 | 0 | 0 |
| 2019 | Packers | 16 | 0 | 0 | 0 | 0 | 0 | 0 | 0.0 | 0.0 | 0 | 0 | 0 | 0 | 0 | 0 | 0 | 0 | 0 | 0 | 1 | 0 | 1 | 0 | 0 | 0 | 0 |
| 2020 | Packers | 16 | 0 | 0 | 0 | 0 | 0 | 0 | 0.0 | 0.0 | 0 | 0 | 0 | 0 | 0 | 0 | 0 | 0 | 0 | 0 | 1 | 0 | 1 | 0 | 0 | 0 | 0 |
| 2021 | Packers | 6 | 0 | 0 | 0 | 0 | 0 | 0 | 0.0 | 0.0 | 0 | 0 | 0 | 0 | 0 | 0 | 0 | 0 | 0 | 0 | 0 | 0 | 0 | 0 | 0 | 0 | 0 |
| NFL TO | OTALS | 54 | 0 | 0 | 0 | 0 | 0 | 0 | 0.0 | 0.0 | 0 | 0 | 0 | 0 | 0 | 0 | 0 | 0 | 0 | 0 | 3 | 1 | 2 | 0 | 0 | 0 | 0 |

| HUN | TER BRA | DLEY'S N | FL F | PO : | S 1 | S | EAS | SON | DE | FEN | SIVI | E S | TAT | IST | ΓIC | S | | | | | | | | | | | |
|--------|---------|----------|------|-------------|------------|---|-----|------|-----|-----|------|-----|------|-----|-----|----|----|----|----|-----|----|---|----|----|----|----|----|
| | | | | | | | Ţ | ACKL | .ES | | | IN | TERC | EPT | ION | S | | | | | | | ST | | | MI | SC |
| YEAR | TEAM | GP | GS | TK | S | A | TFL | YDS | SK | YDS | QBH | NO | YDS | LG | TD | PD | FF | FR | TD | YDS | TK | S | Α | FF | FR | S | Α |
| 2019 | Packers | 2 | 0 | 0 | 0 | 0 | 0 | 0 | 0.0 | 0.0 | 0 | 0 | 0 | 0 | 0 | 0 | 0 | 0 | 0 | 0 | 0 | 0 | 0 | 0 | 0 | 0 | 0 |
| 2020 | Packers | 2 | 0 | 0 | 0 | 0 | 0 | 0 | 0.0 | 0.0 | 0 | 0 | 0 | 0 | 0 | 0 | 0 | 0 | 0 | 0 | 0 | 0 | 0 | 0 | 0 | 0 | 0 |
| NFL TO | OTALS | 4 | 0 | 0 | 0 | 0 | 0 | 0 | 0.0 | 0.0 | 0 | 0 | 0 | 0 | 0 | 0 | 0 | 0 | 0 | 0 | 0 | 0 | 0 | 0 | 0 | 0 | 0 |

NFL debut: vs. Chicago, 9/9/18

CAREER TRANSACTIONS
2018 - Selected by Green Bay Packers as second of three choices in the seventh round (239th overall) of '18 NFL Draft, April 29...Signed first contract, May 4.

2024 GVG DEGILI AD SEASON (DACKEDS)

| GAG REGE | LAN SEA | SOIA | (| CI | | " | | | |
|------------|--|---|---|--|--|---|---|--|---|
| OPPONENT | P/S | TK S A | SK | YDS | INT | PĎ | FF | FR | TD |
| at Saints | Р | 000 | 0.0 | 0.0 | 0 | 0 | 0 | 0 | 0 |
| Lions | Р | 000 | 0.0 | 0.0 | 0 | 0 | 0 | 0 | 0 |
| at 49ers | P | 000 | 0.0 | 0.0 | 0 | 0 | 0 | 0 | 0 |
| Steelers | P | 000 | 0.0 | 0.0 | 0 | 0 | 0 | 0 | 0 |
| at Bengals | P | 000 | 0.0 | 0.0 | 0 | 0 | 0 | 0 | 0 |
| at Bears | Р | 000 | 0.0 | 0.0 | 0 | 0 | 0 | 0 | 0 |
| TOTALS | 6-0 | 000 | 0.0 | 0.0 | 0 | 0 | 0 | 0 | 0 |
| | at Saints Lions at 49ers Steelers at Bengals | at Saints P Lions P at 49ers P Steelers P at Bengals P at Bears P | OPPONENT P/S TK S A at Saints P 0 0 0 Lions P 0 0 0 at 49ers P 0 0 0 Steelers P 0 0 0 at Bengals P 0 0 0 at Bears P 0 0 0 | OPPONENT P/S TK S A SK at Saints P 0 0 0 0.0 Lions P 0 0 0 0.0 at 49ers P 0 0 0 0.0 Steelers P 0 0 0 0.0 at Bengals P 0 0 0 0.0 at Bears P 0 0 0 0.0 | OPPONENT P/S TK S A SK YDS at Saints P 0 0 0 0.0 0.0 Lions P 0 0 0 0.0 0.0 at 49ers P 0 0 0 0.0 0.0 Steelers P 0 0 0 0.0 0.0 at Bengals P 0 0 0 0.0 0.0 at Bears P 0 0 0 0.0 0.0 | OPPONENT P/S TK S A SKYDS INT at Saints P 0 0 0 0 0 0 0 0 0 Lions P 0 0 0 0 0 0 0 0 at 49ers P 0 0 0 0 0 0 0 0 Steelers P 0 0 0 0 0 0 0 0 at Bengals P 0 0 0 0 0 0 0 0 at Bears P 0 0 0 0 0 0 0 0 | at Saints P 00000.0 0.0 0 0 0 1 1 1 1 1 1 1 1 1 1 1 | OPPONENT P/S TK S A SK YDS INT PD FF at Saints P 0 0 0 0 0 0 0 0 0 0 0 0 0 0 0 0 Lions P 0 0 0 0 0 0 0 0 0 0 0 0 0 0 0 at 49ers P 0 0 0 0 0 0 0 0 0 0 0 0 0 0 0 0 Steelers P 0 0 0 0 0 0 0 0 0 0 0 0 0 0 0 0 0 at Bengals P 0 0 0 0 0 0 0 0 0 0 0 0 0 0 0 0 0 0 0 0 0 0 0 0 at Bears P 0 0 0 0 0 0 0 0 0 0 0 0 0 0 0 0 0 0 0 | OPPONENT P/S TKS A SKYDS INT P0 FF FR at Saints P 0 0 0 0 0 0 0 0 0 0 0 0 0 0 Lions P 0 0 0 0 0 0 0 0 0 0 0 0 0 at 49ers P 0 0 0 0 0 0 0 0 0 0 0 0 0 0 Steelers P 0 0 0 0 0 0 0 0 0 0 0 0 0 0 0 0 0 0 0 |

Ht: 6-3 | Wt: 233 | Born: March 21, 1995 | NFL Games Played/Started: 48/5 | Acquired: D3-18

AT A GLANCE

- Has played in 48 games with four starts in his three-plus (2018-21) while also appearing in four playoff contests.
- Has posted 25 tackles on special teams in his first three seasons, the most on the team from 2018-21
- >> In 2020, finished No. 2 on the team and set a career high (2018) with 10 special teams tackles during the regular season. Ranked No. 2 on the team in the postseason with three tackles on special teams.
- Tied for No. 4 on the team in special teams tackles for the 2019 regular season (five), led the team in the 2019 postseason
- (three) and ranked No. 2 on the team with eight tackles on special teams as a rookle in 2018.

 Played in 45 games with 40 starts in four seasons with the Commodores and registered 237 tackles (136 solo), 15½ tackles for a loss, 4½ sacks, five interceptions, 27 passes defensed, two forced fumbles and three fumble recoveries. Played various positions throughout his collegiate career: inside linebacker in 2017, linebacker/safety hybrid in 2016, free safety in 2015 and safety in 2014.
- Was a candidate for the Senior CLASS Award in 2017, a finalist for the Wooden Citizenship Cup in 2017 and a member of the Allstate-AFCA Good Works Team in 2016, which honored 12 Division I-A football players from across the country for their commitment to community service. Also served as president of the Vanderbilt Student-Athlete Advisory Committee in 2016-17.

2021 SEASON: Has started one game and has played in all six games this season, recording 12 tackles (seven solo), a half-sack and three tackles on special teams...Al New Orleans (Sept. 12): Appeared on seven defensive snaps and played 21 special teams snaps and logged one tackle...Vs. Detroit (Sept. 20): Played on 18 special teams snaps, logging a tackle...Al San Francisco (Sept. 26): Was credited with a spilt sack of OB Jimmy Garoppolo with teammate Rashan Gary for a loss of 4 yards in the fourth quarter to force a third-and-long, marking his first career sack...Vs. Pittsburgh (Oct. 3): Played on 36 defensive snaps and logged a career-high six tackles (three solo), including a tackle for loss...At Cincinnati (Oct. 10): Started and played on 18 defensive snaps, recording two tackles (one solo) and a OB hit...At Chicago (Oct. 17): Played on 19 defensive snaps and logged a solo tackle.

REGULAR-SEASON COMPARISON: DEFENSIVE - WASHINGTON FOOTBALL TEAM

| | | | | 1 | TACKLES | | | | | | | | - 1 | VIISC | |
|---------|----------|-----|-------|-----|---------|------|------|------|-----|-----|----|-----|-----|-------|----|
| DATE | OPP | W/L | GP/GS | TOT | SOLO | ASST | SACK | YDS. | INT | TFL | PD | QBH | TD | FF | FR |
| 9/23/18 | GB @ WAS | L | Р | 2 | 1 | 1 | 0.0 | 0.0 | 0 | 0 | 0 | 0 | 0 | 0 | 0 |
| TOTALS | | 0/1 | 1/0 | 2 | 1 | 1 | 0.0 | 0.0 | 0 | 0 | 0 | 0 | 0 | 0 | 0 |

OREN BURKS' NFL REGULAR-SEASON DEFENSIVE STATISTICS

| | | | | | | TA | ACKLE | S | | | IN | TERC | EP1 | TION | IS | | | | | | | ST | | | MI | SC |
|--------|---------|----|------|----|----|-----|-------|-----|-----|-----|----|------|-----|------|----|----|----|----|-----|----|----|----|----|----|----|----|
| YEAR | TEAM | GP | GS T | S | Α | TFL | YDS | SK | YDS | QBH | NO | YDS | LG | TD | PD | FF | FR | TD | YDS | TK | S | Α | FF | FR | S | Α |
| 2018 | Packers | 14 | 4 16 | 13 | 3 | 0 | 0 | 0.0 | 0.0 | 0 | 0 | 0 | 0 | 0 | 0 | 0 | 0 | 0 | 0 | 8 | 6 | 2 | 0 | 0 | 0 | 0 |
| 2019 | Packers | 12 | 0 8 | 4 | 4 | 0 | 0 | 0.0 | 0.0 | 0 | 0 | 0 | 0 | 0 | 0 | 0 | 0 | 0 | 0 | 5 | 4 | 1 | 0 | 0 | 0 | 0 |
| 2020 | Packers | 16 | 0 11 | 8 | 3 | 1 | 1 | 0.0 | 0.0 | 0 | 0 | 0 | 0 | 0 | 0 | 1 | 0 | 0 | 0 | 10 | 6 | 4 | 1 | 0 | 0 | 0 |
| 2021 | Packers | 6 | 1 12 | 7 | 5 | 1 | 0 | 0.5 | 2.0 | 2 | 0 | 0 | 0 | 0 | 0 | 0 | 0 | 0 | 0 | 3 | 2 | 1 | 0 | 0 | 0 | 0 |
| NFL TO | OTALS | 48 | 5 47 | 32 | 15 | 2 | 1 | 0.5 | 2.0 | 2 | 0 | 0 | 0 | 0 | 0 | 1 | 0 | 0 | 0 | 26 | 18 | 8 | 1 | 0 | 0 | 0 |

OREN BURKS' NFL POSTSEASON DEFENSIVE STATISTICS

| | | | | | | | Ţ | ACKL | ES. | | | IN | TERC | EPT | 101 | IS | | | | | | | ST | | | MI | SC |
|-------|---------|----|----|----|---|---|-----|------|-----|-----|-----|----|------|-----|-----|----|----|----|----|-----|----|---|----|----|----|----|----|
| YEAR | TEAM | GP | GS | ΤK | S | Α | TFL | YDS | SK | YDS | QBH | NO | YDS | LG | TD | PD | FF | FR | TD | YDS | TK | S | Α | FF | FR | S | Α |
| 2019 | Packers | 2 | 0 | 3 | 0 | 3 | 0 | 0 | 0.0 | 0.0 | 0 | 0 | 0 | 0 | 0 | 0 | 0 | 0 | 0 | 0 | 3 | 2 | 1 | 0 | 0 | 0 | 0 |
| 2020 | Packers | 2 | 0 | 0 | 0 | 0 | 0 | 0 | 0.0 | 0.0 | 0 | 0 | 0 | 0 | 0 | 0 | 0 | 0 | 0 | 0 | 3 | 2 | 1 | 0 | 0 | 0 | 0 |
| NFL T | OTALS | 4 | 0 | 3 | 0 | 3 | 0 | 0 | 0.0 | 0.0 | 0 | 0 | 0 | 0 | 0 | 0 | 0 | 0 | 0 | 0 | 6 | 4 | 2 | 0 | 0 | 0 | 0 |

Tackles For Loss

SINGLE-GAME HIGHS: DEFENSIVE

6 vs. Pittsburgh Steelers, Oct 03, 2021 Total Tackles 5 at San Francisco 49ers, Nov 05, 2020 Sacks 0.5 at San Francisco 49ers, Sep 26, 2021 Forced Fumbles

Special Teams Tackles 1 at Houston Texans, Oct 25, 2020

1 vs. Pittsburgh Steelers, Oct 03, 2021 1 at San Francisco 49ers, Nov 05, 2020 2 vs. Detroit Lions, Sep 20, 2021 2 at Indianapolis Colts, Nov 22, 2020

4 more at 2.

Special Teams Forced Fumbles 1 at New Orleans Saints, Sep 27, 2020

NFL debut: at Washington, 9/23/18 First NFL start: at Detroit, 10/7/18

CAREER TRANSACTIONS
2018 - Selected by Green Bay Packers in the third round (88th overall) of '18 NFL Draft, April 27...Signed first contract, May 17.

2021 GXG REGULAR SEASON (PACKERS)

| OPPONENT | P/S | TK S / | A SK | YDS | INT | ΡĎ | FF | FR | TD |
|------------|--|---|---|---|--|---|--|--|---|
| at Saints | Р | | | | 0 | 0 | 0 | 0 | 0 |
| Lions | Р | 000 | 0.0 | 0.0 | 0 | 0 | 0 | 0 | 0 |
| at 49ers | Р | 21 | 1 0.5 | 2.0 | 0 | 0 | 0 | 0 | 0 |
| Steelers | Р | 633 | 3 0.0 | 0.0 | 0 | 0 | 0 | 0 | 0 |
| at Bengals | S | 21 | 1 0.0 | 0.0 | 0 | 0 | 0 | 0 | 0 |
| at Bears | Р | 110 | 0.0 | 0.0 | 0 | 0 | 0 | 0 | 0 |
| OTALS | 6-1 | 127 | 5 0.5 | 2.0 | 0 | 0 | 0 | 0 | 0 |
| | at Saints Lions at 49ers Steelers at Bengals at Bears | at Saints P Lions P at 49ers P Steelers P at Bengals S at Bears P | at Saints P 110 Lions P 000 at 49ers P 21 Steelers P 633 at Bengals S 211 at Bears P 1110 | at Saints P 1100.0 Lions P 0000.0 at 49ers P 2110.5 Steelers P 6330.0 at Bears P 1100.0 | at Saints P 110 0.0 0.0 Lions P 00 00.0 0.0 ta 49ers P 21 10.5 2.0 Steelers P 63 3 0.0 0.0 at Bengals S 21 1 0.0 0.0 at Bears P 11 0 0.0 0.0 | at Saints P 110 0.0 0.0 0 1 Lions P 00 0.0 0.0 0 1 449ers P 21 10.5 2.0 0 Steelers P 63 3 0.0 0.0 0 at Beargs P 11 0.0 0.0 0 0 at Beargs P 11 0.0 0.0 0.0 | at Saints P 1100.0 0.0 0 0 0 Lions P 0000.0 0.0 0 0 0 0 1449ers P 2110.5 2.0 0 0 0 Steelers P 63 3 0.0 0.0 0 0 at Bengals S 2110.0 0.0 0 0 at Bears P 1100.0 0.0 0 0 | at Saints P 1100.0 0.0 | at Saints P 110 0.0 0.0 0.0 0.0 0.0 0.0 0.0 0.0 0.0 |

14

Ht: 6-3 | Wt: 232 | Born: July 1, 1993 | NFL Games Played/Started: 81/76 | Acquired: UFA-21

- First name pronounced "duh-VONN-dray
- Started all 16 games and totaled 99 tackles, a career-high seven tackles for loss, a career-high-tying 2.0 sacks, six passes
- defensed and one forced fumble for the Cardinals in his lone season with the team in 2020.
- derensed and one forced utmole for the Cardinals in this folione season with the team in 2020.

 Spent his first four seasons with Atlanta, playing in 59 games (54 starts) and had 363 tackles (234 solo), 5.5 sacks, five forced fumbles, three INTs, one fumble recovery and 18 tackles for loss. He also started five postseason games with the Falcons, including helping Atlanta win the NFC Championship and reach Super Bowl LI following the 2016 season.

 In 2019, led the Falcons with a career-high 129 tackles (75 solo) and three forced fumbles to go along with two sacks, two INTs and one fumble recovery while playing all 16 games (15 starts).

 Signed by Green Bay on June 9, 2021.

- Originally selected by Atlanta in the fourth round (115th overall) of the 2016 NFL Draft out of the University of Minnesota.

2021 SEASON: Has started all six games at ILB and leads the defense with 54 tackles (34 solo)...Has two INTs, three PDs and one 2021 SEASON: Has started all six games at ILB and leads the defense with 54 tackles (34 solo)... Has two INTs, three PDs and one FR. .. His 54 tackles are eighth in the NFL among all defenders... He is also the first Green Bay LB with multiple INTs in the first five games of the season since Nick Barnett (two) in 2007...His three takeaways in the first five games this season is tied for second most by a Packers LB only behind John Anderson (four, 1978)...Al New Orleans (Sept. 12): Started in his Packers debut, appearing in 56 of 60 snaps and posted six total tackles (five solo)... Vs. Detroit (Sept. 20): Led the Packers defense with a season-high 13 tackles (11 solo), tied for the second most in his career (17 tackles, 9/29/19), and intercepted Lions QB Jared Goff late in the fourth quarter. It was his fourth career INT, and his first since 2019. Joins Blake Martinez (2017) as the only Packers defenders to record 12-plus tackles and an INT in a game in the last 10 seasons...Al San Francisco (Sept. 26): Logged a team-high 11 tackles (five solo) and had a fumble recovery late in the fourth quarter when Garoppolo fumbled, which led to a Packers FG. ..Vs. Pittsburgh (Oct. 3): Led the defense with nine tackles (five solo), and added one QB hit and a PD...At Cincinnanti (Ct. 10): Logged eight tackles (five solo), a tackle for a loss and intercepted Joe Burrow on the first play of overtime, his second interception of the season and the fifth of his career. At Phisson (Oct. 17): Rogistered six tackles (four solo). Javing on all 61 defensives spans. career...**At Chicago (Oct. 17):** Registered six tackles (four solo), playing on all 61 defensive snaps.

REGULAR-SEASON COMPARISON: DEFENSIVE - WASHINGTON FOOTBALL TEAM

| | | | | 1 | ACKLES | | | | | | | | - 1 | MISC | |
|---------|----------------|-----|-------|-----|--------|------|------|------|-----|-----|----|-----|-----|------|----|
| DATE | OPP | W/L | GP/GS | TOT | SOLO | ASST | SACK | YDS. | INT | TFL | PD | QBH | TD | FF | FR |
| 11/4/18 | ATL @ WAS | W | S | 4 | 3 | 1 | 0.0 | 0.0 | 0 | 0 | 0 | 0 | 0 | 0 | 0 |
| 9/20/20 | ARZ vs. WAS | W | S | 10 | 8 | 2 | 0.0 | 0.0 | 0 | 2 | 2 | 0 | 0 | 0 | 0 |
| TOTALS | | 2/0 | 2/2 | 14 | 11 | 3 | 0.0 | 0.0 | 0 | 2 | 2 | 0 | 0 | 0 | 0 |

| DE'V | ONDRE (| CAMPBELL | 'S N | IFL | RE | GU | LAF | R-SE | AS | ON | DEF | EN | SIV | E S | TA | ΙΤΙ | ST | IC | 5 | | | | | | | | |
|--------|-----------|----------|------|-------|-----|-----|-----|------|-----|------|-----|----|------|-----|-----|-----|----|----|----|-----|----|---|----|----|----|----|----|
| | | | | | | | TAC | KLES | | | | IN | TERC | EPT | 101 | IS | | | | | | | ST | | | MI | SC |
| YEAR | TEAM | GP | GS | TK | S | Α | TFL | YDS | SK | YDS | QBH | NO | YDS | LG | TD | PD | FF | FR | TD | YDS | ΤK | S | Α | FF | FR | S | Α |
| 2016 | Falcons | 11 | 10 | 48 | 35 | 13 | 5 | 19 | 0.0 | 0.0 | 0 | 1 | 7 | 7 | 0 | 7 | 1 | 0 | 0 | 0 | 0 | 0 | 0 | 0 | 0 | 0 | 0 |
| 2017 | Falcons | 16 | 16 | 92 | 61 | 31 | 3 | 17 | 2.0 | 15.0 | 6 | 0 | 0 | 0 | 0 | 4 | 1 | 0 | 0 | 0 | 0 | 0 | 0 | 0 | 0 | 0 | 0 |
| 2018 | Falcons | 16 | 13 | 94 | 63 | 31 | 4 | 11 | 1.5 | 13.5 | 3 | 0 | 0 | 0 | 0 | 0 | 0 | 0 | 0 | 0 | 0 | 0 | 0 | 0 | 0 | 0 | 0 |
| 2019 | Falcons | 16 | 15 1 | 129 | 75 | 54 | 6 | 38 | 2.0 | 18.0 | 2 | 2 | -5 | 0 | 0 | 5 | 3 | 1 | 0 | 0 | 0 | 0 | 0 | 0 | 0 | 0 | 0 |
| 2020 | Cardinals | 16 | 16 | 99 | 69 | 30 | 7 | 23 | 2.0 | 15.0 | 2 | 0 | 0 | 0 | 0 | 3 | 1 | 0 | 0 | 0 | 0 | 0 | 0 | 0 | 0 | 0 | 0 |
| 2021 | Packers | 6 | 6 | 54 | 34 | 20 | 1 | 0 | 0.0 | 0.0 | 1 | 2 | 15 | 13 | 0 | 3 | 0 | 1 | 0 | 3 | 1 | 1 | 0 | 0 | 0 | 0 | 0 |
| NFL TO | OTALS | 81 | 76 5 | 516 3 | 337 | 179 | 26 | 108 | 7.5 | 61.5 | 14 | 5 | 17 | 13 | 0 | 22 | 6 | 2 | 0 | 3 | 1 | 1 | 0 | 0 | 0 | 0 | 0 |

| DE'V | ONDRE | CAMPBELL | .'S NI | L | PC | STS | SEAS | SOI | I DE | FEN | ISI | /E S | TA | TIS | STI | cs | | | | | | | | | | |
|--------|---------|----------|--------|------|-----|-----|------|-----|------|-----|-----|------|-----|------|-----|----|----|----|-----|----|---|----|----|----|----|----|
| | | | | | | T | ACKL | ES | | | IN | TERC | EPT | TION | IS | | | | | | | ST | | | MI | SC |
| YEAR | TEAM | GP | GS TI | (; | S A | TFL | YDS | SK | YDS | QBH | NO | YDS | LG | TD | PD | FF | FR | TD | YDS | TK | S | Α | FF | FR | S | Α |
| 2016 | Falcons | 3 | 3 1 | 1 8 | 3 3 | 0 | 0 | 0.0 | 0.0 | 1 | 0 | 0 | 0 | 0 | 0 | 0 | 0 | 0 | 0 | 0 | 0 | 0 | 0 | 0 | 0 | 0 |
| 2017 | Falcons | 2 | 2 | 3 8 | 3 0 | 2 | 14 | 1.0 | 7.0 | 2 | 0 | 0 | 0 | 0 | 0 | 0 | 0 | 0 | 0 | 0 | 0 | 0 | 0 | 0 | 0 | 0 |
| NFL TO | DTALS | 5 | 5 1 | 9 10 | 3 | 2 | 14 | 1.0 | 7.0 | 3 | 0 | 0 | 0 | 0 | 0 | 0 | 0 | 0 | 0 | 0 | 0 | 0 | 0 | 0 | 0 | 0 |

SINGLE-GAME HIGHS: DEFENSIVE

17 vs. Tennessee Titans, Sep 29, 2019

13 vs. Detroit Lions, Sep 20, 2021

...1 more at 13.

1.0 at New England Patriots, Nov 29, 2020 Sacks

1.0 vs. Miami Dolphins, Nov 08, 2020

..5 more at 1.0.

Passes Defensed 3 vs. Arizona Cardinals, Nov 27, 2016 2 vs. Washington Football Team, Sep 20, 2020

...2 more at 2.

Forced Fumbles 2 vs. Tennessee Titans, Sep 29, 2019 1 vs. Philadelphia Eagles, Dec 20, 2020

...3 more at 1.

Fumble Recoveries 1 at San Francisco 49ers, Sep 26, 2021

1 at San Francisco 49ers, Dec 15, 2019

NFL debut: vs. Tampa Bay, 9/11/16 First NFL start: vs. Tampa Bay, 9/11/16 First NFL sack: vs. Green Bay, 9/17/17 (A. Rodgers)

CAREER TRANSACTIONS
2016 - Selected by Atlanta Falcons in the fourth round (115th overall) of '16 NFL Draft, April 30...Signed first contract, May 5. 2020 - Signed as an unrestricted free agent by Arizona Cardinals, April 3. 2021 - Signed by Green Bay Packers, June 9.

Tackles For Loss

Special Teams Tackles

Interceptions

2 at New England Patriots, Nov 29, 2020

1 at Cincinnati Bengals, Oct 10, 2021

1 at San Francisco 49ers, Sep 26, 2021

1 vs. Detroit Lions, Sep 20, 2021

...2 more at 2.

..3 more at 1.

Interception Return Yards 7 vs. Arizona Cardinals, Nov 27, 2016

2 vs. Washington Football Team, Sep 20, 2020

2021 GXG REGULAR SEASON (PACKERS)

| DATE | OPPONENT | P/S | TK | Ś | A S | K YDS | INT | PD | FF | FR | TD |
|--------|------------|-----|----|----|-------|--------|-----|-----|----|----|----|
| 09/12 | at Saints | S | 6 | 5 | 10 | .0 0.0 | 0 | 0 | 0 | 0 | 0 |
| 09/20 | Lions | S | 13 | 10 | 3 0 | .0 0.0 | 1 | 1 | 0 | 0 | 0 |
| 09/26 | at 49ers | S | 11 | 5 | 60 | .0 0.0 | 0 | 0 | 0 | 1 | 0 |
| 10/03 | Steelers | S | 9 | 5 | 4 0 | .0 0.0 | 0 | - 1 | 0 | 0 | 0 |
| 10/10 | at Bengals | S | 9 | 5 | 4 0 | .0 0.0 | 1 | 1 | 0 | 0 | 0 |
| 10/17 | at Bears | S | 6 | | | .0 0.0 | | 0 | 0 | 0 | 0 |
| 2021 T | OTALS | 6-6 | 54 | 34 | 20 O. | .0 0.0 | 2 | 3 | 0 | 1 | 0 |

- Started all 13 games he played in last season and led the defensive line with 41 tackles (28 solo). In two postseason contests, posted 11 tackles (six solo), a team-best 2½ sacks (eighth most by a GB player in the postseason since 1982), a team-high two tackles for a loss and tied for the team lead with three QB hits.
- Earned his first trip to the Pro Bowl (injury replacement for Rams DT Aaron Donald) after a 2019 season where he started all
- 16 games, ranked No. 2 on the team with a career-high 89 tackles (52 solo) and tied his career high with six sacks.

 Named a Pro Bowl alternate in 2018 after recording a career-high six sacks (No. 2 on the team) and finishing No. 3 on the
- team with 73 tackles (36 solo) despite missing three games.

 In 2017, started all 15 games he appeared in, leading the Green Bay defensive line in tackles (78) and ranking No. 2 in both sacks (4½) and solo tackles (39).
- Played in all 16 games with two starts as a rookie (2016) and became the youngest player to appear in a season opener for the Packers since Arnie Herber (20 years old) in 1930. Earned third-team All-America honors from *The Associated Press* and first-team All-Pacific-12 recognition from the coaches
- and media as a junior in 2015.

2021 SEASON: Has started all six contests and is No. 3 on the team with 26 tackles (14 solo) and has also recorded three sacks (team high), five tackles for a loss (most on the team), five 0B hits and a fumble recovery...According to Stats Pass, leads the Packers with 18 0B hurries (No. 4 among NFL players listed as a DT on Stats Pass)...At New Orleans (Sept. 12): Led the defensive line with 41 snaps played and five total tackles (three solo)...Vs. Detroit (Sept. 20): Finished No. 3 on the team with five tackles (two solo) and a QB hit...At San Francisco (Sept. 26): Played on 62 defensive snaps, No. 1 among defensive lineman and No. 6 on the team. Recorded two tackles (one solo), a sack and a QB hit. With just over five minutes left in the game and the 49ers with the ball at the GB 44-yard line, sacked QB Jimmy Garoppolo for a loss of 10 yards. Garroppolo attempted to throw the ball but threw it backwards and it was recovered by LB De Vondre Campbell and returned to the SF 38-yard line. K Mason Crosby hit a 38-yard field goal on the ensuing drive to give the Packers six-point lead with under three minutes to play... Vs. Pittsburph (Oct. 3): Finished with four tackles (one solo), a tackle for a loss, a QB hit and recovered a fumble forced by DL Kingsley Keke on QB Ben Roethilsberger that gave GB the ball at the PIT 23-yard line. The ensuing drive resulted in a TD to give the Packers at 14-7 lead in the second quarter. At Cincinnati (Oct. 10): Finished with a season-high six tackles (three solo) and a team-leading two tackles for a loss. On the Bengals' first drive of the game, stopped QB Joe Burrow for no gain on third-and-1 to force a punt. Teamed up with LB Rashan Gary early in the second quarter. At 190 pR Joe Mixon for a loss of 1 yard on second and 3. With just over seven minutes to play in the fourth quarter, took down RB Samale Perine for a loss of 1 yard on third-and-1...At Chicago (Oct. 17): Posted three tackles (all solo), two sacks, two tackles for a loss and two QB hits. The two sacks on QB Joes Inte

REGULAR-SEASON COMPARISON: DEFENSIVE - WASHINGTON FOOTBALL TEAM

| | | | | 1 | TACKLES | | | | | | | | - 1 | VIISC | |
|----------|------------|-----|-------|-----|---------|------|------|------|-----|-----|-----|-----|-----|-------|----|
| DATE | OPP | W/L | GP/GS | TOT | SOLO | ASST | SACK | YDS. | INT | TFL | PD | QBH | TD | FF | FR |
| 11/20/16 | GB @ WAS | L | Р | 3 | 0 | 3 | 0.0 | 0.0 | 0 | 0 | 0 | 0 | 0 | 0 | 0 |
| 9/23/18 | GB @ WAS | L | S | 10 | 7 | 3 | 0.0 | 0.0 | 0 | 0 | 1 | 0 | 0 | 0 | 0 |
| 12/8/19 | GB vs. WAS | W | S | 6 | 2 | 4 | 1.5 | 14.5 | 0 | 1 | 0 | 1 | 0 | 0 | 0 |
| TOTALS | | 1/2 | 3/2 | 19 | 9 | 10 | 1.5 | 14.5 | 0 | 1 | - 1 | 1 | 0 | 0 | 0 |

| KEN | NY CLAR | K'S NFL R | REGI | ULAI | R-SE | ASC | DN D | EFE | NSIV | E STA | TIST | ICS | | | | | | | | |
|------|-----------------------|-----------|------|------|------|-----|------|-----|------|-------|------|-----|------|----|----|----|----|----|----|-----|
| | TACKLES INTERCEPTIONS | | | | | | | | | | | | | | | | | | | |
| YEAR | TEAM | GP | GS | TK | S | Α | TFL | YDS | SK | YDS | QBH | NO | YDS | LG | TD | PD | FF | FR | TD | YDS |
| 2016 | Packers | 16 | 2 | 33 | 14 | 19 | 1 | 1 | 0.0 | 0.0 | 2 | 0 | 0 | 0 | 0 | 2 | 0 | 2 | 0 | 2 |
| 2017 | Packers | 15 | 15 | 78 | 39 | 39 | 6 | 24 | 4.5 | 26.5 | 6 | 0 | 0 | 0 | 0 | 1 | 2 | 0 | 0 | 0 |
| 2018 | Packers | 13 | 13 | 73 | 46 | 27 | 11 | 48 | 6.0 | 43.0 | 9 | 0 | 0 | 0 | 0 | 3 | 1 | 2 | 0 | 0 |
| 2019 | Packers | 16 | 16 | 89 | 52 | 37 | 11 | 34 | 6.0 | 36.5 | 28 | 0 | 0 | 0 | 0 | 0 | 1 | 0 | 0 | 0 |
| 2020 | Packers | 13 | 13 | 42 | 28 | 14 | 3 | 14 | 2.0 | 12.0 | 6 | 0 | 0 | 0 | 0 | 0 | 0 | 0 | 0 | 0 |
| 2021 | Packers | 6 | 6 | 26 | 14 | 12 | 5 | 26 | 3.0 | 38.0 | 5 | o | l ol | 0 | ol | 0 | ol | 1 | ol | 0 |

56

65 341 193 148 37 147 21.5 156.0

| KENI | NY CLAR | K'S NFL P | OST | ISE | ASC | I NC | DEFE | ENSI | /E S | TATI | STIC | S | | | | | | | | |
|--------|---------|-----------|-----|------------|-----|------|------|-------|------|------|------|----|------|------|-----|----|----|----|----|-----|
| | | | | | | | T/ | CKLES | 3 | | | | NTER | EPTI | ONS | | | | | |
| YEAR | TEAM | GP | GS | TK | S | Α | TFL | YDS | SK | YDS | QBH | NO | YDS | LG | TD | PD | FF | FR | TD | YDS |
| 2016 | Packers | 3 | 0 | 9 | 5 | 4 | 1 | 2 | 0.0 | 0.0 | 0 | 0 | 0 | 0 | 0 | 0 | 0 | 0 | 0 | 0 |
| 2019 | Packers | 2 | 2 | 7 | 5 | 2 | 1 | 2 | 1.0 | 2.0 | 3 | 0 | 0 | 0 | 0 | 0 | 0 | 0 | 0 | 0 |
| 2020 | Packers | 2 | 2 | 11 | 6 | 5 | 2 | 11 | 2.5 | 15.5 | 3 | 0 | 0 | 0 | 0 | 0 | 0 | 0 | 0 | 0 |
| NFL TO | DTALS | 7 | 4 | 27 | 16 | 11 | 4 | 15 | 3.5 | 17.5 | 6 | 0 | 0 | 0 | 0 | 0 | 0 | 0 | 0 | 0 |

NFL TOTALS

79

SINGLE-GAME HIGHS: DEFENSIVE

10 at Washington Football Team, Sep 23, 2018 Forced Fumbles 1 vs. Minnesota Vikings, Sep 15, 2019 10 at Minnesota Vikings, Oct 15, 2017 1 vs. Buffalo Bills, Sep 30, 2018

2.0 at Chicago Bears, Oct 17, 2021 ...2 more at 1.

2.0 vs. Chicago Bears, Dec 15, 2019 **Fumble Recoveries** 1 vs. Pittsburgh Steelers, Oct 03, 2021 ...2 more at 2.0.

Passes Defensed 1 vs. Arizona Cardinals, Dec 02, 2018
1 at Washington, Sep 23, 2018
...4 more at 1. 1 vs. Buffalo Bills, Sep 30, 2018

..3 more at 1.

Tackles For Loss 4 at Los Angeles Rams, Oct 28, 2018 3 vs. Chicago Bears, Dec 15, 2019

Sacks

NFL debut: at Jacksonville, 9/11/16 First NFL start: vs. Detroit, 9/25/16 First NFL sack: vs. Tampa Bay, 12/3/17 (J.Winston)

CAREER TRANSACTIONS
2016 - Selected by Green Bay Packers in the first round (27th overall) of '16 NFL Draft, April 28... Signed first contract, June 17.
2018 - Placed on injured reserve (elbow), Dec. 25.
2020 - Signed contract extension, Aug. 15.

| DATE | OPPONENT | P/S | TK | S | Α | SK | YDS | INT | PD | FF | FR | TD |
|--------|------------|-----|----|----|----|-----|------|-----|----|----|----|----|
| 09/12 | at Saints | S | 5 | 3 | 2 | 0.0 | 0.0 | 0 | 0 | 0 | 0 | 0 |
| 09/20 | Lions | S | 5 | 2 | 3 | 0.0 | 0.0 | 0 | 0 | 0 | 0 | 0 |
| 09/26 | at 49ers | S | 3 | 2 | 1 | 1.0 | 15.0 | 0 | 0 | 0 | 0 | 0 |
| 10/03 | Steelers | S | 4 | 1 | 3 | 0.0 | 0.0 | 0 | 0 | 0 | 1 | 0 |
| 10/10 | at Bengals | S | 6 | 3 | 3 | 0.0 | 0.0 | 0 | 0 | 0 | 0 | 0 |
| 10/17 | at Bears | S | 3 | 3 | 0 | 2.0 | 23.0 | 0 | 0 | 0 | 0 | 0 |
| 2021 T | OTALS | 6-6 | 26 | 14 | 12 | 3.0 | 38.0 | 0 | 0 | 0 | 1 | 0 |

Ht: 5-10 | Wt: 192 | Born: August 22, 1990 | NFL Games Played/Started: 136/81 | Acquired: T-21 (via HOU)

AT A GLANCE

- Was acquired by the Packers in July 2021 in a trade with Houston after playing one season for the Texans (2020) and one with the Dallas Cowboys. Played for Green Bay for the first eight seasons of his NFL career (2011-18). Ranks No. 7 in franchise history in receptions (481), No. 11 in receiving yards (5,681) and tied for No. 11 in touchdown
- catches (43).

- catcries (4-3).

 Is one of just six players in team history to register 60-plus receptions in four consecutive seasons (2014-17).

 Posted career highs in catches (91), receiving yards (1,287) and receiving TDs (12) in 2014 on the way to earning his first career Pro Bowl selection (injury replacement for WR Dez Bryant).

 Set a franchise single-season record with a league-high 2,342 combined net yards in 2012, topping the previous team mark of 2,250 yards by RB Ahman Green in 2003.

 Posted 954 receiving yards and 964 kickoff return yards in 2012 and remains the only player in NFL history to register 900-plus yards in each category in the same season. plus yards in each category in the same season.

2021 SEASON: Has appeared in all six games and has posted 11 receptions for 157 yards (14.3 avg.) and two TDs along with one carry for 1 yard...Has posted seven receptions for 106 yards (15.1 avg.) and a TD on third down, with six of those catches picking up first downs...Of his 11 receptions on the season, nine have picked up first downs, an 81.8 percentage that is tied for No. 6 in the NFL...At New Orleans (Sept. 12): Appeared on 15 offensive snaps and posted a 32-yard reception, hauling in a pass from OB Jordan Love to the New Orleans 30 with just over three minutes remaining in the game...Vs. Detroit (Sept. 20): Played 12 snaps on offense, posting three receptions for 26 yards (8.7 avg.), including a 14-yard grab over the middle to convert a third-and-14 to the Greene Bay 35 in the third quarter...At San Francisco (Sept. 26): Appeared on 21 snaps on offense...Vs. Pittsburgh (Oct. 3): Played 33 snaps and caught five passes for 69 yards (13.8 avg.) and two TDs, his first multi-TD game since he posted three TD catches with Green Bay vs. Kansas City on Sept. 28, 2015. His first four catches of the day came on third down, picking up first downs on all four and racking up 68 receiving yards (17.0 avg.). On a third-and-10 with just under 11 minutes remaining in the first half, found an opening to haul in the pass from QB Aaron Rodgers and take it in for the 23-yard score. Found the end zone again with 4:46 remaining in the third quarter for a 1-yard TD pass from Rodgers...At Cincinnati (Oct. 10): Played 35 snaps and had two catches for 30 yards (15.0 avg.). With just over two minutes remaining in overtime and the Packers facing a third-and-16 at the Cincinnati 47, made a 15-yard each over the middle to set up K Mason Crosby's game-winning 49-yard FG on the next John Act Chicago (Oct. 17): Apoeared on 23 came-winning 60 on the next John Act Chicago (Oct. 17): Apoeared on 23 came-winning on the pass from the pass from the content of the day came and the vackers facing a third-and-16 at the Cincinnati 47, made a 15-y catch over the middle to set up K Mason Crosby's game-winning 49-yard FG on the next play...At Chicago (Oct. 17): Appeared on 23 plays on offense.

REGULAR-SEASON COMPARISON: RECEIVING - WASHINGTON FOOTBALL TEAM

| DATE | OPP | W/L | GP/GS | REC | YDS. | AVG. | TD | LG | TGTS | YAC |
|----------|----------------|-----|-------|-----|------|------|----|-----|------|-----|
| 9/15/13 | GB vs. WAS | W | Р | 9 | 128 | 14.2 | 1 | 35t | 10 | 79 |
| 11/20/16 | GB @ WAS | L | S | 3 | 84 | 28.0 | 0 | 47 | 5 | 60 |
| 9/23/18 | GB @ WAS | L | S | 4 | 22 | 5.5 | 0 | 11 | 11 | 13 |
| 9/15/19 | DAL @ WAS | W | Р | 5 | 24 | 4.8 | 0 | 9 | 6 | 22 |
| 12/29/19 | DAL vs. WAS | W | S | 5 | 81 | 16.2 | 0 | 32 | 6 | 48 |
| TOTALS | | 3/2 | 5/3 | 26 | 339 | 13.0 | 1 | 47 | 38 | 222 |

POSTSFASON COMPARISON: RECEIVING - WASHINGTON FOOTBALL TEAM

| | J_A00:1 01 | ,,,,, | | | *************************************** | | | | | |
|---------|------------|-------|-------|-----|---|------|----|----|------|-----|
| DATE | OPP | W/L | GP/GS | REC | YDS. | AVG. | TD | LG | TGTS | YAC |
| 1/10/16 | GB @ WAS | W | S | 3 | 38 | 12.7 | 1 | 15 | 8 | 13 |
| TOTALS | | 1/0 | 1/1 | 3 | 38 | 12.7 | 1 | 15 | 8 | 13 |

| RANI | DALL COE | B'S NFL | . REG | ULAR-S | EASON | RUSHIN | G/REC | EIVIN | G STAT | TISTICS | | | |
|--------|----------|---------|-------|---------------|-------|--------|-------|-------|--------|----------------|-------|----|----|
| | | | | | REC | EIVING | | | | RUS | SHING | | |
| DATE | TEAM | GP | GS | NO. | YDS. | AVG. | LG | TD | NO. | YDS. | AVG. | LG | TD |
| 2011 | Packers | 15 | 0 | 25 | 375 | 15.0 | 61 | 1 | 2 | 5 | 2.5 | 4 | 0 |
| 2012 | Packers | 15 | 8 | 80 | 954 | 11.9 | 39t | 8 | 10 | 132 | 13.2 | 28 | 0 |
| 2013 | Packers | 6 | 4 | 31 | 433 | 14.0 | 48t | 4 | 4 | 78 | 19.5 | 67 | 0 |
| 2014 | Packers | 16 | 16 | 91 | 1,287 | 14.1 | 70t | 12 | 11 | 37 | 3.4 | 12 | 0 |
| 2015 | Packers | 16 | 15 | 79 | 829 | 10.5 | 53t | 6 | 13 | 50 | 3.8 | 12 | 0 |
| 2016 | Packers | 13 | 10 | 60 | 610 | 10.2 | 47 | 4 | 10 | 33 | 3.3 | 14 | 0 |
| 2017 | Packers | 15 | 14 | 66 | 653 | 9.9 | 46 | 4 | 9 | 17 | 1.9 | 10 | 0 |
| 2018 | Packers | 9 | 6 | 38 | 383 | 10.1 | 75t | 2 | 0 | 0 | 0.0 | 0 | 0 |
| 2019 | Cowboys | 15 | 6 | 55 | 828 | 15.1 | 59 | 3 | 3 | 11 | 3.7 | 7 | 0 |
| 2020 | Texans | 10 | 2 | 38 | 441 | 11.6 | 34 | 3 | 0 | 0 | 0.0 | 0 | 0 |
| 2021 | Packers | 6 | 0 | 11 | 157 | 14.3 | 32 | 2 | 1 | 1 | 1.0 | 1 | 0 |
| NFL TO | DTALS | 136 | 81 | 574 | 6,950 | 12.1 | 75t | 49 | 63 | 364 | 5.8 | 67 | 0 |

| RANI | DALL CO | BB'S NFL | . POS | TSEAS | ON RUS | HING/RI | ECEIV | ING S | TATISTI | CS | | | |
|--------|---------|----------|-------|-------|--------|---------|-------|-------|---------|------|-------|----|----|
| | | | | | REC | CEIVING | | | | RU | SHING | | |
| DATE | TEAM | GP | GS | NO. | YDS. | AVG. | LG | TD | NO. | YDS. | AVG. | LG | TD |
| 2011 | Packers | 1 | 0 | 3 | 38 | 12.7 | 21 | 0 | 0 | 0 | 0.0 | 0 | 0 |
| 2012 | Packers | 2 | 2 | 6 | 31 | 5.2 | 8 | 0 | 4 | 29 | 7.3 | 19 | 0 |
| 2013 | Packers | 1 | 1 | 2 | 51 | 25.5 | 26 | 0 | 1 | 1 | 1.0 | 1 | 0 |
| 2014 | Packers | 2 | 2 | 15 | 178 | 11.9 | 31 | 1 | 2 | 5 | 2.5 | 3 | 0 |
| 2015 | Packers | 2 | 2 | 3 | 38 | 12.7 | 15 | 1 | 5 | 24 | 4.8 | 9 | 0 |
| 2016 | Packers | 3 | 3 | 18 | 260 | 14.4 | 42t | 3 | 0 | 0 | 0.0 | 0 | 0 |
| NFL TO | OTALS | 11 | 10 | 47 | 596 | 12.7 | 42t | 5 | 12 | 59 | 4.9 | 19 | 0 |

| RAN | DALL COE | B'S NFL I | REGULAI | R-SEAS(| ON RET | URN S | TATIST | ICS | | | | |
|--------|----------|-----------|---------|----------|--------|-------|--------|-----|---------|-------|-----|----|
| | | | KICKOF | F RETURN | IS | | | | PUNT RE | TURNS | | |
| DATE | TEAM | RET. | YDS. | AVG. | LG | TD | NO. | FC | YDS. | AVG. | LG | TD |
| 2011 | Packers | 34 | 941 | 27.7 | 108t | 1 | 26 | 18 | 295 | 11.3 | 80t | 1 |
| 2012 | Packers | 38 | 964 | 25.4 | 46 | 0 | 31 | 21 | 292 | 9.4 | 75t | 1 |
| 2013 | Packers | 1 | 10 | 10.0 | 10 | 0 | 3 | 5 | 23 | 7.7 | 16 | 0 |
| 2014 | Packers | 1 | 0 | 0.0 | 0 | 0 | 14 | 9 | 112 | 8.0 | 24 | 0 |
| 2015 | Packers | 0 | 0 | 0.0 | 0 | 0 | 4 | 4 | 10 | 2.5 | 10 | 0 |
| 2016 | Packers | 0 | 0 | 0.0 | 0 | 0 | 4 | 4 | 54 | 13.5 | 23 | 0 |
| 2017 | Packers | 0 | 0 | 0.0 | 0 | 0 | 0 | 0 | 0 | 0.0 | 0 | 0 |
| 2018 | Packers | 0 | 0 | 0.0 | 0 | 0 | 7 | 6 | 46 | 6.6 | 17 | 0 |
| 2019 | Cowboys | 2 | 11 | 5.5 | 11 | 0 | 4 | 9 | 34 | 8.5 | 14 | 0 |
| 2020 | Texans | 0 | 0 | 0.0 | 0 | 0 | 0 | 0 | 0 | 0.0 | 0 | 0 |
| 2021 | Packers | 0 | 0 | 0.0 | 0 | 0 | 0 | 0 | 0 | 0.0 | 0 | 0 |
| NFL TO | OTALS | 76 | 1,926 | 25.3 | 108t | 1 | 93 | 76 | 866 | 9.3 | 80t | 2 |

| RANI | DALL COB | B'S NFL PO | STSEA: | SON RET | TURN S | STATIS | TICS | | | | | |
|--------|----------|------------|---------|---------|--------|--------|------|----|-----------|------|----|----|
| | | | KICKOFF | RETURNS | | | | | PUNT RETU | IRNS | | |
| DATE | TEAM | RET. | YDS. | AVG. | LG | TD | NO. | FC | YDS. | AVG. | LG | TD |
| 2011 | Packers | 2 | 51 | 25.5 | 27 | 0 | 1 | 0 | 16 | 16.0 | 16 | 0 |
| 2012 | Packers | 4 | 71 | 17.8 | 27 | 0 | 5 | 0 | 17 | 3.4 | 6 | 0 |
| 2013 | Packers | 4 | 87 | 21.8 | 23 | 0 | 0 | 0 | 0 | 0.0 | 0 | 0 |
| 2014 | Packers | 2 | 28 | 14.0 | 23 | 0 | 0 | 0 | 0 | 0.0 | 0 | 0 |
| 2015 | Packers | 0 | 0 | 0.0 | 0 | 0 | 0 | 0 | 0 | 0.0 | 0 | 0 |
| 2016 | Packers | 0 | 0 | 0.0 | 0 | 0 | 0 | 2 | 0 | 0.0 | 0 | 0 |
| NFL TO | OTALS | 12 | 237 | 19.8 | 27 | 0 | 6 | 2 | 33 | 5.5 | 16 | 0 |

| SINGLE-GAME | HIGHS: RUSHING/RECEIVING | | |
|------------------------|---|------------------------------------|---|
| Rush Attempts | 5 vs. Chicago Bears, Oct 20, 2016 4 at Chicago Bears, Nov 12, 2017 1 more at 4. | Kickoff Return TDs Fair Catches | 1 vs. New Orleans Saints, Sep 08, 2011 3 vs. Chicago Bears, Sep 09, 2018 3 at Minnesota Vikings, Nov 22, 2015 |
| Rushing Yards | 72 vs. Detroit Lions, Oct 06, 2013 | | 2 more at 3. |
| Longest Runs | 29 vs. Arizona Cardinals, Nov 04, 2012 67 vs. Detroit Lions, Oct 06, 2013 | Punt Return Yards | 80 vs. San Francisco 49ers, Sep 09, 2012 80 vs. Minnesota Vikings, Nov 14, 2011 |
| Describes | 28 vs. Chicago Bears, Sep 13, 2012 11 vs. Chicago Bears, Oct 20, 2016 | Longest Punt Return | 80t vs. Minnesota Vikings, Nov 14, 2011 75t vs. San Francisco 49ers, Sep 09, 2012 |
| Receptions | 11 vs. Cilicago Bears, Oct 20, 2016 11 at Tampa Bay Buccaneers, Dec 21, 2014 | Punt Returns | 5 at Chicago Bears, Sep 25, 2011 |
| Receiving Yards | 142 vs. Chicago Bears, Sep 09, 2018 | T unit Hotumo | 4 at Washington, Sep 23, 2018 |
| | 131 at Tampa Bay Buccaneers, Dec 21, 2014 | | 2 more at 4. |
| Longest Receptions | 75t vs. Chicago Bears, Sep 09, 2018 70t at New Orleans Saints, Oct 26, 2014 | Punt Return TDs | 1 vs. San Francisco 49ers, Sep 09, 2012 1 vs. Minnesota Vikings, Nov 14, 2011 |
| Receiving TDs | 3 vs. Kansas City Chiefs, Sep 28, 2015 | Most TDs | 3 vs. Kansas City Chiefs, Sep 28, 2015 |
| | 2 vs. Pittsburgh Steelers, Oct 03, 2021 6 more at 2. | | 2 vs. Pittsburgh Steelers, Oct 03, 2021 7 more at 2. |
| All-Purpose Yards | 230 vs. San Francisco 49ers, Sep 09, 2012 | Receiving Average | 28.8 at Detroit Lions, Nov 17, 2019 |
| | 227 at New York Giants, Nov 25, 2012 | | 28.0 at Washington Football Team, Nov 20, 2016 |
| Kickoff Returns | 6 at New York Giants, Nov 25, 2012 | Punt Return Average | 26.7 vs. San Francisco 49ers, Sep 09, 2012 |
| | 5 at San Diego Chargers, Nov 06, 2011 | | 20.0 vs. Minnesota Vikings, Nov 14, 2011 |
| Kickoff Return Yards | 156 at New York Giants, Nov 25, 2012 | Kickoff Return Average | 31.7 at Indianapolis Colts, Oct 07, 2012 30.0 vs. Arizona Cardinals. Nov 04, 2012 |
| Longest Kickoff Return | 135 vs. New Orleans Saints, Sep 08, 2011 108t vs. New Orleans Saints, Sep 08, 2011 55 vs. Minnesota Vikings, Nov 14, 2011 | | SULU VS. ATIZUTIA GARUTTIAIS, NOV U4, 2012 |
| | • | | |

100-YARD RECEIVING GAMES (15): REGULAR-SEASON

| DATE | TEAM | NO. | YDS. | AVG. | LG | TD |
|----------|---------------|--------------|-----------|------|-----|----|
| 10/14/12 | at Texans | 7 | 102 | 14.6 | 24 | 0 |
| 12/09/12 | LIONS | 7 | 102 | 14.6 | 38 | 0 |
| 12/16/12 | at Bears | 6 | 115 | 19.2 | 31 | 0 |
| 09/08/13 | at 49ers | 7 | 108 | 15.4 | 38 | 1 |
| 09/15/13 | WASHINGTON | 9 | 128 | 14.2 | 35t | 1 |
| 09/28/14 | at Bears | 7 | 113 | 16.1 | 46 | 2 |
| 10/19/14 | PANTHERS | 6 | 121 | 20.2 | 47 | 1 |
| 10/26/14 | at Saints | 5 | 126 | 25.2 | 70t | 1 |
| 11/16/14 | EAGLES | 10 | 129 | 12.9 | 22 | 0 |
| 12/21/14 | at Buccaneers | 11 | 131 | 11.9 | 30 | 0 |
| 09/20/15 | SEAHAWKS | 8 | 116 | 14.5 | 25 | 0 |
| 10/09/16 | GIANTS | 9 | 108 | 12.0 | 21 | 0 |
| 09/09/18 | BEARS | 9 | 142 | 15.8 | 75t | 1 |
| 11/10/19 | VIKINGS | 6 | 106 | 17.7 | 24 | 1 |
| 11/17/19 | at Lions | 4 | 115 | 28.8 | 49 | 1 |
| 100-YAF | RD RECEIVING | GAMES (2): P | OSTSEASON | | | |
| DATE | TEAM | NO. | YDS. | AVG. | LG | TD |
| 01/11/15 | COWBOYS | 8 | 116 | 14.5 | 31 | 0 |
| 01/08/17 | GIANTS | 5 | 116 | 23.2 | 42t | 3 |

NFL debut: vs. New Orleans, 9/8/11 First NFL start: at Houston, 10/14/12 First NFL TD: vs. New Orleans, 9/8/11 (A. Rodgers)

CAREER TRANSACTIONS
2011 - Selected by Green Bay Packers in the second round (64th overall) of '11 NFL Draft, April 29...Signed first contract, July 29. 2015 - Resigned contract extension with Green Bay.
2019 - Signed as unrestricted free agent with Dallas Cowboys, March 21. 2020 - Signed as unrestricted free agent with Houston Texans, April 1. 2021 - Traded from the Houston Texans to Green Bay Packers, July 28.

| | | | REC | EIVING | | |
|------------------|-----|-----|------|--------|----|----|
| DATE OPPONENT | P/S | NO. | YDS. | AVG. | LG | TD |
| 09/12 at Saints | Р | 1 | 32 | 32.0 | 32 | 0 |
| 09/20 Lions | P | 3 | 26 | 8.7 | 14 | 0 |
| 09/26 at 49ers | P | 0 | 0 | 0.0 | 0 | 0 |
| 10/03 Steelers | P | 5 | 69 | 13.8 | 25 | 2 |
| 10/10 at Bengals | P | 2 | 30 | 15.0 | 15 | 0 |
| 10/17 at Bears | Р | 0 | 0 | 0.0 | 0 | 0 |
| 2021 TOTALS | 6-0 | 11 | 157 | 14.3 | 32 | 2 |

With 1,730 career points, ranks No. 1 on the all-time franchise scoring list, having surpassed K Ryan Longwell (1,054) in 2015. Ranks No. 16 in NFL history in scoring.

Is the all-time franchise leader in field goals (356), 50-yard field goals (41) and extra points (662).

Has not missed a game in his career, playing in 230 straight contests in the regular season. Ranks No. 2 in team history for games played and consecutive games played (QB Brett Favre, 255).

games played and consecutive games played (OB Brett Favre, 255).

Has kicked the eight longest field goals in franchise history (58-yarder in 2011, two 57-yarders in 2013 and one in 2020, 56-yarder in 2010, 2011 and 2015, 55-yarder in 2014).

Among kickers with 50-plus career attempts, ranks No. 1 in franchise history with a field-goal percentage of 81.7 (356/436).

Set a single-season franchise record (min. one attempt per game) for FG percentage when he connected on all 16 attempts in 2020 (100.0 pct.), eclipsing his mark (2019) and K Jan Stenerud's mark (1981) of 91.67 pct. (22 of 24).

Registered a franchise-record 10 straight 100-point seasons (2007-16), one of only three players in NFL history to register 100-plus points in 10-plus consecutive seasons (Jason Elam, 16, 1993-2008; Adam Vinatieri, 13, 1996-2008).

Set a new club record in Week 4 of 2021, with 24 consecutive field goals made (2019-21), breaking his own mark set from 2010-11 (23). His streak continued until 27 straight makes before recording a miss in Week 5 at Cincinnati.

Is the only player in franchise history to record five FGs in a game three times in his career (Week 5 vs. Detroit in 2013, Week 11 at Minnesota in 2015, Week 2 vs. Minnesota in 2018).

Holds the NFL postseason record for most consecutive FGs made with 23 straight from 2010-16.

Has scored 159 points during his career in the postseason, No. 1 in team history and No. 4 in NFL playoff annals.

2021 SEASON: Has converted on 11 of 14 FG attempts (78.6 pct.) this season, including a game-winning 51-yard FG as time expired in Week 3 at San Francisco and game-winning 49-yard FG in OT in Week 5 at Cincinnati...ls 2 for 3 on FGs from 50-plus yards and is also 15 for 16 on XP attempts...Set a new franchise record in Week 4 with a streak of 24 consecutive field goals made (2019-2021.), breaking his own mark set from 2010-11...The streak was extended into Week 5 where it was eventually stopped at 27 consecutive makes...At New Orleans (Sept. 12): Converted on his only FG attempt, a 39-yarder to put the Packers on the scoreboard right before makes...At New Orleans (Sept. 12): Converted on his only FG attempt, a 39-yarder to put the Packers on the scoreboard right before the half. It was his 19th straight made field goal, tied for second in team history with his streak in 2013-14. He now trails only his streak of 23 straight FGs in 2010-11...Vs. Detroit (Sept. 20): Converted on all five XP attempts...At San Francisco (Sept. 26): Drilled a 51-yard FG as time expired to give Green Bay a 30-28 win. Was 3 for 3 in the game, converting from distances of 54, 38 and 51. It was the first time he had made two FGs over 50 yards in the same game, since Sept. 30, 2018, vs. Buffalo...Vs. PittSburgh (Oct. 3): With two field goals (26, 29) made, brought his streak of consecutive FGs made to 24, which set a new franchise record, breaking his own mark set from 2010-11 (23)...At Cincinnati (Oct. 10): Converted on 4 of 7 FG attempts (most FG attempts in a game in franchise history), and made a game-winning 49-yard FG with 1:55 remaining in 0T...At Chicago (Oct. 17): Converted his only FG attempt, a 39-yarder in the second quarter and was 3 of 3 on XPs.

REGULAR-SEASON COMPARISON: KICKING - WASHINGTON FOOTBALL TEAM

| DATE | OPP | W/L | GP/GS | FGA | FGM | PCT | LONG | XPA | XPM | PTS | 1-19 | 20-29 | 30-39 | 40-49 | 50 + | KO | TB |
|----------|------------|-----|-------|-----|-----|--------|------|-----|-----|-----|------|-------|-------|-------|-------------|----|----|
| 10/14/07 | GB vs. WAS | W | Р | 1 | 3 | 33.3% | 37 | 2 | 2 | 5 | 0-0 | 0-0 | 0-1 | 0-0 | 0-0 | 4 | 0 |
| 10/10/10 | GB @ WAS | L | Р | 2 | 4 | 50% | 52 | 1 | 1 | 7 | 0-0 | 0-0 | 1-1 | 0-0 | 0-0 | 4 | 0 |
| 9/15/13 | GB vs. WAS | W | Р | 1 | 1 | 100% | 28 | 5 | 5 | 8 | 0-0 | 1-1 | 0-0 | 0-0 | 0-0 | 0 | 0 |
| 11/20/16 | GB @ WAS | L | Р | 1 | 2 | 50% | 36 | 3 | 3 | 6 | 0-0 | 0-0 | 1-1 | 0-0 | 0-0 | 5 | 3 |
| 9/23/18 | GB @ WAS | L | Р | 1 | 1 | 100% | 41 | 2 | 2 | 5 | 0-0 | 0-0 | 0-0 | 1-1 | 0-0 | 4 | 2 |
| 12/8/19 | GB vs. WAS | W | Р | 2 | 2 | 100% | 33 | 2 | 2 | 8 | 0-0 | 0-0 | 1-1 | 0-0 | 0-0 | 5 | 4 |
| TOTALS | | 3/3 | 6/0 | 8 | 13 | 162 5% | 52 | 15 | 15 | 39 | N-N | 1-1 | 3-4 | 1-1 | N-N | 22 | q |

POSTSEASON COMPARISON: KICKING - WASHINGTON FOOTBALL TEAM

| DATE | OPP | W/L | GP/GS | FGA | FGM | PCT | LONG | XPA | XPM | PTS | 1-19 | 20-29 | 30-39 | 40-49 | 50+ | KO | TB |
|---------|----------|-----|-------|-----|-----|------|------|-----|-----|-----|------|-------|-------|-------|-----|----|----|
| 1/10/16 | GB @ WAS | W | Р | 2 | 2 | 100% | 43 | 3 | 3 | 9 | 0-0 | 1-1 | 0-0 | 0-0 | 0-0 | 7 | 3 |
| ZIATOT | | 1/0 | 1/0 | 2 | 2 | 100% | 43 | 3 | 3 | a | 0-0 | 1.1 | 0-0 | 0-0 | 0-0 | 7 | 3 |

| MAS | ON CROS | BY'S NE | L REGUI | .AR-SEA | SON KIC | KING S | STATIST | ICS | | | |
|--------|---------|---------|---------|---------|---------|--------|---------|-----|-------|-----|-------|
| DATE | TEAM | GP | FGM | FGA | PCT. | LG | XP | XPA | PCT. | BLK | PTS |
| 2007 | Packers | 16 | 31 | 39 | 79.5 | 53 | 48 | 48 | 100.0 | 1 | 141 |
| 2008 | Packers | 16 | 27 | 34 | 79.4 | 53 | 46 | 46 | 100.0 | 2 | 127 |
| 2009 | Packers | 16 | 27 | 36 | 75.0 | 52 | 48 | 49 | 98.0 | 0 | 129 |
| 2010 | Packers | 16 | 22 | 28 | 78.6 | 56 | 46 | 46 | 100.0 | 2 | 112 |
| 2011 | Packers | 16 | 24 | 28 | 85.7 | 58 | 68 | 69 | 98.6 | 0 | 140 |
| 2012 | Packers | 16 | 21 | 33 | 63.6 | 54 | 50 | 50 | 100.0 | 0 | 113 |
| 2013 | Packers | 16 | 33 | 37 | 89.2 | 57 | 42 | 42 | 100.0 | 0 | 141 |
| 2014 | Packers | 16 | 27 | 33 | 81.8 | 55 | 53 | 55 | 96.4 | 3 | 134 |
| 2015 | Packers | 16 | 24 | 28 | 85.7 | 56 | 36 | 36 | 100.0 | 1 | 108 |
| 2016 | Packers | 16 | 26 | 30 | 86.7 | 53 | 44 | 47 | 93.6 | 1 | 122 |
| 2017 | Packers | 16 | 15 | 19 | 78.9 | 50 | 33 | 35 | 94.3 | 1 | 78 |
| 2018 | Packers | 16 | 30 | 37 | 81.1 | 53 | 34 | 36 | 94.4 | 0 | 124 |
| 2019 | Packers | 16 | 22 | 24 | 91.7 | 54 | 40 | 41 | 97.6 | 0 | 106 |
| 2020 | Packers | 16 | 16 | 16 | 100.0 | 57 | 59 | 63 | 93.7 | 0 | 107 |
| 2021 | Packers | 6 | 11 | 14 | 78.6 | 54 | 15 | 16 | 93.8 | 0 | 48 |
| NFL TO | DTALS | 230 | 356 | 436 | 81.7 | 58 | 662 | 679 | 97.5 | 11 | 1,730 |

| MAS | ON CROS | BY'S N | FL POSTS | EASON | KICKING | STATI | STICS | | | | |
|--------|---------|--------|----------|-------|---------|-------|-------|-----|-------|-----|-----|
| DATE | TEAM | GP | FGM | FGA | PCT. | LG | ХР | XPA | PCT. | BLK | PTS |
| 2007 | Packers | 2 | 2 | 2 | 100.0 | 37 | 8 | 8 | 100.0 | 0 | 14 |
| 2009 | Packers | 1 | 1 | 2 | 50.0 | 20 | 6 | 6 | 100.0 | 0 | 9 |
| 2010 | Packers | 4 | 3 | 4 | 75.0 | 43 | 16 | 16 | 100.0 | 0 | 25 |
| 2011 | Packers | 1 | 2 | 2 | 100.0 | 47 | 2 | 2 | 100.0 | 0 | 8 |
| 2012 | Packers | 2 | 2 | 2 | 100.0 | 31 | 7 | 7 | 100.0 | 0 | 13 |
| 2013 | Packers | 1 | 2 | 2 | 100.0 | 34 | 2 | 2 | 100.0 | 0 | 8 |
| 2014 | Packers | 2 | 7 | 7 | 100.0 | 48 | 3 | 3 | 100.0 | 0 | 24 |
| 2015 | Packers | 2 | 4 | 4 | 100.0 | 43 | 5 | 5 | 100.0 | 0 | 17 |
| 2016 | Packers | 3 | 3 | 4 | 75.0 | 56 | 10 | 10 | 100.0 | 0 | 19 |
| 2019 | Packers | 2 | 0 | 0 | 0.0 | 0 | 6 | 6 | 100.0 | 0 | 6 |
| 2020 | Packers | 2 | 4 | 4 | 100.0 | 39 | 4 | 4 | 100.0 | 0 | 16 |
| NFL TO | OTALS | 22 | 30 | 33 | 90.9 | 56 | 69 | 69 | 100.0 | 0 | 159 |

| MAS | ON CROS | BY'S NFL | REGULA | R-SEAS | ON FIEI | .D-GOAL | ACCURA | CY STAT | TISTICS | | |
|--------|---------|----------|--------|--------|---------|---------|--------|---------|---------|-------|-------|
| DATE | TEAM | 1-19 | PCT. | 20-29 | PCT. | 30-39 | PCT. | 40-49 | PCT. | 50+ | PCT. |
| 2007 | Packers | 1-1 | 100.0 | 8-8 | 100.0 | 10-11 | 90.9 | 9-14 | 64.3 | 3-5 | 60.0 |
| 2008 | Packers | 1-1 | 100.0 | 8-8 | 100.0 | 10-13 | 76.9 | 5-6 | 83.3 | 3-6 | 50.0 |
| 2009 | Packers | 1-1 | 100.0 | 13-13 | 100.0 | 7-9 | 77.8 | 4-7 | 57.1 | 2-6 | 33.3 |
| 2010 | Packers | 1-1 | 100.0 | 7-8 | 87.5 | 4-5 | 80.0 | 8-10 | 80.0 | 2-4 | 50.0 |
| 2011 | Packers | 1-1 | 100.0 | 4-5 | 80.0 | 14-14 | 100.0 | 3-5 | 60.0 | 2-3 | 66.7 |
| 2012 | Packers | 0-0 | 0.0 | 5-5 | 100.0 | 5-7 | 71.4 | 9-12 | 75.0 | 2-9 | 22.2 |
| 2013 | Packers | 1-1 | 100.0 | 13-13 | 100.0 | 8-8 | 100.0 | 6-8 | 75.0 | 5-7 | 71.4 |
| 2014 | Packers | 0-0 | 0.0 | 7-7 | 100.0 | 11-12 | 91.7 | 5-7 | 71.4 | 4-7 | 57.1 |
| 2015 | Packers | 1-1 | 100.0 | 7-7 | 100.0 | 4-4 | 100.0 | 8-11 | 72.7 | 4-5 | 80.0 |
| 2016 | Packers | 1-1 | 100.0 | 6-6 | 100.0 | 13-15 | 86.7 | 5-6 | 83.3 | 1-2 | 50.0 |
| 2017 | Packers | 0-0 | 0.0 | 8-8 | 100.0 | 2-4 | 50.0 | 4-4 | 100.0 | 1-3 | 33.3 |
| 2018 | Packers | 0-0 | 0.0 | 4-4 | 100.0 | 10-11 | 90.9 | 11-15 | 73.3 | 5-7 | 71.4 |
| 2019 | Packers | 1-1 | 100.0 | 2-2 | 100.0 | 11-11 | 100.0 | 7-8 | 87.5 | 1-2 | 50.0 |
| 2020 | Packers | 1-1 | 100.0 | 1-1 | 100.0 | 5-5 | 100.0 | 5-5 | 100.0 | 4-4 | 100.0 |
| 2021 | Packers | 0-0 | 0.0 | 3-3 | 100.0 | 3-4 | 75.0 | 3-4 | 75.0 | 2-3 | 66.7 |
| NFL TO | DTALS | 10-10 | 100.0 | 96-98 | 98.0 | 117-133 | 88.0 | 92-122 | 75.4 | 41-73 | 56.2 |

| MAS | ON CROS | BY'S NFL | POSTSE | ASON F | ELD-GO | AL ACCU | IRACY S | TATISTIC | CS | | |
|--------|---------|----------|--------|--------|--------|---------|---------|----------|-------|-----|-------|
| DATE | TEAM | 1-19 | PCT. | 20-29 | PCT. | 30-39 | PCT. | 40-49 | PCT. | 50+ | PCT. |
| 2007 | Packers | 0-0 | 0.0 | 0-0 | 0.0 | 2-2 | 100.0 | 0-0 | 0.0 | 0-0 | 0.0 |
| 2009 | Packers | 0-0 | 0.0 | 1-1 | 100.0 | 0-0 | 0.0 | 0-0 | 0.0 | 0-1 | 0.0 |
| 2010 | Packers | 0-0 | 0.0 | 1-1 | 100.0 | 1-1 | 100.0 | 1-1 | 100.0 | 0-1 | 0.0 |
| 2011 | Packers | 0-0 | 0.0 | 0-0 | 0.0 | 1-1 | 100.0 | 1-1 | 100.0 | 0-0 | 0.0 |
| 2012 | Packers | 0-0 | 0.0 | 1-1 | 100.0 | 1-1 | 100.0 | 0-0 | 0.0 | 0-0 | 0.0 |
| 2013 | Packers | 0-0 | 0.0 | 1-1 | 100.0 | 1-1 | 100.0 | 0-0 | 0.0 | 0-0 | 0.0 |
| 2014 | Packers | 2-2 | 100.0 | 0-0 | 0.0 | 1-1 | 100.0 | 4-4 | 100.0 | 0-0 | 0.0 |
| 2015 | Packers | 0-0 | 0.0 | 2-2 | 100.0 | 1-1 | 100.0 | 1-1 | 100.0 | 0-0 | 0.0 |
| 2016 | Packers | 0-0 | 0.0 | 0-0 | 0.0 | 1-1 | 100.0 | 0-1 | 0.0 | 2-2 | 100.0 |
| 2019 | Packers | 0-0 | 0.0 | 0-0 | 0.0 | 0-0 | 0.0 | 0-0 | 0.0 | 0-0 | 0.0 |
| 2020 | Packers | 0-0 | 0.0 | 3-3 | 100.0 | 1-1 | 100.0 | 0-0 | 0.0 | 0-0 | 0.0 |
| NFL TO | OTALS | 2-2 | 100.0 | 9-9 | 100.0 | 10-10 | 100.0 | 7-8 | 87.5 | 2-4 | 50.0 |

SINGLE-GAME HIGHS: KICKER

Field Goals Made 5 vs. Minnesota Vikings, Sep 16, 2018 5 at Minnesota Vikings, Nov 22, 2015

1 more at 5

Field Goal Attempts 7 at Cincinnati Bengals, Oct 10, 2021 6 vs. Minnesota Vikings, Sep 16, 2018 Longest Field Goals Made 58 at Minnesota Vikings, Oct 23, 2011

57 at Detroit Lions, Dec 13, 2020 ...2 more at 57.

PATs Made 7 vs. Chicago Bears, Nov 09, 2014

7 vs. Tennessee Titans, Dec 23, 2012 1 more at 7

7 vs. Chicago Bears, Nov 09, 2014 7 vs. Tennessee Titans, Dec 23, 2012 PAT Attempts

...1 more at 7.

Points 17 vs. Minnesota Vikings, Sep 16, 2018 16 at Minnesota Vikings, Nov 22, 2015

...2 more at 16.

NFL debut: vs. Philadelphia, 9/9/07

First NFL field goal: vs. Philadelphia, 9/9/07 (53 yards)

2 at Dallas Cowboys, Nov 29, 2007 1 at Detroit Lions, Dec 13, 2020

Special Teams Tackles

24 more at 1

Longest Field Goals Attempt 69 vs. Detroit Lions, Dec 28, 2008 59 vs. New Orleans Saints, Oct 22, 2017

Kickoff Average 70.8 vs. Minnesota Vikings, Sep 08, 2008 70.7 vs. San Diego Chargers, Sep 23, 2007 Extra Point Attempt Percentage 100.0 vs. Detroit Lions, Sep 20, 2021

100.0 at Chicago Bears, Jan 03, 2021

...29 more at 100.0. 100.0 vs. San Francisco 49ers, Oct 15, 2018 Field Goal Percentage 100.0 at Minnesota Vikings, Nov 22, 2015

...7 more at 100.0.

CAREER TRANSACTIONS

2007- Selected by Green Bay Packers as third of three choices in the sixth round (193rd overall) of '07 NFL Draft, April 29... Signed first contract, July 23.

2011 - Re-signed by Packers as unrestricted free agent, July 30. 2016 - Signed contract extension, March 2. 2020 - Signed contract extension, Feb. 24.

| 2021 | GXG REGU | LAK SE | EASUN (PA | CKEKS) | | | | | | | |
|--------|------------|--------|-----------|----------|-------|----|----|-----|-----------|-----|-----|
| | | | | FIELD GO | ALS | | | EXT | RA POINTS | | |
| DATE | OPPONENT | | FGM | FGA | PCT | LG | XP | XPA | PCT | BLK | PTS |
| 09/12 | at Saints | Р | 1 | 1 | 100.0 | 39 | 0 | 0 | 0.0 | 0 | 3 |
| 09/20 | Lions | Р | 0 | 0 | 0.0 | 0 | 5 | 5 | 100.0 | 0 | 5 |
| 09/26 | at 49ers | Р | 3 | 3 | 100.0 | 54 | 3 | 3 | 100.0 | 0 | 12 |
| 10/03 | Steelers | Р | 2 | 2 | 100.0 | 29 | 3 | 3 | 100.0 | 0 | 9 |
| 10/10 | at Bengals | Р | 4 | 7 | 57.1 | 49 | 1 | 2 | 50.0 | 0 | 13 |
| 10/17 | at Bears | Р | 1 | 1 | 100.0 | 39 | 3 | 3 | 100.0 | 0 | 6 |
| 2021 T | OTALS | 6 | 11 | 14 | 78.6 | 54 | 15 | 16 | 93.8 | 0 | 48 |



Appeared in five games with two starts as a rookie for the Packers in 2020, posting two catches for 26 yards (13.0 avg.) and a TD and two tackles on special teams.

Was signed to Green Bay's practice squad on Oct. 12, 2020. Was a gameday elevation from the practice squad vs. Philadelphia in Week 13 and then was signed to the 53-man roster on Dec. 12.

Entered the NFL as an undrafted free agent with the Indianapolis Colts on Aug. 26, 2020, before being waived on Sept. 5.

Played in 35 games with six starts during his collegiate career, spending one season at Indiana State (2019) and two seasons at Iowa (2017-18).

2021 SEASON: Has appeared in two games, seeing time on offense and special teams...Was placed on injured reserve (hip) on Sept. 25...At New Orleans (Sept. 12): Played 19 snaps on offense and 11 on special teams...Vs. Detroit (Sept. 20): Appeared on a careerhigh 29 plays on offense and 11 on special teams.

DOMINIQUE DAFNEY'S NFL REGULAR-S ON RUSHING/RECEIVING STATISTICS DATE **TEAM** GP GS NO. YDS AVG. LG TD NO. YDS AVG. LG 2020 Packers 5 2 2 26 13.0 13t 1 0 0 0.0 0 0 2 0 0 0 0.0 0 0 0 0 0.0 0 0 2021 Packers 7 2 2 26 0 n 0.0 0 0 NFL TOTALS 13.0 13t 1

| DOM | INIQUE D | AFNEY'S | NFL | POSTS | EASON | RUSHIN | IG/RE | CEIVI | NG STA | TISTICS | | | |
|-------|----------|---------|-----|-------|-------|--------|-------|-------|--------|---------|-------|----|----|
| | | | | | REC | EIVING | | | | RU | SHING | | |
| DATE | TEAM | GP | GS | NO. | YDS. | AVG. | LG | TD | NO. | YDS. | AVG. | LG | TD |
| 2020 | Packers | 2 | 0 | 0 | 0 | 0.0 | 0 | 0 | 0 | 0 | 0.0 | 0 | 0 |
| NFL T | OTALS | 2 | 0 | 0 | 0 | 0.0 | 0 | 0 | 0 | 0 | 0.0 | 0 | 0 |

All-Purpose Yards

Most TDs

Special Teams Tackles

13 at Chicago Bears, Jan 03, 2021

1 at Chicago Bears, Jan 03, 2021

1 at Chicago Bears, Jan 03, 2021

13 vs. Tennessee Titans, Dec 27, 2020

1 vs. Tennessee Titans, Dec 27, 2020

SINGLE-GAME HIGHS: RECEIVING

Receptions 1 at Chicago Bears, Jan 03, 2021 1 vs. Tennessee Titans, Dec 27, 2020 **Receiving Yards** 13 at Chicago Bears, Jan 03, 2021 13 vs. Tennessee Titans, Dec 27, 2020 Longest Receptions 13t at Chicago Bears, Jan 03, 2021 13 vs. Tennessee Titans, Dec 27, 2020 Receiving TDs

1 at Chicago Bears, Jan 03, 2021

SINGLE-GAME HIGHS - POSTSEASON: RUSHING

Kickoff Returns 1 vs. Tampa Bay Buccaneers, Jan 24, 2021 Special Teams Tackles 1 vs. Los Angeles Rams, Jan 16, 2021

- Originally selected by the Jacksonville Jaguars in the sixth round (No. 206 overall) of the 2020 NFL Draft.

- Played in eight games as a rookie for the Jaguars in 2020.
 After being released by Jacksonville following the 2021 training camp, was signed to the Colts' practice squad on Sept. 3.
 In college, appeared in 48 games at Connecticut (2016-18) and Georgia Tech (2019), registering 64 receptions for 648 yards (10.1 avg.) and eight touchdowns.

2021 SEASON: Has appeared in three games, seeing time on offense and special teams, and has recorded a tackle on special teams...Was signed by Green Bay on Sept. 28 off the Indianapolis Colts' practice squad...Vs. Pittsburgh (Oct. 3): Appeared on seven plays on special teams in his Green Bay debut...At Cincinnati (Oct. 10): Saw his first action in a Green Bay uniform on offense, appearing on four plays, and registered a tackle on special teams in seven snaps of action...Al Chicago (Oct. 17): Played eight snaps on special teams and registered a tackle.

| TYLE | R DAVIS | ' NFL RE | GULA | R-SEAS | ON RUS | HING/R | ECEIV | ING : | STATIS1 | ICS | | | |
|--------|---------|----------|------|--------|--------|--------|-------|-------|---------|------|-------|----|----|
| | | | | | REC | EIVING | | | | RUS | SHING | | |
| DATE | TEAM | GP | GS | NO. | YDS. | AVG. | LG | TD | NO. | YDS. | AVG. | LG | TD |
| 2020 | Jaguars | 8 | 0 | 0 | 0 | 0.0 | 0 | 0 | 0 | 0 | 0.0 | 0 | 0 |
| 2021 | Packers | 3 | 0 | 0 | 0 | 0.0 | 0 | 0 | 0 | 0 | 0.0 | 0 | 0 |
| NEL TO | TALS | 11 | 0 | 0 | 0 | 0.0 | 0 | 0 | 0 | 0 | 0.0 | 0 | 0 |

| | | | | / C C I T C / T C C | |
|------|-----|---------|----------|---------------------|-------|
| 2021 | GXG | REGULAR | R SEASON | (COLTS/PAC | KERS) |

| 2021 | GAG REGU | LAR SE | ASUN (C | ULI 3/PA | CRERS | | | | | | | | | |
|--------|------------|--------|---------|--|--------|----|----------|------|------|-------|----|----|--|--|
| | | | | REC | EIVING | | | | RUS | SHING | | | | |
| DATE | OPPONENT | P/S | NO. | YDS. | AVG. | LG | TD | NO. | YDS. | AVG. | LG | TD | | |
| 09/12 | Seahawks | | | | | PR | ACTICE S | QUAD | | | | | | |
| 09/19 | Rams | | | PRACTICE SQUAD | | | | | | | | | | |
| 09/26 | at Titans | | | PRACTICE SQUAD | | | | | | | | | | |
| | | | | Went from Colts to Packers . | | | | | | | | | | |
| 10/03 | Steelers | Р | 0 | 0 | 0.0 | 0 | 0 | 0 | 0 | 0.0 | 0 | 0 | | |
| 10/10 | at Bengals | Р | 0 | 0 | 0.0 | 0 | 0 | 0 | 0 | 0.0 | 0 | 0 | | |
| 10/17 | at Bears | Р | 0 | 0 | 0.0 | 0 | 0 | 0 | 0 | 0.0 | 0 | 0 | | |
| 2021 T | OTALS | 3-0 | 0 | 0 | 0.0 | 0 | 0 | 0 | 0 | 0.0 | 0 | 0 | | |

AT A GLANCE

» Last name is pronounced duh-gwa-rah.

Played in two games with one start as a rookie in 2020 and had one reception for 12 yards before sustaining a season-ending knee injury in Week 4 vs. Atlanta.

Started in Week 1, becoming just the second rookie TE to start for the Packers in the season opener since the 1970 AFL-NFL merger (Richard Rodgers, 2014).

Posted 1,117 receiving yards at the University of Cincinnati, joining Brent Celek (1,135 yards) as the only tight ends in school

history to post 1,000-plus receiving yards.

Registered 92 career receptions for the Bearcats, the most in school history by a tight end, with 77 of those catches coming in his final two seasons.

His 504 receiving yards as a senior in 2019 were the second most in a season by a TE in school annals, trailing only Travis Kelce's 722 yards in 2012.

2021 SEASON: Has appeared in five games and has one reception for 4 yards...At New Orleans (Sept. 12): Appeared on five snaps on offense and six on special teams, departing the game after sustaining a concussion on the second play from scrimmage of the second half...Vs. Detroit (Sept. 20): Inactive (concussion)...At San Francisco (Sept. 26): Played 17 snaps on offense, posting a 4-yard reception, and six snaps on special teams...Vs. Pittsburgh (Oct. 3): Appeared on 24 plays on offense and 10 plays on special teams...At Cincinnati (Oct. 10): Played 13 snaps on offense and 15 on special teams...At Chicago (Oct. 17): Appeared on 15 plays on offense and 18 on special teams and posted a 4-yard reception.

| JOSI | AH DEGU | ARA'S N | IFL RI | EGULAR-SEASC | ON RECEIVING | STATISTICS | | |
|--------|---------|---------|--------|--------------|--------------|------------|----|----|
| | | | | | | RECEIVING | | |
| DATE | TEAM | GP | GS | NO. | YDS. | AVG. | LG | TD |
| 2020 | Packers | 2 | 1 | 1 | 12 | 12.0 | 12 | 0 |
| 2021 | Packers | 5 | 0 | 2 | 8 | 4.0 | 4 | 0 |
| NFL TO | OTALS | 7 | 1 | 3 | 20 | 6.7 | 12 | 0 |

SINGLE-GAME HIGHS: RECEIVING

Receptions1 at Minnesota Vikings, Sep 13, 2020Longest Receptions12 at Minnesota Vikings, Sep 13, 2020Receiving Yards12 at Minnesota Vikings, Sep 13, 20204 at Chicago Bears, Oct 17, 2021

...1 more at 4.

All-Purpose Yards 12 at Minnesota Vikings, Sep 13, 2020

NFL debut/first start: at Minnesota, 9/13/20

First NFL reception: at Minnesota, 9/13/20 (12 yards, A.Rodgers)

CAREER TRANSACTIONS

2020 - Selected by Green Bay Packers in the third round (94th overall) of '20 NFL Draft, April 24...Signed first contract, July 21...Placed on injured reserve (knee), Oct. 13.

- Posted a career-best 124 yards rushing and a career-high two TDs on 21 carries (5.9 avg.) last season vs. Tennessee in Week 16, becoming the first rookie in franchise history to rush for 120-plus yards and two TDs in a game.

 Became the youngest player in franchise history to rush for 100-plus yards and two TDs in a game.
- Appeared in 11 games as a rookie last season and had 242 rushing yards and two TDs on 46 carries (5.3 avg.).
- Was a three-time All-Atlantic Coast Conference first-team selection and finished his career as Boston College's all-time leader
- in rushing yards (4,238), rushing touchdowns (38) and all-purpose yards (4,618).

 Was one of only two FBS players (Wisconsin RB Jonathan Taylor) to finish in the top 15 in the country in rushing yards per game each season from 2017-19.

 Earned third-team All-America recognition from *The Associated Press* in 2019 after rushing for a career-high 1,685 yards and
- tying his career best with 14 rushing TDs.

2021 SEASON: Has played in all six games, rushing for 225 yards on 49 carries (4.6 avg.) with nine receptions for 88 yards (9.8 avg.) 2021 SEASON: Has played in all six games, rushing for 225 yards on 49 carries (4.6 avg.) with nine receptions for 88 yards (9.8 avg.) and a TD...Ranks No. 3 on the team with 313 yards from scrimmage...At New Orleans (Sept. 12): Saw 16 snaps of action on offense, leading the team with 19 rushing yards on four carries (4.8 avg.) while adding a 7-yard reception...Vs. Detroit (Sept. 20): Appeared on 19 plays on offense, carrying the ball six times for 18 yards (3.6 avg.) with an 8-yard reception...At San Francisco (Sept. 26): Played 18 snaps on offense, carrying the ball six times for 18 yards (3.0 avg.) with two receptions for 8 yards (4.0 avg.)...Vs. Pittsburgh (Oct. 3): Appeared on 29 snaps on offense and led the team with a season-high 81 yards rushing on 15 carries (5.4 avg.). Recorded a season-high five rushing first downs and racked up 56 yards on 11 carries (5.1 avg.) in the second half. Posted a 25-yard run down to the Pittsburgh 1-yard line in the third quarter, the longest run by a Packer this season, setting up a OB Aaron Rodgers TD pass to WR Randall Cobb on the next play...At Cincinnati (Oct. 10): Played 21 snaps, posting a career-high 49 receiving yards and a TD on four receptions (12.3 avg.). Caught a 12-yard TD pass from Rodgers early in the second quarter, the first receiving TD of his NFL career. Added 30 rushing yards on eight carries (3.8 avg.)...At Chicago (Oct. 17): Played 25 snaps on offense and rushed for 59 yards on 11 carries (5.4 avg.), highlighted by a career-long 36-yard run midway through the second quarter.

| AJ D | ILLON'S N | IFL REG | ULAR | -SEASC | N RUSI | HING/RE | CEIVII | NG ST | TATISTI | CS | | | |
|--------|-----------|---------|------|--------|--------|---------|--------|-------|---------|------|--------|----|----|
| | | | | | RU | SHING | | | | REC | EIVING | | |
| DATE | TEAM | GP | GS | NO. | YDS. | AVG. | LG | TD | NO. | YDS. | AVG. | LG | TD |
| 2020 | Packers | 11 | 0 | 46 | 242 | 5.3 | 30t | 2 | 2 | 21 | 10.5 | 16 | 0 |
| 2021 | Packers | 6 | 0 | 49 | 225 | 4.6 | 36 | 0 | 9 | 88 | 9.8 | 24 | 1 |
| NFL TO | OTALS | 17 | 0 | 95 | 467 | 4.9 | 36 | 2 | 11 | 109 | 9.9 | 24 | 1 |

| AJ D | ILLON'S I | NFL POS | TSEA | SON RU | JSHING/ | RECEIV | ING S | TATIS | STICS | | | | |
|-------|-----------|---------|------|--------|---------|--------|-------|--------|-------|------|------|----|----|
| | | | | | | | REC | EIVING | | | | | |
| DATE | TEAM | GP | GS | NO. | YDS. | AVG. | LG | TD | NO. | YDS. | AVG. | LG | TD |
| 2020 | Packers | 2 | 0 | 9 | 44 | 4.9 | 9 | 0 | 1 | 13 | 13.0 | 13 | 0 |
| NFL T | | | 0 | 9 | 44 | 4.9 | 9 | 0 | 1 | 13 | 13.0 | 13 | 0 |

| SINGLE-GAI | ME HIGHS: RUSHING/RECEIVING | | |
|-----------------|---|--------------------|--|
| Rush Attempts | 21 vs. Tennessee Titans, Dec 27, 2020 15 vs. Pittsburgh Steelers, Oct 03, 2021 | Longest Receptions | 24 at Cincinnati Bengals, Oct 10, 2021 16 vs. Pittsburgh Steelers, Oct 03, 2021 |
| Rushing Yards | 124 vs. Tennessee Titans, Dec 27, 2020 | | 1 more at 16. |
| | 81 vs. Pittsburgh Steelers, Oct 03, 2021 | Receiving TDs | 1 at Cincinnati Bengals, Oct 10, 2021 |
| Longest Runs | 36 at Chicago Bears, Oct 17, 2021 30t vs. Tennessee Titans, Dec 27, 2020 | All-Purpose Yards | 129 vs. Tennessee Titans, Dec 27, 2020 97 vs. Pittsburgh Steelers, Oct 03, 2021 |
| Rushing TDs | 2 vs. Tennessee Titans, Dec 27, 2020 | Most TDs | 2 vs. Tennessee Titans, Dec 27, 2020 |
| Receptions | 4 at Cincinnati Bengals, Oct 10, 2021 | | 1 at Cincinnati Bengals, Oct 10, 2021 |
| | 2 at San Francisco 49ers, Sep 26, 2021 | Rushing Average | 5.9 vs. Tennessee Titans, Dec 27, 2020 |
| Receiving Yards | 49 at Cincinnati Bengals, Oct 10, 2021 | | 5.4 vs. Pittsburgh Steelers, Oct 03, 2021 |
| | 16 vs. Pittsburgh Steelers, Oct 03, 2021 | | 1 more at 5.4. |
| | 1 more at 16. | Receiving Average | 12.3 at Cincinnati Bengals, Oct 10, 2021 |

NFL debut: at Minnesota, 9/13/20 First NFL touchdown: vs. Tennessee, 12/27/20 (30-yard run) First NFL 100-yard game: vs. Tennessee, 12/27/20 (124 yards)

CAREER TRANSACTIONS

2020 - Selected by Green Bay Packers in the second round (62nd overall) of '20 NFL Draft, April 24... Signed first contract, July 1...Placed on reserve/COVID-19, Nov. 2...Activated from reserve/COVID-19, Dec. 10...Activated from exempt/COVID-19, Dec. 12.

- Prior to joining Green Bay this year, he played 60 games played with 29 starts (Philadelphia, 2017-19 / Carolina, 2020), totaling 178 tackles (144 solo), 10 tackles for loss, five INTs and 34 passes defensed.
- In his lone year with the Panthers in 2020, appeared in 14 games and made 11 starts, recording a career-high 62 tackles (50), while adding nine passes defensed.
- As a rookie in 2017, made significant contributions on defense during the Eagles' Super Bowl LII run, playing in 14 contests with five starts, tallying 24 stops (22), two INTs and a career- best 11 passes defensed.
- In six postseason appearances, has recorded 10 stops and one pass defensed.

2021 SEASON: Has appeared in one game, recording five solo tackles...Was signed to Green Bay's active roster on Oct. 6 off the Arizona Cardinals' practice squad...At Cincinnati (Oct. 10): Inactive (healthy scratch)...At Chicago (Oct. 17): Made his Packers debut, playing on 52 snaps and recording five tackles (all solo).

REGULAR-SEASON COMPARISON: DEFENSIVE, WASHINGTON FOOTBALL TEAM

| | ~~~~~ | | ,,,,,, | | | | 1170111 | | | | | | | | |
|----------|-------------|-----|--------|-----|--------|------|---------|------|-----|-----|----|-----|----|------|----|
| | | | | T | ACKLES | | | | | | | | P | MISC | |
| DATE | OPP | W/L | GP/GS | TOT | SOLO | ASST | SACK | YDS. | INT | TFL | PD | QBH | TD | FF | FR |
| 10/23/17 | PHI vs. WAS | W | Р | 1 | 1 | 0 | 0.0 | 0.0 | 0 | 0 | 0 | 0 | 0 | 0 | 0 |
| 12/3/18 | PHI vs. WAS | W | S | 7 | 6 | 1 | 0.0 | 0.0 | 0 | 1 | 0 | 0 | 0 | 0 | 0 |
| 12/30/18 | PHI @ WAS | W | S | 6 | 4 | 2 | 0.0 | 0.0 | 1 | 1 | 1 | 0 | 0 | 0 | 0 |
| 9/8/19 | PHI vs. WAS | W | S | 3 | 3 | 0 | 0.0 | 0.0 | 0 | 0 | 1 | 0 | 0 | 0 | 0 |
| 12/27/20 | CAR @ WAS | W | S | 4 | 3 | 1 | 0.0 | 0.0 | 0 | 0 | 1 | 0 | 0 | 0 | 0 |
| TOTALS | | 5/0 | 5/4 | 21 | 17 | 4 | 0.0 | 0.0 | 1 | 2 | 3 | 0 | 0 | 0 | 0 |

| | | | | | | - | | | _ | | 011 | | | | - | | | | | | | | | | | | |
|-------|----------|----------|-----|-----|-----|-----|-----|-------|-----|-----|------|-----|------|-----|-----|----|----|----|----|-----|----|---|----|----|----|----|----|
| RAS | UL DOUG | LAS' NFL | REC | 3UL | AR | -51 | EAS | ON | DE | FEN | SIVI | E 5 | TAI | 15 | ПС | 55 | | | | | | | | | | | |
| | | | | | | | TAC | CKLES | 3 | | | IN | TERC | EPT | 101 | IS | | | | | | | ST | | | MI | SC |
| YEAR | TEAM | GP | GS | TK | S | Α | TFL | YDS | SK | YDS | QBH | NO | YDS | LG | TD | PD | FF | FR | TD | YDS | ΤK | S | Α | FF | FR | S | Α |
| 2017 | Eagles | 14 | 5 | 24 | 22 | 2 | 0 | 0 | 0.0 | 0.0 | 0 | 2 | 7 | 7 | 0 | 11 | 0 | 0 | 0 | 0 | 1 | 1 | 0 | 0 | 0 | 0 | 0 |
| 2018 | Eagles | 16 | 7 | 57 | 48 | 9 | 6 | 14 | 0.0 | 0.0 | 0 | 3 | 14 | 17 | 0 | 4 | 0 | 0 | 0 | 0 | 1 | 0 | 1 | 0 | 0 | 0 | 0 |
| 2019 | Eagles | 16 | 6 | 35 | 24 | 11 | 3 | 5 | 0.0 | 0.0 | 1 | 0 | 0 | 0 | 0 | 10 | 0 | 0 | 0 | 0 | 0 | 0 | 0 | 0 | 0 | 0 | 0 |
| 2020 | Panthers | 14 | 11 | 62 | 50 | 12 | 1 | 1 | 0.0 | 0.0 | 0 | 0 | 0 | 0 | 0 | 9 | 0 | 0 | 0 | 0 | 0 | 0 | 0 | 0 | 0 | 0 | 0 |
| 2021 | Packers | 1 | 0 | 5 | 5 | 0 | 0 | 0 | 0.0 | 0.0 | 0 | 0 | 0 | 0 | 0 | 0 | 0 | 0 | 0 | 0 | 0 | 0 | 0 | 0 | 0 | 0 | 0 |
| NFL T | OTALS | 61 | 29 | 183 | 149 | 34 | 10 | 20 | 0.0 | 0.0 | - 1 | 5 | 21 | 17 | 0 | 34 | 0 | 0 | 0 | 0 | 2 | 1 | 1 | 0 | 0 | 0 | 0 |

| RASI | UL DOU | IGLAS' NFL F | OST | SE | A | SON | DE | FEN | ISIV | E S | ΓAΊ | ΓIST | ICS | 5 | | | | | | | | | | | | |
|--------|--------|--------------|-------|----|---|-----|------|-----|------|-----|-----|------|-----|-----|----|----|----|----|-----|----|---|----|----|----|-----|----|
| | | | | | | T | ACKL | ES | | | IN | TERC | EPT | 101 | S | | | | | | | ST | | | MIS | SC |
| YEAR | TEAM | GP | GS TK | S | Α | TFL | YDS | SK | YDS | QBH | NO | YDS | LG | TD | PD | FF | FR | TD | YDS | TK | S | Α | FF | FR | S | Α |
| 2017 | Eagles | 3 | 0 0 | 0 | 0 | 0 | 0 | 0.0 | 0.0 | 0 | 0 | 0 | 0 | 0 | 0 | 0 | 0 | 0 | 0 | 0 | 0 | 0 | 0 | 0 | 0 | 0 |
| 2018 | Eagles | 2 | 2 10 | 10 | 0 | 0 | 0 | 0.0 | 0.0 | 0 | 0 | 0 | 0 | 0 | 1 | 0 | 0 | 0 | 0 | 0 | 0 | 0 | 0 | 0 | 0 | 0 |
| 2019 | Eagles | 1 | 0 0 | 0 | 0 | 0 | 0 | 0.0 | 0.0 | 0 | 0 | 0 | 0 | 0 | 0 | 0 | 0 | 0 | 0 | 0 | 0 | 0 | 0 | 0 | 0 | 0 |
| NFL TO | OTALS | 6 | 2 10 | 10 | 0 | 0 | 0 | 0.0 | 0.0 | 0 | 0 | 0 | 0 | 0 | 1 | 0 | 0 | 0 | 0 | 0 | 0 | 0 | 0 | 0 | 0 | 0 |

SINGLE-GAME HIGHS: DEFENSIVE

Total Tackles 14 at Los Angeles Rams, Dec 16, 2018 9 vs. Houston Texans, Dec 23, 2018

..1 more at 9.

3 vs. Chicago Bears, Oct 18, 2020 Passes Defensed

3 at New York Giants, Dec 29, 2019 ...1 more at 3

Tackles For Loss 2 vs. Detroit Lions, Sep 22, 2019

1 at Tampa Bay Buccaneers, Sep 20, 2020

...7 more at 1.

Interceptions

1 at Washington, Dec 30, 2018 1 at Dallas Cowboys, Dec 09, 2018

.3 more at 1.

Interception Return Yards 17 at Dallas Cowboys, Dec 09, 2018

7 at Carolina Panthers, Oct 12, 2017

Special Teams Tackles 1 vs. Carolina Panthers, Oct 21, 2018

1 vs. Oakland Raiders, Dec 25, 2017

SINGLE-GAME HIGHS - POSTSEASON: DEFENSIVE

Total Tackles 8 at Chicago Bears, Jan 06, 2019 Passes Defensed 1 at Chicago Bears, Jan 06, 2019 2 at New Orleans Saints, Jan 13, 2019

2021 GXG REGULAR SEASON (PACKERS)

| DATE | OPPONENT | P/S | TKSA SI | (YDS | INT | PD | FF | FR 1 | ΓD |
|--------|------------|-----|---------|-------|-----|-----|----|------|----|
| 09/12 | at Saints | | N | NO TC | ROS | STE | R | | |
| 09/20 | Lions | | N | NO TC | ROS | STE | R | | |
| 09/26 | at 49ers | | N | NO TC | ROS | STE | R | T | |
| 10/03 | Steelers | | N | NO TC | ROS | STE | R | | |
| 10/10 | at Bengals | | | IINAC | | LI | ST | | |
| 10/17 | at Bears | P | 5500.0 | 0.0 | 0 | 0 | 0 | 0 | 0 |
| 2021 T | OTALS | 1-0 | 5500.0 | 0.0 | 0 | 0 | 0 | 0 | 0 |

TRANSACTIONS: Selected by the Philadelphia Eagles in the third round (99th overall) of the 2017 NFL Draft...Waived by Philadelphia (9/5/20)...Claimed off waivers by the Carolina Panthers (9/6/20)...Placed on the Reserve/COVID-19 list (10/23/20)...Activated from the Reserve/COVID-19 list (11/2/20)...Declared free agency (3/27/21)...Signed with the Las Vegas Raiders as an unrestricted free agent (4/19/21)...Waived by Las Vegas (8/23/21)...Signed with the Houston Texans as a free agent (8/25/21).

AT A GLANCE

Logged his first full sack of his career on 10/17/21 at Chicago, taking down QB Justin Fields for a loss of 4 yards in the second quarter. »

Played in eight contests for the Packers in 2020, recording five tackles (two solo)

"Registered a career-best three tackles (two solo) at Tampa Bay (Oct. 18, 2020.
"Selected by the Packers with the second of two selections in the seventh round (No. 242 overall) of the 2020 NFL Draft, a pick obtained from Baltimore in 2018 in exchange for RB Ty Montagomery.

2021 SEASON: Has played in all six games as a reserve on defense and on special teams, logging six tackles (five solo), 1.5 sacks and four QB hits (No. 4 on team)...At New Orleans (Sept. 12): Played a career-high 26 defensive snaps...Vs. Detroit (Sept. 20): Played on 13 defensive snaps, logging one tackle and his first career QB hit...At San Francisco (Sept. 26): Had two tackles (one solo), while adding a split sack with T.J. Slaton and also added two QB hits, a career best into tactgories...Vs. Pitsburgh (Oct. 3): Played on 26 defensive snaps, recording one solo tackle...At Cincinnati (Oct. 10): Played on 20 snaps and logged one QB hit...At Chicago (Oct. 17): Recorded his first full sack, taking down QB Justin Fields for a loss of 4 yards in the second quarter. Finished with two tackles (both solo).

JONATHAN GARVIN'S NFL REGULAR-SEASON DEFENSIVE STATISTICS

| | | | | | _ | _ | 1 | ACKL | FS | | | IN | TFRO | FPT | IUN | 2 | | | | | | | ST | | | MIS | SC. |
|-------|---------|----|----|----|---|---|-----|------|-----|-----|-----|----|------|-----|-----|---|----|----|----|-----|----|---|-----------|----|----|-----|-----|
| YEAR | TEAM | GP | GS | ΤK | S | Α | TFL | YDS | | YDS | QBH | | | | | _ | FF | FR | TD | YDS | TK | S | <u>~:</u> | FF | FR | S | A |
| 2020 | Packers | 8 | 0 | 5 | 2 | 3 | 0 | 0 | 0.0 | 0.0 | 0 | 0 | 0 | 0 | 0 | 0 | 0 | 0 | 0 | 0 | 0 | 0 | 0 | 0 | 0 | 0 | 0 |
| 2021 | Packers | 6 | 0 | 6 | 5 | 1 | 1 | 4 | 1.5 | 7.5 | 4 | 0 | 0 | 0 | 0 | 0 | 0 | 0 | 0 | 0 | 0 | 0 | 0 | 0 | 0 | 0 | 0 |
| NFL T | DTALS | 14 | 0 | 11 | 7 | 4 | 1 | 4 | 1.5 | 7.5 | 4 | 0 | 0 | 0 | 0 | 0 | 0 | 0 | 0 | 0 | 0 | 0 | 0 | 0 | 0 | 0 | 0 |

Sacks 0.5 at San Francisco 49ers, Sep 26, 2021

SINGLE-GAME HIGHS: DEFENSIVE

Total Tackles 3 at Tampa Bay Buccaneers, Oct 18, 2020 2 at Chicago Bears, Oct 17, 2021

...1 more at 2.

| DATE | OPPONENT | P/S | TKSA | SK | YDS | INT | PD | FF | FR | TD |
|--------|------------|-----|------|-----|-----|-----|----|----|----|----|
| 09/12 | at Saints | Р | 000 | 0.0 | 0.0 | 0 | 0 | 0 | 0 | 0 |
| 09/20 | Lions | P | 110 | 0.0 | 0.0 | 0 | 0 | 0 | 0 | 0 |
| 09/26 | at 49ers | P | 211 | 0.5 | 3.5 | 0 | 0 | 0 | 0 | 0 |
| 10/03 | Steelers | P | 110 | 0.0 | 0.0 | 0 | 0 | 0 | 0 | 0 |
| 10/10 | at Bengals | P | 000 | 0.0 | 0.0 | 0 | 0 | 0 | 0 | 0 |
| 10/17 | at Bears | P | 220 | 1.0 | 4.0 | 0 | 0 | 0 | 0 | 0 |
| 2021 T | OTALS | 6-0 | 651 | 1.5 | 7.5 | 0 | 0 | 0 | 0 | 0 |

Ht: 6-5 | Wt: 277 | Born: December 3, 1997 | NFL Games Played/Started: 37/10 | Acquired: D1a-19

AT A GLANCE

- » Finished No. 2 on the team with five sacks and tied for No. 2 on the team with 11 QB hits last season. Also appeared in both postseason contests, finishing with 11/2 sacks (No. 2 on the team) and three QB hits (tied for No. 1 on the team)
- Played in all 16 games as a rookie in 2019 and finished No. 5 on the team with 19 QB pressures. Also registered 30 tackles (14 solo), two sacks, three tackles for a loss, a fumble recovery and seven QB hits.
- Earned first-team All-Big Ten recognition from the league's coaches as a sophomore and as a junior at the University of
- Michigan, also earning second-team honors from *The Associated Press* in both of those seasons.

 Was part of Michigan defenses that ranked in the top three in the country in total defense in all three of his seasons with the Wolverines (No. 2 in 2018, No. 3 in 2017, No. 1 in 2016).

 Was named the 2015 All-USA Defensive Player of the Year by *USA Today* following his senior season at Paramus (N.J.) Catholic High School and was rated as the top prospect in the nation by Rivals.com, Scout.com and ESPN.

2021 SEASON: Has started all six contests in place of injured LB Za'Darius Smith and leads the team with 11 QB hits while also 2021 SEASON: Alas started all six contests in place of injured LB Za Darius Smith and leads the team with 11 QB hits while also registering 18 tackles (nine solo), 1.5 sacks (tied for No. 3 on the team) and a tackle for a lackle for a special of the team with two QB hits. Ws. Detroit (Sept. 20): Played 44 snaps, registering two tackles (both solo) and led the team with two QB hits...At San Francisco (Sept. 26): Played on 51 defensive snaps, posting a tackle (assist), a half-sack and two QB hits. Early in the fourth quarter, combined with LB Oren Burks to sack QB Jimmy Garropolo for a loss of 4 yards to force a third-and-15...Vs. Pittsburgh (Oct. 3): Played on 38 snaps, tying his career high with six tackles while setting a career high with four solo tackles. Also led the team with two QB hits, registered a tackle for a loss and sacked QB Ben Roehtlisbeger for a loss of 6 yards in the fourth quarter. The sack forced a second-and-16, and two plays later the Steelers turned it over on downs as they failed to convert a fourth-and-5...At Cincinnati (Oct. 10): Posted five tackles (two solo) and a QB hit. Teamed up with DL Kenny Clark early in the second quarter to stop RB Joe Mixon for a loss of 1 yard on second-and-3...At Chicago (Oct. 17): Racked up four tackles (all solo) and a QB hit solo) and a QB hit.

REGULAR-SEASON COMPARISON: DEFENSIVE - WASHINGTON FOOTBALL TEAM

| | | | | 1 | TACKLES | | | | | | | | - 1 | VIISC | |
|---------|------------|-----|-------|-----|---------|------|------|------|-----|-----|----|-----|-----|-------|----|
| DATE | OPP | W/L | GP/GS | TOT | SOLO | ASST | SACK | YDS. | INT | TFL | PD | QBH | TD | FF | FR |
| 12/8/19 | GB vs. WAS | W | Р | 3 | 3 | 0 | 0.0 | 0.0 | 0 | 1 | 0 | 1 | 0 | 0 | 0 |
| TOTALS | | 1/0 | 1/0 | 3 | 3 | 0 | 0.0 | 0.0 | 0 | 1 | 0 | 1 | 0 | 0 | 0 |

RASHAN GARY'S NFL REGULAR-SEASON DEFENSIVE STATISTICS

| | | | | | | Ţ | ACKLI | ES | | | IN | TERC | EPT | TION | IS | | | | | | | ST | | | MI | SC |
|-------|---------|----|------|------|------|-------|-------|-----|------|-----|----|------|-----|------|----|----|----|----|-----|----|---|----|----|----|----|----|
| YEAR | TEAM | GP | GS 1 | K | S | A TFL | YDS | SK | YDS | QBH | NO | YDS | LG | TD | PD | FF | FR | TD | YDS | ΤK | S | Α | FF | FR | S | Α |
| 2019 | Packers | 16 | 0 3 | 30 1 | 4 1 | 6 3 | 16 | 2.0 | 13.0 | 7 | 0 | 0 | 0 | 0 | 0 | 0 | 1 | 0 | 0 | 0 | 0 | 0 | 0 | 0 | 0 | 0 |
| 2020 | Packers | 15 | 4 3 | 35 1 | 9 1 | 6 5 | 27 | 5.0 | 31.0 | 11 | 0 | 0 | 0 | 0 | 1 | 0 | 1 | 0 | 1 | 0 | 0 | 0 | 0 | 0 | 0 | 0 |
| 2021 | Packers | 6 | 6 1 | 18 | 9 | 9 1 | 6 | 1.5 | 8.0 | 11 | 0 | 0 | 0 | 0 | 0 | 0 | 0 | 0 | 0 | 0 | 0 | 0 | 0 | 0 | 0 | 0 |
| NFL T | OTALS | 37 | 10 8 | 33 4 | 12 4 | 1 9 | 49 | 8.5 | 52.0 | 29 | 0 | 0 | 0 | 0 | 1 | 0 | 2 | 0 | 1 | 0 | 0 | 0 | 0 | 0 | 0 | 0 |

RASHAN GARY'S NFL POSTSEASON DEFENSIVE STATISTICS

| | | | | | | | Т | ACKL | ES | | | IN | TERC | EPT | TION | S | | | | | | | ST | | | MI | SC |
|--------|---------|----|----|----|---|---|-----|------|-----|-----|-----|----|------|-----|------|----|----|----|----|-----|----|---|----|----|----|----|----|
| YEAR | TEAM | GP | GS | ΤK | S | Α | TFL | YDS | SK | YDS | QBH | NO | YDS | LG | TD | PD | FF | FR | TD | YDS | TK | S | Α | FF | FR | S | Α |
| 2019 | Packers | 2 | 0 | 2 | 0 | 2 | 0 | 0 | 0.0 | 0.0 | 0 | 0 | 0 | 0 | 0 | 0 | 0 | 0 | 0 | 0 | 0 | 0 | 0 | 0 | 0 | 0 | 0 |
| 2020 | Packers | 2 | 0 | 5 | 3 | 2 | 1 | 4 | 1.5 | 8.5 | 3 | 0 | 0 | 0 | 0 | 0 | 0 | 0 | 0 | 0 | 0 | 0 | 0 | 0 | 0 | 0 | 0 |
| NFL TO | OTALS | 4 | 0 | 7 | 3 | 4 | - 1 | 4 | 1.5 | 8.5 | 3 | 0 | 0 | 0 | 0 | 0 | 0 | 0 | 0 | 0 | 0 | 0 | 0 | 0 | 0 | 0 | 0 |

SINGLE-GAME HIGHS: DEFENSIVE

Total Tackles 6 vs. Pittsburgh Steelers, Oct 03, 2021

6 at Chicago Bears, Jan 03, 2021

..1 more at 6.

1.5 vs. Philadelphia Eagles, Dec 06, 2020 Sacks

1.5 vs. Detroit Lions, Sep 20, 2020 Passes Defensed 1 at Indianapolis Colts, Nov 22, 2020 **Fumble Recoveries** 1 at Chicago Bears, Jan 03, 2021

1 vs. Denver Broncos, Sep 22, 2019 **Tackles For Loss** 1 vs. Pittsburgh Steelers, Oct 03, 2021

1 at Chicago Bears, Jan 03, 2021

...7 more at 1.

NFL debut: at Chicago, 9/5/19

First NFL sack: vs. Denver. 9/22/19 (J.Flacco)

<u>CAREER TRANSACTIONS</u>
2019 - Selected by Green Bay Packers as first of two choices in the first round (12th overall) of '19 NFL Draft, April 25...Signed first contract, May 3.

| DATE | OPPONENT | P/S | TK S A | SK | YDS | INT | ΡĎ | FF | FR | TD |
|--------|------------|-----|--------|-----|-----|-----|----|----|----|----|
| 09/12 | at Saints | S | 000 | 0.0 | 0.0 | 0 | 0 | 0 | 0 | 0 |
| 09/20 | Lions | S | 202 | 0.0 | 0.0 | 0 | 0 | 0 | 0 | 0 |
| 09/26 | at 49ers | S | 101 | 0.5 | 2.0 | 0 | 0 | 0 | 0 | 0 |
| 10/03 | Steelers | S | 642 | 1.0 | 6.0 | 0 | 0 | 0 | 0 | 0 |
| 10/10 | at Bengals | S | 514 | 0.0 | 0.0 | 0 | 0 | 0 | 0 | 0 |
| 10/17 | at Bears | S | 440 | 0.0 | 0.0 | 0 | 0 | 0 | 0 | 0 |
| 2021 T | OTALS | 6-6 | 1899 | 1.5 | 8.0 | 0 | 0 | 0 | 0 | 0 |

Ht: 6-2 | Wt: 261 | Born: January 18, 1998 | NFL Games Played/Started: 2/0 | Acquired: FA-21 [PS-TB.]

- Signed off Tampa Bay's practice sqaud on Sept. 17.
 Made his NFL debut in Week 5 of 2021 at Cincinnati.
 Orginally entered the NFL as an undrafted free agent with the Dallas Cowboys in 2020.
 Played at North Texas (2016-19), totaling 67 tackles and 17 sacks.

2021 SEASON: Has appeared in two games as a reserve...Made his NFL debut in Week 5 at Cincinnati...Has been inactive for three games (healthy scratch)...Vs. Detroit (Sept. 20): Inactive (healthy scratch)...At San Francisco (Sept. 26): Inactive (healthy scratch)...Vs. Pittsburgh (Oct. 3): Inactive (healthy scratch)...At Cincinnati (Oct. 10): Made his NFL debut, playing on 19 defensive snaps...At Chicago (Oct. 17): Played on 12 defensive snaps.

| LA'D | ARIUS H | IAMILTO | N'S N | IFL | RI | GU | LAR- | SE | ASO | N DI | EFE | NSI | VE | ST | ΑT | IS | TIC | S | | | | | | | | |
|--------|---------|---------|-------|-----|----|-----|-------|-----|-----|------|-----|-------|-----|------|----|----|-----|----|-----|----|---|----|----|----|----|----|
| | | | | | | | TACKI | ES | | | IN | ITERC | EPT | TION | IS | | | | | | | ST | | | MI | SC |
| YEAR | TEAM | GP | GS | TK | S | TF | YDS | SK | YDS | QBH | NO | YDS | LG | TD | PD | FF | FR | TD | YDS | TK | S | Α | FF | FR | S | Α |
| 2021 | Packers | 2 | 0 | 0 | 0 |) (| 0 | 0.0 | 0.0 | 1 | 0 | 0 | 0 | 0 | 0 | 0 | 0 | 0 | 0 | 0 | 0 | 0 | 0 | 0 | 0 | 0 |
| NFL TO | OTALS | 2 | 0 | 0 | 0 | 0 1 | 0 0 | 0.0 | 0.0 | 1 | 0 | 0 | 0 | 0 | 0 | 0 | 0 | 0 | 0 | 0 | 0 | 0 | 0 | 0 | 0 | 0 |



Ht: 6-4 | Wt: 296 | Born: April 29, 1997 | NFL Games Played/Started: 2/0 | Acquired: D6b-20

- Spent the first five weeks of the 2020 regular season on the Packers' practice squad before being placed on injured reserve-
- practice squad on Oct. 13.

 Was selected by the Packers with the second of three picks in the sixth round (No. 208 overall) of the 2020 NFL Draft.

 Started 49 games at center over four years at Oregon, earning second-team All-Pacific-12 honors from *The Associated Press* his final two seasons and honorable mention from the conference's coaches all four seasons.

2021 SEASON: Has appeared in two games...Dressed, but did not play in two games and has been inactive (healthy scratch) for two games (Weeks 1-2)...At New Orleans (Sept. 12): Inactive (healthy scratch)...Vs. Detroit (Sept. 20): Inactive (healthy scratch)...Vs. Detroit (Sept. 20): Inactive (healthy scratch)...At San Francisco (Sept. 26): Was active on gameday for the first time in his career, but did not see any action...Vs. Pittsburgh (Oct. 3): Was active for the second straight week, but did not play...At Cincinnati (Oct. 10): Made his NFL debut, appearing on nine plays on special teams... At Chicago (Oct. 17): Played on one snap on special teams.

DATE TEAM GP 2021 2 0 Packers **NFL TOTALS** 2 0

2021 GYG PEGILI AP SEASON (PACKEPS)

| 202 | I GAG K | | LAK JEAJUN (PACK | ERS | |
|---------|------------|-----|---------------------------|-----|--------|
| DATE | OPPONENT | P/S | • | W/L | SCORE |
| 09/12 | at Saints | | ON INACTIVE LIST | L | 3-38 |
| 09/20 | Lions | - 1 | ON INACTIVE LIST | W | 35-17 |
| 09/26 | at 49ers | | DID NOT PLAY (NON-INJURY) | W | 30-28 |
| 10/03 | Steelers | - 1 | DID NOT PLAY (NON-INJURY) | W | 27-17 |
| 10/10 | at Bengals | P | | W | 25-22+ |
| 10/17 | at Bears | P | | W | 24-14 |
| 2021 TO | TALS | 2-0 | | 5-1 | |

^{+ -} Overtime

Ht: 6-3 | Wt: 304 | Born: March 8, 1998 | NFL Games Played/Started: 2/0 | Acquired: FA-21

AT A GLANCE

Made his NFL debut in Week 3 of 2021 at San Francisco.

Signed by Green Bay as an undrafted free agent on May 14, 2021.

Played his graduate season at lowa (2020), starting all eight games at defensive tackle after spending three seasons at Northern Illinois (2017-19), where he appeared in 39 games with 29 starts.

2021 SEASON: Has played in two games as a reserve...At New Orleans (Sept. 12): Inactive (healthy scratch)...Vs. Detroit (Sept. 20): Inactive (healthy scratch)...At San Francisco (Sept. 26): Made his NFL debut, playing four snaps on special teams...Vs. Pittsburgh (Oct. 3): Played on three defensive snaps, the first defensive action of his career, and also saw three snaps on special teams...At Cincinnati (Oct. 10): Inactive (healthy scratch)...At Chicago (Oct. 17): Inactive (healthy scratch).

| JACI | K HEFLII | N'S NFL RI | EGUI | LA | R- | SE | EAS | ON | DE | FEN | SIVI | E S' | TAT | IST | IC | S | | | | | | | | | | | |
|-------|----------|------------|------|----|----|-----|-----|------|-----|-----|------|------|------|-----|-----|----|----|----|----|-----|----|---|----|----|----|----|----|
| | | | | | | | T/ | ACKL | .ES | | | IN | TERC | EPT | ION | IS | | | | | | | ST | | | MI | SC |
| YEAR | TEAM | GP | GS | TK | S | A · | TFL | YDS | SK | YDS | QBH | NO | YDS | LG | TD | PD | FF | FR | TD | YDS | TK | S | Α | FF | FR | S | Α |
| 2021 | Packers | 2 | 0 | 0 | 0 | 0 | 0 | 0 | 0.0 | 0.0 | 0 | 0 | 0 | 0 | 0 | 0 | 0 | 0 | 0 | 0 | 0 | 0 | 0 | 0 | 0 | 0 | 0 |
| NFL T | DTALS | 2 | 0 | 0 | 0 | 0 | 0 | 0 | 0.0 | 0.0 | 0 | 0 | 0 | 0 | 0 | 0 | 0 | 0 | 0 | 0 | 0 | 0 | 0 | 0 | 0 | 0 | 0 |

AT A GLANCE

- Selected by the Packers in the seventh round (No. 256 overall) of the 2021 NFL Draft, the first RB drafted out of Mississippi State by Green Bay since Ode Burrell (third round) in 1964.
- As a senior in 2020, set the single-game school record for receiving yards by an RB with 158 at LSU and tied the school mark
- for catches in a game (WR Eric Moulds, 1995) with 15 at Kentucky.

 Earned first-team All-Southeastern Conference honors from *The Associated Press* as a junior in 2019 after posting a career-
- high 1,350 rushing yards (No. 4 in school history) and a career-best 10 rushing TDs.

 Registered four 150-yard rushing games as a junior, the most in a single season in school history, and was the lone running back in the SEC to average 100-plus rushing yards per game (103.9) in 2019.

2021 SEASON: Has appeared in all six games, seeing time on offense and special teams... Has posted 22 rushing yards on seven 2021 SEASUN: Has appeared in all six games, seeing time on offense and special teams...Has posted 22 rushing yards on seven carries (3.1 avg.), one reception for 5 yards, nine kickoff return yards for 186 yards (20.7 avg.) and one tackle on special teams...At New Orleans (Sept. 12): Rushed for 14 yards on five carries (2.8 avg.) in his NFL debut along with two kickoff returns for 29 yards (14.5 avg.)... Vs. Detroit (Sept. 20): Returned two kickoffs for 60 yards (30.0 avg.), highlighted by a career-long 41-yarder out to the Green Bay 44 midway through the second quarter that helped set up a TD drive. The return was the longest by a Green Bay rookie since WR Ty Montgomery's 46-yard return at Chicago on Sept. 13, 2015. Added two carries for 8 yards (4.0 avg.)... At San Francisco (Sept. 26): Posted one kickoff return for 21 yards... Vs. Pittsburgh (Oct. 3): Returned two kickoffs for 37 yards (18.5 avg.)... At Chicago (Oct. 17): Played 11 snaps on special teams, posting a 23-yard kickoff return and a tackle return and a tackle

KYLIN HILL'S NFL REGULAR-SEASON RUSHING/RECEIVING STATISTICS GP I G DATE TEAM NO AVG NO AVG 0 0 2021 Packers 6 7 3.1 8 1 5 5.0 5 0 **NFL TOTALS** 6 0 7 22 3 1 8 0 5.0 5 0

| KYLI | N HILL'S | NFL REGU | LAR-SE | SON RE | TURN | STAT | ISTICS | | | | | |
|-------|----------|-----------------|---------|---------|------|------|--------|----|-----------|------|----|----|
| | | | KICKOFF | RETURNS | | | | | PUNT RETU | JRNS | | |
| DATE | TEAM | RET. | YDS. | AVG. | LG | TD | NO. | FC | YDS. | AVG. | LG | TD |
| 2021 | Packers | 9 | 186 | 20.7 | 41 | 0 | 0 | 0 | 0 | 0.0 | 0 | 0 |
| NFL T | OTALS | 9 | 186 | 20.7 | 41 | 0 | 0 | 0 | 0 | 0.0 | 0 | 0 |

SINGLE-GAME HIGHS: RUSHING/RECEIVING

| Rush Attempts | 5 at New Orleans Saints, Sep 12, 2021 | All-Purpose Yards | 68 vs. Detroit Lions, Sep 20, 2021 |
|--------------------|--|------------------------|--|
| | 2 vs. Detroit Lions, Sep 20, 2021 | | 43 at New Orleans Saints, Sep 12, 2021 |
| Rushing Yards | 14 at New Orleans Saints, Sep 12, 2021 | Kickoff Returns | 2 vs. Pittsburgh Steelers, Oct 03, 2021 |
| | 8 vs. Detroit Lions, Sep 20, 2021 | | 2 vs. Detroit Lions, Sep 20, 2021 |
| Longest Runs | 8 at New Orleans Saints, Sep 12, 2021 | | 1 more at 2. |
| • | 5 vs. Detroit Lions, Sep 20, 2021 | Kickoff Return Yards | 60 vs. Detroit Lions, Sep 20, 2021 |
| Longest Receptions | 5 at Cincinnati Bengals, Oct 10, 2021 | | 37 vs. Pittsburgh Steelers, Oct 03, 2021 |
| | * ' ' | Longest Kickoff Return | 41 vs. Detroit Lions, Sep 20, 2021 |
| | | 3 | 23 at Chicago Bears, Oct 17, 2021 |

| | | | | RU | SHING | | | | REC | EIVING | | |
|--------|------------|-----|-----|------|-------|----|----|-----|------|--------|----|----|
| DATE | OPPONENT | P/S | NO. | YDS. | AVG. | LG | TD | NO. | YDS. | AVG. | LG | TD |
| 09/12 | at Saints | Р | 5 | 14 | 2.8 | 8 | 0 | 0 | 0 | 0.0 | 0 | 0 |
| 09/20 | Lions | Р | 2 | 8 | 4.0 | 5 | 0 | 0 | 0 | 0.0 | 0 | 0 |
| 09/26 | at 49ers | Р | 0 | 0 | 0.0 | 0 | 0 | 0 | 0 | 0.0 | 0 | 0 |
| 10/03 | Steelers | Р | 0 | 0 | 0.0 | 0 | 0 | 0 | 0 | 0.0 | 0 | 0 |
| 10/10 | at Bengals | Р | 0 | 0 | 0.0 | 0 | 0 | 1 | 5 | 5.0 | 5 | 0 |
| 10/17 | at Bears | Р | 0 | 0 | 0.0 | 0 | 0 | 0 | 0 | 0.0 | 0 | 0 |
| 2021 1 | OTALS | 6-0 | 7 | 22 | 3.1 | 8 | 0 | 1 | 5 | 5.0 | 5 | 0 |

| | ONO ILLOC | TAIL OF | MODIT | IAVIL | _::0/ | | | | | | | | | | |
|--------|------------|---------|-------|---------|--------|----|----|----|----|---------|------|----|----|-----|--------|
| | | | | KICKOFF | RETURI | NS | | | P | UNT RET | URNS | | | | |
| DATE | OPPONENT | P/S | RET | YDS | AVG | LG | TD | NO | FC | YDS | AVG | LG | TD | W/L | SCORE |
| 09/12 | at Saints | Р | 2 | 29 | 14.5 | 17 | 0 | 0 | 0 | 0 | 0.0 | 0 | 0 | L | 3-38 |
| 09/20 | Lions | Р | 2 | 60 | 30.0 | 41 | 0 | 0 | 0 | 0 | 0.0 | 0 | 0 | W | 35-17 |
| 09/26 | at 49ers | Р | 1 | 21 | 21.0 | 21 | 0 | 0 | 0 | 0 | 0.0 | 0 | 0 | W | 30-28 |
| 10/03 | Steelers | Р | 2 | 37 | 18.5 | 21 | 0 | 0 | 0 | 0 | 0.0 | 0 | 0 | W | 27-17 |
| 10/10 | at Bengals | Р | 1 | 16 | 16.0 | 16 | 0 | 0 | 0 | 0 | 0.0 | 0 | 0 | W | 25-22+ |
| 10/17 | at Bears | Р | 1 | 23 | 23.0 | 23 | 0 | 0 | 0 | 0 | 0.0 | 0 | 0 | W | 24-14 |
| 2021 T | OTALS | 6-0 | 9 | 186 | 20.7 | 41 | 0 | 0 | 0 | 0 | 0.0 | 0 | 0 | 5-1 | |

^{+ -} Overtime

AT A GLANCE

- » Last name is pronounced John Charles.
- » Named a first team All American by the Walter Camp Football Foundation, second-team All American by Sporting News and PFF College and third-team All-American by Phil Steele's College Football after leading the nation with 17 passes defensed in 2020.
- ** Also earned first-team All-Sun Belt honors, was named PFF's Sun Belt Player of the Year and was a semifinalist for the Bednarik Award (nation's top defender) and the Thorpe Award (nation's top defensive back) as a senior.
- Bednarik Award (nation's top defender) and the Thorpe Award (nation's top defensive back) as a senior.

 Appeared in all 14 games with 13 starts at cornerback in 2019 and was named third team All Sun Belt by PFF College.
- Saw action in 24 games over his first two seasons (2017-18), contributing on special teams and as the third cornerback.
 Named second team All Broward County by the Miami Herald as a senior at Miramar (Fla.) High School and was selected to

2021 SEASON: Has played in four games as a reserve and has logged a solo tackle on defense and two tackles (one solo) on special teams...At New Orleans (Sept. 12): Inactive (healthy scratch)...Vs. Detroit (Sept. 20): Inactive (healthy scratch)...At San Francisco (Sept. 26): Made his NFL debut, playing 14 snaps on special teams...Vs. Pittsburgh (Oct. 3): Played on six defensive snaps, 12 special teams snaps and logged his first career solo tackle on defense...At Cincinnati (Oct. 10): Played on one defensive snap and on 15 special teams snaps, recording one special teams tackle (assist)...At Chicago (Oct. 17): Played on three defensive snaps and on 15 special teams snaps, logging a solo tackle on special teams.

SHEMAR JEAN-CHARLES' NFL REGULAR-SEASON DEFENSIVE STATISTICS INTERCEPTIONS YEAR TEAM GS TK S A TFL YDS SK YDS QBH NO YDS LG TD PD FF FR TD YDS TK S A FF FR S A 0 2 1 1 0 0 0 0 1 1 0 0.0 0.0 0 0 0 0 0 0 0 0 2021 Packers 4 0 1 1 0 0 0.0 0.0 0 0 0 0 0 0 0 0 0 2 1 1 0 0 0 0 **NFL TOTALS**

2021 GXG REGIII AR SEASON (PACKERS)

| 2021 | GAG REGU | LAK SEA | SUR | (PA | CA | -176 | " | | | |
|--------|------------|---------|------|-----|------|-------|----|----|----|----|
| DATE | OPPONENT | P/S | TKSA | SK | YDS | INT F | PD | FF | FR | TD |
| 09/12 | at Saints | | | ON | INAC | TIVE | LI | ST | | |
| 09/20 | Lions | | | | INAC | | LI | ST | | |
| 09/26 | at 49ers | P | 000 | 0.0 | 0.0 | 0 | 0 | 0 | 0 | 0 |
| 10/03 | Steelers | P | 110 | 0.0 | 0.0 | 0 | 0 | 0 | 0 | 0 |
| 10/10 | at Bengals | P | 000 | 0.0 | 0.0 | 0 | 0 | 0 | 0 | 0 |
| 10/17 | at Bears | Р | 000 | 0.0 | 0.0 | 0 | 0 | 0 | 0 | 0 |
| 2021 T | OTALS | 4-0 | 110 | 0.0 | 0.0 | 0 | 0 | 0 | 0 | 0 |

represent Broward County in the 2015 Dade vs. Broward all star game.

Was selected to his first career Pro Bowl last season, becoming just the third offensive lineman in team history to be named to the Pro Bowl within his first two seasons in the NFL (Derel Teteak, 1952; Charley Brock, 1940). Started games at three different positions in 2020 (12 at LG, three at C, one at RT), becoming the first Green Bay offensive lineman to start a game at guard, center and tackle in the same season since the 1970 AFL-NFL merger.

" Was part of a line that allowed one sack or zero sacks in a league-best 13 games last season, tied for the most in a season in

team history (2004) Was named to the PFWA All-Rookie team in 2019, only the second Packers guard to be selected since 1974 (Daryn Colledge,

2006), after appearing in all 16 games with 14 starts at LG.

Helped clear the way for RB Aaron Jones, who posted 1,084 rushing yards and a career-best 16 rushing TDs, which was tied for the NFL lead in 2019 and was the second most in team history behind only FB Jim Taylor (19 in 1962).

2021 SEASON: Has started three games at LT (Weeks 1-2, 6) and was inactive (ankle) in Weeks 3-5...At New Orleans (Sept. 12): Started at LT or the first time in his career and appeared on all 57 snaps. Made a tackle of CB Paulson Adebo at the New Orleans (Sept. 12): Started at LT for the first time in his career and appeared on all 57 snaps. Made a tackle of CB Paulson Adebo at the New Orleans 40 early in the third quarter on a OB Aaron Rodgers interception...Vs. Detroit (Sept. 20): Started at LT and played all 65 snaps, protecting Rodgers as he connected on 22 of 27 passes for 255 yards and four TDs with no INTs (145.6 rating)...At San Francisco (Sept. 26): Inactive due to an ankle injury, his first NFL game missed due to injury as his streak of 34 consecutive games played came to an end...Vs. Pittsburgh (Oct. 3): Inactive (ankle)...At Cincinnati (Oct. 10): Inactive (ankle)...At Chicago (Oct. 17): Started at LT and played all 59 snaps, helping clear the way for the Packers' season-high 154 rushing yards on 31 carries (5.0 avg.). Protected Rodgers as he completed 17 of 23 passes for 195 yards and two TDs (128.0 rating).

| ELG1 | ON JEN | (INS' NFL | . REG |
|--------|---------|-----------|-------|
| DATE | TEAM | GP | GS |
| 2019 | Packers | 16 | 14 |
| 2020 | Packers | 16 | 16 |
| 2021 | Packers | 3 | 3 |
| NFL TO | OTALS | 35 | 33 |

| ELGT | ON JENK | INS' NFL | POS | TSEASON STATISTICS |
|--------|---------|----------|-----|--------------------|
| DATE | TEAM | GP | GS | |
| 2019 | Packers | 2 | 2 | |
| 2020 | Packers | 2 | 2 | |
| NFL TO | TALS | 4 | 4 | |

NFL debut: at Chicago, 9/5/19 NFL first start: vs. Denver, 9/22/19

CAREER TRANSACTIONS
2019 - Selected by Green Bay Packers in the second round (44th overall) of '19 NFL Draft, April 26...Signed first contract, May 13,

2021 GXG REGULAR SEASON (PACKERS)

| DATE | OPPONENT | P/S | | W/L | SCORE |
|-----------|------------|-----|------------------|-----|--------|
| 09/12 | at Saints | S | | L | 3-38 |
| 09/20 | Lions | S | | W | 35-17 |
| 09/26 | at 49ers | | ON INACTIVE LIST | W | 30-28 |
| 10/03 | Steelers | | ON INACTIVE LIST | W | 27-17 |
| 10/10 | at Bengals | | ON INACTIVE LIST | W | 25-22+ |
| 10/17 | at Bears | S | | W | 24-14 |
| 2021 TOTA | ALS | 3-3 | | 5-1 | |
| | | | | | |

+ - Overtime

Ht: 5-9 | Wt: 208 | Born: December 2, 1994 | NFL Games Played/Started: 60/48 | Acquired: D5b-17

- Is one of only two players in NFL history to post 3,000-plus rushing yards (3,364) and 35-plus rushing TDs (37) with an average of 5.00-plus yards per carry (5.17) in their first four seasons, joining RB Jim Brown (1957-60).

 Among RBs with 700-plus career carries, ranks No. 6 in league history with an average of 5.11 yards per carry.

 Ranks No. 3 in the NFL in rushing TDs (27) and No. 2 in total TDs (36) since 2019.

 Is one of only three players in the NFL to post 2.000-plus rushing yards and 25-plus rushing TDs over the past two seasons (Derrick Henry, Dalvin Cook). Became the first Packer to hit those marks over a two-season span since FB Jim Taylor 1962-63)
- Ranked No. 4 in the NFL with 37 rushing TDs from 2017-20, the most in franchise history by a player in his first four seasons
- Hanked No. 4 in the NFL with 37 rushing 10s from 2017-20, the most in tranchise history by a player in his first four seasons in the league (Taylor, 33).

 Ranked No. 4 in the league in rushing yards with a career-high 1,104 yards and nine TDs on 201 carries (5.49 avg.) last season, setting a single-season franchise mark for yards per carry (min. 200 att.) as he surpassed Taylor's mark of 5.42 yards per carry in 1962 (272-1,474).

 Was tied for the NFL lead in rushing TDs (16) in 2019, the second most in team history behind only. Taylor (19 in 1962), and was tied for the league lead with 19 total TDs, which tied for the second most in franchise annals behind only RB Ahman Green
- (20 in 2003).
 Ranked No. 1 in the league in vards per carry (5.47) in 2018 (min. 100 att.), the first Packer to lead the league in the category
- since the NFL went to a 16-game schedule in 1978
- Among players with 100-plus carries, holds two of the top three single-season marks in team history for yards per carry (5.49 in 2020 and 5.47 in 2018).

2021 SEASON: Has started all six games and has posted 385 rushing yards and two TDs on 83 carries (4.6 avg.)...Ranks No. 2 on the team with 21 receptions for 166 yards (7.9 avg.) and four TDs...Is ited for No. 4 in the league with a team-high six total TDs and is tied for No. 1 in the NFL among RBs in receiving TDs...Since 1950, is the only Green Bay RB to register four receiving TDs in the first six games of the season...Posted five TDs in the first three games in each of the last two seasons (2020-21), becoming the first six games of the season...Posted five TDs in the first three games in each of the last two seasons (2020-21), becoming the first Packer since 1950 to register five total TDs in the first three games of a season in back-to-back years...At New Orleans (Sept. 12): Started at RB and carried the ball five times for 9 yards (1.8 awg.) along with two receptions for 13 yards (6.5 avg.)... Vs. Detroit (Sept. 20): Caught six passes for 48 yards (8.0 avg.) and a career-high three TDs along with 67 yards and a TD on 17 carries (3.9 avg.). Became the first Green Bay RB to register three receiving TDs in a game since Andy Uram (vs. Chicago Cardinals, 1942). Added a fourth-quarter rushing TD, giving him four TDs in a game for the second time in his career (four rushing TDs at Dallas in 2019). Became the eighth NFL RB since 1950 with a rushing TD and three-plus receiving TDs in a game and only the third (Jamaal Charles, 2013; Danny Woodhead, 2015) to also have six-plus receptions. With the four total TDs, Jones tied the single-game Lambeau Field record (last by Panthers RB DeAngelo Williams in 2008). It marked his fourth career game with three-plus total TDs, tied with RB Paul Hornung for No. 3 in team history behind only WRD Don Hutson (nine) and FB Jim Taylor (1911)...Al San Francisco (Sept. 26): Led the team with 82 rushing yards and a TD on 19 carries (4.3 avg.) along with two receptions for 14 yards (7.0 avg.). Scored from 3 yards out with just over a minute remaining in the first half to give Green Bay a 17-0 lead... Vs. Pittsburgh (Oct. 3): Rushed for 48 yards on 15 attempts (3.2 avg.) and posted a season-high 51 receiving yards on three catches (17.0 avg.), highlighted by a season-long 26-yard grab over the middle in the third quarter down to the Pittsburgh 11. Posted his first career kickoff return, fielding Chris Boswell's kick at the Green Bay 15 and returning it 10 yards... At Chicinnati (Oct. 10): Started and posted a season-high 10 yards... At Cincinnati (Oct. 10): Started and posted a season-high 10 yards... At gave Green Bay a 17-7 lead.

| AAR | ON JONE | S' NFL RI | EGUL | .AR-SE | SON RU | ISHING/ | RECE | VING | STATIS | STICS | | | |
|-------|---------|-----------|------|--------|--------|---------|------|------|--------|-------|--------|-----|-----|
| | | | | | RU | SHING | | | | REC | EIVING | | |
| DATE | TEAM | GP | GS | NO. | YDS. | AVG. | LG | TD | NO. | YDS. | AVG. | LG | TD |
| 2017 | Packers | 12 | 4 | 81 | 448 | 5.5 | 46t | 4 | 9 | 22 | 2.4 | 9 | 0 |
| 2018 | Packers | 12 | 8 | 133 | 728 | 5.5 | 67 | 8 | 26 | 206 | 7.9 | 24t | - 1 |
| 2019 | Packers | 16 | 16 | 236 | 1,084 | 4.6 | 56t | 16 | 49 | 474 | 9.7 | 67t | 3 |
| 2020 | Packers | 14 | 14 | 201 | 1,104 | 5.5 | 77t | 9 | 47 | 355 | 7.6 | 30 | 2 |
| 2021 | Packers | 6 | 6 | 83 | 385 | 4.6 | 57 | 2 | 21 | 166 | 7.9 | 26 | 4 |
| NFL T | OTALS | 60 | 48 | 734 | 3,749 | 5.1 | 77t | 39 | 152 | 1,223 | 8.0 | 67t | 10 |

| AAR | ON JONES | ' NFL P | OSTSI | EASON | RUSHIN | IG/RECE | IVING | STAT | TISTICS | ; | | | | | |
|--------|-------------------|---------|-------|-------|--------|---------|-------|------|---------|----------|------|----|----|--|--|
| | RUSHING RECEIVING | | | | | | | | | | | | | | |
| DATE | TEAM | GP | GS | NO. | YDS. | AVG. | LG | TD | NO. | YDS. | AVG. | LG | TD | | |
| 2019 | Packers | 2 | 2 | 33 | 118 | 3.6 | 23 | 3 | 6 | 31 | 5.2 | 9t | 1 | | |
| 2020 | Packers | 2 | 2 | 20 | 126 | 6.3 | 60 | 1 | 5 | 21 | 4.2 | 14 | 0 | | |
| NFL TO | OTALS | 4 | 4 | 53 | 244 | 4.6 | 60 | 4 | 11 | 52 | 4.7 | 14 | 1 | | |

SINGLE-GAME HIGHS: RUSHING/RECEIVING

Rush Attempts 25 at Detroit Lions, Dec 29, 2019 23 at Minnesota Vikings, Dec 23, 2019

...1 more at 23. **Rushing Yards** 168 vs. Detroit Lions, Sep 20, 2020 154 at Minnesota Vikings, Dec 23, 2019

Longest Runs 77t vs. Philadelphia Eagles, Dec 06, 2020 75t vs. Detroit Lions, Sep 20, 2020 4 at Dallas Cowboys, Oct 06, 2019 Rushing TDs 3 vs. Carolina Panthers, Nov 10, 2019

Receptions 7 at Kansas City Chiefs, Oct 27, 2019 7 at Dallas Cowboys, Oct 06, 2019 Receiving Yards 159 at Kansas City Chiefs, Oct 27, 2019 75 at Dallas Cowboys, Oct 06, 2019

Longest Receptions 67t at Kansas City Chiefs, Oct 27, 2019 50 at Kansas City Chiefs, Oct 27, 2019

Receiving TDs All-Purpose Yards

Longest Kickoff Return Miscellaneous Tackles Most TDs

Rushing Average Receiving Average 3 vs. Detroit Lions, Sep 20, 2021 2 at Kansas City Chiefs, Oct 27, 2019 236 vs. Detroit Lions, Sep 20, 2020 226 at Kansas City Chiefs, Oct 27, 2019 10 vs. Pittsburgh Steelers, Oct 03, 2021

1 at Minnesota Vikings, Dec 23, 2019 4 vs. Detroit Lions, Sep 20, 2021 4 at Dallas Cowboys, Oct 06, 2019 9.7 vs. Miami Dolphins, Nov 11, 2018 9.4 vs. Tennessee Titans, Dec 27, 2020 22.7 at Kansas City Chiefs, Oct 27, 2019 17.0 vs. Pittsburgh Steelers, Oct 03, 2021

...1 more at 17.0.

100-YARD RECEIVING GAMES (1): REGULAR-SEASON

| DATE | TEAM | NO. | YDS. | AVG. | LG | TD |
|----------|---------------|----------------|-------------|------|-----|----|
| 10/27/19 | at Chiefs | 7 | 159 | 22.7 | 67t | 2 |
| 100-YAI | RD RUSHING GA | AMES (12): REG | ULAR-SEASON | | | |
| DATE | TEAM | ATT. | YDS. | AVG. | LG | TD |
| 10/08/17 | at Cowboys | 19 | 125 | 6.6 | 22 | 1 |
| 10/22/17 | SAINTS | 17 | 131 | 7.7 | 46t | 1 |
| 11/11/18 | DOLPHINS | 15 | 145 | 9.7 | 67 | 2 |
| 09/15/19 | VIKINGS | 23 | 116 | 5.0 | 15 | 1 |
| 10/06/19 | at Cowboys | 19 | 107 | 5.6 | 18t | 4 |
| 12/08/19 | WASHINGTON | 16 | 134 | 8.4 | 42 | 1 |
| 12/23/19 | at Vikings | 23 | 154 | 6.7 | 56t | 2 |
| 12/29/19 | at Lions | 25 | 100 | 4.0 | 14 | 0 |
| 09/20/20 | LIONS | 18 | 168 | 9.3 | 75t | 2 |
| 12/06/20 | EAGLES | 15 | 130 | 8.7 | 77t | 1 |
| 12/19/20 | PANTHERS | 20 | 145 | 7.3 | 46 | 1 |
| 10/10/21 | at Bengals | 14 | 103 | 7.4 | 57 | 0 |

NFL debut: at Atlanta, 9/17/17

First NFL start: at Dallas, 10/8/17 First NFL touchdown: vs. Chicago, 9/28/17 (2-yard run) First NFL 100-yard game: at Dallas, 10/8/17 (125 yards)

CAREER TRANSACTIONS

2017 - Selected by Green Bay Packers as second of two choices in the fifth round (182nd overall) of '17 NFL Draft, April 29 (free agency compensatory pick)...Signed first contract, May 5.

| 2021 | GAG REGU | LAR JE | ASUN (P | HUNERS | ") | | | | | | | |
|--------|------------|--------|---------|--------|-------|----|----|-----|------|--------|-----|----|
| | | | | RU | SHING | | | | REC | EIVING | | |
| DATE | OPPONENT | P/S | NO. | YDS. | AVG. | LG | TD | NO. | YDS. | AVG. | LG | TD |
| 09/12 | at Saints | S | 5 | 9 | 1.8 | 3 | 0 | 2 | 13 | 6.5 | 7 | 0 |
| 09/20 | Lions | S | 17 | 67 | 3.9 | 9 | 1 | 6 | 48 | 8.0 | 13 | 3 |
| 09/26 | at 49ers | S | 19 | 82 | 4.3 | 12 | 1 | 2 | 14 | 7.0 | 11 | 0 |
| 10/03 | Steelers | S | 15 | 48 | 3.2 | 15 | 0 | 3 | 51 | 17.0 | 26 | 0 |
| 10/10 | at Bengals | S | 14 | 103 | 7.4 | 57 | 0 | 4 | 6 | 1.5 | 5 | 0 |
| 10/17 | at Bears | S | 13 | 76 | 5.8 | 28 | 0 | 4 | 34 | 8.5 | 12t | 1 |
| 2021 1 | OTALS | 6-6 | 83 | 385 | 4.6 | 57 | 2 | 21 | 166 | 7.9 | 26 | 4 |

Ht: 6-3 | Wt: 288 | Born: September 26, 1996 | NFL Games Played/Started: 35/14 | Acquired: D5-19

Last name is pronounced kee-kee.

- » In 2020, tied for No. 3 on the team with four sacks and finished No. 4 with eight QB hits, leading Green Bay's defensive linemen in both categories.
- Played in 14 games as a rookie in 2019 and posted 11 tackles (seven solo) and a QB pressure. Also saw action in both playoff contests and recorded three tackles (all solo), including a tackle for a loss.
- » Moved into the starting lineup early in his sophomore campaign and went on to start the final 35 games of his career. Did not miss a game at Texas A&M, appearing in all 52 contests from 2015-18.
- Started all 13 games for the Aggles as a senior in 2018 and led the team with a career-high seven sacks. Ranked No. 2 on the team with a career-best 11 tackles for a loss.
- Earned all-state honors as a senior at George Ranch High School in Richmond, Texas, after recording 60 tackles, 10 tackles for a loss and five sacks.

ZU21 SEASUN: Has played in all six games with five starts at DE, logging 11 tackles (four solo), a sack, a forced fumble and two PDS...At New Orleans (Sept. 12): Started and played 31 snaps, logging two tackles (both assists)...Vs. Detroit (Sept. 20): Started and appeared on 32 defensive snaps and had an assisted tackle...At San Francisco (Sept. 26): Started and played on 42 defensive snaps, logging two tackles (both assisted)...Vs. Pittsburgh (Oct. 3): Recorded a strip-sack on Steelers QB Ben Roethlisberger, which was recovered by DL Kenny Clark, his first sack of the season and the second forced fumble of his career. The turnover gave Green Bay the ball at the Steelers' 23-yard line, which led to a Packers TD to extend their lead 1-47 early in the second quarter. Also added a PD...At Cincinnati (Oct. 10): Played on 31 snaps and logged two tackles (both assisted)...At Chicago (Oct. 17): Registered three tackles (all solo) on 26 defensive snaps of work. 2021 SEASON: Has played in all six games with five starts at DE, logging 11 tackles (four solo), a sack, a forced fumble and two

REGULAR-SEASON COMPARISON: DEFENSIVE - WASHINGTON FOOTBALL TEAM

| | | | | 1 | ACKLES | | | | | | | | I | VIISC | |
|---------|------------|-----|-------|-----|--------|------|------|------|-----|-----|----|-----|----|-------|----|
| DATE | OPP | W/L | GP/GS | TOT | SOLO | ASST | SACK | YDS. | INT | TFL | PD | QBH | TD | FF | FR |
| 12/8/19 | GB vs. WAS | W | Р | 1 | 1 | 0 | 0.0 | 0.0 | 0 | 0 | 0 | 0 | 0 | 0 | 0 |
| TOTALS | | 1/0 | 1/0 | 1 | 1 | 0 | 0.0 | 0.0 | 0 | 0 | 0 | 0 | 0 | 0 | 0 |

| KING | SLEY K | EKE'S NFL | REG | UL | AR | -SE | ASO | N E | EFE | NSI | VE | STA | \TI | ST | ICS | | | | | | | | | | | |
|--------|---------|-----------|------|------|----|-----|------|-----|------|-----|----|------|-----|-----|-----|----|----|----|-----|----|---|----|------|---|------|---|
| | | | | | | T/ | CKLI | S | | | IN | TERC | EPT | 101 | IS | | | | | | | ST | | ١ | /ISO | C |
| YEAR | TEAM | GP | GS T | S | Α | TFL | YDS | SK | YDS | QBH | NO | YDS | LG | TD | PD | FF | FR | TD | YDS | ΤK | S | ΑI | FF F | R | S | A |
| 2019 | Packers | 14 | 0 1 | 1 7 | 4 | 0 | 0 | 0.0 | 0.0 | 1 | 0 | 0 | 0 | 0 | 0 | 0 | 0 | 0 | 0 | 0 | 0 | 0 | 0 | 0 | 0 (| 0 |
| 2020 | Packers | 15 | 9 2 | 1 12 | 9 | 3 | 21 | 4.0 | 27.0 | 8 | 0 | 0 | 0 | 0 | 2 | 1 | 0 | 0 | 0 | 0 | 0 | 0 | 0 | 0 | 0 (| 0 |
| 2021 | Packers | 6 | 5 1 | 1 4 | 7 | 0 | 0 | 1.0 | 6.0 | 0 | 0 | 0 | 0 | 0 | 1 | 1 | 0 | 0 | 0 | 0 | 0 | 0 | 0 | 0 | 0 (| 0 |
| NFL TO | OTALS | 35 | 14 4 | 23 | 20 | 3 | 21 | 5.0 | 33.0 | 9 | 0 | 0 | 0 | 0 | 3 | 2 | 0 | 0 | 0 | 0 | 0 | 0 | 0 | 0 | 0 1 | 0 |

| KING | SLEY K | EKE'S NF | L PO | ST | S | E/ | 150 | N D | EFE | ENS | VE : | ST/ | TIS | TIC | cs | | | | | | | | | | | | |
|--------|---------|----------|------|----|---|----|-----|------|-----|-----|------|-----|------|-----|------|---|----|----|----|-----|----|---|----|----|----|-----|----|
| | | | | | | | 1 | ACKL | ES | | | IN | TERC | EPT | TION | S | | | | | | | ST | | | MIS | SC |
| YEAR | TEAM | GP | GS | TK | S | Α | TFL | YDS | SK | YDS | QBH | | | | | | FF | FR | TD | YDS | TK | S | Α | FF | FR | S | Α |
| 2019 | Packers | 2 | 0 | 3 | 3 | 0 | 1 | 1 | 0.0 | 0.0 | 0 | 0 | 0 | 0 | 0 | 0 | 0 | 0 | 0 | 0 | 0 | 0 | 0 | 0 | 0 | 0 | 0 |
| NFL TO | OTALS | 2 | 0 | 3 | 3 | 0 | - 1 | 1 | 0.0 | 0.0 | 0 | 0 | 0 | 0 | 0 | 0 | 0 | 0 | 0 | 0 | 0 | 0 | 0 | 0 | 0 | 0 | 0 |

SINGLE-GAME HIGHS: DEFENSIVE

5 at Tampa Bay Buccaneers, Oct 18, 2020 Total Tackles Forced Fumbles 1 at New Orleans Saints, Sep 27, 2020 4 vs. Philadelphia Eagles, Dec 06, 2020 Tackles For Loss 2 vs. Philadelphia Eagles, Dec 06, 2020 .1 more at 4. 1 at New Orleans Saints, Sep 27, 2020 2.0 vs. Philadelphia Eagles, Dec 06, 2020 Sacks

2.0 at New Orleans Saints, Sep 27, 2020 Passes Defensed 1 vs. Pittsburgh Steelers, Oct 03, 2021 1 at Detroit Lions, Dec 13, 2020

...1 more at 1.

NFL debut: vs. Denver, 9/22/19 First NFL start: at Minnesota, 9/13/20

First NFL sack: at New Orleans, 9/27/20 (D.Brees)

CARECH IHANSACTIONS
2019 - Selected by Green Bay Packers in the fifth round (150th overall) of '19 NFL Draft, April 27...Signed first contract, May 3.

| DATE | OPPONENT | P/S | TK S A | SK | YDS | INT | ΡĎ | FF | FR | TD | |
|--------|------------|-----|--------|-----|-----|-----|----|----|----|----|--|
| 09/12 | at Saints | S | 202 | 0.0 | 0.0 | 0 | 0 | 0 | 0 | 0 | |
| 09/20 | Lions | S | 101 | 0.0 | 0.0 | 0 | 0 | 0 | 0 | 0 | |
| 09/26 | at 49ers | S | 202 | 0.0 | 0.0 | 0 | 0 | 0 | 0 | 0 | |
| 10/03 | Steelers | S | 110 | 1.0 | 6.0 | 0 | 1 | 1 | 0 | 0 | |
| 10/10 | at Bengals | Р | 202 | 0.0 | 0.0 | 0 | 0 | 0 | 0 | 0 | |
| 10/17 | at Bears | S | 330 | 0.0 | 0.0 | 0 | 0 | 0 | 0 | 0 | |
| 2021 T | OTALS | 6-5 | 1147 | 1.0 | 6.0 | 0 | 1 | 1 | 0 | 0 | |
| | | | | | | | | | | | |

Signed by the Packers as a free agent on July 29, 2021.
 Has played in 104 regular-season games with 47 starts with the Tennessee Titans (2016-20) and the Philadelphia Eagles (2012-15). Has started 30 games at RT, four at LT, four at RG, two at LG and seven as an extra tight end.
 Started all 16 regular-season games for the first time in his career in 2020, helping RB Derrick Henry lead the NFL and set a team record with 2,027 rushing yards. Was part of a line that helped Tennessee rank No. 2 in the NFL in rushing offense (168.1 ypg) and tied for No. 2 in total offense (396.4 ypg).
 Was originally selected by the Eagles in the fifth round (No. 153 overall) of the 2012 NFL Draft.

2021 SEASON: Has appeared in four games on special teams...At New Orleans (Sept. 12): Appeared on one snap on special teams in his Green Bay debut...Vs. Detroit (Sept. 20): Played five snaps on special teams (extra points)...At San Francisco (Sept. 26): Appeared on six plays on special teams...Vs. Pittsburgh (Oct. 3): Played six snaps on special teams...At Cincinnati (Oct. 10): Dressed, but did not see any action after being limited during the week (illness/back)...At Chicago (Oct. 17): Inactive (back)

| DEN | NIC KEL | LVIO NEL | DEGU |
|-------|---------|----------|------|
| DEN | NIS KEL | LY'S NFL | REGU |
| DATE | TEAM | GP | GS |
| 2012 | Eagles | 13 | 10 |
| 2014 | Eagles | 3 | 3 |
| 2015 | Eagles | 14 | 2 |
| 2016 | Titans | 16 | 6 |
| 2017 | Titans | 16 | 1 |
| 2018 | Titans | 11 | 5 |
| 2019 | Titans | 15 | 4 |
| 2020 | Titans | 16 | 16 |
| 2021 | Packers | 4 | 0 |
| NFL T | OTALS | 108 | 47 |

| DATE TEA | VI GP | GS | |
|-----------|-------|-----|--|
| 2017 Tita | ns 2 | . 0 | |
| 2019 Tita | ns 3 | 0 | |
| 2020 Tita | ns 1 | . 1 | |
| NFL TOTAL | 6 | 1 | |

NFL debut: at Arizona. 9/23/2012 First NFL start: vs. Atlanta, 10/28/2012 First NFL TD: vs. Jacksonville, 11/24/2019 (R. Tannehill)

- Originally selected by the Philadelphia Eagles in the fifth round (153rd overall) of the 2012 NFL Draft. Traded by the Eagles to the Titans in exchange for wide receiver Dorial Green-Beckham on Aug. 16, 2016.

- Signed as a free agent with Green Bay Packers, July 29.

2024 GVG DEGIII AD SEASON (DACKEDS)

| 2021 | GAG | EGU | LAK SEASUN (PACN | EKO | |
|----------|------------|-----|---------------------------|-----|--------|
| DATE | OPPONENT | P/S | | W/L | SCORE |
| 09/12 | at Saints | P | | L | 3-38 |
| 09/20 | Lions | P | | W | 35-17 |
| 09/26 | at 49ers | P | | W | 30-28 |
| 10/03 | Steelers | P | | W | 27-17 |
| 10/10 | at Bengals | | DID NOT PLAY (NON-INJURY) | W | 25-22+ |
| 10/17 | at Bears | | ON INACTIVE LIST | W | 24-14 |
| 2021 TOT | ALS | 4-0 | | 5-1 | |

+ - Overtime

Ht: 6-3 | Wt: 200 | Born: May 5, 1995 | NFL Games Played/Started: 44/39 | Acquired: D2a-17

Tied for No. 1 on the Packers with six interceptions from 2018-20 (Darnell Savage).

- Among NFL cornerbacks who played 500-plus snaps during the 2020 regular season, was targeted the sixth-fewest times (51) and had the eighth-fewest burns with 32 (occurs when a targeted defensive player allows a completed pass), according to
- Appeared in 15 games with 14 starts in 2019 and posted career highs across the board with 59 tackles (45 solo), a sack, a team-leading five INTs (tied for No. 4 in the NFL) and 18 passes defensed (No. 2 on the team). Played in 15 games with 11 starts in his first two seasons (2017-18), recording 53 tackles (39 solo), an interception, two
- tackles for a loss and 11 passes defensed.

 Played in all 48 games with 35 starts in his four seasons at Washington and registered 165 tackles (107 solo), 8½ tackles for a loss, six interceptions, 28 passes defensed, two forced fumbles and two fumble recoveries. Earned honorable mention All-Pacific-12 recognition as a junior and senior.
- Won the Tyee Sports Council Community Service Award at the team's postseason banquet and was an honorable mention Academic All-Pac-12 selection in 2016.

2021 SEASON: Has started in all three games that he has played, recording 10 tackles (seven solo), a PD and a QB hit...At New Orleans (Sept. 12): Started and played 56 of 60 snaps, posting one solo tackle...Vs. Detroit (Sept. 20): Started and played on 56 defensive snaps, logging a PD and a QB hit...At San Francisco (Sept. 26): Inactive (illness)...Vs. Pittsburgh (Oct. 3): Inactive (concussion)...At Cincinnati (Oct. 10): Returned to the starting lineup and recorded five tackles (four solo) on 42 snaps of work...At Chicago (Oct. 17): Inactive (shoulder).

| KEV | IN KING' | S NFL REG | ULA | R-S | SE/ | 150 | NC | DEF | EN | SIV | E ST | ΑT | IST | ICS | • | | | | | | | | | | | | |
|-------|----------|-----------|------|------|-----|-----|-----|------|-----|-----|------|----|------|-----|-----|----|----|----|----|-----|----|---|----|----|----|----|----|
| | | | | | | | TAC | KLES | 3 | | | IN | TERC | EPT | 101 | IS | | | | | i | | ST | | | MI | SC |
| YEAR | TEAM | GP | GS | TK | S | Α | TFL | YDS | SK | YDS | QBH | NO | YDS | LG | TD | PD | FF | FR | TD | YDS | TK | S | Α | FF | FR | S | Α |
| 2017 | Packers | 9 | 5 | 31 | 23 | 8 | 1 | 4 | 0.0 | 0.0 | 0 | 0 | 0 | 0 | 0 | 8 | 0 | 0 | 0 | 0 | 1 | 1 | 0 | 0 | 0 | 0 | 0 |
| 2018 | Packers | 6 | 6 | 22 | 16 | 6 | 1 | 2 | 0.0 | 0.0 | 0 | 1 | 0 | 0 | 0 | 3 | 0 | 1 | 0 | 0 | 1 | 1 | 0 | 0 | 0 | 0 | 0 |
| 2019 | Packers | 15 | 14 | 59 | 45 | 14 | 4 | 4 | 1.0 | 2.0 | 0 | 5 | 54 | 39 | 0 | 18 | 1 | 0 | 0 | 0 | 0 | 0 | 0 | 0 | 0 | 0 | 0 |
| 2020 | Packers | 11 | 11 | 57 | 45 | 12 | 0 | 0 | 0.0 | 0.0 | 1 | 0 | 0 | 0 | 0 | 5 | 1 | 1 | 0 | 48 | 0 | 0 | 0 | 0 | 0 | 0 | 0 |
| 2021 | Packers | 3 | 3 | 10 | 7 | 3 | 0 | 0 | 0.0 | 0.0 | 1 | 0 | 0 | 0 | 0 | 1 | 0 | 0 | 0 | 0 | 0 | 0 | 0 | 0 | 0 | 0 | 0 |
| NFL T | OTALS | 44 | 39 1 | 79 1 | 136 | 43 | 6 | 10 | 1.0 | 2.0 | 2 | 6 | 54 | 39 | 0 | 35 | 2 | 2 | 0 | 48 | 2 | 2 | 0 | 0 | 0 | 0 | 0 |

| KEVI | N KING' | S NFL POS | TSE | SO | N | DE | FEN | SIV | E S | TAT | IST | ICS | | | | | | | | | | | | ١., | | |
|--------|---------|-----------|------|----|---|-----|------|-----|-----|-----|-----|------|-----|------|----|----|----|----|-----|----|---|---|----|-----|----|----|
| | | | | | | T | ACKL | ES | | | IN | TERC | EPT | TION | IS | | | | | | | S | Ī | | MI | SC |
| YEAR | TEAM | GP | GS T | S | Α | TFL | YDS | SK | YDS | QBH | NO | YDS | LG | TD | PD | FF | FR | TD | YDS | TK | S | Α | FF | FR | S | Α |
| 2019 | Packers | 2 | 2 7 | 5 | 2 | 0 | 0 | 0.0 | 0.0 | 0 | 0 | 0 | 0 | 0 | 3 | 0 | 0 | 0 | 0 | 0 | 0 | 0 | 0 | 0 | 0 | 0 |
| 2020 | Packers | 2 | 2 12 | 9 | 3 | 1 | 3 | 0.0 | 0.0 | 0 | 0 | 0 | 0 | 0 | 0 | 0 | 0 | 0 | 0 | 0 | 0 | 0 | 0 | 0 | 0 | 0 |
| NFL TO | OTALS | 4 | 4 19 | 14 | 5 | 1 | 3 | 0.0 | 0.0 | 0 | 0 | 0 | 0 | 0 | 3 | 0 | 0 | 0 | 0 | 0 | 0 | 0 | 0 | 0 | 0 | 0 |

at Minnesota Vikings, Dec 23, 2019 vs. Carolina Panthers, Nov 10, 2019

.4 more at 1.

SINGLE-GAME HIGHS: DEFENSIVE

| Total Tackles | 10 at Chicago Bears, Jan 03, 2021 | Tackles For Loss | - 1 |
|-------------------|------------------------------------|------------------|-----|
| | 8 vs. Denver Broncos, Sep 22, 2019 | | 11 |
| | 1 more at 8. | | |
| Sacks | 1.0 at Chicago Bears, Sep 05, 2019 | Interceptions | 1 |
| December Defended | A Distribute Feeter Con 00 0040 | | |

at Minnesota Vikings, Dec 23, 2019 Passes Defensed 4 vs. Philadelphia Eagles, Sep 26, 2019 1 at New York Giants, Dec 01, 2019 3 vs. Chicago Bears, Nov 29, 2020 .4 more at 1. ...1 more at 3. Interception Return Yards 39 at Minnesota Vikings, Dec 23, 2019

1 vs. Carolina Panthers, Dec 19, 2020 15 at Dallas Cowboys, Oct 06, 2019 Forced Fumbles 1 at Dallas Cowboys, Oct 06, 2019 Special Teams Tackles 1 vs. San Francisco 49ers, Oct 15, 2018 1 vs. Carolina Panthers, Dec 19, 2020 **Fumble Recoveries** 1 vs. Chicago Bears, Sep 28, 2017 1 vs. San Francisco 49ers, Oct 15, 2018

NFL debut: vs. Seattle, 9/10/17

NFL debut. vs. Cincinnati, 9/24/17 First NFL start: vs. Cincinnati, 9/24/17 First NFL interception: vs. San Francisco, 10/15/18 (C.Beathard) First NFL sack: at Chicago, 9/5/19 (M.Trubisky)

CAREER TRANSACTIONS
2017 - Selected by Green Bay Packers as first of two choices in the second round (33rd overall) of '17 NFL Draft, April 28 (pick obtained from Cleveland along with a fourth-round choice for Packers' first-round pick)...Signed first contract, May 11...Placed on injured reserve (shoulder), Dec. 6.

2018 - Placed on injured reserve (hamstring), Dec. 5.

2021 GREEN BAY PACKERS

| DATE | OPPONENT | P/S | TK S A | SK | YDS | INT | PD | FF | FR | TD |
|--------|------------|-----|--------|-----|------|------|----|----|----|----|
| 09/12 | at Saints | S | 110 | 0.0 | 0.0 | 0 | 0 | 0 | 0 | 0 |
| 09/20 | Lions | S | 422 | 0.0 | 0.0 | 0 | 1 | 0 | 0 | 0 |
| 09/26 | at 49ers | | | ON | INAC | TIVE | LI | ST | | |
| 10/03 | Steelers | | | ON | INAC | TIVE | LI | ST | | |
| 10/10 | at Bengals | S | 541 | 0.0 | 0.0 | 0 | 0 | 0 | 0 | 0 |
| 10/17 | at Bears | | | ON | INAC | TIVE | LI | ST | | |
| 2021 T | OTALS | 3-3 | 1073 | 0.0 | 0.0 | 0 | 1 | 0 | 0 | 0 |
| | | | | | | | | | | |

Played in 48 games with 18 starts over three-plus seasons (2018-21), recording 101 tackles (52 solo), six tackles for a loss, 11/2

sacks, three QB hits, a pass defensed, a forced fumble and a fumble recovery.

Set career highs in 2019 in games played (16), games started (10), tackles (36), tackles for a loss (four), sacks (1½), forced fumbles (one) and fumble recoveries (one). Also started both postseason contests and led the defensive line with seven tackles (four solo).

Played in 40 games over four seasons at Northwestern, starting the final 39 contests for the Wildcats. Racked up 101 tackles

(46 solo), 18½ tackles for a loss, 3½ sacks, three passes defensed and two forced fumbles.

Started all 13 games at DT as a senior, serving as a captain and earning honorable mention All-Big Ten recognition as he helped the Wildcats rank No. 9 in the NCAA in run defense (107.7 ypg).

2021 SEASON: Has played in five games, totaling nine tackles (four solo)...Was placed on the reserve-COVID-19 list on Sept. 28 prior to the Week 4 matchup vs. Pittsburgh...Returned from the COVID-19 list on Oct. 9 prior to Week 5 at Cincinnati...At New Orleans (Sept. 12): Logged two tackles (one solo), while playing 29 defensive snaps...Vs. Detroit (Sept. 20): Played on 18 snaps and had a tackle...At San Francisco (Sept. 26): Saw action on 17 defensive snaps, logging two tackles (one solo)...At Cincinnati (Oct. 10): Played on 13 defensive snaps and had two tackles (both assisted)...At Chicago (Oct. 17): Logged two tackles (both solo) on 19 defensive snaps.

REGULAR-SEASON COMPARISON: DEFENSIVE - WASHINGTON FOOTBALL TEAM

| | | | | 1 | TACKLES | | | | | | | | - 1 | MISC | |
|---------|------------|-----|-------|-----|---------|------|------|------|-----|-----|----|-----|-----|------|----|
| DATE | OPP | W/L | GP/GS | TOT | SOLO | ASST | SACK | YDS. | INT | TFL | PD | QBH | TD | FF | FR |
| 12/8/19 | GB vs. WAS | W | S | 7 | 4 | 3 | 0.0 | 0.0 | 0 | 1 | 0 | 0 | 0 | 0 | 0 |
| TOTALS | | 1/0 | 1/1 | 7 | 4 | 3 | 0.0 | 0.0 | 0 | 1 | 0 | 0 | 0 | 0 | 0 |

| TYLE | ER LANC | ASTER'S | NFL | RE | GU | ILA | R-S | EAS | 108 | I DE | FEN | ISI | VE S | TA | TI | STI | CS | • | | | | | | | | | |
|-------|---------|---------|-----|-----|----|-----|-----|------|-----|------|-----|-----|------|-----|-----|-----|----|----|----|-----|----|---|----|----|----|----|----|
| | | | | | | | TA | CKLE | S | | | IN | TERC | EPT | 101 | IS | | | | | | | Sī | | | MI | SC |
| YEAR | TEAM | GP | GS | TK | S | Α | TFL | YDS | SK | YDS | QBH | NO | YDS | LG | TD | PD | FF | FR | TD | YDS | TK | S | A | FF | FR | S | Α |
| 2018 | Packers | 12 | 5 | 33 | 21 | 12 | 2 | 4 | 0.0 | 0.0 | 2 | 0 | 0 | 0 | 0 | 0 | 0 | 0 | 0 | 0 | 0 | 0 | 0 | 0 | 0 | 0 | 0 |
| 2019 | Packers | 16 | 10 | 36 | 19 | 17 | 4 | 9 | 1.5 | 9.0 | 1 | 0 | 0 | 0 | 0 | 0 | 1 | 1 | 0 | 0 | 0 | 0 | 0 | 0 | 0 | 0 | 0 |
| 2020 | Packers | 15 | 3 | 23 | 8 | 15 | 0 | 0 | 0.0 | 0.0 | 0 | 0 | 0 | 0 | 0 | 1 | 0 | 0 | 0 | 0 | 0 | 0 | 0 | 0 | 0 | 0 | 0 |
| 2021 | Packers | 5 | 0 | 9 | 4 | 5 | 0 | 0 | 0.0 | 0.0 | 0 | 0 | 0 | 0 | 0 | 0 | 0 | 0 | 0 | 0 | 0 | 0 | 0 | 0 | 0 | 0 | 0 |
| NFL T | OTALS | 48 | 18 | 101 | 52 | 49 | 6 | 13 | 1.5 | 9.0 | 3 | 0 | 0 | 0 | 0 | 1 | 1 | 1 | 0 | 0 | 0 | 0 | 0 | 0 | 0 | 0 | 0 |

| TYL | ER LANC | ASTER'S I | NFL | PC | S | rs | SEA | 102 | l Di | EFEI | VISIV | /E \$ | STAT | TIS | TI | cs | | | | | | | | | | | |
|-------|---------|-----------|-----|----|---|----|-----|------|------|------|-------|-------|------|-----|------|----|----|----|----|-----|----|---|----|----|----|-----|----|
| | | | | | | | T | ACKL | ES. | | | IN | TERC | EPT | TION | IS | | | | | | | ST | | | MIS | SC |
| YEAR | TEAM | GP | GS | TK | S | Α | TFL | YDS | SK | YDS | QBH | NO | YDS | LG | TD | PD | FF | FR | TD | YDS | TK | S | Α | FF | FR | S | Α |
| 2019 | Packers | 2 | 2 | 7 | 4 | 3 | 0 | 0 | 0.0 | 0.0 | 0 | 0 | 0 | 0 | 0 | 0 | 0 | 0 | 0 | 0 | 0 | 0 | 0 | 0 | 0 | 0 | 0 |
| 2020 | Packers | 2 | 1 | 3 | 1 | 2 | 0 | 0 | 0.0 | 0.0 | 0 | 0 | 0 | 0 | 0 | 0 | 0 | 0 | 0 | 0 | 0 | 0 | 0 | 0 | 0 | 0 | 0 |
| NFL T | OTALS | 4 | 3 | 10 | 5 | 5 | 0 | 0 | 0.0 | 0.0 | 0 | 0 | 0 | 0 | 0 | 0 | 0 | 0 | 0 | 0 | 0 | 0 | 0 | 0 | 0 | 0 | 0 |

SINGLE-GAME HIGHS: DEFENSIVE

Total Tackles 10 at Chicago Bears, Dec 16, 2018 Forced Fumbles 1 at Kansas City Chiefs, Oct 27, 2019 1 at Kansas City Chiefs, Oct 27, 2019 8 vs. Denver Broncos, Sep 22, 2019 **Fumble Recoveries** 1 vs. Washington, Dec 08, 2019 Sacks 1.0 vs. Carolina Panthers, Nov 10, 2019 Tackles For Loss 0.5 at Los Angeles Chargers, Nov 03, 2019

Passes Defensed 1 at Indianapolis Colts, Nov 22, 2020 1 vs. Carolina Panthers, Nov 10, 2019 ...4 more at 1.

NFL debut: at Detroit, 10/7/18 First NFL start: at Minnesota, 11/25/18 First NFL sack: vs. Carolina, 11/10/19 (K.Allen)

CAREER TRANSACTIONS
2018 - Signed by Green Bay Packers as undrafted free agent, May 4...Released by Packers, Sept. 1...Signed by Packers to practice squad, Sept. 2...Signed from practice squad to active roster, Oct. 6.
2020 - Re-signed by Packers as exclusive-rights free agent, April 25.
2021 - Re-signed by Packers as free agent, March 30.

| DATE | OPPONENT | P/S | TK S A | SK | YDS | INT | ΡĎ | FF | FR | TD |
|--------|------------|-----|--------|------|------|------|-----|-----|----|----|
| 09/12 | at Saints | Р | 211 | 0.0 | 0.0 | 0 | 0 | 0 | 0 | 0 |
| 09/20 | Lions | Р | 101 | 0.0 | 0.0 | 0 | 0 | 0 | 0 | 0 |
| 09/26 | at 49ers | Р | 211 | 0.0 | 0.0 | 0 | 0 | 0 | 0 | 0 |
| 10/03 | Steelers | | F | RESE | ERVE | /C01 | VID | -19 | | |
| 10/10 | at Bengals | Р | 202 | 0.0 | 0.0 | 0 | 0 | 0 | 0 | 0 |
| 10/17 | at Bears | Р | 220 | 0.0 | 0.0 | 0 | 0 | 0 | 0 | 0 |
| 2021 T | OTALS | 5-0 | 945 | 0.0 | 0.0 | 0 | 0 | 0 | 0 | 0 |

- Appeared in 26 games with 12 starts over the last two seasons for Green Bay, posting 69 receptions for 935 yards (13.6 avg.)
- and six TDs, with 47 of his catches picking up first downs.
 Registered 22 receptions for 408 yards on third down over the past two seasons, an average of 18.5 yards per catch that ranks No. 2 in the NFL (min. 20 rec.).
- Registered a career-high six receptions for a career-best 146 yards (24.3 avg.) and a TD at New Orleans last season in Week 3. His 146 receiving yards were the most by a Packer who entered the league as an undrafted player in the Common Draft Era since 1966)
- Played in all 16 games with three starts in 2019, ranking No. 2 on the team in receiving yards with a career-high 477 yards and three TDs on a career-best 35 receptions (13.6 avg.), with all of his catches coming in the final 11 contests. Entered the NFL as an undrafted free agent with the Jacksonville Jaguars in May 2018, spending the first 15 weeks of that season on Jacksonville's practice squad before being signed to Green Bay's active roster on Dec. 18, 2018.

2021 SEASON: Has played in all six games with five starts and has posted 10 catches for 124 yards (12.4 avg.) and a TD and a tackle on special teams...At New Orleans (Sept. 12): Started as the third WR and played 39 of 57 snaps, hauling in two passes for 16 yards (8.0 avg.)...Vs. Detroit (Sept. 20): Started as the third WR and played 42 of 65 snaps...At San Francisco (Sept. 26): Played 42 of 63 snaps and posted a 42-yard reception on Green Bay's opening drive, getting behind CB K'Waun Williams on third down for the big gain to the San Francisco 26...Vs. Pittsburgh (Oct. 3): Started and played 57 of 72 snaps, hauling in two passes for 33 yards (16.5 avg.). Made a 28-yard catch over the middle to the Pittsburgh 39 late in the third quarter...At Cincinnati (Oct. 10): Started and played 55 of 64 snaps, hauling in two passes for 6 yards (3.0 avg.)...At Chicago (Oct. 17): Started and played 50 of 59 snaps, posting three receptions for 27 yards (9.0 avg.). With just under 10 minutes remaining in the first half, scored on a 1-yard shovel pass from QB Aaron Rodgers on third down. Also registered a tackle on special teams.

ALLEN LAZARD'S NFL REGULAR-SEASON RECEIVING STATISTICS TΕΔΜ DATE NO AVG 0 n 2018 **Packers** 1 1 7.0 7 2019 **Packers** 16 3 35 477 13.6 43 3 10 9 33 451 72 3 2020 Packers 13.7 6 5 10 42 2021 Packers 124 12.4 1 NFL TOTALS 33 17 79 1.059 13.4 72

| ALLE | N LAZAR | D'S NFL | POST | TSEASON RECE | EIVING STATI | STICS | | |
|--------|---------|---------|------|--------------|--------------|-----------|-----|----|
| | | | | | | RECEIVING | | |
| DATE | TEAM | GP | GS | NO. | YDS. | AVG. | LG | TD |
| 2019 | Packers | 2 | 2 | 3 | 36 | 12.0 | 19 | 0 |
| 2020 | Packers | 2 | 1 | 7 | 158 | 22.6 | 58t | 1 |
| NFL TO | OTALS | 4 | 3 | 10 | 194 | 19.4 | 58t | 1 |

| SINGLE-GAMI | E HIGHS: RUSHING/RECEIVING | | |
|--------------------|--|-----------------------|---|
| Rush Attempts | 1 at New Orleans Saints, Sep 27, 2020 1 at Minnesota Vikings, Sep 13, 2020 1 more at 1. | Receiving TDs | 1 at Chicago Bears, Oct 17, 2021 1 vs. Chicago Bears, Nov 29, 2020 5 more at 1. |
| Rushing Yards | 21 at San Francisco 49ers, Nov 24, 2019 19 at Minnesota Vikings, Sep 13, 2020 | All-Purpose Yards | 144 at New Orleans Saints, Sep 27, 2020 103 at New York Giants, Dec 01, 2019 |
| Longest Runs | 21 at San Francisco 49ers, Nov 24, 2019 19 at Minnesota Vikings, Sep 13, 2020 | Special Teams Tackles | 2 at New York Giants, Dec 01, 2019 1 vs. Carolina Panthers, Nov 10, 2019 |
| Receptions | 6 at New Orleans Saints, Sep 27, 2020 5 vs. Carolina Panthers, Dec 19, 2020 2 more at 5. | Most TDs | 3 more at 1. 1 at Chicago Bears, Oct 17, 2021 1 vs. Chicago Bears, Nov 29, 2020 |
| Receiving Yards | 146 at New Orleans Saints, Sep 27, 2020 | Description Assesses | 5 more at 1. |
| Longest Receptions | 103 at New York Giants, Dec 01, 2019 72 at New Orleans Saints, Sep 27, 2020 48 at New Orleans Saints, Sep 27, 2020 | Receiving Average | 34.3 at New York Giants, Dec 01, 2019 24.3 at New Orleans Saints, Sep 27, 2020 |

100-YARD RECEIVING GAMES (2): REGULAR-SEASON

| DATE | TEAM | NO. | YDS. | AVG. | LG | TD |
|----------|-----------|-----|------|------|----|----|
| 12/01/19 | at Giants | 3 | 103 | 34.3 | 43 | 1 |
| 09/27/20 | at Saints | 6 | 146 | 24.3 | 72 | 1 |

NFL debut: vs. Detroit, 12/30/18

NFL debut. vs. Detroit, 12/30/16 First NFL start: vs. Dakland, 10/20/19 First NFL reception: vs. Detroit, 12/30/18 (7 yards, D.Kizer) First NFL TD reception: vs. Detroit, 10/14/19 (35 yards, A.Rodgers)

CAREER TRANSACTIONS
2018 - Signed by Jacksonville Jaguars as undrafted free agent, May 11...Signed to Green Bay Packers' active roster from Jaguars' practice squad, Dec. 18.
2019 - Waived by Packers, Aug. 31...Signed by Packers to practice squad, Sept. 1...Signed from practice squad to active roster, Sept.

4. 2020 - Re-signed by Packers as exclusive-rights free agent, April 27.

| | | | REC | CEIVING | | |
|------------------|-----|-----|------|---------|----|----|
| DATE OPPONENT | P/S | NO. | YDS. | AVG. | LG | TD |
| 09/12 at Saints | S | 2 | 16 | 8.0 | 14 | 0 |
| 09/20 Lions | S | 0 | 0 | 0.0 | 0 | 0 |
| 09/26 at 49ers | Р | 1 | 42 | 42.0 | 42 | 0 |
| 10/03 Steelers | S | 2 | 33 | 16.5 | 28 | 0 |
| 10/10 at Bengals | S | 2 | 6 | 3.0 | 7 | 0 |
| 10/17 at Bears | S | 3 | 27 | 9.0 | 13 | 1 |
| 2021 TOTALS | 6-5 | 10 | 124 | 12.4 | 42 | 1 |

Ht: 6-6 | Wt: 267 | Born: May 19, 1984 | NFL Games Played/Started: 223/193 | Acquired: FA-18

AT A GLANCE

- » Is one of only four tight ends in NFL history (Antonio Gates, Tony Gonzalez, Jason Witten) to play in 215-plus regular-season games (223) and post 400-plus receptions (409).
- Has played in 223 games since entering the NFL in 2006, the second most among tight ends over that span behind only Jason Witten (224).

- Witten (224).

 Appeared in either 15 or 16 regular-season games in 12 of his first 15 seasons in the league.

 Finished his career with the Jacksonville Jaguars (2006-17) ranked No. 3 in team history in receiving yards (4,502), receptions (375) and games played (170) and No. 2 in receiving TDs (33).

 Was named to the Pro Bowl in 2010, the first tight end in Jaguars history to be honored, after posting career highs in receptions (58), receiving yards (700) and receiving TDs (10).

 Ranked No. 1 among NFL tight ends with an average of 16.2 yards per catch in 2009, the top mark by an NFL tight end (min. 32 rec.) since Jaguars TE Ernest Wilford registered a 16.6-yard average in 2005.

 Helped block for the top four single-season rushing-yardage totals in franchise history (2006-07, 2010, 2017). In 2017, helped the Jaguars lead the league in rushing (141.4 ypg) for the first time in franchise history.

2021 SEASON: Has started all six games and has posted six receptions for 77 yards (12.8 avg.)...At New Orleans (Sept. 12): Started and played 15 snaps, posting a 19-yard reception on Green Bay's opening drive of the second half...Vs. Detroit (Sept. 20): Started and played of 8 snaps...At San Francisco (Sept. 26): Started and papeared on 25 snaps. vs. Pittsburgh (Oct. 3): Started and played 35 snaps, hauling in a 7-yard reception and helping to clear the way for the Packers' season-high 131 rushing yards on 33 carries (4.0 avg.)...At Cincinnati (Oct. 10): Played 29 snaps and posted two receptions for 34 yards (17.0 avg.), including a 20-yard reception to the Oircinnati 41 on the Packers' game-winning drive in 01...At Chicago (Oct. 17): Started and played 40 snaps, hauling in two passes for 17 yards (8.5 avg.).

REGULAR-SEASON COMPARISON: RECEIVING - WASHINGTON FOOTBALL TEAM

| IVE COE | OLAN-OLAGON COMPANICON. NECETATIO - MACHINO FOR FOOTBALL FEAM | | | | | | | | | |
|----------|---|-----|-------|-----|------|------|----|-----|------|-----|
| DATE | OPP | W/L | GP/GS | REC | YDS. | AVG. | TD | LG | TGTS | YAC |
| 10/1/06 | JAX @ WAS | L | Р | 2 | 40 | 20.0 | 0 | 31 | 0 | 0 |
| 12/26/10 | JAX vs. WAS | L | S | 3 | 37 | 12.3 | 0 | 26 | 7 | 27 |
| 9/14/14 | JAX @ WAS | L | S | 2 | 71 | 35.5 | 1 | 63t | 3 | 47 |
| 12/8/19 | GB vs. WAS | W | S | 1 | 5 | 5.0 | 0 | 5 | 1 | -1 |
| TOTALS | | 1/3 | 4/3 | 8 | 153 | 19.1 | 1 | 63t | 11 | 73 |

| MAR | CEDES LI | EWIS' NF | L REC | GULAR-SEASON | RECEIVING ST | ATISTICS | | | |
|------------|----------|----------|-------|--------------|--------------|-----------|-----|----|--|
| | | | | | RE | RECEIVING | | | |
| DATE | TEAM | GP | GS | NO. | YDS. | AVG. | LG | TD | |
| 2006 | Jaguars | 15 | 3 | 13 | 126 | 9.7 | 31 | 1 | |
| 2007 | Jaguars | 16 | 16 | 37 | 391 | 10.6 | 25 | 2 | |
| 2008 | Jaguars | 16 | 16 | 41 | 489 | 11.9 | 30t | 2 | |
| 2009 | Jaguars | 15 | 15 | 32 | 518 | 16.2 | 47 | 2 | |
| 2010 | Jaguars | 16 | 16 | 58 | 700 | 12.1 | 42t | 10 | |
| 2011 | Jaguars | 15 | 15 | 39 | 460 | 11.8 | 62 | 0 | |
| 2012 | Jaguars | 16 | 15 | 52 | 540 | 10.4 | 26 | 4 | |
| 2013 | Jaguars | 11 | 11 | 25 | 359 | 14.4 | 41 | 4 | |
| 2014 | Jaguars | 8 | 8 | 18 | 206 | 11.4 | 63t | 2 | |
| 2015 | Jaguars | 16 | 16 | 16 | 226 | 14.1 | 45 | 0 | |
| 2016 | Jaguars | 10 | 10 | 20 | 169 | 8.5 | 37 | 1 | |
| 2017 | Jaguars | 16 | 16 | 24 | 318 | 13.3 | 37 | 5 | |
| 2018 | Packers | 16 | 4 | 3 | 39 | 13.0 | 30 | 0 | |
| 2019 | Packers | 16 | 11 | 15 | 156 | 10.4 | 25 | 1 | |
| 2020 | Packers | 15 | 15 | 10 | 107 | 10.7 | 36 | 3 | |
| 2021 | Packers | 6 | 6 | 6 | 77 | 12.8 | 20 | 0 | |
| NFL TOTALS | | 223 | 193 | 409 | 4,881 | 11.9 | 63t | 37 | |

| MAR | CEDES L | EWIS' NF | L POS | STSEASON RE | CEIVING STAT | TISTICS | | |
|--------|---------|----------|-------|-------------|--------------|-----------|----|----|
| | | | | | | RECEIVING | | |
| DATE | TEAM | GP | GS | NO. | YDS. | AVG. | LG | TD |
| 2007 | Jaguars | 2 | 2 | 6 | 90 | 15.0 | 34 | 0 |
| 2017 | Jaguars | 3 | 3 | 4 | 21 | 5.3 | 16 | 1 |
| 2019 | Packers | 2 | 2 | 2 | 14 | 7.0 | 11 | 0 |
| 2020 | Packers | 2 | 2 | 3 | 28 | 9.3 | 14 | 0 |
| NFL TO | OTALS | 9 | 9 | 15 | 153 | 10.2 | 34 | 1 |

SINGLE-GAME HIGHS: RECEIVING

Receptions 7 at Tennessee Titans, Dec 30, 2012 All-Purpose Yards 103 at Tennessee Titans, Dec 30, 2012 7 at Cleveland Browns, Nov 20, 2011 77 vs. Tampa Bay Buccaneers, Dec 11, 2011 Receiving Yards 103 at Tennessee Titans, Dec 30, 2012 Miscellaneous Tackles 1 vs. Philadelphia Eagles, Sep 26, 2019 77 vs. Tampa Bay Buccaneers, Dec 11, 2011 1 vs. Tennessee Titans, Dec 22, 2013 Longest Receptions 63t at Washington Football Team, Sep 14, 2014 ...10 more at 1. 62 vs. Tampa Bay Buccaneers. Dec 11, 2011 Most TDs 3 vs. Baltimore Bayens, Sep 24, 2017 3 vs. Baltimore Ravens, Sep 24, 2017 2 at Houston Texans. Nov 18, 2012 Receiving TDs 2 at Houston Texans, Nov 18, 2012 ...3 more at 2. ...3 more at 2. Receiving Average 23.3 at Indianapolis Colts, Dec 29, 2013 23.3 vs. Buffalo Bills, Nov 22, 2009

100-YARD RECEIVING GAMES (1): REGULAR-SEASON

| DATE | TEAM | NO. | YDS. | AVG. | LG | TD |
|----------|-----------|-----|------|------|----|----|
| 12/30/12 | at Titans | 7 | 103 | 14.7 | 25 | 0 |

NFL debut: vs. Pittsburgh, 9/18/06

First NFL start: vs. N.Y. Jets, 10/8/06 First NFL reception: at Washington, 10/1/06 (9 yards, B.Leftwich) First NFL touchdown: at Buffalo, 11/26/06 (1 yard, D.Garrard)

CAREER TRANSACTIONS
2006 - Selected by Jacksonville Jaguars in the first round (28th overall) of '06 NFL Draft, April 29...Signed first contract, July 28. 2011 - Signed by Jaguars as franchise player, March 3...Signed contract extension, Aug. 5. 2014 - Placed on injured reserve/designated for return (ankle), Sept. 16...Activated from injured reserve/designated for return, Nov.

17. 2016 - Re-signed by Jaguars as unrestricted free agent, March 16...Placed on injured reserve (calf), Nov. 21. 2018 - Released by Jaguars, March 20...Signed by Green Bay Packers as free agent, May 25. 2019 - Re-signed by Packers as unrestricted free agent, March 18. 2020 - Re-signed by Packers as unrestricted free agent, March 24.

2021 - Re-signed by Packers as unrestricted free agent, March 30.

| | | | REC | EIVING | | |
|------------------|-----|-----|------|--------|----|----|
| DATE OPPONENT | P/S | NO. | YDS. | AVG. | LG | TD |
| 09/12 at Saints | S | 1 | 19 | 19.0 | 19 | 0 |
| 09/20 Lions | S | 0 | 0 | 0.0 | 0 | 0 |
| 09/26 at 49ers | S | 0 | 0 | 0.0 | 0 | 0 |
| 10/03 Steelers | S | 1 | 7 | 7.0 | 7 | 0 |
| 10/10 at Bengals | S | 2 | 34 | 17.0 | 20 | 0 |
| 10/17 at Bears | S | 2 | 17 | 8.5 | 9 | 0 |
| 2021 TOTALS | 6-6 | 6 | 77 | 12.8 | 20 | 0 |

Ht: 6-4 | Wt: 219 | Born: November 2, 1998 | NFL Games Played/Started: 2/0 | Acquired: D1-20

- Was inactive (third QB) for all 16 games and both postseason games as a rookie in 2020
- » Became just the fifth Utah State player in school history to be selected in the first round of the NFL draft, joining Bill Munson
- (L.A. Rams, 1964, No. 7 overall) as the only QBs in school history to be picked in the first round.

 Became the ninth QB in franchise history and the fourth since the 1970 AFL-NFL merger to be selected in the first round by the
- Finished his career at Utah State ranked No. 2 in school history in passing yards (8,600), completions (689) and attempts (1,125), tied for No. 2 in TD passes (60), and No. 3 in completion percentage (61.2) despite playing just three seasons.
 Set school career records for total offense (9,003 yards), 300-yard passing games (12) and completions of 80-plus yards
- Earned honorable mention All-Mountain West recognition as a junior in 2019 after setting a single-season school record with 293 completions and posting 3,402 passing yards, the second most in a season in school history.

 As a sophomore in 2018, set Utah State single-season records for TD passes (32), passing yards (3,567) and 300-yard
- nassing games (seven)

2021 SEASON: Has played in two games (Weeks 1-2), completing 5 of 7 passes for 68 yards (102.1 rating)...Dressed, but did not play in the other three contests (Weeks 3-6)...At New Orleans (Sept. 12): Made his NFL regular-season debut, taking over for QB Aaron Rodgers in the fourth quarter with the Packers trailing, 38-3. Completed 5 of 7 passes (71.4 pct.) for 68 yards (102.1 rating), including a 32-yarder to WR Randall Cobb down to the New Orleans 30 with just over the eminutes remaining. His first career completion came on a third-and-7 throw to WR Amari Rodgers that picked up 19 yards...Vs. Detroit (Sept. 20): Came in for the final series of the game (three kneel-downs) with the Packers leading, 35-17...At San Francisco (Sept. 26): Served as the No. 2 QB, but did not sea any action...Vs. Pittsburgh (Oct. 3): Was the backup QB, but did not play...At (Incinnati (Oct. 10): Served as the No. 2 QB, but did not see any action...At Chicago (Oct. 17): Did not see any action as the No. 2 QB.

| JORI | DAN LOV | E'S NFL F | REGL | JLAR | -SEAS | SON | PAS | SING/ | RU: | SHIN | IG S | AT | TIS | rics | | | | | |
|-------|---------|-----------|------|------|-------|------|-----|-------|-----|------|------|----|-----|-------|-----|------|------|----|----|
| | | | | | | | | PASS | ING | | | | | | | RUS | HING | | |
| DATE | TEAM | GP | GS | ATT. | CMP. | PCT. | YDS | AVG. | TD | INT. | LG | SK | LST | RATE | NO. | YDS. | AVG. | LG | TD |
| 2021 | Packers | 2 | 0 | 7 | 5 | 71.4 | 68 | 9.7 | 0 | 0 | 32 | 1 | 4 | 102.1 | 3 | -3 | -1.0 | 0 | 0 |
| TOTAL | .S | 2 | 0 | 7 | 5 | 71.4 | 68 | 9.7 | 0 | 0 | 32 | 1 | 4 | 102.1 | 3 | -3 | -1.0 | 0 | 0 |

CAREER TRANSACTIONS

2020 - Selected by Green Bay Packers in the first round (26th overall) of '20 NFL Draft, April 23...Signed first contract, July 1...Placed on reserve/COVID-19, Nov. 6...Activated from reserve/COVID-19, Nov. 10.

| | 0710 11200 | | | | | ٠, | | | | | | | | | | | |
|--------|------------|-----|-----|-----|-----|------|-----|--------|------|--------|------|-------|-------|-----|-------|----|----|
| | | | | | | | P. | ASSING | ì | | | | | | RUSHI | NG | |
| DATE | OPPONENT | P/S | ATT | CMP | YDS | PCT | Y/A | Y/C | TD | INT | LG | SK/YD | RATE | ATT | YDS | LG | TD |
| 09/12 | at Saints | Р | 7 | 5 | 68 | 71.4 | 9.7 | 13.6 | 0 | 0 | 32 | 1/4 | 102.1 | 0 | 0 | 0 | 0 |
| 09/20 | Lions | Р | 0 | 0 | 0 | 0.0 | 0.0 | 0.0 | 0 | 0 | 0 | 0/0 | 0.0 | 3 | -3 | -1 | 0 |
| 09/26 | at 49ers | | | | | | | DID NO | T PL | AY (NO | N-IN | JURY) | | | | | |
| 10/03 | Steelers | | | | | | | DID NO | T PL | AY (NO | N-IN | JURY) | | | | | |
| 10/10 | at Bengals | | | | | | | DID NO | T PL | AY (NO | N-IN | JURY) | | | | | |
| 10/17 | at Bears | | | | | | | DID NO | T PL | AY (NO | N-IN | JURY) | | | | | |
| 2021 T | 2 IATO | 2-0 | 7 | 5 | 68 | 71 / | 0.7 | 13.6 | n | n | 32 | 1/4 | 102 1 | 3 | -3 | -1 | n |

Ht: 6-6 | Wt: 296 | Born: June 9, 1994 | NFL Games Played/Started: 85/57 | Acquired: D4b-16

- Has only missed one game in his first five-plus seasons. Ranks No. 2 on the Packers in regular-season games played (85) and No. 7 in starts (57) since 2016.
- Joins K Mason Crosby as the only Packers to play in all 69 regular-season games since 2017.
 His 85 games played are tied for No. 3 in the NFL among defensive linemen since 2016, trailing only Cameron Jordan and Ndamukong Suh (86 each).
- >>> Was one of four players (Ádrian Amos, Aaron Rodgers, Za Darius Smith) to start all 32 regular-season games for the Packers over the last two seasons.
- Set a career high with three sacks in both 2018 and 2020.
- Has registered sacks in back-to-back games three times in his career (Weeks 13-14 in 2020, Weeks 12-13 in 2018 and Weeks 13-14 in 2016).
- Has appeared in seven postseason contests with four starts, recording 14 tackles (six solo).

2021 SEASON: Has started all six contests at DE and has 19 tackles (10 solo), 1.5 sacks and three QB hits on the season...At New Orleans (Sept. 12): Started and played 38 snaps, finishing with four tackles (three solo)...Vs. Detroit (Sept. 20): Started and played on 34 defensive snaps, logging three assisted tackles...At San Francisco (Sept. 26): Logged two tackles (one solo) and a QB hit in 44 defensive snaps of work...Vs. Pittsburgh (Oct. 3): Started and played on 38 snaps, logging two tackles (both solo)...At Cincinnati (Oct. 10): Played on 46 defensive snaps, recording a split sack shared with DL T.J. Slaton on Joe Burrow in the second quarter. Also added two tackles (both assisted) and tied his career high with two passes defensed...At Chicago (Oct. 17): Charted his first full sack of the season, bringing down QB Justin Fields for a loss of 10 yards. Also logged a season-high five tackles (four solo) and a sack.

REGULAR-SEASON COMPARISON: DEFENSIVE - WASHINGTON FOOTBALL TEAM

| | | | | 1 | ACKLES | | | | | | | | P | /IISC | |
|---------|------------|-----|-------|-----|--------|------|------|------|-----|-----|----|-----|----|-------|----|
| DATE | OPP | W/L | GP/GS | TOT | SOLO | ASST | SACK | YDS. | INT | TFL | PD | QBH | TD | FF | FR |
| 9/23/18 | GB @ WAS | L | Р | 2 | 1 | 1 | 0.0 | 0.0 | 0 | 0 | 0 | 0 | 0 | 0 | 0 |
| 12/8/19 | GB vs. WAS | W | S | 5 | 1 | 4 | 0.0 | 0.0 | 0 | 0 | 0 | 0 | 0 | 0 | 0 |
| TOTALS | | 1/1 | 2/1 | 7 | 2 | 5 | 0.0 | 0.0 | 0 | 0 | 0 | 0 | 0 | 0 | 0 |

DEAN LOWRY'S NFL REGULAR-SEASON DEFENSIVE STATISTICS

| | | | | | | | TA | CKLE | S | | | IN. | TERC | EPT | 101 | VS | | | | | | | ST | | | MI: | SC |
|--------|---------|----|----|-----|-----|----|-----|------|------|------|-----|-----|------|-----|-----|----|----|----|----|-----|----|---|----|----|----|-----|----|
| YEAR | TEAM | GP | GS | TK | S | Α | TFL | YDS | SK | YDS | QBH | NO | YDS | LG | TD | PD | FF | FR | TD | YDS | TK | S | ΑI | FF | FR | S | Α |
| 2016 | Packers | 15 | 0 | 14 | 8 | 6 | 3 | 20 | 2.0 | 19.0 | 2 | 0 | 0 | 0 | 0 | 1 | 0 | 0 | 0 | 0 | 0 | 0 | 0 | 0 | 0 | 0 | 0 |
| 2017 | Packers | 16 | 11 | 34 | 22 | 12 | 5 | 28 | 2.0 | 21.0 | 5 | 0 | 0 | 0 | 0 | 2 | 0 | 1 | 1 | 62 | 0 | 0 | 0 | 0 | 0 | 0 | 0 |
| 2018 | Packers | 16 | 8 | 57 | 39 | 18 | 6 | 27 | 3.0 | 23.0 | 4 | 0 | 0 | 0 | 0 | 4 | 1 | 1 | 0 | 0 | 0 | 0 | 0 | 0 | 0 | 0 | 0 |
| 2019 | Packers | 16 | 16 | 62 | 33 | 29 | 5 | 2 | 0.0 | 0.0 | 9 | 1 | 7 | 7 | 0 | 2 | 0 | 1 | 0 | 0 | 0 | 0 | 0 | 0 | 0 | 0 | 0 |
| 2020 | Packers | 16 | 16 | 36 | 14 | 22 | 2 | 19 | 3.0 | 19.0 | 4 | 0 | 0 | 0 | 0 | 2 | 0 | 0 | 0 | 0 | 0 | 0 | 0 | 0 | 0 | 0 | 0 |
| 2021 | Packers | 6 | 6 | 19 | 10 | 9 | 1 | 10 | 1.5 | 11.0 | 3 | 0 | 0 | 0 | 0 | 2 | 0 | 0 | 0 | 0 | 0 | 0 | 0 | 0 | 0 | 0 | 0 |
| NFL TO | OTALS | 85 | 57 | 222 | 126 | 96 | 22 | 106 | 11.5 | 93.0 | 27 | 1 | 7 | 7 | 0 | 13 | 1 | 3 | 1 | 62 | 0 | 0 | 0 | 0 | 0 | 0 | 0 |

DEAN LOWRY'S NFL POSTSEASON DEFENSIVE STATISTICS

| | | | | | | | Ţ | ACKL | ES. | | | IN | TERC | EPT | IOI | IS | | | | | | | S 1 | | | MI | SC |
|--------|---------|----|----|----|---|---|-----|------|-----|-----|-----|----|------|-----|-----|----|----|----|----|-----|----|---|------------|----|----|----|----|
| YEAR | TEAM | GP | GS | TK | S | A | TFL | YDS | SK | YDS | QBH | NO | YDS | LG | TD | PD | FF | FR | TD | YDS | TK | S | Α | FF | FR | S | Α |
| 2016 | Packers | 3 | 0 | 2 | 1 | 1 | 0 | 0 | 0.0 | 0.0 | 0 | 0 | 0 | 0 | 0 | 0 | 0 | 0 | 0 | 0 | 0 | 0 | 0 | 0 | 0 | 0 | 0 |
| 2019 | Packers | 2 | 2 | 5 | 2 | 3 | 0 | 0 | 0.0 | 0.0 | 0 | 0 | 0 | 0 | 0 | 0 | 0 | 0 | 0 | 0 | 0 | 0 | 0 | 0 | 0 | 0 | 0 |
| 2020 | Packers | 2 | 2 | 7 | 3 | 4 | 0 | 0 | 0.0 | 0.0 | 0 | 0 | 0 | 0 | 0 | 0 | 0 | 0 | 0 | 0 | 0 | 0 | 0 | 0 | 0 | 0 | 0 |
| NFL TO | OTALS | 7 | 4 | 14 | 6 | 8 | 0 | 0 | 0.0 | 0.0 | 0 | 0 | 0 | 0 | 0 | 0 | 0 | 0 | 0 | 0 | 0 | 0 | 0 | 0 | 0 | 0 | 0 |

SINGLE-GAME HIGHS: DEFENSIVE

9 vs. Denver Broncos, Sep 22, 2019 Total Tackles 7 at Minnesota Vikings, Dec 23, 2019 1.0 at Chicago Bears, Oct 17, 2021 1.0 at Detroit Lions, Dec 13, 2020

8 more at 1.0

Passes Defensed 2 at Cincinnati Bengals, Oct 10, 2021

2 vs. Detroit Lions, Dec 30, 2018 1 at Chicago Bears, Dec 16, 2018 Forced Fumbles

1 vs. Minnesota Vikings, Sep 15, 2019 **Fumble Recoveries** 1 at Chicago Bears, Dec 16, 2018

..1 more at 1

Tackles For Loss 3 vs. Denver Broncos, Sep 22, 2019 2 at Minnesota Vikings, Nov 25, 2018

1 more at 2

Interceptions 1 vs. Chicago Bears, Dec 15, 2019 7 vs. Chicago Bears, Dec 15, 2019 Interception Return Yards

NFL debut: at Jacksonville, 9/11/16

First NFL start: vs. Seattle, 9/10/17
First NFL start: vs. Seattle, 9/10/17
First NFL sack: vs. Houston, 12/4/16 (B.Osweiler)
First NFL interception: vs. Chicago, 12/15/19 (M.Trubisky)
Touchdowns (1): vs. Tampa Bay, 12/3/17, 62-yard fumble return

CAREER TRANSACTIONS
2016 - Selected by Green Bay Packers as second of two choices in the fourth round (137th overall) of '16 NFL Draft, April 30...Signed first contract. May 6.
2019 - Signed contract extension, July 23.

2021 GXG REGULAR SEASON (PACKERS)

| DATE | OPPONENT | P/S | TK | SA | SK | YDS | INT | PD | FF | FR | TD |
|---------|------------|-----|----|------|-----|------|-----|----|----|----|----|
| 09/12 | at Saints | S | 4 | 3 1 | 0.0 | 0.0 | 0 | 0 | 0 | 0 | 0 |
| 09/20 | Lions | S | 4 | 0 4 | 0.0 | 0.0 | 0 | 0 | 0 | 0 | 0 |
| 09/26 | at 49ers | S | 2 | 11 | 0.0 | 0.0 | 0 | 0 | 0 | 0 | 0 |
| 10/03 | Steelers | S | 2 | 20 | 0.0 | 0.0 | 0 | 0 | 0 | 0 | 0 |
| 10/10 | at Bengals | S | 2 | 02 | 0.5 | 1.0 | 0 | 2 | 0 | 0 | 0 |
| 10/17 | at Bears | S | 5 | 41 | 1.0 | 10.0 | 0 | 0 | 0 | 0 | 0 |
| 2021 TO | DTALS | 6-6 | 19 | 10 9 | 1.5 | 11.0 | 0 | 2 | 0 | 0 | 0 |

56

Ht: 6-1 | Wt: 227 | Born: July 21, 1999 | NFL Games Played/Started: 4/0 | Acquired: D6b-21

- » Earned second-team All-Atlantic Coast Conference honors in 2020 after ranking No. 5 in the nation and No. 2 in the ACC with a career-best 107 tackles (54 solo).
- "According to stathead.com, was one of three players in the FBS to post at least 100 tackles (107), three sacks (three) and six tackles for a loss (6½) in 2020.
- " Was a preseason All-ACC selection by Athlon and Phil Steele's College Football, but missed all but the last four games of the 2019 season (starting three) due to injury and earned a redshirt.
- Saw action in all 12 games with six starts at strongside linebacker in 2018, finishing No. 2 on the team with 85 tackles (48
- Appeared in all 13 games on special teams and earned some playing time at linebacker as a freshman in 2017, finishing with 11 tackles (three solo) and a pass defensed.
 Was a three-time captain as a two-way performer at linebacker and running back at Bennett High School in Buffalo, N.Y., setting school records for single-season tackles (161), single-game tackles (29), career touchdowns (70) and career rushing yards (5,529).

2021 SEASON: Has played in four games...At New Orleans (Sept. 12): Inactive (healthy scratch)...Vs. Detroit (Sept. 20): Made his NFL debut, playing on 10 special teams snaps...At San Francisco (Sept. 26): Played on 16 special teams snaps...Vs. Pittsburgh (Oct. 3): Played on 14 special teams snaps...At Chicago (Oct. 17): Inactive (healthy scratch).

ISAIAH MCDUFFIE'S NFL REGULAR-SEASON DEFENSIVE STATISTICS

| | | | | | | ACKL | | | | | TERC | | | | | | | | | | ST | | | MI | SC |
|--------------|----|---|---|-----|---|------|-----|-----|---|---|------|---|---|---|---|---|---|---|---|---|----|---|---|----|----|
| YEAR TEAM | GP | | | | | | | | | | YDS | | | | | | | | | | | | | | |
| 2021 Packers | 4 | 0 | 0 | 0 0 | 0 | 0 | 0.0 | 0.0 | 0 | 0 | 0 | 0 | 0 | 0 | 0 | 0 | 0 | 0 | 0 | 0 | 0 | 0 | 0 | 0 | 0 |
| NFL TOTALS | 4 | 0 | 0 | 0 0 | 0 | 0 | 0.0 | 0.0 | 0 | 0 | 0 | 0 | 0 | 0 | 0 | 0 | 0 | 0 | 0 | 0 | 0 | 0 | 0 | 0 | 0 |

2021 GYG PEGILI AP SEASON (PACKERS)

| DATE | OPPONENT | P/S | TKSA | SK | YDS | INT F | PD | FF | FR | TD |
|--------|------------|-----|------|-----|------|-------|-----|----|----|----|
| 09/12 | at Saints | | | | INAC | | LIS | ST | | |
| 09/20 | Lions | Р | 000 | 0.0 | 0.0 | 0 | 0 | 0 | 0 | 0 |
| 09/26 | at 49ers | P | 000 | 0.0 | 0.0 | 0 | 0 | 0 | 0 | 0 |
| 10/03 | Steelers | Р | 000 | 0.0 | 0.0 | 0 | 0 | 0 | 0 | 0 |
| 10/10 | at Bengals | P | 000 | 0.0 | 0.0 | 0 | 0 | 0 | 0 | 0 |
| 10/17 | at Bears | | | ON | INAC | TIVE | LIS | ST | | |
| 2021 T | OTALS | 4-0 | 000 | 0.0 | 0.0 | 0 | 0 | 0 | 0 | 0 |

Ht: 6-5 | Wt: 310 | Born: July 16, 1998 | NFL Games Played/Started: 5/5 | Acquired: D2-21

AT A GLANCE

Played in 31 games in three years (2018-20) at Ohio State and started his final 21 contests for the Buckeyes.

- Yeave in 37 gaines in time years (2012-20) at Onio state and state this final 2 contests but the Buckeyes.
 Was a part of teams that only lost one game each season he played (2018-20), won three Big Ten titles with an overall record of 23-1, appeared in back-to-back College Football Playoffs for the first time in school history (2019-20), finished in the top three in the final poll by *The Associated Press* all three years and won a Rose Bowl (2018) and Sugar Bowl (2020).
 In 2020, was a team captain, was named second-team All-American by *Sporting News* and first-team All-Big Ten by the
- coaches, and was a Rimington Trophy finalist, an award given to the nation's best center.
- » Played over 900 offensive snaps in his first year as a starter (2019) and was named second-team All-Big Ten by the media and third team by the coaches.
- Part of a 2019 line that blocked for J.K. Dobbins, who became Ohio State's first 2,000-yard rusher (2,049), and QB Justin Fields, who was a Heisman Trophy finalist after finishing No. 3 in the nation with 51 total TDs.

2021 SEASON: Has started all five games at C that he has appeared in... Was inactive (finger) in Week 5... At New Orleans (Sept. 12): 2021 SEASUN: Has started all five games at C that he has appeared in... Was inactive (inger) in Week 5...At New Urleans (Sept. 12): Started and played all 57 snaps in his NFL debut, becoming just the second Green Bay center to start in Week 1 as a rookie since the 1970 AFL-NFL merger (Corey Linsley, 2014)...Vs. Detroit (Sept. 20): Started at C and played all 65 snaps, protecting QB Aaron Rodgers as he connected on 22 of 27 passes for 255 yards and four TDs with no Nirt (145.6 rating)...At San Francisco (Sept. 26): Started and played all 63 snaps, protecting Rodgers as he was sacked just once on the evening and as he completed 23 of 33 passes for 261 yards and two TDs (113.3 rating)...Vs. Pittsburgh (Oct. 3): Started and played all 72 snaps, helping to clear the way for the Packers' season-high 131 rushing yards on 33 carries (4.0 avg.). Protected Rodgers as he threw for 248 yards and two TDs on 20-07-36 passing...At Cincinnati (Oct. 10): Inactive (finger)...At Chicago (Oct. 17): Started, but left the game after just four snaps after sustaining a knee injury and did not return.

JOSH MYERS' NFL REGULAR-SEASON STATISTICS

| DATE | TEAM | GP GS |
|--------|---------|-------|
| 2021 | Packers | 5 5 |
| NFL TO | OTALS | 5 5 |

2021 GXG REGULAR SEASON (PACKERS)

| DATE | OPPONENT | P/S | | W/L | SCORE |
|---------|------------|-----|------------------|-----|--------|
| 09/12 | at Saints | S | | L | 3-38 |
| 09/20 | Lions | S | | W | 35-17 |
| 09/26 | at 49ers | S | | W | 30-28 |
| 10/03 | Steelers | S | | W | 27-17 |
| 10/10 | at Bengals | | ON INACTIVE LIST | W | 25-22+ |
| 10/17 | at Bears | S | | W | 24-14 |
| 2021 TO | TALS | 5-5 | | 5-1 | |
| | | | | | |

± - Ωvertime

Ht: 6-5 | Wt: 310 | Born: August 17, 1997 | NFL Games Played/Started: 6/6 | Acquired: D4-21

AT A GLANCE

- Played in 43 games over four seasons at Mississippi, starting the final 22 games in his last two seasons.
- Started all 10 games at right tackle in 2020 and helped Mississippi reach the Outback Bowl, its first bowl appearance since the 2015 season.
- In 2019, started all 12 games at left guard and allowed just one sack in 416 pass blocks.
- Appeared in 21 games as a reserve offensive lineman in his first two seasons (2017-18).

2021 SEASON: Has started all six games at RG...At New Orleans (Sept. 12): Started and played all 57 snaps in his NFL debut, becoming just the third Green Bay rookie to start at right guard in Week 1 since the 1970 AFL-NFL merger (William Whitticker, 2005; Tony Moll, 2006)...Vs. Detroit (Sept. 20): Started and played all 65 snaps, protecting QB Aaron Rodgers as he connected on 22 of 27 passes for 255 yards and four TDs with no INTS (14.6. rating)...At San Francisco (Sept. 26): Started and played all 63 snaps, blocking for Rodgers as he was sacked just once on the evening and as he completed 23 of 33 passes for 261 yards and two TDs (113.3 rating)...Vs. Pittsburgh (Oct. 3): Started and played all 72 snaps, helping to clear the way for the Packers' season-high 131 rushing yards on 33 carries (4.0 avg.). Protected Rodgers as he threw for 248 yards and two TDs on 20-of-36 passing...At Cincinnati (Oct. 10): Started and played all 64 snaps, helping the offense produce a 300-yard passer (Rodgers, 344), a 200-yard receiver (Davante Adams, 206) and a 100-yard rusher (Aaron Jones, 103) in the same game for the first time in team history as the Packers posted a season-high 466 total yards of offense. At Chicago (Oct. 17): Started at RG and played all 59 snaps, helping clear the way for the Packers' season-high 154 rushing yards on 31 carries (5.0 avg.). Protected Rodgers as he completed 17 of 23 passes for 195 yards and two TDs (128.0 rating).

ROYCE NEWMAN'S NFL REGULAR-SEASON STATISTICS

| DATE | TEAM | GP | GS |
|--------|---------|----|----|
| 2021 | Packers | 6 | 6 |
| NFL TO | OTALS | 6 | 6 |

| DATE | OPPONENT | P/S | W/L | SCORE |
|-----------|------------|-----|-----|--------|
| 09/12 | at Saints | S | L | 3-38 |
| 09/20 | Lions | S | W | 35-17 |
| 09/26 | at 49ers | S | W | 30-28 |
| 10/03 | Steelers | S | W | 27-17 |
| 10/10 | at Bengals | S | W | 25-22+ |
| 10/17 | at Bears | S | W | 24-14 |
| 2021 TOTA | ALS | 6-6 | 5-1 | |

^{+ -} Overtime

Ht: 6-7 | Wt: 314 | Born: January 2, 1996 | NFL Games Played/Started: 22/3 | Acquired: FA-19

- First name rhymes with Josh and last name is pronounced NY-man.
- >> Appeared in all 16 regular-season games and both playoff contests last season, seeing limited action on offense and special
- Saw his first NFL action from scrimmage vs. Detroit in Week 2, taking over at LT for David Bakhtiari for the final five plays of the game with the Packers leading, 42-21.
 Was inactive for three games (Weeks 13-15) in 2019 before being placed on injured reserve (elbow) on Dec. 21. Spent the first
- 11 games of the season on Green Bay's practice squad.
- Played in 45 games with 32 starts over four seasons at Virginia Tech, lining up as a starter at left tackle for two seasons (2016-17) before moving to right tackle for his senior season in 2018. Started all 14 games at LT as a sophomore in 2016 and blocked for record-setting QB Jerod Evans, who set single-season school marks for completions (268), passing yards (3,542) and passing TDs (29).

2021 SEASON: Has appeared in all six games with three starts at LT...At New Orleans (Sept. 12): Appeared on one snap on special teams...Vs. Detroit (Sept. 20): Played five snaps on special teams (extra points)...At San Francisco (Sept. 26): Made his first career NFL start. opening at LT in place of an injured Elgton Jenkins (ankle). Played all 63 snaps, protecting 018 Aaron Rodgers as he was sacked just once on the evening and as he completed 23 of 33 passes for 261 yards and two TDs (113.3 rating)...Vs. Pittsburgh (Oct. 3): Started and played all 72 snaps, helping to clear the way for the Packers' season-high 131 rushing yards on 33 carries (4.0 avg.). Protected Rodgers as he threw for 248 yards and two TDs on 20-of-36 passing...At Cincinnati (Oct. 10): Started at LT for the third straight week, appearing on all 64 snaps. Helped the offense produce a 300-yard passer (Rodgers, 344), a 200-yard receiver (Davante Adams, 206) and a 100-yard rusher (Aaron Jones, 103) in the same game for the first time in team history as the Packers posted a season-high 466 total yards of offense...At Chicago (Oct. 17): Appeared on four plays on special teams.

| YOSI | H NIJMAN | I'S NFL R | REGUL | AR-SEASON STATISTICS |
|--------|----------|-----------|-------|----------------------|
| DATE | TEAM | GP | GS | |
| 2020 | Packers | 16 | 0 | |
| 2021 | Packers | 6 | 3 | |
| NFL TO | OTALS | 22 | 3 | |

| YOSI | H NIJMAN | 'S NFL F | POSTSE | EASON STATISTICS |
|--------|----------|----------|--------|------------------|
| DATE | TEAM | GP | GS | |
| 2020 | Packers | 2 | 0 | |
| NFL TO | DTALS | 2 | 0 | |

NFL debut: at Minnesota, 9/13/20

CAREER TRANSACTIONS
2019 - Signed by Packers as undrafted free agent, May 3...Waived by Packers, Aug. 31...Signed by Packers to practice squad, Sept. 1...Signed from practice squad to active roster, Nov. 26...Placed on injured reserve (elbow), Dec. 21. 2021 - Re-signed by Packers as exclusive-rights free agent, May 6.

2024 GVG DECILI AD SEASON (DACKEDS)

| 2021 | GAG | KEGU | LAK SEASUN | (PACK | EK3) | |
|----------|------------|------|------------|-------|------|--------|
| DATE | OPPONENT | P/S | | | W/L | SCORE |
| 09/12 | at Saints | P | | | L | 3-38 |
| 09/20 | Lions | P | | | W | 35-17 |
| 09/26 | at 49ers | S | | | W | 30-28 |
| 10/03 | Steelers | S | | | W | 27-17 |
| 10/10 | at Bengals | S | | | W | 25-22+ |
| 10/17 | at Bears | P | | | W | 24-14 |
| 2021 TOT | ALS | 6-3 | | | 5-1 | |

+ - Overtime

Ht: 6-3 | Wt: 313 | Born: July 30, 1993 | NFL Games Played/Started: 62/23 | Acquired: FA-16

- Appeared in all 16 games last season for the first time as a pro, starting a career-high 15 contests (11 at RG, four at LG).
 Helped the Packers rank tied for No. 2 in the NFL in sacks allowed (21) in 2020, the fourth fewest by Green Bay in a 16-game
- season, and was part of a line that allowed one sack or zero sacks in a league-best 13 games.

- Season, and was part of a rine that allowed one sack of zero sacks in a league-best 15 garnies.
 Played in 14 games in 2019, seeing significant time at center in relief of an injured Corey Linsley in Week 5 at Dallas (55 snaps) and in Week 17 at Detroit (68 snaps).
 Made four starts in 2018, opening two games at LG and two at RG.
 Spent the entire 2016 season on Green Bay's practice squad. Was originally signed by the Packers as an undrafted free agent on June 1, 2016, after participating in Green Bay's rookie orientation camp that May on a tryout basis.
 Appeared in 44 career games with 26 starts at Duke, closing out his career with 21 consecutive starts at LG.

2021 SEASON: Has played in all six games with two starts, opening at LG in Week 1 and at C in Week 5...At New Orleans (Sept. 12): Started at LG and played all 57 snaps. ..Vs. Detroit (Sept. 20): Was limited during the week due to a concussion sustained in Week 1, playing five snaps (extra points) on special teams...At San Francisco (Sept. 26): Appeared on six snaps on special teams...Vs. Pittsburgh (Oct. 3): Played six snaps on special teams...Nt Cincinnati (Oct. 10): Made his first career start at C and appeared on all 64 snaps. Helped the offense produce a 300-yard passer (Rodgers, 344), a 200-yard receiver (Davante Adams, 206) and a 100-yard rusher (Aaron Jones, 103) in the same game for the first time in team history as the Packers bested a season-high 146 total yards of offense...At Chicago (Oct. 17): Didn't start, but took over at C on Green Bay's first drive after Josh Myers left the game with a knee injury. Played 55 of 59 snaps, helping clear the way for the Packers' season-high 147 ushing yards on 31 carries (5.0 avg.). Protected Rodgers as he completed 17 of 23 passes for 195 yards and two TDs (128.0 rating).

| LUC | AS PATRIC | CK'S NFI | L REG |
|-------|-----------|----------|-------|
| DATE | TEAM | GP | GS |
| 2017 | Packers | 12 | 2 |
| 2018 | Packers | 14 | 4 |
| 2019 | Packers | 14 | 0 |
| 2020 | Packers | 16 | 15 |
| 2021 | Packers | 6 | 2 |
| NFL T | OTALS | 62 | 23 |

| LUC | AS PATRI | CK'S NFL | POS | TSEASON STATISTICS |
|-------|----------|----------|-----|--------------------|
| DATE | TEAM | GP | GS | |
| 2019 | Packers | 2 | 0 | |
| 2020 | Packers | 2 | 2 | |
| NFL T | OTALS | 4 | 2 | |

NFL debut: at Atlanta, 9/17/17 First NFL start: vs. Chicago, 9/28/17

CAREER TRANSACTIONS
2016 - Signed by Green Bay Packers as undrafted free agent, June 1...Waived by Packers, Sept. 3...Signed by Packers to practice squad, Sept. 4.
2017 - Re-signed by Packers, Jan. 24.
2018 - Re-signed by Packers as exclusive-rights free agent, April 17.
2019 - Re-signed by Packers as exclusive-rights free agent, March 15...Signed contract extension, Dec. 28.

2021 GXG REGULAR SEASON (PACKERS)

| DATE | OPPONENT | P/S | | | W/L | SCORE |
|---------|------------|-----|--|--|-----|--------|
| 09/12 | at Saints | S | | | L | 3-38 |
| 09/20 | Lions | P | | | W | 35-17 |
| 09/26 | at 49ers | P | | | W | 30-28 |
| 10/03 | Steelers | P | | | W | 27-17 |
| 10/10 | at Bengals | s | | | W | 25-22+ |
| 10/17 | at Bears | Р | | | w | 24-14 |
| 2021 TO | PALS | 6-2 | | | 5-1 | |

+ - Overtime

AT A GLANCE

- Appeared in 12 games for the Packers in 2020, recording two tackles (one solo) on defense and nine tackles on special teams (No. 3 on the team). Also played in both postseason contests and registered a tackle on special teams.
- (No. 3 on the team). Also played in both postseason contests and registered a tackle on special teams.

 Originally signed by Green Bay as an undrafted free agent on May 3, 2019 and spent the entire 2019 season on the Packers' practice squad
- Played in 41 games with 22 starts over four seasons at Arkansas (2014, 2016-18), seeing action at linebacker and at defensive end. Totaled 105 tackles (54 solo), 18½ tackles for a loss, 7½ sacks, 16 QB hurries, four forced fumbles, two fumble recoveries and two passes defensed.

2021 SEASON: Placed on injured reserve on Aug. 12.

RANDY RAMSEY'S NFL REGULAR-SEASON DEFENSIVE STATISTICS

| | | | | | | | 1 | ACKL | .ES | | | IN | TERC | EPT | TION | S | | | | | | | ST | | | MI | SC |
|--------|---------|----|----|----|---|---|-----|------|-----|-----|-----|----|------|-----|------|----|----|----|----|-----|----|---|----|----|----|----|----|
| YEAR | TEAM | GP | GS | TK | S | Α | TFL | YDS | SK | YDS | QBH | NO | YDS | LG | TD | PD | FF | FR | TD | YDS | TK | S | Α | FF | FR | S | Α |
| 2020 | Packers | 12 | 0 | 2 | 1 | 1 | 0 | 0 | 0.0 | 0.0 | 0 | 0 | 0 | 0 | 0 | 0 | 0 | 0 | 0 | 0 | 9 | 4 | 5 | 0 | 0 | 0 | 0 |
| NFL TO | OTALS | 12 | 0 | 2 | 1 | 1 | 0 | 0 | 0.0 | 0.0 | 0 | 0 | 0 | 0 | 0 | 0 | 0 | 0 | 0 | 0 | 9 | 4 | 5 | 0 | 0 | 0 | 0 |

RANDY RAMSEY'S NFL POSTSEASON DEFENSIVE STATISTICS

| | | | | | | - | | | | | | | | | | | | | | | | | | | | | | | |
|---|-------|---------|---|-----|-----|---|---|---|-----|------|-----|-----|-----|----|------|-----|------|----|----|----|----|-----|----|---|----|----|----|----|----|
| П | | | | | | | | | 1 | ACKL | ES | | | IN | TERC | EPT | TION | S | | | | | | | ST | | | МІ | SC |
| Υ | EAR | TEAM | 0 | P G | S T | K | S | Α | TFL | YDS | SK | YDS | QBH | NO | YDS | LG | TD | PD | FF | FR | TD | YDS | TK | S | A | FF | FR | S | Α |
| 2 | 020 | Packers | | 2 | 0 | 0 | 0 | 0 | 0 | 0 | 0.0 | 0.0 | 0 | 0 | 0 | 0 | 0 | 0 | 0 | 0 | 0 | 0 | 1 | 0 | 1 | 0 | 0 | 0 | 0 |
| N | FL T(| TALS | | 2 | 0 | 0 | 0 | 0 | 0 | 0 | 0.0 | 0.0 | 0 | 0 | 0 | 0 | 0 | 0 | 0 | 0 | 0 | 0 | 1 | 0 | 1 | 0 | 0 | 0 | 0 |

Ht: 5-11 | Wt: 186 | Born: December 28, 1993 | NFL Games Played/Started: 31/5 | Acquired: FA-18

- » In 2020, matched his career high with 13 games played, starting one, and posted 24 tackles (18 solo), two quarterback hits, one pass defensed and four special teams tackles. Also saw action on defense and special teams in both postseason contests.
- Set career highs in 2019 in games played (13), starts (four), total tackles (30), solo tackles (23) and passes defensed (one).
- Set career riights in 2019 in garlies played (13), starts (burly, total tackles (30), solo tackles (23) and passes derensed (bile). Also led the team with a career-best eight tackles on special teams.
 After being released by the Kansas City Chiefs following the 2018 training camp, spent Weeks 2-9 on the Packers' practice squad before being elevated to Green Bay's active roster, where he would go on to play in five games before being placed on injured reserve (shoulder) on Dec. 22, 2018.
 Spent his entire rookie season (knee) and the first eight games of his second season (ankle) on injured reserve. After being released by the San Francisco 49ers on Oct. 31, 2017, was signed to the Kansas City Chiefs' practice squad on Nov. 9, 2017, where he would finish the season.
- Was selected by the San Francisco 49ers in the third round of the 2016 NFL Draft with the No. 68 overall pick.

2021 SEASON: Placed on injured reserve on Aug. 24.

| WILL | . REDMO | ND'S NFL R | EGU | LA | R- | SEA | SON | I D | EFE | NSI | /E : | STA | TI | STI | cs | | | | | | | | | | | |
|--------|---------|------------|------|----|----|-----|------|-----|-----|-----|------|------|-----|------|----|----|----|----|-----|----|----|----|----|----|----|----|
| | | | | | | T/ | CKLE | S | | | IN | TERC | EPT | TION | S | | | | | | | ST | | | MI | SC |
| YEAR | TEAM | GP (| S TK | S | Α | TFL | YDS | SK | YDS | QBH | NO | YDS | LG | TD | PD | FF | FR | TD | YDS | ΤK | S | Α | FF | FR | S | Α |
| 2018 | Packers | 5 | 0 0 | 0 | 0 | 0 | 0 | 0.0 | 0.0 | 0 | 0 | 0 | 0 | 0 | 0 | 0 | 0 | 0 | 0 | 1 | 1 | 0 | 0 | 0 | 0 | 0 |
| 2019 | Packers | 13 | 4 30 | 23 | 7 | 1 | 2 | 0.0 | 0.0 | 0 | 0 | 0 | 0 | 0 | 1 | 0 | 0 | 0 | 0 | 8 | 6 | 2 | 0 | 0 | 0 | 0 |
| 2020 | Packers | 13 | 1 24 | 18 | 6 | 0 | 0 | 0.0 | 0.0 | 2 | 0 | 0 | 0 | 0 | 1 | 0 | 0 | 0 | 0 | 4 | 3 | 1 | 0 | 0 | 0 | 0 |
| NFL TO | OTALS | 31 | 5 54 | 41 | 13 | 1 | 2 | 0.0 | 0.0 | 2 | 0 | 0 | 0 | 0 | 2 | 0 | 0 | 0 | 0 | 13 | 10 | 3 | 0 | 0 | 0 | 0 |

| WILL | . REDMO | ND'S NFL | POS | T | SE | A | 102 | I DE | FE | NSI\ | /ES | TA' | TIST | IC | S | | | | | | | | | | | | |
|-------|---------|----------|-----|----|----|---|-----|------|-----|------|-----|-----|------|-----|------|----|----|----|----|-----|----|---|----|----|----|----|----|
| | | | | | | | Ţ | ACKL | ES. | | | IN | TERC | EPT | TION | IS | | | | | | | ST | | | MI | SC |
| YEAR | TEAM | GP | GS | TK | S | Α | TFL | YDS | SK | YDS | QBH | NO | YDS | LG | TD | PD | FF | FR | TD | YDS | TK | S | Α | FF | FR | S | Α |
| 2019 | Packers | 2 | 0 | 1 | 1 | 0 | 0 | 0 | 0.0 | 0.0 | 0 | 0 | 0 | 0 | 0 | 0 | 0 | 0 | 0 | 0 | 1 | 1 | 0 | 0 | 0 | 0 | 0 |
| 2020 | Packers | 2 | 0 | 0 | 0 | 0 | 0 | 0 | 0.0 | 0.0 | 0 | 0 | 0 | 0 | 0 | 0 | 0 | 0 | 0 | 0 | 0 | 0 | 0 | 0 | 0 | 0 | 0 |
| NFL T | OTALS | 4 | 0 | 1 | 1 | 0 | 0 | 0 | 0.0 | 0.0 | 0 | 0 | 0 | 0 | 0 | 0 | 0 | 0 | 0 | 0 | 1 | 1 | 0 | 0 | 0 | 0 | 0 |

SINGLE-GAME HIGHS: DEFENSIVE

Total Tackles 8 vs. Oakland Raiders, Oct 20, 2019 8 vs. Philadelphia Eagles, Sep 26, 2019 Passes Defensed 1 vs. Detroit Lions, Sep 20, 2020

1 vs. Detroit Lions, Oct 14, 2019

Tackles For Loss Special Teams Tackles 1 at Dallas Cowboys, Oct 06, 2019 3 at Los Angeles Chargers, Nov 03, 2019

3 at Dallas Cowboys, Oct 06, 2019

NFL debut: at Seattle, 11/15/18 First NFL start: vs. Philadelphia, 9/26/19

CAREER TRANSACTIONS
2016 - Selected by San Francisco 49ers in the third round of '16 NFL Draft (68th overall), April 29...Signed first contract, June 24...Placed on injured reserve (knee), Sept. 5.

2017 - Placed on injured reserve (ankle), Sept. 3...Released by 49ers, Oct. 31...Signed by Kansas City Chiefs to practice squad, Nov.

2018 - Released by Chiefs, Sept. 1...Signed by Green Bay Packers to practice squad, Sept. 11...Signed from practice squad to active roster, Nov. 6...Placed on injured reserve (shoulder), Dec. 22. 2020 - Re-signed by Packers as unrestricted free agent, March 27. 2021 - Re-signed by Packers as unrestricted free agent, April 2.

- Made his Packers debut in Week 1 against the New Orleans Saints.
- >> Had logged one game in his career prior to this season when a member of Baltimore, seeing 15 defensive snaps at Pit.
- Was one of the featured players on the Netflix docu-series "Last Chance U," which was filmed at East Mississippi Community College in Scooba, MS.

2021 SEASON: Has appeared in four games, seeing time on defense and special teams...Placed on injured reserve on Oct. 7... At New Orleans (Sept. 12): Made his Packers debut, playing 11 defensive snaps... Vs. Detroit (Sept. 20): Played on 11 defensive snaps and 19 special teams snaps... At San Francisco (Sept. 26): Played on 13 defensive snaps... Vs. Pittsburgh (Oct. 3): Played on 19 defensive snaps and logged one solo tackle.

| CHA | UNCEY I | RIVERS' N | IFL R | E | JU | L/ | AR- | SEA | SO | N DE | FEN | ISI | VE S | ST# | ΙTΙ | STI | CS | • | | | | | | | | | |
|-------|---------|-----------|-------|----|----|----|-----|------|-----|------|-----|-----|------|-----|------|-----|----|----|----|-----|----|---|----|----|----|-----|----|
| | | | | | | | L | ACKL | ES. | | | IN | TERC | EPT | TION | IS | | | | | | | ST | | | MIS | SC |
| YEAR | TEAM | GP | GS | TK | S | A | TFL | YDS | SK | YDS | QBH | NO | YDS | LG | TD | PD | FF | FR | TD | YDS | TK | S | Α | FF | FR | S | Α |
| 2020 | Ravens | 1 | 0 | 0 | 0 | 0 | 0 | 0 | 0.0 | 0.0 | 0 | 0 | 0 | 0 | 0 | 0 | 0 | 0 | 0 | 0 | 0 | 0 | 0 | 0 | 0 | 0 | 0 |
| 2021 | Packers | 4 | 0 | 2 | 2 | 0 | 0 | 0 | 0.0 | 0.0 | 0 | 0 | 0 | 0 | 0 | 0 | 0 | 0 | 0 | 0 | 0 | 0 | 0 | 0 | 0 | 0 | 0 |
| NFL T | OTALS | 5 | 0 | 2 | 2 | 0 | 0 | 0 | 0.0 | 0.0 | 0 | 0 | 0 | 0 | 0 | 0 | 0 | 0 | 0 | 0 | 0 | 0 | 0 | 0 | 0 | 0 | 0 |

NFL debut: at Pittsburgh, 12/2/2020.

CAREER TRANSACTIONS

- Signed with the Ravens as an undrafted rookie free agent on 5/4/20.
- Waived by Baltimore on 9/5/20.
- Signed to the Ravens' practice squad on 9/6/20.
- Was activated from the practice squad (COVID replacement elevation) on 12/2/20 at Pit.
 Signed a Reserve/Future contract with Baltimore on 1/18/21.
- Claimed off waivers by Green Bay on 8/6/21.
 Placed on injured reserve on 10/7/21.

2024 GVG DEGILI AD SEASON (DACKEDS)

| 202 : | ONO ILLO | | | | | | | | | | |
|--------|------------|-----|------|-----|------|------|-----|-----|----|----|----|
| DATE | OPPONENT | P/S | TK S | S A | SK | YDS | INT | PD | FF | FR | TD |
| 09/12 | at Saints | Р | 0 (| 0 0 | 0.0 | 0.0 | 0 | 0 | 0 | 0 | 0 |
| 09/20 | Lions | | | | NO | T ON | R0 | STE | R | | |
| 09/26 | at 49ers | P | 1 ' | 10 | 0.0 | 0.0 | 0 | 0 | 0 | 0 | 0 |
| 10/03 | Steelers | Р | 1 : | 10 | 0.0 | 0.0 | 0 | 0 | 0 | 0 | 0 |
| 10/10 | at Bengals | | | | INJU | JREC | RE | SER | VE | | |
| 10/17 | at Bears | | | | INJU | JREC | RE | SER | VE | | |
| 2021 T | OTALS | 3-0 | 2 : | 2 0 | 0.0 | 0.0 | 0 | 0 | 0 | 0 | 0 |

Ht: 6-2 | Wt: 225 | Born: December 2, 1983 | NFL Games Played/Started: 203/196 | Acquired: D1-05

Ranks No. 3 in NFL history (min. 1,500 attempts) in career passer rating (103.9), No. 2 in TD/INT ratio (4.61, 424/92) and No.

Hainks No. 3 in Nr.L instory (min. 1,300 attempts) in career passer rating (103.9), No. 2 in 10/liN1 ratio (4.01, 424/92) and No. 1 in interception percentage (1.36).

Has been named the NFL's Most Valuable Player by *The Associated Press* three times in his career (2011, 2014, 2020), one of only four players (since 1961) to win the league MVP three-plus times (Peyton Manning, Tom Brady, Brett Favre). Has posted the top two single-season passer-rating marks in league history (122.5 in 2011, 121.5 in 2020).

Was named to the 2010s All-Decade Team by the Pro Football Hall of Fame, one of two QBs (Brady) selected to the team by the HOF's 48-member selection committee.

the HDF's 48-member selection committee.

Has been selected to the Pro Bowl in nine of the last 12 seasons (2009, 2011-12, 2014-16, 2018-20), with his nine career selections tied for No. 1 in team history with T Forrest Gregg and Favre.

Is the only player in league history to register 500-plus passing attempts and single-digit INTs in three straight seasons, having done it twice in his career (2014-16, 2018-20).

Among QBs with 30-plus passing TDs in a season, holds three of the top four single-season marks in NFL history for TD/INT ratio, including a league-record 9.60 mark (48/5) in 2020.

Has the only three seasons in NFL history with 40-plus TD passes and seven or fewer INTs (45/6 in 2011, 40/7 in 2016 and

48/5 in 2020).

Set an NFL single-season record in 2018 with his interception percentage of 0.34 (two INTs on 597 attempts), besting the previous mark held by Chiefs QB Damon Huard (0.41 in 2006). Also set a league record in 2018 for consecutive passing attempts without an INT (402).

alterings without an Int (402). In 196 career regular-season starts (since 2008), has posted 66 games with 300-plus passing yards (No. 5 in the NFL over that span), 123 without an interception (No. 1, min. 15 attempts) and 108 with a 100-plus passer rating (No. 2). In the franchise record books, holds eight of the top niewe single-season marks for passer rating (2009-14, 2016, 2020), five of the top seven for passing TDs (2011-12, 2014, 2016, 2020), seven of the top selven for passing TDs (2011-14, 2016, 2020), seven of the top seven for passing yards (2009, 2011, 2014, 2016, 2018).

2021 SEASON: Has started all six games and has completed 124 of 186 passes (66.7 pct.) for 1,436 yards and 12 TDs with three INTs for a 104.6 rating...Is tied for No. 9 in the NFL in TD passes and ranks No. 9 in passer rating...At New Orleans (Sept. 12): Became the first player in franchise history to play in at least one regular-season game in 17 different seasons. Completed 15 of 28 passes (35.6 pct.) for 133 yards with two INTs (36.8 rating)...Vs. Derbit (Sept. 20): Threw for 255 yards and four TDs on 22-of-27 passing (81.5 pct.) with no INTs for a 145.6 rating. Found WR Davante Adams on a 50-yard completion early in the third quarter, moving past John Elway (51,475 yards) for No. 10 on the NFL's all-time passing-yardage list. It marked the seventh time in his career that he threw four-plus TD passes and completed 80-plus percent of his passes, good for No. 3 in league history behind only Peyton Manning and Drew Brees (eight games each). It marked his 25th career game with four-plus TD passes and zero INTs, one shy of the NFL all-time mark held by QBs Tom Brady and Brees (26 each)...At San Francisco (Sept. 26): Connected on 23 of 33 passes (69.7 pct.) for 261 yards and two TDs with no INTs for a 113.3 rating. Found Adams for a 1-yard TD pass in the first quarter and then connected with WR Marquez Valdes-Scantling for a 12-yard score early in the fourth quarter to put the Packers up, 24-14. After the 49ers took a 28-27 lead with 37 seconds remaining and Green Bay holding no timeouts, led the offense down the field for a six-play, 42-yard drive that was capped off by K Mason Crosby's game-winning 51-yard FG. On first down, found Adams deep down the middle over the outstretched arm of LB Fred Warner for a 25-yard gain to midfield. After spiking the ball to stop the clock and an incompletion, connected with Adams again, this time for 17 yards to the San Francisco 33 to set up the game-winning kick...Vs.
Pittsburgh (0et. 3): Threw for 248 yards and two TDs with no INTs on 20-of-36 passing (55.6 pct.) for a 95.6 r Cobb late in the third quarter, was the 420th 1D pass of his career as he moved into a tie for No. 6 all-time with UB Dan Marino... At Cinicinati (Det. 10): Threw for a season-high 344 yards and two TDs with noe INT on 27-of-39 passing (69.2 pct.). His 5-yard TD pass to Adams late in the first half was the 422nd TD pass of his career as he moved past QB Philip Rivers (421) for No. 5 in NFL history. Posted a season-high eight completions of 16-plus yards. With just over two minutes remaining in overtime, found Cobb over the middle for a 15-yard gain on third-and-16, setting up Crosby's game-winning 49-yard FG... At Chicago (Oct. 17): Connected on 17 of 23 passes (73.9 pct.) for 195 yards and two TDs with no INTs (128.0 rating), his eighth consecutive divisional game with multiple TD passes and no INTs as he tied his own NFL mark set in 2014-15. Brought his career passing-TD total at Soldier Field to 25, tying Brett Favre for the most at the stadium in franchise history. Sealed the 24-14 win with a 4-yard TD run with 4:30 remaining in the game, his 13th career game with multiple TD passes, a TD run and no INTs, the most in NFL history.

| REGU | LAR-SEAS(| ON CO | OMPARIS | SON: I | PASSING | i - WASI | IINGTO | N FOC | TBALL | . TEAN | VI. |
|------|-----------|-------|---------|--------|---------|----------|--------|-------|-------|--------|-----|
| DATE | OPP | 1A//I | GP/GS | C | ATT | YDS. | AVG. | TD | I G | INT | S |

| DATE | OPP | W/L | GP/GS | C | ATT | YDS. | AVG. | TD | LG | INT | SK | SKYD | RTG |
|----------|------------|-----|-------|-----|-----|-------|------|----|----|-----|----|------|-------|
| 10/10/10 | GB @ WAS | L | S | 27 | 46 | 293 | 6.4 | 1 | 35 | 1 | 4 | 23 | 75.7 |
| 9/15/13 | GB vs. WAS | W | S | 34 | 42 | 480 | 11.4 | 4 | 57 | 0 | 4 | 39 | 146.0 |
| 11/20/16 | GB @ WAS | L | S | 26 | 41 | 351 | 8.6 | 3 | 47 | 0 | 2 | 20 | 115.0 |
| 9/23/18 | GB @ WAS | L | S | 27 | 44 | 265 | 6.0 | 2 | 64 | 0 | 4 | 25 | 93.5 |
| 12/8/19 | GB vs. WAS | W | S | 18 | 28 | 195 | 7.0 | 1 | 25 | 0 | 4 | 28 | 96.6 |
| TOTALS | | 2/3 | 5/5 | 132 | 201 | 1,584 | 7.9 | 11 | 64 | 1 | 18 | 135 | |

POSTSEASON COMPARISON: PASSING - WASHINGTON FOOTBALL TEAM

| DATE | OPP | W/L | GP/GS | C | ATT | YDS. | AVG. | TD | LG | INT | SK | SKYD | RTG |
|---------|----------|-----|-------|----|-----|------|------|----|----|-----|----|------|------|
| 1/10/16 | GB @ WAS | W | S | 21 | 36 | 210 | 5.8 | 2 | 34 | 0 | 1 | 5 | 93.5 |
| TOTALS | | 1/0 | 1/1 | 21 | 36 | 210 | 5.8 | 2 | 34 | 0 | 1 | 5 | |

AARON RODGERS' NFL REGULAR-SEASON PASSING/RUSHING STATISTICS ATT. CMP. PCT. YDS AVG. TD INT. DATE TEAM GP GS LG SK LST RATE NO. YDS. AVG. LG TD 2005 Packers 3 0 16 9 56.3 65 4.1 0 1 16 3 28 39.8 2 7 3.5 8 0 2006 Packers 2 0 15 6 40.0 46 3.1 0 0 16 3 18 48.2 2 5.5 6 0 2007 Packers 2 0 28 20 71.4 218 7.8 1 0 43 3 24 106.0 7 29 4.1 13 2008 Packers 16 16 536 341 63.6 4.038 7.5 28 13 71t 34 231 93.8 56 207 3.7 21 2009 Packers 16 16 541 350 64.7 4.434 8.2 30 7 83t 50 306 103.2 58 316 5.4 35 5 2010 3.922 8.3 28 11 86t 31 Packers 15 15 475 312 65.7 193 101.2 64 356 5.6 27 4 2011 15 502 343 68.3 4.643 9.2 45 6 93t 36 219 122.5 60 257 Packers 15 43 25 3 2012 Packers 16 16 552 371 67.2 4,295 7.8 39 8 73 51 293 108.0 54 259 4 8 27t 2 9 2013 Packers 9 290 193 66.6 2.536 8.7 17 6 83t 21 117 104.9 30 120 4.0 18 0 2014 Packers 16 16 520 341 65.6 4,381 8.4 38 5 80t 28 174 112.2 43 269 6.3 19 2 2015 Packers 16 16 347 60.7 3,821 6.7 31 8 65t 46 314 92.7 344 5.9 18 572 58 2016 Packers 16 16 610 401 65.7 4.428 7.3 40 7 66t 35 246 104.2 67 369 5.5 23 7 2017 Packers 7 238 154 64.7 1.675 7.0 16 6 72 22 168 97.2 24 126 5.3 18 0 16 2018 Packers 16 597 372 62.3 4.442 7.4 25 2 75t 49 353 97.6 43 269 6.3 23 2 2010 16 16 569 353 62.0 4,002 7.0 26 4 74t 36 95.4 46 183 4.0 17 Packers 284 1 2020 Packers 16 16 372 70.7 4,299 8.2 48 5 78t 20 182 121.5 526 38 149 3.9 14 3 6 6 7.7 12 2021 Packers 186 124 66.7 1,436 3 59 13 96 104.6 14 27 1.9 16 2 TOTALS 203 196 6,773 4,409 65.1 52,681 7.8 424 92 93t 481 3,246 103.9 666 3,298 5.0 35 33

| AAR | ON RODG | ERS' NFL | PO | STSE | ASOI | N PA | SSINC | /RUS | НІ | NG S | TA | TIS | TICS | 5 | | | | | |
|-------|---------|----------|----|------|------|------|-------|-------|----|------|-----|-----|------|-------|-----|------|-------|----|----|
| | | | | | | | | PASSI | NG | | | | | | | RUS | SHING | | |
| DATE | TEAM | GP | GS | ATT. | CMP. | PCT. | YDS | AVG. | TD | INT. | LG | SK | LST | RATE | NO. | YDS. | AVG. | LG | TD |
| 2007 | Packers | 1 | 0 | 0 | 0 | 0.0 | 0 | 0.0 | 0 | 0 | 0 | 0 | 0 | 0.0 | 0 | 0 | 0.0 | 0 | 0 |
| 2009 | Packers | 1 | 1 | 42 | 28 | 66.7 | 423 | 10.1 | 4 | 1 | 44 | 5 | 19 | 121.4 | 3 | 13 | 4.3 | 13 | 1 |
| 2010 | Packers | 4 | 4 | 132 | 90 | 68.2 | 1,094 | 8.3 | 9 | 2 | 38 | 8 | 53 | 109.8 | 14 | 54 | 3.9 | 25 | 2 |
| 2011 | Packers | 1 | 1 | 46 | 26 | 56.5 | 264 | 5.7 | 2 | 1 | 21 | 4 | 23 | 78.5 | 7 | 66 | 9.4 | 16 | 0 |
| 2012 | Packers | 2 | 2 | 72 | 49 | 68.1 | 531 | 7.4 | 3 | 1 | 44 | 4 | 33 | 97.6 | 5 | 40 | 8.0 | 17 | 0 |
| 2013 | Packers | 1 | 1 | 26 | 17 | 65.4 | 177 | 6.8 | 1 | 0 | 26 | 4 | 20 | 97.8 | 2 | 11 | 5.5 | 9 | 0 |
| 2014 | Packers | 2 | 2 | 69 | 43 | 62.3 | 494 | 7.2 | 4 | 2 | 46t | 3 | 26 | 91.1 | 4 | 8 | 2.0 | 12 | 0 |
| 2015 | Packers | 2 | 2 | 80 | 45 | 56.3 | 471 | 5.9 | 4 | 1 | 60 | 2 | 15 | 84.9 | 3 | 20 | 6.7 | 19 | 0 |
| 2016 | Packers | 3 | 3 | 128 | 80 | 62.5 | 1,004 | 7.8 | 9 | 2 | 42t | 10 | 79 | 103.8 | 8 | 62 | 7.8 | 28 | 0 |
| 2019 | Packers | 2 | 2 | 66 | 47 | 71.2 | 569 | 8.6 | 4 | 2 | 65 | 5 | 38 | 104.9 | 6 | 14 | 2.3 | 14 | 0 |
| 2020 | Packers | 2 | 2 | 84 | 56 | 66.7 | 642 | 7.6 | 5 | 1 | 58t | 5 | 32 | 104.4 | 4 | -3 | -0.8 | 1t | 1 |
| TOTAL | .S | 21 | 20 | 745 | 481 | 64.6 | 5,669 | 7.6 | 45 | 13 | 65 | 50 | 338 | 100.5 | 56 | 285 | 5.1 | 28 | 4 |

SINGLE-GAME HIGHS: QUARTERBACK

| Pass Attempts | 61 vs. Detroit Lions, Nov 15, 2015 | Passer Rating | 158.3 vs. Oakland Raiders, Oct 20, 2019 |
|-----------------------|--|-----------------|---|
| | 56 vs. Chicago Bears, Oct 20, 2016 | | 155.4 at Cleveland Browns, Oct 25, 2009 |
| Pass Completions | 39 vs. Chicago Bears, Oct 20, 2016 | Rush Attempts | 12 at Atlanta Falcons, Nov 28, 2010 |
| | 37 at New York Jets, Dec 23, 2018 | | 10 at Detroit Lions, Jan 01, 2017 |
| Yards Passing | 480 vs. Washington Football Team, Sep 15, 2013 | Rushing Yards | 60 at Atlanta Falcons, Oct 30, 2016 |
| | 442 at New York Jets, Dec 23, 2018 | | 57 at Indianapolis Colts, Oct 07, 2012 |
| | 1 more at 442. | Longest Runs | 35 vs. Minnesota Vikings, Nov 01, 2009 |
| TD Passes | 6 vs. Chicago Bears, Nov 09, 2014 | | 27t vs. Detroit Lions, Dec 09, 2012 |
| | 6 at Houston Texans, Oct 14, 2012 | | 1 more at 27. |
| Long Passes | 93t vs. St. Louis Rams, Oct 16, 2011 | Rushing TDs | 2 at New York Jets, Dec 23, 2018 |
| | 86t vs. Miami Dolphins, Oct 17, 2010 | | 2 vs. Denver Broncos, Oct 02, 2011 |
| Completion Percentage | 86.4 vs. Carolina Panthers, Oct 19, 2014 | Rushing Average | 6.5 at San Diego Chargers, Nov 06, 2011 |
| | 84.0 vs. Tennessee Titans, Dec 27, 2020 | | 4.9 vs. St. Louis Rams, Oct 11, 2015 |
| | | | 1 more at 4.9. |

300-YARD PASSING GAMES (66): REGULAR-SEASON

| 300-YA | RD PASSING (| GAMES (66): REGU | JLAR-SEASON | | | |
|----------|-------------------|------------------|-------------|------|-----|----|
| DATE | TEAM | NO. | YDS. | AVG. | LG | TD |
| 09/14/08 | at Lions | 24 | 328 | 13.7 | 62 | 3 |
| 10/05/08 | FALCONS | 25 | 313 | 12.5 | 44t | 3 |
| 11/02/08 | at Titans | 22 | 314 | 14.3 | 52 | 1 |
| 12/28/08 | LIONS | 21 | 308 | 14.7 | 71t | 3 |
| 10/05/09 | at Vikings | 26 | 384 | 14.8 | 62t | 2 |
| 10/18/09 | LIONS | 29 | 358 | 12.3 | 47t | 2 |
| 11/22/09 | 49ERS | 32 | 344 | 10.8 | 64t | 2 |
| 11/26/09 | at Lions | 28 | 348 | 12.4 | 68 | 3 |
| 12/20/09 | at Steelers | 26 | 383 | 14.7 | 83t | 3 |
| 09/27/10 | at Bears | 34 | 316 | 9.3 | 28 | 1 |
| 10/17/10 | DOLPHINS | 18 | 313 | 17.4 | 86t | 1 |
| 11/21/10 | at Vikings | 22 | 301 | 13.7 | 47 | 4 |
| 11/28/10 | at Falcons | 26 | 344 | 13.2 | 35 | 1 |
| 12/26/10 | GIANTS | 25 | 404 | 16.2 | 80t | 4 |
| 09/08/11 | SAINTS | 27 | 312 | 11.6 | 36 | 3 |
| 09/18/11 | at Panthers | 19 | 308 | 16.2 | 84t | 2 |
| 10/02/11 | BRONCOS | 29 | 408 | 14.1 | 61 | 4 |
| 10/09/11 | at Falcons | 26 | 396 | 15.2 | 70t | 2 |
| 10/16/11 | RAMS | 18 | 316 | 17.6 | 93t | 3 |
| 10/10/11 | at Vikings | 24 | 335 | 14.0 | 79t | 3 |
| 11/24/11 | at Lions | 22 | 307 | 14.0 | 65t | 2 |
| 12/04/11 | at Giants | 28 | 369 | 13.2 | 33 | 4 |
| | 49ERS | | | | | |
| 09/09/12 | | 30 | 303 | 10.1 | 49 | 2 |
| 09/30/12 | SAINTS | 31 | 319 | 10.3 | 20 | |
| 10/14/12 | at Texans | 24 | 338 | 14.1 | 48t | 6 |
| 10/21/12 | at Rams TITANS | 30 | 342 | 11.4 | 52 | 3 |
| 12/23/12 | | 27 | 342 | 12.7 | 34 | 3 |
| 12/30/12 | at Vikings | 28 | 365 | 13.0 | 73 | 4 |
| 09/08/13 | at 49ers | 21 | 333 | 15.9 | 38 | 3 |
| 09/15/13 | WASHINGTON | 34 | 480 | 14.1 | 57 | 4 |
| 10/13/13 | at Ravens | 17 | 315 | 18.5 | 64t | 1 |
| 12/29/13 | at Bears | 25 | 318 | 12.7 | 48t | 2 |
| 09/14/14 | JETS | 25 | 346 | 13.8 | 80t | 3 |
| 09/28/14 | at Bears | 22 | 302 | 13.7 | 46 | 4 |
| 10/26/14 | at Saints | 28 | 418 | 14.9 | 70t | 1 |
| 11/09/14 | BEARS | 18 | 315 | 17.5 | 73t | 6 |
| 11/16/14 | EAGLES | 22 | 341 | 15.5 | 64 | 3 |
| 11/30/14 | PATRIOTS | 24 | 368 | 15.3 | 45t | 2 |
| 12/08/14 | FALCONS | 24 | 327 | 13.6 | 60t | 3 |
| 12/21/14 | at Buccaneers | 31 | 318 | 10.3 | 30 | 1 |
| 09/28/15 | CHIEFS | 24 | 333 | 13.9 | 52 | 5 |
| 11/08/15 | at Panthers | 25 | 369 | 14.8 | 53t | 4 |
| 11/15/15 | LIONS | 35 | 333 | 9.5 | 32 | 2 |
| 10/20/16 | BEARS | 39 | 326 | 8.4 | 25 | 3 |
| 11/13/16 | at Titans | 31 | 371 | 12.0 | 46 | 2 |
| 11/20/16 | at Washington | 26 | 351 | 13.5 | 47 | 3 |
| 11/28/16 | at Eagles | 30 | 313 | 10.4 | 50 | 2 |
| 12/24/16 | VIKINGS | 28 | 347 | 12.4 | 48 | 4 |
| 01/01/17 | at Lions | 27 | 300 | 11.1 | 39 | 4 |
| 09/10/17 | SEAHAWKS | 28 | 311 | 11.1 | 32t | 1 |
| 09/17/17 | at Falcons | 33 | 343 | 10.4 | 33t | 2 |
| 09/24/17 | BENGALS | 28 | 313 | 11.2 | 72 | 3 |
| 10/07/18 | at Lions | 32 | 442 | 13.8 | 54 | 3 |
| 10/15/18 | 49ERS | 25 | 425 | 17.0 | 60 | 2 |
| | | | | | | |

| 11/15/18 | at Seahawks | 21 | 332 | 15.8 | 57 | 2 |
|---|---|---|---|--|--|-----------------------|
| 12/23/18 | at Jets | 37 | 442 | 11.9 | 49t | 2 |
| 09/26/19 | EAGLES | 34 | 422 | 12.4 | 58 | 2 |
| 10/20/19 | RAIDERS | 25 | 429 | 17.2 | 74t | 5 |
| 10/27/19 | at Chiefs | 23 | 305 | 13.3 | 67t | 3 |
| 12/29/19 | at Lions | 27 | 323 | 12.0 | 33 | 2 |
| 09/13/20 | at Vikings | 32 | 364 | 11.4 | 45t | 4 |
| 10/05/20 | FALCONS | 27 | 327 | 12.1 | 29 | 4 |
| 11/05/20 | at 49ers | 25 | 305 | 12.2 | 52t | 4 |
| 11/15/20 | JAGUARS | 24 | 325 | 13.5 | 78t | 2 |
| 11/22/20 | at Colts | 27 | 311 | 11.5 | 47 | 3 |
| 11/LL/LO | | | | | | |
| 10/10/21 | at Bengals | 27 | 344 | 12.7 | 59 | 2 |
| 10/10/21 | at Bengals | | 344 | | | 2 |
| 10/10/21 | at Bengals | 27 | 344 | | | 2 TD |
| 10/10/21 300-YA | at Bengals RD PASSING GAN | 27 MES (8): POSTSEA: | 344 SON | 12.7 | 59 | |
| 10/10/21 300-YAI DATE | at Bengals RD PASSING GAN TEAM | 27 Mes (8): Postsea No. | 344 SON YDS. | 12.7 AVG. | 59 LG | TD |
| 10/10/21 300-YAI DATE 01/10/10 | at Bengals RD PASSING GAN TEAM at Cardinals | 27 MES (8): POSTSEA: NO. 28 | 344 SON YDS. 423 | 12.7 AVG. 15.1 | 59 LG 44 | TD 4 |
| 10/10/21 300-YAI DATE 01/10/10 01/15/11 | at Bengals RD PASSING GAN TEAM at Cardinals at Falcons | 27 MES (8): POSTSEA: NO. 28 31 | 344 SON YDS. 423 366 | 12.7 AVG . 15.1 11.8 | 59 LG 44 34 | TD 4 3 |
| 10/10/21 300-YAI DATE 01/10/10 01/15/11 02/06/11 | at Bengals RD PASSING GAN TEAM at Cardinals at Falcons STEELERS | 27 MES (8): POSTSEA: NO. 28 31 24 | 344 SON YDS. 423 366 304 | 12.7 AVG . 15.1 11.8 12.7 | 59 LG 44 34 38 | TD 4 3 3 |
| 10/10/21 300-YAI DATE 01/10/10 01/15/11 02/06/11 01/11/15 | at Bengals RD PASSING GAN TEAM at Cardinals at Falcons STEELERS COWBOYS | 27 MES (8): POSTSEA: NO. 28 31 24 24 | 344 SON YDS. 423 366 304 316 | 12.7 AVG. 15.1 11.8 12.7 13.2 | 59 LG 44 34 38 46t | TD 4 3 3 3 3 |
| 10/10/21 300-YAI DATE 01/10/10 01/15/11 02/06/11 01/11/15 01/08/17 | at Bengals RD PASSING GAN TEAM at Cardinals at Falcons STEELERS COWBOYS GIANTS | 27 MES (8): POSTSEA: NO. 28 31 24 24 25 | 344 SON YDS. 423 366 304 316 362 | 12.7 AVG. 15.1 11.8 12.7 13.2 14.5 | 59 LG 44 34 38 46t 42t | 4 3 3 3 4 |

NFL debut: vs. New Orleans, 10/9/05 First NFL start: vs. Minnesota, 9/8/08 First passing TD: at Dallas, 11/29/07 (11 yds., G.Jennings) First rushing TD: vs. Minnesota, 9/8/08 (1 yd.) First INT: at Baltimore, 12/19/05 (C.Williams)

CAREER TRANSACTIONS
2005 - Selected by Green Bay Packers in the first round (24th overall) of '05 NFL Draft, April 23...Signed first contract, Aug. 1. 2006 - Placed on injured reserve (foot), Nov. 21. 2008 - Signed contract extension, Oct. 31. 2013 - Signed contract extension, April 26. 2017 - Placed on injured reserve (collarbone), Oct. 20...Activated from injured reserve/designated for return, Dec. 16...Placed on injured reserve (collarbone), Dec. 19. 2018 - Signed contract extension, Aug. 29.

2021 GXG REGULAR SEASON (PACKERS)

| 202 1 | OVO ICEOC | LAIL OF | | 4 (1. 1 | OLIT | •, | | | | | | | | | | | |
|--------|------------|---------|-----|---------|-------|------|-----|-------|----|-----|----|-------|-------|-----|-------|----|----|
| | | | | | | | P# | SSING | | | | | | | RUSHI | NG | |
| DATE | OPPONENT | P/S | ATT | CMP | YDS | PCT | Y/A | Y/C | TD | INT | LG | SK/YD | RATE | ATT | YDS | LG | TD |
| 09/12 | at Saints | S | 28 | 15 | 133 | 53.6 | 4.8 | 8.9 | 0 | 2 | 31 | 1/11 | 36.8 | 0 | 0 | 0 | 0 |
| 09/20 | Lions | S | 27 | 22 | 255 | 81.5 | 9.4 | 11.6 | 4 | 0 | 50 | 3/28 | 145.6 | 4 | 6 | 5 | 0 |
| 09/26 | at 49ers | S | 33 | 23 | 261 | 69.7 | 7.9 | 11.3 | 2 | 0 | 47 | 1/8 | 113.3 | 0 | 0 | 0 | 0 |
| 10/03 | Steelers | S | 36 | 20 | 248 | 55.6 | 6.9 | 12.4 | 2 | 0 | 28 | 3/12 | 95.6 | 3 | 2 | 4t | 1 |
| 10/10 | at Bengals | S | 39 | 27 | 344 | 69.2 | 8.8 | 12.7 | 2 | 1 | 59 | 2/11 | 102.9 | 0 | 0 | 0 | 0 |
| 10/17 | at Bears | S | 23 | 17 | 195 | 73.9 | 8.5 | 11.5 | 2 | 0 | 41 | 3/26 | 128.0 | 7 | 19 | 16 | 1 |
| 2021 1 | OTALS | 6-6 | 186 | 124 | 1,436 | 66.7 | 7.7 | 11.6 | 12 | 3 | 59 | 13/96 | 104.6 | 14 | 27 | 16 | 2 |

68

Ht: 5-9 | Wt: 212 | Born: September 23, 1999 | NFL Games Played/Started: 6/0 | Acquired: D3-21

AT A GLANCE

- Finished his career at Clemson ranked No. 6 in school history in receptions (181) and No. 12 in receiving yards (2,144).
- >> Was one of only five players at Clemson from 2000-20 to record a rushing touchdown, a receiving TD and a TD on a punt
- Earned first-team All-Atlantic Coast Conference honors as a senior in 2020 after recording career highs in receptions (77), receiving yards (1,020) and receiving TDs (seven).

- During the 2020 season, became the first player in school history to register six-plus receptions in seven straight games.
 Earned honorable mention All-ACC recognition at both WR and as an all-purpose player as a junior in 2019.
 Was named Mr. Football at the 4A level in the state of Tennessee in both his junior and senior seasons, finishing his career at Knoxville (Tenn.) Catholic High School with 3,498 receiving yards and 47 TD catches.

2021 SEASON: Has appeared in all six games and has posted two catches for 33 yards (16.5 avg.) and eight punt returns for 50 yards (6.3 avg.) with three fair catches...At New Orleans (Sept. 12): Played on 15 snaps on offense and three on special teams in his NFL debut. Posted his first career reception with just over nine minutes remaining in the agene, hauling in a 19-yard pass from 0B Jordan Love to pick up a first down on a third-and-7. Added a 17-yard punt return later in the fourth quarter...Vs. Detroil (Sept. 20): Posted a 2-yard punt return along with one fair catch...At San Francisco (Sept. 26): Played two snaps on offense and four on special teams, returning one punt for zero yards...At Cincinnati (Oct. 10): Played on five snaps on offense and six on special teams, returning one punt for yards (4.5 avg.)...At Chiagao (Oct. 17): Appeared on six plays on offense and six on special teams, returning two punts for 9 yards (4.5 avg.)...At Chiagao (Oct. 17): Appeared on six plays on offense and six on special teams, returned two punts for 9 days (8.0 avg.), highlighted by a 16-yard return out to the Green Bay 42 midway through the second quarter.

| AMA | RI RODGE | RS' NFL | . REG | ULAR-S | EASON | RUSHIN | IG/REC | EIVI | NG STAT | FISTICS | | | |
|-------|----------|---------|-------|---------------|-------|--------|--------|------|---------|----------------|-------|----|----|
| | | | | | REC | EIVING | | | | RUS | SHING | | |
| DATE | TEAM | GP | GS | NO. | YDS. | AVG. | LG | TD | NO. | YDS. | AVG. | LG | TD |
| 2021 | Packers | 6 | 0 | 2 | 33 | 16.5 | 19 | 0 | 0 | 0 | 0.0 | 0 | 0 |
| NFL T | OTALS | 6 | 0 | 2 | 33 | 16.5 | 19 | 0 | 0 | 0 | 0.0 | 0 | 0 |

| AMA | RI RODGE | RS' NFL RI | EGULAR | -SEASOI | N RETU | JRN S | TATISTI | CS | | | | |
|-------|----------|------------|---------|---------|--------|-------|---------|----|-----------|------|----|----|
| | | | KICKOFF | RETURNS | | | | | PUNT RETU | JRNS | | |
| DATE | TEAM | RET. | YDS. | AVG. | LG | TD | NO. | FC | YDS. | AVG. | LG | TD |
| 2021 | Packers | 0 | 0 | 0.0 | 0 | 0 | 8 | 3 | 50 | 6.3 | 17 | 0 |
| NFL T | OTALS | 0 | 0 | 0.0 | 0 | 0 | 8 | 3 | 50 | 6.3 | 17 | 0 |

2021 GYG PEGIJI AP SEASON (PACKEPS)

| ZUZ : | ONO ILLO | LAIL OF | AUUIN (F | AOILLILO | , | | | | | | | |
|--------|------------|---------|----------|----------|--------|----|----|-----|------|-------|----|----|
| | | | | REC | EIVING | | | | RUS | SHING | | |
| DATE | OPPONENT | P/S | NO. | YDS. | AVG. | LG | TD | NO. | YDS. | AVG. | LG | TD |
| 09/12 | at Saints | Р | 1 | 19 | 19.0 | 19 | 0 | 0 | 0 | 0.0 | 0 | 0 |
| 09/20 | Lions | Р | 0 | 0 | 0.0 | 0 | 0 | 0 | 0 | 0.0 | 0 | 0 |
| 09/26 | at 49ers | Р | 0 | 0 | 0.0 | 0 | 0 | 0 | 0 | 0.0 | 0 | 0 |
| 10/03 | Steelers | Р | 0 | 0 | 0.0 | 0 | 0 | 0 | 0 | 0.0 | 0 | 0 |
| 10/10 | at Bengals | Р | 0 | 0 | 0.0 | 0 | 0 | 0 | 0 | 0.0 | 0 | 0 |
| 10/17 | at Bears | Р | 1 | 14 | 14.0 | 14 | 0 | 0 | 0 | 0.0 | 0 | 0 |
| 2021 T | OTALS | 6-0 | 2 | 33 | 16.5 | 19 | 0 | 0 | 0 | 0.0 | 0 | 0 |

| 2021 | GAG REGU | LAK SE | :ASUN (| PACK | EK3) | | | | | | | | | | |
|--------|------------|--------|---------|---------|--------|----|----|----|----|---------|------|----|----|-----|--------|
| | | | l l | KICKOFF | RETURI | NS | | | P | UNT RET | URNS | | | | |
| DATE | OPPONENT | P/S | RET | YDS | AVG | LG | TD | NO | FC | YDS | AVG | LG | TD | W/L | SCORE |
| 09/12 | at Saints | Р | 0 | 0 | 0.0 | 0 | 0 | 1 | 0 | 17 | 17.0 | 17 | 0 | L | 3-38 |
| 09/20 | Lions | Р | 0 | 0 | 0.0 | 0 | 0 | 1 | 1 | 2 | 2.0 | 2 | 0 | W | 35-17 |
| 09/26 | at 49ers | Р | 0 | 0 | 0.0 | 0 | 0 | 1 | 1 | 6 | 6.0 | 6 | 0 | W | 30-28 |
| 10/03 | Steelers | Р | 0 | 0 | 0.0 | 0 | 0 | 1 | 0 | 0 | 0.0 | 0 | 0 | W | 27-17 |
| 10/10 | at Bengals | Р | 0 | 0 | 0.0 | 0 | 0 | 2 | 0 | 9 | 4.5 | 8 | 0 | W | 25-22+ |
| 10/17 | at Bears | Р | 0 | 0 | 0.0 | 0 | 0 | 2 | 1 | 16 | 8.0 | 16 | 0 | W | 24-14 |
| 2021 T | OTALS | 6-0 | 0 | 0 | 0.0 | 0 | 0 | 8 | 3 | 50 | 6.3 | 17 | 0 | 5-1 | |

+ - Overtime

Ht: 6-4 | Wt: 307 | Born: August 8, 1997 | NFL Games Played/Started: 22/5 | Acquired: D6a-20

- Played in all 16 contests last season, the only Green Bay rookie to appear in every game, seeing time at both guard spots.
 Became the first Green Bay OL to be drafted in the sixth round or later to appear in every game as a rookie since T Mark
- Tauscher (seventh round) in 2000.
 Saw significant action in Week 11 at Indianapolis and in Week 12 vs. Chicago due to injuries on the line, playing the final 50
- snaps of each game at left guard as the line allowed a total of one sack in those two contests
- » Earned first-team All-Big Ten honors from the conference's coaches as both a junior and a senior, also taking home first-team recognition from the media as a senior in 2019
- Was a two-time recipient (2018-19) of the Hugh R. Radar Award as the University of Michigan's top offensive lineman and was named to the watch list for the Outland Trophy in 2019.
- Appeared in 32 career games with 25 starts for the Wolverines, opening 24 contests at left tackle and one at right tackle.

2021 SEASON: Has played in all six games with five starts at LG...At New Orleans (Sept. 12): Appeared on one snap on special teams...Vs. Detroit (Sept. 20): Made his first career NFL start, opening at LG with Lucas Patrick (concussion) limited during the practice week. Played all 65 snaps, protecting QB Aaron Rodgers as he connected on 22 of 27 passes for 255 yards and four TDs with no INTs (145.6 rating)...At San Francisco (Sept. 26): Started and played all 63 snaps, blocking for Rodgers as he was sacked just once on the evening and as he completed 23 of 33 passes for 261 yards and two TDs (113.3 rating)...Vs. Pittsburgh (Oct. 3): Started and played all 72 snaps, helping to clear the way for the Packers' season-high 131 rushing yards on 33 carries (4.0 avg.). Protected Rodgers as he threw for 248 yards and two TDs on 20-of-36 passing...At Cincinnati (Oct. 10): Started and played all 64 snaps, helping the offense produce a 300-yard passer (Rodgers, 344), a 200-yard receiver (Davante Adams, 206) and a 100-yard rusher (Aaron Jones, 103) in the same game for the first time in team history as the Packers season-high 466 total yards of offense...At Chicago (Oct. 17): Started at LG and played all 59 snaps, helping clear the way for the Packers' season-high 154 rushing yards on 31 carries (5.0 avg.). Protected Rodgers as he completed 17 of 23 passes for 195 yards and two TDs (128.0 rating).

| JON | RUNYAN' | S NFL RI | EGULA | R-SEASON STATISTICS |
|--------|---------|----------|-------|---------------------|
| DATE | TEAM | GP | GS | |
| 2020 | Packers | 16 | 0 | |
| 2021 | Packers | 6 | 5 | |
| NFL TO | TALS | 22 | 5 | |

| JON | RUNYAN'S | S NFL P | OSTSE | ASON STATISTICS |
|--------|----------|---------|-------|-----------------|
| DATE | TEAM | GP | GS | |
| 2020 | Packers | 2 | 0 | |
| NFL TO | OTALS | 2 | 0 | |

NFL debut: at Minnesota, 9/13/20

CAREER TRANSACTIONS
2020 - Selected by Green Bay Packers as first of three choices in the sixth round (192nd overall) of '20 NFL Draft, April 25...Signed first contract, June 5.

2021 GXG REGULAR SEASON (PACKERS)

| DATE | OPPONENT | P/S | | | W/L | SCORE |
|---------|------------|-----|--|--|-----|--------|
| 09/12 | at Saints | P | | | L | 3-38 |
| 09/20 | Lions | S | | | W | 35-17 |
| 09/26 | at 49ers | S | | | W | 30-28 |
| 10/03 | Steelers | S | | | W | 27-17 |
| 10/10 | at Bengals | S | | | W | 25-22+ |
| 10/17 | at Bears | S | | | W | 24-14 |
| 2021 TO | TALS | 6-5 | | | 5-1 | |
| | | | | | | |

+ - Overtime

Ht: 5-11 | Wt: 198 | Born: July 30, 1997 | NFL Games Played/Started: 35/35 | Acquired: D1b-19

AT A GLANCE

- Posted six interceptions in his first two seasons (2019-20), tied for No. 8 among NFL safeties over that span (stathead.com).
- His six INTs were the most by a Packers safety in their first two seasons since Tom Flynn (10) in 1984-85 (stathead.com).

 Became the first Packers safety to have two-plus interceptions in both of his first two NFL seasons since Aaron Rouse in >> 2007-08
- Among NFL safeties, finished the 2020 regular season No. 2 in passes defensed (12) and tied for No. 5 with four interceptions (stathead.com)
- Earned PFWA All-Rookie team honors in 2019 after starting all 14 games he appeared in and recording 61 tackles (41 solo), a tackle for a loss, a team-high two forced fumbles, two INTs (tied for No. 2 on the team), seven passes defensed, a QB hit and two QB pressures.
- Earned All-Big Ten honors from media and coaches in each of his final two seasons at Maryland, being named honorable mention in 2017 and second team in 2018.

2021 SEASON: Has started all six contests and has posted 19 tackles (17 solo), an interception, a tackle for a loss and two passes defensed...At New Orleans (Sept. 12): Started and saw action on 51 defensive snaps, registering one tackle (assisted)...Vs. Detroit Gept. 20): One of four players to play all 57 defensive snaps and finished with two tackles (both solo)...At San Francisco (Sept. 26): One of five players to play all 57 defensive snaps and finished with two tackles (both solo)...At San Francisco (Sept. 26): One of five players to play on all 70 defensive snaps and led the team with six solo tackles and recorded a tackle for a loss...Vs. Pittsburgh (Oct. 3): One of four players to appear on all 60 defensives snaps, recording one tackle (solo)...At Chicago (Oct. 17): Registered three tackles (all solo), an interception and a pass defensed on 51 defensive snaps before exiting the game in the third quarter with a concussion. Picked off QB Justin Fields on a long pass to the back of the end zone late in the first quarter. Green Bay took the ensuing drive 80 yards in 12 plays for a TD to tie the game at seven.

REGULAR-SEASON COMPARISON: DEFENSIVE - WASHINGTON FOOTBALL TEAM

| | | | | - | TACKLES | | | | | | | | | MISC | |
|---------|------------|-----|-------|-----|---------|------|------|------|-----|-----|----|-----|----|------|----|
| DATE | OPP | W/L | GP/GS | TOT | SOLO | ASST | SACK | YDS. | INT | TFL | PD | QBH | TD | FF | FR |
| 12/8/19 | GB vs. WAS | W | S | 1 | 1 | 0 | 0.0 | 0.0 | 0 | 0 | 0 | 0 | 0 | 1 | 0 |
| TOTALS | | 1/0 | 1/1 | 1 | 1 | 0 | 0.0 | 0.0 | 0 | 0 | 0 | 0 | 0 | 1 | 0 |

| DAR | NELL SA | VAGE'S | NFL F | REG | UL | AR | -SE | ASC | N I | DEFI | ENS | IVE | ST | ΑT | IST | ΓIC | S | | | | | | | | | | |
|-------|---------|--------|-------|-----|-----|----|-----|------|-----|------|-----|-----|------|-----|------|-----|----|----|----|-----|----|---|----|----|----|-----|----|
| | | | | | | | TA | CKLE | S | | | IN | TERC | EPI | TION | IS | | | | | | | ST | | | MIS | SC |
| YEAR | TEAM | GP | GS | TK | S | Α | TFL | YDS | SK | YDS | QBH | NO | YDS | LG | TD | PD | FF | FR | TD | YDS | ΤK | S | Α | FF | FR | S | Α |
| 2019 | Packers | 14 | 14 | 61 | 41 | 20 | 1 | 2 | 0.0 | 0.0 | - 1 | 2 | 37 | 28 | 0 | 7 | 2 | 0 | 0 | 0 | 0 | 0 | 0 | 0 | 0 | 0 | 0 |
| 2020 | Packers | 15 | 15 | 75 | 56 | 19 | 3 | 14 | 1.0 | 10.0 | 2 | 4 | 13 | 9 | 0 | 12 | 0 | 1 | 0 | 0 | 0 | 0 | 0 | 0 | 0 | 0 | 0 |
| 2021 | Packers | 6 | 6 | 19 | 17 | 2 | 1 | 1 | 0.0 | 0.0 | 0 | 1 | 0 | 0 | 0 | 2 | 0 | 0 | 0 | 0 | 0 | 0 | 0 | 0 | 0 | 0 | 0 |
| NFL T | OTALS | 35 | 35 | 155 | 114 | 41 | 5 | 17 | 1.0 | 10.0 | 3 | 7 | 50 | 28 | 0 | 21 | 2 | 1 | 0 | 0 | 0 | 0 | 0 | 0 | 0 | 0 | 0 |

DARNELL SAVAGE'S NFL POSTSEASON DEFENSIVE STATISTICS

| | | • | | | | | | | | | | | | | | | | | | | | | | | | |
|--------|---------|----|-------|----|---|-----|------|-----|-----|-----|----|------|-----|-----|----|----|----|----|-----|----|---|----|----|----|----|----|
| | | | | | | T. | ACKL | ES | | | IN | TERC | EP1 | ION | S | | | | | | | ST | | | MI | SC |
| YEAR | TEAM | GP | GS TK | S | Α | TFL | YDS | SK | YDS | QBH | NO | YDS | LG | TD | PD | FF | FR | TD | YDS | TK | S | Α | FF | FR | S | Α |
| 2019 | Packers | 2 | 2 12 | 9 | 3 | 1 | 4 | 0.0 | 0.0 | 0 | 0 | 0 | 0 | 0 | 0 | 0 | 0 | 0 | 0 | 0 | 0 | 0 | 0 | 0 | 0 | 0 |
| 2020 | Packers | 2 | 2 4 | 3 | 1 | 0 | 0 | 0.0 | 0.0 | 1 | 0 | 0 | 0 | 0 | 0 | 0 | 0 | 0 | 0 | 0 | 0 | 0 | 0 | 0 | 0 | 0 |
| NFL TO | OTALS | 4 | 4 16 | 12 | 4 | 1 | 4 | 0.0 | 0.0 | 1 | 0 | 0 | 0 | 0 | 0 | 0 | 0 | 0 | 0 | 0 | 0 | 0 | 0 | 0 | 0 | 0 |

SINGLE-GAME HIGHS: DEFENSIVE

Total Tackles 10 at Chicago Bears, Jan 03, 2021 8 at Detroit Lions, Dec 13, 2020 1.0 at Detroit Lions, Dec 13, 2020 Passes Defensed 3 vs. Tennessee Titans, Dec 27, 2020 2 vs. Chicago Bears, Nov 29, 2020

..2 more at 2.

Forced Fumbles 1 vs. Washington, Dec 08, 2019 1 vs. Minnesota Vikings, Sep 15, 2019 **Fumble Recoveries** 1 at Indianapolis Colts, Nov 22, 2020 Tackles For Loss 1 at San Francisco 49ers, Sep 26, 2021

1 vs. Carolina Panthers, Dec 19, 2020 ..3 more at 1.

Interceptions 2 vs. Chicago Bears, Nov 29, 2020 1 at Chicago Bears, Oct 17, 2021

..4 more at 1.

28 at New York Giants, Dec 01, 2019 Interception Return Yards 9 vs. Tennessee Titans, Dec 27, 2020

...1 more at 9.

NFL debut/first start: at Chicago, 9/5/19

First NFL interception: vs. Denver, 9/22/19 (J.Flacco) First NFL sack: at Detroit, 12/13/20 (M.Stafford)

AREER TRANSACTIONS

CAREER TRANSACTIONS
2019 - Selected by Green Bay Packers in the first round (21st overall) of '19 NFL Draft, April 25 (pick obtained from Seattle for Packers' first-round pick and two fourth-round choices)...Signed first contract, May 3.

| DATE OPPONENT P/S TK SA SKYDS. INT PD FF FR TD 099/20 at Saints S 1 0 1 0.0 0.0 0 0 0 0 0 0 0 0 0 0 </th <th></th> | | | | | | | | | | | | | |
|--|---------|------------|-----|----|------|-----|-----|-----|----|----|----|----|--|
| 09/20 Lions S 2 2 0 | DATE | OPPONENT | P/S | TK | SA | SK | YDS | INT | PD | FF | FR | TD | |
| 09/26 at 49ers S 6 6 0 0 0 0 0 0 0 1 0 0 0 0 0 0 10/03 Steelers S 1 1 0 0 0 0 0 0 0 0 0 0 0 0 0 0 0 0 0 0 10/10 at Bengals S 6 5 1 0 0 0 0 0 0 0 0 0 0 0 0 0 0 0 0 0 0 10/17 at Bears S 3 3 0 0 0 0 0 0 1 1 0 0 0 0 0 0 0 | 09/12 | at Saints | S | 1 | 0 1 | 0.0 | 0.0 | 0 | 0 | 0 | 0 | 0 | |
| 10/03 Steelers S 1 1 0 0.0 0.0 0 0 0 0 0 0 0 0 0 0 0 10/10 at Bengals S 6 5 1 0.0 0.0 0 0 0 0 0 0 0 0 0 0 0 10/17 at Bears S 3 3 0 0.0 0.0 1 1 0 0 0 0 | 09/20 | Lions | S | 2 | 2 (| 0.0 | 0.0 | 0 | 0 | 0 | 0 | 0 | |
| 10/10 at Bengals S 6 5 1 0.0 0.0 0 0 0 0 0 10/17 at Bears S 3 3 0 0.0 0.0 1 1 0 0 0 | 09/26 | at 49ers | S | 6 | 6 0 | 0.0 | 0.0 | 0 | 1 | 0 | 0 | 0 | |
| 10/17 at Bears S 3 3 0 0.0 0.0 1 1 0 0 0 | 10/03 | Steelers | S | 1 | 1 0 | 0.0 | 0.0 | 0 | 0 | 0 | 0 | 0 | |
| | 10/10 | at Bengals | S | 6 | 5 1 | 0.0 | 0.0 | 0 | 0 | 0 | 0 | 0 | |
| 2021 TOTALS 6-6 19 17 2 0.0 0.0 1 2 0 0 0 | 10/17 | at Bears | S | 3 | 3 (| 0.0 | 0.0 | 1 | 1 | 0 | 0 | 0 | |
| | 2021 TO | OTALS | 6-6 | 19 | 17 2 | 0.0 | 0.0 | 1 | 2 | 0 | 0 | 0 | |

Appeared in 15 games as a rookie and finished No. 4 on the team with six special teams tackles. Also saw action in one postseason contest and recorded a tackle on special teams

Among players selected in the seventh round of the 2020 NFL Draft, was one of four players in the league to play in 15-plus games last season (Washington S Kamen Curl – 16, Atlanta P Sterling Hofrighter – 16, L.A. Chargers WR K.J. Hill – 15), according to stathead.com.

Saw action in 46 games with 12 starts in four seasons at TCU and posted 88 tackles (58 solo), two tackles for a loss, a sack, two interceptions, a fumble recovery, two forced fumbles and 12 passes defensed.
 Earned first-team all-district honors and all-state honorable mention as a junior and as a senior at Summit High School in

Arlington, Texas.

2021 SEASON: Has played in one game...At New Orleans (Sept. 12): Inactive (hamstring)...Vs. Detroit (Sept. 20): Inactive (hamstring)...At San Francisco (Sept. 26): Inactive...Vs. Pittsburgh (Oct. 3): Made his season debut and played three snaps on special teams...At Cincinnati (Oct. 10): Inactive (healthy scratch)...At Chicago (Oct. 17): Inactive (healthy scratch)...

VERNON SCOTT'S NFL REGULAR-SEASON DEFENSIVE STATISTICS GS TK S A TFL YDS SK YDS QBH NO YDS LG TD PD FF FR TD YDS TK S A FF FR YEAR TEAM 7 7 0 0 0 0 0 0 0 6 4 2 0 0 2 4 1.0 1.0 0 0 0 0 0 0 2020 Packers 15 1 000 0 0 0 0 0 0 0 0 0.0 0.0 0 0 0 0 0 0 0 0 0 0 0 2021 Packers 1 NFL TOTALS 16 7 7 0 2 4 1.0 1.0 1 0 0 0 0 0 0 0 0 6 4 2 0 0

| VER | NON SC | OTT'S NFL | POS | T | SE | AS | ON DI | EFE | NSI | VE S | TA | TIST | ГІС | S | | | | | | | | | | | | |
|-------|---------|-----------|-----|----|----|------|-------|-----|-----|------|----|------|-----|------|----|----|----|-----|-----|----|---|----|----|----|-----|----|
| | | | | | | | TACK | LES | | | IN | TERC | EPT | TION | IS | | | | | | | ST | | | MIS | SC |
| YEAR | TEAM | GP | GS | TK | S | A TF | L YDS | SK | YDS | QBH | NO | YDS | LG | TD | PD | FF | FR | TD. | YDS | TK | S | Α | FF | FR | S | Α |
| 2020 | Packers | 1 | 0 | 0 | 0 | 0 | 0 0 | 0.0 | 0.0 | 0 | 0 | 0 | 0 | 0 | 0 | 0 | 0 | 0 | 0 | 1 | 0 | 1 | 0 | 0 | 0 | 0 |
| NFL T | OTALS | 1 | 0 | 0 | 0 | 0 | 0 0 | 0.0 | 0.0 | 0 | 0 | 0 | 0 | 0 | 0 | 0 | 0 | 0 | 0 | 1 | 0 | 1 | 0 | 0 | 0 | 0 |

SINGLE-GAME HIGHS: DEFENSIVE

2 vs. Tennessee Titans, Dec 27, 2020 2 vs. Detroit Lions, Sep 20, 2020 Sacks 1.0 vs. Detroit Lions, Sep 20, 2020

Tackles For Loss Special Teams Tackles

1 at Houston Texans, Oct 25, 2020 1 vs. Detroit Lions, Sep 20, 2020 2 vs. Chicago Bears, Nov 29, 2020 1 vs. Tennessee Titans, Dec 27, 2020

3 more at 1

NFL debut: at Minnesota, 9/13/20 First NFL sack: vs. Detroit, 9/20/20 (M.Stafford)

<u>CAREER TRANSACTIONS</u> 2020 - Selected by Green Bay Packers as the first of two choices in the seventh round (236th overall) of '20 NFL Draft, April 25...Signed first contract, June 1.

| P/S | TKS A SK YDS INT PD FF FR TD |
|-----|------------------------------|
| | ON INACTIVE LIST |
| | ON INACTIVE LIST |
| | ON INACTIVE LIST |
| Р | 0 0 0 0 0 0 0 0 0 0 0 0 |
| | ON INACTIVE LIST |
| | ON INACTIVE LIST |
| 1-0 | 0 0 0 0 0 0 0 0 0 0 0 |
| | Р |

Ht: 6-4 | Wt: 330 | Born: October 3, 1997 | NFL Games Played/Started: 6/0 | Acquired: D5a-21

AT A GLANCE

- Played in 45 games with 14 starts in four seasons at Florida (2017-20), recording 98 tackles (34 solo), 31/2 sacks, 10 tackles for a loss, nine QB hurries, a pass defensed and a fumble recovery.
- Started all 12 games at defensive tackle for the Gators in 2020, recording a career-high 37 tackles (13 solo), 31/2 tackles for a loss, 11/2 sacks and five QB hurries
- » Appeared in 12 contests as a junior in 2019, posting 29 tackles (12 solo) and career highs in tackles for a loss (four) and sacks
- Selected by the Packers in the fifth round (No. 173 overall) of the 2021 NFL Draft, the first defensive lineman drafted out of the
- University of Florida in franchise history.

 Was selected to the 2017 U.S. Army All-American Bowl as an offensive lineman following his senior season at American Heritage School (Plantation, Fla.), where he was coached by former NFL cornerback Patrick Surtain Sr.

 Earned first-team all-county recognition at right tackle as a senior in 2016 and helped the Patriots win FHSAA 5A state titles in
- 2014 and 2016.

2021 SEASON: Has played in all six games on defense, posting eight tackles (four solo) and a sack... At New Orleans (Sept. 12): Made his NFL debut and recorded two tackles (both solo) in 16 snaps of work... Vs. Detroit (Sept. 20): Played on six snaps and had one solo tackle... At San Francisco (Sept. 26): Appeared in two defensive snaps and was credited with a split sack with teammate Jonathan Garvin in the second quarter... Vs. Pittsburgh (Oct. 3): Played on nine defensive snaps and had one tackle (assist)... At Clicannati (Oct. 10): Played on 13 defensive snaps and had a split sack with DL Dean Lowry, finishing the game with two tackles (both assist), a half-sack and two OB hits... At Chicago (Oct. 17): Had a solo tackle on seven defensive snaps.

T.J. SLATON'S NFL REGULAR-SEASON DEFENSIVE STATISTICS

| | | | | | | | | T | ACKL | E\$ | | | IN | ITERO | EPT | TION | S | | | | | | | ST | | | MI | SC |
|--------|---------|---|-----|----|---|---|---|-----|------|-----|-----|-----|----|-------|-----|------|----|----|----|----|-----|----|---|----|----|----|----|----|
| YEAR | TEAM | G | P G | ST | K | S | A | TFL | YDS | SK | YDS | QBH | NO | YDS | LG | TD | PD | FF | FR | TD | YDS | TK | S | Α | FF | FR | S | Α |
| 2021 | Packers | | 6 | 0 | 8 | 4 | 4 | 0 | 0 | 1.0 | 4.5 | 2 | 0 | 0 | 0 | 0 | 0 | 0 | 0 | 0 | 0 | 0 | 0 | 0 | 0 | 0 | 0 | 0 |
| NFL TO | OTALS | | 6 | 0 | 8 | 4 | 4 | 0 | 0 | 1.0 | 4.5 | 2 | 0 | 0 | 0 | 0 | 0 | 0 | 0 | 0 | 0 | 0 | 0 | 0 | 0 | 0 | 0 | 0 |

2021 GYG PEGILI AP SEASON (PACKEPS)

| 2021 | GAG KEGO | LAN SEA | SOIA | (| CI | Er. | " | | | |
|--------|------------|---------|-------|-----|-----|-----|----|----|----|----|
| DATE | OPPONENT | P/S | TKSA | SK | YDS | INT | PD | FF | FR | TD |
| 09/12 | at Saints | Р | 220 | | | 0 | 0 | 0 | 0 | 0 |
| 09/20 | Lions | Р | 110 | 0.0 | 0.0 | 0 | 0 | 0 | 0 | 0 |
| 09/26 | at 49ers | Р | 101 | 0.5 | 3.5 | 0 | 0 | 0 | 0 | 0 |
| 10/03 | Steelers | Р | 101 | 0.0 | 0.0 | 0 | 0 | 0 | 0 | 0 |
| 10/10 | at Bengals | P | 202 | 0.5 | 1.0 | 0 | 0 | 0 | 0 | 0 |
| 10/17 | at Bears | Р | 110 | 0.0 | 0.0 | 0 | 0 | 0 | 0 | 0 |
| 2021 T | OTALS | 6-0 | 8 4 4 | 1.0 | 4.5 | 0 | 0 | 0 | 0 | 0 |

- » Played in the first four games with two starts for Dallas racking up 18 tackles, before joining the Packers' on October 7, 2021.
- After a horrific knee injury in college, he rehabbed fully to play in all 16 games as a rookie in 2017, starting six of them and finishing just shy of 100 tackles and earning the team's Ed Block Courage award.
 Had a breakout year in 2018, finishing second on the unit with 150 tackles while adding 4.0 sacks, five tackles for losses, 13 pressures, four breakups, two forced fumbles and two fumble recoveries with one returned for a touchdown, starting all 16 games and both playoff contests.
- » In 2019, he led all Dallas defenders with a career-high 168 tackles. For his work, he earned a spot in the Pro Bowl as an injury replacement for Luke Kuechly.

2021 SEASON: Made his Packers debut in Week 6 at Chicago...Signed with Green Bay on Oct. 7 after spending the first four weeks of the season with the Dallas Cowboys... At Cincinnati (Oct. 10): Inactive (healthy scratch)... At Chicago (Oct. 17): Made his Packers debut, logging three tackles (all solo) on 17 defensive snaps.

REGULAR-SEASON COMPARISON: DEFENSIVE - WASHINGTON FOOTBALL TEAM

| | | | | 1 | ACKLES | | | | | | | | P | /IISC | |
|----------|----------------|-----|-------|-----|--------|------|------|------|-----|-----|----|-----|----|-------|----|
| DATE | OPP | W/L | GP/GS | TOT | SOLO | ASST | SACK | YDS. | INT | TFL | PD | QBH | TD | FF | FR |
| 10/29/17 | DAL @ WAS | W | Р | 3 | 2 | 1 | 0.0 | 0.0 | 0 | 0 | 1 | 1 | 0 | 0 | 0 |
| 11/30/17 | DAL vs. WAS | W | S | 9 | 6 | 3 | 0.0 | 0.0 | 0 | 0 | 0 | 0 | 0 | 0 | 0 |
| 10/21/18 | DAL @ WAS | L | S | 7 | 5 | 2 | 0.0 | 0.0 | 0 | 0 | 0 | 1 | 0 | 0 | 0 |
| 11/22/18 | DAL vs. WAS | W | S | 8 | 7 | 1 | 1.0 | 3.0 | 0 | 0 | 0 | 1 | 0 | 1 | 0 |
| 9/15/19 | DAL @ WAS | W | S | 14 | 12 | 2 | 0.0 | 0.0 | 0 | 0 | 0 | 0 | 0 | 0 | 0 |
| 12/29/19 | DAL vs. WAS | W | S | 9 | 4 | 5 | 0.0 | 0.0 | 1 | 1 | 3 | 1 | 0 | 0 | 0 |
| 10/25/20 | DAL @ WAS | L | S | 12 | 6 | 6 | 0.0 | 0.0 | 0 | 0 | 0 | 0 | 0 | 0 | 0 |
| 11/26/20 | DAL vs. WAS | L | S | 6 | 3 | 3 | 0.0 | 0.0 | 1 | 0 | 1 | 0 | 0 | 0 | 0 |
| TOTALS | | 5/3 | 8/7 | 68 | 45 | 23 | 1.0 | 3.0 | 2 | 1 | 5 | 4 | 0 | 1 | 0 |

JAYLON SMITH'S NFL REGULAR-SEASON DEFENSIVE STATISTICS

| | | | | | | | TAC | KLES | | | | IN. | TERC | EPT | 101 | IS | | | | | | | ST | | ı | MIS | SC |
|--------|---------|----|----|-----|-----|-----|-----|------|-----|------|-----|-----|------|-----|-----|----|----|----|----|-----|----|---|-----|---|----|-----|----|
| YEAR | TEAM | GP | GS | TK | S | Α | TFL | YDS | SK | YDS | QBH | NO | YDS | LG | TD | PD | FF | FR | TD | YDS | ΤK | S | A F | F | FR | S | Α |
| 2017 | Cowboys | 16 | 6 | 99 | 75 | 24 | 4 | 10 | 1.0 | 13.0 | 4 | 0 | 0 | 0 | 0 | 2 | 2 | 0 | 0 | 0 | 0 | 0 | 0 | 0 | 0 | 0 | 0 |
| 2018 | Cowboys | 16 | 16 | 150 | 101 | 49 | 4 | 16 | 4.0 | 4.0 | 13 | 0 | 0 | 0 | 0 | 4 | 2 | 2 | 1 | 69 | 0 | 0 | 0 | 0 | 0 | 0 | 0 |
| 2019 | Cowboys | 16 | 16 | 168 | 116 | 52 | 6 | 14 | 2.5 | 31.0 | 7 | 1 | 0 | 0 | 0 | 9 | 2 | 1 | 0 | 6 | 0 | 0 | 0 | 0 | 0 | 0 | 0 |
| 2020 | Cowboys | 16 | 16 | 161 | 102 | 59 | 5 | 13 | 1.5 | 2.0 | 6 | 1 | 43 | 43 | 0 | 5 | 0 | 2 | 0 | 21 | 0 | 0 | 0 | 0 | 0 | 0 | 0 |
| 2021 | Cowboys | 4 | 2 | 19 | 14 | 5 | 0 | 0 | 0.0 | 0.0 | 0 | 0 | 0 | 0 | 0 | 0 | 0 | 0 | 0 | 0 | 0 | 0 | 0 | 0 | 0 | 0 | 0 |
| 2021 | Packers | 1 | 0 | 0 | 0 | 0 | 0 | 0 | 0.0 | 0.0 | 0 | 0 | 0 | 0 | 0 | 0 | 0 | 0 | 0 | 0 | 0 | 0 | 0 | 0 | 0 | 0 | 0 |
| 2021 | TOTAL | 5 | 2 | 19 | 14 | 5 | 0 | 0 | 0.0 | 0.0 | 0 | 0 | 0 | 0 | 0 | 0 | 0 | 0 | 0 | 0 | 0 | 0 | 0 | 0 | 0 | 0 | 0 |
| NFL TO | OTALS | 69 | 56 | 597 | 408 | 189 | 19 | 53 | 9.0 | 50.0 | 30 | 2 | 43 | 43 | 0 | 20 | 6 | 5 | 1 | 96 | 0 | 0 | 0 | 0 | 0 | 0 | 0 |

JAYLON SMITH'S NFL POSTSEASON DEFENSIVE STATISTICS

| | | | | | | | TACKL | | | | | TERC | | | | | | | | | | S 1 | | | MI | SC |
|--------|---------|----|------|-----|----|-----|-------|-----|-----|-----|----|------|----|----|----|----|----|----|-----|----|---|------------|----|----|----|----|
| YEAR | TEAM | GP | GS T | K | S | TF | YDS | SK | YDS | QBH | NO | YDS | LG | TD | PD | FF | FR | TD | YDS | TK | S | Α | FF | FR | S | Α |
| 2018 | Cowboys | 2 | 2 1 | 6 1 | 12 | 4 (| 0 0 | 0.0 | 0.0 | 2 | 0 | 0 | 0 | 0 | 1 | 0 | 0 | 0 | 0 | 0 | 0 | 0 | 0 | 0 | 0 | 0 |
| NFL TO | OTALS | 2 | 2 1 | 6 1 | 12 | 1 1 | 0 | 0.0 | 0.0 | 2 | 0 | 0 | 0 | 0 | 1 | 0 | 0 | 0 | 0 | 0 | 0 | 0 | 0 | 0 | 0 | 0 |

SINGLE-GAME HIGHS: DEFENSIVE

Total Tackles 14 vs. Buffalo Bills, Nov 28, 2019

14 vs. Minnesota Vikings, Nov 10, 2019

.. 4 more at 14.

1.0 at Minnesota Vikings, Nov 22, 2020 Sacks

1.0 vs. Green Bay Packers, Oct 06, 2019

...6 more at 1.0. Passes Defensed 3 vs. Washington, Dec 29, 2019

3 at Chicago Bears, Dec 05, 2019

Forced Fumbles 1 vs. Philadelphia Eagles, Oct 20, 2019

1 vs. Miami Dolphins, Sep 22, 2019

...4 more at 1.

1 vs. Philadelphia Eagles, Dec 27, 2020 Fumble Recoveries

1 at Cincinnati Bengals, Dec 13, 2020

...3 more at 1.

SINGLE-GAME HIGHS - POSTSEASON: DEFENSIVE

9 at Los Angeles Rams, Jan 12, 2019 Passes Defensed 1 vs. Seattle Seahawks, Jan 05, 2019

Tackles For Loss

Interception Return Yards

Interceptions

Safeties

3 vs. New York Giants, Oct 11, 2020

2 at Houston Texans, Oct 07, 2018

1 vs. Washington, Nov 26, 2020

1 vs. Washington, Dec 29, 2019

Longest Opponent's Fumble Return 69 vs. Tampa Bay Buccaneers, Dec 23, 2018

43 vs. Washington, Nov 26, 2020 1 at Philadelphia Eagles, Nov 11, 2018

21 at Minnesota Vikings, Nov 22, 2020

7 vs. Seattle Seahawks, Jan 05, 2019

CAREER TRANSACTIONS
4/29/16: Drafted in the second round (34th overall) by Dallas.

8/30/16: Placed on Reserve/NFI with a knee injury.
11/22/16: Returned to practice but reverted back to Reserve/NFI (12/13). #17/210. Higher to practice but reverted back to reserve (12/3). #17/19: Signed a five-year contract extension with Dallas through 2025. 10/5/21: Released by Dallas. 10/7/21: Signed with Green Bay.

- » Was the only player in the NFL with 25-plus sacks (40.5), five-plus INTs (five) and four-plus forced fumbles (four) from 2015-20.
- Has never missed a game in his NFL career, joining Demario Davis as the only linebackers in the NFL to play all 102 regularseason games since 2015.
- Ranked No. 2 on the team in tackles for a loss (seven), tied for No. 2 in QB hits (11) and tied for No. 3 in sacks (four) in 2020.
- Was named a Pro Bowl alternate in 2019 in his first season with the Packers after ranking No. 8 in the NFL with a career-best 12 sacks and finishing No. 2 on the team with 29 QB hits and 43 QB pressures.
- In 2019, joined LB Za'Darius Smith (13½) as the only duo in NFL history with 12-plus sacks each in their first season as teammatee Played in 64 games with 50 starts for the Washington Football Team (2015-18), including starts in all 48 games over his final
- three seasons with the team. Played collegiately at Mississippi State from 2011-14. As a senior, earned first-team All-SEC honors from the league's coaches and became the first player in conference history to be named SEC Defensive Lineman of the Week for three consecutive weeks.32

2021 SEASON: Has started all six contests, recording 13 tackles (eight solo), two sacks (No. 2 on the team), two tackles for a loss and six QB hits (No. 2 on the team)...At New Orleans (Sept. 12): Started and played 38 defensive snaps, recording five tackles (four solo) and a QB hit...Vs. Detroit (Sept. 20): Started and led Packer OLBs with 46 snaps played, registering a QB hit and forcing QB Jared Goff into an intentional-grounding penalty on third-and-9 that sent Detroit back to a fourth-and-23 from its own 37-yard line early in the second quarter...At San Francisco (Sept. 26): Played on 57 defensive snaps, registering four tackles (three solo), a sack, atackle for a loss and a game-high three QB hits...Vs. Pitsburph (Oct. 3): Played on 36 defensive snaps in his 100th career game and missed some time due to a shoulder injury...At Cincinnati (Oct. 10): Saw action on 49 defensive snaps, recording four tackles (one solo), a sack, a QB hit and a tackle for a loss. Sacked QB Joe Burrow for a loss of 7 yads on third-and-d-adry in the second quarter to force a punt...At Chicago (Oct. 17): Played eight snaps before an oblique injury sidelined him for the rest of the game.

REGULAR-SEASON COMPARISON: DEFENSIVE - WASHINGTON FOOTBALL TEAM

| | | | | 1 | TACKLES | | | | | | | | - 1 | VIISC | |
|---------|------------|-----|-------|-----|---------|------|------|------|-----|-----|----|-----|-----|-------|----|
| DATE | OPP | W/L | GP/GS | TOT | SOLO | ASST | SACK | YDS. | INT | TFL | PD | QBH | TD | FF | FR |
| 12/8/19 | GB vs. WAS | W | S | 3 | 2 | 1 | 1.0 | 5.0 | 0 | 1 | 0 | 3 | 0 | 0 | 0 |
| TOTALS | | 1/0 | 1/1 | 3 | 2 | 1 | 1.0 | 5.0 | 0 | 1 | 0 | 3 | 0 | 0 | 0 |

| PRES | STON SMIT | H'S NFI | L RE | GU | LAI | R-SI | EAS | ON | DEI | FENS | IVE | S 1 | ATI | ST | IC | S | | | | | | | | | | |
|------|------------|---------|------|----|-----|------|-----|------|------|------|-----|------------|------|-----|-----|----|----|----|----|-----|----|-----|----|----|----|----|
| | | | | | | | TA | CKLE | S | | | IN | TERC | EPT | 101 | IS | | | | | | S | T | | MI | SC |
| YEAR | TEAM | GP | GS | TK | S | Α | TFL | YDS | SK | YDS | QBH | NO | YDS | LG | TD | PD | FF | FR | TD | YDS | TK | SA | FF | FR | S | Α |
| 2015 | Washington | 16 | 2 | 30 | 20 | 10 | 6 | 39 | 8.0 | 77.0 | 10 | 0 | 0 | 0 | 0 | 4 | 2 | 1 | 0 | 0 | 5 | 4 1 | 1 | 0 | 0 | 0 |
| 2016 | Washington | 16 | 16 | 38 | 22 | 16 | 8 | 37 | 4.5 | 31.5 | 12 | 1 | 22 | 22 | 0 | 3 | 0 | 0 | 0 | 0 | 0 | 0 0 | 0 | 0 | 0 | 0 |
| 2017 | Washington | 16 | 16 | 42 | 31 | 11 | 10 | 48 | 8.0 | 40.5 | 21 | 2 | 26 | 18 | 0 | 3 | 1 | 1 | 0 | 12 | 0 | 0 0 | 0 | 0 | 0 | 0 |
| 2018 | Washington | 16 | 16 | 53 | 30 | 23 | 5 | 26 | 4.0 | 32.5 | 16 | 1 | 3 | 3 | 0 | 3 | 0 | 1 | 1 | 1 | 0 | 0 0 | 0 | 0 | 0 | 0 |
| 2019 | Packers | 16 | 16 | 75 | 42 | 33 | 11 | 69 | 12.0 | 88.0 | 29 | 1 | 5 | 5 | 0 | 3 | 1 | 0 | 0 | 0 | 0 | 0 0 | 0 | 0 | 0 | 0 |
| 2020 | Packers | 16 | 13 | 42 | 29 | 13 | 7 | 25 | 4.0 | 24.0 | 11 | 0 | 0 | 0 | 0 | 3 | 0 | 1 | 1 | 14 | 0 | 0 0 | 0 | 0 | 0 | 0 |
| 2021 | Packers | 6 | 6 | 13 | 8 | 5 | 2 | 10 | 2.0 | 7.0 | 6 | 0 | 0 | 0 | 0 | 0 | 0 | 0 | 0 | 0 | 0 | 0 0 | 0 | 0 | 0 | 0 |

| PRES | TON SMITE | I'S NFL | L PO | ST | SE | ĒΑ | SO | N DI | FE | NSI | VE S | TA | TIS | TIC | S | | | | | | | | | | | | |
|--------|------------|---------|------|----|----|----|-----|------|-----|------|------|----|------|-----|------|----|----|----|----|-----|----|---|-----|----|----|----|----|
| | | | | | | | T | ACKL | ES | | | IN | TERC | EPT | TION | S | | | | | | | ST | | | MI | SC |
| YEAR | TEAM | GP | GS | TK | S | Α | TFL | YDS | SK | YDS | QBH | NO | YDS | LG | TD | PD | FF | FR | TD | YDS | ΤK | S | A I | FF | FR | S | Α |
| 2015 | Washington | 1 | 0 | 3 | 2 | 1 | 1 | 5 | 1.0 | 5.0 | 1 | 0 | 0 | 0 | 0 | 0 | 0 | 0 | 0 | 0 | 0 | 0 | 0 | 0 | 0 | 0 | 0 |
| 2019 | Packers | 2 | 2 | 7 | 4 | 3 | 1 | 6 | 2.0 | 6.0 | 3 | 0 | 0 | 0 | 0 | 0 | 0 | 0 | 0 | 0 | 0 | 0 | 0 | 0 | 0 | 0 | 0 |
| 2020 | Packers | 2 | 2 | 6 | 4 | 2 | 0 | 0 | 0.0 | 0.0 | 2 | 0 | 0 | 0 | 0 | 2 | 0 | 0 | 0 | 0 | 0 | 0 | 0 | 0 | 0 | 0 | 0 |
| NFL TO | TALS | 5 | 4 | 16 | 10 | 6 | 2 | 11 | 3.0 | 11.0 | 6 | 0 | 0 | 0 | 0 | 2 | 0 | 0 | 0 | 0 | 0 | 0 | 0 | 0 | 0 | 0 | 0 |

85 293 182 111 49 254 42.5 300.5 105 5 56 22 0 19 4 4 2 27 5 4 1 1 0 0 0

102

NFL TOTALS

SINGLE-GAME HIGHS: DEFENSIVE

9 vs. Carolina Panthers, Nov 10, 2019 9 at Los Angeles Chargers, Nov 03, 2019 Sacks 3.0 vs. Denver Broncos, Sep 22, 2019

3.0 at Philadelphia Eagles, Dec 26, 2015

Passes Defensed 1 vs. Tennessee Titans, Dec 27, 2020 1 vs. Philadelphia Eagles, Dec 06, 2020 ..17 more at 1.

1 vs. Denver Broncos, Sep 22, 2019 Forced Fumbles

1 vs. Denver Broncos, Dec 24, 2017

...2 more at 1.

Fumble Recoveries 1 vs. Chicago Bears, Nov 29, 2020 1 vs. Dallas Cowboys, Oct 21, 2018

...2 more at 1.

Tackles For Loss 2 vs. Jacksonville Jaguars, Nov 15, 2020

2 vs. Carolina Panthers, Nov 10, 2019

...8 more at 2.

Intercentions 1 vs. Minnesota Vikings, Sep 15, 2019 1 vs. Houston Texans, Nov 18, 2018

..3 more at 1.

Interception Return Yards 22 vs. Minnesota Vikings, Nov 13, 2016 18 vs. Arizona Cardinals, Dec 17, 2017

NFL debut: vs. Miami, 9/13/15 First NFL start: at Chicago, 12/13/15 First NFL sack: vs. Miami, 9/13/15 (R.Tannehill) First NFL interception: vs. Minnesota, 11/13/16 (S.Bradford) Touchdowns (1): vs. Dallas, 10/21/18, 1-yard fumble return

CAREER TRANSACTIONS
2015 - Selected by Washington Football Team in the second round (38th overall) of '15 NFL Draft, May 1...Signed first contract, May

2019 - Signed by Green Bay Packers as unrestricted free agent, March 14.

| DATE | OPPONENT | P/S | TK S | S A | SK | YDS | INT | PD | FF | FR | TD |
|--------|------------|-----|------|-----|-----|-----|-----|----|----|----|----|
| 09/12 | at Saints | S | 5 4 | 4 1 | 0.0 | 0.0 | 0 | 0 | 0 | 0 | 0 |
| 09/20 | Lions | S | 0 (| 0 0 | 0.0 | 0.0 | 0 | 0 | 0 | 0 | 0 |
| 09/26 | at 49ers | S | 4: | 3 1 | 1.0 | 0.0 | 0 | 0 | 0 | 0 | 0 |
| 10/03 | Steelers | S | 0 (| 0 0 | 0.0 | 0.0 | 0 | 0 | 0 | 0 | 0 |
| 10/10 | at Bengals | S | 4 | 13 | 1.0 | 7.0 | 0 | 0 | 0 | 0 | 0 |
| 10/17 | at Bears | S | 0 (| 0 0 | 0.0 | 0.0 | 0 | 0 | 0 | 0 | 0 |
| 2021 T | OTALS | 6-6 | 13 8 | B 5 | 2.0 | 7.0 | 0 | 0 | 0 | 0 | 0 |

AT A GLANCE

First name is pronounced zuh-DAIR-ee-us.

In his first two years with the Packers, was named to the Pro Bowl twice (2019-20), earned second-team All-Pro honors from The Associated Press (2020) and was named to the All-NFC team by the Pro Football Writers of America (2020).

Was the first Packer defensive player to earn a Pro Bowl selection in consecutive years since LB Clay Matthews in 2014-15. "Posted the most sacks (26.0) by a player in his first two seasons (2019-20) with the Packers and tied for No. 3 in the NFL in

sacks in 2019-20.

>> With 13½ sacks in 2019 and 12½ in 2020, matched the longest streak in team history with back-to-back seasons with 12-plus

With 13/2 Sacks in 2019 and 12/2 in 20/2, intactived ure longest streak in learn instory with back-to-back seasons with 12-pius sacks (five others), and was the first to do so since DE Aaron Kampman (2006-07).
 Was one of only three NFL players (Aaron Donald and T.J. Watt) with 12-plus sacks in both 2019 and 2020.
 Posted the most sacks in franchise history by a player in his first season with the Packers, with his 13½ sacks ranking No. 6 in the NFL in 2019 and tying for No. 5 for a single season in team history.
 Spent the first four seasons of his career in Baltimore (2015-18), helping the Ravens rank in the top five in the league in overall defense (No. 3, 194, ypg), run defense (No. 2, 96.8 ypg) and scoring defense (No. 5, 20.5 ppg) over that span.
 Started all 24 games in his two seasons at Kentucky, recording 120 tackles (50 solo), 14 tackles for a loss, 10½ sacks, three

passes defensed and two fumble recoveries.

2021 SEASON: Played in Week 1 and was placed on injured reserve on Sept. 17 (back)...At New Orleans (Sept. 12): Limited due to a back injury, appeared on 18 defensive snaps and recorded a solo tackle.

ZA'DARIUS SMITH'S NFL REGULAR-SEASON DEFENSIVE STATISTICS

| | | | | | | 1 | ACKL | ES | | | IN. | TERC | EPT | 101 | IS | | | | | | | ST | | M | ISC |
|--------|---------|----|------|----|-------|------|------|------|-------|-----|-----|------|-----|-----|----|----|----|----|-----|----|-----|-----|-----|------|-----|
| YEAR | TEAM | GP | GS | TK | S | A TF | YDS | SK | YDS | QBH | NO | YDS | LG | TD | PD | FF | FR | TD | YDS | TK | S | ۱FI | FFF | R S | Α |
| 2015 | Ravens | 15 | 0 | 30 | 20 1 | 0 | 28 | 5.5 | 24.5 | 7 | 0 | 0 | 0 | 0 | 1 | 0 | 0 | 0 | 0 | 0 | 0 (|) (|) (| 0 0 | 0 |
| 2016 | Ravens | 13 | 4 | 20 | 10 1 | 0 - | 16 | 1.0 | 9.0 | 4 | 0 | 0 | 0 | 0 | 1 | 1 | 0 | 0 | 0 | 0 | 0 (|) (|) (| 0 C | 0 |
| 2017 | Ravens | 14 | 4 | 24 | 15 | 9 | 16 | 3.5 | 22.0 | 16 | 0 | 0 | 0 | 0 | 1 | 1 | 0 | 0 | 0 | 0 | 0 (|) (|) (| 0 C | 0 |
| 2018 | Ravens | 16 | 8 | 45 | 26 1 | 9 1 | 56 | 8.5 | 61.0 | 25 | 0 | 0 | 0 | 0 | 2 | 1 | 0 | 0 | 0 | 0 | 0 |) (|) (| 0 (0 | 0 |
| 2019 | Packers | 16 | 16 | 78 | 44 3 | 4 1 | 126 | 13.5 | 112.5 | 51 | 0 | 0 | 0 | 0 | 0 | 1 | 0 | 0 | 0 | 0 | 0 (|) (|) (| 0 C | 0 |
| 2020 | Packers | 16 | 16 | 52 | 35 1 | 7 1: | 60 | 12.5 | 81.5 | 23 | 0 | 0 | 0 | 0 | 2 | 4 | 2 | 0 | 0 | 0 | 0 |) (|) (| 0 C | 0 |
| 2021 | Packers | 1 | 0 | 1 | 1 | 0 | 0 | 0.0 | 0.0 | 0 | 0 | 0 | 0 | 0 | 0 | 0 | 0 | 0 | 0 | 0 | 0 |) (|) (| 0 (0 | 0 |
| NFL TO | DTALS | 91 | 48 2 | 50 | 151 9 | 9 5 | 302 | 44.5 | 310.5 | 126 | 0 | 0 | 0 | 0 | 7 | 8 | 2 | 0 | 0 | 0 | 0 | 0 (|) (| 0 0 | 0 |

ZA'DARIUS SMITH'S NFL POSTSEASON DEFENSIVE STATISTICS

| | | | | | | | T | ACKL | .ES | | | IN | TERC | EPT | TION | S | | | | | | | ST | | | MI | SC |
|--------|---------|----|----|----|---|---|-----|------|-----|------|-----|----|------|-----|------|----|----|----|----|-----|----|---|----|----|----|----|----|
| YEAR | TEAM | GP | GS | TK | S | Α | TFL | YDS | SK | YDS | QBH | NO | YDS | LG | TD | PD | FF | FR | TD | YDS | TK | S | Α | FF | FR | S | Α |
| 2018 | Ravens | 1 | 1 | 1 | 1 | 0 | 0 | 0 | 0.0 | 0.0 | 0 | 0 | 0 | 0 | 0 | 0 | 0 | 0 | 0 | 0 | 0 | 0 | 0 | 0 | 0 | 0 | 0 |
| 2019 | Packers | 2 | 2 | 9 | 5 | 4 | 1 | 4 | 2.0 | 4.0 | 3 | 0 | 0 | 0 | 0 | 0 | 0 | 0 | 0 | 0 | 0 | 0 | 0 | 0 | 0 | 0 | 0 |
| 2020 | Packers | 2 | 2 | 5 | 3 | 2 | 1 | 7 | 1.0 | 7.0 | 2 | 0 | 0 | 0 | 0 | 0 | 0 | 0 | 0 | 0 | 0 | 0 | 0 | 0 | 0 | 0 | 0 |
| NFL TO | OTALS | 5 | 5 | 15 | 9 | 6 | 2 | 11 | 3.0 | 11.0 | 5 | 0 | 0 | 0 | 0 | 0 | 0 | 0 | 0 | 0 | 0 | 0 | 0 | 0 | 0 | 0 | 0 |

Forced Fumbles

Fumble Recoveries

Tackles For Loss

1 vs. Tennessee Titans, Dec 27, 2020.

1 at San Francisco 49ers, Nov 05, 2020 1 at New Orleans Saints, Sep 27, 2020

5 at Minnesota Vikings, Dec 23, 2019

4 vs. Atlanta Falcons, Oct 05, 2020

1 vs. Chicago Bears, Nov 29, 2020

...6 more at 1.

SINGLE-GAME HIGHS: DEFENSIVE

Total Tackles 10 at Los Angeles Chargers, Nov 03, 2019 8 vs. Atlanta Falcons, Oct 05, 2020

..1 more at 8.

Sacks

3.5 at Minnesota Vikings, Dec 23, 2019 3.0 vs. Atlanta Falcons, Oct 05, 2020 ...1 more at 3.0.

Passes Defensed 1 at Detroit Lions, Dec 13, 2020

1 at Indianapolis Colts, Nov 22, 2020

5 more at 1

NFL debut: at Oakland, 9/20/15 First NFL start: at N.Y. Giants, 10/16/16 First NFL sack: at Pittsburgh, 10/1/15 (M.Vick)

CAREER TRANSACTIONS
2015 - Selected by Baltimore Ravens as first of three choices in the fourth round (122nd overall) of '15 NFL Draft, May 2...Signed first contract, May 8.

2019 - Signed by Green Bay Packers as unrestricted free agent, March 14.

- First name is pronounced eck-wah-nihm-ee-ous.
- » Of his 28 career receptions, 19 have picked up first downs (67.9 percent) and 17 have been for 15-plus yards (60.7 percent).
- Appeared in 12 games with one start last season and posted seven catches for 117 yards (15.7 avg.) and a TD.
 Played in 12 games with seven starts in 2018 and posted 21 receptions for 328 yards (15.6 avg.). Ranked No. 5 in the league
- among rookies (min. 15 rec.) in yards per catch.

 Teamed with WR Marquez Valdes-Scantling to become the first rookie duo in team history to both register 20-plus receptions with an average of 15.0-plus yards per catch.
- Played in 32 games with 25 starts in three seasons at Notre Dame, catching 92 passes for 1,484 yards (16.1 avg.) and 13 TDs. Named Notre Dame's Offensive Player of the Year as a sophomore in 2016 after leading the Irish with 58 receptions for 961 yards (16.5 avg.) and nine TDs. Ranked No. 6 in receiving yards, tied for No. 6 in TD receptions and No. 7 in receiving yards per game (80.1) among FBS freshmen and sophomores.

2021 SEASON: Has appeared in four games and is tied for the team lead with four tackles on special teams...Was signed to the active roster from the practice squad on Oct. 13...Was on the Packers' practice squad or the first five weeks, but was elevated to the active roster for three games (Weeks 2 and 5 as a standard elevation, Week 4 as a COVID-19 replacement)...At San Francisco (Sept. 26): Played on six snaps on offense and five on special teams, recording one reception for 0 yards...Vs. Pittsburgh (Oct. 3): Appeared on 11 plays on offense and 10 on special teams, recording a tackle on a third-quarter kickoff return...At Cincinnati (Oct. 10): Played on 12 snaps on offense and registered a tackle in 11 snaps of work on special teams...At Chicago (Oct. 17): Appeared on 12 plays on offense and 13 on special teams, tving for the team lead with two tackles.

EQUANIMEOUS ST. BROWN'S NFL REGULAR-SEASON RUSHING/RECEIVING STATISTICS

| | | | | | REC | EIVING | | | | RUS | SHING | | |
|--------|---------|----|----|-----|------|--------|----|----|-----|------|-------|----|----|
| DATE | TEAM | GP | GS | NO. | YDS. | AVG. | LG | TD | NO. | YDS. | AVG. | LG | TD |
| 2018 | Packers | 12 | 7 | 21 | 328 | 15.6 | 54 | 0 | 1 | 5 | 5.0 | 5 | 0 |
| 2020 | Packers | 12 | 1 | 7 | 117 | 16.7 | 24 | 1 | 1 | 7 | 7.0 | 7 | 0 |
| 2021 | Packers | 4 | 0 | 1 | 0 | 0.0 | 0 | 0 | 0 | 0 | 0.0 | 0 | 0 |
| NFL TO | OTALS | 28 | 8 | 29 | 445 | 15.3 | 54 | 1 | 2 | 12 | 6.0 | 7 | 0 |

EQUANIMEOUS ST. BROWN'S NFL POSTSEASON RUSHING/RECEIVING STATISTICS

| | | | | | REC | EIVING | | | | RUS | SHING | | |
|--------|---------|----|----|-----|------|--------|----|----|-----|------|-------|----|----|
| DATE | TEAM | GP | GS | NO. | YDS. | AVG. | LG | TD | NO. | YDS. | AVG. | LG | TD |
| 2020 | Packers | 2 | 0 | 2 | 37 | 18.5 | 27 | 0 | 0 | 0 | 0.0 | 0 | 0 |
| NFL TO | OTALS | 2 | 0 | 2 | 37 | 18.5 | 27 | 0 | 0 | 0 | 0.0 | 0 | 0 |

SINGLE-GAME HIGHS: RUSHING/RECEIVING

| OHIOLE OAHL | monor noormoneoer mic | | |
|--------------------|--------------------------------------|-----------------------|---------------------------------------|
| Rush Attempts | 1 vs. Chicago Bears, Nov 29, 2020 | Receiving TDs | 1 vs. Tennessee Titans, Dec 27, 2020 |
| | 1 at Minnesota Vikings, Nov 25, 2018 | All-Purpose Yards | 94 at New York Jets, Dec 23, 2018 |
| Rushing Yards | 7 vs. Chicago Bears, Nov 29, 2020 | | 89 at Detroit Lions, Oct 07, 2018 |
| | 5 at Minnesota Vikings, Nov 25, 2018 | Special Teams Tackles | 2 at Chicago Bears, Oct 17, 2021 |
| Longest Runs | 7 vs. Chicago Bears, Nov 29, 2020 | | 1 at Cincinnati Bengals, Oct 10, 2021 |
| | 5 at Minnesota Vikings, Nov 25, 2018 | | 2 more at 1. |
| Receptions | 5 at New York Jets, Dec 23, 2018 | Miscellaneous Tackles | 1 vs. Tennessee Titans, Dec 27, 2020 |
| | 3 at Minnesota Vikings, Nov 25, 2018 | Most TDs | 1 vs. Tennessee Titans, Dec 27, 2020 |
| | 1 more at 3. | Receiving Average | 29.7 at Detroit Lions, Oct 07, 2018 |
| Receiving Yards | 94 at New York Jets, Dec 23, 2018 | | 18.8 at New York Jets, Dec 23, 2018 |
| | 89 at Detroit Lions, Oct 07, 2018 | | |
| Longest Receptions | 54 at Detroit Lions, Oct 07, 2018 | | |
| | | | |

NFL debut: vs. Chicago, 9/9/18 First NFL start: at Detroit, 10/7/18

First NFL reception: at Detroit, 10/7/18 (17 yards, A.Rodgers)

34 at New York Jets, Dec 23, 2018

CAREER TRANSACTIONS

2018 - Selected by Green Bay Packers in the sixth round (207th overall) of '18 NFL Draft, April 28 (free agency compensatory

pick)...Signed first contract, May 7. 2019 - Placed on injured reserve (ankle), Aug. 31.

- Was tied for No. 2 in the country in 2020 with two INT returns for TDs, posting a 30-yard TD at Arkansas and a 37-yard TD vs.
- Was named to the preseason watch lists for the Bednarik Award (collegiate defensive player of the year) and the Bronko
- Nagurski Trophy (nation's top defensive player) in 2020.
 Earned second-team AP All-SEC honors as a sophomore in 2019 after leading the Bulldogs with nine passes defensed and
- helping Georgia to a No. 1 national ranking in scoring defense (12.6 ppg).

 Selected by the Packers in the first round (No. 29 overall) of the 2021 NFL Draft, the first player drafted out of the University of Georgia in the first round in franchise history.

 Became the highest-drafted cornerback out of the University of Georgia since Champ Bailey, who was selected in the first
- round with the No. 4 overall pick by Washington in 1999.

 Earned Class 4A honorable mention from the Atlanta Journal-Constitution as a senior at Eastside High School (Covington, Ga.)
- in 2016 after posting 20 tackles, two INTs and five passes defensed.

2021 SEASON: Has played in all six games with four starts, logging 20 tackles (15 solo), a team-high seven PDs and an INT...Ranks tied for No. 4 in the NFL in PDs...His seven PDs are the most by a Packers rookie through the first six games dating back to 1999 (stathead)...Has the fifth-lowest opponent QB rating when being targeted with a rating of 72.2 among NFL DBs who have been targeted at least 30 times this season (stathead)...At New Orleans (Sept. 12): Made his Clebut, playing eight defensive snaps. Recorded his first career pass defensed on a third-and-11, breaking up a pass intended for TE Adam Trautman to prevent the Saints from converting in the third quarter. Also played 17 snaps on special teams...Vs. Detroit (Sept. 20): Appeared as a reserve and played on 44 snaps, recording a tackle and two PDs. Also made a key defensive play in the third quarter, playing excellent coverage on a key stop on fourth-and-1 while Detroit was on the GB 25 yard-line...At San Francisco (Sept. 26): Made his first career start, playing on all 70 defensive snaps. Finished with five tackles (one solo) and a PD...Vs. Pittsburgh (Oct. 3): Started and logged a career-high eight tackles (all solo), two PDs, and recorded his first career INT off of Roethilisberger in the fourth quarter...At Cincinnati (Oct. 10): Started and played on 65 snaps, recording four tackles (three solo) and one PD. Has had at least one PD in all five games this season. five games this season...**At Chicago (Oct. 17):** Started and played on all 61 snaps, recording two solo tackles.

ERIC STOKES' NFL REGULAR-SEASON DEFENSIVE STATISTICS YEAR TEAM GS|TK| S|A|TFL|YDS| SK|YDS|QBH|NO|YDS|LG|TD|PD|FF|FR|TD|YDS|TK|S|A|FF|FR|S| A 0 0 0 0 0 0 0 0 0 0 4 20 15 5 0 0 0 0 7 2021 Packers 6 0 0.0 0.0 0 1 **NFL TOTALS** ĥ 4 20 15 5 0 0.0 0.0 0 0 0 0 7 0 0 0 0 0 0 0 0 0 0 0

| DATE | OPPONENT | P/S | TK | S | A SK | YDS | INT | PD | FF | FR | TD |
|--------|------------|-----|----|----|-------|-----|-----|----|----|----|----|
| 09/12 | at Saints | Р | 0 | 0 | 0.0 | 0.0 | 0 | 1 | 0 | 0 | 0 |
| 09/20 | Lions | P | 1 | 1 | 0.0 | 0.0 | 0 | 2 | 0 | 0 | 0 |
| 09/26 | at 49ers | S | 5 | 1 | 4 0.0 | 0.0 | 0 | 1 | 0 | 0 | 0 |
| 10/03 | Steelers | S | 8 | 8 | 0.00 | 0.0 | 1 | 2 | 0 | 0 | 0 |
| 10/10 | at Bengals | S | 4 | 3 | 1 0.0 | 0.0 | 0 | 1 | 0 | 0 | 0 |
| 10/17 | at Bears | S | 2 | 2 | 0.00 | 0.0 | 0 | 0 | 0 | 0 | 0 |
| 2021 T | OTALS | 6-4 | 20 | 15 | 50.0 | 0.0 | 1 | 7 | 0 | 0 | 0 |
| | | | | | | | | | | | |

Ht: 5-11 | Wt: 189 | Born: August 7, 1996 | NFL Games Played/Started: 43/13 | Acquired: FA-19

- » Saw action in all 16 regular-season contests for the Packers in 2020 for the second straight season and set career highs in games started (10), tackles (40) and solo tackles (31) while also scoring his first touchdown. Also started both postseason contests and tied for the team lead with nine solo tackles and finished tied for No. 2 on the Packers with 12 total tackles.
- Played in all 16 regular-season games in 2019 for Green Bay, seeing time on defense and special teams, and started one of
- Prayed in air of egular-season gaines in 2019 for Green bay, seeing time on defense and special teams, and started one or two playoff games he appeared in.
 In 2019, he posted 26 tackles (17 solo), an interception, a forced fumble, a QB hit and eight passes defensed on defense while returning three kickoffs for 48 yards (16.0 avg.) and adding two tackles on special teams.
 Originally entered the NFL as an undrafted free agent with Philadelphia in 2018 and spent the first seven weeks of the 2018 season on the Eagles' practice squad before being promoted to the active roster on Oct. 26, where he would appear in five games with one start

2021 SEASON: Has played in all six games with two starts and has posted seven tackles (five solo) and a PD...At New Orleans (Sept. 12): Played 35 defensive snaps and logged one solo tackle...Vs. Detroit (Sept. 20): Played on 18 defensive snaps and had one assisted tackle...At San Francisco (Sept. 26): Played on 44 defensive snaps, recording a PD...Vs. Pittsburgh (Oct. 3): Started as the third CB and played 50 snaps, totaling three tackles (two solo)...At Cincinnati (Oct. 10): Started and played on 58 snaps, logging two tackles (both solo) and also had a special teams tackle...At Chicago (Oct. 17): Played on 46 defensive snaps.

PEGLI AP-SEASON COMPARISON: DEFENSIVE - WASHINGTON FOOTBALL TEAM

| | | | | 1 | TACKLES | | | | | | | | 1 | VIISC | |
|---------|------------|-----|-------|-----|---------|------|------|------|-----|-----|-----|-----|----|-------|----|
| DATE | OPP | W/L | GP/GS | TOT | SOLO | ASST | SACK | YDS. | INT | TFL | PD | QBH | TD | FF | FR |
| 12/8/19 | GB vs. WAS | W | Р | 2 | 2 | 0 | 0.0 | 0.0 | 0 | 0 | 1 | 0 | 0 | 0 | 0 |
| TOTALS | | 1/0 | 1/0 | 2 | 2 | n | 0.0 | 0.0 | Π | n | - 1 | Π | n | n | n |

| CHA | NDON : | SULLIVAN | 'S NF | LE | RE | GU | LAI | R-SE | AS | ON I | DEF | ENS | SIVE | S | TA' | TIS | TI | CS | | | | | | | | , |
|--------|---------|----------|-------|----|----|----|-----|------|-----|------|-----|-----|------|-----|------|-----|----|----|----|-----|----|-----|----|------|-----|------|
| | | | | | | | T/ | CKLE | S | | | IN | TERC | EP1 | TION | IS | | | | | | 8 | Ţ | | M | IISC |
| YEAR | TEAM | GP | GS | TK | S | Α | TFL | YDS | SK | YDS | QBH | NO | YDS | LG | TD | PD | FF | FR | TD | YDS | TK | S | ١F | F FI | RS | S A |
| 2018 | Eagles | 5 | 1 | 11 | 7 | 4 | 0 | 0 | 0.0 | 0.0 | 0 | 0 | 0 | 0 | 0 | 1 | 0 | 0 | 0 | 0 | 0 | 0 0 |) | 0 | 0 0 | 0 0 |
| 2019 | Packers | 16 | 0 | 26 | 17 | 9 | 0 | 0 | 0.0 | 0.0 | 1 | 1 | 7 | 7 | 0 | 8 | 1 | 0 | 0 | 0 | 2 | 1 1 | ı | 0 | 0 0 | 0 0 |
| 2020 | Packers | 16 | 10 | 40 | 31 | 9 | 0 | 0 | 0.0 | 0.0 | 0 | 1 | 7 | 7t | 1 | 6 | 0 | 0 | 0 | 0 | 1 | 1 (|) | 0 | 0 0 | 0 0 |
| 2021 | Packers | 6 | 2 | 7 | 5 | 2 | 0 | 0 | 0.0 | 0.0 | 0 | 0 | 0 | 0 | 0 | 1 | 0 | 0 | 0 | 0 | 1 | 1 (|) | 0 | 0 0 | 0 0 |
| NFL TO | OTALS | 43 | 13 | 84 | 60 | 24 | 0 | 0 | 0.0 | 0.0 | - 1 | 2 | 14 | 7t | 1 | 16 | 1 | 0 | 0 | 0 | 4 | 3 1 | | 0 | 0 (| 0 0 |

| CHA | NDON SU | JLLIVAN'S | NFL | . F | 0 | S T | SE | ASO | N E | EFE | ENSI | VE | STA | ١TI | ST | ICS | | | | | | | | | | | |
|--------|---------|-----------|------|-----|----|------------|-----|------|-----|-----|------|----|------|-----|------|-----|----|----|----|-----|----|---|----|----|----|----|----|
| | | | | | | | T | ACKL | ES | | | IN | TERC | EP | TION | IS | | | | | | | ST | | | MI | SC |
| YEAR | TEAM | GP | GS 1 | K | S | Α | TFL | YDS | SK | YDS | QBH | NO | YDS | LG | TD | PD | FF | FR | TD | YDS | TK | S | Α | FF | FR | S | Α |
| 2019 | Packers | 2 | 1 | 1 | 1 | 0 | 0 | 0 | 0.0 | 0.0 | 0 | 0 | 0 | 0 | 0 | 0 | 0 | 0 | 0 | 0 | 0 | 0 | 0 | 0 | 0 | 0 | 0 |
| 2020 | Packers | 2 | 2 1 | 12 | 9 | 3 | 0 | 0 | 0.0 | 0.0 | 0 | 0 | 0 | 0 | 0 | 0 | 0 | 0 | 0 | 0 | 1 | 1 | 0 | 0 | 0 | 0 | 0 |
| NFL TO | OTALS | 4 | 3 1 | 13 | 10 | 3 | 0 | 0 | 0.0 | 0.0 | 0 | 0 | 0 | 0 | 0 | 0 | 0 | 0 | 0 | 0 | 1 | 1 | 0 | 0 | 0 | 0 | 0 |

SINGLE-GAME HIGHS: DEFENSIVE

Total Tackles 6 at Chicago Bears, Jan 03, 2021 6 vs. Jacksonville Jaguars, Nov 15, 2020 .1 more at 6. Passes Defensed

2 vs. Detroit Lions, Sep 20, 2020 2 at Detroit Lions, Dec 29, 2019

Forced Fumbles 1 vs. Chicago Bears, Dec 15, 2019 Interceptions 1 vs. Detroit Lions, Sep 20, 2020 1 at Dallas Cowboys, Oct 06, 2019 Interception Return Yards 7 vs. Detroit Lions, Sep 20, 2020

7 at Dallas Cowboys, Oct 06, 2019 Special Teams Tackles

1 at Cincinnati Bengals, Oct 10, 2021 1 vs. Carolina Panthers, Dec 19, 2020

...2 more at 1.

NFL debut: at Jacksonville, 10/28/18 First NFL start: vs. N.Y. Giants, 11/25/18 First NFL interception: at Dallas, 10/6/19 (D.Prescott)

Touchdowns (1): vs. Detroit, 9/20/20, 7-yard INT return (M.Stafford)

CAREER TRANSACTIONS
2018 - Selected by Philadelphia Eagles as undrafted free agent, May 11...Waived by Eagles, Sept. 2...Signed by Eagles to practice squad, Sept. 2...Signed from practice squad to active roster, Oct. 26...Waived by Eagles, Dec. 25...Signed by Eagles to practice squad,

2019 - Re-signed by Eagles as reserve/future free agent, Jan. 14... Waived by Eagles, May 2... Signed by Green Bay Packers as free agent, May 6.

| DATE | OPPONENT | P/S | TK S A | SK | YDS | INT | ΡĎ | FF | FR | TD |
|--------|------------|-----|--------|-----|-----|-----|----|----|----|----|
| 09/12 | at Saints | Р | 110 | 0.0 | 0.0 | 0 | 0 | 0 | 0 | 0 |
| 09/20 | Lions | Р | 101 | 0.0 | 0.0 | 0 | 0 | 0 | 0 | 0 |
| 09/26 | at 49ers | Р | 000 | 0.0 | 0.0 | 0 | 1 | 0 | 0 | 0 |
| 10/03 | Steelers | S | 321 | 0.0 | 0.0 | 0 | 0 | 0 | 0 | 0 |
| 10/10 | at Bengals | S | 220 | 0.0 | 0.0 | 0 | 0 | 0 | 0 | 0 |
| 10/17 | at Bears | Р | 000 | 0.0 | 0.0 | 0 | 0 | 0 | 0 | 0 |
| 2021 T | OTALS | 6-2 | 752 | 0.0 | 0.0 | 0 | 1 | 0 | 0 | 0 |

Played in all 32 regular-season games (one start) and all four postseason contests in 2019-20, contributing on defense (27 total tackles, 19 solo) and special teams (16 tackles) during the regular season.

Lead the Packers with 12 special teams tackles in 2020.

- " Joined LB Rashan Gary and G Elgton Jenkins as the only Green Bay rookies to play in all 16 games and both postseason contests in 2019.
- Played in 51 games with 32 starts for TCU (2014-18) and recorded 319 tackles (168 solo), the second most by a Horned Frog
 in the first 18 seasons of the tenure of head coach Gary Patterson.
 Tallied 14 games with 10-plus tackles from 2015-18, ranking No. 3 in the Big 12 over that time span (Kansas LB Joe Dineen,

22, and TCU LB Travin Howard, 17), according to sports-reference.com.

2021 SEASON: Has played in all six games, logging four tackles (all solo) on defense and three tackles on special teams...At New Orleans (Sept. 12): Appeared on 21 special teams snaps, tied for the team high and logged a special teams tackle...Vs. Detroit (Sept. 20): Appeared on 20 defensive snaps, silling in for the injured Krys Barnes (concussion) and had three tackles (all solo)...Vs. Pittsburgh (Oct. 3): Played on nine defensive snaps and 17 special teams snaps, recording one solo tackle...At Cinicinnati (Oct. 10): Played on 22 special teams snaps...At Chicago (Oct. 17): Played on 16 special teams snaps.

| TY S | UMMERS | ' NFL REC | GUL | AR | -S | E/ | 150 | N D | EFE | ENSI | VE : | STA | ATIS | TI | CS | | | | | | | | | | | | |
|--------|---------|-----------|-----|----|-----------|----|-----|------|-----|------|------|-----|------|-----|-----|----|----|----|----|-----|----|----|----|----|----|-----|----|
| | | | | | | | T | ACKL | ES | | | IN | TERC | EPT | ION | IS | | | | | | | ST | | | MIS | SC |
| YEAR | TEAM | GP | GS | TK | S | Α | TFL | YDS | SK | YDS | QBH | NO | YDS | LG | TD | PD | FF | FR | TD | YDS | TK | S | Α | FF | FR | S | Α |
| 2019 | Packers | 16 | 0 | 0 | 0 | 0 | 0 | 0 | 0.0 | 0.0 | 0 | 0 | 0 | 0 | 0 | 0 | 0 | 0 | 0 | 0 | 4 | 2 | 2 | 0 | 0 | 0 | 0 |
| 2020 | Packers | 16 | 1 | 27 | 19 | 8 | 0 | 0 | 0.0 | 0.0 | 0 | 0 | 0 | 0 | 0 | 1 | 0 | 0 | 0 | 0 | 12 | 8 | 4 | 0 | 0 | 0 | 0 |
| 2021 | Packers | 6 | 0 | 4 | 4 | 0 | 0 | 0 | 0.0 | 0.0 | 0 | 0 | 0 | 0 | 0 | 0 | 0 | 0 | 0 | 0 | 3 | 2 | 1 | 0 | 0 | 0 | 0 |
| NFL TO | OTALS | 38 | 1 | 31 | 23 | 8 | 0 | 0 | 0.0 | 0.0 | 0 | 0 | 0 | 0 | 0 | 1 | 0 | 0 | 0 | 0 | 19 | 12 | 7 | 0 | 0 | 0 | 0 |

| TY S | UMMERS | ' NFL POS | TSE | ĒΑ | SC | N | I DE | FEN | ISI | VE S | TAT | 'IS | FICS | • | | | | | | | | | | | | | |
|--------|---------|-----------|-----|----|----|---|------|------|-----|------|-----|-----|-------------|-----|------|----|----|----|----|-----|----|---|----|----|----|----|----|
| | | | | | | | T | ACKL | ES. | | | IN | ITERC | EPT | TION | S | | | | | | | ST | | | MI | SC |
| YEAR | TEAM | GP | GS | TK | S | Α | TFL | YDS | SK | YDS | QBH | NO | YDS | LG | TD | PD | FF | FR | TD | YDS | TK | S | Α | FF | FR | S | Α |
| 2019 | Packers | 2 | 0 | 0 | 0 | 0 | 0 | 0 | 0.0 | 0.0 | 0 | 0 | 0 | 0 | 0 | 0 | 0 | 0 | 0 | 0 | 2 | 0 | 2 | 0 | 0 | 0 | 0 |
| 2020 | Packers | 2 | 0 | 2 | 2 | 0 | 1 | 1 | 0.0 | 0.0 | 0 | 0 | 0 | 0 | 0 | 0 | 0 | 0 | 0 | 0 | 1 | 1 | 0 | 0 | 0 | 0 | 0 |
| NFL TO | OTALS | 4 | 0 | 2 | 2 | 0 | 1 | - 1 | 0.0 | 0.0 | 0 | 0 | 0 | 0 | 0 | 0 | 0 | 0 | 0 | 0 | 3 | 1 | 2 | 0 | 0 | 0 | 0 |

SINGLE-GAME HIGHS: DEFENSIVE

Total Tackles 9 at New Orleans Saints, Sep 27, 2020 7 vs. Atlanta Falcons, Oct 05, 2020 Passes Defensed 1 vs. Tennessee Titans, Dec 27, 2020

Special Teams Tackles

3 vs. Carolina Panthers, Dec 19, 2020 2 vs. Tennessee Titans, Dec 27, 2020

...1 more at 2.

NFL debut: at Chicago, 9/5/19 First NFL start: vs. Atlanta, 10/5/20

CAREER TRANSACTIONS
2019 - Selected by Green Bay Packers in the seventh round (226th overall) of '19 NFL Draft. April 27...Signed first contract. May 3.

| DATE | OPPONENT | P/S | TK S A | SK | YDS | INT | PD | FF | FR | TD |
|--------|------------|-----|--------|-----|-----|-----|----|----|----|----|
| 09/12 | at Saints | Р | 000 | 0.0 | 0.0 | 0 | 0 | 0 | 0 | 0 |
| 09/20 | Lions | Р | 000 | 0.0 | 0.0 | 0 | 0 | 0 | 0 | 0 |
| 09/26 | at 49ers | Р | 330 | 0.0 | 0.0 | 0 | 0 | 0 | 0 | 0 |
| 10/03 | Steelers | Р | 110 | 0.0 | 0.0 | 0 | 0 | 0 | 0 | 0 |
| 10/10 | at Bengals | P | 000 | 0.0 | 0.0 | 0 | 0 | 0 | 0 | 0 |
| 10/17 | at Bears | Р | 000 | 0.0 | 0.0 | 0 | 0 | 0 | 0 | 0 |
| 2021 T | OTALS | 6-0 | 440 | 0.0 | 0.0 | 0 | 0 | 0 | 0 | 0 |

AT A GLANCE

- Appeared in 15 games with one start in 2020, posting five receptions for 66 yards (13.2 avg.) and a TD, one carry for 9 yards, three tackles on special teams and nine kickoff returns for 167 yards (18.6 avg.).
- With Injuries to WRs Davante Adams and Allen Lazard, made his first career start in Week 4 vs. Atlanta, posting a 20-yard reception on a fourth down to set up a Green Bay TD late in the first half.
- reception on a fourth down to set up a Green Bay TD late in the first half.

 Spent the entire 2019 season on Green Bay's practice squad. Originally signed with the Packers on July 7, 2019, after a brief
- stint with Tampa Bay in May 2019 as an undrafted free agent.

 Played in 45 games with 30 starts at Ferris State (2015-18) and posted 121 receptions for 2,091 yards (17.3 avg.) and 12 TDs, finishing this expert repeated by 7 in capability in progriding yards.
- finishing his career ranked No. 7 in school history in receiving yards.

 Earned first-team All-Great Lakes Intercollegiate Athletic Conference honors as a junior in 2017 after he led the team in receptions (61), receiving yards (906) and receiving TDs (six) as the Bulldogs advanced to the NCAA Super Region 3 Championship.
- Posted 47 receptions for a career-high and team-leading 1,017 yards (21.6 avg.) and five TDs as a sophomore in 2016 for a Ferris State team that advanced to the national semifinals.

2021 SEASON: Has appeared in five games and has registered two receptions for 14 yards (7.0 avg.)...Was placed on the reserve/COVID-19 list on Oct. 15...At New Orleans (Sept. 12): Appeared on 15 snaps on offense and hauled in two passes for 14 yards (7.0 avg.). Also played 15 snaps on special teams...Vs. Detroit (Sept. 20): Appeared on three plays on offense and 14 on special teams....At San Francisco (Sept. 26): Played two snaps on offense and 17 on special teams....Vs. Pittsburgh (Oct. 3): Appeared on 14 plays on special teams....At Cincinnati (Oct. 10): Played four snaps on offense and posted a tackle in 18 snaps of action on special teams...

MALIK TAYLOR'S NFL REGULAR-SEASON RUSHING/RECEIVING STATISTICS DATE TEAM GP GS NO NO AVG 2020 **Packers** 15 1 5 66 13.2 26 1 9 9.0 9 0 1 2021 Packers 5 0 2 14 7.0 7 0 0 0 0.0 0 0 1 7 1 9 0 NFL TOTALS 20 80 11.4 26 1 9.0 9

| MAL | IK TAYLO | R'S NFL | POS1 | TSEAS (| N RUSI | HING/RE | CEIVI | NG ST | FATISTI | CS | | | |
|-------|----------|---------|------|----------------|--------|---------|-------|-------|----------------|------|-------|----|----|
| | | | | | REC | EIVING | | | | RUS | SHING | | |
| DATE | TEAM | GP | GS | NO. | YDS. | AVG. | LG | TD | NO. | YDS. | AVG. | LG | TD |
| 2020 | Packers | 2 | 0 | 0 | 0 | 0.0 | 0 | 0 | 0 | 0 | 0.0 | 0 | 0 |
| NFL T | OTALS | 2 | 0 | 0 | 0 | 0.0 | 0 | 0 | 0 | 0 | 0.0 | 0 | 0 |

| MAL | IK TAYLO | R'S NFL RE | EGULAR | SEASON | I RETU | IRN S | TATISTI | cs | | | | |
|--------|----------|------------|---------|---------|--------|-------|---------|----|-----------|------|----|----|
| | | | KICKOFF | RETURNS | | | | | PUNT RETU | JRNS | | |
| DATE | TEAM | RET. | YDS. | AVG. | LG | TD | NO. | FC | YDS. | AVG. | LG | TD |
| 2020 | Packers | 9 | 167 | 18.6 | 24 | 0 | 0 | 0 | 0 | 0.0 | 0 | 0 |
| 2021 | Packers | 0 | 0 | 0.0 | 0 | 0 | 0 | 0 | 0 | 0.0 | 0 | 0 |
| NFL TO | OTALS | 9 | 167 | 18.6 | 24 | 0 | 0 | 0 | 0 | 0.0 | 0 | 0 |

| MALI | MALIK TAYLOR'S NFL POSTSEASON RETURN STATISTICS | | | | | | | | | | | | |
|--------|---|------|------|------|----|----|-----|----|------|------|----|----|--|
| | KICKOFF RETURNS PUNT RETURNS | | | | | | | | | | | | |
| DATE | TEAM | RET. | YDS. | AVG. | LG | TD | NO. | FC | YDS. | AVG. | LG | TD | |
| 2020 | Packers | 2 | 43 | 21.5 | 26 | 0 | 0 | 0 | 0 | 0.0 | 0 | 0 | |
| NFL TO | OTALS | 2 | 43 | 21.5 | 26 | 0 | 0 | 0 | 0 | 0.0 | 0 | 0 | |

SINGLE-GAME HIGHS: RUSHING/RECEIVING

1 at San Francisco 49ers, Nov 05, 2020 Kickoff Returns Rushing Yards 9 at San Francisco 49ers, Nov 05, 2020 Longest Runs 9 at San Francisco 49ers, Nov 05, 2020 Receptions 2 at New Orleans Saints, Sep 12, 2021 Kickoff Return Yards 2 at Houston Texans, Oct 25, 2020 Receiving Yards 26 vs. Minnesota Vikings, Nov 01, 2020 20 vs. Atlanta Falcons, Oct 05, 2020 26 vs. Minnesota Vikings, Nov 01, 2020 Longest Receptions 20 vs. Atlanta Falcons, Oct 05, 2020 Receiving TDs 1 at Houston Texans, Oct 25, 2020

79 at Chicago Bears, Jan 03, 2021

59 vs. Philadelphia Eagles, Dec 06, 2020

45 vs. Philadelphia Eagles, Dec 06, 2020 24 vs. Tennessee Titans, Dec 27, 2020 Longest Kickoff Return 23 at Chicago Bears, Jan 03, 2021 Special Teams Tackles 1 at Cincinnati Bengals, Oct 10, 2021

1 at Chicago Bears, Jan 03, 2021 ...2 more at 1.

...1 more at 2.

4 at Chicago Bears, Jan 03, 2021

79 at Chicago Bears, Jan 03, 2021

2 vs. Tennessee Titans, Dec 27, 2020

Miscellaneous Tackles 1 vs. Minnesota Vikings, Nov 01, 2020 Most TDs 1 at Houston Texans, Oct 25, 2020 Kickoff Return Average 19.8 at Chicago Bears, Jan 03, 2021

NFL debut: at Minnesota, 9/13/20

NFL debut: at willinesotal, 5/10/20 First NFL start: vs. Atlanta, 10/5/20 First NFL reception: vs. Atlanta, 10/5/20 (20 yards, A.Rodgers) First NFL TD reception: at Houston, 10/25/20 (1 yards, A.Rodgers)

All-Purpose Yards

CAREER TRANSACTIONS
2019 - Signed by Tampa Bay Buccaneers as undrafted free agent, May 10...Waived by Buccaneers, May 13...Signed by Green Bay Packers, July 7...Waived by Packers, Aug. 31...Signed by Packers to practice squad, Sept. 1. 2020 - Re-signed by Packers as exclusive-rights free agent, May 21.

2024 GVG DEGIII AD SEASON (DACKEDS)

| | | | HOOK (II | | EIVING | | RUSHING | | | | | |
|--------|------------|-----|------------------|------|--------|----|---------|-----|------|------|----|----|
| DATE | OPPONENT | P/S | NO. | YDS. | AVG. | LG | TD | NO. | YDS. | AVG. | LG | TD |
| 09/12 | at Saints | Р | 2 | 14 | 7.0 | 7 | 0 | 0 | 0 | 0.0 | 0 | 0 |
| 09/20 | Lions | Р | 0 | 0 | 0.0 | 0 | 0 | 0 | 0 | 0.0 | 0 | 0 |
| 09/26 | at 49ers | Р | 0 | 0 | 0.0 | 0 | 0 | 0 | 0 | 0.0 | 0 | 0 |
| 10/03 | Steelers | Р | 0 | 0 | 0.0 | 0 | 0 | 0 | 0 | 0.0 | 0 | 0 |
| 10/10 | at Bengals | Р | 0 | 0 | 0.0 | 0 | 0 | 0 | 0 | 0.0 | 0 | 0 |
| 10/17 | at Bears | | RESERVE/COVID-19 | | | | | | | | | |
| 2021 T | OTALS | 5-0 | 2 | 14 | 7.0 | 7 | 0 | 0 | 0 | 0.0 | 0 | 0 |

Last name is pronounced TUN-yin.

- Tied the single-season franchise record (Paul Coffman, 1984) for the most TD receptions by a tight end with 11 last season, which was also tied with Chiefs TE Travis Kelce for the league lead among TEs.
- Became the first Green Bay TE to lead the NFL in TD receptions since Bubba Franks in 2002 (tied for No. 1 with seven).
- ** Becards the Irist Green Bay I: to lead the N°L III ID receptions since Bubba Franks III 2002 (tied no No. 1 Will seven).
 Posted career highs for receptions (52) and receiving yards (586) in 2020, joining Coffman (54-814-11 in 1983) as the only TEs in team history to register 45-plus catches, 500-plus receiving yards and nine-plus receiving TDs in a season.
 Registered a TD catch in five straight games last season (Weeks 11-15), the longest streak by a TE in franchise history.
 Joined the Packers in December 2017 and spent the final four weeks that season on Green Bay's practice squad. Originally entered the NFL with the Detroit Lions in May 2017 as an undrafted free agent.
 Played WR for his final three seasons at Indiana State, where he finished as the school's leader in career TD receptions (20), single-season TD receptions (10, 2016) and most consecutive games with a reception (21, 2015-16).

2021 SEASON: Has played in all six games with four starts and has posted 11 receptions for 92 yards (8.4 avg.) and a TD...At New Orleans (Sept. 12): Appeared on 28 plays on offense and posted two receptions for 8 yards (4.0 avg.)...Vs. Detroit (Sept. 20): Played 28 snaps on offense and posted three receptions for 52 yards (17.3 avg.), highlighted by a 22-yard TD grab early in the third quarter...At San Francisco (Sept. 26): Started and played 46 of 63 snaps, hauling in a 6-yard reception and also drawing a 24-yard pass interference on LB Fred Warner to convert a third down late in the third quarter on a drive capped off by a WR Marquez Valdes-Scantling TD catch...Vs. Pittsburgh (Oct. 3): Started and played 56 of 72 snaps, posting two receptions for 8 yards (4.0 avg.)...At Clinicinati (Oct. 10): Started and played 38 of 64 snaps, hauling in one pass for 8 yards (8.0 avg.)...At Chicago (Oct. 17): Started and played 37 snaps, recording two catches for 10 yards (5.0 avg.).

REGULAR-SEASON COMPARISON: RECEIVING - WASHINGTON FOOTBALL TEAM

| DATE | OPP | W/L | GP/GS | REC | YDS. | AVG. | TD | LG | TGTS | YAC |
|---------|------------|-----|-------|-----|------|------|----|-----|------|-----|
| 12/8/19 | GB vs. WAS | W | Р | 1 | 12 | 12.0 | 1 | 12t | 1 | 0 |
| TOTALS | | 1/0 | 1/0 | 1 | 12 | 12.0 | 1 | 12t | 1 | 0 |

| ROBI | ROBERT TONYAN'S NFL REGULAR-SEASON RECEIVING STATISTICS | | | | | | | | | | | | | |
|--------|---|----|----|-----------|------|------|-----|----|--|--|--|--|--|--|
| | | | | RECEIVING | | | | | | | | | | |
| DATE | TEAM | GP | GS | NO. | YDS. | AVG. | LG | TD | | | | | | |
| 2018 | Packers | 16 | 1 | 4 | 77 | 19.3 | 54t | 1 | | | | | | |
| 2019 | Packers | 11 | 1 | 10 | 100 | 10.0 | 28 | 1 | | | | | | |
| 2020 | Packers | 16 | 8 | 52 | 586 | 11.3 | 45 | 11 | | | | | | |
| 2021 | Packers | 6 | 4 | 11 | 92 | 8.4 | 22t | 1 | | | | | | |
| NFL TO | NFL TOTALS 49 14 | | 14 | 77 | 855 | 11.1 | 54t | 14 | | | | | | |

| ROB | ROBERT TONYAN'S NFL POSTSEASON RECEIVING STATISTICS | | | | | | | | | | | | |
|----------------|---|----|----|-----|------|------|----|----|--|--|--|--|--|
| | RECEIVING | | | | | | | | | | | | |
| DATE | TEAM | GP | GS | NO. | YDS. | AVG. | LG | TD | | | | | |
| 2019 | Packers | 2 | 0 | 0 | 0 | 0.0 | 0 | 0 | | | | | |
| 2020 | Packers | 2 | 0 | 8 | 82 | 10.3 | 33 | 1 | | | | | |
| NFL TOTALS 4 0 | | 0 | 8 | 82 | 10.3 | 33 | 1 | | | | | | |

SINGLE-GAME HIGHS: RECEIVING

| OHIOLE OAM | - monor neoerrino | | |
|--------------------|--|-----------------------|--|
| Receptions | 6 vs. Atlanta Falcons, Oct 05, 2020 5 at Detroit Lions, Dec 13, 2020 | All-Purpose Yards | 98 vs. Atlanta Falcons, Oct 05, 2020 79 vs. Minnesota Vikings, Nov 01, 2020 |
| | 4 more at 5. | Special Teams Tackles | 1 at Chicago Bears, Dec 16, 2018 |
| Receiving Yards | 98 vs. Atlanta Falcons, Oct 05, 2020 79 vs. Minnesota Vikings, Nov 01, 2020 | Most TDs | 3 vs. Atlanta Falcons, Oct 05, 2020 1 vs. Detroit Lions, Sep 20, 2021 |
| Longest Receptions | 54t at Seattle Seahawks, Nov 15, 2018 | | 10 more at 1. |
| | 45 vs. Minnesota Vikings, Nov 01, 2020 | Receiving Average | 17.3 vs. Detroit Lions, Sep 20, 2021 |
| Receiving TDs | 3 vs. Atlanta Falcons, Oct 05, 2020 | | 16.3 vs. Atlanta Falcons, Oct 05, 2020 |
| | 1 vs. Detroit Lions, Sep 20, 2021 | | |
| | 10 more at 1. | | |
| | | | |

NFL debut: vs. Chicago, 9/9/18 First NFL start: vs. Detroit, 12/30/18 First NFL reception/touchdown: at Seattle, 11/15/18 (54 yards, A.Rodgers)

CAREER TRANSACTIONS
2017 - Signed by Detroit Lions as undrafted free agent, May 16...Waived by Lions, Sept. 2...Signed by Green Bay Packers to practice squad, Dec. 5.

2018 - Re-signed by Packers as reserve/future free agent, Jan. 2. 2019 - Re-signed by Packers as exclusive-rights free agent, April 8. 2020 - Re-signed by Packers as exclusive-rights free agent, April 24. 2021 - Re-signed by Packers as restricted free agent, May 27.

| | | | REC | EIVING | | |
|------------------|-----|-----|------|--------|-----|----|
| DATE OPPONENT | P/S | NO. | YDS. | AVG. | LG | TD |
| 09/12 at Saints | Р | 2 | 8 | 4.0 | 5 | 0 |
| 09/20 Lions | P | 3 | 52 | 17.3 | 22t | 1 |
| 09/26 at 49ers | S | 1 | 6 | 6.0 | 6 | 0 |
| 10/03 Steelers | S | 2 | 8 | 4.0 | 6 | 0 |
| 10/10 at Bengals | S | 1 | 8 | 8.0 | 8 | 0 |
| 10/17 at Bears | S | 2 | 10 | 5.0 | 6 | 0 |
| 2021 TOTALS | 6-4 | 11 | 92 | 8.4 | 22t | 1 |

» Has played in 76 games with 61 starts during his career and has started games at four different positions (34 at right quard.

14 at right tackle, eight at left guard, five at left tackle).
Helped the Packers rank tied for No. 2 in the NFL in sacks allowed (21) in 2020, the fourth fewest by Green Bay in a 16-game

season, and was part of a line that allowed one sack or zero sacks in a league-best 13 games.

Started a career-high 16 games for Green Bay in 2019, opening every game at RG in his first season with the Packers.

Appeared on 99.8 percent of the offensive snaps, the highest percentage on the team in '19.

Appeared in 20 games with 11 starts for Denver from 2016-18, including 16 games played with 11 starts for the Broncos in

2018.
Played in 20 games with 14 starts for the Miami Dolphins from 2014-16, including a 2015 campaign that saw him start 12 games (all at RG).
Was selected by the Dolphins in the third round (No. 67 overall) of the 2014 NFL Draft, the highest-drafted offensive lineman to that point out of North Dakota State.

2021 SEASON: Has started all six games at RT...At New Orleans (Sept. 12): Started at RT and played all 57 snaps...Vs. Detroit ZUZ1 SEASUN: Has started all six games at R1...At New Orleans (Sept. 12): Started at RT and played all 57 snaps...Vs. Detroit (Sept. 20): Started at RT and played all 65 snaps, protecting QB Aaron Rodgers as he connected on 22 of 27 passes for 255 yards and four TDs with no INTs (145.6 rating)...At San Francisco (Sept. 26): Started and played all 63 snaps, protecting Rodgers as he was sacked just once on the evening and as he completed 23 of 33 passes for 261 yards and two TDs (113.3 rating)...Vs. Pittsburgh (Oct. 3): Started and played all 72 snaps, helping to clear the way for the Packers' season-high 131 rushing yards on 33 carries (4.0 ayg.). Protected Rodgers as he threw for 248 yards and two TDs on 20-of-36 passing...At Cincinnati (Oct. 10): Started and played all 64 snaps, helping the offense produce a 300-yard passer (Rodgers, 344), a 200-yard receiver (Davante Adams, 206) and a 100-yard rusher (Aaron Jones, 103) in the same game for the first time in team history as the Packers posted a season-high 466 total yards of offense...At Chicago (Oct. 17): Started at RT and played all 59 snaps, helping clear the way for the Packers' season-high 154 rushing yards on 31 carries (5.0 avg.). Protected Rodgers as he completed 17 of 23 passes for 195 yards and two TDs (128.0 rating).

| BILL' | Y TURNE | R'S NFL I | REGU | LAR-SEASON STATISTICS | |
|--------|----------|-----------|------|-----------------------|--|
| DATE | TEAM | GP | GS | | |
| 2014 | Dolphins | 2 | 0 | | |
| 2015 | Dolphins | 13 | 12 | | |
| 2016 | Dolphins | 5 | 2 | | |
| 2016 | Broncos | 3 | 0 | | |
| 2016 | TOTAL | 8 | 2 | | |
| 2017 | Broncos | 1 | 0 | | |
| 2018 | Broncos | 16 | 11 | | |
| 2019 | Packers | 16 | 16 | | |
| 2020 | Packers | 14 | 14 | | |
| 2021 | Packers | 6 | 6 | | |
| NFL TO | OTALS | 76 | 61 | | |

| BILL | Y TURNEF | R'S NFL | POSTS | SEASON STATISTICS |
|--------|----------|---------|-------|-------------------|
| DATE | TEAM | GP | GS | |
| 2019 | Packers | 2 | 2 | |
| 2020 | Packers | 2 | 2 | |
| NFL TO | DTALS | 4 | 4 | |

NFL debut: vs. Minnesota, 12/21/14 First NFL start: at Tennessee, 10/18/15

CAREER TRANSACTIONS
2014 - Selected by Miami Dolphins in the third round (67th overall) of '14 NFL Draft, May 9...Signed first contract, July 19.
2016 - Waived by Dolphins, Oct. 11...Claimed off waivers by Baltimore Ravens, Oct. 12...Waived by Ravens, Oct. 15...Claimed off waivers by Denver Broncos, Oct. 17.

2017 - Placed on injured reserve (hand), Oct. 17.

2018 - Re-signed by Broncos as unrestricted free agent, March 17.

2019 - Signed by Green Bay Packers as unrestricted free agent, March 14.

| DATE | OPPONENT | P/S | W/L | SCORE |
|-------------|------------|-----|-----|--------|
| 09/12 | at Saints | S | L | 3-38 |
| 09/20 | Lions | S | W | 35-17 |
| 09/26 | at 49ers | S | W | 30-28 |
| 10/03 | Steelers | S | W | 27-17 |
| 10/10 | at Bengals | S | W | 25-22+ |
| 10/17 | at Bears | S | W | 24-14 |
| 2021 TO | TALS | 6-6 | 5-1 | |
| + - Overtim | ne e | | | |
| | | | | |

Ht: 6-4 | Wt: 206 | Born: October 10, 1994 | NFL Games Played/Started: 51/35 | Acquired: D5c-18

AT A GLANCE

- First name is pronounced mar-KWEZ
- Led the NFL with an average of 20.9 yards per catch last season (33-690), the first Packer to lead the league in that category (min. two rec. per team game) since WR James Lofton (22.0) in 1984.

- (min. two rec. per team game) since WH James Lotton (22.0) in 1984.

 Has averaged 17.5 yards per catch since entering the league in 2018, No. 3 in the NFL over that span.

 Ranks No. 1 in the NFL with three TD receptions of 70-plus yards since 2019 and ranks No. 3 in the league in receptions of 40-plus yards (16) and tied for No. 3 in receiving TDs of 40-plus yards (seven) since 2018.

 His 15 receptions of 40-plus yards from 2018-20 were the second most by a Packer in his first three seasons among players whose careers began in the last 40 years, trailing only WR Greg Jennings (17).

 Is one of only three players in franchise history (WR Boyd Dowler and Lofton) to register 25-plus receptions and an average of 15-plus yards per catch in each of his first three NFL seasons.

 Has three career games with 100-plus receiving yards on three or fewer catches, the most in the NFL since 2018 and tied for the most in team bistory. the most in team history
- Posted 38 catches for 581 yards and two TDs in 2018, an average of 15.3 yards per catch that was the top mark posted by a Green Bay rookie (min. 25 rec.) since Lofton (17.8 in 1978).

2021 SEASON: Has started all three games he has played in and has recorded six catches for 76 yards (12.7 avg.) and a TD...Was placed on injured reserve (hamstring) on Oct. 2... At New Orleans (Sept. 12): Started and played 36 of 57 snaps., posting three receptions for 17 yards (5.7 avg.)...Vs. Detroit (Sept. 20): Started and appeared on 43 of 65 snaps...At San Francisco (Sept. 26): Started and played 40 of 63 snaps, hauling in three passes for 59 yards (19.7 avg.) and 3 TD. In the first quarter, came out of the slot and got behind S Jaquiski Tartt to make a 47-yard reception to the San Francisco 19. Early in the fourth quarter, caught a 12-yard TD pass from OB Aaron Rodgers to put the Packers up, 24-14, getting behind CB Deommodore Lenoir to make the grab in the corner of the end zone. Left the game in the fourth quarter (hamstring).

REGULAR-SEASON COMPARISON: RECEIVING - WASHINGTON FOOTBALL TEAM

| DATE | OPP | W/L | GP/GS | REC | YDS. | AVG. | TD | LG | TGTS | YAC |
|---------|----------|-----|-------|-----|------|------|----|----|------|-----|
| 9/23/18 | GB @ WAS | L | Р | 0 | 0 | 0 | 0 | 0 | 1 | 0 |
| TOTALS | | 0/1 | 1/0 | 0 | 0 | 0 | 0 | 0 | 1 | 0 |

MARQUEZ VALDES-SCANTLING'S NFL REGULAR-SEASON RUSHING/RECEIVING STATISTICS

| | | | | | | RUS | SHING | | | | | | |
|-------|------------------|----|----|-----|-------|------|-------|----|-----|------|------|----|----|
| DATE | TEAM | GP | GS | NO. | YDS. | AVG. | LG | TD | NO. | YDS. | AVG. | LG | TD |
| 2018 | Packers | 16 | 10 | 38 | 581 | 15.3 | 60 | 2 | 2 | 29 | 14.5 | 21 | 0 |
| 2019 | Packers | 16 | 10 | 26 | 452 | 17.4 | 74t | 2 | 2 | 9 | 4.5 | 9 | 0 |
| 2020 | Packers | 16 | 12 | 33 | 690 | 20.9 | 78t | 6 | 4 | 13 | 3.3 | 9 | 0 |
| 2021 | Packers | 3 | 3 | 6 | 76 | 12.7 | 47 | 1 | 0 | 0 | 0.0 | 0 | 0 |
| NFL T | NFL TOTALS 51 35 | | | 103 | 1,799 | 17.5 | 78t | 11 | 8 | 51 | 6.4 | 21 | 0 |

MARQUEZ VALDES-SCANTLING'S NFL POSTSEASON RUSHING/RECEIVING STATISTICS

| | | | RUSHING | | | | | | | | | | |
|--------|---------|----|---------|-----|------|------|-----|----|-----|------|------|----|----|
| DATE | TEAM | GP | GS | NO. | YDS. | AVG. | LG | TD | NO. | YDS. | AVG. | LG | TD |
| 2019 | Packers | 2 | 0 | 1 | 8 | 8.0 | 8 | 0 | 0 | 0 | 0.0 | 0 | 0 |
| 2020 | Packers | 2 | 2 | 8 | 148 | 18.5 | 50t | 1 | 0 | 0 | 0.0 | 0 | 0 |
| NFL TO | OTALS | 4 | 2 | 9 | 156 | 17.3 | 50t | 1 | 0 | 0 | 0.0 | 0 | 0 |

SINGLE-GAME HIGHS: RUSHING/RECEIVING

Rush Attempts 2 vs. Arizona Cardinals, Dec 02, 2018

1 at Chicago Bears, Jan 03, 2021

.5 more at 1

29 vs Arizona Cardinals Dec 02 2018 Rushing Yards 9 at Houston Texans, Oct 25, 2020

...1 more at 9.

21 vs. Arizona Cardinals, Dec 02, 2018 Longest Runs

9 at Houston Texans, Oct 25, 2020

...1 more at 9. Receptions 7 at Detroit Lions, Oct 07, 2018

6 at Detroit Lions, Dec 13, 2020

..2 more at 6.

Receiving Yards 149 vs. Jacksonville Jaguars, Nov 15, 2020

133 vs. Oakland Raiders, Oct 20, 2019

Longest Receptions 78t vs. Jacksonville Jaguars, Nov 15, 2020

74t vs. Oakland Raiders, Oct 20, 2019 Receiving TDs 2 at San Francisco 49ers, Nov 05, 2020

1 at San Francisco 49ers, Sep 26, 2021

8 more at 1

All-Purpose Yards 149 vs. Jacksonville Jaguars. Nov 15, 2020

133 vs. Oakland Raiders. Oct 20, 2019

Receiving Average 37.3 vs. Jacksonville Jaguars, Nov 15, 2020

34.3 vs. San Francisco 49ers, Oct 15, 2018

100-YARD RECEIVING GAMES (4): REGULAR-SEASON

| DATE | TEAM | NO. | YDS. | AVG. | LG | TD | | | | | | | | |
|----------|--|-----|------|------|-----|----|--|--|--|--|--|--|--|--|
| 10/15/18 | 49ERS | 3 | 103 | 34.3 | 60 | 0 | | | | | | | | |
| 11/04/18 | at Patriots | 3 | 101 | 33.7 | 51 | 0 | | | | | | | | |
| 10/20/19 | RAIDERS | 2 | 133 | 66.5 | 74t | 1 | | | | | | | | |
| 11/15/20 | JAGUARS | 4 | 149 | 37.3 | 78t | 1 | | | | | | | | |
| 100-YA | 100-YARD RECEIVING GAMES (1): POSTSEASON | | | | | | | | | | | | | |
| DATE | TEAM | NO. | YDS. | AVG. | LG | TD | | | | | | | | |
| 01/24/21 | BUCCANEERS | 4 | 115 | 28.8 | 50t | 1 | | | | | | | | |

NFL debut: vs. Chicago, 9/9/18 First NFL start: vs. Buffalo, 9/30/18 First NFL reception: vs. Minnesota, 9/16/18 (3 yards, A.Rodgers) First NFL TD reception: at Detroit, 10/7/18 (3 yards, A.Rodgers)

CAREER TRANSACTIONS
2018 - Selected by Green Bay Packers as third of three choices in the fifth round (174th overall) of '18 NFL Draft, April 28 (free agency compensatory pick)...Signed first contract, May 7.

| RECEIVING | | | | | | | | | | | |
|------------------|-----|-----------------|---------|--------|----|----|--|--|--|--|--|
| DATE OPPONENT | P/S | NO. | YDS. | AVG. | LG | TD | | | | | |
| 09/12 at Saints | S | 3 | 17 | 5.7 | 10 | 0 | | | | | |
| 09/20 Lions | S | 0 | 0 | 0.0 | 0 | 0 | | | | | |
| 09/26 at 49ers | S | 3 | 59 | 19.7 | 47 | 1 | | | | | |
| 10/03 Steelers | | | INJURED | RESER\ | /E | | | | | | |
| 10/10 at Bengals | | | INJURED | RESER\ | /E | | | | | | |
| 10/17 at Bears | | INJURED RESERVE | | | | | | | | | |
| 2021 TOTALS | 3-3 | 6 | 76 | 12.7 | 47 | 1 | | | | | |

AT A GLANCE

Has played in 51 games with 20 starts in three-plus NFL seasons.

Totals include 105 tackles (74 solo), one interception, 12 passes defensed, one forced fumble and 12 special teams tackles. In his lone season with the Giants (2020), played in all 16 games with a career-high 10 starts and contributed 47 tackles (28 solo), a half-sack, five passes defensed and one forced fumble.

2021 SEASON: Has played in all six games, starting one. Has logged five tackles (four solo) on defense and three tackles on special teams...At New Orleans (Sept. 12): Made his Green Bay debut, playing six defensive snaps and recording a solo tackle. Also played 21 snaps on special teams...ted for the team high...Vs. Detroit (Sept. 20): Played on 18 special teams snaps...At San Francisco (Sept. 26): Played on 21 snaps on special teams...Vs. Pittsburgh (Oct. 3): Saw an increased workload on defense, filling in for an injured Jaire Alexander (shoulder). Played 18 defensive snaps, totaling three tackles (two solo), while also adding two tackles on special teams...At Cincinnati (Oct. 10): Played on 26 defensive snaps and logged one solo tackle. Also had a tackle on special teams...At Chicago (Oct. 17): Made his first start as a Packer, opening in place of CB Kevin King (shoulder), and played on nine defensive snaps.

REGULAR-SEASON COMPARISON: DEFENSIVE - WASHINGTON FOOTBALL TEAM

| | TACKLES | | | | | | | | | | | | | | |
|---------|-----------|-----|-------|-----|------|------|------|------|-----|-----|----|-----|----|----|----|
| DATE | OPP | W/L | GP/GS | TOT | SOLO | ASST | SACK | YDS. | INT | TFL | PD | QBH | TD | FF | FR |
| 11/8/20 | NYG @ WAS | W | S | 6 | 4 | 2 | 0.5 | 7.5 | 0 | 0 | 0 | 1 | 0 | 0 | 0 |
| TOTALS | | 1/0 | 1/1 | 6 | 4 | 2 | 0.5 | 7.5 | 0 | 0 | 0 | 1 | 0 | 0 | 0 |

| ISAA | C YIADO | M'S NFL R | REGI | ULA | ۱R- | -SE | AS | ON | DEI | FEN | SIVI | E S | TAT | IS' | TIC | S | | | | | | | | | | | |
|---------|---------|-----------|------|-----|-----|-----|-----|-----|-----|---------------|------|-----|-----|-----|-----|----|----|----|----|-----|-----|----|---|----|----|---|---|
| TACKLES | | | | | | | | | | INTERCEPTIONS | | | | | | ST | | | | | MIS | SC | | | | | |
| YEAR | TEAM | GP | GS | TK | S | Α | TFL | YDS | SK | YDS | QBH | NO | YDS | LG | TD | PD | FF | FR | ΓD | YDS | TK | S | Α | FF | FR | S | Α |
| 2018 | Broncos | 13 | 1 | 17 | 14 | 3 | 0 | 0 | 0.0 | 0.0 | 0 | 1 | 4 | 4 | 0 | 3 | 0 | 0 | 0 | 0 | 3 | 3 | 0 | 0 | 0 | 0 | 0 |
| 2019 | Broncos | 16 | 8 | 38 | 28 | 10 | - 1 | 9 | 0.0 | 0.0 | 0 | 0 | 0 | 0 | 0 | 4 | 0 | 0 | 0 | 0 | 5 | 4 | 1 | 0 | 0 | 0 | 0 |
| 2020 | Giants | 16 | 10 | 45 | 28 | 17 | 0 | 0 | 0.5 | 7.5 | 1 | 0 | 0 | 0 | 0 | 5 | 1 | 0 | 0 | 0 | 1 | 1 | 0 | 0 | 0 | 0 | 0 |
| 2021 | Packers | 6 | 1 | 5 | 4 | 1 | 0 | 0 | 0.0 | 0.0 | 0 | 0 | 0 | 0 | 0 | 0 | 0 | 0 | 0 | 0 | 3 | 3 | 0 | 0 | 0 | 0 | 0 |
| NFL T | OTALS | 51 | 20 | 105 | 74 | 31 | 1 | 9 | 0.5 | 7.5 | 1 | 1 | 4 | 4 | 0 | 12 | 1 | 0 | 0 | 0 | 12 | 11 | 1 | 0 | 0 | 0 | 0 |

Tackles For Loss

Interception Return Yards

Special Teams Tackles

Interceptions

1 vs. Chicago Bears, Sep 15, 2019

1 at Chicago Bears, Sep 20, 2020

...8 more at 1.

1 vs. Los Angeles Chargers, Dec 30, 2018

4 vs. Los Angeles Chargers, Dec 30, 2018

2 vs. Pittsburgh Steelers, Oct 03, 2021

SINGLE-GAME HIGHS: DEFENSIVE

Total Tackles 8 vs. Tampa Bay Buccaneers, Nov 02, 2020 8 vs. San Francisco 49ers, Sep 27, 2020

...1 more at 8.

Sacks 0.5 at Washington, Nov 08, 2020 Passes Defensed 2 at Seattle Seahawks, Dec 06, 2020

2 vs. Oakland Raiders, Dec 29, 2019

Forced Fumbles 1 at Los Angeles Rams, Oct 04, 2020

NFL debut: at Baltimore, 9/23/2018

First NFL start: at San Francisco, 12/9/2018 First NFL INT: vs. L.A. Chargers, 12/30/2018 (P. Rivers)

CAREER TRANSACTIONS

- Originally a third-round (99th pick overall) draft choice by the Denver Broncos in 2018.

- Traded to the Giants for a seventh-round draft choice on Sept. 3, 2020.

- Acquired from Giants for CB Josh Jackson on Aug 18, 2021.

| 2021 | GAG REGU | JLAK SEA | SUN | PF | ucn | | 3) | | | |
|--------|------------|----------|------|-----|-----|-----|------------|----|----|----|
| DATE | OPPONENT | P/S | TKSA | SK | YDS | INT | ΡĎ | FF | FR | TD |
| 09/12 | at Saints | Р | 110 | 0.0 | 0.0 | 0 | 0 | 0 | 0 | 0 |
| 09/20 | Lions | P | 000 | 0.0 | 0.0 | 0 | 0 | 0 | 0 | 0 |
| 09/26 | at 49ers | Р | 000 | 0.0 | 0.0 | 0 | 0 | 0 | 0 | 0 |
| 10/03 | Steelers | P | 321 | 0.0 | 0.0 | 0 | 0 | 0 | 0 | 0 |
| 10/10 | at Bengals | Р | 110 | 0.0 | 0.0 | 0 | 0 | 0 | 0 | 0 |
| 10/17 | at Bears | S | 000 | 0.0 | 0.0 | 0 | 0 | 0 | 0 | 0 |
| 2021 T | OTALS | 6-1 | 541 | 0.0 | 0.0 | 0 | 0 | 0 | 0 | 0 |
| | | | | | | | | | | |