

# WEEKLY MEDIA INFORMATION PACKET

GREEN BAY PACKERS AT KANSAS CITY CHIEFS

SUNDAY, NOV. 7, 2021 3:25 P.M. CT ARROWHEAD STADIUM



Packers Communications • Lambeau Field Atrium • 1265 Lombardi Avenue • Green Bay, WI 54304 920/569-7500 • 920/569-7201 fax

Jason Wahlers, Sarah Quick, Tom Fanning, Nathan LoCascio

#### VOL. XXIII; NO. 14



GREEN BAY (7-1) KANSAS CITY (4-4) Sunday ● Nov. 7 ● 3:25 p.m. CT Arrowhead Stadium



#### PACKERS AND CHIEFS MEET IN KANSAS CITY

The Green Bay Packers play their fourth road contest over a five-game stretch when they go to Kansas City to play the Chiefs.

- It is the second game at Arrowhead Stadium in the last three seasons for Green Bay, with the Packers winning, 31-24, in 2019. It marks the 13th regular-season game between the Packers and Chiefs. Green Bay has won three of the last four games against the Chiefs, including two of the last three at Kansas City.

- THE FIRST EIGHT
  At 7-1 (.875), the Packers are tied with the Arizona Cardinals and Los Angeles Rams for the best record in
- Cardinals and Los Angeles Rams for the best record in the NFL this season. Dating back to 1970, this is the sixth time Green Bay has started a season 7-1 or better (1996, 2002, 2007, 2011, 2019). The Packers are on a seven-game winning streak, the longest current streak in the NFL and the longest for Green Bay since 2011 (13). It is the first time since 1963 (eight) that the Packers lost its season opener and then won seven-plus straight names

- games. This marks the second time under Head Coach **Matt** LaFleur that Green Bay has started the season 7-1
- (2019). The Packers are the **only team in the NFL** to win at least seven of its first eight games twice over the last three seasons
- three seasons. Dating back to 1940, it is just the second time the Packers have won at least seven of their first eight games two times in the span of three seasons (8-0 in 1962 and 7-1 in 1963) according to Stathead.com. Over that span, it is also just the third time Green Bay has won at least six of the first eight contests (7-1, 6-2, 7-1) in three consecutive seasons (6-2 in 1961, 8-0 in 1962, 7-1 in 1963 / 7-1 in 1996, 6-2 in 1997, 6-2 in 1998).

- AGAINST THE AFC
   The Packers are facing their third AFC opponent of the season, having previously defeated the Pittsburgh Steelers in Week 4 and the Cincinnati Bengals in Week 5.
   In each of the first two seasons (2019-20) under Head Coach Matt LaFleur, Green Bay has finished 3-1 against the AFC, with a combined point differential of plus-63.
   Dating back to 2019, Green Bay is 8-2 against AFC opponents, an .800 winning percentage that ranks No. 1 in the NFL over that span.

- the NFL over that span. Green Bay ranks No. 3 in the NFL in points per game (29.3) against AFC opponents since 2019. The Packers have scored over 30 points in five games against AFC teams since 2019, tied for No. 2 among
- Against AFC teams since 2019, tied for No. 2 among NFC teams over that span. OB Aaron Rodgers has registered a passer rating of 100-plus in seven of the last 10 games he has played against AFC teams (2019-21), throwing 27 touchdowns and four interceptions in those contests. The Packers are 8-2 in Rodgers' last 10 starts against AFC opponents. Rodgers ranks No. 2 in the NFL with a passer rating of 117.3 against AFC teams since 2019 (min. 200 pass att ).
- att )
- In his last 12 games played versus AFC opponents, RB Aaron Jones has recorded nine TDs (six rushing and three receiving).

#### WITH THE CALL

FOX Sports, now in its 28th season as an NFL network television partner, will broadcast the game.



- Play-by-play man Joe Buck joins analyst Troy Aikman with Erin Andrews and Tom Rinaldi reporting from the sidelines.
- Compass Media Networks will air the game on radio across the country. Bill Rosinski (play-by-play) and Brian Baldinger (analyst) will call the action.

**REGULAR-SEASON WEEK 9** 

- Milwaukee's WTMJ (620 AM), airing Green Bay games since November 1929, heads up the Packers Radio Network that is made up of 49 stations in four states. For a full listing of radio affiliates, go to www.packers.com. Wayne Larrivee (play-by-play) and two-time Packers Pro Bowler Larry McCarren (analyst) call the action. McCarren first joined the team's broadcasts in 1995 and enters his 26th season calling Packers games. After originally being paired together in 1999, McCarren and Larrivee enter their 23rd season of broadcasts together. They surpassed Jim Irwin and Max McGee for the most regular-season and postseason games broadcast for the Packers with 313 at the 2018 season opener against Chicago. Both McCarren and Larrivee are members of the Wisconsin Broadcasters Hall of Fame.
- The broadcast is also available on Sirius Satellite Radio (WTMJ feed).

REGULAR SEASON			
Date	Opponent	Time (CT) TV/At	<u>t.</u>
Sun., Sept. 12	at New Orleans Saints (in Jax.)	L, 3-38 35,24	12
Mon., Sept. 20	DETROIT LIONS	W, 35-17 77,24	10
Sun., Sept. 26	at San Francisco 49ers	W, 30-28 69,85	53
Sun., Oct. 3	PITTSBURGH STEELERS	W, 27-17 78,28	31
Sun., Oct. 10	at Cincinnati Bengals	W, 25-22 (OT) 64,19	95
Sun., Oct. 17	at Chicago Bears	W, 24-14 62,33	32
Sun., Oct. 24	WASHINGTON	W, 24-10 78,21	9
Thu., Oct. 28	at Arizona Cardinals	W, 24-21 63,69	96
Sun., Nov. 7	at Kansas City Chiefs	3:25 p.m. FC	X
Sun., Nov. 14	SEATTLE SEAHAWKS	*3:25 p.m. CB	S
Sun., Nov. 21	at Minnesota Vikings	*12 p.m. FO	Х
Sun., Nov. 28	LOS ANGELES RAMS	*3:25 p.m. FO	Х
	BYE WEEK		
Sun., Dec. 12	CHICAGO BEARS	*7:20 p.m. NB	С
Sun., Dec. 19	at Baltimore Ravens	*12 p.m. FO	Х
Sun., Dec. 25	CLEVELAND BROWNS	3:30 p.m. FOX/NFL	N
Sun., Jan. 2	MINNESOTA VIKINGS	*7:20 p.m. NB	C
Sun., Jan. 9	at Detroit Lions	*12 p.m. FC	Х
*-Start time and broadcast may shift due to NEL flexible scheduling			

and broadcast may shift due to N

#### NFL POSTSEASON DATES

Jan. 15-16	AFC and NFC Wild Card Playoffs
Jan. 22-23	AFC and NFC Divisional Playoffs
Jan. 30	AFC and NFC Championship Games
Feb. 6	Pro Bowl, Allegiant Stadium, Las Vegas
Feb. 13	Super Bowl LVI, SoFi Stadium, Inglewood, Calif.



### THE DOPE SHEET

### HEAD COACH MATT LAFLEUR

#### LAFLEUR LEADS THE PACK

Head Coach **Matt LaFleur** (la-flew-er) has led the Packers to back-to-back NFC North titles.

- According to the Elias Sports Bureau, LaFleur was the sixth head coach since 1970 to lead their team to the conference championship game in both of his first two seasons as a head coach, joining Jim Harbaugh (2011-12), Rex Ryan (2009-10), Barry Switzer (1994-95), George Seifert (1989-90) and Don McCafferty (1970-71).
- LaFleur is just the second NFL head coach since the league went to a divisional format in 1967 to win 13-plus games and a division title in both of his first two seasons (2019-20), joining Seifert (1989-90).
- Dating back to 2019, the Packers have the best regular-season record in the NFL:

	Regular-Season
<u>Team</u>	Record (Since 2019)
1. Green Bay	33-7 (.825)
2t. Baltimore	30-9 (.769)
2t. New Orleans	30-9 (.769)
<ol> <li>Kansas City</li> </ol>	30-10 (.750)
5. Buffalo	28-11 (.718)

- LaFleur has a 33-7 regular-season record (.825), tying for the second-most wins by a head coach in his first 40 regular-season games (Guy Chamberlin, 34; Paul Brown, 33).
- LaFleur reached 30 wins in his first 37 games as a head coach, tied for the third fastest in NFL history to reach the 30-win mark (Elias Sports Bureau):

	Fewest Games	
Head Coach	To Reach 30 Wins	
1. Guy Chamberlin	35	
2. George Seifert	36	
3t. Matt LaFleur	37	
3t. Paul Brown	37	

- LaFleur led Green Bay to a 20-5 record in his first 25 regular-season games, which tied for No. 4 in NFL history for the most wins by a head coach in his first 25 regular-season games (Elias Sports Bureau).
- LaFleur (26-6) posted the most regular-season wins by a Packer head coach in his first two seasons (Mike Sherman and Mike McCarthy, 21 each).
- LaFleur (26) posted the second-most wins in NFL history by a coach in his first two seasons behind only Seifert (28 in 1989-90).
- LaFleur has not lost back-to-back games as a head coach.
- LaFleur guided the Packers to 26 wins in 2019-20 after the Packers won 13 games in 2017-18. That was the biggest two-season win improvement by a head coach in franchise history from the two seasons prior to him taking over, eclipsing the previous mark held by Vince Lombardi (15 victories in 1959-60 after the Packers won four games in 1957-58).
- LaFleur led the biggest one-year win improvement in franchise history in 2019:

Seasons	Win Improvement
1. 2018 (6) to 2019 (13	s) +7
2t. 1928 (6) to 1929 (12)	+6
2t. 1958 (1) to 1959 (7)	+6
2t. 1971 (4) to 1972 (10)	+6
2t. 1988 (4) to 1989 (10)	+6

- LaFleur is now 13-1 in the NFC North (.929) after a victory over Chicago in Week 6, joining Steve Mariucci as the only NFL coaches to win 13 of their first 14 games in the division (Elias Sports Bureau).
- LaFleur's winning percentage of .917 (11-1) against division opponents in 2019-20 tied for the second best by a coach in his first two seasons as head coach, dating back to 1970 (Mike Tomlin, 11-1, .917 in 2007-08 / Mariucci, 15-1, .938 in 1997-98).
- Among head coaches who began their career since 1970, LaFleur is the first one to win their first seven road divisional games (Elias Sports Bureau).
- Dating back to 2019 (including playoffs), LaFleur has led the Packers to a 17-4 record (.810) in games decided by single digits.
- Green Bay has forced two-plus turnovers in six of its last seven games. Under LaFleur, the Packers are 17-1 (.944) when posting two-plus takeaways in a game and have a plus-33 turnover margin (44/11) in those 18 contests.
- The Packers are 26-0 under Lafleur when they win the takeaway battle. In those 26 wins, Green Bay has turned the ball over a total of seven times and created 51 turnovers for a turnover differential of plus-44. The Packers have scored 791 points in those 26 wins (30.4 ppg) while allowing 487 points (18.7 ppg), and have scored 30-plus points in 15 of those 26 games.
- Under LaFleur, Green Bay is 30-1 when forcing at least one turnover, a .968 winning percentage that ranks No. 1 in the NFL since 2019.
- Dating back to 2019, the Packers lead the league with 23 zero-giveaway games (Tennessee is No. 2 with 15). Green Bay has won 17 straight games when they don't turn the ball over.
- Under LaFleur, Green Bay had six players register 30-plus receptions in 2019-20, marking the first time in franchise history that Green Bay had six players with 30-plus catches in back-to-back seasons.
- ► LaFleur recorded the best home winning percentage by a Packers head coach in his first two seasons since 1921:

	Home Record	
Head Coach	In First Two Seasons	
1. Matt LaFleur, 20	19-20 14-2 (.875)	
2. Mike Sherman, 200	0-01 13-3 (.813)	
3. Mike Holmgren, 199	92-93 12-4 (.750)	

- 2019-20 was the first time Green Bay won seven-plus games in back-to-back seasons at Lambeau Field since doing it in three straight seasons from 2010-12.
- LaFleur (13-3) finished with the most NFL wins by a Packer head coach in their first season:

	Regular-Season
Head Coach, 1st Season	Record
1. Matt LaFleur, 2019	13-3
2t. Mike Holmgren, 1992	9-7
2t. Mike Sherman, 2000	9-7

- LaFleur (13-3) tied for the third-most wins by an NFL head coach in their first season (Jim Caldwell, IND, 2000, 14.2 / Original Caldwell, IND,
- 2009, 14-2 / Seifert, SF, 1989, 14-2 / Jim Harbaugh, SF, 2011, 13-3 / Mariucci, SF, 1997, 13-3).
- ► LaFleur joined Jim Caldwell and Mariucci as the only head coaches with 13-plus wins to go undefeated in their division in their first season.



Two years after he co-founded the Packers with Curly Lambeau, George Calhoun began writing a piece called The Dope Sheet, which served as the official press release from 1921-24.

#### **NOTES FROM WEEK 8 AT ARIZONA**

DOPE SH

- The Packers improved to 7-1 on the season with a 24-21 victory over the Cardinals in Arizona last Thursday.
- Per the Elias Sports Bureau, it was the first time since 1934 (Detroit Lions, 10-0) that Green Bay beat a team that entered the matchup undefeated (7-0) with seven or more wins.
- It was the 10th win a row in prime time for Green Bay, further extending the Packers' longest streak since 2000 and the longest in the NFL since the Pittsburgh Steelers had an 11-game streak from 2015-18.
- Green Bay, currently on a seven-game winning streak, has put together at least a six-game winning streak for the second consecutive season (Weeks 12-17 in 2020), marking the second time (2015-16) since 1970 that the Packers registered winning streaks of six-plus games in back-to-back seasons.
- According to the Elias Sports Bureau, the Packers are the first team in NFL history to lose a game by 35-plus points and then win their next seven games in a season.
- The Packers have allowed 28 points or less in seven straight games, the longest single-season streak for Green Bay since 2010 (13 straight games).
- Green Bay finished with a turnover differential of plus-3, improving to 26-0 under Head Coach Matt LaFleur when winning the turnover battle (4-1 when even and 3-6 when minus). Green Bay's 26 games with a positive turnover differential since 2019 rank No. 1 in the NFL over that span.
- The Packer's are tied for No. 2 in the NFL this season in turnover differential:

Team	Turnover Differential
1. Buffalo	plus-13
2t. Green Bay	plus-8
2t. Indianapolis	plus-8
4. New Orleans	plus-7
5. L.A. Rams	plus-6

Since 2019, the Packers rank No. 2 in the NFL in turnover differential:

Team Turnover	Differential (Since 2019)
1. New Orleans	plus-31
2. Green Bay	plus-27
3. New England	plus-25
4. Buffalo	plus-21
5t. Indianapolis	plus-20
5t. Seattle	plus-20

- Week 8 marked the seventh game this season the Packers have won the turnover differential, No. 1 in the NFL. Green Bay is 7-0 this season when winning the turnover battle.
- The Packers streak of seven games with a positive turnover differential is tied for the longest streak in team history (2015, 1989-90, 1972-73, 1964) according to the Elias Sports Bureau, and is the longest singleseason streak in the NFL since Pittsburgh in 2019.
- Green Bay is tied for No. 5 in the NFL in giveaways (six) this season. The Packers lead the NFL in giveaways (30) since 2019 (New Orleans is No. 2 with 31).
- The Packers have posted a takeaway in seven straight games, their longest single-season streak since 2017 (11 games).
- The Packer's are tied for No. 3 in the NFL with 14 takeaways this season.
- CB Ras'ul Douglas picked off QB Kyler Murray in the end zone with 12 seconds remaining seal the win for Green Bay. Green Bay is tied for No. 7 in the NFL with nine INTs this season.
- The Packers have had eight different players register an INT this season, tied for No. 1 in the NFL (Tampa Bay Buccaneers). It is the first time the Packers have had eight different players post an INT in the first eight games of a season since 2014.

- Green Bay has registered an interception in each of the last seven games. The Packers lead the league in games with at least one INT this season (seven).
- Green Bay ranks in the top 10 in the NFL in both total yards allowed/game and points allowed/game:

Team Total	Yards Allowed Per Game
1. Buffalo	269.0
2. Carolina	295.6
<ol><li>Cleveland</li></ol>	304.9
4. Arizona	319.0
<ol><li>San Francisco</li></ol>	324.0
<ol><li>Denver</li></ol>	325.8
7. Green Bay	331.8

Team	Points Allowed Per Game
1. Buffalo	15.6
<ol><li>Denver</li></ol>	17.1
<ol><li>Arizona</li></ol>	17.3
4. New Orleans	18.3
5. Carolina	19.9
<ol><li>Pittsburgh</li></ol>	20.3
<ol><li>Cincinnati</li></ol>	20.4
<ol><li>New England</li></ol>	20.5
9. Green Bay	20.9

- The Packers defense also ranks in the top 10 in the league in pass yards per game allowed (216.8, No. 6), pass yards per play allowed (6.38, No. 6), sacks/pass attempt (7.35%, t-No. 8) and interception rate (3.31%, No. 7).
- Green Bay ran the ball for 151 yards on 34 carries (4.4 avg.), controlling the clock for a season-high 37:35. The Packers rank No. 9 in the NFL this season in average time of possession (31:18).
- time of possession (31:18).
   The Packers ran for 150-plus yards for the second time in three games and for 100-plus yards for the fifth time in the last six games.
- Since 2019, Green Bay is tied for No. 4 in the NFL in games with 150-plus rushing yards on fewer than 35 attempts (eight), and the Packers are 8-0 in those contests.
- QB Aaron Rodgers passed for 184 yards and two TDs in Week 8. In his last nine regular-season starts in prime-time games, Rodgers has completed 202 of 276 passes for 2,200 yards and 28 TDs with one INT for a passer rating of 128.6.
- Rodgers leads the NFL with six games with mulitple TD passes/zero INTs this season. Rodgers also leads the league since the start of 2020, with his 17 games six more than any other player over that span.
   The Packers improved to 27-0 when they record 33-plus
- The Packers improved to 27-0 when they record 33-plus carries with Rodgers as the starting QB.
- WR Randall Cobb registered two receiving TDs at Arizona. It was his second game this season with two TD receptions, tied for No. 3 in the NFL.
- Cobb (487) is two receptions shy of passing Don Hutson (488) for No. 6 on the all-time franchise list.
- LB De'Vondre Campbell finished No. 2 on the team with seven tackles (four solo) in Week 8. Campbell ranks No. 5 in the NFL in total tackles (75), No. 3 in the league in solo tackles (49) and is tied for No. 8 in the NFL in forced fumbles (two).
- P Corey Bojorquez punted the ball three times for a gross average of 51.3 yards per punt, a net average of 46.7 yards per punt with a long of 58 yards and two punts landing inside the 20-yard line. Bojorquez ranks in the top 10 in the NFL this season in net punting average (43.3, No. 7) and gross punting average (47.8, t-No. 7).
- Dating back to 1976 when net punting was first recorded, Bojorquez is the first Green Bay punter to register a 45-plus net average in three straight games (according to the Elias Sports Bureau).

THE DOPE SHEET

#### **ON THE ROAD**

Green Bay has performed well on the road over the last few years. So far this season, the Packers are 4-1 (.800).

- The Packers have won four straight games on the road, the longest single-season streak by Green Bay since a seven-game road winning streak in 2011.
- Green Bay ranks No. 4 in the NFL in road record this season:

Team Roa	d W-L Record (2021)	Pct.
1t. Arizona	4-0	1.000
1t. L.A. Rams	4-0	1.000
1t. New England	3-0	1.000
4. Green Bay	4-1	.800
5t. Four teams	3-1	.750

- Green Bay went 6-2 in each of the first two seasons (2019-20) under Head Coach Matt LaFleur, marking the first time in franchise history that the Packers won six-plus road games in back-to-back seasons.
- The 6-2 (.750) road records by Green Bay in 2019-20 marked just the fourth and fifth times since 1978 (7-1 in 2011 / 6-2 in 2007 and 2004), when the NFL went to a 16-game schedule, that Green Bay won six-plus road games in the regular season (pro-football-reference.com).
- The Packers were one of five NFL teams (Baltimore, Buffalo, Kansas City, New Orleans) to win at least six road games in 2019 and in 2020.
- In 2019-20, the Packers had a regular-season road winning streak of five, the team's longest since 2011 and tied for the third longest since the NFL/AFL merger.
- Dating back to 2019, the Packers rank No. 4 in the NFL in road winning percentage:

Team Road W-L	Record (Since 2019)	Pct.
<ol> <li>Kansas City</li> </ol>	17-3	.850
2. New Orleans	16-4	.800
<ol><li>Baltimore</li></ol>	15-4	.789
4. Green Bay	16-5	.762
5. San Francisco	15-5	.750
6. Buffalo	14-5	.737
7t. Seattle	14-6	.700
7t. Tennessee	14-6	.700

QB Aaron Rodgers ranks No. 4 among active players (min. 670 pass att.) in road passer rating:

<u>Player</u>	Road Passer Rating
1. Patrick Mahomes,	KC 110.3
2. Deshaun Watson, H	HOU 102.1
3. Russell Wilson, SE	A 99.7
4. Aaron Rodgers,	, GB 99.4
5. Tom Brady, NE/TB	96.6

Rodgers has thrown for a passer rating of 100-plus in 10 of the last 13 regular-season road games (min. 15 pass att.), ranking No. 1 in the NFL since the start of the 2020 season:

Road Games With 100-Plus		
<u>Season</u>	Passer Ratin	ng (Since 2020)
1. Aaron Rod	gers, GB	10
2. Tom Brady, T	В	9
3t. Josh Allen, E	BUF	7
3t. Kirk Cousins	, MIN	7
3t. Patrick Maho	omes, KC	7
3t. Matthew Stat	fford, DET/LAR	R 7

- Rodgers recorded a three-game streak of throwing three plus TDs/zero INTs in road division games (2020, Weeks 14 and 17 / 2021, Week 6) tied with Tom Brady (2007) for the longest streak of all-time (Elias Sports Bureau).
- Rodgers has thrown three-plus TD passes in seven of the last 13 road contests, the most in the NFL since the start of the 2020 season:

Road Games With Three-Plus			5
Season	TD Passe	es (Since 2020)	
1. Aaron Roo	dgers, GB	7	
2t. Josh Allen,	BUF	5	
2t. Tom Brady,	ТВ	5	
2t. Joe Burrow	, CIN	5	
2t. Justin Herb	ert, LAC	5	
2t. Patrick Mah	omes, KC	5	

- Since 2020, WR Davante Adams leads the NFL in receptions (95) and receiving yards (1,336) on the road and is tied for No. 2 in receiving TDs (10).
- In four road games this season, Adams has posted 32 receptions for 483 yards, leading the NFL in both categories.
- Since 2000, Green Bay is one of only six NFL teams to have a regular-season road record above .500:

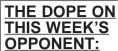
Team	W-L Record	Pct.
1. New England	112-59-0	.653
2. Pittsburgh	99-71-1	.579
3. New Orleans	99-73-0	.573
4. Philadelphia	97-75-1	.561
5. Indianapolis	95-77-0	.550
6. Green Bay	93-80-0	.535
7t. Dallas	82-90-0	.477
7t. Denver	82-90-0	.477
7t. Tennessee	82-90-0	.477

#### ANOTHER NICE OCTOBER

- Green Bay was one of two NFL teams to be undefeated in October this season (Dallas Cowboys, 4-0), and was the only team to win five games in the month (5-0). It was the fourth time in team history that the Packers went 5-0 in the month of October (1932, 1937, 1961).
   Under Head Coach Matt LaFleur, the Packers are 11-1
- Under Head Coach Matt LaFleur, the Packers are 11-1 in the month of October, a .917 winning percentage that ranks No. 1 in the NFL since 2019 (New Orleans, 10-1, .909).
- Green Bay is 5-0 at home in the month of October under LaFleur and is the only NFL team to be undefeated at home in October since 2019.
- The Packers are 6-1 on the road in October since 2019, an .857 winning percentage that ranks No. 3 in the league over that span.
- The Packers have a plus-77 point differential in October since 2019, No. 7 in the NFL.
   Dating back to 2019, QB Aaron Rodgers ranks in the
- Dating back to 2019, QB Aaron Rodgers ranks in the top 10 in the NFL in the month of October (min. 67 pass att.) in passer rating (110.6, No. 2), TD passes (29, No. 2), yards per attlempt (8.00, No. 9), 25-plus yards completions (29, t-No. 3), completions (273, No. 6) and TD/INT percentage (7.25, No. 2) according to Stats Pass.
- Among quarterbacks with 600-plus pass attempts, Rodgers has the top passer rating in October in NFL history:

<u>Player</u>	October Passer F	Rating
1. Aaron Rodgers	, GB 108.4	
2. Russell Wilson, SE	A 102.5	
3. Dak Prescott, DAL	102.0	

RB Aaron Jones has posted 11 total TDs in the month of October since 2019, tied for No. 3 in the NFL over that span.



HE DOPE SHEET



Packers at Kansas City: Regular season, all-time: 4-7-1 All-time, postseason; 1-0 All-time, in Kansas City: 3-4 Streaks: Green Bay has won three of the last four dating back to 2007. Last meeting, regular season: Oct. 27, 2019, Arrowhead Stadium, Packers won, 31-24

#### **COACHES CAPSULES**

Matt LaFleur: 33-7-0, .825; (2-2 postseason); 3rd NFL season Andy Reid: 225-134-1, .626; 23rd NFL season Head to Head: LaFleur 1-0 vs. Reid vs. Opponent: LaFleur 1-0 vs. Kansas City; Reid 5-4 vs. Packers (including 1-1 in postseason and his

Philadelphia coaching tenure)

MATT LaFLEUR ... In his third season as the Packers' 15th head coach.

- Packers' 15th head coach.
  In his 13th season in the NFL, having previously served as an offensive coordinator for two seasons (Los Angeles Rams, 2017, Tennessee Titans, 2018), a quarterbacks coach for six seasons (Washington Football Team, 2010-13; Atlanta Falcons, 2015-16), and an offensive assistant for two seasons (Houston Texans, 2008-09).
  In his first two seasons leading the Packers, has authored one of the greatest starts to a head-coaching career in NFL history. For the second consecutive season in 2020, led Green Bay to a 13-3 record and captured the NFC North crown while also earning the No. 1 seed in the NFC for the first time since 2011. It was just the second time in team history that the Packers had won 13-plus games in back-to- back seasons (13-3 in 1996 and 1997). 997
- 1997). According to the Elias Sports Bureau, was the sixth head coach since 1970 to lead his team to the conference championship game in both of his first two seasons as a head coach, joining Jim Harbaugh (2011-12). Rex Ryan (2009-10), Barry Switzer (1994-95), George Seifert (1989-90) and Don McCafferty (1970-71). Became just the second NEL head coach since the
- Became just the second NFL head coach since the league went to a divisional format in 1967 to win
- 13-plus games and a division tille in both of his first two seasons, joining Seifert (1989-90). In his first season leading the Packers in 2019, became the first coach in club history to lead the team to the playoffs in his debut season. Also led the largest one-year win improvement in team his-tory (plus-seven wins).

- ANDY REID...In his ninth season as head coach, being hired by Kansas City on January 7, 2013. ► His 242 NFL wins as head coach (including playoffs) rank fifth all-time and trailing only Bill Belichick among active coaches.
- Led Kansas City to its first Super Bowl victory in 50 years and his first as a head coach when the Chiefs defeated San Francisco, 31-20, after the 2019 sea-
- Guided Kansas City to its greatest single-season turnaround in club history in 2013 with an 11-5 record, a nine-win swing from 2012, in his first year with the team.

#### THE PACKERS-CHIEFS SERIES

- The first meeting between the teams came in January 1967, when the NFL champion Packers met the AFL champion Chiefs in the first-ever Super
- The AFL champion Charles in the first-ever Super Bowl, won by Green Bay, 35-10. The Packers ended a five-game losing streak in the series when they defeated the Chiefs, 33-22, at Arrowhead Stadium in 2007. Green Bay's 38-28 victory over Kansas City in 2015 marked the Packers 'first regular-season win vs. the Chiefs at home in series history.

#### LAST MEETING, REGULAR SEASON

- Oct. 27, 2019, Arrowhead Stadium, Packers won, 31-24 RB Aaron Jones had a career-high 159 receiving vards (his only 100-yard receiving game) on a career-high seven receptions with two receiving TDs.
- QB Aaron Rodgers completed 23 of 33 passes for 305 yards and three TDs (129.0 qb rating). With the game tied at 24 in the fourth guarter,
- Rodgers connected with Jones down the left sideline for a 67-yard TD pass (longest reception of career), which gave the Packers the lead for good.

#### NOTABLE CONNECTIONS

Green Bay general manager Brian Gutekunst worked for the Chiefs as a scouting assistant for one season (1998)...Packers executive vice president/director of football operations Russ Ball, a native of Moberly, Mo., worked for the Chiefs for 10 seasons (1989-98), the final two in football operations. Ball also played center at Central Missouri and later served as head strength and conditioning coach for the Missouri Tigers from 1982-89 and earned his master's degree from Missouri in 1990...Chiefs head coach Andy Reid served as the tight ends/assistant offensive line coach for five seasons and quarterbacks coach for two seasons in Green Bay under head coach Mike Holmgren. Reid and the Packers appeared in back-toback Super Bowls during his tenure, winning Super Bowl XXXI....Packers outside linebackers coach Mike Smith spent three seasons (2016-18) on Reid's staff in Kansas City...Smith was on the Texas Tech coaching staff when Chiefs QB Patrick Mahomes played for the Red Raiders...Chiefs outside linebackers coach Ken Flaiole spent one season with the Packers (1998) as a defensive assistant/quality control coach...Packers offensive coordinator Nathaniel Hackett's father, Paul, was the offensive coordinator for the Chiefs from 1993-97...Chiefs strength and conditioning coach Barry Rubin spent 11 seasons (1995-2005) on Green Bary's coaching staff...Kansas City director of pro personnel Tim Terry spent 13 seasons in the Packers' pro personnel department, serving as a pro personnel assistant from 2005-07 and then as assistant director of pro personnel (2008-16)...Packers national scout Sam Seale's son, Ricky Seale, is an NFS scout for the Chiefs...Packers assistant offensive line coach Luke Butkus held the same role with the Chicago Bears (2007-09), where he coached with Chiefs assistant head coach/special teams coordinator Dave Toub, who was coaching special teams for the Bears (2004-12). Chiefs practice squad DB Josh Jackson originally entered the NFL as a second-round pick by the Green Bay Packers in 2018...Chiefs offensive line coach Andy Heck held the same title with the Jacksonville Jaguars, where Packers TE Marcedes Lewis was on the roster... Packers director of player engagement Grey Ruegamer (1999) and assistant special teams coach Rayna Stewart (1998) played with Chiefs defensive backs/ cornerbacks coach Sam Madison in Miami. Ruegamer and Madison also played together with the N.Y. Giants, where they won Super Bowl XLII...Chiefs defensive backs coach Dave Merritt was on the Giants' coaching staff during Ruegamer and Madison's tenure...Chiefs assistant strength and conditioning coach/director of sport science Ryan Reynolds held the same position at UCLA when Packers DL Kenny Clark was on the Bruins' roster...Packers DL Dean Lowry and DL Tyler Lancaster played at Northwestern when Chiefs pass game analyst/assistant quarterbacks coach David Girardi was a defensive graduate assistant...Chiefs college and pro scout Jason Lamb was a pro personnel intern with the Packers in 2013...Chiefs national football scout Cassidy Kaminski was born in Green Bay and served as the wide receivers/quality control coach at St. Norbert College in De Pere, Wis., from 2014-16.

**THE DOPE SHEET** 

	NFL Regular-Season Rank		
	Record	<u>Offense</u>	<b>Defense</b>
at New Orleans Saints	(5-2)	29	10
Detroit Lions	(0-8)	26	24
at San Francisco 49ers	(3-4)	13	5
at Minnesota Vikings	(3-4)	7	20
Pittsburgh Steelers	(4-3)	24	11
Cincinnati Bengals	(5-3)	14	17
Chicago Bears	(3-5)	32	15
Washington Football Team	(2-6)	18	27
at Arizona Cardinals	(7-1)	8	4
at Kansas City Chiefs	(4-4)	4	29
Los Angeles Rams	(7-1)	5	21
at Baltimore Ravens	(5-2)	3	25
Cleveland Browns	(4-4)	10	3

#### A LOOK AT THE SCHEDULE

The Green Bay Packers' 2021 NFL schedule features 17 regular-season games and three preseason games. It is highlighted by five prime-time contests (subject to flexible scheduling) on the original schedule for the eighth straight year (2014-21).

- Entering 2021, Green Bay had the fourth-highest strength of schedule (.542, 147-124-1) and leads the league with the most games (10) against 2020 playoff teams. The Packers face 10 teams who had a .500-or-better record in 2020, tied for the third most in the league.
- The Packers opened the season at the New Orleans Saints, marking the third straight year and the seventh time in the last nine seasons that Green Bay had started the season on the road.
- Week 2 brought a division opponent at home for the fourth consecutive season, and for the second straight year it was the Detroit Lions. The game was on *Monday Night Football* and was the first of three home primetime games against division opponents.
- The Packers went back on the road in Week 3 as they traveled to face the San Francisco 49ers on a Sunday night, marking the fourth consecutive season Green Bay faced the 49ers in a prime-time contest and the third consecutive year on the road.

- Over the next two weeks, Green Bay will play the first of two back-to-backs against the AFC North. The Packers welcomed the Pittsburgh Steelers to Lambeau Field in Week 4 and will traveled to Cincinnati to take on the Bengals in Week 5. The Cincinnati game was the first of four road contests in five weeks for the Packers.
- Week 6 brought a return to division play as Green Bay went to Chicago to face the Bears.
- The Packers returned to Lambeau for a Week 7 contest against the Washington Football Team before back-toback road trips.
- The Packers visited the Arizona Cardinals on a Thursday night in Week 8 to finish an October slate that saw them play five games for the first time since 2010, and then a trip to Kansas City to play the Chiefs in Week 9.
- Green Bay plays six of its final eight regular-season games against the NFC, starting with the Seattle Seahawks in Week 10 at home.
- After a trip to play the Minnesota Vikings in Week 11, Green Bay finishes the regular season with four of its last six games at home for the second straight year and the fourth time since 1940 (1969, 1977).
- Green Bay hosts the Los Angeles Rams before a Week 13 bye, marking the seventh straight season the Packers will play at home heading into their bye week. It is the latest bye ever for Green Bay, and it is the fourth time since 1990 that the Packers have had a bye in Week 10 or later (Week 11 in 2019, Week 10 in 2012 and 2010). It will be the first time since 2017 that Green Bay plays at home heading into the bye and coming out of the bye.
- The matchup versus Chicago on a Sunday night in Week 14 marks the 16th consecutive regular season that the Packers and Bears have squared off in a prime-time game.
- In Weeks 15-16, Green Bay will finish off its slate against the AFC North with a trip to face the Baltimore Ravens and then a home game on Christmas Day against the Cleveland Browns. It is just the third time the Packers will play on Christmas, having hosted the Bears in 2005 and 2011.
- Green Bay will end the regular season with back-to-back NFC North games for the fourth time in the last six seasons.
- The Packers' last regular-season home game is slated for a Sunday night versus the Vikings in Week 17.
- For the fourth time in the last six years, Green Bay will end the regular season in Detroit. The game at the Lions is scheduled for Sunday, but the league schedule does not list Saturday games or a Sunday night game in Week 18, and three games with playoff implications will be moved to those time slots no later than six days prior to January 9.

#### **BRIAN GUTEKUNST INTERVIEWS**

One-on-one interviews with Gutekunst should be arranged through Jason Wahlers (920-569-7210).

#### MATT LaFLEUR PRESS CONFERENCES

- During the regular season, LaFleur generally will be available in-person to a limited number of media and via Zoom on Monday, Wednesday, Thursday, Friday and after games.
- One-on-one interviews with LaFleur should be arranged through Jason Wahlers (920-569-7210).

#### PLAYER INTERVIEWS

HE DOPE SH

- During the regular season, players will be availble in-person to a limited number of media and via Zoom generally on Monday, Wednesday, Thursday, Friday and following games.
- All interviews with players on the practice squad or injured reserve need to be requested and approved through the communications department.
- At the conclusion of all games, players will be made available via following the NFL's standard "cooling-off" period.
- Any requests to interview players other than on the aforementioned days should be directed to a member of the Packers' communications department.

#### ASSISTANT COACH AVAILABILITY

- Coordinators Nathaniel Hackett (offense), Joe Barry (defense) and Maurice Drayton (special teams) – will continue to serve as primary spokesmen in their respective areas.
- During the regular season, coordinators will be available in-person to a limited number of media and via Zoom once a week. Position coaches generally will be available in-person and via Zoom every week with offensive and defensive assistant alternating weeks. Specific availability will be included in our weekly advisorv.
- Following games, LaFleur will be the only coach available to the media.
- Position coaches are available for questions on specific players and their position group only. Broader interview topics need to be directed to the respective coordinators.
- No assistant coach should be contacted directly by telephone (at his desk, home or on his cell phone), or by email. All interviews must be arranged through the communications department.
- Sarah Quick (920-569-7213) serves as the primary contact for assistant coaches. In her absence, feel free to contact another member of the communications staff.

#### PRACTICE ACCESS, PHOTOGRAPHY AND Social-Media Guidelines

- During the regular season, practices will be open to 2M and 3-OA media who regularly cover the team for designated periods during the beginning of each session, similar to previous seasons. Also as in prior years, photo/video opportunities will be limited to the beginning portions of practice.
- The team reserves the right to limit photography/video to certain periods for competitive reasons. This restriction applies to both training-camp and regular-season practices.
- During practice periods in which B-roll and still photography are NOT permitted, the media may not utilize camera phones, either. The communications staff will alert the media of the permissible "shooting" periods before and during each practice.
- Video of practice or Zoom press conferences by an individual or media outlet can be posted on social-media sites in compliance with the NFL online-content policy.
- No live-streaming or live broadcast of practice or Zoom

press conferences is permitted by an individual or media outlet at any time on any platform.

- NO entries about specific schemes, personnel groupings or anything that might be related in any way to game planning. If you have ANY questions about this, please ask a member of the Packers' communications staff before posting.
- NO entries regarding "football communications," including specific exchanges between coaches and players that might be overheard. Acknowledgement that the conversation occurred is acceptable, but we ask that the details of the conversation be withheld.
- NO detailed speculation as to the potential nature or severity of an injury until LaFleur has addressed it following practice. Once again, acknowledging that an injury occurred and providing general details (i.e., "right leg..." or "left wrist...") is permitted, but anything beyond that would be purely speculative and possibly inaccurate.
- Photographers (video and still) are asked to avoid filming, photographing, printing and/or airing any shots of any injury situation, while the injury occurs, while trainers attend to/treat the injured player, and while the player is leaving the field, either on his own or with aid. This includes minor injuries. The team will allow shots of players after they've been treated. For instance, cameras are allowed to shoot a player on the sideline with ice on his knee, after trainers have left. However, cameras are not allowed to film a player on crutches, either on the field or in the locker room. If outlets choose not to respect this policy – or any other policy – the team will have no choice but to consider limiting access to the field and/or locker room.

#### **ONLINE-CONTENT POLICY**

Accredited Organizations may supplement its traditional media distribution platform (e.g., newspaper, television, radio) with other new media distribution platforms that it controls (e.g., websites, official social media accounts, applications, podcasts), provided that, with respect to such new media distribution platforms: (i) any use of film or video or digital still images is limited to a reasonable amount or number (as applicable), and used only to illustrate or support news and editorial coverage of the Game or Event (as opposed to use in connection with or on commercial products (e.g., apparel, posters, commemorative programs, or other types of souvenir or other merchandise, or sponsored content) purposes; (ii) any use of film or video or digital still images is not used to create Simulated Video of game action; (iii) no video of game action is used (except that, if the Accredited Organization is a television broadcaster, Game or Event highlights may be shown as part of a single, non-archived, online "simulcast" of any regularly scheduled television news programming the Accredited Organization may broadcast, provided it adheres to the limits on such broadcasts set forth below); and (iv) use of non-game audio and video content obtained as a result of credentialed card access (e.g., press conferences, training camp, practice and/or interviews at NFL venues or events): (1) must be limited to 90 seconds maximum per day (180 seconds maximum -- 90 seconds per Member Club -- in two-Member Club markets), (2) may not be posted or streamed "live" or in real time in any form or medium and may not be archived (i.e., made available for on-demand public access for more than 24 hours after posting, etc.), (3) may appear only in an editorial context (i.e., no sponsorship, merchandising or advertising integrated with or around the content, including digital advertising, etc.), and (4) must be accompanied by links back to NFL.com and to the applicable Member Club's web site.

THE DOPE SHEET

#### **INJURY INFORMATION**

All injury information will be issued by Head Coach Matt LaFleur. Please do not address injury questions to another coach or staff member.

#### **CELL PHONES**

The team does not tolerate cell-phone distractions at practice. Please set all phones to off or vibrate. Phone conversations are strongly discouraged, but if necessary, should be conducted well away from the field.

#### POOL REPORTER

►As assigned by the Professional Football Writers of America (PFWA), the Green Bay pool reporter for the 2021 season is Rob Demovsky of ESPN.com. Pete Dougherty of the Green Bay Press-Gazette is the alternate.

#### MISCELLANEOUS

- All items brought to practice (cameras, bags, tripods, equipment, etc.) should be stored against the wall, away from the field, for safety reasons.
- Food is not allowed during practice.
- Any equipment not stored should be held at all times; when avoiding oncoming action, it is important that anything in your possession moves as you move.
- No players or coaches may be actively engaged in conversation or interviewed while practice is in progress.

#### CREDENTIALS

All credential requests may be requested through Sarah Quick, assistant director of communications, via email: quicks@packers.com. Credentials will not be mailed, unless the requesting outlet provides a Federal Express or UPS number, and if scheduled in advance, should be picked up in person at the Packers' corporate offices, located in the Lambeau Field Atrium. Credentials not obtained prior to gameday will be left at Media Will Call on the south side of the stadium near the South Gate. Media Will Call opens three hours prior to kickoff.

#### PHOTO CREDENTIALS

Photo credentials will not be issued to freelance photographers unless on a specific assignment from an accredited organization. Credentials are not provided to "grips" due to space limitations.

#### **GAME-CREDENTIAL DEADLINES**

- Following are credential application deadlines for the Packers' regular-season games. All written requests should be directed to Sarah Quick via email at quicks@ packers.com.
- ▶ at Kansas City Monday, Nov. 1, by 10 a.m.
- vs. Seattle Wednesday, Nov. 10, by 5 p.m.
- ► at Minnesota Monday, Nov. 15, by 10 a.m.
- ▶ vs. L.A. Rams Wednesday, Nov. 24, by 5 p.m.
- ▶ vs. Chicago Wednesday, Dec. 8, by 5 p.m.
- ► at Baltimore Monday, Dec. 13, by 10 a.m.
- ► vs. Cleveland Tuesday, Dec. 21, by noon
- ▶ vs. Minnesota Wednesday, Dec. 29, by 5 p.m.
- ▶ at Detroit Monday, Jan. 3, by 10 a.m.

### PACKERS IN WEEKLY 2021 TEAM RANKINGS

NFL Offense NFL Defense

After							
Week	Opp.						
1	@NO (Jax		32	26	9t	30	3
2	DET	29	28	27	10	29	7
3	@SF	26	30	22	9	16	9
4	PIT	25	24	24	6	12	8
5	@CIN	22	21	16t	6	11	10
6	@CHI	23	17t	21	5	13	4
7	WAS	24	19	18	7	22	6
8	@ARI	22	17	22	7	17	6
GB in	2020	5	8	9	9	13t	7
GB in		18	15	17	18	23	14
GB in		12	22	9	18	22	12
GB in		26	17	25	22	17	23
GB in		8	20	7	22	8	31
GB in		23	12	25t	15	21	6
GB in		6	11	8	15	23	10
GB in		3	7	6	25	25	24
GB in		13	20	9	11	17	11
GB in		3	27	3	32	14	32
GB in		9	24	5	5	18	5
GB in		6	14	7	2	1	5
GB in		8	17	8	20	26	12
GB in		2	21	2	11	14	12
GB in		9	23	8	12	13	17
GB in		18	30	7	7	23	1
GB in		3	10	3	25	14	25
GB in		4	3	16	17	10	23
GB in		12	12	10	12	21	3
GB in		6	21	3	12	16	15
GB in		15	23	8	15	8	19
GB in		9	21	7	19	22	18
GB in		5	25	3	4	4	10
GB in		4	12	3	7	20	8
GB in		5	11	5	1	4	1
GB in		7	26	3	14	7	21
GB in		9	19	9	6	3	15
GB in		19	22	18	2	8	7
GB in	1992	15	21	9	23	16	23
		-					

#### **CONSECUTIVE-SELLOUT STREAK**

HE DOPE SHE

Due to health and safety concerns, the Packers made the decision to first not have fans at home games and then to sell a limited number tickets to a few home games in 2020 due to the pandemic, which put a pause to the franchise's sellout streak. The Packers are happy to welcome back full crowds this season and after Week 7 against Washington, the sellout streak moved to 352 regular-season games (not including replacement games).

- The league's longest-tenured stadium, Lambeau Field is hosting its 65th season of football in 2021. For the victory over Seattle in the Divisional round of the 2019 playoffs, 78,998 Packers fans filled Lambeau Field for the second-highest paid attendance in stadium history (79,704 in the Divisional round of the 2014 playoffs versus Dallas).
- Across American professional sports, only Boston's Fenway Park (1912) and Chicago's Wrigley Field (1914) have longer tenures.

#### **BREAKING DOWN THE ROSTER**

The Packers enter Week 9 with a 50-man roster that is composed of 21 offensive players, 26 defensive players and three specialists.

- Of the 50 players on Green Bay's roster, 25 of them (50.0 percent) were draft picks of the Packers. Green Bay has eight players that were drafted in the first round, including six that were selected by the Packers.
- Green Bay has 12 players on the roster that began their careers as undrafted free agents.
- 42.0 percent of the players (21 of 50) on Green Bay's roster entered the league as a sixth-round or seventhround pick or as an undrafted player.
- Of the 50 players on the roster, 43 of them (86.0 percent) are 28 years old or younger (as of Nov. 2) and 24 players (48.0 percent) are 24 years old or younger.
- Of the 50 players on the roster, 12 of them (24.0 percent) played collegiately outside of the "Power Five" conferences (ACC, Big 10, Big 12, Pac-12 and SEC).
- Over 28 percent of the players (14 of 50, 28.0 percent) attended high school in either California (8 players) or Texas (6 players). In total, Green Bay's roster is composed of players from 24 different states and two different countries (United States and Canada).

#### GREEN BAY'S ROSTER ...

# BY AGE (as of Nov. 2) 21-24 24 players 25-28 19 players 29-32 4 players 33-plus 3 players

#### **BY EXPERIENCE**

R-1	12 players
2-3	18 players
4-5	9 players
6-9	6 players
10-plus	5 players

#### BY DRAFT ROUND

1st	8 players
2nd/3rd	12 players
4th/5th	9 players
6th/7th	9 players
Undrafted	12 players

#### BY COLLEGIATE CONFERENCE

Big Ten	10 players
SEC	8 players
ACC	8 players
Pac-12	6 players
Big 12	6 players
NCAA Division I FCS	4 players
Mountain West	2 players
Conference USA	2 players
Division I FBS Independent	1 players
American	1 player
Sun Belt	1 player
NCCA Division II	1 player

### PRONUNCIATION GUIDE

#### PLAYERS

ji-air
AY-miss
bock-tee-R-ee
buh-HOR-kez
duh-VONN-dray
duh-gwa-rah
RAH-sool
kay-be-on N-toe
tee-puh nah-lee-eye
EL-ton
cow-FOO-see
kee-kee
luh-ZARD
MER-sih-liss
rhymes with Josh NY-man
zuh-DAIR-ee-us
eck-wah-nihm-ee-ous

Chandon Sullivan	CHAN-din
Robert Tonyan	TUN-yin
Marquez Valdes-Scantling	mar-KWEZ
Juwann Winfree	juh-WANN
Steven Wirtel	wur-TELL

#### **COACHES/FRONT OFFICE**

Wendel Davis	WEN-del
Ryan Downard	DOWN-erd
Brian Gutekunst	GOO-tuh-kunst
Matt LaFleur	la-flew-er
Mark Lovat	luh-VOTT
Ryan Mahaffey	muh-haff-ee
Ruvell Martin	ROO-vell
Kirk Olivadotti	. ah-luh-vuh-DOT-ee
Justin Outten	OW-ten
Adam Stenavich	STEN-uh-vitch
Rayna Stewart	ruh-NAY

### **ROSTER/ALPHABETICAL**

NO.	NAME	POS	HT	WT	DOB	EXP	COLLEGE	HOMETOWN	HOW ACQ
31	Amos, Adrian	S		214	4/29/1993	7	Penn State	Baltimore, Md.	UFA (Chi.)-19
51	Barnes, Krys		6-2		4/2/1998	2	UCLA	Bakersfield, Calif.	FA-20
41	Black, Henry	S		204	1/3/1997	2	Baylor	Shreveport, La.	FA-20
7 42	Bojorquez, Corey	Р	6-0 6-3	217	9/13/1996 3/21/1995	4 4	New Mexico Vanderbilt	Lakewood, Calif.	T-21 (LAR) D3-18
42 59	Burks, Oren Campbell, De'Vondre		6-3		7/1/1993	6	Minnesota	Lorton, Va. Fort Myers, Fla.	FA-21
97	Clark, Kenny		6-3		10/4/1995	6	UCLA	Rialto, Calif.	D1-16
18	Cobb, Randall		5-10		8/22/1990	11	Kentucky	Alcoa, Tenn.	T-21 (Hou.)
2	Crosby, Mason		6-1		9/3/1984	15	Colorado	Georgetown, Texas	D6c-07
49	Dafney, Dominique		6-2		6/3/1997	1	Indiana State	West Des Moines, Iowa	FA-20
84	Davis, Tyler		6-4		4/2/1997	2	Georgia Tech	North Bellmore, N.Y.	FA-21 (PS-Ind.)
81	Deguara, Josiah		6-2		2/14/1997	2	Cincinnati	Folsom, Calif.	D3-20
28 29	Dillon, AJ		6-0 6-2		5/2/1998	2 5	Boston College	Groton, Mass.	D2-20
29 53	Douglas, Rasul Garvin, Jonathan		6-4		8/29/1994 7/28/1999	2	West Virginia Miami	East Orange, N.J. Lake Worth, Fla.	FA-21 (PS-Ari.) D7b-20
52	Gary, Rashan		6-5		12/3/1997	3	Michigan	Paramus, N.J.	D10-20
54	Hamilton, La'Darius		6-2		1/18/1998	1	North Texas	Corrigan, Texas.	FA-21 (PS-Tb.)
67	Hanson, Jake	С	6-4	296	4/29/1997	1	Oregon	Eureka, Calif.	D6b-20
90	Heflin, Jack		6-3		3/8/1998	R	Iowa	Prophetstown, III.	FA-21
22	Jean-Charles, Shemar		5-10		6/20/1998	R	Appalachian State	Miramar, Fla.	D5b-21
74	Jenkins, Elgton	G		311		3	Mississippi State	Clarksdale, Miss.	D2-19
33	Jones, Aaron			208	12/2/1994	5	Texas-El Paso	El Paso, Texas	D5b-17
96 79	Keke, Kingsley Kelly, Dennis	T		288 321	9/26/1996 1/16/1990	3 10	Texas A&M Purdue	Richmond, Texas	D5-19 FA-21
20	King, Kevin		6-3		5/5/1995	5	Washington	Chicago Heights, III. Oakland, Calif.	D2a-17
95	Lancaster, Tyler			313	11/1/1994	4	Northwestern	Plainfield, III.	FA-18
13	Lazard, Allen				12/11/1995	3	Iowa State	Urbandale, Iowa	FA-18 (PS-Jax.)
89	Lewis, Marcedes	TE	6-6	267	5/19/1984	16	UCLA	Long Beach, Calif.	FA-18
10	Love, Jordan			219	11/2/1998	2	Utah State	Bakersfield, Calif.	D1-20
94	Lowry, Dean		6-6		6/9/1994	6	Northwestern	Rockford, III.	D4b-16
58	McDuffie, Isaiah		6-1		7/21/1999	R	Boston College	Buffalo, N.Y.	D6b-21
50 70	Mercilus, Whitney Newman, Royce		6-4	310	7/21/1990 8/17/1997	10 R	Illinois Mississippi	Akron, Ohio Nashville, III.	FA-21 D4-21
73	Nijman, Yosh	T		314	1/2/1996	2	Virginia Tech	Maplewood, N.J.	FA-19
62	Patrick, Lucas			313	7/30/1993	5	Duke	Brentwood, Tenn.	FA-16
12	Rodgers, Aaron		6-2		12/2/1983	17	California	Chico, Calif.	D1-05
8	Rodgers, Amari			212	9/23/1999	R	Clemson	Knoxville, Tenn.	D3-21
76	Runyan, Jon		6-4		8/8/1997	2	Michigan	Philadelphia, Pa.	D6a-20
26	Savage, Darnell		5-11		7/30/1997	3	Maryland	Bear, Del.	D1b-19
36	Scott, Vernon	S	6-2		9/11/1997	2	TCU	Arlington, Texas	D7a-20
93 91	Slaton, T.J. Smith, Preston		6-4		10/3/1997 11/17/1992	R 7	Florida Missississi State	Plantation, Fla.	D5a-21 UFA (Was.)-19
19	St. Brown, Equanimeous			200	9/30/1996	4	Mississippi State Notre Dame	Stone Mountain, Ga. Anaheim, Calif.	DFA (Was.)-19 D6-18
21	Stokes, Eric		6-0		3/1/1999	R	Georgia	Covington, Ga.	D1-21
39	Sullivan, Chandon		5-11		8/7/1996	4	Georgia State	Winder, Ga.	FA-19
44	Summers, Ty	LB	6-1	241	12/31/1995	3	TCU	San Antonio, Texas	D7-19
86	Taylor, Malik				12/21/1995	2	Ferris State	Montrose, Mich.	FA-19
77	Turner, Billy				10/17/1991	8	North Dakota State	Arden Hills, Minn.	UFA (Den.)-19
46 24	Wirtel, Steven Yiadom, Isaac		6-4 6-1	188	10/3/1997 2/20/1996	1 4	Iowa State Boston College	Orland Park, III. Worcester, Mass.	FA-21 T-21 (NYG)
Practic	e Squad (14)								
98	Anderson, Abdullah		6-4		1/24/1996	2	Bucknell	Galloway, N.J.	FA-21
16	Blair, Chris		6-2		10/6/1997	R	Alcorn State	Louisville, Miss.	FA-21
64	Braden, Ben	G		329	3/9/1994	2	Michigan	Rockford, Mich.	FA-20
30	Davis, Shawn	S	5-11		12/24/1998	R	Florida	Miami, Fla. Dina Diutta Ark	FA-21
48 38	Ento, Kabion Gaines, Innis	S	6-1 6-1		1/3/1996 8/29/1998	2 R	Colorado TCU	Pine Bluff, Ark. Beaumont, Texas	FA-19 FA-21
40	Galeai, Tipa		6-5		2/26/1997	1	Utah State	Euless, Texas	FA-20
45	Kaufusi, Bronson		6-6		7/6/1991	3	Brigham Young	Provo, Utah	FA-21
99	McIntosh, RJ		6-5		6/2/1996	4	Miami (Fla.)	Fort Lauderdale, Fla.	FA-21
11	Molson, JJ		5-11		4/3/1997	1	UCLA	Westmount, Quebec	FA-20
27	Taylor, Patrick		6-2		4/29/1998	1	Memphis	Humble, Texas	FA-20
78	Van Lanen, Cole		6-4	305	4/23/1998	R	Wisconsin	Green Bay, Wis.	D6a-21
57 88	Wilborn, Ray	LB	6-3	230	4/1/1997	1	Ball State	Lansing, Mich.	FA-21
00	Winfree, Juwann	WR	6-1	210	9/4/1996	2	Colorado	Englewood, N.J.	FA-20
Reserv 69	re/PUP (1) Bakhtiari, David	т	6-4	310	9/30/1991	9	Colorado	San Mateo, Calif.	D4a-13
23	I Reserve (9) Alexander, Jaire	CR	5-10	196	2/9/1997	4	Louisville	Charlotte, N.C.	D1-18
32	Hill, Kylin			214	8/18/1998	R	Mississippi State	Columbus, Miss.	D7-21
71	Myers, Josh			310	7/16/1998	R	Ohio State	Miamisburg, Ohio	D2-21
56	Ramsey, Randy	LB	6-3	238	9/7/1995	2	Arkansas	Fort Lauderdale, Fla.	FA-19
25	Redmond, Will				12/28/1993	6	Mississippi State	Memphis, Tenn.	FA-18
47	Rivers, Chauncey			259	6/12/1997	1	Mississippi State	Stone Mountain, Ga.	W-21 (Bal.)
55	Smith, Za'Darius	LB		272	9/8/1992	7	Kentucky	Greenville, Ala.	UFA (Bal.)-19
85 83	Tonyan, Robert Valdes-Scantling, Marquez	TE	6-5		4/30/1994 10/10/1994	4 4	Indiana State South Florida	McHenry, III. St. Petersburg, Fla.	FA-17 D5c-18
		WIN	U=4	200	10/10/1994	7	ooun nonua	or. i oroiouuly, Fid.	UUU-10
	re/COVID-19 (2)								
17	Adams, Davante Ropkort, Kurt				12/24/1992	8	Fresno State	Palo Alto, Calif.	D2-14
6	Benkert, Kurt	uв	0-3	210	7/17/1995	2	Virginia	Cape Coral, Fla.	FA-21

### **ROSTER/NUMERICAL**

NO.	NAME		HT	WT	DOB	EXP	COLLEGE	HOMETOWN	HOW ACC
2 7	Mason Crosby	K	6-1	207 217	9/3/1984	15 4	Colorado New Mexico	Georgetown, Texas Lakewood, Calif.	D6c-07
8	Corey Bojorquez Amari Rodgers				9/13/1996 9/23/1999	4 R	Clemson	Knoxville, Tenn.	T-21 (LAR D3-2
10	Jordan Love		6-4		11/2/1998	2	Utah State	Bakersfield, Calif.	D3-2
12	Aaron Rodgers				12/2/1983	17	California	Chico, Calif.	D1-05
13	Allen Lazard				12/11/1995	3	Iowa State	Urbandale, Iowa	FA-18 (PS-Jax.
18	Randall Cobb				8/22/1990	11	Kentucky	Alcoa, Tenn.	T-21 (Hou.
19	Equanimeous St. Brown		6-5		9/30/1996	4	Notre Dame	Anaheim, Calif.	D6-18
20	Kevin King		6-3		5/5/1995	5	Washington	Oakland, Calif.	D2a-17
21	Eric Stokes		6-0		3/1/1999	R	Georgia	Covington, Ga.	D1-21
22	Shemar Jean-Charles		5-10		6/20/1998	R	Appalachian State	Miramar, Fla.	D5b-21
24	Isaac Yiadom		6-1		2/20/1996	4	Boston College	Worcester, Mass.	T-21 (NYG
26 28	Darnell Savage		5-11 6-0		7/30/1997	3 2	Maryland	Bear, Del.	D1b-19
29	AJ Dillon Rasul Douglas		6-2		5/2/1998 8/29/1994	5	Boston College West Virginia	Groton, Mass. East Orange, N.J.	D2-20 FA-21 (PS-Ari.
31	Adrian Amos	S		214	4/29/1993	7	Penn State	Baltimore, Md.	UFA (Chi.)-1
33	Aaron Jones		5-9		12/2/1994	5	Texas-El Paso	El Paso, Texas	D5b-1
6	Vernon Scott	S		202	9/11/1997	2	TCU	Arlington, Texas	D7a-2
39	Chandon Sullivan		5-11		8/7/1996	4	Georgia State	Winder, Ga.	FA-19
11	Henry Black	S	6-0	204	1/3/1997	2	Baylor	Shreveport, La.	FA-20
2	Oren Burks				3/21/1995	4	Vanderbilt	Lorton, Va.	D3-18
4	Ty Summers				12/31/1995	3	TCU	San Antonio, Texas	D7-19
16	Steven Wirtel	LS			10/3/1997	1	Iowa State	Orland Park, III.	FA-2
19	Dominique Dafney		6-2		6/3/1997	1	Indiana State	West Des Moines, Iowa	FA-20
50	Whitney Mercilus		6-4		7/21/1990	10	Illinois	Akron, Ohio	FA-21
51	Krys Barnes		6-2		4/2/1998	2	UCLA	Bakersfield, Calif.	FA-20
52	Rashan Gary			277	12/3/1997	3	Michigan	Paramus, N.J.	D1a-19
i3	Jonathan Garvin		6-4 6-2		7/28/1999	2	Miami North Toyan	Lake Worth, Fla.	D7b-2
54 58	La'Darius Hamilton	LB LB	6-2 6-1		1/18/1998 7/21/1999	1 R	North Texas Boston College	Corrigan, Texas.	FA-21 (PS-Tb.
59	Isaiah McDuffie De'Vondre Campbell		6-3		7/1/1999	6	Minnesota	Buffalo, N.Y. Fort Myers, Fla.	D6b-2 FA-2
52	Lucas Patrick	G			7/30/1993	5	Duke	Brentwood, Tenn.	FA-1
57	Jake Hanson	C		296	4/29/1997	1	Oregon	Eureka, Calif.	D6b-20
70	Royce Newman				8/17/1997	Ŕ	Mississippi	Nashville, III.	D4-2
73	Yosh Nijman	T		314	1/2/1996	2	Virginia Tech	Maplewood, N.J.	FA-19
4	Elgton Jenkins	Ġ			12/26/1995	3	Mississippi State	Clarksdale, Miss.	D2-1
6	Jon Runyan	G	6-4	307	8/8/1997	2	Michigan	Philadelphia, Pa.	D6a-2
77	Billy Turner	G/T	6-5	310	10/17/1991	8	North Dakota State	Arden Hills, Minn.	UFA (Den.)-19
79	Dennis Kelly	Т			1/16/1990	10	Purdue	Chicago Heights, III.	FA-2
81	Josiah Deguara				2/14/1997	2	Cincinnati	Folsom, Calif.	D3-20
84	Tyler Davis		6-4		4/2/1997	2	Georgia Tech	North Bellmore, N.Y.	FA-21 (PS-Ind.
86	Malik Taylor				12/21/1995	2	Ferris State	Montrose, Mich.	FA-19
89	Marcedes Lewis				5/19/1984	16	UCLA	Long Beach, Calif.	FA-18
90	Jack Heflin		6-3		3/8/1998	R	lowa	Prophetstown, III.	FA-21
91 93	Preston Smith				11/17/1992 10/3/1997	7 R	Mississippi State	Stone Mountain, Ga. Plantation, Fla.	UFA (Was.)-19 D5a-21
93 94	T.J. Slaton Dean Lowry		6-6		6/9/1994	6	Florida Northwestern	Rockford, III.	D5a-2 D4b-16
94 95	Tyler Lancaster		6-3		11/1/1994	4	Northwestern	Plainfield, III.	FA-18
96	Kingsley Keke		6-3		9/26/1996	3	Texas A&M	Richmond, Texas	D5-19
97	Kenny Clark		6-3		10/4/1995	6	UCLA	Rialto, Calif.	D1-16
	e Squad (14)			400	4/0/4007		1101.4	Westward Outline	54.00
11 16	JJ Molson Chris Blair		5-11 6-2		4/3/1997 10/6/1997	1 R	UCLA Alcorn State	Westmount, Quebec Louisville, Miss.	FA-20 FA-21
27	Patrick Taylor	RB	6-2		4/29/1998	n 1	Memphis	Humble, Texas	FA-2
30	Shawn Davis	S			12/24/1998	Ŕ	Florida	Miami, Fla.	FA-21
38	Innis Gaines	S		202	8/29/1998	R	TCU	Beaumont, Texas	FA-2
10	Tipa Galeai	LB	6-5		2/26/1997	1	Utah State	Euless, Texas	FA-2
15	Bronson Kaufusi	TE	6-6		7/6/1991	3	Brigham Young	Provo, Utah	FA-2
8	Kabion Ento	CB	6-1		1/3/1996	2	Colorado	Pine Bluff, Ark.	FA-1
57	Ray Wilborn	LB	6-3	230	4/1/1997	1	Ball State	Lansing, Mich.	FA-2
64	Ben Braden	G	6-6	329	3/9/1994	2	Michigan	Rockford, Mich.	FA-20
78	Cole Van Lanen		6-4	305	4/23/1998	R	Wisconsin	Green Bay, Wis.	D6a-2
38	Juwann Winfree		6-1	210	9/4/1996	2	Colorado	Englewood, N.J.	FA-20
98	Abdullah Anderson	DL	6-4	303	1/24/1996	2	Bucknell	Galloway, N.J.	FA-2
99	RJ McIntosh	DL	6-5	286	6/2/1996	4	Miami (Fla.)	Fort Lauderdale, Fla.	FA-2
<b>Reserv</b> 39	e/PUP (1) David Bakhtiari	T	6-4	310	9/30/1991	9	Colorado	San Mateo, Calif.	D4a-13
niurod	Beserve (0)								
11jui eu 23	Reserve (9) Jaire Alexander	CB	5-10	196	2/9/1997	4	Louisville	Charlotte, N.C.	D1-1
25	Will Redmond	S			12/28/1993	6	Mississippi State	Memphis, Tenn.	FA-1
32	Kylin Hill		5-10		8/18/1998	Ř	Mississippi State	Columbus, Miss.	D7-2
7	Chauncey Rivers	LB	6-2		6/12/1997	1	Mississippi State	Stone Mountain, Ga.	W-21 (Bal.
i5	Za'Darius Smith	LB	6-4	272	9/8/1992	7	Kentucky	Greenville, Ala.	UFA (Bal.)-1
i6	Randy Ramsey	LB		238	9/7/1995	2	Arkansas	Fort Lauderdale, Fla.	FÁ-1
'1	Josh Myers	C/G	6-5		7/16/1998	R	Ohio State	Miamisburg, Ohio	D2-2
33	Marquez Valdes-Scantling	WR	6-4		10/10/1994	4	South Florida	St. Petersburg, Fla.	D5c-1
35	Robert Tonyan	TE	6-5	240	4/30/1994	4	Indiana State	McHenry, III.	FA-1
	e/COVID-19 (2)	0.0	6.0	010	7/17/1005	0	Virginia	Cana Coral Fla	E4.0.
6 17	Kurt Benkert Davante Adams				7/17/1995 12/24/1992	2 8	Virginia Fresno State	Cape Coral, Fla. Palo Alto, Calif.	FA-21 D2-14

			-	-	1000	1			
			RC	DST	ER	/P(	OSITIONA	AL .	
NO.	NAME	POS.	HT.	WT.	AGE	EXP.	COLLEGE	HOMETOWN	HOW ACQ.
							BACKS (2)		
10	Jordan Love	QB QB	6-4 6-2	219 225	23 37	2 17	Utah State	Bakersfield, Calif.	D1-20
12	Aaron Rodgers	QB	0-2	225			California	Chico, Calif.	D1-05
28	AJ Dillon	RB	6-0	247	23	2	BACKS (2) Boston College	Groton, Mass.	D2-20
33	Aaron Jones	RB	5-9	208	26	5	Texas-El Paso	El Paso, Texas	D5b-17
					WIDE	RECE	EIVERS (5)		
8	Amari Rodgers	WR	5-9	212	22	R	Clemson	Knoxville, Tenn.	D3-21
13	Allen Lazard	WR WR	6-5 5-10	227	25	3 11	Iowa State	Urbandale, Iowa	FA-18 (PS-Jax.)
18 19	Randall Cobb Equanimeous St. Brown	WR	5-10 6-5	192 214	31 25	4	Kentucky Notre Dame	Alcoa, Tenn. Anaheim, Calif.	T-21 (Hou.) D6-18
86	Malik Taylor	WR	6-1	220	25	2	Ferris State	Montrose, Mich.	FA-19
					TIG	HT E	NDS (4)	, .	
49	Dominique Dafney	TE	6-2	243	24	1	Indiana State	West Des Moines, Iowa	FA-20
81	Josiah Deguara	TE	6-2	238	24	2	Cincinnati	Folsom, Calif.	D3-20
84 89	Tyler Davis Marcedes Lewis	TE TE	6-4 6-6	252 267	24 37	2 16	Georgia Tech UCLA	North Bellmore, N.Y.	FA-21 (PS-Ind.) FA-18
69	Marcedes Lewis	IE	0-0	207	-			Long Beach, Calif.	FA-18
62	Lucas Patrick	G	6-3	313	28	5	E LINE (8) Duke	Brentwood, Tenn.	FA-16
67	Jake Hanson	č	6-4	296	24	1	Oregon	Eureka, Calif.	D6b-20
70	Royce Newman	T/G	6-5	310	24	R	Mississippi	Nashville, III.	D4-21
73	Yosh Nijman	T	6-7	314	25	2	Virginia Tech	Maplewood, N.J.	FA-19
74 76	Elgton Jenkins Jon Runyan	G G	6-5 6-4	311 307	25 24	3 2	Mississippi State Michigan	Clarksdale, Miss. Philadelphia, Pa.	D2-19 D6a-20
70	Billy Turner	G/T	6-5	310	30	8	North Dakota State	Arden Hills, Minn.	UFA (Den.)-19
79	Dennis Kelly	Т	6-8	321	31	10	Purdue	Chicago Heights, III.	FA-21
							ERS (10)		
42	Oren Burks	LB	6-3 6-1	233 241	26 25	4	Vanderbilt	Lorton, Va.	D3-18
44 50	Ty Summers Whitney Mercilus	LB LB	6-4	241	25 31	3 10	TCU Illinois	San Antonio, Texas Akron, Ohio	D7-19 FA-21
51	Krys Barnes	LB	6-2	229	23	2	UCLA	Bakersfield, Calif.	FA-20
52	Rashan Gary	LB	6-5	277	23	3	Michigan	Paramus, N.J.	D1a-19
53	Jonathan Garvin	LB	6-4	257	22	2	Miami	Lake Worth, Fla.	D7b-20
54 58	La'Darius Hamilton Isaiah McDuffie	LB LB	6-2 6-1	261 227	23 22	1 R	North Texas Boston College	Corrigan, Texas. Buffalo, N.Y.	FA-21 (PS-Tb.) D6b-21
59	De'Vondre Campbell	LB	6-3	232	28	6	Minnesota	Fort Myers, Fla.	FA-21
91	Preston Smith	LB	6-5	265	28	7	Mississippi State	Stone Mountain, Ga.	UFA (Was.)-19
				0	DEFEN	SIVE	BACKS (10)		
20	Kevin King	CB	6-3	200	26	5	Washington	Oakland, Calif.	D2a-17
21 22	Eric Stokes Shemar Jean-Charles	CB CB	6-0 5-10	194 184	22 23	R R	Georgia	Covington, Ga. Miramar. Fla.	D1-21 D5b-21
22 24	Isaac Yiadom	CB	6-1	188	25	п 4	Appalachian State Boston College	Worcester, Mass.	T-21 (NYG)
26	Darnell Savage	S	5-11	198	24	3	Maryland	Bear, Del.	D1b-19
29	Rasul Douglas	CB	6-2	209	27	5	West Virginia	East Orange, N.J.	FA-21 (PS-Ari.)
31	Adrian Amos	S	6-0	214	28	7	Penn State	Baltimore, Md.	UFA (Chi.)-19
36 39	Vernon Scott Chandon Sullivan	S CB	6-2 5-11	202 189	24 25	2 4	TCU Georgia State	Arlington, Texas Winder, Ga.	D7a-20 FA-19
41	Henry Black	S	6-0	204	24	2	Baylor	Shreveport, La.	FA-20
					DEFE	NSIV	E LINE (6)		
90	Jack Heflin	DL	6-3	304	23	R	lowa	Prophetstown, III.	FA-21
93	T.J. Slaton	DL	6-4	330	24	R	Florida	Plantation, Fla.	D5a-21
94 95	Dean Lowry	DL DL	6-6 6-3	296 313	27 27	6 4	Northwestern	Rockford, III.	D4b-16
95 96	Tyler Lancaster Kingsley Keke	DL	6-3	288	27	4	Northwestern Texas A&M	Plainfield, III. Richmond, Texas	FA-18 D5-19
97	Kenny Clark	DL	6-3	314	26	6	UCLA	Rialto, Calif.	D1-16
							ISTS (3)		
2	Mason Crosby	K	6-1	207	37	15	Colorado	Georgetown, Texas	D6c-07
7	Corey Bojorquez Steven Wirtel	P LS	6-0 6-4	217 228	25 24	4	New Mexico	Lakewood, Calif.	T-21 (LAR)
46	Sleven Wirtei	LO	0-4	220	24	1	Iowa State	Orland Park, III.	FA-21

### **ROSTER/HOW BUILT**

YEAR	DRAFTEES (26)	FREE AGENTS (12)	COLLEGE FREE AGENTS (6)	TRADES/WAIVERS (3)	PRACTICE SQUAD (2)
2005	QB A. Rodgers (1)				
2007	K M. Crosby (6c)				
2016	DL K. Clark (1) DL D. Lowry (4b)		G L. Patrick (FA-16)		
2017	CB K. King (2a) RB A. Jones (5b)				
2018	LB O. Burks (3) WR E. St. Brown (6)	TE M. Lewis (FA-18)	DL T. Lancaster (FA-18)		WR A. Lazard (FA-18 PS- Jax.)
2019	LB R. Gary (1a) S D. Savage (1b) G E. Jenkins (2) DL K. Keke (5) LB T. Summers (7)	S A. Amos (UFA Chi19) LB P. Smith (UFA Was19) CB C. Sullivan (FA-19) WR M. Taylor (FA-19) G/T B. Turner (UFA Den19)	T Y. Nijman (FA-19)		
2020	QB J. Love (1) RB A. Dillon (2) TE J. Deguara (3) G J. Runyan (6a) C J. Hanson (6b) S V. Scott (7a) LB J. Garvin (7b)	TE D. Dafney (FA-20)	LB K. Barnes (FA-20) S H. Black (FA-20)		
2021	CB E. Stokes (1) WR A. Rodgers (3) T/G R. Newman (4) DL T. Slaton (5a) CB S. Jean-Charles (5b) LB I. McDuffie (6b)	LB D. Campbell (FA-21) TE T. Davis (FA-21 PS-Ind.) CB R. Douglas (FA-21 PS- Ari.) T D. Kelly (FA-21) LB W. Mercilus (FA-21)	DL J. Heflin (FA-21)	P C. Bojorquez (T-21 LAR) WR R. Cobb (T-21 Hou.) CB I. Yiadom (T-21 NYG)	LB L. Hamilton (FA-21 PS- Tb.)

### **DEPTH CHART**

Unofficial. Nov. 2. 2021

#### \_\_\_\_

	OFFENSE											
WR:	18	Randall Cobb	19	Equanimeous St. Brown	86	Malik Taylor						
LT:	74	Elgton Jenkins	73	Yosh Nijman								
LG:	76	Jon Runyan	62	Lucas Patrick								
C:	62	Lucas Patrick	67	Jake Hanson								
RG:	<u>70</u>	Royce Newman	62	Lucas Patrick								
RT:	77	Billy Turner	79	Dennis Kelly								
TE:	89	Marcedes Lewis	49	Dominique Dafney								
TE:	81	Josiah Deguara	84	Tyler Davis								
WR:	13	Allen Lazard	<u>8</u>	<u>Amari Rodgers</u>								
QB:	12	Aaron Rodgers	10	Jordan Love								
RB:	33	Aaron Jones	28	AJ Dillon								
			[	DEFENSE								
DE:	94	Dean Lowry	95	Tyler Lancaster								
NT:	97	Kenny Clark	<u>93</u>	T.J. Slaton								
DE:	96	Kingsley Keke	<u>90</u>	Jack Heflin								
OLB:	91	Preston Smith	50	Whitney Mercilus	54	La'Darius Hamilton						
ILB:	51	Krys Barnes	42	Oren Burks	<u>58</u>	Isaiah McDuffie						
ILB:	59	De'Vondre Campbell	44	Ty Summers								
OLB:	52	Rashan Gary	53	Jonathan Garvin								
CB:	20	Kevin King	39	Chandon Sullivan	<u>22</u>	Shemar Jean-Charles						
CB:	<u>21</u>	Eric Stokes	29	Rasul Douglas	24	Isaac Yiadom						
S:	31	Adrian Amos	36	Vernon Scott								
S:	26	Darnell Savage	41	Henry Black								
			SPE	CIAL TEAMS								

#### SPECIAL LEAMS

K:	2	Mason Crosby				
P:	7	Corey Bojorquez				
H:	7	Corey Bojorquez				
PR:	<u>8</u>	<u>Amari Rodgers</u>	18	Randall Cobb		
KR:	86	Malik Taylor	<u>8</u>	<u>Amari Rodgers</u>	39	Chandon Sullivan
LS:	46	Steven Wirtel				
## Roc	okies a	are underlined ##				

#### **COACH LOCATIONS AT LAMBEAU FIELD**

- **Coaches' Box:** Luke Butkus (assistant offensive line), Wendel Davis (defensive quality control), Ryan Downard (assistant defensive backs), John Dunn (senior analyst), Nathaniel Hackett (offensive coordinator), Justin Hood (defensive quality control), Connor Lewis (special teams assistant/game management specialist), Ryan Mahaffey (offensive quality control) and Tim Zetts (offensive quality control).
- ► Sideline: Joe Barry (defensive coordinator), Maurice Drayton (special teams coordinator), Chris Gizzi (strength & conditioning coordinator), Luke Getsy (guarterbacks/passing game coordinator), Jerry Gray (defensive backs/passing game coordinator), Ruvell Martin (coaching assistant - minority fellowship), Jerry Montgomery (defensive line), Kirk Olivadotti (inside linebackers), Justin Outten (tight ends), Ben Sirmans (running backs), Mike Smith (outside linebackers), Adam Stenavich (offensive line/run game coordinator), Jason Vrable (wide receivers) and Rayna Stewart (assistant special teams).

\*Locations may vary in away stadiums

### **GAME-BY-GAME STARTERS**

					;	2021 REGUL/	AR SEASO	N					
						OFFEI	NSE						
DATE	OPPONENT	WR	LT	LG	C	RG	RT	TE	WR	WR	QB	RB	TE
9/12	at New Orleans	A. Lazard	E. Jenkins	L. Patrick	J. Myers	R. Newman	B. Turner	M. Lewis	M. Valdes-Scantling	D. Adams	A. Rodgers	A. Jones	
9/20	Detroit	D. Adams	E. Jenkins	J. Runyan	J. Myers	R. Newman	B. Turner	M. Lewis	M. Valdes-Scantling	A. Lazard	A. Rodgers	A. Jones	
9/26	at San Francisco	D. Adams	Y. Nijman	J. Runyan	J. Myers	R. Newman	B. Turner	M. Lewis	M. Valdes-Scantling		A. Rodgers	A. Jones	R. Tonyan
10/3	Pittsburgh	D. Adams	Y. Nijman	J. Runyan	J. Myers	R. Newman	B. Turner	M. Lewis	A. Lazard		A. Rodgers	A. Jones	R. Tonyan
10/10	at Cincinnati	D. Adams	Y. Nijman	J. Runyan	L. Patrick	R. Newman	B. Turner	M. Lewis	A. Lazard		A. Rodgers	A. Jones	R. Tonyan
10/17	at Chicago	D. Adams	E. Jenkins	J. Runyan	J. Myers	R. Newman	B. Turner	M. Lewis	A. Lazard		A. Rodgers	A. Jones	R. Tonyan
10/24	Washington	D. Adams	E. Jenkins	J. Runyan	L. Patrick	R. Newman	B. Turner	M. Lewis	A. Lazard		A. Rodgers	A. Jones	R. Tonyan
10/28	at Arizona	E. St. Brown	E. Jenkins	J. Runyan	L. Patrick	R. Newman	B. Turner	M. Lewis	R. Cobb	A. Rodgers	A. Rodgers	A. Jones	
11/7	at Kansas City												
11/14	Seattle												
11/21	at Minnesota												
11/28	L.A. Rams												
12/12	Chicago												
12/19	at Baltimore												
12/25	Cleveland												
1/2	Minnesota												
1/9	at Detroit												

### **GAME-BY-GAME STARTERS**

	2021 REGULAR SEASON													
						٥	EFENSE							
DATE	OPPONENT	DE	NT	DE	OLB	OLB	ILB	ILB	СВ	CB	s	s	СВ	
9/12	at New Orleans	K. Keke	K. Clark	D. Lowry	P. Smith	R. Gary	K. Barnes	D. Campbell	J. Alexander	K. King	A. Amos	D. Savage		
9/20	Detroit	D. Lowry	K. Clark	K. Keke	P. Smith	R. Gary	K. Barnes	D. Campbell	J. Alexander	K. King	A. Amos	D. Savage		
9/26	at San Francisco	D. Lowry	K. Clark	K. Keke	P. Smith	R. Gary	K. Barnes	D. Campbell	J. Alexander	E. Stokes	A. Amos	D. Savage		
10/3	Pittsburgh	D. Lowry	K. Clark	K. Keke	P. Smith	R. Gary		D. Campbell	J. Alexander	E. Stokes	A. Amos	D. Savage	C. Sullivan	
10/10	at Cincinnati	D. Lowry	K. Clark		P. Smith	R. Gary	O. Burks	D. Campbell	E. Stokes	K. King	A. Amos	D. Savage	C. Sullivan	
10/17	at Chicago	D. Lowry	K. Clark	K. Keke	P. Smith	R. Gary	K. Barnes	D. Campbell	E. Stokes	I. Yiadom	A. Amos	D. Savage		
10/24	Washington	D. Lowry	K. Clark	K. Keke		R. Gary	O. Burks	D. Campbell	E. Stokes	R. Douglas	A. Amos	D. Savage	C. Sullivan	
10/28	at Arizona	D. Lowry	K. Clark		P. Smith	R. Gary	K. Barnes	D. Campbell	E. Stokes	R. Douglas	A. Amos	D. Savage	C. Sullivan	
11/7	at Kansas City													
11/14	Seattle													
11/21	at Minnesota													
11/28	L.A. Rams													
12/12	Chicago													
12/19	at Baltimore													
12/25	Cleveland													
1/2	Minnesota													
1/9	at Detroit													
Rookies	underlined.													

2021 GREEN BAY PACKERS

### PLAYER PARTICIPATION

	@ NO	DET	@ SF		@ CIN			@ ARI			@ MIN		CHI	@ BAL	CLE	MIN	@ DET			
PLAYERS	9/12	9/20	9/26	10/3	10/10	10/17	10/24	10/28	11/7	11/14	11/21	11/28	12/12	12/19	12/25	1/2	1/9	GP	GS	DNP
D. Adams	WR	WR	WR	WR	WR	WR	WR	R/C19						,		.,	./0	7	7	0
A. Adeoye	NOT	NOT	NOT	NOT	NOT	NOT	NOT	PS				-				-	-	0	0	0
J. Alexander	CB	CB	CB	CB	IR	IR	IR	IR	•			-		•				4	4	0
A. Amos	S	S	S	S	S	S	S	S		-	-	-	-	-	-	-	-	8	8	0
D. Bakhtiari	R/PUP	R/PUP	R/PUP	R/PUP	R/PUP	R/PUP	R/PUP	R/PUP	•	•	-	-	-	-	-	-	•	0	0	0
K. Barnes	ILB	ILB	ILB	N	Р	ILB	P	ILB	-	•	-	-	-	-	-	-	-	7	5	0
K. Benkert	PS	PS	PS	PS	PS	PS	PS	PS	•	-	-	-	-	-	-	-	-	0	0	0
H. Black	P	Р	P	P	Р	Р	P	P	-	-	-	-	-	-	-	-	-	8	0	0
C. Blair	PS	PS	PS	PS	PS	PS	PS	PS	•	-	-	-	-	-	-	-	-	0	0	0
C. Bojorquez	P	Р	P	P	P	Р	P	P	•	-	-	-	-	-	-	-	-	8	0	0
B. Braden	PS	PS	PS	PS	Р	PS	Р	Р	-	-	-	-	-	-	-	-	-	3	0	0
H. Bradley	P	Р	P	Р	Р	Р	Р	Р	-	-	-	-	-	-	-	-	-	8	0	0
O. Burks	Р	Р	P	P	ILB	Р	ILB	P	•	-	-	-	-	-	-	-	-	8	2	0
D. Campbell	ILB	ILB	ILB	ILB	ILB	ILB	ILB	ILB	•		-	-	-	-	-	-	-	8	8	0
K. Clark	NT	NT	NT	NT	NT	NT	NT	NT	•	-	-	-	-	•	-	-	-	8	8	0
R. Cobb	P	P	P	P	P	P	P	WR	•	-	-	-	-	-	-	•	-	8	1	0
M. Crosby	P	P	P	P	P	P	P	P	•	-	•	-	-	•	•		-	8	0	0
D. Dafney	P	P	IR	IR	IR P	IR P	IR P	P	-	-	-	-	-	•	-	-	•	3	0	0
T. Davis	NOT P	NOT N	NOT P	P	P	P	P	P	•	•	•	•	•	•	•	-		5	0	0
J. Deguara	P	P	P	P	P	P	P	P	•	-	•	-	-	-	-	-	-	8	0	0
A. Dillon B. Douglas	NOT	NOT	NOT	NOT	N	P	CB	CB	•		•	•	-	•	•	•		8	2	0
R. Douglas K. Ento	PS	PS	PS	PS	PS	PS	PS	PS								•		0	2	0
I. Gaines	PS	PS	PS	PS	PS	PS	PS	PS										0	0	0
T. Galeai	PS	PS	PS	PS	PS	PS	PS	PS										0	0	0
J. Garvin	P	P	P	P	P	P	P	P								-		8	0	0
R. Gary	OLB	OLB	OLB	OLB	OLB	OLB	OLB	OLB	•						•	-	•	8	8	0
L. Hamilton	NOT	N	N	N	P	P	P	N							-	-	-	3	0	0
J. Hanson	N	N	X	X	Р	Р	Х	Р	•	-	-	-	-	-	-	-	-	3	0	3
J. Heflin	N	N	Р	Р	N	N	N	N		-	-	-	-	-	-	-	-	2	0	0
K. Hill	Р	Р	Р	Р	Р	Р	Р	Р	•	-	-	-	-	-	-	-	-	8	0	0
S. Jean-Charles	N	N	P	P	Р	Р	P	Р	•	-	-	-	-	-	-	-	-	6	0	0
E. Jenkins	LT	LT	N	N	N	LT	LT	LT	•	-	-	-	-	-	-	-	-	5	5	0
A. Jones	RB	RB	RB	RB	RB	RB	RB	RB	-	-	-	-	-	-	-	-	-	8	8	0
B. Kaufusi	PS	PS	PS	PS	PS	PS	PS	PS	•	-	-	-	-	-	-	-	-	0	0	0
K. Keke	DE	DE	DE	DE	P	DE	DE	P	•	-	-	-	-	-	-	-	-	8	6	0
D. Kelly	P	Р	P	P	X	N	N	N	•	-	-	-	-	-	-	-	-	4	0	1
K. King	CB	CB	N	N	CB	N	N	N	•	-	-	-	-	-	-	-	-	3	3	0
T. Lancaster	P	Р	P	R/C19	Р	Р	P	Р	-	-	-	-	-	-	-	-	-	7	0	0
A. Lazard	WR	WR	P	WR	WR	WR	WR	R/C19	-	-	-	-	-	-	-	-	-	7	6	0
M. Lewis	TE	TE	TE	TE	TE	TE	TE	TE	-	-	-	-	-	-	-	-	-	8	8	0
J. Love	Р	Р	X	X	X	Х	X	X	•	-	-	-	-	-	-	-	-	2	0	6
D. Lowry	DE	DE	DE	DE	DE	DE	DE	DE	•	•	-	-	-	•	-	-	-	8	8	0
I. McDuffie	N	P	P	P	P	N	P	P	•	-	-	-	-	-	-	-	-	6	0	0
R. McIntosh	NOT	NOT	PS	PS	PS	PS	PS	PS	•	•	•	-	-	-	•	-	-	0	0	0
W. Mercilus	NOT	NOT	NOT	NOT	NOT	NOT	P	P	-	-	-	-	-	-	-	-	-	2	0	0
J. Molson	PS	PS	PS C	PS	PS N	PS	PS	PS	•	•	•	•	•	•	•	•	-	0	0	0
J. Myers R. Newman	CRG	C RG	RG	C RG	RG	C RG	IR RG	IR RG	•		-	-	-		-	-	-	5 8	5	0
Y. Nijman	P	P	LT	LT	LT	P	P	P		•		-	-		-	•	•	8	3	0
L. Patrick	LG	P	P	P	C	P	C	C C									-	0 8	4	0
R. Ramsey	IR	IR	IR	IR	IR	IR	IR	IR		-	-	-	-	-	-	-	-	0	4	0
W. Redmond	IR	IR	IR	IR	IR	IR	IR	IR	•							-		0	0	0
C. Rivers	P	P	P	P	IR	IR	IR	IR						-				4	0	0
Aaron Rodgers	QB	QB	QB	QB	QB	QB	QB	QB		-							-	8	8	0
Amari Rodgers	P	P	P	P	P	P	P	WR		-	-	-		-	-	-	-	8	1	0
J. Runyan	P	LG	LG	LG	LG	LG	LG	LG						-		-		8	7	0
D. Savage	S	S	S	S	S	S	S	S		-				-		-	-	8	8	0
V. Scott	N	N	N	P	N	N	N	N	•					-		-	-	1	0	0
T. Slaton	P	P	P	P	P	P	P	P	-			-		-	-	-	-	8	0	0
J. Smith	NOT	NOT	NOT	NOT	N	P	P	N	•					-		-	-	2	0	0
P. Smith	OLB	OLB	OLB	OLB	OLB	OLB	N	OLB				-		-		-		7	7	0
Z. Smith	P	IR	IR	IR	IR	IR	IR	IR	•					-		-		1	0	0
. St. Brown	PS	P	PS	P	P	P	P	WR				-		-		-		6	1	0
. Stokes	P	P	CB	CB	CB	CB	CB	CB	•		-	-	-	-	-	-		8	6	0
C. Sullivan	P	Р	Р	CB	CB	Р	CB	CB	-	-	-	-	-	-	-	-	-	8	4	0
. Summers	P	Р	P	P	Р	Р	Р	Р	-	-	-	-	-	-	•	-	-	8	0	0
VI. Taylor	P	P	P	P	P	R/C19	R/C19	P	-	-	-	-	-	-		-	-	6	0	0
P. Taylor	PS	PS	PS	PS	PS	PS	PS	PS	•	-	-	-	-	-	-	-	-	0	0	0
R. Tonyan	P	P	TE	TE	TE	TE	TE	P	-			-		-	-	-		8	5	0
3. Turner	RT	RT	RT	RT	RT	RT	RT	RT	•		-	-	-	-	-	-		8	8	0
M. Valdes-Scantling	WR	WR	WR	IR	IR	IR	IR	IR	-	-	-	-	-	-	-	-	-	3	3	0
C. Van Lanen	PS	PS	PS	PS	PS	PS	PS	PS	•		•		•	-	•	-	-	0	0	0
R. Wilborn	PS	PS	PS	PS	PS	PS	PS	PS	-		-	-	-	-	-	-	-	0	0	0
J. Winfree	PS	PS	PS	PS	PS	P	PS	P	•					-		-		2	0	0
S. Wirtel	PS	PS	PS	PS	PS	PS	PS	PS			-	-	-	-	-	-		0	0	0
	P		P	P	P	CB	P	P	_	_			_	-	_					-

LEGEND:

CAPS=Starter, P=Player was a substitution, N=On Inactive List, X=Did Not Play (Non-injury), NOT=Not on Roster, R/C19=Reserve/COVID-19, IR=Injured Reserve, PS=Practice Squad, R/PUP=Reserve/PUP

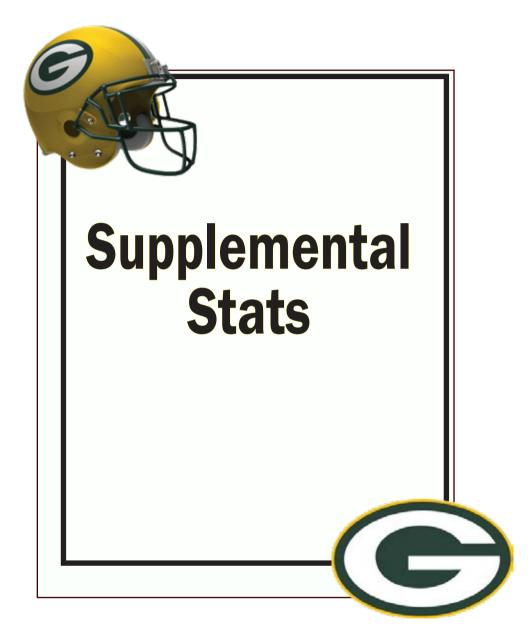
### WEEKLY INACTIVES

harles, I. McDuffie, V. Scott
son, J. Heflin, S. Jean-Charles, V. Scott
, V. Scott
E. Jenkins
s, J. Myers, J. Smith, V. Scott
cDuffie, V. Scott
cott, P. Smith
K. King, V. Scott, J. Smith

SEASON TOTALS: K. Barnes (1), J. Deguara(1), R. Douglas (1), L. Hamilton (4), J. Hanson (2), J. Heflin

(6), E. Jenkins (3), D. Kelly (3), K. King (5), S. Jean-Charles (2), I. McDuffie (2), J. Myers (1), V. Scott (7), J.

Smith (2), P. Smith (1).



### TEAM STATS

	PACK	ERS / REG	ULAR S	EASO	NW	EEK 8 /	THR	DUGI	H THU	RSDAY,
WON 7, LOS									(8 GA	
09/12	1	3-38		at N	ew (	Orleans			35	.242
09/20	W	35-17		Detr						240
09/26	W	30-28				rancisco	D		69	853
10/03	W	27-17		Pitts						281
10/10	W	25-22 (0	(T)	at Ci	incir	nati				
10/17	W	24-14	.,	at C					62	,195 ,332
10/24	W	24-10		Was					78	219
10/28	Ŵ	24-21		at A						696
10/20			21 TEAI							,000
		201			110			GB		PP.
FIRST DOWN								169		170
	Rush Passi							48		61 96
	Passi	ng						18		90 13
								/90	07	/87
		Down-Ma Down Effi					42.			/07 5%
		h Down-M						/11		/16
TOTAL NET Y		h Down Ef	псівцс)				54.	5% 700		0%
IUTAL NET 1								7.5		654 1.8
		Per Game						7.5 189		486
	Total	Plays Per Play						189 5.5		486 5.5
NET YARDS								5.5 365		920
		Per Game						8.1		5.0
		Rushes						206		194
		Per Rush						4.2		4.7
NET YARDS								4.2 335		4.7 734
		NG Per Game						9.4		6.8
		ed/Yards L	nst				18/		20/	
		s Yards	031					a62		883
		npts/Comp	letions				265/		272/	
		of Complet					67.			5%
		ntercepted					07.	2 /0	00.	9
PUNTS/AVEF	RAGE						24/4		23/4	
		unting Ave	erade					3.3		1.0
PUNT RETUR	RN/AV	G. Ŭ					10/			7.9
KICKOFF RE							11/1		23/2	8.1
INTERCEPTI			<b>.</b>					5.0	3/4	
PENALTIES/	YARDS						36/	352	44/	119
								7/3		410
FUMBLES/BA		ÓST							- 1	2/5
FUMBLES/B/ TOUCHDOW	NS	DST						22	1	2/5 22
FUMBLES/BA	NS Rush	DST ing						<b>22</b> 5	1	2/5 22 8
FUMBLES/BA	NS Rush Passi	DST ing ng						22 5 17	1	2/5 22 8 14
FUMBLES/BA Touchdown	NS Rush Passi Retur	DST ing ng ms						22 5 17 0	-	2/5 22 8 14 0
FUMBLES/B/ TOUCHDOW	NS Rush Passi Retur TS/AT	DST ing ng ms TEMPTS					21	22 5 17 0 /22	-	2/5 22 8 14 0 /21
FUMBLES/B/ Touchdowi Extra poin Two point	NS Rush Passi Retur TS/AT CONV	DST ing ng TEMPTS ERSION/A	Π.				21	22 5 17 0 /22 0/0	21	2/5 22 8 14 0 /21 1/1
FUMBLES/B/ TOUCHDOW EXTRA POIN TWO POINT FIELD GOALS	NS Rush Passi Retur TS/AT CONV S/ATT	DST ing ng ms TEMPTS ERSION/A EMPTS	Π.				21 13	22 5 17 0 /22	21	2/5 22 8 14 0 /21
FUMBLES/B <i>i</i> Touchdown Extra point Two point Field goals Avg. Time o Score by P	NS Rush Passi Retur TS/AT CONV S/ATT DF POS	DST ing ng TEMPTS ERSION/A EMPTS SSESSION	Q1	02		Q3	21 13 31 Q4	22 5 17 0 /22 0/0 /17	21 28 0T	2/5 22 8 14 0 /21 1/1 4/7 5:40 PTS
FUMBLES/B <i>i</i> Touchdown Extra Poin Two Point Field Goal; Avg. Time o Score by P Team	NS Rush Passi Retur TS/AT CONV S/ATT DF POS ERIOD	DST ing ng TEMPTS ERSION/A EMPTS SSESSION	<b>Q1</b> 24	77		48	21 13 31 <mark>04</mark> 40	22 5 17 0 /22 0/0 /17	21 28 0T 3	2/5 22 8 14 0 /21 1/1 4/7 5:40 PTS 192
FUMBLES/B <i>i</i> Touchdown Extra poin Two point Field goal: Avg. Time o Score by p Team Dpponents	NS Rush Passi Retur TS/AT CONV S/ATT DF POS ERIOD	DST ing ng TEMPTS ERSION/A' EMPTS SSESSION IS	<mark>Q1</mark> 24 45	77 41		48 21	21 13 31 <u>Q4</u> 40 60	22 5 17 0 /22 0/0 /17 :20	21 28 0T 3 0	2/5 22 8 14 0 //21 1/1 4/7 4/7 4:40 PTS 192 167
FUMBLES/B/ TOUCHDOWI EXTRA POINT TWO POINT FIELD GOALS AVG. TIME O SCORE BY P TEAM DPPONENTS SCORING	NS Rush Passi Retur TS/AT CONV S/ATT DF POS ERIOD	DST ing ng TEMPTS ERSION/A EMPTS SSESSION	<mark>Q1</mark> 24 45	77	RT	48	21 13 31 04 40 60 FG	22 5 17 0 /22 0/0 /17	21 28 0T 3	2/5 22 8 14 0 /21 1/1 4/7 5:40 PTS 192
FUMBLES/B/ TOUCHDOWI EXTRA POIN TWO POINT FIELD GOAL AVG. TIME O SCORE BY P TEAM OPPONENTS SCORING Mason Crosb	NS Rush Passi Retur TS/AT CONV S/ATT DF POS ERIOD	DST ing ng ns TEMPTS ERSION/A' EMPTS SSESSION IS TE 0	01 24 45 RU 0	77 41 <b>PA</b> 0	RT 0	48 21 <b>K-PAT</b> 21/22	21 13 31 04 40 60 <b>FG</b> 13/1 7	22 5 17 0/22 0/0 /17 :20	21 28 0T 3 0 5 0	2/5 22 8 14 0 /21 1/1 4/7 5:40 PTS 192 167 PTS 60
FUMBLES/B/ TOUCHDOWI EXTRA POIN TWO POINT FIELD GOALS AVG. TIME O SCORE BY PI TEAM OPPONENTS SCORING Mason Crosb Aaron Jones	NS Rush Passi Retur TS/AT CONV S/ATTI DF POS ERIOD	DST ing ng ns TEMPTS ERSION/A EMPTS SESSION SESSION S TE 0 7 7	01 24 45 RU 0 3	77 41 <b>PA</b> 0 4	RT 0 0	48 21 <b>K-PAT</b> 21/22 0/0	21 13 31 04 60 FG 13/1 7 0/0	22 5 17 0 /22 0/0 /17 :20	21 28 0T 3 0 5 0 0	2/5 22 8 14 0 //21 1/1 4/7 5:40 PTS 167 PTS 60 42
FUMBLES/B/ TOUCHDOWN EXTRA POIN TWO POINT FIELD GOALS AVG. TIME O SCORE BY PI TEAM OPPONENTS SCORING Mason Crosb Aaron Jones Randall Cobb	NS Rush Passi Retur TS/AT CONV S/ATTI DF POS ERIOD	DST ing ng ns TEMPTS ERSION/A EMPTS SSESSION IS 0 7 4	<b>Q1</b> 24 45 <b>RU</b> 0 3 0	77 41 <b>PA</b> 0 4 4	<b>RT</b> 0 0 0	48 21 <b>K-PAT</b> 21/22 0/0 0/0	21 13 31 04 40 60 <b>FG</b> 13/1 7 0/0 0/0	22 5 17 0/22 0/0 /17 :20	21 28 0T 3 0 5 0 0 0 0	2/5 22 8 14 0 /21 1/1 4/7 ::40 PTS 192 167 PTS 60 42 24
FUMBLES/B/ TOUCHDOWI EXTRA POINT TWO POINT FIELD GOAL: AVG. TIME O SCORE BY P TEAM OPPONENTS SCORING Mason Crosb Aaron Jones Randall Cobb Davante Adar	NS Rush Passi Retur TS/AT CONV S/ATTI DF POS ERIOD	DST ing ng TEMPTS ERSION/A' EMPTS SSESSION IS TE 0 7 4 3	01 24 45 0 0 3 0 0	77 41 <b>PA</b> 0 4 4 3	<b>RT</b> 0 0 0 0	48 21 <b>K-PAT</b> 21/22 0/0 0/0 0/0 0/0	21 13 31 04 40 60 <b>FG</b> 13/1 7 0/0 0/0 0/0 0/0	22 5 17 0/22 0/0 /17 :20 2PT 0 0 0 0 0	21 28 0T 3 0 0 0 0 0 0 0 0 0	2/5 22 8 14 0 /21 1/1 4/7 ::40 PTS 192 167 PTS 60 42 24 18
FUMBLES/B/ TOUCHDOWI EXTRA POINT TWO POINT FIELD GOALS AVG. TIME O SCORE BY PI TEAM Mason Crosb Aaron Jones Randall Cobb Davante Adar Allen Lazard	NS Rush Passi Retur TS/AT CONV S/ATT DF POS ERIOD	DST ing ng tempts ersion/A empts ssession is tempts o tempts o tempts o tempts o tempts o tempts tet	01 24 45 0 0 3 0 0 0 0	77 41 <b>PA</b> 0 4 4 3 2	<b>RT</b> 0 0 0 0 0	48 21 21/22 0/0 0/0 0/0 0/0 0/0	21 13 31 04 40 60 <b>FG</b> 13/1 7 0/0 0/0 0/0 0/0 0/0	22 5 17 0/22 0/0 /17 :20 2PT 0 0 0 0 0 0 0	21 28 0T 3 0 0 0 0 0 0 0 0 0 0	2/5 22 8 14 0 //21 1/1 4/7 ::40 PTS 192 167 PTS 60 42 244 18 12
FUMBLES/B/ TOUCHDOWI EXTRA POIN TWO POINT FIELD GOAL: AVG. TIME O SCORE BY PI TEAM OPPONENTS SCORING Mason Crosb Aaron Jones Randall Cobb Davante Adar Alten Lazard Aaron Rodge	NS Rush Passi Retur TS/AT CONV S/ATT DF POS ERIOD S ON S S S S S S S S S S S S S S S S S	DST ing ng TEMPTS ERSION/AE ERSION/S SSESSION IS 0 7 4 3 2 2 2	01 24 45 0 80 3 0 0 0 0 2	77 41 <b>PA</b> 0 4 4 3 2 0	<b>RT</b> 0 0 0 0 0 0	48 21 21/22 0/0 0/0 0/0 0/0 0/0 0/0	21 13 31 04 40 60 <b>FG</b> 13/1 7 0/0 0/0 0/0 0/0 0/0 0/0 0/0	22 5 17 0/22 0/0 /17 :20 2PT 0 0 0 0 0 0 0 0 0 0 0	21 28 0T 3 0 0 0 0 0 0 0 0 0 0 0 0 0	2/5 22 8 14 0 //21 1/1 4/7 192 167 PTS 60 42 24 18 12
FUMBLES/B/ TOUCHDOWI EXTRA POINT TWO POINT FIELD GOALS AVG. TIME O SCORE BY PI TEAM Mason Crosb Aaron Jones Randall Cobb Davante Adar Allen Lazard	NS Rush Passi Retur TS/AT CONV S/ATT DF POS ERIOD S ON S S S S S S S S S S S S S S S S S	DST ing ng tEMPTS ERSION/A EMPTS SSESSION IS 0 7 4 4 3 2 2 2 2 2	01 24 45 0 0 3 0 0 0 0 2 0	77 41 <b>PA</b> 0 4 4 3 2 0 2	<b>RT</b> 0 0 0 0 0 0 0	48 21 21/22 0/0 0/0 0/0 0/0 0/0 0/0 0/0	21 13 31 04 40 60 <b>FG</b> 13/1 7 0/0 0/0 0/0 0/0 0/0 0/0 0/0 0/0	22 5 17 0/22 0/0 /17 :20 0 0 0 0 0 0 0 0 0 0 0 0 0 0 0	21 28 07 3 0 0 0 0 0 0 0 0 0 0 0 0 0 0 0 0 0	2/5 22 8 14 0 //21 1/1 4/7 ::40 PTS 192 167 PTS 60 42 244 18 12
FUMBLES/B/ TOUCHDOWI EXTRA POINT TWO POINT FIELD GOAL: AVG. TIME O SCORE BY PI TEAM OPPONENTS SCORING Mason Crosb Aaron Jones Randall Cobb Davante Adar Allen Lazard Aaron Rodge Robert Tonya AJ Dillon	NS Rush Passi Retur TS/ATT CONV S/ATT FPOS ERIOD S Oms vy	DST ing ng TEMPTS ERSION/A EMPTS SESSION/A SESSION S TE 0 7 4 3 2 2 2 2 2	Q1 24 45 0 3 0 0 0 0 0 2 0 0	77 41 PA 0 4 4 3 2 0 2 1	RT 0 0 0 0 0 0 0 0	48 21 21/22 0/0 0/0 0/0 0/0 0/0 0/0 0/0 0/0	21 13 31 40 60 <b>FG</b> 13/1 7 0/0 0/0 0/0 0/0 0/0 0/0 0/0 0/0 0/0	22 5 17 0/22 0/0 /17 :20 0 0 0 0 0 0 0 0 0 0 0 0 0 0 0 0 0 0	21 28 0T 3 0 0 0 0 0 0 0 0 0 0 0 0 0 0 0 0 0	2/5 22 8 14 0 /21 1/1 4/7 ::40 PTS 192 167 PTS 60 42 244 18 12 12 12 12 6
FUMBLES/B/ TOUCHDOWI EXTRA POINT TWO POINT FIELD GOALS AVG. TIME 0 SCORE BY P/ TEAM OPPONENTS SCORE BY P/ TEAM Aron Jones Randall Cobb Davante Ada Alen Lazard Alen Lazard Alen Lazard Alen Rodge Robert Tonys AJ Dilon	NS Rush Passi Retur TS/ATT CONV S/ATT FPOS ERIOD S Oms vy	DST ing ng tEMPTS ERSION/A EMPTS SSESSION IS 0 7 4 4 3 2 2 2 2 2	01 24 45 0 0 3 0 0 0 0 2 0	77 41 <b>PA</b> 0 4 4 3 2 0 2	<b>RT</b> 0 0 0 0 0 0 0	48 21 21/22 0/0 0/0 0/0 0/0 0/0 0/0 0/0	21 13 31 04 40 60 <b>FG</b> 13/1 7 0/0 0/0 0/0 0/0 0/0 0/0 0/0 0/0	22 5 17 0/22 0/0 /17 :20 0 0 0 0 0 0 0 0 0 0 0 0 0 0 0	21 28 07 3 0 0 0 0 0 0 0 0 0 0 0 0 0 0 0 0 0	2/5 22 8 14 0 /21 1/1 4/7 ::40 PTS 192 167 PTS 60 42 24 18 12 24 12
FUMBLES/B/ TOUCHDOWN EXTRA POINT TWO POINT FIELD GOAL AVG. TIME O SCORE BY DOPPONENTS SCORE BY Mason Crosb Mason Crosb Davante Adar Alien Lazard Aaron Rodge Robert Tonya Al Dillon Marquez Vals Scantling	NS Rush Passi Retur TS/ATT CONV S/ATT FPOS ERIOD S Oms vy	DST ing ng TEMPTS ERSION/A EMPTS SSESSION/A NS TE 0 7 4 3 3 2 2 2 2 1 1	01 24 45 <b>RU</b> 0 3 0 0 0 0 2 0 0 0 0 0 0 0 0 0 0 0 0 0	77 41 0 4 4 3 2 0 2 1 1	<b>RT</b> 0 0 0 0 0 0 0 0 0	48 21 21/22 0/0 0/0 0/0 0/0 0/0 0/0 0/0 0/0 0/0	21 13 31 04 40 60 13/1 7 0/0 0/0 0/0 0/0 0/0 0/0 0/0 0/0 0/0 0	22 5 17 0/0 /22 0/0 /17 :20 0 0 0 0 0 0 0 0 0 0 0 0 0 0 0 0 0 0	21 28 0T 3 0 0 0 0 0 0 0 0 0 0 0 0 0 0 0 0 0	2/5 22 8 14 0 /21 1/1 4/7 ::40 PTS 192 167 PTS 60 42 24 18 12 12 12 6 6
FUMBLES/B/ TOUCHDOWI EXTRA POINT TWO POINT FIELD GOALS AVG. TIME 0 SCORE BY P/ TEAM OPPONENTS SCORE BY P/ TEAM Aron Jones Randall Cobb Davante Ada Alen Lazard Alen Lazard Alen Lazard Alen Rodge Robert Tonys AJ Dilon	NS Rush Passi Retur TS/ATT CONV S/ATT FPOS ERIOD S Oms vy	DST ing ng TEMPTS ERSION/A EMPTS SESSION/A SESSION S TE 0 7 4 3 2 2 2 2 2	01 24 45 <b>RU</b> 0 3 0 0 0 0 2 0 0 0 0 0 0 0 0 0 0 0 0 0	77 41 PA 0 4 4 3 2 0 2 1	RT 0 0 0 0 0 0 0 0	48 21 21/22 0/0 0/0 0/0 0/0 0/0 0/0 0/0 0/0	21 13 31 40 60 <b>FG</b> 13/1 7 0/0 0/0 0/0 0/0 0/0 0/0 0/0 0/0 0/0	22 5 17 0/22 0/0 /17 :20 0 0 0 0 0 0 0 0 0 0 0 0 0 0 0 0 0 0	21 28 0T 3 0 0 0 0 0 0 0 0 0 0 0 0 0 0 0 0 0	2/5 22 8 14 0 /21 1/1 4/7 ::40 PTS 192 167 PTS 60 42 244 18 12 12 12 12 6
FUMBLES/B/ FOUCHDOWN EXTRA POIN TWO POINT FIELD GOAL AVG. TIME O SCORE BY DPPONENTS SCORE BY Mason Crosb Aaron Jones Randall Cobb Davante Adar Allen Lazard Aaron Rodge Robert Tonya Al Dillon Marquez Vala Scantling	NS Rush Passi Retur TS/AT CONV S/ATTI DF POS ERIOD S Oms eris an des-	DST ing ng TEMPTS ERSION/A EMPTS SSESSION/A NS TE 0 7 4 3 3 2 2 2 2 1 1	01 24 45 <b>RU</b> 0 3 0 0 0 0 2 0 0 0 0 2 5	77 41 0 4 4 3 2 0 2 1 1	<b>RT</b> 0 0 0 0 0 0 0 0 0	48 21 21/22 0/0 0/0 0/0 0/0 0/0 0/0 0/0 0/0 0/0	21 13 31 04 40 60 13/1 7 0/0 0/0 0/0 0/0 0/0 0/0 0/0 0/0 0/0 0	22 5 17 0/0 /22 0/0 /17 :20 0 0 0 0 0 0 0 0 0 0 0 0 0 0 0 0 0 0	21 28 0T 3 0 0 0 0 0 0 0 0 0 0 0 0 0 0 0 0 0	2/5 22 8 14 0 /21 1/1 4/7 ::40 PTS 192 167 PTS 60 42 24 18 12 12 12 6 6

TOBER 28, 2021							
RUSHING	NO.	YDS	AV	G	LONG		TD
Aaron Jones	104	463	4.5		57		3
AJ Dillon	68 18	309 47	4.5 2.6		36 16		0
Aaron Rodgers Kylin Hill	10	24	2.4		8		2 0
Equanimeous St. Brown	1	13	13.		13		0
Amari Rodgers	i	11	11.		11		ŏ
Randall Cobb	1	1	1.0		1		0
Jordan Love	3	-3	-1.		-1		0
TEAM	206	865	4.2		57		5
OPPONENTS	194	920	4.1	(	38		8
RECEIVING	TAR	NO.	YDS	AVG	LON	G	TD
Davante Adams Aaron Jones	73 39	52 33	744 237	14.3 7.2	59 26		3 4
Robert Tonyan	29	18	204	11.3	33		2
Randall Cobb	23	17	194	11.4	32		4
Allen Lazard	21	15	184	12.3	42		2
Marquez Valdes- Scantling	16	6	76	12.7	47		1
	12	10	90	9.0	24		4
AJ Dillon Marcedes Lewis	11	9	108	9.0	24		1 0
Juwann Winfree	6	4	30	7.5	12		0
Equanimeous St. Brown	6		12	4.0	7		ŏ
Amari Rodgers	5	3 3	40	13.3	19		0
Josiah Deguara	4	4	28	7.0	12		0
Malik Taylor	3	2	14	7.0	7		0
Kylin Hill	2	1 1	5 -4	5.0 -4.0	5 -4		0
Aaron Rodgers TEAM	251		-4 1.962	-4.0 11.0	-4		0
OPPONENTS	262		1,883	10.4	70	t	14
INTERCEPTIONS	NO.	YDS	AV	G	LONG		TD
De'Vondre Campbell	2	15	7.5		13		0
Jaire Alexander	1	30	30.		30		0
Chandon Sullivan	1	0	0.0		0		0
Eric Stokes	1	0	0.0		0		0
Henry Black	1	0 0	0.0 0.0		0 0		0
Darnell Savage Rasul Douglas	1	0	0.0		Ő		0
Adrian Amos	i	ŏ	0.0		ŏ		0
TEAM	9	45	5.0		30		Ö
OPPONENTS	3	128	42.	7	53		Ō
FUMBLES	FUM	LST	FF		REC		TD
Aaron Jones	2 1	1	0		0		0
Jordan Love		1	0		0		0
AJ Dillon	2 1	1 0	0		0		0
Amari Rodgers	1	0	0		0		0
Juwann Winfree Oren Burks	ó	0	0		1		0
Lucas Patrick	ŏ	ŏ	ŏ		i		Ő
TEAM	7	3	0		2		Ŭ
OPPONENTS	12	5	0		5		Ō
PUNTING	NO. Y	DS AVG	NET	TB	IN	LG	В
Corey Bojorquez	24 1,	146 47.8	43.3	1	9	82	0
TEAM OPPONENTS	24 1, 23 1,	146 47.8 046 45.5	43.3 41.0	1 2	9 13	82 62	0
PUNT RETURNS	,	FC		-			TD
Amari Rodgers	<b>RET</b> 10	4	YDS 62	<b>AVG</b> 6.2	LON 17	u	0
TEAM	10	4	62	6.2	17		0
OPPONENTS	11	4	87	7.9	14		0
KICKOFF RETURNS	NO.	YDS	AV		LONG		TD
Kylin Hill	10 1	199	19.	9	41		0
Aaron Jones	11	10 209	10. 19.		10 41		0
TEAM OPPONENTS	23	647	28.		68		0
FIELD GOALS	1-19	20-29	30-3		40-49		50+
Mason Crosby	0/0	4/4	4/6	b c	3/4		2/3
	0.0	4/4	A /6		3/4		2/3
TEAM	0/0		4/6				
TEAM OPPONENTS	0/0	0/0	4/0		3/4		1/2

Mason Crosby: (39G) (-) (54G, 38G, 51G) (26G, 29G) (44G, 44G, 22G, 36WL, 51WL, 40WL, 49G) (39G) (34B, 39G) (21G) **OPP:** (44G) (43G) (52G) (57RU, 49WL) (42B, 45G)

PASSING	ATT	CMP	YDS	CMP%	YDS/ATT	TD	TD%	INT	INT%	LONG	SACK	LOST	RATING
Aaron Rodgers	258	173	1,894	67.1	7.3	17	6.6	3	1.2	59	17.0	123	105.7
Jordan Love	7	5	68	71.4	9.7	0	0.0	0	0.0	32	1.0	4	102.1
TEAM	265	178	1,962	67.2	7.4	17	6.4	3	1.1	59	18	127	105.6
OPPONENTS	272	181	1,883	66.5	6.9	14	5.1	9	3.3	70t	20	149	89.8

### DEFENSIVE STATS

#### 2021 REGULAR SEASON GREEN BAY PACKERS DEFENSIVE STATS (THROUGH WEEK 8) PLAYER SACKS/YDS SOLO ASST TOTAL TFL QBH FR FF INT./YDS PD 1.0/4.0 D. Campbell 2/15 A. Amos 0.0/0.0 1/0 E. Stokes 0.0/0.0 1/0 0 0/0 0 D. Savage 1/0 K. Clark 3.0/38.0 0/0 D. Lowry 3.0/26.0 K. Barnes 1.0/8.0 0/0 R. Gary 3.5/19.0 2.5/23.0 0/0 K. Keke 0.0/0.0 R. Douglas 1/0 O. Burks 0.5/2.0 0/00.0/0.0 Ο 1/30 J. Alexander Δ 2.0/7.0 0/0 P. Smith C. Sullivan 0.0/0.0 1/0 0.0/0.0 0/0 T. Lancaster 0.0/0.0 1/0 H. Black 0.0/0.0 K. Kina 1.0/4.5 T. Slaton J. Garvin 1.5/7.5 0/0 0.0/0.0 I. Yiadom Λ 0/0 T. Summers 0.0/0.0 0/0 C. Rivers 0.0/0.0 0.0/0.0 0/0 Λ S. Jean-Charles 0.0/0.0 J. Smith 0.0/0.0 0/0 Z. Smith 0.0/0.0 0/0 W. Mercilus 0.0/0.0 L. Hamilton 0/0TOTALS 19.0/139.0 9/45

**DEFENSIVE SCORES** 

#### INT (0) FR (0)

#### Safety (0)

#### **SPECIAL TEAMS BIG PLAYS**

(6:52) C.Bojorquez punts 48 yards to ARZ 3, Center-H.Bradley, downed by GB-FR (1) T.Summers. Green Bay challenged the kick downed ruling, and the play was REVERSED. C.Bojorquez punts 38 yards to ARZ 13, Center-H.Bradley. R.Moore MUFFS catch, RECOVERED by GB-T.Summers at ARZ 3. @ ARI (10/28/21)

Regular Season defensive and special teams statistics are based on press box statistics.

### SPECIAL TEAMS STATS

2021 REGULAR SEASON SPECIAL TEAMS STATS												
PLAYER	TACKLES	SOLO	ASSISTS	FOR FUMBLES	FUMBLE REC	BLKD FG	BLKD PAT	BLKD PUNT				
Henry Black	6	4	2	0	0	0	0	0				
Oren Burks	5	4	1	0	1	0	0	0				
Equanimeous St. Brown	4	3	1	0	0	0	0	0				
Tyler Davis	3	3	0	0	0	0	0	0				
Ty Summers	3	2	1	0	1	0	0	0				
Isaac Yiadom	3	3	0	0	0	0	0	0				
Shemar Jean- Charles	2	1	1	0	0	0	0	0				
Malik Taylor	2	1	1	0	0	0	0	0				
Krys Barnes	1	1	0	0	0	0	0	0				
De'Vondre Campbell	1	1	0	0	0	0	0	0				
Mason Crosby	1	1	0	0	0	0	0	0				
AJ Dillon	1	1	0	0	0	0	0	0				
Kylin Hill	1	1	0	0	0	0	0	0				
Allen Lazard	1	1	0	0	0	0	0	0				
Amari Rodgers	1	1	0	0	0	0	0	0				
Chandon Sullivan	1	1	0	0	0	0	0	0				
T.J. Slaton	0	0	0	0	0	1	0	0				
2021 TOTALS	36	29	7	0	2	1	0	0				
OPPONENTS	25	19	6	1	0	1	0	0				

### **OPPONENT STATS**

KANSAS CIT	Y CHIEFS	/ REGU	LAR	SEAS	<mark>n NC</mark>	EEK 8	/ THRO	DUGH	MON	DAY, NO
WON 4, LOST	4						AND	Y REID	) (8 GA	MES)
09/12	W	33-29		Clev	veland	i			72,	973
09/19	L	35-36		at E	laltim	ore			70,	417
09/26	L	24-30		L.A	. Chai	rgers			72,	980
10/03	W	42-30		at F	hilad	elphia			69,	796
10/10	L	20-38		Buf	falo				73,	389
10/17	W	31-13		at V	Vashi	ngton			51,	322
10/24	L	3-27		at T	enne	ssee			69,	484
11/01	W	20-17		N.Y	. Giar	nts			72,	898
		20	21 TEA	M ST	ATIST	ICS		KC		
FIRST DOWNS								КС 216		PP. 183
FIRST DOWNS	<b>s</b> Rushina							210		64
								138		103
	Passing									
	Penalty Third Dov							19 50/91	40	16 /90
	Third Dov							50/91	42	
							3			
	Fourth Do Fourth Do						_	3/6 0.0%	70.	/10
TOTAL NET YA		WIT ETTIC	ency							0% 132
IUIAL NEI YA		· · · · ·						3,303		
	Avg. Per (							412.9 551		1.5 487
	Total Play Avg. Per I							6.0		187 6.4
NET YARDS R		ridy						934		0.4 974
NET TANDS N	Ava. Per (	°						116.8		1.8
	Total Rus							194		210
	Avg. Per l							4.8		4.6
NET YARDS P		10311						2.369		158
NET TANDO F	Ava. Per (	Camo						296.1		9.8
	Sacked/Y							16/81		/83
	Gross Ya							2.450		241
	Attempts/		ione					1/227	266/	
	Pct. of Co							6.6%	200/	
	Had Inter						u	10	00.	6
PUNTS/AVERA		ooptou					16	6/44.6	22/4	
FUNTS/AVENA	Net Punti	na Avora	~~				10	42.9		1.7
PUNT RETURN		ny Avera	ye				6	42.5		4.5
KICKOFF RETU								j/23.6	14/1	
INTERCEPTIO		AVG						j/10.7	10/	
PENALTIES/Y/		/ <b>A</b> • <b>u</b> .						6/466	62/4	
FUMBLES/BAL								14/9		9/2
TOUCHDOWN								26		27
	Rushina							6		10
	Passing							19		15
	Returns							1		2
EXTRA POINT		TS					;	25/25	21	/23
TWO POINT C								0/1		2/4
FIELD GOALS								9/10		/12
AVG. TIME OF							;	30:36		:24
SCORE BY PE	RIODS		Q1	Q	2	Q3	Q4		OT	PTS
TEAM			41	5	1	55	61		0	208
OPPONENTS			49	9		17	63		Ō	220
SCORING		TD	RU	PA	RT	K-PAT	FG	2PT	S	PTS
H. Butker		0	0	0	0	25/25	9/10	0	0	52
T. Hill		6	0	6	0	0/0	0/0	0	0	36
T. Kelce		4	0	4	0	0/0	0/0	0	0	24
D. Williams		4	4	0	0	0/0	0/0	0	0	24

D. WIIIIdillis		-4	0	0	0/0	0/0	U	0	24
C. Edwards-Helaire	2	0	2	0	0/0	0/0	0	0	12
J. Fortson	2	0	2	0	0/0	0/0	0	0	12
B. Pringle	2	0	2	0	0/0	0/0	0	0	12
D. Robinson	2	0	2	0	0/0	0/0	0	0	12
D. Gore	1	1	0	0	0/0	0/0	0	0	6
M. Hardman	1	0	1	0	0/0	0/0	0	0	6
P. Mahomes	1	1	0	0	0/0	0/0	0	0	6
T. Mathieu	1	0	0	1	0/0	0/0	0	0	6
TEAM	26	6	19	1	25/25	9/10	0	0	208
OPPONENTS	27	10	15	2	21/23	11/12	2	0	220

2-Pt Conv: TM 0-1, OPP 2-4

<u>IBER 1, 2021</u>							
RUSHING	NO.			AVG	LONG		
C. Edwards-Helaire	65 65		04 30	4.7 3.5	17 12		
D. Williams P. Mahomes	60 35		30 29	3.5 6.5	23		
	35 5		29 63	0.0 12.6	23 18		
T. Hill D. Gore	э 11		03 18	4.4	10		
D. Gore M. Hardman	4		ю  3	4.4 8.3	24		
J. McKinnon	4		2	3.0	5		
M. Burton	3		9	3.0	5		
C. Henne	1		4	4.0	4		
B Rell	1		2	2.0	2		
TEAM	194		34	4.8	24		
OPPONENTS	210		74	4.6	31		
RECEIVING	TAR	NO.	YDS	AVG	LO		
T. Hill	90	64	735	11.5	75		
T. Kelce	72	49	560	11.4	46		
M. Hardman	47 25	35 18	352	10.1	49 40		
B. Pringle			255	14.2			
D. Williams	24 21	19 12	163 151	8.6 12.6	17 33		
D. Robinson							
J. McKinnon	11	6	49	8.2	14		
C. Edwards-Helaire	10	8	61	7.6	14		
B. Bell	6	4	33 47	8.3	20	-	
J. Fortson	5 3	5 1	47	9.4 11.0			
J. Gordon	3	1	11 9	11.0 4.5	11 5	I	
N. Gray	3	2	9	4.5 8.0	5		
M. Kemp M. Rusten	2	1	8 11	8.0	8 11		
M. Burton D. Gore	1	1	11	11.0 7.0	11	1	
	1	1	-2	-2.0	-2		
M. Remmers	322				-2		
TEAM OPPONENTS	254	227 181	2,450 2,230		61		
INTERCEPTIONS	-						
T. Mathieu	NO. 2			AVG 25.0	LONG 34t		
W. Gay	2		4	7.0	13		
M. Hughes	1		0	0.0	0		
T. Wharton	1		Ő.	0.0	õ		
TEAM	6		-	10.7	34t		
OPPONENTS	10	4	1	4.1	26t		
FUMBLES	FUN	L	ST	FF	REC		
P. Mahomes	5		2	0	2		
M. Hardman	2		2	0	0		
C. Edwards-Helaire	2		2	0	0		
B. Pringle	2		1	0	0		
T. Hill	1		1	0	0		
T. Kelce	1		1	0	0		
T. Smith	0		0	0	1		
C. Humphrey	1		0	0	0		
M. Remmers	0		0	0	1		
J. McKinnon	0		0	0	1		
TEAM	14		9	0	5		
OPPONENTS	9		2	0	2		
PUNTING	NO.	YDS A	VG NE	T TB	IN	LG	
T. Townsend	16	714 4	4.6 42.		9	58	
TEAM	16		4.6 42.		9	58	
OPPONENTS	22	.,	6.4 41.		10	66	
PUNT RETURNS	RET 6	<b>FC</b> 5	YDS 83	AVG 13.8	LOI 31		
M. Hardman TEAM	6	5	83	13.8	31		
OPPONENTS	6	4	27	4.5	16		
KICKOFF RETURNS	NO.	v	DS	AVG	LONG	-	
B. Pringle	14			24.6	33		
M. Hughes	1	5	25	25.0	25		
M. Burton	1		9	9.0	9		
M. Hardman	ò		3	0.0	3		
TEAM	16			23.8	33		
	14			17.1	44		
OPPONENTS	.4			80-39			
				HI-34	40-49		
FIELD GOALS	1-19 0/0		- <u>29</u> /1	4/4	2/2		
FIELD GOALS H. Butker	0/0	1	/1	4/4	2/2 2/2		
OPPONENTS Field Goals H. Butker TEAM OPPONENTS		1					

						- (	, (	, , ,	,	() (		, ( , .	., ( ,
PASSING	ATT	CMP	YDS	CMP%	YDS/ATT	TD	TD%	INT	INT%	LONG	SACK	LOST	RATING
P. Mahomes	325	216	2,368	66.5	7.3	19	5.8	10	3.1	75t	16.0	81	94.5
C. Henne	16	11	82	68.8	5.1	0	0.0	0	0.0	17	0.0	0	80.7
TEAM	341	227	2,450	66.6	7.2	19	5.6	10	2.9	75t	16	81	93.8
OPPONENTS	266	181	2,241	68.0	8.4	15	5.6	6	2.3	61	11	83	103.3

### **OFFENSE - TEAM STATS - GAME-BY-GAME**

Percentage         66.7%         0         0.0%         0         100.0%         50.0%         60												_							
No.     No. <th></th> <th>00110</th> <th>00.000</th> <th></th> <th></th> <th></th> <th></th> <th></th> <th>_</th> <th></th> <th></th> <th></th> <th></th> <th>10/10</th> <th>10/10</th> <th>10/05</th> <th>01/25</th> <th>01/05</th> <th></th>		00110	00.000						_					10/10	10/10	10/05	01/25	01/05	
IND         ICT         ISP         PIT         CN         CH         WAS         ARI         KC         SEA         MN         LAR         CH         NA         SA         SA       <			09/20		10/03			10/24			11/14		11/28	12/12		12/25	01/02		
HIST DOWNS Train         H         L <thl< th="">         L         <thl< th=""></thl<></thl<>			DET		PIT			WAS			SEA		IAR	СНІ	~	CLE	MIN		Totale
Total         14         25         21         23         24         25         35         34         3         1         12         12         13         3         18         103         18         103 </td <td>FIRST DOWNS</td> <td>NO</td> <td>DLI</td> <td>01</td> <td></td> <td>UIN</td> <td>0111</td> <td>WA0</td> <td></td> <td>NO</td> <td>JLA</td> <td></td> <td></td> <td>0111</td> <td>JAL</td> <td>JLL</td> <td></td> <td>561</td> <td>101013</td>	FIRST DOWNS	NO	DLI	01		UIN	0111	WA0		NO	JLA			0111	JAL	JLL		561	101013
Bushing         2         5         5         9         4         10         2         11           Passing         9         10         15         13         16         12         14         3           Parality         10         55         55         85.5%         60.0%         82.6%         60.0%         82.9%         80.0%         80.0%         80.0%         80.0%         80.0%         80.0%         80.0%         80.0%         80.0%         80.0%        <		14	25	21	23	21	22	19	24										169
pashaf         9         16         13         13         14         10         16         10           THED DOWNS Attempts         11         5         1         2         1         3         <																			
Paralty         3         4         3         1         1         2         1         3         9         10         9         11         15         11         8         12         14         3         12         14         3         12         14         3         12         14         3         12         14         3         12         14         3         12         14         3         30																			
THIRD DOWNS         Image																			
Attempts         10         9         11         15         5         9         4         2         6         6         38           Parcentage         10.0%         55.5%         45.5%         60.0%         36.4%         25.0%         50.0%         42.9%         42.2%         42.2%           DUT. DEUNTHO         00.0%         0         0         1         1         4         1         4           Attempts         3         0         1         1         0         1         1         2         1           Commende         66.7%         0         0.0%         0.0%         00         100.0%         100.0%         50.0%         54.5%           DUT. DETENSE         22         33         367         466         323         304         335         22         44.99         65           RUSHING         Northalt         15         31         25         33         12         13         15         34           RUSHING         Northalt         15         31         25         33         12         13         15         34           RUSHING         Northalt         15         31         25																			
Converted         1         5         5         9         4         2         6         6         6           Percentage         Notw         50.0%         50.0%         52.0%         50.0%         42.9%         42.9%         42.2%           PENETH DOWNS         3         0         0         0         1         1         2         2         8           FOURTH DOWNS         3         0         0.0%         0         1         1         2         2         8           FOURTH DOWNS         3         0         0.0%         0         1         1         2         2         8           FOURTH DOWNS         20.0%         0.0%         0         1         1         2         2         8         5         5         5         7 <th< td=""><td></td><td>10</td><td>9</td><td>11</td><td>15</td><td>11</td><td>8</td><td>12</td><td>14</td><td></td><td></td><td></td><td></td><td></td><td></td><td></td><td></td><td></td><td>90</td></th<>		10	9	11	15	11	8	12	14										90
Parcentage         10.0%         55.8%         45.5%         0.0%         84.3%         25.9%         50.0%         42.9%         44.2.2%           Attempts         3         0         1         1         1         4         1         1         5           Attempts         66.7%         0         0.0%         0.0%         00         100.0%         50.0%         54.5%         54.5%           VALPARS         228         323         353         367         466         323         304         335         57.63         72.700         469           Plays         52         61         50         72         63         57         57         57         17.70         4.7         4.63         60         50         50         38         4.4         4.2         206         4.4         20         64         42.9         4.4         4.2         206         4.4         4.2         206         4.4         4.2         206         4.4         4.2         206         4.4         4.2         206         20         20         27         27         27         77         22         77         78         78         78         206         <		1	5	5	9	4	2	6	6										38
PUBLIFINE Attempts         3         0         1         1         0         1         1         4           Converted         2         0         0         0         1         1         2         5           Percentage         66.7%         0         0.0%         0.0%         100.0%         100.0%         50.0%         54.5%           DUT_DFFLSK         229         323         353         367         466         323         304         335           Met Yards         229         323         353         367         466         323         304         335           Met Yards         43         96         100         131         133         154         57         151           Met Yards         43         96         100         131         133         154         57         151           Met Yards         186         227         23         20         21         17         72         22         20         183           Moreshalt         10         0         10         0         0         10         138         144         195         274         184         184         136		10.0%	55.6%	45.5%	60.0%	36.4%	25.0%	50.0%	42.9%										42.2%
Alternyts         3         0         1         1         0         1         1         4         11           Converted         66.7%         0         0.0%         0.0%         0         100.0%         100.0%         50.0%         55.0%         57.0%         57.0%         57.0%         57.0%         57.0%         57.0%         57.0%	-																		
Converted Percentage         Converted 66.7%         Converted 0         O         O         O         O         O         O         O         States           TOT. OFFENSE Wet Yards         229         323         States         States         Converted States         States         Converted States         Converted States		3	0	1	1	0	1	1	4										11
TOT. OFFENSE Wet Yards         229         323         353         367         466         323         304         335         2         2         489         2         700         2         2         2         3         357         700         701         70	Converted		0			0		1											
DID. DFLISE         Solution	Percentage	66.7%	0	0.0%	0.0%	0	100.0%	100.0%	50.0%										54.5%
Met Yards       229       323       353       367       466       323       304       335       \$2,700       449         Plays       52       61       57       7.4       5.7       5.7       4.7       \$55       72       449         Mug./Play       4.4       5.3       6.0       5.1       7.4       5.7       5.7       4.7       \$55       72       \$65       74       \$7       \$7       4.7       \$57       \$20       \$65       \$7       \$34       \$34       \$206       \$34       \$44       \$206       \$40,7       \$4.4       \$4.5																			
Page         52         61         59         72         63         57         53         72         72         63         55           Mug.Play         4.4         5.3         6.0         5.1         7.4         5.7         5.7         7.7         7.7         5.5         8.7         5.7         7.7         7.7         5.7         7.7         7.7         5.5         8.7         5.7         5.7         7.7         5.7         7.7         5.7         5.7         5.7         7.7         5.7         5.7         7.7         5.7         7.7         5.7         5.7         7.7         5.7         7.7         5.7         7.7         7.7         5.7         7.7         7.7         7.7         7.7         7.7         7.7         7.7         7.7         7.7         7.7         7.7         7.7         7.7         7.7         7.7         7.7         7.7		229	323	353	367	466	323	304	335										2,700
Ard_ Pray         44         5.3         6.0         5.1         7.4         5.7         5.7         4.7         9         5.5           RUSH met Yards         33         96         100         131         133         154         57         5.7 <t< td=""><td></td><td></td><td></td><td></td><td></td><td></td><td></td><td></td><td></td><td></td><td></td><td></td><td></td><td></td><td></td><td></td><td></td><td></td><td></td></t<>																			
The Section         The Section					5.1														
Net Yards       43       96       100       131       133       154       57       151         Rush. Att.       15       31       25       33       22       31       15       34       44       42         PASSING																			
Pach. Att.         15         31         25         33         22         31         15         34           Aug. Att.         2.9         3.1         4.0         6.0         5.0         3.8         4.4         42           Met Yards         186         227         253         236         333         169         247         184         4.4           Met Yards         186         227         23         36         37         7         26         265           Completions         20         2         23         20         27         17         27         22         77         8           Grass Yards         201         255         261         248         34         195         274         184           Arist Lost         15         28         12         27         10         0         0         10         10         10         10         10         11         25         33         22         31         45         34         42         56         56           Conpletions         20         22         23         3         4         7         25         35         35         36		43	96	100	131	133	154	57	151										865
Avg. Att.       2.9       3.1       4.0       4.0       6.0       5.0       3.8       4.4       4.2         PASSIMG Net Yards       186       2.7       2.53       2.53       2.55       2.53       3.35       169       2.47       184       1.835       2.65       3.65       3.65       3.65	Rush. Att.																		
PASSING Met Yards         186         227         253         236         333         169         247         184         186         186         227         253         236         333         169         247         184         186         265           Completions         20         22         23         20         27         17         27         22         178         33         36         30         23         35         37         77         27         22         178         33         36         30         10         3         36         30         10         3         33         155         33         22         21         12         22         27         0         127         7         22         178         125         16         18         16         127         7         22         178         33         34         34         34         266         334         178         36         36         34         176         140         176         176         176         176         176         176         176         176         177         27         2         2         7         176         176         36 <td></td>																			
Net Yards       186       227       233       336       39       23       35       37         Attempts       35       27       33       36       39       23       35       37         Completions       20       22       23       20       27       17       27       22       20       37       33       36       39       23       35       37         Completions       201       22       23       200       0       1       0       0       0       0       3       36       36       36       37       37       33       36       37       3       3       36       37       3       36       37       3       36       37       3       36       37       37       37       37       37       37       37       37       37       37       37       37       37       37       38       36       37       37       38       38       39       36       37       37       38       38       38       38       38       38       38       38       38       38       38       38       38       38       38       38       38																			
Attempta       35       27       33       36       39       23       35       37       7       20       77       27       22       77       27       22       77       27       22       77       27       22       77       33       36       33       35       37       77       27       22       77       27       22       77       33       36       33       35       37       77       27       22       77       33       36       30		186	227	253	236	333	169	247	184										1,835
Completions         20         22         23         20         27         17         27         22           Completions         20         0         0         1         0         0         0         0         3           Gross Yards         201         25         261         248         344         155         274         184         18.0           Sacked         2.0         3.0         1.0         3.0         2.0         3.0         1.0         177																			
Intercepted         2         0         0         1         0 <th< td=""><td></td><td></td><td></td><td></td><td></td><td></td><td></td><td></td><td></td><td></td><td></td><td></td><td></td><td></td><td></td><td></td><td></td><td></td><td></td></th<>																			
Gross Yards       201       255       261       248       344       195       274       184       184       186       18.0         Sacked       2.0       3.0       1.0       3.0       2.0       3.0       1.0       10       11       28       12       11       26       27       0       127         ADVANCES       T       2       28       8       12       11       26       27       0       178         Completions       20       22       23       20       7       17       27       22       178       384       384       178       384         Totals       35       53       48       53       49       48       42       56       364       385       386       384       384																			
Cacked         2.0         3.0         1.0         3.0         2.0         3.0         3.0         1.0         2.7         0         12         13         13         13         13         13         13         13         13         13         13         13         13         13         13         13         13         14         13         14         14         14         14         14         14         14         14         14		201	255	261	248	344	195	274	184										1.962
Yards Lost       15       28       8       12       11       26       27       0       127         ADVANCES       Rushes       15       31       25       33       22       23       32       22       77       22       20       206       364       364       364       364       364       364       364       364       364       364       367       352       366       352       366       352       366       352       366       352       366       352       366       352       366       352       366       352       366       352       366       352       366       352       366       352       367       36       352       367       36       352       367       363       361       361       361       361       361       361       361       361       361       361       361       361       361		2.0	3.0	1.0	3.0	2.0	3.0	3.0	1.0										18.0
Rushes       15       31       25       33       22       31       15       34       20       22       23       20       27       17       27       22       22       76       78       78       78       78       78       78       78       78       78       78       74       74       27       22       22       77       77       77       77       77       77       77       77       77       77       73       36       60       36       77       3       22       3       4       7       7       36       352       77       3       22       3       4       7       7       36       352       77       3       22       3       4       7       7       36       352       77       33       22       3       3       4       7       7       36       352       35       352       75       10       0       1       0       0       2       2       2       7       36       352       36       352       33       33       33       33       33       33       33       33       33       33       33       33 <t< td=""><td>Yards Lost</td><td>15</td><td>28</td><td>8</td><td>12</td><td>11</td><td>26</td><td>27</td><td>0</td><td></td><td></td><td></td><td></td><td></td><td></td><td></td><td></td><td></td><td>127</td></t<>	Yards Lost	15	28	8	12	11	26	27	0										127
Rushes       15       31       25       33       22       31       15       34       20       22       23       20       27       17       27       22       22       76       78       78       78       78       78       78       78       78       78       78       74       74       27       22       22       77       77       77       77       77       77       77       77       77       77       73       36       60       36       77       3       22       3       4       7       7       36       352       77       3       22       3       4       7       7       36       352       77       3       22       3       4       7       7       36       352       77       33       22       3       3       4       7       7       36       352       35       352       75       10       0       1       0       0       2       2       2       7       36       352       36       352       33       33       33       33       33       33       33       33       33       33       33       33 <t< td=""><td>ADVANCES</td><td></td><td></td><td></td><td></td><td></td><td></td><td></td><td></td><td></td><td></td><td></td><td></td><td></td><td></td><td></td><td></td><td></td><td></td></t<>	ADVANCES																		
Completions         20         22         23         20         27         17         27         22           Tatals         35         53         48         53         49         48         42         56         384         384         384           Tatal Drives         9         10         10         11         13         9         9         10         36         364         36         365         352         36         36         352         353         352         353         35		15	31	25	33	22	31	15	34										206
Totals         35         53         48         53         49         48         42         56         384         81           Total Drives         9         10         10         11         13         9         9         10         81         81           PENALTIES         Number         5         5         7         3         2         3         4         7         36         36         352           FUMELS         Number         1         0         1         10         0         1         0         7         352           Number         1         0         0         1         0         0         1         0         7         3         2         3         <			22	23	20	27	17	27	22										178
Total Drives         9         10         10         11         13         9         9         10         0         81           PENALITES Number         5         5         7         3         2         3         4         7           Number         5         5         7         25         10         51         36         60         352           FUMBLES         Number         1         0         1         1         0         0         2         2         2         7           Lost         1         0         1         0         0         1         0         1         0         2         2         2           Verther         Total         10         0         1         0         0         1         0         0         1         0         2         2         2           Vards         1         164         138         67         168         139         154         46.3         46.3         46.3         46.3         46.3         46.7         46.3         46.3         46.7         46.3         46.3         46.3         46.7         46.3         46.3         46.7	Totals	35	53	48	53	49	48	42	56										384
PENALTIES Number         5         5         7         3         2         3         4         7           Vards         33         50         87         25         10         51         36         60         352           Vumber         1         0         1         1         0         0         2         2         2         3         36         352           Pumber         1         0         1         1         0         0         2         2         2         7           Lost         1         0         0         1         0         0         1         0         1         0         2         2         2           Vards         176         140         164         138         67         168         139         154         7         43.3         2         3         3         3         243.3         3         3         24.3         47.8         46.3         46.7         46.3         46.7         46.3         46.7         46.3         47.8           SCORING         7         7         10         0         0         7         7         7         3	Total Drives	9	10	10	11	13	9	9	10										81
Number         5         5         7         3         2         3         4         7         3         60         36         352           Yards         33         50         87         25         10         51         36         60         352           FUMBLES         Number         1         0         1         1         0         0         2         2         2           Lost         1         0         0         1         0         0         1         0         3         3           PUNTING         To         140         164         138         67         168         139         154         51.3         3																			
Yards       33       50       87       25       10       51       36       60       352         FUMBLES       Number       1       0       1       1       0       0       2       2         Number       1       0       0       1       0       0       2       2         Vards       176       140       164       138       67       168       139       154       3       3       2       3       3       3       24       24       24         Vents       4       3       3       2       3       3       3       3       24       3       3       3       24       24       24         Net Avg.       40.8       43.3       47.0       41.3       32.5       45.7       46.3       46.7       51.3       47.8       47.8         Scoring       7       10       0       0       7       10       24<		5	5	7	3	2	3	4	7										36
Number         1         0         1         1         0         0         2         2         2         7         3           PUNTING Yards         7         1         0         0         1         0         0         1         0         0         1         0         3           PUNTING Yards         1         0         164         138         67         168         139         154         11,146         13.3         3 <th< td=""><td>Yards</td><td>33</td><td>50</td><td>87</td><td>25</td><td>10</td><td>51</td><td>36</td><td>60</td><td></td><td></td><td></td><td></td><td></td><td></td><td></td><td></td><td></td><td>352</td></th<>	Yards	33	50	87	25	10	51	36	60										352
Number         1         0         1         1         0         0         2         2         2         7         3           PUNTING Yards         7         1         0         0         1         0         0         1         0         0         1         0         3           PUNTING Yards         1         0         164         138         67         168         139         154         11,146         13.3         3 <th< td=""><td>FUMBLES</td><td></td><td></td><td></td><td></td><td></td><td></td><td></td><td></td><td></td><td></td><td></td><td></td><td></td><td></td><td></td><td></td><td></td><td></td></th<>	FUMBLES																		
Lost       1       0       0       1       0       0       1       0       0       1       0       3         PUNTINE Yards       176       140       164       138       67       168       139       154       140       140       164       138       67       168       139       154       140       140       164       138       67       168       139       154       140       140       164       138       67       168       139       154       140       140       164       138       67       168       367       24       24       24       24       143.3       35       30       27       25       24		1	0	1	1	0	0	2	2										7
Yards         176         140         164         138         67         168         139         154         1,146           Punts         4         3         3         2         3         3         3         2         3         3         3         24         33         3 <td< td=""><td>Lost</td><td></td><td></td><td></td><td></td><td></td><td></td><td></td><td></td><td></td><td></td><td></td><td></td><td></td><td></td><td></td><td></td><td></td><td></td></td<>	Lost																		
Yards         176         140         164         138         67         168         139         154         1,146           Punts         4         3         3         2         3         3         3         2         3         3         3         24         33         3 <td< td=""><td></td><td></td><td></td><td></td><td></td><td></td><td></td><td></td><td></td><td></td><td></td><td></td><td></td><td></td><td></td><td></td><td></td><td></td><td></td></td<>																			
Punts       4       3       3       3       2       3       3       3       4       24         Net Avg.,       40.8       43.3       47.0       41.3       32.5       45.0       46.3       46.7       54.0       43.3         Gross Avg.,       44.0       46.7       54.7       46.3       33.5       56.0       46.3       51.3       47.8         Sconing       Points       3       35       30       27       25       24       24       24       24         Otints       3       35       30       27       25       24       24       24       24         Otints       3       35       30       27       25       24       24       24       24         Q1       0       7       10       0       0       7       0       24       24         Q2       3       3       3       3       3       3       3       3       3       3       3       3       3         Q3       0       7       7       7       7       3       7       3       7       3       3       3       3       3 <t< td=""><td>Yards</td><td>176</td><td>140</td><td>164</td><td>138</td><td>67</td><td>168</td><td>139</td><td>154</td><td></td><td></td><td></td><td></td><td></td><td></td><td></td><td></td><td></td><td>1,146</td></t<>	Yards	176	140	164	138	67	168	139	154										1,146
Net Avg.         40.8         43.3         47.0         41.3         32.5         45.7         46.3         46.7         46.3         47.8         47.8           Gross Avg.         44.0         46.7         54.7         46.0         33.5         50.0         46.3         51.3         47.8         47.8           Scoring Points         3         35         30         27         25         24         23 <t< td=""><td>Punts</td><td></td><td></td><td></td><td></td><td></td><td></td><td></td><td></td><td></td><td></td><td></td><td></td><td></td><td></td><td></td><td></td><td></td><td></td></t<>	Punts																		
Gross Avg.         44.0         46.7         54.7         46.0         33.5         56.0         46.3         51.3         46.7         46.8         47.8           SCORING	Net Avg.																		
SCORING         Points         3         35         30         27         25         24         33         37         77         77         77         73         33         33         33         33         33         33         33         33         33         33         33         33         33         34         33         35         177         170         10	Gross Avg.	44.0	46.7		46.0	33.5	56.0		51.3										
Points         3         35         30         27         25         24         24         24         24         192           Q1         0         7         10         0         0         7         0         24 <td>SCORING</td> <td></td>	SCORING																		
Q1       0       7       10       0       0       7       0         Q2       3       7       7       17       16       10       7       10       77         Q3       0       14       0       10       3       7       7       7       7         Q3       0       7       13       0       3       7       7       7         Q4       0       7       13       0       3       7       3       7         DT Rushing       0       1       1       1       0       1       3       3       7         DR Returns       0       0       0       0       0       0       1       1       1       0       1       1       1       0       1       1       1       0       1       1       1       0       1 <t< td=""><td>Points</td><td>3</td><td>35</td><td>30</td><td>27</td><td>25</td><td>24</td><td>24</td><td>24</td><td></td><td></td><td></td><td></td><td></td><td></td><td></td><td></td><td></td><td>192</td></t<>	Points	3	35	30	27	25	24	24	24										192
Q3       0       14       0       10       3       7	Q1	0		10	0	0	0		0										24
OA         O         7         13         0         3         7         3         2	Q2	3	7	7	17	16	10		10										77
Q4       0       7       13       0       3       7       3       7         OT       0       0       0       0       3       0       0       0       3       3         D Rushing       0       1       1       1       0       1       1       5       5         TD Passing       0       4       2       2       2       3       2       17       0 <td< td=""><td>Q3</td><td></td><td></td><td></td><td></td><td></td><td></td><td></td><td></td><td></td><td></td><td></td><td></td><td></td><td></td><td></td><td></td><td></td><td>48</td></td<>	Q3																		48
Orng         0         1         1         1         0         1	Q4																		
TD Passing       0       4       2       2       2       3       2       17         TD KO Returns       0<	от																		
TD KO Returns       0       <	TD Rushing		· ·			-		-											-
TD Punt Returns         0	TD Passing																		
TD Sp. Teams       0 <t< td=""><td>TD KO Returns</td><td></td><td></td><td></td><td></td><td></td><td></td><td></td><td></td><td></td><td></td><td></td><td></td><td></td><td></td><td></td><td></td><td></td><td></td></t<>	TD KO Returns																		
TD Def. Returns       0       17       17       17       13       13       13       13       13       13       13       10       2       2       4       1       1       1       1       1       13       10       2       2       14       1 <t< td=""><td>TD Punt Returns</td><td></td><td></td><td></td><td></td><td></td><td></td><td></td><td></td><td></td><td></td><td></td><td></td><td></td><td></td><td></td><td></td><td></td><td></td></t<>	TD Punt Returns																		
FG Attempts       1       0       3       2       7       1       2       1       17         FG Made       1       0       3       2       4       1       1       1       13       33       33       33       34       1       1       13       13       13       13       10       2-Pt Attempts       0<	TD Sp. Teams																		
FG Attempts       1       0       3       2       7       1       2       1       1       17         FG Made       1       0       3       2       4       1       1       1       13         Safety       0       0       0       0       0       0       0       0       0       0         2-Pt Attempts       0       0       0       0       0       0       0       0       0         2-Pt Made       0       0       0       0       0       0       0       0       0	TD Def. Returns																		
Safety         0 <td>FG Attempts</td> <td></td>	FG Attempts																		
2-Pt Attempts 0 0 0 0 0 0 0 0 0 0 0 0 0 0 0 0 0 0 0	FG Made																		
2-Pt Made 0 0 0 0 0 0 0 0 0 0 0 0	Safety																		
	2-Pt Attempts																		
TOP 25:24 33:25 30:08 34:41 33:59 32:17 27:06 37:35 31:49	2-Pt Made																		
	TOP	25:24	33:25	30:08	34:41	33:59	32:17	27:06	37:35										31:49

### **DEFENSE - TEAM STATS - GAME-BY-GAME**

						-		and the second										
				_				GAME-B		_								
	09/12 @	09/20	09/26 @	10/03	10/10 @	10/17 @	10/24	10/28 @	11/07 @	11/14	11/21 @	11/28	12/12	12/19 @	12/25	01/02	01/09 @	
	NÖ	DET	SF	PIT	CIN	CHI	WAS	ARI		SFA		I AR	СНІ	-	CLE	MIN	-	Totals
FIRST DOWNS		521	01		0.111	5111				5211			0.11					. otura
Total	22	19	26	17	18	21	25	22										170
Rushing	11	7	6	5	6	10	9	7										61
Passing	10	11	15	11	12	10	15	12										96
Penalty	1	1	5	1	0	1	1	3										13
THIRD DOWNS	10				4.4			10										07
Attempts	10 5	9 4	11 7	11 4	14 5	11 4	11 4	10 4										87 37
Converted Percentage					35.7%													42.5%
FOURTH DOWNS	00.070		00.070	00.170	00 /0	00.170	00.170	10.070										
Attempts	2	2	0	2	2	2	4	2										16
Converted	2	0	0	0	2	1	1	2										8
Percentage	100.0%	0.0%	0	0.0%	100.0%	50.0%	25.0%	100.0%										50.0%
TOT. OFFENSE																		
Net Yards	322	344	298	282	367	277	430	334										2,654
Plays	60	56	65	58	65	57	70	55										486
Avg./Play	5.4	6.1	4.6	4.9	5.6	4.9	6.1	6.1										5.5
RUSHING Net Yards	171	108	67	62	103	140	195	74										920
Rush. Att.	39	108	21	16	24	26	29	20										920 194
Avg./Att.	4.4	5.7	3.2	3.9	4.3	5.4	6.7	3.7										4.7
PASSING																		
Net Yards	151	236	231	220	264	137	235	260										1,734
Attempts	21	36	40	40	38	27	37	33										272
Completions	15	26	25	26	26	16	25	22										181
Intercepted	0	1	1	1	2	1	1	2										9
Gross Yards Sacked	151 0.0	246 1.0	257 4.0	232 2.0	281 3.0	174 4.0	268 4.0	274 2.0										1,883 20.0
Yards Lost	0.0	10	26	12	3.0 17	37	33	2.0										149
ADVANCES	0	10	20	12		01	00											140
Rushes	39	19	21	16	24	26	29	20										194
Completions	15	26	25	26	26	16	25	22										181
Totals	54	45	46	42	50	42	54	42										375
Total Drives	9	9	10	11	12	8	10	8										77
PENALTIES	_			_				_										
Number	6	9	4	5	2	7	4	7 59										44
Yards	36	78	86	34	21	54	50	59										418
FUMBLES Number	0	2	2	1	0	1	4	2										12
Lost	0	1	1	1	0	0	1	1										5
PUNTING	Ū				U	Ū												
Yards	103	107	213	102	194	161	0	166										1,046
Punts	2	2	4	3	5	4	0	3										23
Net Avg.	43.0	52.5	46.8	34.0	33.0	36.3	0.0	51.3										41.0
Gross Avg.	51.5	53.5	53.3	34.0	38.8	40.3	0.0	55.3										45.5
SCORING	00	47	0.0	47	00		10											407
Points	38	17	28	17	22 7	14 7	10	21 7										167
Q1 Q2	3 14	7 10	0 7	7 3	7	0	7 0	0										45 41
Q3	7	0	7	0	0	0	0	7										21
Q4	14	0	14	7	8	7	3	7										60
OT	0	0	0	0	0	0	0	0										0
TD Rushing	0	0	2	1	1	1	0	3										8
TD Passing	5	2	2	1	2	1	1	0										14
TD KO Returns	0	0 0	0	0	0 0	0	0 0	0 0										0
TD Punt Returns	0 0	0	0 0	0 0	0	0	0	0										0 0
TD Sp. Teams TD Def. Returns	0	0	0	0	0	0	0	0										0
FG Attempts	1	1	ŏ	1	2	Ő	2	Ő										7
FG Made	1	1	0	1	Ō	0	1	0										4
Safety	0	0	0	0	0	0	0	0										0
2-Pt Attempts	0	0	0	0	1	0	0	0										1
2-Pt Made	0	0	0	0	1	0	0	0										1
TOP	34:36	20:30	29:52	20:19	34:06	21:43	32:54	22:25										29:11

### SACKS / QB HITS / PASSES DEFENSED

### **2021 REGULAR SEASON**

QUARTERBACK	SACKS

DATE	OPPONENT	SACKS	YARDS	PLAYERS
09/12	at New Orleans	0.0	0	
09/20	Detroit	0.0	0	
09/26	at San Francisco	4.0	26	Kenny Clark 1.0-15.0, Preston Smith 1.0-0.0, Oren Burks 0.5-2.0, Jonathan Garvin 0.5-3.5, Rashan Gary 0.5-2.0, T.J. Slaton 0.5-3.5
10/03	Pittsburgh	2.0	12	Rashan Gary 1.0-6.0, Kingsley Keke 1.0-6.0
10/10	at Cincinnati	3.0	17	Krys Barnes 1.0-8.0, Preston Smith 1.0-7.0, Dean Lowry 0.5-1.0, T.J. Slaton 0.5-1.0
10/17	at Chicago	4.0	37	Kenny Clark 2.0-23.0, Jonathan Garvin 1.0-4.0, Dean Lowry 1.0-10.0
10/24	Washington	4.0	33	Rashan Gary 2.0-11.0, Kingsley Keke 1.5-17.0, Dean Lowry 0.5-5.0
10/28	at Arizona	2.0	14	De'Vondre Campbell 1.0-4.0, Dean Lowry 1.0-10.0
11/07	at Kansas City			
11/14	Seattle			
11/21	at Minnesota			
11/28	L.A. Rams			
12/12	Chicago			
12/19	at Baltimore			
12/25	Cleveland			
01/02	Minnesota			
01/09	at Detroit			
TOTAL	S	19.0	139	RASHAN GARY 3.5-19.0, DEAN LOWRY 3.0-26.0, KENNY CLARK 3.0-38.0, KINGSLEY KKE 2.5-23.0, Preston Smith 2.0-7.0, Jonathan Garvin 1.5-7.5, De Vondre Campbell 1.0-4.0, T.J. Slaton 1.0-4.5, KRYS Barnes 1.0-8.0, Oren Burks 0.5-2.0

			QUARTERBACK HITS
DATE	OPPONENT	QBH	PLAYERS
09/12	at New Orleans	3	Rashan Gary 2, Preston Smith 1
09/20	Detroit	6	Rashan Gary 2, Kenny Clark 1, Jonathan Garvin 1, Kevin King 1, Preston Smith 1
09/26	at San Francisco	11	Preston Smith 3, Jonathan Garvin 2, Rashan Gary 2, Oren Burks 1, Kenny Clark 1, Dean Lowry 1, T.J. Slaton 1
10/03	Pittsburgh	5	Rashan Gary 3, De'Vondre Campbell 1, Kenny Clark 1
10/10	at Cincinnati	8	Krys Barnes 1, Oren Burks 1, Jonathan Garvin 1, Rashan Gary 1, La'Darius Hamilton 1, Dean Lowry 1, T.J. Slaton 1, Preston Smith 1
10/17	at Chicago	4	Kenny Clark 2, Rashan Gary 1, Dean Lowry 1
10/24	Washington	9	Rashan Gary 4, Kingsley Keke 2, Kenny Clark 1, Jonathan Garvin 1, Dean Lowry 1
10/28	at Arizona	3	De'Vondre Campbell 1, Dean Lowry 1, Whitney Mercilus 1
11/07	at Kansas City		
11/14	Seattle		
11/21	at Minnesota		
11/28	L.A. Rams		
12/12	Chicago		-
12/19	at Baltimore		
12/25	Cleveland		
01/02	Minnesota		
01/09	at Detroit		
TOTAL	S	49	RASHAN GARY 15, KENNY CLARK 6, PRESTON SMITH 6, DEAN LOWRY 5, JONATHAN GARVIN 5, OREN BURKS 2, Kingsley Keke 2, t.j. Slaton 2, De'Vondre Campbell 2, Kevin King 1, Krys Barnes 1, La'Darius Hamilton 1, Whitney Mercilus 1

			PASSES DEFENSED
DATE	OPPONENT	PD	PLAYERS
09/12	at New Orleans	1	Eric Stokes 1
09/20	Detroit	4	Eric Stokes 2, De'Vondre Campbell 1, Kevin King 1
09/26	at San Francisco	6	Jaire Alexander 3, Darnell Savage 1, Eric Stokes 1, Chandon Sullivan 1
10/03	Pittsburgh	4	Eric Stokes 2, De'Vondre Campbell 1, Kingsley Keke 1
10/10	at Cincinnati	5	Dean Lowry 2, Adrian Amos 1, De'Vondre Campbell 1, Eric Stokes 1
10/17	at Chicago	1	Darnell Savage 1
10/24	Washington	6	Adrian Amos 2, Rasul Douglas 1, Darnell Savage 1, Eric Stokes 1, Chandon Sullivan 1
10/28	at Arizona	4	Rasul Douglas 2, Henry Black 1, Eric Stokes 1
11/07	at Kansas City		
11/14	Seattle		
11/21	at Minnesota		
11/28	L.A. Rams		
12/12	Chicago		
12/19	at Baltimore		
12/25	Cleveland		
01/02	Minnesota		
01/09	at Detroit		
TOTAL	S	31	ERIC STOKES 9, JAIRE ALEXANDER 3, ADRIAN AMOS 3, DARNELL SAVAGE 3, DE'VONDRE CAMPBELL 3, RASUL Douglas 3, Dean Lowry 2, Chandon Sullivan 2, Kevin King 1, Kingsley Keke 1, Henry Black 1

### **INTERCEPTIONS - FUMBLES**

INTERCEPTIONS		()	AS OF NOV 2, 202	21, 2:06 PM CDT)	2021 : REGULAR SEASON								
PACKERS INTERCEPTIONS													
PLAYERS	TIMES	WHERE/WH	EN										
De'Vondre Campbell	2	1 Detroit - (9	'20); 1 at Cincinnati - (10/	10)									
Adrian Amos	1	1 at Cincinna	ti - (10/10)										
Chandon Sullivan	1	1 Washingto	n - (10/24)										
Darnell Savage	1	1 at Chicago	- (10/17)										
Eric Stokes	1	1 Pittsburgh	- (10/3)										
Henry Black 1 1 at Arizona - (10/28)													
Jaire Alexander 1 1 1 at San Francisco - (9/26)													
Rasul Douglas	1	1 at Arizona	(10/28)										
2021 TOTALS	9												
		()	AS OF NOV 2, 202	21, 2:06 PM CDT)	2021 : REGULAR SEASON								
PLAYER	FUME	LES LOS	OWN RECOVERED	OWN REC YARDS	FUMBLED GAMES								
Jordan Love	1	1	0	0	1 - at New Orleans (9/12);								
Aaron Jones	2	1	0	0	0 - at San Francisco (9/26); 1 - vs Pittsburgh (10/3);								
Lucas Patrick	0	0	1	0	0 - vs Washington (10/24);								
AJ Dillon	2	1	0	0	1 - vs Washington (10/24);								
Oren Burks	0	0	1	0	0 - at Arizona (10/28);								
Juwann Winfree	1	0	0	0	0 - at Arizona (10/28);								
Amari Rodgers	1	0	0	0	0 - at Arizona (10/28);								
2021 TOTALS	7	3	2	0									

### INDIVIDUAL GXG STATS: PASSING

		2021	REGUL	AR SEAS	<u>ON INDI</u>	VIDUAL (	GAME-E	BY-GAME	STATS				
PASSING:						KUR	T BEN	(ERT					
DATE OPP.	ATT	CMP	YDS	CMP%	Y/A	Y/C	TD	TD%	INT	INT%	LG	SK/YD	RATE
09/12 at New Orleans							ACTICE SO						
09/20 Detroit							ACTICE SO						
09/26 at San Francisco						PRA	ACTICE SO	UAD					
10/03 Pittsburgh							ACTICE SO						
10/10 at Cincinnati							ACTICE SO						
10/17 at Chicago							ACTICE SO	-					
10/24 Washington						PR	ACTICE SO	UAD					
10/28 at Arizona						PRA	ACTICE SO	UAD					
11/07 at Kansas City													
11/14 Seattle													
11/21 at Minnesota													
11/28 L.A. Rams													
12/12 Chicago													
12/19 at Baltimore													
12/25 Cleveland													
01/02 Minnesota													
01/09 at Detroit													
TOTALS	0	0	0	0.0%	0.0	0.0	0	0.0%	0	0.0%		0/0	0.0
CAREER TOTALS	0	0	0	0.0%	0.0	0.0	0	0.0%	0	0.0%	0	0/0	0.0

PASS	ING:						JOR	DAN L	OVE					
DATE	OPP.	ATT	CMP	YDS	CMP%	Y/A	Y/C	TD	TD%	INT	INT%	LG	SK/YD	RATE
09/12	at New Orleans	7	5	68	71.4%	9.7	13.6	0	0.0%	0	0.0%	32	1/4	102.1
09/20	Detroit	0	0	0	0.0%	0.0	0.0	0	0.0%	0	0.0%		0/0	0.0
09/26	at San Francisco						DID NOT	PLAY (NO	N-INJURY)					
10/03	Pittsburgh						DID NOT	PLAY (NO	N-INJURY)					
10/10	at Cincinnati						DID NOT	PLAY (NO	N-INJURY)					
10/17	at Chicago						DID NOT	PLAY (NO	N-INJURY)					
10/24	Washington						DID NOT	PLAY (NO	N-INJURY)					
10/28	at Arizona						DID NOT	PLAY (NO	N-INJURY)					
11/07	at Kansas City													
11/14	Seattle													
11/21	at Minnesota													
11/28	L.A. Rams													
12/12	Chicago													
12/19	at Baltimore													
12/25	Cleveland													
01/02	Minnesota													
01/09	at Detroit													
TOTA	LS	7	5	68	71.4%	9.7	13.6	0	0.0%	0	0.0%	32	1/4	102.1
CARE	ER TOTALS	7	5	68	71.4%	9.7	0.0	0	0.0%	0	0.0%	32	1/4	102.1

PASS	ING:						AAF	ION RO	DGERS					
DATE	OPP.	ATT	CMP	YDS	CMP%	Y/A	Y/C	TD	TD%	INT	INT%	LG	SK/YD	RATE
09/12	at New Orleans	28	15	133	53.6%	4.8	8.9	0	0.0%	2	7.1%	31	1/11	36.8
09/20	Detroit	27	22	255	81.5%	9.4	11.6	4	14.8%	0	0.0%	50	3/28	145.6
09/26	at San Francisco	33	23	261	69.7%	7.9	11.3	2	6.1%	0	0.0%	47	1/8	113.3
10/03	Pittsburgh	36	20	248	55.6%	6.9	12.4	2	5.6%	0	0.0%	28	3/12	95.6
10/10	at Cincinnati	39	27	344	69.2%	8.8	12.7	2	5.1%	1	2.6%	59	2/11	102.9
10/17	at Chicago	23	17	195	73.9%	8.5	11.5	2	8.7%	0	0.0%	41	3/26	128.0
10/24	Washington	35	27	274	77.1%	7.8	10.1	3	8.6%	0	0.0%	26	3/27	127.6
10/28	at Arizona	37	22	184	59.5%	5.0	8.4	2	5.4%	0	0.0%	33	1/0	90.4
11/07	at Kansas City													
11/14	Seattle													
11/21	at Minnesota													
11/28	L.A. Rams													
12/12	Chicago													
12/19	at Baltimore													
12/25	Cleveland													
01/02	Minnesota													
01/09	at Detroit													
TOTA	LS	258	173	1,894	67.1%	7.3	10.9	17	6.6%	3	1.2%	59	17/123	105.7
CARE	ER TOTALS	6,845	4,458	53,139	65.1%	7.8	0.0	429	6.3%	92	1.3%	93t	485/3,273	104.0

### INDIVIDUAL GXG STATS: RUSHING

			2021	REGUI	AR SI	ASON	INDIV	DUAL	GAME-	BY-GA	ME ST	ATS				
RUSHI			RAN	DALL C	OBB			A,	J DILLO	DN			KY	'LIN HI	LL	
DATE	OPP.	NO.	YDS	AVG	LG	TD	NO.	YDS	AVG	LG	TD	NO.	YDS	AVG	LG	TD
09/12 a	at New Orleans	1	1	1.0	1	0	4	19	4.8	6	0	5	14	2.8	8	0
09/20	Detroit	0	0	0.0		0	5	18	3.6	8	0	2	8	4.0	5	0
09/26 a	at San Francisco	0	0	0.0		0	6	18	3.0	6	0	0	0	0.0		0
10/03 I	Pittsburgh	0	0	0.0		0	15	81	5.4	25	0	0	0	0.0		0
10/10 a	at Cincinnati	0	0	0.0		0	8	30	3.8	17	0	0	0	0.0		0
10/17 a	at Chicago	0	0	0.0		0	11	59	5.4	36	0	0	0	0.0		0
10/24	Washington	0	0	0.0		0	3	6	2.0	3	0	3	2	0.7	3	0
10/28 a	at Arizona	0	0	0.0		0	16	78	4.9	12	0	0	0	0.0		0
11/07 a	at Kansas City															
11/14	Seattle															
11/21 a	at Minnesota															
11/28 l	L.A. Rams															
12/12 (	Chicago															
12/19 a	at Baltimore															
12/25 (	Cleveland															
	Minnesota															
	at Detroit															
TOTAL		1	1	1.0	1	0	68	309	4.5	36	0	10	24	2.4	8	0
CAREE	R TOTALS	63	364	5.8	67	0	114	551	4.8	36	2	10	24	2.4	8	0

RUSH	HING:		AAR	ON JO	NES			JOF	RDAN L	OVE			AARO	N ROD	GERS	
DATE	OPP.	NO.	YDS	AVG	LG	TD	NO.	YDS	AVG	LG	TD	NO.	YDS	AVG	LG	TD
09/12	at New Orleans	5	9	1.8	3	0	0	0	0.0		0	0	0	0.0		0
09/20	Detroit	17	67	3.9	9	1	3	-3	-1.0	-1	0	4	6	1.5	5	0
09/26	at San Francisco	19	82	4.3	12	1		DID NOT	PLAY (NON	-INJURY)		0	0	0.0		0
10/03	Pittsburgh	15	48	3.2	15	0		DID NOT	PLAY (NON	-INJURY)		3	2	0.7	4t	1
10/10	at Cincinnati	14	103	7.4	57	0		DID NOT	PLAY (NON	-INJURY)		0	0	0.0		0
10/17	at Chicago	13	76	5.8	28	0		DID NOT	PLAY (NON	-INJURY)		7	19	2.7	16	1
10/24	Washington	6	19	3.2	9	0		DID NOT	PLAY (NON	-INJURY)		2	17	8.5	15	0
10/28	at Arizona	15	59	3.9	16	1		DID NOT	PLAY (NON	-INJURY)		2	3	1.5	4	0
11/07	at Kansas City															
11/14	Seattle															
11/21	at Minnesota															
11/28	L.A. Rams															
12/12	Chicago															
12/19	at Baltimore															
12/25	Cleveland															
01/02	Minnesota															
01/09	at Detroit															
TOTA	LS	104	463	4.5	57	3	3	-3	-1.0	-1	0	18	47	2.6	16	2
CARE	ER TOTALS	755	3,827	5.1	77t	40	3	-3	-1.0	0	0	670	3,318	5.0	35	33

RUSH	HING:		AMA	RI RODI	GERS		EQU	ANIM	EOUS S	T. BR(	JWN
DATE	OPP.	NO.	YDS	AVG	LG	TD	NO.	YDS	AVG	LG	TD
09/12	at New Orleans	0	0	0.0		0		PR	ACTICE SQU	IAD	
09/20	Detroit	0	0	0.0		0	0	0	0.0		0
09/26	at San Francisco	0 0 0.0 0 PRACTICE SQUAD									
10/03	Pittsburgh	0	0	0.0		0	0	0	0.0		0
10/10	at Cincinnati	0	0	0.0		0	0.0				0
10/17	at Chicago	0	0	0.0		0	0	0	0.0		0
10/24	Washington	0	0	0.0		0	1	13	13.0	13	0
10/28	at Arizona	1	11	11.0	11	0	0	0	0.0		0
11/07	at Kansas City										
11/14	Seattle										
11/21	at Minnesota										
11/28	L.A. Rams										
12/12	Chicago										
12/19	at Baltimore										
12/25	Cleveland										
01/02	Minnesota										
01/09	at Detroit										
TOTA	LS	1	11	11.0	11	0	1	13	13.0	13	0
CARE	ER TOTALS	1	11	11.0	11	0	3	25	8.3	13	0

### INDIVIDUAL GXG STATS: RECEIVING

		20	21 REG	ULAR	SEASON	INDIV	IDUAL (	GAME-B	Y-GAN	<b>NE STAT</b>	S				
RECEIVING:		DAVA	ANTE AD	AMS			RAN	DALL C	OBB			JOSI/	AH DEG	JARA	
DATE OPP.	NO.	YDS	AVG	LG	TD	NO.	YDS	AVG	LG	TD	NO.	YDS	AVG	LG	TD
09/12 at New Orleans	5	56	11.2	31	0	1	32	32.0	32	0	0	0	0.0		0
09/20 Detroit	8	121	15.1	50	0	3	26	8.7	14	0		ON	INACTIVE L	IST	
09/26 at San Francisco	12	132	11.0	25	1	0	0	0.0		0	1	4	4.0	4	0
10/03 Pittsburgh	6	64	10.7	21	0	5	69	13.8	25	2	0	0	0.0		0
10/10 at Cincinnati	11	206	18.7	59	1	2	30	15.0	15	0	0	0	0.0		0
10/17 at Chicago	4	89	22.3	41	0	0	0	0.0		0	1	4	4.0	4	0
10/24 Washington	6	76	12.7	26	1	3	22	7.3	15	0	0	0	0.0		0
10/28 at Arizona		RES	ERVE/COVI	D-19		3	15	5.0	7	2	2	20	10.0	12	0
11/07 at Kansas City															
11/14 Seattle															
11/21 at Minnesota															
11/28 L.A. Rams															
12/12 Chicago															
12/19 at Baltimore															
12/25 Cleveland															
01/02 Minnesota															
01/09 at Detroit															
TOTALS							194	11.4	32	4	4	28	7.0	12	0
CAREER TOTALS	598	7,312	12.2	66t	65	580	6,987	12.0	75t	51	5	40	8.0	12	0

RECE	IVING:		A	J DILLO	N			K	LIN HI	LL			AAR	ION JOI	VES	
DATE	OPP.	NO.	YDS	AVG	LG	TD	NO.	YDS	AVG	LG	TD	NO.	YDS	AVG	LG	TD
09/12	at New Orleans	1	7	7.0	7	0	0	0	0.0		0	2	13	6.5	7	0
09/20	Detroit	1	8	8.0	8	0	0	0	0.0		0	6	48	8.0	13	3
09/26	at San Francisco	2	8	4.0	6	0	0	0	0.0		0	2	14	7.0	11	0
10/03	Pittsburgh	1	16	16.0	16	0	0	0	0.0		0	3	51	17.0	26	0
10/10	at Cincinnati	4	49	12.3	24	1	1	5	5.0	5	0	4	6	1.5	5	0
10/17	at Chicago	0	0	0.0		0	0	0	0.0		0	4	34	8.5	12t	1
10/24	Washington	1	2	2.0	2	0	0	0	0.0		0	5	20	4.0	10	0
10/28	at Arizona	0	0	0.0		0	0	0	0.0		0	7	51	7.3	19	0
11/07	at Kansas City															
11/14	Seattle															
11/21	at Minnesota															
11/28	L.A. Rams															
12/12	Chicago															
12/19	at Baltimore															
12/25	Cleveland															
01/02	Minnesota															
01/09	at Detroit															
TOTA	LS	10	90	9.0	24	1	1	5	5.0	5	0	33	237	7.2	26	4
CARE	ER TOTALS	12	111	9.3	24	1	1	5	5.0	5	0	164	1,294	7.9	67t	10

RECEI			ALL	EN LAZ	ARD			MARC	EDES L	EWIS			AARC	N ROD	GERS	
DATE	OPP.	NO.	YDS	AVG	LG	TD	NO.	YDS	AVG	LG	TD	NO.	YDS	AVG	LG	TD
09/12	at New Orleans	2	16	8.0	14	0	1	19	19.0	19	0	0	0	0.0		0
09/20	Detroit	0	0	0.0		0	0	0	0.0		0	0	0	0.0		0
09/26	at San Francisco	1	42	42.0	42	0	0	0	0.0		0	1	-4	-4.0	-4	0
10/03	Pittsburgh	2	33	16.5	28	0	1	7	7.0	7	0	0	0	0.0		0
10/10	at Cincinnati	2	6	3.0	7	0	2	34	17.0	20	0	0	0	0.0		0
10/17	at Chicago	3	27	9.0	13	1	2	17	8.5	9	0	0	0	0.0		0
10/24	Washington	5	60	12.0	19	1	3	31	10.3	17	0	0	0	0.0		0
10/28	at Arizona		RES	ERVE/COVI	D-19		0	0	0.0		0	0	0	0.0		0
11/07	at Kansas City															
11/14	Seattle															
11/21	at Minnesota															
11/28	L.A. Rams															
12/12	Chicago															
12/19	at Baltimore															
12/25	Cleveland															
01/02	Minnesota															
01/09	at Detroit															
TOTAI	LS	15	184	12.3	42	2	9	108	12.0	20	0	1	-4	-4.0	-4	0
CARE	ER TOTALS	84	1,119	13.3	72	8	412	4,912	11.9	63t	37	3	-11	-3.7	0	0

# INDIVIDUAL GXG STATS: RECEIVING

RECEIVING:		AMA	RI RODO	GERS		EQ	UANIM	EOUS S	T. BRO	WN		MAI	IK TAY	LOR	
DATE OPP.	NO.	YDS	AVG	LG	TD	NO.	YDS	AVG	LG	TD	NO.	YDS	AVG	LG	TD
09/12 at New Orleans	1	19	19.0	19	0		PR	ACTICE SQ	JAD		2	14	7.0	7	0
09/20 Detroit	0	0	0.0		0	1	0	0.0		0	0	0	0.0		0
09/26 at San Francisco	0	0	0.0		0		PR	ACTICE SQ	UAD		0	0	0.0		0
10/03 Pittsburgh	0	0	0.0		0	0	0	0.0		0	0	0	0.0		0
10/10 at Cincinnati	0	0	0.0		0	0	0	0.0		0	0	0	0.0		0
10/17 at Chicago	1	14	14.0	14	0	0	0	0.0		0		RES	ERVE/COVI	D-19	
10/24 Washington	0	0	0.0		0	0	0	0.0		0		RES	ERVE/COVI	D-19	
10/28 at Arizona	1	7	7.0	7	0	2	12	6.0	7	0	0	0	0.0		0
11/07 at Kansas City															
11/14 Seattle															
11/21 at Minnesota															
11/28 L.A. Rams															
12/12 Chicago															
12/19 at Baltimore															
12/25 Cleveland															
01/02 Minnesota															
01/09 at Detroit															
TOTALS	3	40	13.3	19	0	3	12	4.0	7	0	2	14	7.0	7	0
CAREER TOTALS	3	40	13.3	19	0	31	457	14.7	54	1	7	80	11.4	26	1

RECEIVI	NG:		ROBI	ERT TOM	IYAN		MAR	QUEZ V	ALDES	SCANT	LING		JUWA	NN WI	VFREE	
DATE OI	PP.	NO.	YDS	AVG	LG	TD	NO.	YDS	AVG	LG	TD	NO.	YDS	AVG	LG	TD
09/12 at	New Orleans	2	8	4.0	5	0	3	17	5.7	10	0		PR	ACTICE SQ	IJAD	
09/20 De	etroit	3	52	17.3	22t	1	0	0	0.0		0		PR	ACTICE SQ	UAD	
09/26 at	San Francisco	1	6	6.0	6	0	3	59	19.7	47	1		PR	ACTICE SQ	UAD	
10/03 Pit	ttsburgh	2	8	4.0	6	0		INJU	JRED RESE	RVE			PR	ACTICE SQ	UAD	
10/10 at	Cincinnati	1	8	8.0	8	0		INJU	JRED RESE	RVE			PR	ACTICE SQ	UAD	
10/17 at	Chicago	2	10	5.0	6	0		INJU	JRED RESE	RVE		0	0	0.0		0
10/24 Wa	ashington	4	63	15.8	25	1		INJU	JRED RESE	RVE			PR	ACTICE SQ	UAD	
10/28 at	Arizona	3	49	16.3	33	0		INJU	JRED RESE	RVE		4	30	7.5	12	0
11/07 at	Kansas City															
11/14 Se	attle															
11/21 at	Minnesota															
11/28 L.A	A. Rams															
12/12 Ch	nicago															
	Baltimore															
12/25 Cle	eveland															
01/02 Mi	innesota															
	Detroit															
TOTALS		18	204	11.3	33	2	6	76	12.7	47		4	30	7.5	12	0
CAREER	TOTALS	84	967	11.5	54t	15	103	1,799	17.5	78t	11	4	30	7.5	12	0

### INDIVIDUAL GXG STATS: DEFENSIVE

								20	21 R	EGU	LAR	SEA	SON	INDI	VIDI	JAL [	DEFE	NSIVE	GAM	E-BY	-GAN	ME S'	TATS	3													
						JAIR	ΕA	LEXAN	DER									AD	RIAN	AMO	S									KR	YS F	ARNI	ES	_			
DATE	OPP.	S	A	TK	TFL	TFLY	S	K SKY	INT	FR	FF	PR	PD	S	Α	TK	TFL	TFLY	SK	SKY	INT	FR	FF	PR	PD	S	A	TK	TFL	TFLY	SK	SKY	INT	FR	FF	PR	PD
09/12	at New Orleans	2	2	4	0	0	0.	0 0.0	0	0	0	0	0	7	2	9	0	0	0.0	0.0	0	0	0	0	0	7	1	8	0	0	0.0	0.0	0	0	0	0	0
09/20	Detroit	3	1	4	0	0	0.	0 0.0	0	0	0	0	0	9	1	10	0	0	0.0	0.0	0	0	0	0	0	4	0	4	0	0	0.0	0.0	0	1	0	0	0
09/26	at San Francisco	4	1	5	0	0	0.	0.0 0	1	0	0	0	3	5	0	5	0	0	0.0	0.0	0	0	0	0	0	1	2	3	0	0		0.0	0	0	0	0	0
10/03	Pittsburgh	0	0	0	0	0		0 0.0	0	0	0	0	0	3	2	5	0	0	0.0	0.0	0	0	0	0	0					ONI	NAC	TIVE I	IST				
10/10	at Cincinnati							D RESE						6	3	9	0	0	0.0	0.0	1	0	0	0	1	3	3	6	1	8	1.0	8.0	0	0	0	1	0
10/17	at Chicago					INJU	RE	D RESE	RVE					3	0	3	0	0	0.0	0.0	0	0	0	0	0	1	0	1	0	0	0.0	0.0	0	0	0	0	0
10/24	Washington							D RESE						6	0	6	0	0	0.0	0.0	0	0	0	0	2	0	0	0	0	0	0.0	0.0	0	0	0	0	0
10/28	at Arizona					INJU	RE	D RESE	RVE					3	2	5	0	0	0.0	0.0	0	0	0	0	0	2	2	4	0	0	0.0	0.0	0	0	0	0	0
11/07	at Kansas City																																				
11/14	Seattle																																	_			
11/21	at Minnesota																																				
11/28	L.A. Rams																																				
12/12	Chicago																																				
12/19	at Baltimore																																				
12/25	Cleveland																																				
01/02	Minnesota																																				
01/09	at Detroit								_																												
TOTALS		9	4	13	0	0	0.	0 0.0	1	0	0	0	3	42	10	52	0	0	0.0	0.0	1	0	0	0	3	18	8	26	1	8	1.0	8.0	0	1	0	1	0
CAREER	TOTALS	158	28	186	7	37	1.	5 7.0	5	1	2	2	44	401	83	484	21	56	5.0	25.0	8	4	3	6	39	65	39	104	6	23	2.0	13.0	0	1	1	2	0

						HE	ENR	Y BLA	СК									0	REN I	BURK	s								DI	E'VON	IDRE	CAM	PBEL	L			
DATE	OPP.	S	A	TK	TFL	TFLY	í SI	к ѕкч	' IN'	FR	FF	PR	PD	S	A	TK	TFL	TFLY	SK	SKY	INT	FR	FF	PR	PD	S	A	TK	TFL	TFLY	SK	SKY	INT	FR	FF	PR	PD
09/12	at New Orleans	0	0	0	0	0	0.	0.0	0	0	0	0	0	1	0	1	0	0	0.0	0.0	0	0	0	0	0	5	1	6	0	0	0.0	0.0	0	0	0	0	0
09/20	Detroit	0	0	0	0	0	0.	0 0.0	0	0	0	0	0	0	0	0	0	0	0.0	0.0	0	0	0	0	0	10	3	13	0	0	0.0	0.0	1	0	0	0	1
09/26	at San Francisco	0	1	1	0	0	0.	0.0	0	0	0	0	0	1	1	2	0	0	0.5	2.0	0	0	0	1	0	5	6	11	0	0	0.0	0.0	0	1	0	0	0
10/03	Pittsburgh	0	0	0	0	0	0.	0 0.0	0	0	0	0	0	3	3	6	1	0	0.0	0.0	0	0	0	0	0	5	4	9	0	0	0.0	0.0	0	0	0	1	1
10/10	at Cincinnati	0	1	1	0	0	0.	0.0	0	0	0	0	0	1	1	2	0	0	0.0	0.0	0	0	0	1	0	5	4	9	1	0	0.0	0.0	1	0	0	0	1
10/17	at Chicago	4	0	4	0	0	0.	0 0.0	0	0	0	0	0	1	0	1	0	0	0.0	0.0	0	0	0	0	0	4	2	6	0	0	0.0	0.0	0	0	0	0	0
10/24	Washington	2	0	2	0	0	0.	0.0	0	0	0	0	0	1	1	2	0	0	0.0	0.0	0	0	0	0	0	11	3	14	0	0	0.0	0.0	0	0	2	0	0
10/28	at Arizona	2	0	2	0	0	0.	0 0.0	1	0	0	0	1	1	0	1	0	0	0.0	0.0	0	0	0	0	0	4	3	7	2	5	1.0	4.0	0	0	0	1	0
11/07	at Kansas City																																				
11/14	Seattle																																				
11/21	at Minnesota																																				
11/28	L.A. Rams																																				
12/12	Chicago																																				
12/19	at Baltimore																																				
12/25	Cleveland																																				
01/02	Minnesota																																				
01/09	at Detroit																																				
TOTALS		8	2	10	0	0	0.	0 0.0	1	0	0	0	1	9	6	15	1	0	0.5	2.0	0	0	0	2	0	49	26	75	3	5	1.0	4.0	2	1	2	2	3
CAREER	TOTALS	11	2	13	0	0	0.	0 0.0	1	0	1	0	1	32	16	48	2	1	0.5	2.0	0	0	1	2	0	352	185	537	28	113	8.5	65.5	5	2	8	15	22

						K	ENN	CLAR	K									RAS	UL D	OUG	LAS									JONA	THA	N GA	RVIN				
DATE	OPP.	S	A	TK	TFL	TFLY	SK	SKY	INT	FR	FF	PR	PD	S	Α	TK	TFL					FR	FF	PR	PD	8	Α	ТΚ	TFL	TFLY	SK	SKY		FR	FF	PR	PD
09/12	at New Orleans	3	2	5	0	0	0.0	0.0	0	0	0	0	0							ROS						0	0	0	0	0	0.0	0.0	0	0	0	0	0
09/20	Detroit	2	3	5	0	0	0.0	0.0	0	0	0	1	0							ROS						1	0	1	0	0	0.0	0.0	0	0	0	1	0
09/26	at San Francisco	2	1	3	0	0	1.0	15.0	0	0	0	1	0							ROS						1	1	2	0	0	0.5	3.5	0	0	0	2	0
10/03	Pittsburgh	1	3	4	1	2	0.0	0.0	0	1	0	1	0					NOT	r ON	ROS	TER					1	0	1	0	0	0.0	0.0	0	0	0	0	0
10/10	at Cincinnati	3	3	6	2	1	0.0	0.0	0	0	0	0	0					ON I	NAC	TIVE I	LIST					0	0	0	0	0	0.0	0.0	0	0	0	1	0
10/17	at Chicago	3	0	3	2	23	2.0	23.0	0	0	0	2	0	5	0	5	0	0	0.0	0.0	0	0	0	0	0	2	0	2	1	4	1.0	4.0	0	0	0	0	0
10/24	Washington	0	0	0	0	0	0.0	0.0	0	0	0	1	0	4	0	4	0	0	0.0	0.0	0	0	1	0	1	1	0	1	0	0	0.0	0.0	0	0	0	1	0
10/28	at Arizona	0	2	2	0	0	0.0	0.0	0	0	0	0	0	9	0	9	0	0	0.0	0.0	1	0	0	0	2	0	0	0	0	0	0.0	0.0	0	0	0	0	0
11/07	at Kansas City																																				
11/14	Seattle																																				
11/21	at Minnesota																																				
11/28	L.A. Rams																																				
12/12	Chicago																																				
12/19	at Baltimore																																				
12/25	Cleveland																																				
01/02	Minnesota																																				
01/09	at Detroit																																				
TOTALS		14	14	28	5	26	3.0	38.0	0	1	0	6	0	18	0	18	0	0	0.0	0.0	1	0	1	0	3	6	1	7	1	4	1.5	7.5	0	0	0	5	0
CAREER	TOTALS	154	109	263	32	146	21.	5 156.0	0	5	4	57	7	162	34	196	10	20	0.0	0.0	6	0	1	1	37	8	4	12	1	4	1.5	7.5	0	0	0	5	0

						R/	ASHA	N GAF	RΥ								L	A'DAI	RIUS	HAN	IILTO	DN							SH	IEMA	RJ	EAN-C	HAR	LES			
DATE	OPP.	S	A	TK	TFL	TFLY	SK	SKY	INT	FR	FF	PR	PD	S	A 1	TK	TFL	TFLY	SK	SKY	INT	FR	FF	PR	PD	S	A	ТК	TFL	TFL	/ S	K SKY	INT	r FR	FF	PR	PD
09/12	at New Orleans	0	0	0	0	0	0.0	0.0	0	0	0	2	0							neer												CTIVE					
09/20	Detroit	0	2	2	0	0	0.0	0.0	0	0	0	2	0					ON I	NAC	TIVE	LIST									ON	INA	CTIVE	LIST				
09/26	at San Francisco	0	1	1	0	0	0.5	2.0	0	0	0	2	0					ON I	NAC	TIVE	LIST					0	0	0	0	0	0	0 0.0	0	0	0	0	0
10/03	Pittsburgh	4	2	6	1	6	1.0	6.0	0	0	0	3	0					ON I	NAC	TIVE	LIST					1	0	1	0	0	0	0 0.0	0	0	0	0	0
10/10	at Cincinnati	1	4	5	0	0	0.0	0.0	0	0	0	1	0	0	0	0	0	0	0.0	0.0	0	0	0	1	0	0	0	0	0	0	0	0 0.0	0	0	0	0	0
10/17	at Chicago	3	1	4	0	0	0.0	0.0	0	0	0	1	0	0	0	0	0	0	0.0	0.0	0	0	0	0	0	0	0	0	0	0	0	0 0.0	0	0	0	0	0
10/24	Washington	3	4	7	0	0	2.0	11.0	0	0	1	4	0	0	0	0	0	0	0.0	0.0	0	0	0	0	0	0	0	0	0	0	0	0 0.0	0	0	0	0	0
10/28	at Arizona	1	0	1	0	0	0.0	0.0	0	0	0	0	0						ÎNAC	TIVE						0	0	0	0	0	0	0 0.0	0	0	0	0	0
11/07	at Kansas City																																				
11/14	Seattle																																				
11/21	at Minnesota																																				
11/28	L.A. Rams																																				
12/12	Chicago																																				
12/19	at Baltimore																																				
12/25	Cleveland																																				
01/02	Minnesota																																				
01/09	at Detroit																																				
TOTALS		12	14	26	1	6	3.5	19.0	0	0	1	15	0	0	0	0	0	0	0.0	0.0	0	0	0	1	0	1	0	1	0	0	0	0.0	0	0	0	0	0
CAREER	TOTALS	44	38	82	9	49	10.	563.0	0	2	1	33	1	0	0	0	0	0	0.0	0.0	0	0	0	1	0	1	0	1	0	0	0	0.0	0	0	0	0	0

### INDIVIDUAL GXG STATS: DEFENSIVE

						KIN	IGS	LEY K	EKE			_							К	EVIN		G	_		_						TYLE	R LA	NCAS	TER		_		
DATE	OPP.	S	A	TK	TFL	TFLY	S	K SKI	11	T FI	R FI	P	R P	D	S	A	TK	TFL	TFLY	SK	SKY	INT	FR	FF	PR	PD	S	A	TK	TFL	TFLY	SK	SKY	INT	FR	FF	PR	PD
09/12	at New Orleans	0	2	2	0	0	0.	0 0.0	1	) ()	0	0	(	0	1	0	1	0	0	0.0	0.0	0	0	0	0	0	1	1	2	0	0	0.0	0.0	0	0	0	0	0
09/20	Detroit	0	1	1	0	0	0.	0 0.0	1	) ()	0	0	(	0	2	2	4	0	0	0.0	0.0	0	0	0	1	1	0	1	1	0	0	0.0	0.0	0	0	0	0	0
09/26	at San Francisco	0	2	2	0	0	0.	0 0.0	1	) ()	0	0	(	0					ONI	NAC	TIVE	LIST					1	1	2	0	0	0.0	0.0	0	0	0	0	0
10/03	Pittsburgh	1	0	1	0	0	1.	0 6.0	1	) ()	1	0	1	1					ONI	NAC	TIVE	LIST									RESE	RVE	/COVI	D-19	)			_
10/10	at Cincinnati	0	2	2	0	0	0.	0 0.0	1	) ()	0	0	(	0	4	1	5	0	0	0.0	0.0	0	0	0	0	0	0	2	2	0	0	0.0	0.0	0	0	0	0	0
10/17	at Chicago	3	1	4	0	0	0.	0 0.0		) ()	0	0	(	0					ONI	NAC	TIVE	LIST					2	0	2	0	0	0.0	0.0	0	0	0	0	0
10/24	Washington	4	2	6	1	13	1.	5 17.	) (	) ()	0	2	(	0					ONI	NAC	TIVE	LIST					1	1	2	0	0	0.0	0.0	0	0	0	0	0
10/28	at Arizona	0	1	1	0	0	0.	0 0.0		) ()	0	0	(	0					ONI	NAC	TIVE	LIST					1	0	1	0	0	0.0	0.0	0	0	0	0	0
11/07	at Kansas City																																					
11/14	Seattle																																					
11/21	at Minnesota																																					
11/28	L.A. Rams																																					
12/12	Chicago																																					
12/19	at Baltimore																															_						
12/25	Cleveland																																					
01/02	Minnesota																															_						
01/09	at Detroit																																					
TOTALS		8	11	19	1	13	2.	5 23.	) (	) ()	1	2	1	1	7	3	10	0	0	0.0	0.0	0	0	0	1	1	6	6	12	0	0	0.0	0.0	0	0	0	0	0
CAREER	TOTALS	23	27	50	4	34	6.	5 50.	) (	) ()	2	1	1 3	3 1	42	34 1	176	5	10	1.0	2.0	6	2	2	2	28	50	41	91	3	13	1.5	9.0	0	1	1	3	1

						D	EAN L	OWR	(									WHIT	NEY	MERC	ILUS									CHA	UNC	EY RI	VER	s			
DATE	OPP.	S	Α	TK	TFL	TFLY	SK	SKY	INT	FR	FF	PR	PD	8	A '	TK	TFL 1	FLY	SK	SKY	INT	FR	FF	PR	PD	S	A	ΤK	TFL	TFL	í SI	SKY	' INT				PD
09/12	at New Orleans	3	1	4	0	0	0.0	0.0	0	0	0	0	0							ans						0	0	0	0	0		0.0			0	0	0
09/20	Detroit	0	4	4	0	0	0.0	0.0	0	0	0	0	0						Tex	ans										NC	т ог	ROS	TER			_	
09/26	at San Francisco	1	1	2	0	0	0.0	0.0	0	0	0	1	0							ans						1	0	1	0	0	0.	0.0	0	0	0	0	0
10/03	Pittsburgh	2	0	2	0	0	0.0	0.0	0	0	0	0	0							ans						1	0	1	0	0		0.0			0	0	0
10/10	at Cincinnati	0	2	2	0	0	0.5	1.0	0	0	0	1	2							ans												RES					
10/17	at Chicago	4	1	5	1	10	1.0	10.0	0	0	0	1	0						Tex	ans												RES					
10/24	Washington	2	3	5	0	0	0.5	5.0	0	1	0	1	0	0	0	0	0	0	0.0	0.0	0	0	0	0	0							RES					
10/28	at Arizona	3	0	3	1	10	1.0	10.0	0	0	0	1	0	0	1	1	0	0	0.0	0.0	0	0	0	1	0					INJU	JREL	RES	ERV	Ε			
11/07	at Kansas City																																				
11/14	Seattle																																				
11/21	at Minnesota																																				
11/28	L.A. Rams																																				
12/12	Chicago																																				
12/19	at Baltimore																																				
12/25	Cleveland																																			_	
01/02	Minnesota																																				
01/09	at Detroit																																				
TOTALS		15	12	27	2	20	3.0	26.0	0	1	0	5	2	0	1	1	0	0	0.0	0.0	0	0	0	1	0	2	0	2	0	0	0.	0.0	0	0	0	0	0
CAREER	TOTALS	107	87	194	19	116	13.0	108.0	1	4	1	29	13	229	120 3	49	72	285	57.0	322.0	2	8	13	116	7	2	0	2	0	0	0.	0.0	0	0	0	0	0

						DAR	NEL	L SA	/AGE									T	J. SI	ATO	N									JA	YLO	N SMI	TH				
DATE	OPP.	S	A	TK	TFL	. TFLY	í SI	( SKY	' IN	T FR	FF	PR	PD	S	A	TK	TFL	TFLY	SK	SKY	INT	FR	FF	PR	PD	8	A	ТΚ	TFL	TFLY	SK	SKY	INT	FR	FF	PR	PD
09/12	at New Orleans	0	1	1	0	0	0.	0.0 0	0	0	0	0	0	2	0	2	0	0	0.0	0.0	0	0	0	0	0							rboys					
09/20	Detroit	2	0	2	0	0	0.	0.0	0	0	0	0	0	1	0	1	0	0	0.0	0.0	0	0	0	0	0						Cov	rboys					
09/26	at San Francisco	6	0	6	1	1	0.	0.0	0	0	0	0	1	0	1	1	0	0	0.5	3.5	0	0	0	1	0							rboys					
10/03	Pittsburgh	1	0	1	0	0	0.	0.0	0	0	0	0	0	0	1	1	0	0	0.0	0.0	0	0	0	0	0						Cov	rboys					
10/10	at Cincinnati	5	1	6	0	0	0.	0.0	0	0	0	0	0	0	2	2	0	0	0.5	1.0	0	0	0	1	0					ON	INAC	TIVE	LIST				
10/17	at Chicago	3	0	3	0	0	0.	0.0 0	1	0	0	0	1	1	0	1	0	0	0.0	0.0	0	0	0	0	0	0	0	0	0	0	0.0	0.0	0	0	0	0	0
10/24	Washington	5	1	6	0	0	0.	0.0	0	0	0	0	1	0	0	0	0	0	0.0	0.0	0	0	0	0	0	1	0	1	0	0	0.0	0.0	0	0	0	0	0
10/28	at Arizona	2	1	3	0	0	0.	0.0 0	0	0	0	0	0	0	1	1	0	0	0.0	0.0	0	0	0	0	0					ON	INAC	TIVE	IST				
11/07	at Kansas City																																				
11/14	Seattle																																				
11/21	at Minnesota																																				
11/28	L.A. Rams																																				
12/12	Chicago																																				
12/19	at Baltimore																																				
12/25	Cleveland																																				
01/02	Minnesota																																				
01/09	at Detroit																																				
TOTALS		24	4	28	1	1	0.	0 0.0	1	0	0	0	3	4	5	9	0	0	1.0	4.5	0	0	0	2	0	1	0	1	0	0	0.0	0.0	0	0	0	0	0
CAREER	TOTALS	122	36	158	5	17	1.	0 10.0	) 7	1	2	3	20	4	5	9	0	0	1.0	4.5	0	0	0	2	0	318	199	517	20	77	9.0	51.5	2	5	6	30	20

						PR	ESTO	N SMI	TH									ZA'I	DARIU	JS SM	ITH									El	RIC S	STOK	S				٦
DATE	OPP.	S	A	TK	TFL	TFLY	SK	SKY	INT	FR	FF	PR	PD	S	A	TK	TFL	TFLY	SK	SKY	INT	FR	FF	PR	PD	8	Α	ΤK	TFL	TFL	SK	SKY	INT	FR	FF	PR F	Ð
09/12	at New Orleans	4	1	5	0	0	0.0	0.0	0	0	0	1	0	1	0	1	0	0	0.0	0.0	0	0	0	0	0	0	0	0	0	0	0.0	0.0	0	0	0	0	1
09/20	Detroit	0	0	0	0	0	0.0	0.0	0	0	0	1	0					INJU	JRED	RESE	RVE					1	0	1	0	0	0.0	0.0	0	0	0	0	2
09/26	at San Francisco	3	1	4	1	3	1.0	0.0	0	0	0	3	0					INJU	JRED	RESE	RVE					1	4	5	0	0	0.0	0.0	0	0	0	0	1
10/03	Pittsburgh	0	0	0	0	0	0.0	0.0	0	0	0	0	0					INJ	JRED	RESE	RVE					8	0	8	0	0	0.0	0.0	1	0	0	0	2
10/10	at Cincinnati	1	3	4	1	7	1.0	7.0	0	0	0	1	0					INJ	JRED	RESE	RVE					3	1	4	0	0	0.0	0.0	0	0	0	0	1
10/17	at Chicago	0	0	0	0	0	0.0	0.0	0	0	0	0	0							RESE						2	1	3	0	0	0.0	0.0	0	0	0	0	0
10/24	Washington					ON	INAC	TIVE L	IST									INJU	JRED	RESE	RVE					3	0	3	0	0	0.0	0.0	0	0	0	0	1
10/28	at Arizona	0	0	0	0	0	0.0	0.0	0	0	0	0	0					INJU	JRED	RESE	RVE					5	1	6	0	0	0.0	0.0	0	0	0	0	1
11/07	at Kansas City																																				
11/14	Seattle																																				П
11/21	at Minnesota																																				
11/28	L.A. Rams																																				
12/12	Chicago																																				
12/19	at Baltimore																																				
12/25	Cleveland																																				
01/02	Minnesota																																				
01/09	at Detroit																																				
TOTALS		8	5	13	2	10	2.0	7.0	0	0	0	6	0	1	0	1	0	0	0.0	0.0	0	0	0	0	0	23	7	30	0	0	0.0	0.0	1	0	0	0	9
CAREER	TOTALS	176	98	274	49	254	42.5	300.5	5	4	4	105	20	148	79	227	53	302	44.5	310.5	0	2	8	126	7	23	7	30	0	0	0.0	0.0	1	0	0	0	9

# INDIVIDUAL GXG STATS: DEFENSIVE

			_	_		CHAN	DOM	SULI	IVA	N	_	_	_		_	_		ΤY	SUN	IMER	S	_	_	_	_		_	_		ISA	AC Y	IADO	М	_			
DATE	OPP.	S	A	TK	TFL	TFLY	' SI	SKY	INT	FR	FF	PR	PD	S	A	TK	TFL	TFLY	SK	SKY	INT	FR	FF	PR	PD	S	A	TK	TFL	TFLY	SK	SKY	INT	FR	FF	PR I	PD
09/12	at New Orleans	1	0	1	0	0	0.0	0.0	0	0	0	0	0	0	0	0	0	0	0.0	0.0	0	0	0	0	0	1	0	1	0	0	0.0	0.0	0	0	0	0	0
09/20	Detroit	0	1	1	0	0	0.0	0.0	0	0	0	0	0	0	0	0	0	0	0.0	0.0	0	0	0	0	0	0	0	0	0	0	0.0	0.0	0	0	0	0	0
09/26	at San Francisco	0	0	0	0	0	0.0	0.0	0	0	0	0	1	3	0	3	0	0	0.0	0.0	0	0	0	0	0	0	0	0	0	0	0.0	0.0	0	0	0	0	0
10/03	Pittsburgh	2	1	3	0	0	0.0	0.0	0	0	0	0	0	1	0	1	0	0	0.0	0.0	0	0	0	0	0	2	1	3	0	0	0.0	0.0	0	0	0	0	0
10/10	at Cincinnati	2	0	2	0	0	0.0	0.0	0	0	0	0	0	0	0	0	0	0	0.0	0.0	0	0	0	0	0	1	0	1	0	0	0.0	0.0	0	0	0	0	0
10/17	at Chicago	0	0	0	0	0	0.0	0.0	0	0	0	0	0	0	0	0	0	0	0.0	0.0	0	0	0	0	0	0	0	0	0	0	0.0	0.0	0	0	0	0	0
10/24	Washington	4	0	4	0	0	0.0	0.0	1	0	0	0	1	0	0	0	0	0	0.0	0.0	0	0	0	0	0	1	0	1	0	0	0.0	0.0	0	0	0	0	0
10/28	at Arizona	0	1	1	0	0	0.0	0.0	0	0	0	0	0	0	0	0	0	0	0.0	0.0	0	0	0	0	0	0	0	0	0	0	0.0	0.0	0	0	0	0	0
11/07	at Kansas City																																				
11/14	Seattle																																				
11/21	at Minnesota																																				
11/28	L.A. Rams																																				
12/12	Chicago																																				
12/19	at Baltimore																																				
12/25	Cleveland																																				
01/02	Minnesota																																				
01/09	at Detroit																																				
TOTALS		9	3	12	0	0	0.1	0.0	1	0	0	0	2	4	0	4	0	0	0.0	0.0	0	0	0	0	0	5	1	6	0	0	0.0	0.0	0	0	0	0	0
CAREER	TOTALS	73	14	87	0	0	0.1	0.0	3	0	1	1	14	23	8	31	0	0	0.0	0.0	0	0	0	0	1	75	31	106	1	9	0.5	7.5	1	0	1	1	12

### INDIVIDUAL GXG STATS: FIELD GOALS

			2021	REGULAR SE	ASON INDIVI	DUAL GAME	-BY-GAME ST	ATS			
FIELD (	GOALS:					MASON	CROSBY				
DATE	OPP.	0-19	20-29	30-39	40-49	50+	TOTAL	FGM	FGA	PCT	LG
09/12	at New Orleans	0/0	0/0	1/1	0/0	0/0	1/1	1	1	100.0%	39
09/20	Detroit	0/0	0/0	0/0	0/0	0/0	0/0	0	0	0.0%	0
09/26	at San Francisco	0/0	0/0	1/1	0/0	2/2	3/3	3	3	100.0%	54
10/03	Pittsburgh	0/0	2/2	0/0	0/0	0/0	2/2	2	2	100.0%	29
10/10	at Cincinnati	0/0	1/1	0/1	3/4	0/1	4/7	4	7	57.1%	49
10/17	at Chicago	0/0	0/0	1/1	0/0	0/0	1/1	1	1	100.0%	39
10/24	Washington	0/0	0/0	1/2	0/0	0/0	1/2	1	2	50.0%	39
10/28	at Arizona	0/0	1/1	0/0	0/0	0/0	1/1	1	1	100.0%	21
11/07	at Kansas City										
11/14	Seattle										
11/21	at Minnesota										
11/28	L.A. Rams										
12/12	Chicago										
12/19	at Baltimore										
12/25	Cleveland										
01/02	Minnesota										
01/09	at Detroit										
TOTALS	S	0/0	4/4	4/6	3/4	2/3	13/17	13	17	76.5%	54

## INDIVIDUAL GXG STATS: PUNTING

			2021 REGUL	AR SEASON IND	IVIDUAL GAME	-BY-GAME STATS			
PASSI	NG:				COREY BO	OJORQUEZ			
DATE	OPP.	NO.	YDS	AVG	ТВ	IN 20	LG	NET	BLK
09/12	at New Orleans	4	176	44.0	0	1	59	40.8	0
09/20	Detroit	3	140	46.7	0	2	56	43.3	0
09/26	at San Francisco	3	164	54.7	0	1	63	47.0	0
10/03	Pittsburgh	3	138	46.0	0	1	57	41.3	0
10/10	at Cincinnati	2	67	33.5	0	1	36	32.5	0
10/17	at Chicago	3	168	56.0	1	0	82	45.7	0
10/24	Washington	3	139	46.3	0	1	53	46.3	0
10/28	at Arizona	3	154	51.3	0	2	58	46.7	0
11/07	at Kansas City								
11/14	Seattle								
11/21	at Minnesota								
11/28	L.A. Rams								
12/12	Chicago								
12/19	at Baltimore								
12/25	Cleveland								
01/02	Minnesota								
01/09	at Detroit								
TOTAL	S	24	1,146	47.8	1	9	82	43.3	0

# INDIVIDUAL GXG STATS: KICKOFF RETURNS

			2	021 REGUL	AR SEASO	N INDIVIDI	UAL GAME	-BY-GAME	STATS				
KICKO	FF RETURNS:			KYLIN	HILL					AARON	JONES		
DATE	OPP.	NO.	YDS	AVG	LG	FC	TD	NO.	YDS	AVG	LG	FC	TD
09/12	at New Orleans	2	29	14.5	17	0	0	0	0	0.0		0	0
09/20	Detroit	2	60	30.0	41	0	0	0	0	0.0		0	0
09/26	at San Francisco	1	21	21.0	21	0	0	0	0	0.0		0	0
10/03	Pittsburgh	2	37	18.5	21	0	0	1	10	10.0	10	0	0
10/10	at Cincinnati	1	16	16.0	16	0	0	0	0	0.0		0	0
10/17	at Chicago	1	23	23.0	23	0	0	0	0	0.0		0	0
10/24	Washington	0	0	0.0		0	0	0	0	0.0		0	0
10/28	at Arizona	1	13	13.0	13	0	0	0	0	0.0		0	0
11/07	at Kansas City												
11/14	Seattle												
11/21	at Minnesota												
11/28	L.A. Rams												
12/12	Chicago												
12/19	at Baltimore												
12/25	Cleveland												
01/02	Minnesota												
01/09	at Detroit												
TOTAL	S	10	199	19.9	41	0	0	1	10	10.0	10	0	0

## INDIVIDUAL GXG STATS: PUNT RETURNS

		2021 REGULAR SEASO	N INDIVIDUAL GAME-	BY-GAME STATS		
PUNT RETURNS:			AMARI R	ODGERS		
DATE OPP.	NO.	YDS	AVG	LG	FC	TD
09/12 at New Orleans	1	17	17.0	17	0	0
09/20 Detroit	1	2	2.0	2	1	0
09/26 at San Francisco	1	6	6.0	6	1	0
10/03 Pittsburgh	1	0	0.0		0	0
10/10 at Cincinnati	2	9	4.5	8	0	0
10/17 at Chicago	2	16	8.0	16	1	0
10/24 Washington	0	0	0.0		0	0
10/28 at Arizona	2	12	6.0	7	1	0
11/07 at Kansas City						
11/14 Seattle						
11/21 at Minnesota						
11/28 L.A. Rams						
12/12 Chicago						
12/19 at Baltimore						
12/25 Cleveland						
01/02 Minnesota						
01/09 at Detroit						
TOTALS	10	62	6.2	17	4	0

### INDIVIDUAL SINGLE-GAME HIGHS

2021 REGULAR SEASON PACKERS INDIVID	4	Aaron Jones	vs. Lions	09/
vasses Attempted	39	Aaron Rodgers	at Bengals	10/
asses Completed	27	Aaron Rodgers	vs. Washington	10/
asses completed	21	Aaron Rodgers	at Bengals	10/
ompletion Percentage	81.4	Aaron Rodgers	vs. Lions	09/
assing Yards	344	Aaron Rodgers	at Bengals	10/
ards Per Attempt	9.7	Jordan Love	at Saints	09/
ouchdown Passes	4	Aaron Rodgers	vs. Lions	00/
ass Receptions	12	Davante Adams	at 49ers	09/
eceiving Yards	206	Davante Adams	at Bengals	10/
ouchdown Receptions	3	Aaron Jones	vs. Lions	09/
ushing Yards	103	Aaron Jones	at Bengals	10/
ushing Attempts	19	Aaron Jones	at 49ers	09/
ushing Average	7.4	Aaron Jones	at Bengals	10/
ushing Touchdowns	1	Aaron Jones	at Cardinals	10/
		Aaron Rodgers	at Bears	10/
		Aaron Rodgers	vs. Steelers	10/
		Aaron Jones	at 49ers	09/
		Aaron Jones	vs. Lions	09/
ards From Scrimmage	206	Davante Adams	at Bengals	10/
ombined Net Yards	206	Davante Adams	at Bengals	10/
terceptions Made	1	Henry Black	at Cardinals	10/
		Rasul Douglas	at Cardinals	10/
		Chandon Sullivan	vs. Washington	10
		Darnell Savage	at Bears	10/
		Adrian Amos	at Bengals	10/
		De'Vondre Campbell	at Bengals	10/
		Eric Stokes	vs. Steelers	10/
		Jaire Alexander	at 49ers	09/
		De'Vondre Campbell	vs. Lions	09/
terceptions Thrown	2	Aaron Rodgers	at Saints	09/
NT Return Yards	30	Jaire Alexander	at 49ers	09/
ackles	14	De'Vondre Campbell	vs. Washington	10/
acks	2.0	Rashan Gary	vs. Washington	10/
		Kenny Clark	at Bears	10/
unts unts Inside the 20	2	Corey Bojorquez	at Saints at Cardinals	09/
units inside the 20	2	Corey Bojorquez		09/
unting Average	56.0	Corey Bojorquez	vs. Lions at Bears	10/
unting Average unt Returns	2	Corey Bojorquez Amari Rodgers	at Bears at Cardinals	10/
uni Returns	2	Amari Rodgers	at Bears	10/
		Amari Rodgers	at Bengals	10/
unt Return Yards	17	Amari Rodgers	at Bengais at Saints	09/
ickoff Returns	2	Kylin Hill	vs. Steelers	10/
	2	Kylin Hill	vs. Lions	09/
		Kylin Hill	at Saints	09/
ickoff Return Yards	60	Kylin Hill	vs. Lions	03/
ield Goals Attempted	7	Mason Crosby	at Bengals	10/
ield Goals Made	4	Mason Crosby	at Bengals	10/
iola aoalo maus	4	Wason Grosby	αι υσημαιο	10/
021 REGULAR SEASON GREEN BAY PACKE	BS LONGEST P	LAYS		
un From Scrimmage	57	Aaron Jones	at Bengals	10/
ouchdown Run	6	Aaron Rodgers	at Bears	10/
assing Long	59	Aaron Rodgers	at Bengals	10/
ouchdown Pass Long	23	Aaron Rodgers	vs. Steelers	10/
ass Reception	59	Davante Adams	at Bengals	10/
ouchdown Reception	23	Randall Cobb	vs. Steelers	10/
nterception Return	30	Jaire Alexander	at 49ers	09/
ongest Opponent's Fumble Return	3	De'Vondre Campbell	at 49ers	09/
unt Return	17	Amari Rodgers	at Saints	09/
Cickoff Return	41	Kvlin Hill	vs. Lions	03/
and a stand a st				
'unt	80	Corey Bojorquez		
Punt Tield Goal	82 54	Corey Bojorquez Mason Crosby	at Bears at 49ers	10/

### **SCORING DRIVES**

OB/20         Detroit         Kickoff         GB 25         11         7.5         O (1) 651         6         A. Jones: 4-yard pass from A.         7           08/20         Detroit         Kickoff         GB 25         11         75         03)6-34         3         A. Jones: 4-yard pass from A.         2           Downs         GB 25         11         75         03)6-46         6         R. Tonyan: 22-yard pass from A.         3           Fumble         DET         5         23         03]6-46         6         R. Tonyan: 22-yard pass from A.         3           09/26         at San Francisco         Kickoff         GB 25         8         30         01[454         2         M. Corosby: 74-yard fpas         7           09/26         at San Francisco         Kickoff         GB 25         6         42         04]0-37         2         pass from A.         10           10/03         Plut         GB 14         10         86         03]5-57         5         A. Jones: 4-yard fon         2           10/03         Plut         GB 25         6         42         04]0-37         2         pass from A.         10           10/03         Pltsburgh         Punt         GB 26											
99/12         at New Orkans         Kickeff         6B 25         6         54         02(1107)         3         M. Crosby: 39-yard F6         3           99/20         Detroit         Kickeff         GB 25         11         75         01(65)         6         A. Jones: 4-yard pass from A.         7           Molecier         GB 25         11         75         02(5)         5         8         02(5)         5         A. Jones: 1-yard pass from A.         2           Molecier         GB 25         11         75         03(2)         1         7 <th>B O</th> <th>GR</th> <th>SCORING PLAY</th> <th></th> <th>OITIME</th> <th>VARDS</th> <th>PLAYS</th> <th></th> <th>ACOURED</th> <th>OPPONENT</th> <th>DATE</th>	B O	GR	SCORING PLAY		OITIME	VARDS	PLAYS		ACOURED	OPPONENT	DATE
Rickerf         GB44         10         56         Odges         1           Nickerf         GB 25         11         75         0318-46         6         Rodgers         20           Downs         GB 25         11         75         0318-46         6         Rodgers         20           Downs         CE         23         N         Number         17         0318-46         6         Rodgers         20           D926         at Sim Francisco         Rickorft         GB 25         8         30         0116-54         2         M. Crashy, 54-yard FG         3           Punt         GB 26         7         80         0116-54         2         M. Crashy, 54-yard FG         3           Punt         GB 26         13         9         87         0212-46         4         Rodgers         1           Punt         GB 26         13         64         0116-51         5         22. A. Rodgers         1           Kickoff         GB 26         13         76         0212-35         5         Rodgers         1           10103         Punt         GB 26         13         76         0212-25         7         Rodgers <td< th=""><th></th><th>3</th><th></th><th></th><th></th><th></th><th></th><th></th><th></th><th></th><th></th></td<>		3									
Rickerf         GB44         10         56         Odges         1           Nickerf         GB 13         8         70         0318-46         6         Rodgers         20           Downs         GB 25         11         75         0318-46         6         Rodgers         20           Downs         GB 25         11         75         0318-46         6         Rodgers         20           Downs         GB 25         8         30         0116-54         2         M. Crashy, 54-yard FG         3           David         GB 26         8         39         0116-54         2         M. Crashy, 54-yard FG         3           Purit         GB 26         6         13         9         87         0216-54         4         A. Jones: 1-yard run         2           Purit         GB 26         5         18         04[219         1         A. Jones: 1-yard run         2         5         10         4         040937         2         A. Jones: 1-yard run         7         7         022.56         5         Rodgers         7         04         4         20         22.56         5         Rodgers         7         04         032.258         <	7		A. Jamas A. and and from A.		0410-54	75		00.05	1/1-1 44	Detwelt	00/00
Rickoff         GB 13         8         87         03[434         3         A. Jones: T-yard pass from A.         2           Pumble         DET         5         23         03[2:1]         3         R. Tonyar. 22-yard pass from A.         3           08265         at San Francisco         Kickoff         GB 20         7         80         01[1:65         4         0.cose: 1-yard frags from A.         7           08265         at San Francisco         Kickoff         GB 20         7         80         01[1:65         4         D. Adoms: 1-yard pass from A.         10           09265         at San Francisco         Kickoff         GB 25         6         30         01[1:65         4         A. Jones: 3-yard run         2           10003         Plant         GB 35         13         64         01[4:51         5         0.2. A. Rodgers. 4-yard san frag         3           10003         Plant         GB 25         7         75         01[4:25         5         0.2. A. Rodgers. 4-yard frag         2           10101         at Cincinnati         Kickoff         GB 25         7         75         01[4:26         4         0.2. A. Bilon; 1-yard pass from A.         10           101010         at Cin										Detroit	09/20
Downs         GB 25         11         7.5         23         G3[2-1]         6         Produce         2           23         All         Sin         Sin<											
Fumble         OFT         5         23         03/2-21         3         R. Torgan 2-yard pass from A. B Rodgers A. Jones: 1-yard run         3           19266         at San Francisco         Kickoff         6820         7         80         011-56         4         A. Jones: 1-yard pass from A. Padogers A. Jones: 1-yard pass from A. In Fundt         6830         7         80         011-56         4         D. Adams: 1-yard pass from A. In Pount         10         86         035-57         5         A. Jones: 3-yard run         2           1003         Ptunt         6836         13         64         04(0:37)         2         pass from A. Bodgers M. Crosby: 5-yard fo         2         0. Adams: 1-yard pass from A. In Pount         7         60         012-55         5         A. Jones: 3-yard run         2           1003         Ptsburgh         Punt         6836         13         76         021/33         1         R. Cobit: 3-yard pass from A. For Punt         6         23         021/33         1         R. Cobit: 3-yard pass from A. For Punt         6         24         20         22.1         0. Crosby: 5-yard pass from A. For Punt         6         26         27         28         M. Crosby: 5-yard pass from A. For Punt         6         20         22.1         0. Crosby: 5-yard pass from A.		28									
19:26         at San Francisco         Kickoff         GB 25         s         Rodgers         A. Jones: 1-yard pass from A. Rodgers           19:26         at San Francisco         Kickoff         GB 25         6         30         0114:54         2         M. Consby: 54-yard FG         3           19:26         at San Francisco         Kickoff         GB 25         6         30         0114:54         2         M. Consby: 54-yard FG         3           10:03         Punt         GB 14         10         06         0315:57         5         A. Jones: 1-yard pass from A.         11           10:03         Punt         GB 36         13         64         014:51         5         Corsby: 54-yard FG         2           10:03         Punt         GB 36         13         64         014:51         5         Corbby: 28-yard FG         2           10:03         Punt         FIT 30         4         23         021:33         1         R. Corbby: 28-yard FG         2           10:04         at Circoinnati         Kickoff         GB 25         7         75         0114:26         4         02:A. Dilon: 1:2yard pass from A.         1           10:01         at Cincinnati         Kickoff		35									
Parter         Kickoff         GB 25         8         39         01(+54         2         M. Crosby: 54-yard FG         3           Punt         GB 13         9         07         021         04         Rodgers         1	5	00		0	00/2.21	20	0		Tumble		
Bigges         at San Francisco         Kickoff         GB 25         8         30         0114-56         2         M. Crosby: 54-yard FG         3           99/26         at San Francisco         Punt         GB 13         7         80         0114-06         4         D. Adams: 1-yard pass from A.         11           Punt         GB 14         10         66         0315-57         5         A. Jones: 3-yard run         2           Punt         GB 25         6         42         04[0:37         5         A. Jones: 3-yard run         2           10003         Pittsburgh         Punt         GB 36         13         64         01[4:51         5         027.8. Polgers-Sanding: 12-yard 2           10003         Pittsburgh         Punt         GB 36         13         64         01[4:51         5         027.8. Polgers-Ayard fun         7           1010         at Cincinnati         Kickoff         GB 25         7         75         01[4:28         4         02:A. Polgers-Ayard fas           10/10         at Cincinnati         Kickoff         GB 25         7         75         01[4:28         4         02:A. Lanzin: 4-yard pass from A.         16           10/10         at Cincinnati											
Out         Absolution         Construction											
Big26         at San Francisco         Kickoff         GB 25         8         39         O 14:64         2         M. Crosby: 64-yrar FG         5           Punt         GB 14         10         68         0         023:46         4         D. Adams: 1-yard pass from A. In Rodgers         1           Punt         GB 14         10         68         032:57         5         A. Jones: 3-yard run         2           10.03         Punt         GB 25         6         42         04(0.37         2         pass from A. Rodgers         3           10.03         Putsburgh         Punt         GB 36         13         64         01(4-51         5         022:A 60gers: 4-yard fG         2           10.03         Putsburgh         Punt         GB 36         13         64         01(4-51         5         CA. Rodgers: 4-yard fG         2           10/10         at Cincinnati         Kickoff         GB 25         7         75         01(426         4         02:A Abigers: 4-yard fG         2           10/10         at Cincinnati         Kickoff         GB 25         7         75         01(426         4         02:A Laard: 4-yard FG         2           10/10         at Cincinnati											
Punt         GB 20         7         80         01/406         4         D. Adams: 1-yard pass from A.         1           Punt         GB 14         10         86         02/2-164         4         D. Adams: 1-yard pass from A.         1           Punt         GB 14         10         86         02/2-164         4         D. Adams: 1-yard pass from A.         2           10/03         Punt         GB 25         6         42         D. Q1/4-51         5         A. Does: 3-yard fra         2           10/03         Ptitsburgh         Punt         GB 35         13         64         01/4-51         5         02/A. Rodgers: 4-yard fra         7           10/03         Ptitsburgh         Punt         68 36         13         76         02/3-36         5         Rodgers         1           10/10         at Cincinnati         Kickoff         GB 25         7         75         01/2-26         4         02/A. Dillon: 12-yard pass from A.         6           10/10         at Cincinnati         Kickoff         GB 25         7         75         01/2-20         2         Rodgers         1         0         0         0         0         0         0         0         0	3	3		2	01 4:54	39	8	GB 25	Kickoff	at San Francisco	19/26
Punt         GB 13         9         87         Oldsing         4         Produces         1         Allows: Syndrium         2           Pumble         SF 38         5         18         Odd (21)         1         Odd (21)         04/th Vaides-Scantling: 12-yard         2           0003         Pittsburgh         Punt         GB 26         6         42         04/0.37         2         pass from A. Rodgers         3           0003         Pittsburgh         Punt         GB 26         13         64         01/451         5         02.5. A Golgers: 4-yard run         7           10/03         Pittsburgh         Punt         GB 25         12         64         0335:29         4         M. Crosby: 29-yard FG         2         Rodgers         11         R. Cobb: 29-yard FG         2         Rodgers         12         Rodgers         10/10         at Cincinnati         Kickoff         GB 25         7         75         01/426         3         Rodgers         12         Rodgers		10									
Punt Fumble         GB 14         10         66         0.3[5:7]         5         A. Jones: 3-yard run O4: M. Vadder-Scantling: 12-yard         2           0003         Pitsburgh         Punt         GB 25         6         42         04[0:37         1         04: M. Vadder-Scantling: 12-yard         2           0003         Pitsburgh         Punt         GB 25         6         42         04[0:37         1         04: M. Vadder-Scantling: 12-yard         3           0003         Pitsburgh         Punt         GB 25         13         64         01[45:1         5         02: A. Rodgers: 4-yard run         7           1000         M. Crosby: 23-yard FG         2         14         40         0.3[5:2]         4         40         0.3[5:2]         4         40         0.3[5:2]         5         Rodgers: 4-yard FG         2           10/10         at Cincinnati         Kickoff         GB 25         7         75         0.1[4:26         4         02: A. Dillor: 12-yard pass from A.         1           10/10         at Cincinnati         Kickoff         GB 25         7         75         0.1[4:26         4         0.2: A. Dillor: 12-yard pass from A.         1           10/17         at Cincinnati         Mickolf </td <td></td> <td>17</td> <td></td> <td></td> <td></td> <td></td> <td></td> <td></td> <td></td> <td></td> <td></td>		17									
Fumble         SF 38         S         18         04[219         1         04: M. Valdes-Scanting: 1-2yard         2           10/03         Pitsburgh         Purt         68 25         6         42         04[0.37         2         pass from A. Rodgers         3           10/03         Pitsburgh         Purt         68 26         13         64         01[451         5         0.2: A. Rodgers: 4-yard rom         7           10/03         Pitsburgh         Purt         68 25         12         64         03[5:29         4         M. Crosby: 29-yard FG         2           10/10         at Cincinnati         Kickoff         68 12         7         75         0.1[4:26         4         0.2: A. Dilon: 12-yard pass from A. Rodgers           10/10         at Cincinnati         Kickoff         68 25         7         75         0.1[4:26         4         0.2: A. Dilon: 12-yard pass from A. Rodgers           10/10         at Cincinnati         Kickoff         68 25         7         75         0.1[4:26         4         0.2: A. Dilon: 12-yard pass from A.         16           10/17         at Chicago         Interception         68 12         7         75         0.3[1:45         5         0.2: A. Lazard: 1-yard pass from A. <td></td> <td>24</td> <td></td> <td></td> <td></td> <td></td> <td></td> <td></td> <td></td> <td></td> <td></td>		24									
Kickoff         GB 25         6         42         Q4(0.37)         2         pass from A. Rodgers. M. Crosby: 51-yard FG         3           10/03         Pitsburgh         Punt         GB 36         13         64         01(45.1)         5         02: A. Rodgers. 3-yard from A.         1           Kickoff         GB 12         4         23         023         21:33         1         R. Cobb: 2-yard pass from A.         1           Kickoff         GB 25         12         64         0316:29         4         0302:29         A         M. Crosby: 29-yard FG         2           10/10         at Cincinnati         Kickoff         GB 25         7         75         01(4:26         4         02: A. Dillon: 12-yard pass from A.         Rodgers         9           10/10         at Cincinnati         Kickoff         GB 25         7         75         01(4:26         4         02: A. Dillon: 12-yard pass from A.         1           10/17         at Cincinnati         Mickoff         GB 20         12         80         01(5:14         3         D. Adams: Srad pass from A.         7           10/17         at Cincinnati         Mickoff         GB 20         12         80         01(5:14         4         Acodger		27									
Interception         GB 32         13         64         01(451)         5         0.2         Access: 23-yard pass from A.         7           10/03         Pittsburgh         Fumble         P17 23         4         23         02[133         1         R, Cobb: 23-yard pass from A.         1           Kickoff         GB 16         13         76         02[536         5         Rodgers         -1           Kickoff         GB 25         12         64         03[5:29         4         M. Crosty: 28-yard FG         2           Punt         PI1 40         4         40         03[2:15         3         M. Crosty: 28-yard FG         2           10/10         at Cincinnati         Kickoff         GB 25         7         75         01[4:26         4         M. Crosty: 28-yard FG         2           10/10         at Cincinnati         Kickoff         GB 25         7         75         01[4:26         4         M. Crosty: 44-yard FG         1           Interception         GB 18         12         56         03[7:38         3         D. Adams: 5-yard pass from A.         1           Punt         GB 10         10         90         03[16:14         5         02:-A Lazard: 1-yard pass fro		30									
U0103         Pittsburgh         Punt Fumble         GB 36 Fumble         13 Fumble         64 PT 23 Fumble         01(4:5) Fumble         5 PT 23 Fumble         021:5 Fumble         5 Pt 23 Fumble         021:5 Fumble         5 Pt 23 Fumble         02:6 Fumble         Punt Fumble         75 Fumble         01(4:5) Fumble         75 Fumble         01(2:5) Fumble         75 Fumble         01(2:4) Fumble         76 Fumble         01(2:4) Fumble         76 Fumble         01(2:4) Fumble         76 Fumble         01(2:4) Fumble         76 Fumble         01(2:4) Fumble         76 Fumble         01(2:4) Fumble         76 Fumble         01(2:4) Fumble         77 Fumble         01(2:4) Fumble        77 Fumble											
1003         Plttsburgh Fumble         Punt Fumble         GB 36         13         64         01(451)         5         02: A Rotgers: A report nm         7           Kickoff         GB 16         13         76         02[133]         1         R. Cobb: 23-yard pass from A.         1           Kickoff         GB 25         12         64         03[5:29]         4         M. Crosby: 29-yard FG         2           Punt         GB 25         7         75         01[4:26]         4         0.22:A Dillon: 12-yard pass from A.         Rodgers           10/10         at Cincinnati         Kickoff         GB 25         7         75         01[4:26]         4         02: A Dillon: 12-yard pass from A.         Rodgers           10/10         at Cincinnati         Kickoff         GB 25         7         75         01[4:26]         4         02: A Dillon: 12-yard pass from A.         1           Punt         GB 18         12         56         037.38         3         D. Adams: 5-yard FG         22           Missed FG         GB 20         12         80         01[6:14         5         Rodgers         1           Punt         GB 25         7         75         04[4:14]         4         A. Laza											
Fumble         PTI 23         4         23         0.2[1:33         1         R. Cobb. 23-yard pass from A.         1           Kickoff         GB 16         13         76         0.2[5:36         5         Rodgers	7	7		5	01/4:51	64	13	GB 36	Punt	Pittsburgh	10/03
Kickoff         GB 16         13         76         Q2[5:36         5         Rodgers         1           Vickoff         GB 25         12         64         Q3[5:29         4         M. Crosby: 28-yard FG         2           Vickoff         GB 25         7         75         O1[4:26         4         Q2;A. Dillon: 12-yard pass from A. Rodgers         7           Victor         GB 25         7         75         O1[4:26         4         Q2;A. Dillon: 12-yard pass from A. Rodgers         Rodgers           Victor         GB 25         7         75         O1[4:26         4         Q2;A. Dillon: 12-yard pass from A. Rodgers         1           Punt         GB 18         12         56         Q3;7.38         3         D. Adams: 5-yard pass from A. To         1           Punt         GB 16         12         56         Q1;6:14         5         Q 4: M. Crosby: 44-yard FG         2           Q4         M. Crosby: 44-yard FG         Q 1         Q 4: M. Crosby: 44-yard FG         2         Q 4: M. Crosby: 44-yard FG         2           Q10/17         at Chicago         Interception         GB 20         12         80         O1[6:14         5         Q 4: M. Crosby: 44-yard 76         1           Q1/1		14									
Kickoff         GB 25         12         64         Q3[5:29]         4         M. Crosby: 29-yrad FG         2           10/10         at Cincinnati         Kickoff         GB 25         7         75         01[4:26]         4         02:4 Dillon: 12-yrad pass from A. Rodgers         2           10/10         at Cincinnati         Kickoff         GB 25         7         75         01[4:26]         4         02:4 Dillon: 12-yrad pass from A. Rodgers         9           10/10         at Cincinnati         Kickoff         GB 15         7         61         03[3:48]         2         Rodgers         9           10/17         at Chicago         Interception         GB 16         7         81         03[3:48]         2         Rodgers         10           10/17         at Chicago         Interception         GB 20         12         80         01[6:14]         5         02:4 Lazard: 1-yard pass from A.         7           10/17         at Chicago         Interception         GB 22         12         80         01[6:14]         5         02:4 Lazard: 1-yard pass from A.         7           10/17         at Chicago         Interception         GB 24         7         38         02[3:5]         6         M. Cr		17									
Punt         PiT 40         4         40         03[2:15]         3         M. Crosby: 29-yard FG         2           10/10         at Cincinnati         Kickoff         GB 25         7         75         01[4/26         4         02:A Dillon: 12-yard pass from A.         6           Punt         GB 38         6         36         02[2/20         2         Rodgers         9           Punt         GB 18         12         56         03]7:38         3         D. Adams: Syrap pass from A.         11           Punt         GB 16         7         81         03]3:48         2         Rodgers         22         04         4.         M. Crosby: 44-yard FG         11           Punt         GB 16         7         81         03]3:48         2         Rodgers         22         3         0.         Adams: Syrap pass from A.         11           Punt         GB 20         12         80         0116:14         5         02:4: Latrix 1: yard pass from A.         7           10/17         at Chicago         Interception         GB 20         7         75         04[4:14         4         A. Jones: 12-yard pass from A.         2           10/17         at Chicago         Intercepti		20	•								
Interception         Kickoff         GB 25         7         75         01/126         4         0.22         2.010n: 12-yard pass from A.         60dges           10/10         at Cincinnati         Kickoff         GB 25         7         75         01/426         4         M. Crosby: 44-yard FG         1           Punt         GB 15         7         7         11         M. Crosby: 44-yard FG         1           Punt         GB 15         7         7         12         80         03/348         2         Rodgers         22           0/17         at Chicago         Interception         GB 20         12         80         01/6:14         5         02:A Lazard: 1-yard pass from A.         7           10/17         at Chicago         Interception         GB 20         12         80         01/6:14         5         02:A Lazard: 1-yard pass from A.         7           10/17         at Chicago         Interception         GB 20         12         80         01/6:14         5         02:A Lazard: 1-yard pass from A.         7           10/17         at Chicago         Interception         GB 20         12         80         02/3/6:54         6         M. Crosby: 2-yard pass from A.         7		27									
Ionionati         Kickoff         GB 25         7         75         01 4/26         4         02: A. Dillon: 12-yard pass from A.         6           Punt         GB 38         6         36         02 2/20         2         Rodgers         9         9         81         02!A. Dillon: 12-yard pass from A.         11           Punt         GB 18         12         56         03]7.38         3         D. Adams: 5-yard pass from A.         11           Punt         GB 18         12         56         03]3.48         2         Rodgers         22           Interception         GB 20         12         80         01 6!14         5         02: A. Lazerd: 1-yard pass from A.         7           10/17         at Chicago         Interception         GB 20         12         80         01 6!14         5         02: A. Lazerd: 1-yard pass from A.         7           Punt         GB 42         7         38         02]3:54         2         Rodgers         11           Punt         GB 25         7         75         04 4:14         4         A. Jones: 12-yard pass from A.         2           10/24         Washington         Kickoff         GB 25         13         75         01 7:49				0	aultino	10			- unc		
10/10         at Cincinnati         Kickoff         GB 25         7         75         01/4:26         4         02: A. Dillon: 12-yard pass from A.         6           Punt         GB 38         6         36         02/2:20         2         Rodgers         1           Punt         GB 19         9         81         02/4:48         4         M. Crosby: 44-yard FG         1           Interception         GB 15         7         81         02/3:48         2         Rodgers         22           Missed FG         GB 39         6         29         07/2:19         1         M. Crosby: 44-yard FG         24           10/17         at Chicago         Interception         GB 20         12         80         01/6:14         5         02:A. Lazard: 1-yard pass from A.         7           10/17         at Chicago         Interception         GB 25         7         75         04/4:14         4         A. Jones: 12-yard pass from A.         2           10/24         Washington         Kickoff         GB 25         13         75         01/7:49         5         D. Adams: 17-yard pass from A.         2           10/24         Washington         Kickoff         GB 25         13         75											
Punt         GB 38         6         36         O2(2:20         2         Rodgers         9           Punt         GB 19         9         81         O2(4:48         4         M. Crosby: 44-yard FG         11           Interception         GB 18         12         66         O3(3:48         2         Rodgers         22           10/17         at Chicago         Interception         GB 20         12         80         O1[6:14         5         O2: A Lazord 1-yard pass from A.         7           10/17         at Chicago         Interception         GB 20         12         80         O1[6:14         5         O2: A Lazord 1-yard pass from A.         7           10/17         at Chicago         Interception         GB 20         12         80         O1[6:14         5         O2: A Lazord 1-yard pass from A.         7           Punt         GB 42         7         38         O2(3)6:54         6         M. Crosby: 49-yard FG         1           Punt         GB 20         12         80         O1[7:49         5         D2(4:atr:14         A. Jones: 12-yard pass from A.         7           10/24         Washington         Kickoff         GB 25         13         75         O1[7:49	3	6		4	011/1-26	75	7	GR 25	Kickoff	at Cincinnati	10/10
Punt         GB 19         9         81         Q2 448         4         M. Crosby: 44-yard FG         11           Interception         GB 18         12         56         Q3 7.38         3         D. Adam:: 5-yard pass from A.         11           Punt         GB 15         7         81         Q3 8.48         2         Rodgers         22           Missed FG         GB 20         12         80         Q1 6:14         5         Q2:AL pard FG         1           10/17         at Chicago         Interception         GB 20         12         80         O1 6:14         5         Q2:AL pard: FG         1           Punt         GB 25         7         75         Q4 4:14         4         A. Jones: 1-2 yard pass from A.         7           Punt         GB 25         7         75         Q4 4:14         4         A. Jones: 1-2 yard pass from A.         2           Rodgers         A. Rodgers         1         A. Rodgers         1         A. Rodgers         1           Q2/24         Washington         Kickoff         GB 25         13         75         O1 7-49         5         D. Adams: 5-yard pass from A.         2           Q0/24         Washington         Kickoff<										at Gincinnati	10/10
Interception         GB 18         12         56         03[7:38]         3         D. Adams: 5-yard pass from A.         11           Punt         GB 15         7         81         02[3:48]         2         Rodgers         22           0/17         at Chicago         Interception         GB 20         12         80         01[6:14]         5         02: A. Lazard FG         M. Crosby: 49-yard FG         M. Crosby: 49-yard FG         11           10/17         at Chicago         Interception         GB 20         12         80         01[6:14]         5         02: A. Lazard FG         M. Crosby: 49-yard FG         11           10/17         at Chicago         Interception         GB 20         12         80         01[6:14]         4         A. Jones: 12-yard pass from A.         2           10/17         at Chicago         Interception         GB 25         7         75         01[7:49]         5         D. Adams: 17-yard pass from A.         2           10/24         Washington         Kickoff         GB 25         13         75         01[7:49]         5         D. Adams: 17-yard pass from A.         2           10/24         Washington         Kickoff         GB 25         14         75         01[8:23]		16									
Punt Missed FG         GB 15 GB 39         7 GB 29         8 Cl         Q3]3:48 29         2 OT[2:19         Rodgers 1         Rodgers M. Crosby: 49-yard FG         22 M. M. Crosby: 29-yard FG           10/17         at Chicago         Interception Punt GB 42         GB 20         12         80         01[6:14         5         02:4. Lazard: 1-yard pass from A. Punt Kickoff         7         38         02[3:54         2         Rodgers         11           10/17         at Chicago         Interception With GB 12         7         38         02[3:54         2         Rodgers         11           Punt Kickoff         GB 25         7         75         04[4:14         4         A. Jazard: 1-yard pass from A. Rodgers         7           10/24         Washington         Kickoff         GB 25         13         75         01[7:49         5         D. Adams: 17-yard pass from A. Rodgers         7           10/24         Washington         Kickoff         GB 25         13         75         01[7:49         5         D. Adams: 17-yard pass from A. Rodgers         2           10/24         Washington         Kickoff         GB 25         14         75         01[8:23         6         02: A. Jones: 2-yard from A. Rodgers         2           10/28		19									
Missed FG         GB 39         G         29         OT[2:19]         1         M. Crosby: 44-yard FG         21         Ot. M. Crosby: 22-yard FG           10/17         at Chicago         Interception         GB 20         12         80         01[6:14         5         O2: A. Lazard: 1-yard pass from A.         7           10/17         at Chicago         Interception         GB 20         12         80         01[6:14         5         O2: A. Lazard: 1-yard pass from A.         7           10/17         at Chicago         Interception         GB 20         12         80         01[6:14         5         O2: A. Lazard: 1-yard pass from A.         7           10/17         at Chicago         Interception         GB 20         12         80         01[6:14         4         A. Jones: 12-yard pass from A.         2           10/24         Washington         Kickoff         GB 25         13         75         01[7:49         5         D. Adams: 17-yard pass from A.         2           10/24         Washington         Kickoff         GB 25         13         75         01[7:49         5         D. Adams: 17-yard pass from A.         2           10/24         Washington         Kickoff         GB 25         14         75<											
Od: M. Crosby: 22-yard FG M. Crosby: 49-yard FG           10/17 at Chicago         Interception Punt         GB 20         12         80         0.1[6:14         5         O2: A. Lazard: 1-yard pass from A. Rodgers         7           Punt         GB 10         10         90         0.3[6:54         6         M. Crosby: 39-yard FG         1           Interception         GB 25         7         75         0.4[4:14         4         A. Jones: 12-yard pass from A.         2           Interception         GB 25         7         75         0.4[4:14         4         A. Jones: 12-yard pass from A.         2           Inderse frame         GB 25         13         75         0.1[7:49         5         D. Adams: 17-yard pass from A.         7           Inderse frame         GB 25         13         75         0.1[7:49         5         D. Adams: 17-yard pass from A.         2           Downs         GB 27         9         75         0.3[4:43         4         Rodgers         2           Interception         Kickoff         GB 25         14         75         0.1[8:23         6         2         Jones: 2-yard run         7           Interception         ARI 14         5         14         0.02[0:19		25									
Interception         GB 20         12         80         01/6:14         5         02: A. Lazard: 1-yard pass from A.         7           Punt         GB 42         7         38         02]3:54         2         Rodgers         11           Punt         GB 42         7         38         02]3:54         2         Rodgers         11           Punt         GB 25         7         75         04]4:14         4         A. Jones: 12-yard pass from A.         22           Rodgers         A. Jones:         12-yard pass from A.         22         Rodgers         4. Jones:         12-yard pass from A.         22           Rodgers         A. Loaders:         12-yard pass from A.         22         Rodgers         4. Rodgers         14           10/24         Washington         Kickoff         GB 25         13         75         01/7:49         5         D. Adams: 17-yard pass from A.         22           Downs         GB 28         9         72         02/2:43         4         Rodgers         22         Rodgers         22         Rodgers         22         Rodgers         22         Rodgers         24         N. Crosby: 39-yard FG         10         10         Rodgers         24         N. Cro	5 2	20			01/2.13	23	0	ub 33	101336010		
10/17         at Chicago         Interception         GB 20         12         80         01(6:14         5         O2: A. Lazard: 1-yard pass from A.         7           Punt         GB 10         10         90         03(6:54         6         M. Crosby: 39-yard FG         1           10/24         Washington         Kickoff         GB 25         13         75         01/7:49         5         D. Adams: 17-yard pass from A.         2           10/24         Washington         Kickoff         GB 25         13         75         01/7:49         5         D. Adams: 17-yard pass from A.         2           10/24         Washington         Kickoff         GB 25         13         75         01/7:49         5         D. Adams: 17-yard pass from A.         2           10/24         Washington         Kickoff         GB 25         13         75         03/4:43         4         Rodgers         1         4         Rodgers         2           10/28         at Arizona         Kickoff         GB 25         14         75         01/8:23         6         02: A. Jones: 2-yard run         7           10/28         at Arizona         Kickoff         GB 25         14         75         01/8:23											
Punt         GB 42         7         38         Q2]3:54         2         Rodgers         11           Punt         GB 10         10         90         Q3]6:54         6         M. Crosby: 39-yard FG         1           Interpretation         GB 25         7         75         Q4]4:14         4         A. Jones: 12-yard pass from A.         2           Interpretation         Kickoff         GB 25         13         75         Q1[17:49         5         D. Adams: 17-yard pass from A.         2           Interpretation         Kickoff         GB 25         13         75         Q1[17:49         5         D. Adams: 17-yard pass from A.         2           Interpretation         GB 25         13         75         Q2[2:43         4         Rodgers         1           Powns         GB 26         9         72         Q2[2:43         4         Rodgers         2           Interpretation         GB 4         75         Q1[8:23         6         Q2:2:43         4         Rodgers         2           Interpretation         GB 2         14         75         Q1[8:23         6         Q2: A. Jones: 2-yard run         7           Interpretation         ARI 14         5	7	7		5	01/6:14	80	12	GR 20	Interception	at Chicago	10/17
Punt Kickoff         GB 10         10         90         Q3[6:54         6         M. Crosby: 39-yard FG         1           10/24         Washington         Kickoff         GB 25         7         75         Q4[4:14         4         A. Jones: 12-yard pass from A. Podgers         2.           10/24         Washington         Kickoff         GB 25         13         75         Q1[7:49         5         D. Adams: 17-yard pass from A. Podgers         7           10/24         Washington         Kickoff         GB 25         13         75         Q1[7:49         5         D. Adams: 17-yard pass from A. Podgers         7           10/24         Washington         Kickoff         GB 25         13         75         Q1[7:49         5         D. Adams: 17-yard pass from A. Podgers         7           10/28         At Arizona         Kickoff         GB 25         14         75         Q1[8:23         6         Q2: A Jones: 2-yard run         7           10/28         at Arizona         Kickoff         GB 25         14         75         Q1[8:23         6         Q2: Jones: 2-yard run         7           10/28         at Arizona         Kickoff         GB 25         14         75         Q1[8:23         6										at officayo	10/17
Kickoff         GB 25         7         75         Q4 4:14         4         A. Jones: 12-yard pass from A. A. Rodgers: 6-yard run         2.           10/24         Washington         Kickoff         GB 25         13         75         Q1[7:49         5         D. Adams: 17-yard pass from A. A. Rodgers: 6-yard run         7           10/24         Washington         Kickoff         GB 25         13         75         Q1[7:49         5         D. Adams: 17-yard pass from A. Powns         7           Downs         GB 28         9         72         Q2[2:43         4         Rodgers         1           Jowns         GB 28         9         72         Q2[2:43         4         Rodgers         2           Downs         27         9         75         Q3[4:43         4         Rodgers         2           Muse         27         9         75         Q3[4:43         4         Rodgers         2         R. Tonyan: 20-yard pass from A. Rodgers         2           10/28         at Arizona         Kickoff         GB 25         14         75         Q1[8:23         6         Q2: A. Jones: 2-yard nun         7           10/28         at Arizona         Kickoff         GB 9         12         <			•								
Nodgers         A. Rodgers           10/24         Washington         Kickoff         GB 25         13         75         Q1[7:49         5         D. Adams: 17-yard pass from A.         7           Downs         GB 28         9         72         Q2[2:43         4         Rodgers         1           Fumble         WAS         3         27         Q3[1:37         1         A. Lazard: 10-yard pass from A.         2           Downs         27         9         75         Q3[4:43         4         Rodgers         2           Invasion         GB 4         -         Q2[2:43         4         R. Lazard: 10-yard pass from A.         2           Downs         27         9         75         Q3[4:43         4         R. Lazard: 10-yard pass from A.         2           Invasion         GB 4         -         Q2[2:19         0         M. Crosby: 39-yard FG         11           Interception         ARI 14         5         14         Q3[2:16         2         R. Cobb: 6-yard pass from A.         1           Rodgers											
10/24         Washington         Kickoff         GB 25         13         75         0.1/7.49         5         D. Adams: 17-yard pass from A.         7           Downs         GB 28         9         72         02/2:43         4         Rodgers         -1           Fumble         WAS         3         27         9         75         03/4:43         4         Rodgers         -2         2           10/28         at Arizona         Kickoff         GB 25         14         75         0.1/8:23         6         0.22 / Jard pass from A.         Rodgers         -2           10/28         at Arizona         Kickoff         GB 25         14         75         0.1/8:23         6         0.22 / Jard pass from A.         Rodgers         -2         A: Modgers         -2         -4         Modgers         -2         -4         Modgers         -2         -4         Modgers         -2 <td>* 1</td> <td>24</td> <td></td> <td>4</td> <td>Q4 4.14</td> <td>75</td> <td>'</td> <td>GD 20</td> <td>NICKUII</td> <td></td> <td></td>	* 1	24		4	Q4 4.14	75	'	GD 20	NICKUII		
10/24         Washington         Kickoff         GB 25         13         75         0.1/7.49         5         D. Adams: 17-yard pass from A.         7           Downs         GB 28         9         72         02/2.43         4         Rodgers         1           Fumble         WAS         3         27         03/1:37         1         A. Lazard: 10-yard pass from A.         2           Downs         27         9         75         03/4:43         4         Rodgers         2           Downs         27         9         75         03/4:43         4         Rodgers         2           R. Tonyan: 20-yard pass from A.         26.84         -         -         -         R. Tonyan: 20-yard pass from A.         Rodgers           10/28         at Arizona         Kickoff         GB 25         14         75         01/8:23         6         02: A. Jones: 2-yard run         7           Mulfed Punt         ARI 14         5         14         03/2:16         2         R. Cobb: 2-yard pass from A.         1           Kickoff         GB 9         12         91         03/6:26         5         Rodgers         04: R. Cobb: 6-yard pass from A.         Rodgers           11/07											
Downs         GB 28         9         72         Q2[2:43         4         Rodgers         1           Fumble         WAS         3         27         Q3[1:37         1         1         A. Lazard: 10-yard pass from A. 2         Podgers         2         Podgers         2         Podgers         2         Podgers         2         Podgers         Poders         Poders         Poders <td></td> <td>7</td> <td></td> <td>-</td> <td>0417-40</td> <td>75</td> <td>40</td> <td>00.05</td> <td>1/1-144</td> <td>Marchineta a</td> <td>40/04</td>		7		-	0417-40	75	40	00.05	1/1-144	Marchineta a	40/04
Fumble Downs         WAS 27         9         75         Q3[1:37 Q3]4:43         1         A. Lazard: 10-yard pass from A. R. Tonyan: 20-yard pass from A. Rodgers 04: M. Crosby: 39-yard FG         2           10/28         at Arizona         Kickoff         GB 25         14         75         Q1[8:23         6         R. Tonyan: 20-yard pass from A. Rodgers 04: M. Crosby: 39-yard FG         7           10/28         at Arizona         Kickoff         GB 25         14         75         Q1[8:23         6         A. Crosby: 21-yard FG         11           10/28         at Arizona         Kickoff         GB 25         14         75         Q1[8:23         6         R. Croby: 21-yard FG         11           11/07         at Kansas City <td></td> <td></td> <td></td> <td></td> <td></td> <td></td> <td></td> <td></td> <td></td> <td>wasnington</td> <td>10/24</td>										wasnington	10/24
Downs         27         9         75         Q3]4:43         4         Rodgers Rodgers O4: M. Crosby: 39-yard pass from A. Rodgers O4: M. Crosby: 39-yard FG         2           10/28         at Arizona         Kickoff         GB 25         14         75         Q1 8:23         6         Q2: A. Jones: 2-yard pass from A. Rodgers O4: M. Crosby: 21-yard FG         11           10/28         at Arizona         Kickoff         GB 25         14         75         Q1 8:23         6         Q2: A. Jones: 2-yard run         7           10/28         at Arizona         Kickoff         GB 25         14         75         Q1 8:23         6         Q2: A. Jones: 2-yard pass from A.         11           Interception         ARI 14         5         14         03/21:19         0         M. Crosby: 21-yard pass from A.         12           11/07         at Kansas City											
GB 4     R. Tonyan: 20-yard pass from A. Rodgers     R. Tonyan: 20-yard pass from A. Rodgers       10/28     at Arizona     Kickoff     GB 25     14     75     0.1[8:23     6     0.2: A. Jones: 2-yard run     7       10/28     at Arizona     Kickoff     GB 25     14     75     0.1[8:23     6     0.2: A. Jones: 2-yard run     7       10/28     at Arizona     Kickoff     GB 25     14     75     0.1[8:23     6     0.2: A. Jones: 2-yard run     7       11/07     At Kansas City       14     0.3[6:26     5     Rodgers     2       11/07     at Kansas City             11/17     Seattle             11/17     at Minnesota             11/28     LA. Rams              11/28     LA. Rams              11/29     tat Baltimore              11/29     tat Baltimore											
Rodgers O4: M. Crosby: 39-yard FG           10/28         at Arizona         Kickoff         GB 25         14         75         Q1[8:23         6         O.22[0:19         O. M. Crosby: 21-yard FG         11           Interception         ARI 14         5         14         Q3[2:16         2         R. Cobb: 21-yard FG         11           Interception         ARI 14         5         14         Q3[2:16         2         R. Cobb: 21-yard pass from A.         1           Kickoff         GB 9         12         91         Q3[6:26         5         Rodgers         2           11/07         at Kansas City <t< td=""><td>4</td><td>24</td><td></td><td>4</td><td>U3 4.43</td><td>75</td><td>9</td><td></td><td>DOWIIS</td><td></td><td></td></t<>	4	24		4	U3 4.43	75	9		DOWIIS		
04: M. Crosby: 39-yard FG           10/28         at Arizona         Kickoff         GB 25         14         75         01[8:23         6         02: A. Jones: 2-yard run         7           Muffed Punt Interception         ARI 3         4         0         02[0:19         0         M. Crosby: 21-yard FG         11           Interception         ARI 3         5         14         02[2:16         2         R. Cobb: 2-yard pass from A.         17           Kickoff         GB 9         12         91         03[6:26         5         Rodgers         22           11/07         at Kansas City              Rodgers            11/17         at Kansas City								GD 4			
10/28       at Arizona       Kickoff       GB 25       14       75       Q1[8:23       6       Q2: A. Jones: 2-yard run       7         Muffed Punt       ARI 3       4       0       Q2[0:19       0       M. Crosby: 21-yard FG       1         Interception       ARI 14       5       14       Q3[2:16       2       R. Cobb: 2-yard pass from A.       1         Kickoff       GB 9       12       91       Q3[6:26       5       Rodgers       2         11/07       at Kansas City               11/14       Seattle                11/21       at Minnesota                11/22       Chicago                 12/12       Chicago                  12/12       Chicago											
Muffed Punt Interception         ARI 3         4         0         02[0:19         0         M. Crosby: 21-yard FG         11           Interception         ARI 14         5         14         03[2:16         2         R. Cobb: 2-yard pass from A.         1           Kickoff         GB 9         12         91         03[6:26         5         Rodgers         2           11/07         at Kansas City					0.410.00	75		00.05			
Interception Kickoff         ARI 14 GB 9         5 12         14 91         03]2:16 03]6:26         2 5         R. Cobb: 2-yard pass from A. Rodgers         1           11/07         at Kansas City										at Arizona	10/28
Kickoff       GB 9       12       91       Q3[6:26       5       Rodgers       2:         U1/07       at Kansas City   <		10									
11/07       at Kansas City            Rodgers         11/07       at Kansas City                 11/14       Seattle                  11/21       at Minnesota                  11/28       LA. Rams		17									
Rodgers           11/07         at Kansas City	4 1	24	•	5	U3 6:26	91	12	GB 9	KICKOTT		
11/07       at Kansas City                                    1//2       1//2       at Minnesota <td></td>											
11/21 at Minnesota   -										at Kansas City	11/07
11/21 at Minnesota   -										Seattle	11/14
11/28       LA. Rams											
12/12 Chicago 12/19 at Baltimore 12/25 Cleveland	-		-							at Minnesota	11/21
12/19 at Baltimore										L.A. Rams	1/28
2/25 Cleveland	-									Chicago	2/12
										at Baltimore	12/19
11/02 Minnesota										Cleveland	12/25
										Minnesota	01/02
1/09 at Detroit										-t Datasit	4.000

	SCO	RING DR	IVES	
AVG	8.4	58.8 4:14	3.5	
TOTALS	294	2,059 148:23	122	

## **DRIVE CHARTS - OPENING DRIVES**

						202	1 RE	GULAF	R SEAS	ON							
					PAC	(ERS							<b>OPPO</b>	NENT			
			FIRS	T HALF		;	SECO	ND HAL	.F		FIRS	T HALF			SECOI	ND HAL	F
DATE	OPPONENT	PLAYS	YDS	TIME	RESULT	PLAYS	YDS	TIME	RESULT	PLAYS	YDS	TIME	RESULT	PLAYS	YDS	TIME	RESULT
09/12	at New Orleans	7	13	3:51	Punt	10	66	5:30	INT	9	49	4:00	FG	6	10	3:19	Punt
09/20	Detroit	11	75	6:51	TD	8	87	4:34	TD	7	75	4:24	TD	8	50	4:33	Downs
09/26	at San Francisco	8	39	4:54	FG	3	8	1:43	Punt	5	16	2:41	Punt	13	83	7:19	TD
10/03	Pittsburgh	8	38	5:54	Punt	12	64	5:29	FG	8	75	4:56	TD	5	12	2:30	Punt
10/10	at Cincinnati	6	33	3:02	Punt	12	56	7:38	FG	3	9	2:19	Punt	3	32	1:37	INT
10/17	at Chicago	6	31	3:51	Punt	10	90	6:54	TD	8	80	4:24	TD	4	19	2:06	Punt
10/24	Washington	13	75	7:49	TD	3	27	1:37	TD	8	83	4:45	TD	2	4	0:53	FUM
10/28	at Arizona	4	4	2:02	Punt	5	14	2:16	TD	3	21	1:49	Punt	3	-6	1:07	INT
11/07	at Kansas City																
11/14	Seattle																
11/21	at Minnesota																
11/28	L.A. Rams																
12/12	Chicago																
12/19	at Baltimore																
12/25	Cleveland																
01/02	Minnesota																
01/09	at Detroit																

### **DRIVE EFFICIENCY - GAME-BY-GAME**

						(THROUG	H WEEK 8	)						
DATE	TEAMS	DRIVES	3/0UT	TD	FGA	FGM	PNT	DWN	TRN	SAF	CLK		PTS/DRV	EFF
9/12	Green Bay	9	3	0	1	1	4	1	3	0	0	3	0.33	0.111
	at New Orleans	9	2	5	1	1	2	0	0	0	1	38	4.22	0.667
9/20	Green Bay	10	4	5	0	0	3	0	0	0	2	35	3.50	0.500
	Detroit	9	1	2	1	1	2	2	2	0	0	17	1.89	0.333
9/26	Green Bay	10	2	3	3	3	3	1	0	0	0	30	3.00	0.600
	at San Francisco	10	3	4	0	0	4	0	2	0	0	28	2.80	0.400
10/3	Green Bay	11	2	3	2	2	3	1	1	0	1	27	2.45	0.455
	Pittsburgh	11	3	2	1	1	3	2	2	0	0	17	1.55	0.273
10/10	Green Bay	13	3	2	7	4	2	0	1	0	1	25	1.92	0.462
	at Cincinnati	12	5	3	2	0	5	0	2	0	0	22	1.83	0.250
10/17	Green Bay	9	2	3	1	1	3	0	0	0	2	24	2.67	0.444
	at Chicago	8	1	2	0	0	4	1	1	0	0	14	1.75	0.250
10/24	Green Bay	9	3	3	2	1	3	0	1	0	0	24	2.67	0.444
	Washington	10	2	1	2	1	0	3	2	0	2	10	1.00	0.200
10/28	Green Bay	10	3	3	1	1	3	2	0	0	1	24	2.40	0.400
	at Arizona	8	2	3	0	0	3	0	2	0	0	21	2.63	0.375
11/7	Green Bay													
·	at Kansas City													
11/14	Green Bay													
	Seattle													
11/21	Green Bay													
	at Minnesota													
11/28	Green Bay													
	L.A. Rams													
12/12	Green Bay													
	Chicago													
12/19	Green Bay													
	at Baltimore													
12/25	Green Bay													
	Cleveland													
1/2	Green Bay													
	Minnesota													
1/9	Green Bay													
	at Detroit													
TOTALS	PACKERS	81	22	22	17	13	24	5	6	0	7	192	2.37	0.432
	OPPONENTS	77	19	22	7	4	23	8	13	0	3	167	2.17	0.338

2021 REGULAR SEASON GREEN BAY PACKERS DRIVES ENDED BY...

### YARDS GAINED BY DOWN

									REG	ULAR	SEA	SON	YARD	S GAIN	NED BY	DOW	N								
							PACKE												PONE						
			ST DOV			D DO			D DO			TH DC			ST DOV			ND DO		-	ID DC			'H DO	
Date	Opponent	Att		Avg		Yds				Avg				Att		Avg	Att		Avg			Avg	-		Avg
09/12	at New Orleans	22	87	4.0	17	98	5.8	10	39	3.9	3	5	1.7	26	122	4.7	22	153	7.0	10	34	3.4	2	13	6.5
09/20	Detroit	29	110	3.8	23	130	5.7	9	83	9.2	0	0	0.0	26	147	5.7	19	134	7.1	9	63	7.0	2	0	0.0
09/26	at San Francisco	28	156	5.6	19	100	5.3	11	97	8.8	1	0	0.0	32	128	4.0	22	88	4.0	11	82	7.5	0	0	0.0
10/03	Pittsburgh	31	134	4.3	25	150	6.0	15	83	5.5	1	0	0.0	25	111	4.4	20	121	6.1	11	49	4.5	2	1	0.5
10/10	at Cincinnati	32	272	8.5	20	112	5.6	11	82	7.5	0	0	0.0	27	104	3.9	22	179	8.1	14	77	5.5	3	7	2.3
10/17	at Chicago	28	157	5.6	20	158	7.9	8	6	0.8	1	2	2.0	26	154	5.9	18	95	5.3	11	27	2.5	2	1	0.5
10/24	Washington	24	148	6.2	16	63	3.9	12	76	6.3	1	17	17.0	33	237	7.2	22	172	7.8	11	5	0.5	4	16	4.0
10/28	at Arizona	31	139	4.5	23	136	5.9	14	53	3.8	4	7	1.8	25	165	6.6	18	63	3.5	10	90	9.0	2	16	8.0
11/07	at Kansas City																								
11/14	Seattle																								
11/21	at Minnesota																								
11/28	L.A. Rams																								
12/12	Chicago																								
12/19	at Baltimore																								
12/25	Cleveland																								
01/02	Minnesota																								
01/09	at Detroit																								
	TOTALS	225	1,203	5.3	163	947	5.8	90	519	5.8	11	31	2.8	220	1,168	5.3	163	1,005	6.2	87	427	4.9	17	54	3.2

### **THIRD-DOWN EFFICIENCY**

			PACK	RS 2021 R	EGULAR SE	ASON THIR	D-DOWN EF	FICIENCY				
						CKERS						
Date	Opponent	3rd & 1	3rd & 2	3rd & 3	3rd & 4	3rd & 5	3rd & 6	3rd & 7	3rd & 8	3rd & 9	3rd & 10+	Total
09/12	at New Orleans	0/0	0/0	0/1	0/0	0/1	0/0	1/4	0/0	0/2	0/2	1/10
09/20	Detroit	1/1	0/1	0/0	0/0	0/1	1/1	1/1	0/0	0/0	2/4	5/9
09/26	at San Francisco	0/0	0/1	2/2	1/3	0/0	1/1	0/0	0/1	0/0	1/3	5/11
10/03	Pittsburgh	3/3	0/0	1/2	1/3	0/0	1/1	1/1	0/0	1/2	1/3	9/15
10/10	at Cincinnati	0/0	0/0	1/1	1/2	0/0	1/1	0/1	0/0	0/1	1/5	4/11
10/17	at Chicago	2/2	0/0	0/0	0/0	0/0	0/0	0/1	0/0	0/1	0/4	2/8
10/24	Washington	0/0	1/1	1/2	2/2	1/1	0/0	0/1	0/1	0/0	1/4	6/12
10/28	at Arizona	3/3	1/1	0/3	0/0	2/5	0/1	0/0	0/0	0/0	0/1	6/14
11/07	at Kansas City											
11/14	Seattle											
11/21	at Minnesota											
11/28	L.A. Rams											
12/12	Chicago											
12/19	at Baltimore											
12/25	Cleveland											
01/02	Minnesota											
01/09	at Detroit											
	TOTALS	9/9	2/4	5/11	5 / 10	3/8	4/5	3/9	0 / 2	1/6	6 / 26	38 / 90
		100.0%	50.0%	45.5%	50.0%	37.5%	80.0%	33.3%	0.0%	16.7%	23.1%	42.2%
		3RD & 1	-3: 16 / 24	= 66.7%	3RD & 4	-6: 12 / 23 :	= 52.2%	3RE	) & 7-10+: 1	0 / 43 = 23	.3%	

#### **OPPONENT 2021 REGULAR SEASON THIRD-DOWN EFFICIENCY**

					OPF	ONENT	DOWNE					
Date	Opponent	3rd & 1	3rd & 2	3rd & 3	3rd & 4	3rd & 5	3rd & 6	3rd & 7	3rd & 8	3rd & 9	3rd & 10+	Total
09/12	at New Orleans	2/2	1/2	0/0	0/0	0/0	0/0	0/1	2/2	0/0	0/3	5/10
09/20	Detroit	3/3	0/0	1/3	0/0	0/0	0/0	0/0	0/1	0/2	0/0	4/9
09/26	at San Francisco	2/4	0/0	0/1	1/1	0/0	0/1	0/0	1/1	1/1	2/2	7/11
10/03	Pittsburgh	1/1	1/1	1/1	1/3	0/2	0/1	0/0	0/1	0/0	0/1	4/11
10/10	at Cincinnati	0/2	2/4	0/1	1/2	0/1	2/2	0/0	0/0	0/0	0/2	5/14
10/17	at Chicago	0/0	2/2	2/2	0/0	0/1	0/1	0/2	0/0	0/1	0/2	4/11
10/24	Washington	2/2	1/2	1/3	0/1	0/1	0/0	0/0	0/1	0/0	0/1	4/11
10/28	at Arizona	2/2	0/0	0/0	0/2	0/1	0/0	0/0	1/1	0/0	1/4	4/10
11/07	at Kansas City											
11/14	Seattle											
11/21	at Minnesota											
11/28	L.A. Rams											
12/12	Chicago											
12/19	at Baltimore											
12/25	Cleveland											
01/02	Minnesota											
01/09	at Detroit											
	TOTALS	12/16	7/11	5/11	3/9	0/6	2/5	0/3	4/7	1/4	3 / 15	37 / 87
		75.0%	63.6%	45.5%	33.3%	0.0%	40.0%	0.0%	57.1%	25.0%	20.0%	42.5%
		3RD & 1	-3: 24 / 38	= 63.2%	3RD &	4-6: 5 / 20 =	25.0%	3R	D & 7-10+:	8 / 29 = 27.	6%	

## FOURTH-DOWN EFFICIENCY

				2021 RE	GULAR SE	ASON FOUR	RTH-DOWN	I EFFICIEN	CY				
				PAC							NENT		
Date	Opponent	4th & 1	4th & 2	4th & 3	4th & 4	4th & 5+	Total	4th & 1	4th & 2	4th & 3	4th & 4	4th & 5+	Total
09/12	at New Orleans	2/3	0/0	0/0	0/0	0/0	2/3	1/1	0/0	0/0	0/0	1/1	2/2
09/20	Detroit	0/0	0/0	0/0	0/0	0/0	0/0	0/1	0/0	0/1	0/0	0/0	0/2
09/26	at San Francisco	0/1	0/0	0/0	0/0	0/0	0/1	0/0	0/0	0/0	0/0	0/0	0/0
10/03	Pittsburgh	0/0	0/0	0/0	0/1	0/0	0/1	0/0	0/0	0/0	0/1	0/1	0/2
10/10	at Cincinnati	0/0	0/0	0/0	0/0	0/0	0/0	0/0	1/1	1/1	0/0	0/0	2/2
10/17	at Chicago	1/1	0/0	0/0	0/0	0/0	1/1	1/1	0/0	0/0	0/0	0/1	1/2
10/24	Washington	0/0	0/0	1/1	0/0	0/0	1/1	0/1	0/1	0/1	0/0	1/1	1/4
10/28	at Arizona	1/2	0/0	1/1	0/0	0/1	2/4	1/1	0/0	0/0	1/1	0/0	2/2
11/07	at Kansas City												
11/14	Seattle												
11/21	at Minnesota						-						
11/28	L.A. Rams												
12/12	Chicago												
12/19	at Baltimore						-						
12/25	Cleveland												
01/02	Minnesota												
01/09	at Detroit												
	TOTALS	4/7	0 / 0	2/2	0/1	0/1	6/11	3/5	1/2	1/3	1/2	2/4	8/16
		57.1%	0.0%	100.0%	0.0%	0.0%	54.5%	60.0%	50.0%	33.3%	50.0%	50.0%	50.0%

### **INSIDE THE 20**

-			
DATE	OPPONENT	OFFENSE	DEFENSE
09/12	at New Orleans	Interception	TD - Pass
		Fumble	TD - Pass
			TD - Pass
			TD - Pass
09/20	Detroit	TD - Pass TD - Pass	TD - Pass TD - Pass
		TD - Pass	ID - FdSS
		TD - Run	
09/26	at San Francisco	FG - 54 yards	TD - Run
		TD - Pass	TD - Pass
		Downs	TD - Run
		TD - Run	TD - Pass
		TD - Pass	
10/03	Pittsburgh	TD - Run FG - 26 yards	TD - Run
		FG - 29 yards	
		TD - Pass	
10/10	at Cincinnati	TD - Pass	TD - Pass
		TD - Pass	TD - Run
		FG - 22 yards	
		Missed FG	
		Missed FG	
10/17	at Chicago	TD - Pass FG - 39 yards	TD - Run TD - Pass
		TD - Pass	TD - Pass
		TD - Run	
10/24	Washington	TD - Pass	Downs
		Blocked FG, Downs - 34 yards	Downs
		TD - Pass	Interception
		FG - 39 yards	FG - 45 yards
10/28	at Arizona	TD - Run	TD - Run
		FG - 21 yards TD - Pass	TD - Run
		TD - Pass TD - Pass	TD - Run Interception
		Downs	Interception
11/07	at Kansas City		
11/14	Seattle		
11/21	at Minnesota		
11/28	L.A. Rams		
12/12	Chicago		
12/19	at Baltimore		-
12/25	Cleveland		
01/02	Minnesota		
01/09	at Detroit		

	OFFENSE	DEFENSE
Inside the 20	33	23
Scores	26	19
Touchdowns	19	18
Field Goals	7	1
Total Points in 20	153	130
Fumbles	1	0
Interceptions	1	2
Missed Field Goals	3	0
Lost on Downs	2	2
End of Half/Game	0	0
TDs Outside	3	4
Red-Zone Percentage	57.6	78.3

### **GOAL-TO-GO SITUATIONS**

DATE	OPPONENT	OFFENSE	DEFENSE
09/12	at New Orleans	Fumble	TD - Pass
			TD - Pass TD - Pass
09/20	Detroit	TD - Pass	TD - Pass TD - Pass
09/20	Detroit	TD - Pass TD - Pass	TD - Pass TD - Pass
		TD - Run	10 1 435
09/26	at San Francisco	TD - Pass	TD - Run
		TD - Run	TD - Pass
			TD - Run
10/03	Pittsburgh	TD - Run	TD - Run
		Field Goal - 29 yards	
10/10		TD - Pass	70.0
10/10	at Cincinnati	Field Goal - 22 yards	TD - Pass
10/17	at Chicago	TD - Pass	TD - Run
		Field Goal - 39 yards TD - Bun	TD - Pass
10/24	Marchineter.	NONE	Fumble
10/24	Washington	NUNE	Fundle Field Goal - 45 yards
10/28	at Arizona	Field Goal - 21 yards	TD - Run
10/20		TD - Pass	Interception
		Lost on Downs	intercoption
11/07	at Kansas City		
11/14	Seattle		
11/21	at Minnesota		
11/28	L.A. Rams		
12/12	Chicago		
12/19	at Baltimore		
12/25	Cleveland		
01/02	Minnesota		
01/09	at Detroit	-	-

	OFFENSE	DEFENSE
Goal-To-Go Situations	16	16
Scores	14	14
Touchdowns	10	13
Field Goals	4	1
Total Points	82	94
Fumbles	1	1
Interceptions	0	1
Missed Field Goals	0	0
Lost on Downs	1	0
End of Half/Game	0	0
Goal-to-Go Percentage	62.5	81.3

## **BIG PLAYS OF 20+ YARDS**

DATE	OPPONENT	OTC	LAYS OF 20+ YARDS PACKERS PLAYER	RUN	PASS	DOWN	RESULT	OTC	OPP. PLAYER	RUN	PASS	DOWN	RESULT
				KUN						KUN			
09/12	at New Orleans	2	Aaron Rodgers -> Davante Adams		31	1-10-GB 48	FG	4	Jameis Winston -> Deonte Harris		55t	2-10-NO 45	TD
		4	Jordan Love -> Randall Cobb		32	2-9-GB 38	FUM						
09/20	Detroit	3	Aaron Rodgers -> Davante Adams		50	3-12-GB 24	TD	1	Jared Goff -> Quintez Cephus		46	3-1-DET 34	TD
		3	Aaron Rodgers -> Robert Tonyan		22t	3-6-DET 22	TD	2	Jared Goff -> T.J. Hockenson		20	2-8-GB 45	FG
		3	Aaron Rodgers -> Davante Adams		22	2-5-DET 33	TD	4	Jared Goff run	26	~ ~	2-10-DET 19	INT
								4	Jared Goff -> Trinity Benson		24	1-10-DET 21	Downs
09/26	at San	1	Aaron Rodgers -> Allen Lazard		42	3-3-GB 32	FG	4	Jimmy Garoppolo -> George Kittle		39	3-10-SF 25	TD
	Francisco	1	Aaron Rodgers -> Marquez Valdes-Scantling		47	2-8-GB 34	TD						
		4	Aaron Rodgers -> Davante Adams		25	1-10-GB 25	FG						
10/03	Pittsburgh	1	Aaron Rodgers -> Davante Adams		21	2-7-GB 38	Punt	1	Ben Roethlisberger -> Diontae Johnson		45t	3-4-GB 45	TD
		2	Aaron Rodgers -> Randall Cobb		23t	3-10-PIT 23	TD	4	Ben Roethlisberger -> James Washington		30	2-10-GB 39	TD
		3	Aaron Rodgers -> Randall Cobb		25	3-7-GB 28	FG						
		3	Aaron Rodgers -> Aaron Jones		26	2-10-PIT 37	FG						
		3	AJ Dillon run	25		2-7-PIT 26	TD						
		3	Aaron Rodgers -> Allen Lazard		28	1-10-GB 33	FUM						
10/10	at Cincinnati	2	Aaron Rodgers -> Davante Adams		34	3-12-GB 40	TD	2	Joe Burrow -> Ja'Marr Chase		70t	2-5-CIN 30	TD
		2	Aaron Rodgers -> Davante Adams		24	1-10-CIN 49	FG	3	Joe Burrow -> Ja'Marr Chase		28	2-6-CIN 27	INT
		2	Aaron Rodgers -> AJ Dillon		24	2-7-GB 41	TD	5	Joe Burrow -> Ja'Marr Chase		21	3-2-CIN 38	Miss F0
		2	Aaron Rodgers -> Davante Adams		22	2-10-CIN 35	TD						
		4	Aaron Rodgers -> Davante Adams		59	1-10-GB 35	FG						
		4	Aaron Jones run	57		1-10-GB 25							
		4	Aaron Rodgers -> Davante Adams		20	1-10-GB 47	Miss FG						
		5	Aaron Rodgers -> Marcedes Lewis		20	2-10-GB 39	FG						
10/17	at Chicago	2	Aaron Rodgers -> Davante Adams		32	2-10-GB 46	TD	1	Justin Fields -> Allen Robinson II		20	3-3-GB 47	TD
		2	AJ Dillon run	36		1-10-GB 42	FG	1	Khalil Herbert run	25		1-10-CHI 15	INT
		3	Aaron Jones run	28		1-10-GB 21	TD	4	Justin Fields -> Allen Robinson II		20	3-3-CHI 27	TD
		4	Aaron Rodgers -> Davante Adams		41	2-10-GB 38	TD	4	Justin Fields -> Cole Kmet		21	1-10-CHI 47	TD
10/24	Washington	3	Aaron Rodgers -> Robert Tonyan		20t	3-3-WAS 20	TD	1	Taylor Heinicke -> Terry McLaurin		40t	1-10-GB 40	TD
		3	Aaron Rodgers -> Davante Adams		26	1-17-GB 7	FG	2	Taylor Heinicke run	38		1-10-WAS 28	
		4	Aaron Rodgers -> Robert Tonyan		25	3-4-GB 39	FG	3	Taylor Heinicke -> Terry McLaurin		28	2-6-GB 48	Downs
								3	DeAndre Carter run	27		2-4-WAS 47	Downs
10/28	at Arizona	3	Aaron Rodgers -> Robert Tonyan		33	2-6-GB 46	TD	1	Kyler Murray -> DeAndre Hopkins		55	3-8-ARI 39	TD
								3	Kyler Murray -> Zach Ertz		20	1-10-GB 22	TD
								4	Kyler Murray -> A.J. Green		23	3-10-ARI 1	INT
								4	Kyler Murray -> Christian Kirk		29	1-10-ARI 24	INT
								4	Kyler Murray -> Chase Edmonds		22	2-18-GB 40	INT
11/07	at Kansas City												
11/14	Seattle								-				
11/21	at Minnesota								-				
1/28	L.A. Rams												
12/12	Chicago												
12/19	at Baltimore								-				
12/25	Cleveland		**						**				
01/02	Minnesota												
01/02	at Detroit								-				
1/09	at Detroit												

## BIG PLAYS: RUSH 10+, RECEPTIONS 20+, RETURNS 30+

		RUSHES				RECEPTIONS	_			RETURNS				
DATE OPPONENT	GAIN	PLAYER	QTR	RESULT		PLAYER			GAIN	PLAYER	QTR	RESULT		
09/12 at New Orleans					31	Davante Adams	2	FG						
					32	Randall Cobb	4	Fumble						
09/20 Detroit					50	Davante Adams	3'	TD	41	Kylin Hill (KR)	2	TD		
					22t	Robert Tonyan	3'	TD						
					22	Davante Adams	3	TD						
09/26 at San Francisco	10	Aaron Jones	2	Downs	42	Allen Lazard	1	FG	30	Jaire Alexander (INT)	2	INT		
	12	Aaron Jones	3	TD	47	Marquez Valdes-Scantling	1	TD						
	12	Aaron Jones	4	FG	25	Davante Adams	4	FG						
10/03 Pittsburgh	15	Aaron Jones	2	FG	21	Davante Adams	1	Punt						
	25	AJ Dillon	3	TD	23t	Randall Cobb	2	TD						
					25	Randall Cobb	3'	FG						
					26	Aaron Jones	3'	FG						
					28	Allen Lazard	3	Fumble						
10/10 at Cincinnati	14	Aaron Jones	1'	Punt	34	Davante Adams	2	TD						
	11	Aaron Jones	1'	Punt	24	Davante Adams	2	FG						
	17	AJ Dillon	3	FG	24	AJ Dillon	2'	TD						
	57	Aaron Jones	4	Miss FG	22	Davante Adams	2'	TD						
					59	Davante Adams	4	FG						
					20	Davante Adams	4	Miss FG						
					20	Marcedes Lewis	5	FG						
10/17 at Chicago	16	Aaron Rodgers	1	Punt	32	Davante Adams	2	тр						
	36	AJ Dillon	2	FG	41	Davante Adams	4	тр						
	28	Aaron Jones	3	TD		Duvanto ridanto								
10/24 Washington	15	Aaron Rodgers	1	TD	20t	Robert Tonyan	3	TD						
ro, 2 i Washington	13	Equanimeous St. Brown	2	Blocked FG, Do	26	Davante Adams	3'	FG						
		Equanineous or. Drown		wns		Davante Adams								
					25	Robert Tonyan	4	FG						
10/28 at Arizona	12	AJ Dillon	1	TD	33	Robert Tonyan	3	TD						
	11	Amari Rodgers	2	Punt										
	10	Aaron Jones	2	Downs										
	16	Aaron Jones	4	Downs										
11/07 at Kansas City														
11/14 Seattle														
11/21 at Minnesota														
11/28 L.A. Rams														
12/12 Chicago														
12/12 cilicago 12/19 at Baltimore														
12/25 Cleveland														
01/02 Minnesota														
01/09 at Detroit														

- result within the same drive

### **BIG-YARDAGE GAMES**

_							
		2021 REGULAR SEASON BIG-YARD					
		100-YARD PASS RECEIVE					
DATE	OPPONENT	PLAYER	REC.	YDS.	AVG.	LG	TD
9/20	vs. Detroit	Davante Adams	8	121	15.1	50	0
9/26	at San Francisco	Davante Adams	12	132	11.0	25	1
10/10	at Cincinnati	Davante Adams	11	206	18.7	59	1
		100-YARD RUSHERS					
DATE	OPPONENT	PLAYER	ATT.	YDS.	AVG.	LG	TD
10/10	at Cincinnati	Aaron Jones	14	103	7.4	57	0
		300-YARD PASSERS					
DATE	OPPONENT	PLAYER	ATT.	YDS.	COMP.	LG	TD
10/10	at Cincinnati	Aaron Rodgers	39	344	27	59	2

		2021 OPPONENTS BIG-YARDAGE	GAMES				
		100-YARD PASS RECEIVER	S				
DATE	OPPONENT	PLAYER	REC.	YDS.	AVG.	LG	TD
10/10	at Cincinnati	Ja'Marr Chase	6	159	26.5	70t	1
10/24	vs. Washington	Terry McLaurin	7	122	17.4	40t	1

## **COMPLETIONS BY DISTANCE**

				2021 REG	ULAR SEA	SON			
Date	Opponent	Quarterback	Loss	0-9	10-19	20-29	30-39	40-49	50+
09/12	at New Orleans	Love		3	1		1		
09/12	at new orieans	Rodgers		11	3		1		
09/20	Detroit	Rodgers		11 (2)	8 (1)	2 (1)			1
09/26	at San Francisco	Rodgers	1	11 (1)	8 (1)	1		2	
10/03	Pittsburgh	Rodgers	1	8 (1)	6	4 (1)	1		
10/10	at Cincinnati	Rodgers	2	11 (1)	7 (1)	5	1		1
10/17	at Chicago	Rodgers		8 (1)	7 (1)		1	1	
10/24	Washington	Rodgers		12	12 (2)	3 (1)			
10/28	at Arizona	Rodgers	1	14 (1)	6 (1)		1		
11/07	at Kansas City								
11/14	Seattle								
11/21	at Minnesota								
11/28	L.A. Rams								
12/12	Chicago								
12/19	at Baltimore								
12/25	Cleveland								
01/02	Minnesota								
01/09	at Detroit								
	PLAYER TOTALS	Love		3	1		1		
		Rodgers	5	86 (7)	57 (7)	15 (3)	5	3	2
		TEAM TOTALS	5	89 (7)	58 (7)	15 (3)	6	3	2

## WEEKLY INDIVIDUAL STATISTICAL LEADERS

				2021 REGUL	LAR S	SEASON GREEN BAY PACKERS WEEK-BY-WEEK L					K LEADERS (THROUGH WEEK 8)								
		SCORIN	G	PASSING YAR	DS	CARRI	S	RUSHING '	YARDS	RECEPTIO	ONS	RECEIVING YARD	DS	TACKLES		SOLO TACKLES		SACKS	6
DATE	OPPONENT	PLAYER	NO.	PLAYER	NO.	PLAYER	NO.	PLAYER	NO.	PLAYER	NO.	PLAYER NO	), F	PLAYER	NO.	PLAYER N	0. F	PLAYER	NO
09/12	at Saints	M. Crosby	3	A. Rodgers	133	A. Jones	5	A. Dillon	19	D. Adams	5	D. Adams 56	5 A	A. Amos	9	A. Amos 7	7  -	-	
						K. Hill										K. Barnes			
09/20	Lions	A. Jones	24	A. Rodgers	255	A. Jones	17	A. Jones	67	D. Adams	8	D. Adams 12	1 [	D. Campbell	13	D. Campbell 1	0 -	-	
09/26	at 49ers	M. Crosby	12	A. Rodgers	261	A. Jones	19	A. Jones	82	D. Adams	12	D. Adams 13	2 [	D. Campbell	11	D. Savage 6		P. Smith K. Clark	1.0
10/03	Steelers	R. Cobb	12	A. Rodgers		A. Jones A. Dillon	15	A. Dillon	81	D. Adams	6	R. Cobb 69	9 [	D. Campbell	9	E. Stokes 8		R. Gary K. Keke	1.0
10/10	at Bengals	M. Crosby	13	A. Rodgers	344	A. Jones	14	A. Jones	103	D. Adams	11	D. Adams 20	64	A. Amos	9	A. Amos 🗧	5 P	K. Barnes	1.0
													0	D. Campbell			F	P. Smith	
10/17	at Bears	A. Rodgers	6	A. Rodgers	195	A. Jones	13	A. Jones	76	D. Adams	4	D. Adams 89	9 [	D. Campbell	6	R. Douglas 5	5 1	K. Clark	2.0
		A. Jones								A. Jones									
		A. Lazard																	
10/04		M. Crosby D. Adams	0	A. Rodgers	074	A. Jones	0	A. Jones	19		6	D. 4.1		D. Campbell	14		1 -	R. Garv	2.0
10/24	Washington	D. Adams R. Tonyan	0	A. Hodgers	214	A. Jones	0	A. Jones	19	D. Adams	0	D. Adams 76		D. Campbell	14	D. Campbell 1	1	4. Gary	2.0
		A. Lazard																	
		M. Crosby																	
10/28	at Cardinals	R. Cobb	12	A. Rodgers	184	A. Dillon	16	A. Dillon	78	A. Jones	7	A. Jones 51	I F	R. Douglas	9	R. Douglas	9 [	D. Campbe	1.0
																	E	D. Lowry	
11/07	at Chiefs												-				-	-	
11/14	Seahawks												-	-			-	-	
11/21	at Vikings												-				-	-	
11/28	Rams												-	-			-	-	
12/12	Bears												-	-			-	-	
12/19	at Ravens												-	-			-	-	
12/25	Browns												-				-	-	
01/02	Vikings												-				-	-	
01/09	at Lions												-				-	-	
MOST TII (INCLUDI		M. CROSB	γ5	A. RODGERS	8	A. JONES	7	A. JONES	5	D. ADAMS	7	D. ADAMS 6	C	D. CAMPBELL	6	A. AMOS 2 D. CAMPBELL R. DOUGLAS	,	P. SMITH K. Clark R. Gary	2

								OPPO	ONEN	ITS									
		SCORING		PASSING YAF	RDS	CARRIES	8	RUSHING YA	RDS	RECEPTION	S	RECEIVING YA	RDS	TACKLES		SOLO TACKL	ES	SACKS	
DATE	OPPONENT	PLAYER	NO.	PLAYER	NO.	PLAYER	NO.	PLAYER	NO.	PLAYER	NO.	PLAYER	NO.	PLAYER	NO.	PLAYER	NO	PLAYER	NO.
09/12	at Saints	J. Johnson	12	J. Winston	148	A. Kamara	20	A. Kamara		A. Kamara J. Johnson A. Trautman	3	D. Harris	72	Z. Baun	5	Z. Baun	5	M. Davenport T. Kpassagnon	1.0
09/20	Lions	T. Hockenson Q. Cephus	6	J. Goff	246	D. Swift	8	J. Goff	46	T. Hockenson	8	T. Hockenson	66	A. Anzalone	10	A. Anzalone	8	M. Brockers C. Harris	1.0
09/26	at 49ers	T. Sermon T. Lance K. Juszczyk B. Aiyuk	6	J. Garoppolo	257	T. Sermon	10	T. Sermon	31	G. Kittle	7	G. Kittle	92	A. Al-Shaair	10	A. Al-Shaair F. Warner E. Moseley	5	A. Armstead	1.0
10/03	Steelers	N. Harris D. Johnson	6	B. Roethlisberger		N. Harris	15	N. Harris	62	D. Johnson	9	D. Johnson		M. Fitzpatrick C. Heyward J. Schobert	8	M. Fitzpatrick T. Edmunds	6	T. Watt	2.0
10/10	at Bengals	J. Mixon S. Perine J. Chase	6	J. Burrow	281	S. Perine	11	S. Perine	59	J. Chase	6	J. Chase		J. Bates III V. Bell	9	J. Bates III V. Bell	8	T. Hendrickson	2.0
10/17	at Bears	K. Herbert D. Mooney	6	J. Fields	174	K. Herbert	19	K. Herbert	97	D. Mooney	5	A. Robinson II	53	R. Smith	12	R. Smith E. Jackson	6	K. Mack R. Quinn A. Hicks	1.0
10/24	Washington	T. McLaurin	6	T. Heinicke	268	A. Gibson	14	T. Heinicke	95	T. McLaurin	7	T. McLaurin	122	L. Collins	7	L. Collins	6	J. Allen	2.0
10/28	at Cardinals	J. Conner	12	K. Murray	274	C. Edmonds	7	C. Edmonds	30	A. Green	5	D. Hopkins	66	J. Hicks	12	J. Hicks	7	Z. Allen	1.0
11/07	at Chiefs																		-
11/14	Seahawks								_										
11/21	at Vikings																		
11/28	Rams																		
12/12	Bears																		
12/19	at Ravens																		
12/25	Browns																		
01/02	Vikings																		
01/09	at Lions																		

# TURNOVER CHART

		2021 REGULAR SEASON - DEFENSIVE TAKEAWAYS				
DATE O	)PPONENT	TAKEAWAY	QTR.	SCORE	YD-LINE	RESULT
09/12 at	t New Orleans	None				
09/20 D	Detroit	K. Barnes FR (J. Goff fumble) D. Campbell INT (J. Goff)	3 4	28-17 35-17	DET-23 GB-43	TD Punt
09/26 at	t San Francisco	J. Alexander INT (J. Garoppolo) D. Campbell FR (J. Garoppolo fumble)	2 4	10-0 24-21	GB-38 SF-41	Downs FG
10/03 Pi	Pittsburgh	K. Clark FR (K. Keke FF) E. Stokes INT (B. Roethlisberger)	2 4	7-7 27-17	PIT-23 GB-42	TD EOG
10/10 at	t Cincinnati	A. Amos INT (J. Burrow) D. Campbell INT (J. Burrow)	3 5	16-14 22-22	GB-18 CIN-30	FG Missed FG
10/17 at	t Chicago	D. Savage INT (J. Fields: touchback)	1	0-7	GB-(-7)	TD
10/24 W	Vashington	D. Lowry FR (R. Gary FF) C. Sullivan INT (T. Heinicke: touchback)	3 4	14-7 24-7	WAS-27 GB-(-7)	TD Fumble
10/28 at	t Arizona	H. Black INT (K. Murray) R. Douglas INT (K. Murray: touchback)	3 4	10-7 24-21	ARZ-14 GB-(-5)	TD EOG
11/07 at	t Kansas City					
11/14 Se	Seattle					
11/21 at	t Minnesota					
11/28 L.	.A. Rams					
12/12 CI	Chicago					
12/19 at	t Baltimore					
12/25 CI	Cleveland					
01/02 M	<i>l</i> innesota					
01/09 at	t Detroit					

		2021 REGULAR SEASON - OFFENSIVE GIVEAWAYS				
DATE	OPPONENT	TAKEAWAY	QTR.	SCORE	YD-LINE	RESULT
09/12	at New Orleans	A. Rodgers INT (P. Adebo)	3	3-17	NO-7	Punt
		A. Rodgers INT (M. Williams) J. Love fumble (T. Kpassagnon FF; K. Elliss FR)	3 4	3-17 3-38	NO-35 NO-2	TD EOG
09/20	Detroit	None				
09/26	at San Francisco	None				
10/03	Pittsburgh	A. Jones fumble (C. Wormley FF; T. Watt FR)	3	27-10	PIT-35	Punt
10/10	at Cincinnati	A. Rodgers INT (C. Awuzie)	1	0-0	CIN-16	Punt
10/17	at Chicago	None				
10/24		A. Dillon fumble (M. Sweat FF; L. Collins FR)	4	24-7	GB-38	FG
10/28	at Arizona	None				
11/07	at Kansas City					
11/14	Seattle					
11/21	at Minnesota	-				
11/28	L.A. Rams					
12/12	Chicago					
12/19	at Baltimore	-				
12/25	Cleveland					
01/02	Minnesota					
01/09	at Detroit					

2021 REGULAR SEASON - SPECIAL TEAMS/MISC TAKEAWAYS							
DATE OPPONE	IT TAKEAWAY	QTR.	SCORE	YD-LINE	RESULT		
10/28 at Arizon	<ul> <li>T. Summers FR (R. Moore fumble)</li> </ul>	2	7-7	ARZ-3	FG		

	2021 REGULAR SI	EASON - TURNOVERS			
Offense:	6 Giveaways 10 Points (1 TD, 1 FG) Ratio				
Defense:	13 Takeaways 41 Points (5 TD, 2 FG)	+8 (14 takes, 6 gives)			
Special Teams:	0 Giveaways 0 Points (0 TD, 0 FG)	Points Off Turnovers Ratio			
	1 Takeaway 3 Points (0 TD, 1 FG)	+34 (44 scored, 10 allowed)			

### TAKEAWAY/GIVEAWAY CHART

		GB +/-	GB	POINTS OFF	GB	POINTS OFF	POINTS OFF
DATE	OPPONENT	RATIO	TAKES	TAKES	GIVES	GIVES	TO RATIO
09/12	at New Orleans	-3	0 (0 FUM, 0 INT)	0	3 (1 FUM, 2 INT)	7	-7
09/20	Detroit	+2	2 (1 FUM, 1 INT)	7	0 (0 FUM, 0 INT)	0	+7
09/26	at San Francisco	+2	2 (1 FUM, 1 INT)	3	0 (0 FUM, 0 INT)	0	+3
10/03	Pittsburgh	+1	2 (1 FUM, 1 INT)	7	1 (1 FUM, 0 INT)	0	+7
10/10	at Cincinnati	+1	2 (0 FUM, 2 INT)	3	1 (0 FUM, 1 INT)	0	+3
10/17	at Chicago	+1	1 (0 FUM, 1 INT)	7	0 (0 FUM, 0 INT)	0	+7
10/24	Washington	+1	2 (1 FUM, 1 INT)	7	1 (1 FUM, 0 INT)	3	+4
10/28	at Arizona	+3	3 (1 FUM, 2 INT)	10	0 (0 FUM, 0 INT)	0	+10
11/07	at Kansas City						
11/14	Seattle						
11/21	at Minnesota						
11/28	L.A. Rams						
12/12	Chicago						
12/19	at Baltimore						
12/25	Cleveland						
01/02	Minnesota						
01/09	at Detroit						
	TOTALS	+8	14 (5 FUM, 9 INT)	44	6 (3 FUM, 3 INT)	10	+34

## TEAM HIGHS AND LOWS

		2021 RE	GULAR SEASON GREEN BAY PACKERS OFFENSIVE HIGHS AN (Through week 8)	ID LOWS		
HIGH	DATE	OPPONENT	CATEGORY	OPPONENT	DATE	LOW
35	9/20	vs. Detroit	Points	at New Orleans	9/12	3
17	10/3	vs. Pittsburgh	Points in a Quarter	at New Orleans	9/12	0
				at San Francisco	9/26	
				vs. Pittsburgh at Cincinnati	10/3 10/10	
				at Chicago	10/10	
				at Arizona	10/17	
21	9/20	vs. Detroit	Points in a Half	at New Orleans	9/12	0
5 72	9/20	vs. Detroit	Total Touchdowns	at New Orleans	9/12	Ō
	10/3	vs. Pittsburgh	Total Plays	at New Orleans	9/12	52
466	10/10	at Cincinnati	Total Net Yards	at New Orleans	9/12	229
25 11	9/20	vs. Detroit at Arizona	Total First Downs	at New Orleans at New Orleans	9/12	14
	10/28	at Arizona	First Downs Rushing	vs. Washington	10/24	2
16	9/20	vs. Detroit	First Downs Passing	at New Orleans	9/12	9
4	9/20	vs. Detroit	First-Down Penalties	vs. Pittsburgh	10/3	1
	0,20	10. 201 01		at Cincinnati	10/10	
				vs. Washington	10/24	
60.0%	10/3	vs. Pittsburgh	Third-Down Efficiency	at New Orleans	9/12	10.0%
7.4	10/10	at Cincinnati	Average Yards Per Play	at New Orleans	9/12	4.4
154	10/17	at Chicago	Total Net Yards Rushing	at New Orleans	9/12	43
34	10/28	at Arizona	Rushing Attempts	at New Orleans	9/12	15
6	10/10	at Cincinnati	Rushing Average Yards	vs. Washington at New Orleans	9/12	2.9
1	9/20	vs. Detroit	Rushing Touchdowns	at New Orleans	9/12	2.9
'	3/20	VS. Detroit	nuaning rouciuowita	at Cincinnati	10/10	
				vs. Washington	10/24	
333	10/10	at Cincinnati	Total Net Yards Passing	at Chicago	10/17	169
39	10/10	at Cincinnati	Passing Attempts	at Chicago	10/17	23 17
27	10/10	at Cincinnati	Passing Completions	at Chicago	10/17	17
4	9/20	vs. Detroit	Passing Touchdowns	at New Orleans	9/12	0
8.1 2	10/10 9/12	at Cincinnati at New Orleans	Passing Yards Average	at Arizona vs. Detroit	10/28 9/20	4.8
2	9/12	at new orieans	Passes Thrown for Interception	at San Francisco	9/20	0
				vs. Pittsburgh	10/3	
				at Chicago	10/17	
				vs. Washington	10/24	
				at Arizona	10/28	
3	9/20	vs. Detroit	Times Sacked	at San Francisco	9/26	1
	0.000			at Arizona	10/28	
3	9/20	vs. Detroit	QB Sacks	at San Francisco at Arizona	9/26 10/28	1
28	9/20	vs. Detroit	Sack Yards Lost	at Arizona	10/28	0
4	9/12	at New Orleans	Total Punts	at Cincinnati	10/20	2
176	9/12	at New Orleans	Total Punt Yards	at Cincinnati	10/10	67
56	10/17	at Chicago	Punt Gross Average Yards	at Cincinnati	10/10	33.5
47	9/26	at San Francisco	Punt Net Average Yards	at Cincinnati	10/10	32.5
2	10/10	at Cincinnati	Punt Returns	vs. Washington	10/24	0
17	9/12	at New Orleans	Punt Return Yards	vs. Pittsburgh	10/3	0
17.0	9/12	at New Orleans	Punt Return Yards Average	vs. Washington	10/24	0.0
17.0	9/12	at ivew offeans	Pulli neturii tarus Averaye	vs. Pittsburgh vs. Washington	10/3	0.0
3	10/3	vs. Pittsburgh	Kickoff Returns	vs. Washington	10/24	0
60	9/20	vs. Detroit	Kickoff Return Yards	vs. Washington	10/24	0
7	9/26	at San Francisco	Total Penalties	at Cincinnati	10/10	2
87	9/26	at San Francisco	Penalty Yards	at Cincinnati	10/10	10
2	10/24	vs. Washington	Total Fumbles	vs. Detroit	9/20	0
				at Cincinnati	10/10	
1	9/12	at New Orleans	Fumbles Lost	at Chicago	10/17	0
1	9/12	at New Orleans	Fulliples Lost	vs. Detroit at San Francisco	9/20 9/26	0
				at Cincinnati	10/10	
				at Chicago	10/17	
				at Arizona	10/28	
37:35	10/28	at Arizona	Time of Possession	at New Orleans	9/12	25:24
3	9/12	at New Orleans	Turnovers	vs. Detroit	9/20	0
				at San Francisco	9/26	
				at Chicago	10/17	
78 281	10/3	ve Pitteburgh	Attendance	at Arizona	10/28	35 242
78,281	10/3	vs. Pittsburgh	Attendance	at New Orleans	9/12	35,242

2021 REGULAR SEASON GREEN BAY PACKERS DEFENSIVE HIGHS AND LOWS

	(THROUGH WEEK 8)								
HIGH	DATE	OPPONENT	CATEGORY	OPPONENT	DATE	LOW			
38	9/12	at New Orleans	Points	vs. Washington	10/24	10			
14	9/12	at New Orleans	Points in a Quarter	vs. Detroit at San Francisco vs. Pittsburgh at Cincinnati at Chicago vs. Washington 1 more at 0.	9/20 9/26 10/3 10/10 10/17 10/24	0			
21	9/12	at New Orleans	Points in a Half	vs. Detroit	9/20	0			
5	9/12	at New Orleans	Total Touchdowns	vs. Washington	10/24	1			
70	10/24	vs. Washington	Total Plays	at Arizona	10/28	55			
430	10/24	vs. Washington	Total Net Yards	at Chicago	10/17	277			
26	9/26	at San Francisco	Total First Downs	vs. Pittsburgh	10/3	17			
11	9/12	at New Orleans	First Downs Rushing	vs. Pittsburgh	10/3	5			
15	9/26	at San Francisco	First Downs Passing	at New Orleans at Chicago	9/12 10/17	10			
5	9/26	at San Francisco	First-Down Penalties	at Cincinnati	10/10	0			
63.6%	9/26	at San Francisco	Third-Down Efficiency	at Cincinnati	10/10	35.7%			
6.1	9/20	vs. Detroit	Average Yards Per Play	at San Francisco	9/26	4.6			
195	10/24	vs. Washington	Total Net Yards Rushing	vs. Pittsburgh	10/3	62			
39	9/12	at New Orleans	Rushing Attempts	vs. Pittsburgh	10/3	16			
6.7	10/24	vs. Washington	Rushing Average Yards	at San Francisco	9/26	3.2			
3	10/28	at Arizona	Rushing Touchdowns	at New Orleans vs. Detroit vs. Washington	9/12 9/20 10/24	0			
264	10/10	at Cincinnati	Total Net Yards Passing	at Chicago	10/17	137			
40	9/26	at San Francisco	Passing Attempts	at New Orleans	9/12	21			
26	9/20	vs. Detroit	Passing Completions	at New Orleans	9/12	15			
5	9/12	at New Orleans	Passing Touchdowns	at Arizona	10/28	0			
7.4	10/28	at Arizona	Passing Yards Average	at Chicago	10/17	4.4			
2	10/10	at Cincinnati	Passes Thrown for Interception	at New Orleans	9/12	0			
4	9/26	at San Francisco	Times Sacked	at New Orleans	9/12	0			

	TEAM HIGHS AND LOWS						
4	9/26	at San Francisco	QB Sacks	at New Orleans	9/12	0	
37	10/17	at Chicago	Sack Yards Lost	at New Orleans	9/12	0	
5	10/10	at Cincinnati	Total Punts	vs. Washington	10/24	0	
213	9/26	at San Francisco	Total Punt Yards	vs. Washington	10/24	0	
55.3	10/28	at Arizona	Punt Gross Average Yards	vs. Pittsburgh	10/3	34	
52.5	9/20	vs. Detroit	Punt Net Average Yards	vs. Washington	10/24	0	
3	10/28	at Arizona	Punt Returns	vs. Washington	10/24	0	
23	9/26	at San Francisco	Punt Return Yards	vs. Washington	10/24	0	
14.0	10/3	vs. Pittsburgh	Punt Return Yards Average	vs. Washington	10/24	0.0	
4	10/10	at Cincinnati	Kickoff Returns	at New Orleans	9/12	0	
120	10/10	at Cincinnati	Kickoff Return Yards	at New Orleans	9/12	0	
9	9/20	vs. Detroit	Total Penalties	at Cincinnati	10/10	2	
86	9/26	at San Francisco	Penalty Yards	at Cincinnati	10/10	21	
4	10/24	vs. Washington	Total Fumbles	at New Orleans at Cincinnati	9/12 10/10	0	
1	9/20	vs. Detroit	Fumbles Lost	at New Orleans at Cincinnati at Chicago	9/12 10/10 10/17	0	
34:36	9/12	at New Orleans	Time of Possession	at Arizona	10/28	22:25	
3	10/28	at Arizona	Turnovers	at New Orleans	9/12	0	
78,281	10/3	vs. Pittsburgh	Attendance	at New Orleans	9/12	35.242	

### INDIVIDUAL SINGLE-GAME HIGHS

Touchdowns	4	DUAL SINGLE-GAME HIGHS Aaron Jones	vs. Lions	09/20	2	James Conner	at Cardinals	10/2
					-	Juwan Johnson	at Saints	09/
Passes Attempted	39	Aaron Rodgers	at Bengals	10/10	40	Ben Roethlisberger	vs. Steelers	10/0
		•				Jimmy Garoppolo	at 49ers	09/2
Passes Completed	27	Aaron Rodgers	vs. Washington	10/24	26	Joe Burrow	at Bengals	10/1
		Aaron Rodgers	at Bengals	10/10		Ben Roethlisberger	vs. Steelers	10/0
		•				Jared Goff	vs. Lions	09/2
Completion Percentage	81.4	Aaron Rodgers	vs. Lions	09/20	72.2	Jared Goff	vs. Lions	09/2
Passing Yards	344	Aaron Rodgers	at Bengals	10/10	281	Joe Burrow	at Bengals	10/1
Yards Per Attempt	9.7	Jordan Love	at Saints	09/12	8.3	Kyler Murray	at Cardinals	10/2
Touchdown Passes	4	Aaron Rodgers	vs. Lions	09/20	5	Jameis Winston	at Saints	09/1
Pass Receptions	12	Davante Adams	at 49ers	09/26	9	Diontae Johnson	vs. Steelers	10/0
Receiving Yards	206	Davante Adams	at Bengals	10/10	159	Ja'Marr Chase	at Bengals	10/1
Touchdown Receptions	3	Aaron Jones	vs. Lions	09/20	2	Juwan Johnson	at Saints	09/1
Rushing Yards	103	Aaron Jones	at Bengals	10/10	97	Khalil Herbert	at Bears	10/1
Rushing Attempts	19	Aaron Jones	at 49ers	09/26	20	Alvin Kamara	at Saints	09/1
Rushing Average	7.4	Aaron Jones	at Bengals	10/10	9.5	Taylor Heinicke	vs. Washington	10/2
Rushing Touchdowns	1	Aaron Jones	at Cardinals	10/28	2	James Conner	at Cardinals	10/2
		Aaron Rodgers	at Bears	10/17				
		Aaron Rodgers	vs. Steelers	10/03				
		Aaron Jones	at 49ers	09/26				
		Aaron Jones	vs. Lions	09/20				
Yards From Scrimmage	206	Davante Adams	at Bengals	10/10	159	Ja'Marr Chase	at Bengals	10/1
Combined Net Yards	206	Davante Adams	at Bengals	10/10	159	Ja'Marr Chase	at Bengals	10/1
Interceptions Made	1	Henry Black	at Cardinals	10/28	1	Chidobe Awuzie	at Bengals	10/1
		Rasul Douglas	at Cardinals	10/28	· · · ·	Paulson Adebo	at Saints	09/1
		Chandon Sullivan	vs. Washington	10/20		Marcus Williams	at Saints	09/1
		Darnell Savage	at Bears	10/24		Warcus Williams	at Jaints	03/1
		Adrian Amos	at Bengals	10/10				
		De'Vondre Campbell	at Bengals	10/10				
		Eric Stokes		10/03				
			vs. Steelers		-			
		Jaire Alexander	at 49ers	09/26				
	-	De'Vondre Campbell	vs. Lions	09/20	0	12 1. M.		10/0
Interceptions Thrown	2	Aaron Rodgers	at Saints	09/12	2	Kyler Murray	at Cardinals	10/2
						Joe Burrow	at Bengals	10/1
INT Return Yards	30	Jaire Alexander	at 49ers	09/26	53	Marcus Williams	at Saints	09/1
Tackles	14	De'Vondre Campbell	vs. Washington	10/24	12	Jordan Hicks	at Cardinals	10/2
						Roquan Smith	at Bears	10/1
Sacks	2.0	Rashan Gary	vs. Washington	10/24	2.0	Jonathan Allen	vs. Washington	10/2
		Kenny Clark	at Bears	10/17		Trey Hendrickson	at Bengals	10/1
						T.J. Watt	vs. Steelers	10/0
Punts	4	Corey Bojorquez	at Saints	09/12	5	Kevin Huber	at Bengals	10/1
Punts Inside the 20	2	Corey Bojorquez	at Cardinals	10/28	3	Pat O'Donnell	at Bears	10/1
		Corey Bojorquez	vs. Lions	09/20		Mitch Wishnowsky	at 49ers	09/2
Punting Average	56.0	Corey Bojorquez	at Bears	10/17	55.3	Andy Lee	at Cardinals	10/2
Punt Returns	2	Amari Rodgers	at Cardinals	10/28	3	Rondale Moore	at Cardinals	10/2
	-	Amari Rodgers	at Bears	10/17	0	Hondale Moore	ut our diffutio	10/12
		Amari Rodgers	at Bengals	10/10				
Punt Return Yards	17	Amari Rodgers	at Saints	09/12	23	Brandon Aiyuk	at 49ers	09/2
Kickoff Returns	2	Kylin Hill	vs. Steelers	10/03	4	DeAndre Carter	vs. Washington	10/2
RICKOII HEIUIIIS	2	Kylin Hill	vs. Lions	09/20	4	Brandon Wilson	at Bengals	10/2
						BIGHUUH WIISUH	di Dellydis	10/1
Kickoff Return Yards	60	Kylin Hill	at Saints	09/12	120	Brandon Wilson	at Pangala	10/1
		Kylin Hill	vs. Lions	09/20			at Bengals	
Field Goals Attempted	7	Mason Crosby	at Bengals	10/10	2	Chris Blewitt Evan McPherson	vs. Washington	10/2
							at Bengals	10/1
Field Goals Made	4	Mason Crosby	at Bengals	10/10	1	Chris Blewitt	vs. Washington	10/2
						Chris Boswell	vs. Steelers	10/0
						Austin Seibert	vs. Lions	09/2
						Aldrick Rosas	at Saints	09/1
2021 REGULAR SEASON GRE								
Run From Scrimmage	57	Aaron Jones	at Bengals	10/10	38	Taylor Heinicke	vs. Washington	
Touchdown Run	6	Aaron Rodgers	at Bears	10/17	11	Chase Edmonds	at Cardinals	10/2
Passing Long	59	Aaron Rodgers	at Bengals	10/10	70	Joe Burrow	at Bengals	10/1
Touchdown Pass Long	23	Aaron Rodgers	vs. Steelers	10/03	70	Joe Burrow	at Bengals	10/1
Pass Reception	59	Davante Adams	at Bengals	10/10	70	Ja'Marr Chase	at Bengals	10/1
Touchdown Reception	23	Randall Cobb	vs. Steelers	10/03	70	Ja'Marr Chase	at Bengals	10/1
Interception Return	30	Jaire Alexander	at 49ers	09/26	53	Marcus Williams	at Saints	09/1
Longest Opponent's Fumble F		De'Vondre Campbell	at 49ers	09/26			at ounto	00,1
Punt Return	17	Amari Rodgers	at Saints	09/26	14	Rondale Moore	at Cardinals	10/2
r unt ricturn	17	Amail hougets	at Janus	03/12	14			10/2
					-	Ray-Ray McCloud	vs. Steelers	
V: 1 // B 1		12 P. 1191		00/05	00	Brandon Aiyuk	at 49ers	09/2
Kickoff Return	41	Kylin Hill	vs. Lions	09/20	68	Trenton Cannon	at 49ers	09/2
Punt	82	Corey Bojorquez	at Bears	10/17	62	Andy Lee	at Cardinals	10/2
Field Goal	54	Mason Crosby	at 49ers	09/26	52	Chris Boswell	vs. Steelers	10/0
Field Goal Attempt	54	Mason Crosby	at 49ers	09/26	57	Evan McPherson	at Bengals	10/1

### **TEAM RECORD WHEN...**

#### PACKERS REGULAR SEASON RECORD WHEN 2021 2021 SEASON FROM 1992 SEASON FROM 1992 CATEGORY CATEGORY W-I -T W-I -T W-I -T W-I -T PACKERS AT LAMBEAU FIELD 3-0 178-55-2 ON SUNDAY NIGHT 1-0 31-15 PACKERS ON THE ROAD 4-1 122-115 ON THURSDAY NIGHT 1-0 14-10 29-22 PACKERS ON GRASS 6-0 245-101-2 ON MONDAY NIGHT 1-0 55-69 0-0 PACKERS ON ARTIFICIAL TURF 1-1 ON SATURDAY 5-1 PACKERS IN DOMES 0-0 44-43 0-0 249-126-2 KICKOFF AT 12:00 CDT 3-0 159-84-2 PACKERS OUTDOORS 1-1 61-38 KICKOFF AT 3:00/3:05/3:15/3:35 CDT 2-0 195-65-2 PACKERS SCORE FIRST 103-105 228-124-2 OPPONENT SCORES FIRST 5-1 5-1 VS. NFC 2-0 131-63-2 VS. OWN DIVISION OVERALL PACKERS LEAD AFTER 1ST QUARTER 1-0 167-44-1 1-0 75-21-2 VS. OWN DIVISION AT HOME PACKERS TRAIL AFTER 1ST QUARTER 4-1 61-81 VS. OWN DIVISION ON THE ROAD 1-0 56-42 PACKERS LEAD AT HALFTIME 6-0 232-42-2 VS. AFC 2-0 72-46 PACKERS TRAIL AT HALFTIME 1-1 54-109-1 52-56-1 SCORE TIED AT HALFTIME 0-0 14-18 **OPPONENTS HAVE 100-YARD RUSHER** 0-0 7-0 253-29-2 PACKERS LEAD AFTER 3RD QUARTER WITH A 300-YARD PASSER 1-0 83-40 93-64-2 PACKERS TRAIL AFTER 3RD QUARTER 0-1 31-133-1 VERSUS A 100-YARD RECEIVER 2-0 0-0 47-32-2 1-0 11-9-2 GAME GOES TO OVERTIME VERSUS A 300-YARD PASSER 3-0 59-40 WITH A 100-YARD RECEIVER PACKERS HAVE 100-YARD RUSHER 1-0 83-20-1 OPPONENTS HAVE 100-YARD RECEIVER 2-0 38-45 PACKERS HAVE 300 NET PASSING YARDS 1-0 82-40 3-0 141-58 PACKERS HAVE 100-YARD RECEIVER

#### **BY PACKERS**

#### **BY OPPONENT**

BY PAUKERS		BY UPPUNENT
	PASSING	
* Never Has Happened *	500 YARDS PASSING	503 yards, Philip Rivers vs. San Diego, 10/18/15
1 att., Aaron Rodgers vs. Minnesota, 11/01/20	40+ PASS ATTEMPTS	40 att., Ben Roethlisberger vs. Pittsburgh, 10/03/21
55 att., Aaron Rodgers @ Detroit, 12/29/19	50+ PASS ATTEMPTS	53 att., Mitchell Trubisky vs. Chicago, 12/15/19
129 yards, Aaron Rodgers vs. Oakland, 10/20/19	400 YARDS PASSING	463 yards, Dak Prescott @ Dallas, 10/06/19
44 yards, Aaron Rodgers @ Cincinnati, 10/10/21	300 YARDS PASSING	309 yards, Deshaun Watson @ Houston, 10/25/20
Never Has Happened *	SEVEN TOUCHDOWN PASSES	* Never Has Happened *
5 tds, Aaron Rodgers: (1, 4, 73, 40, 56, 18) vs. Chicago, 11/09/14	SIX TOUCHDOWN PASSES	6 tds, Tommy Kramer (23, 13, 36, 2, 17, 7) @ Minnesota, 09/28/86
5 tds, Aaron Rodgers vs. Oakland, 10/20/19	FIVE+ TOUCHDOWN PASSES	5 tds, Jameis Winston @ New Orleans, 09/12/21
5 tds, Aaron Rodgers: (21, 2, 37, 3, 74) vs. Oakland, 10/20/19	FIVE TOUCHDOWN PASSES	5 tds, Jameis Winston: (3, 1, 10, 8, 55) @ New Orleans, 09/12/21
l tds, Aaron Rodgers: (4, 1, 22, 11) vs. Detroit, 19/20/21	FOUR TOUCHDOWN PASSES	4 tds, Kirk Cousins: (14, 3, 75, 22) vs. Minnesota, 09/16/18
3 tds, Aaron Rodgers: (17, 10, 20) vs. Washington, 10/24/21	THREE TOUCHDOWN PASSES	3 tds, Mitchell Trubisky: (1, 6, 3) vs. Chicago, 11/29/20
* Never Has Happened *	SEVEN+ INTERCEPTIONS THROWN	* Never Has Happened *
* Never Has Happened *	SIX INTERCEPTIONS THROWN	* Never Has Happened *
5 ints, Brett Favre @ Cincinnati, 10/30/05	FIVE INTERCEPTIONS THROWN	5 ints, Russell Wilson vs. Seattle, 12/11/16
4 ints, Brett Favre vs. Chicago, 12/25/05	FOUR INTERCEPTIONS THROWN	4 ints, Nick Foles vs. St. Louis, 10/11/15
3 ints, Aaron Rodgers @ Carolina, 12/17/17	THREE INTERCEPTIONS THROWN	3 ints, Daniel Jones @ N.Y. Giants, 12/01/19
2 ints, Aaron Rodgers @ New Orleans, 09/12/21	TWO INTERCEPTIONS THROWN	2 ints, Kyler Murray @ Arizona, 10/28/21
	RUSHING	
Never Has Happened *	300 YARDS RUSHING	* Never Has Happened *
218 yards, Ahman Green vs. Denver, 12/28/03	200+ YARDS RUSHING	210 yards, Adrian Peterson vs. Minnesota, 12/02/12
18 yards, Ahman Green vs. Denver, 12/28/03	200 YARDS RUSHING	210 yards, Adrian Peterson vs. Minnesota, 12/02/12
68 yards, Aaron Jones vs. Detroit, 09/20/20	150-199 YARDS RUSHING	163 yards, Dalvin Cook vs. Minnesota, 11/01/20
03 yards, Aaron Jones @ Cincinnati, 10/10/21	100 YARDS RUSHING	103 yards, David Montgomery vs. Chicago, 11/29/20
03 yards, Aaron Jones @ Cincinnati, 10/10/21	100-149 YARDS RUSHING	103 yards, David Montgomery vs. Chicago, 11/29/20
06 yards/106 yards, DeShawn Wynn/Ryan Grant s. Detroit, 12/28/08	TWO 100-YARD RUSHERS	149 yards/101 yards, Tony Dorsett/Robert Newhouse vs. Dallas, 11/12/78
* Never Has Happened *	FIVE TOUCHDOWNS RUSHING	* Never Has Happened *
tds, Aaron Jones: (18, 3, 5, 1) @ Dallas, 10/06/19	FOUR TOUCHDOWNS RUSHING	4 tds, DeAngelo Williams: (1, 1, 1, 1) vs. Carolina, 11/30/08
3 tds, Aaron Jones: (5, 1, 13) vs. Carolina, 11/10/19	THREE TOUCHDOWNS RUSHING	3 tds, Dalvin Cook: (21, 1, 1) vs. Minnesota, 11/01/20
tds, AJ Dillon: (30, 7) vs. Tennessee, 12/27/20	TWO TOUCHDOWNS RUSHING	2 tds, James Conner: (2, 9) @ Arizona, 10/28/21
Brandon Jackson: (6, 4)/Ryan Grant: (3, 56) vs. Seattle, 12/27/09	TWO PLAYERS WITH TWO TD RUSHING	Tony Dorsett (9, 33)/Robert Newhouse (14, 3) vs. Dallas, 11/12/78
l td, Edgar Bennett (3, 1, 13)/Reggie Cobb (9)/Brett Favre (36) @ Chicago, 10/31/94	THREE PLAYERS WITH ONE TD RUSHING	1 td, Alfred Anderson (8)/Ted Brown (12)/Darrin Nelson (12) vs. Minnesota, 12/07/86
168 yards, Aaron Jones vs. Detroit, 09/20/20	150 YARDS RUSHING	163 yards, Dalvin Cook vs. Minnesota, 11/01/20
31 att., Ryan Grant vs. Indianapolis, 10/19/08	30+ RUSHING ATTEMPTS	30 att., Dalvin Cook vs. Minnesota, 11/01/20
9 yards, Aaron Jones @ Arizona, 10/28/21	50-74 YARDS RUSHING	51 yards, Antonio Gibson vs. Washington, 10/24/21
78 yards, AJ Dillon @ Arizona, 10/28/21	75+ YARDS RUSHING	95 yards, Taylor Heinicke vs. Washington, 10/24/21
31 att., Ryan Grant vs. Indianapolis, 10/19/08	30-39 RUSHING ATTEMPTS	30 att., Dalvin Cook vs. Minnesota, 11/01/20
* Never Has Happened *	40+ RUSHING ATTEMPTS	40 att., Shaun Alexander @ Seattle, 11/27/06
Never Has Happened *	400 YARDS RUSHING (TEAM)	* Never Has Happened *
Never Has Happened *	300 YARDS RUSHING (TEAM)	* Never Has Happened *
234 yards, Green Bay 40, Tennessee 14 vs. Tennessee, 12/27/20	200 YARDS RUSHING (TEAM)	235 yards, Green Bay 38, Chicago 17 @ Chicago, 09/28/14
234 yards, Green Bay 40, Tennessee 14 vs. Tennessee, 12/27/20	200-299 YARDS RUSHING (TEAM)	235 yards, Green Bay 38, Chicago 17 @ Chicago, 09/28/14
234 yards, Green Bay 40, Tennessee 14 vs. Tennessee, 12/27/20	200+ YARDS RUSHING (TEAM)	235 yards, Green Bay 38, Chicago 17 @ Chicago, 09/28/14

	THE LAST TIME	
303 yards, Green Bay 37, Baltimore Colts 14 @ Green Bay, 10/18/53	300+ YARDS RUSHING (TEAM) RECEIVING	313 yards, Dallas 42, Green Bay 14 @ Milwaukee, 11/12/78
132 yards/104/103 yards, Davante Adams/Jimmy Graham/Marquez Valdes-Scantling vs. San Francisco, 10/15/18	TWO 100-YARD RECEIVERS	125 yards/118 yards, Allen Robinson II/Anthony Miller vs. Chicago, 12/15/19
206 yards, Davante Adams @ Cincinnati, 10/10/21	200 YARDS RECEIVING	226 yards, Amari Cooper @ Dallas, 10/06/19
132 yards, Davante Adams @ San Francisco, 09/26/21	100 YARDS RECEIVING	122 yards, Terry McLaurin vs. Washington, 10/24/21
* Never Has Happened *	FIVE TOUCHDOWN RECEPTIONS	* Never Has Happened *
4 tds, Sterling Sharpe (1, 36, 30, 5) @ Dallas, 11/24/94	FOUR TOUCHDOWN RECEPTIONS	* Never Has Happened *
3 tds, Aaron Jones: (4, 1, 11) vs. Detroit, 09/20/21	THREE TOUCHDOWN RECEPTIONS	3 tds, Vincent Jackson: (23, 5, 29) @ San Diego, 11/06/11
2 tds, Randall Cobb: (2, 6) @ Arizona, 10/28/21	TWO TOUCHDOWN RECEPTIONS	2 tds, Juwan Johnson: (1, 8) @ New Orleans, 09/12/21
Jordy Nelson: (3, 11)/Randall Cobb: (22, 3) @ Chicago, 09/28/14	TWO PLAYERS WITH TWO TD RECEPTIONS	Hassan Jones (36, 17)/Steve Jordan (23, 2) @ Minnesota, 09/28/86
206 yards, Davante Adams @ Cincinnati, 10/10/21	150 YARDS RECEIVING	159 yards, Ja'Marr Chase @ Cincinnati, 10/10/21
11 , Davante Adams @ Cincinnati, 10/10/21	10 OR MORE RECEPTIONS	11 , Darnell Mooney @ Chicago, 01/03/21
132 yards, Davante Adams @ San Francisco, 09/26/21	100-149 YARDS RECEIVING	122 yards, Terry McLaurin vs. Washington, 10/24/21
173 yards, Davante Adams @ San Francisco, 11/05/20	150-199 YARDS RECEIVING	159 yards, Ja'Marr Chase @ Cincinnati, 10/10/21
206 yards, Davante Adams @ Cincinnati, 10/10/21	200-299 YARDS RECEIVING	226 yards, Amari Cooper @ Dallas, 10/06/19
* Never Has Happened *	300+ YARDS RECEIVING	* Never Has Happened *
	COMBINED YARDS	
103 yards/344 yards, Aaron Jones/Aaron Rodgers @ Cincinnati, 10/10/21	100-YARD RUSHER AND 300-YARD PASSER	108 yards/307 yards, Christian McCaffrey/Kyle Allen vs. Carolina, 11/10/19
206 yards/344 yards, Davante Adams/Aaron Rodgers @ Cincinnati, 10/10/21	100-YARD RECEIVER AND 300-YARD PASSER	125/118 yards/334 yards, Allen Robinson II/Anthony Miller/Mitchell Trubisky vs. Chicago, 12/15/19
103 yards/206 yards, Aaron Jones/Davante Adams @ Cincinnati, 10/10/21	100-YARD RUSHER AND 100-YARD RECEIVER	108 yards/120 yards, Christian McCaffrey/DJ Moore vs. Carolina, 11/10/19
103 yards/344 yards/206 yards, Aaron Jones/Aaron Rodgers Davante Adams @ Cincinnati, 10/10/21	100-YARD RUSHER, 300-YARD PASSER, 100-YARD Receiver	108 yards/307 yards/120 yards, Christian McCaffrey/Kyle Allen DJ Moore vs. Carolina, 11/10/19
132 yards/178/128 yards, James Starks/James Jones/Randall Cobb vs. Washington, 09/15/13	100-YARD RUSHER/TWO 100-YARD RECEIVERS	137 yards/116/102 yards, Rob Kelley/Pierre Garcon/Jamison Crowder @ Washington, 11/20/16
132/104 yards/425 yards, Davante Adams/Jimmy Graham/Aaron Rodgers vs. San Francisco, 10/15/18	TWO 100-YARD RECEIVERS/300-YARD PASSER	125/118 yards/334 yards, Allen Robinson II/Anthony Miller/Mitchell Trubisky vs. Chicago, 12/15/19
•	DEFENSE	
7 yards, Chandon Sullivan: (8:37) 9-M.Stafford pass short left intended for 80-D.Amendola INTERCEPTED by 39-C.Sullivan at DET 7. 39-C.Sullivan for 7 yards, TOUCHDOWN. vs. Detroit, 09/20/20	INTERCEPTED PASS RETURNED FOR A Touchdown	32 yards, Jamel Dean: (12:50) (Shotgun) 12-A Rodgers pass short left intended for 17-D Adams INTERCEPTED by 35-J.Dean at GB 32. 35-J.Dean for 32 yards, TOUCHDOWN. @ Tampa Bay, 10/18/20
14 yards, Preston Smith; (3:20) (Shotgun) 10-M.Trubisky sacked at CHI 11 for -7 yards (55-2 Smith), FUMBLES (55- Z.Smith) (55-2 Smith), RECOVERED by G8-91-P.Smith at CHI 14. 91-P.Smith for 14 yards, TOUCHDOWN, vs. Chicago, 11/29/20	FUMBLE RETURNED FOR A TOUCHDOWN	0 yards, Leonard Floyd: (14:43) (Shotgun) 12-A.Rodgers sacked at GB 5 for -10 yards (94-L.Royd), FUMBLES (94-L.Royd) (94-L.Royd), touched at GB 1, RECOVERED by CHI-94-L.Royd at GB -4. TOUCHDOWN. Penatry on GB-90-Batkini, Offensive Holding, declined. vs. Chicago, 10/20/16
Jaire Alexander: (11:43) 8-K.Cousins sacked in End Zone for -4 yards, SAFETY (23-J.Alexander). @ Minnesota, 09/13/20	SAFETY SCORED	Mark Barron: (2:54) 33-A.Jones up the middle tackled in End Zone for -1 yards, SAFETY (26-M.Barron). @ L.A. Rams, 10/28/18
Green Bay 22, Buffalo 0 VS. Buffalo, 09/30/18	SHUTOUT	Detroit 31, Green Bay 0 vs. Detroit, 12/30/18
5.0 sk, Vonnie Holliday vs. Buffalo, 12/22/02	FIVE+ SACK GAME	5.0 sk, Antwan Odom vs. Cincinnati, 09/20/09
* Never Has Happened *	SIX+ SACK GAME	* Never Has Happened *
5.0 sk, Vonnie Holliday vs. Buffalo, 12/22/02	FIVE SACK GAME	5.0 sk, Antwan Odom vs. Cincinnati, 09/20/09
4.0 sk, Kabeer Gbaja-Biamila @ Chicago, 01/02/05	FOUR-SACK GAME	4.0 sk, Chris Clemons @ Seattle, 09/24/12
3.0 sk, Za'Darius Smith vs. Atlanta, 10/05/20	THREE-SACK GAME	3.0 sk, Ezekiel Ansah @ Detroit, 12/31/17
2.0 sk, Rashan Gary vs. Washington, 10/24/21	TWO-SACK GAME	2.0 sk, Jonathan Allen vs. Washington, 10/24/21
* Never Has Happened *	TWO INTERCEPTIONS BY TEAMMATES	Deltha O'Neal: (0, 21)/Odell Thurman: (0, 10) @ Cincinnati, 10/30/05
2 fr, Morgan Burnett @ Detroit, 11/28/13	TWO OPPONENT FUMBLE RECOVERIES	2 fr, Eric Kendricks @ Minnesota, 12/23/19
82t yards, Casey Hayward vs. Chicago, 11/09/14	70+ YARD INTERCEPTION RETURN	75t yards, William Jackson III vs. Cincinnati, 09/24/17
4 ints, Willie Buchanon @ San Diego, 09/24/78	FOUR-INTERCEPTION GAME	* Never Has Happened *

Upright, Center-43-Bradiey, Holder-7-C.Bojorquez. @         MISSED POINT AFTER TOUCHDOWN ATTEMPT         Center-43-R.Lovato, Holder-1-C.Johnston. Vs. Philadelphila, 12/06/20           Dan Bailey [Tony Brown blocked]: 5-0 Bailey extra point is Blocked (28-T Brown), Center-58-A.Cutting, Holder-2- B.Colquitt. Vs. Minnesota, 09/15/19         POINT AFTER TOUCHDOWN ATTEMPT BLOCKED         Mason Crosby [Ra'Shede Hageman blocked]: M.Crosby extra point is Blocked (77-R Hageman), Center-61- B.Colquitt. Vs. Minnesota, 09/15/19           Jermaine Whitehead: 2-M.Crosby kicks onside 14 yards from Ba's to 68 49, RECOVERED by 6B-35-J.Whitehead. @         SUCCESSFUL ONSIDE KICK         Michael Thomas: 7-K-Fairbain kicks onside 18 yards from HST 35 to 68 47. RECOVERED by GB-35-J.Whitehead. @			
2 Ints, Damell Bavage vs. Chicago, 11/29/20     TWO INTERCEPTIONS     2 Ints, Harrison Bmith vs. Minnecola, 12/29/17       1 Newr Has Happened *     FOUR INTERCEPTIONS     * Newr Has Happened *       2 Newr Has Happened *     FOUR INTERCEPTIONS     * Newr Has Happened *       2 Agrad, Merrid M, Green Bay 10 & Detroit.     LESS THAM 26 NUSANING VARIDS     46 yards, Green Bay 20, Hower Has Happened *       2 Agrad, Merrid M, Green Bay 21 & Antona 21 & Antona 1     LESS THAM 100 NUSHING VARIDS     27 yards, Green Bay 24, Multington 10 vs. Manipet 06 NUSANING VARIDS       2 Agrad, Merrid M, Green Bay 24, Antona 21 & Antona 1     LESS THAM 100 NUSHING VARIDS     27 yards, Green Bay 24, Multington 10 vs. 12/2100       2 Agrad, Merrid M, Green Bay 24, Chicago 14 & Chicago, 1     LESS THAM 100 NUSHING VARIDS     29 yards, Green Bay 24, Multington 10 vs. 12/2100       2 Agrad, Merrid M, Jange JA, Chicago 14 & Chicago, 1     LESS THAM 100 NUSHING VARIDS     29 yards, Green Bay 24, Chicago 14 Chicago, 12/2179       2 Marcis, Green Bay 24, Chicago 14 Chicago, 1     LESS THAM 100 NUSHING VARIDS     29 yards, Green Bay 24, Chicago 14 Chicago, 12/2179       2 Marcis, Green Bay 24, Chicago 14 Chicago, 1     LESS THAM 300 YARDS NET OFFENSE     140 yards, Green Bay 24, Munecola 10 Chicago, 12/2179       2 Marcis, Green Bay 24, Antona 21 Chicago 14 Chicago, 1     LESS THAM 300 YARDS NET OFFENSE     140 yards, Green Bay 24, Antona 21 Chicago 14 Chicago, 12/2179       2 Marcis, Green Bay 24, Chicago 14 Chicago, 1     LESS THAM 300 YARDS NET OFFENSE     140 yards, Gr	3 ints, Tom Flynn vs. Detroit, 10/28/84	THREE-INTERCEPTION GAME	3 ints, Vencie Glenn @ Minnesota, 12/27/92
New Has Happend *     THREE INTERCEPTIONS     New r Has Happend *       New Has Happend *     FOUR INTERCEPTIONS     New r Has Happend *       New Has Happend *     EDS ITIAN 25 RUSSHING YARDS     16 yards, Green Bay 20, Tampa Bay 3 & Tian 25 RUSSHING YARDS     16 yards, Green Bay 20, Tampa Bay 3 & Tian 27 RUSSHING YARDS     27 yards, Green Bay 24, Articona 21 & Artizona 21 & Green Bay 20, Articona 21 & Green Bay 20, Chicago 3 & Green Bay 20, Chicago 1 & Green Bay 20, Chic	2 ints, Darnell Savage vs. Chicago, 11/29/20	TWO-INTERCEPTION GAME	2 ints, Harrison Smith vs. Minnesota, 12/23/17
'Neer Has Huppend '     FOUR INTERCEPTIONS     'Neer Has Huppend '       'Years Storen Bay 20, Tampa Bay 31 (Second Bay 20, Carolina 10 (Second Bay 20, Carolina 20, Caro			
24 yetts, Ibertof 40, Green Bay 20, Tampa Bay, 3 B Nav     LESS THAN 25 RUSHING YARDS     16 yards, Green Bay 20, Tampa Bay, 3 B Tampa Bay, 3 B Tampa Bay, 3 B Tampa Bay, 3 B Tampa Bay, 3 G Yards, Green Bay 20, Yards, Green Bay 21, Maneada 10 @ Hangs, Green Bay 21, Maneada 10 Wards, Green Bay 22, Wards, Green Bay 21, Maneada 10 Wards, Green Bay 21, Maneada 10 Wards, Green Bay 22, Maneada 10 Wards, Green Bay 21, Maneada 10 Wards, Green Bay 21, Ma			
11/20173     LESS THAN IS AUSSIMIC TANUS     46 Jards, Green Bay 24, Autona 21 @ Autona, 21 @ Autona			
Ordeams, 60/12/21         CLESS THAN 100 RUSHING YARDS         57 yards, Green Bay 24, Arizona 21 & Arizona,         LESS THAN 100 RUSHING YARDS         27 yards, Green Bay 24, Minesoda 7 vs. Minesoda 7 vs. Minesoda 10 & LESS THAN 100 NET PASSING YARDS         96 yards, Green Bay 24, Carolina 16 vs. Carolina, 16/19 E20 (10/17)           137 yards, Green Bay 24, Chicago 14 & Chicago, 11 & ESS THAN 100 NET PASSING YARDS         140 yards, Green Bay 24, Carolina 10 & LESS THAN 100 NET PASSING YARDS         140 yards, Green Bay 24, Carolina 16 vs. Carolina, 16/19 E20 (10/17)           139 yards, Green Bay 24, Okicago 14 & Chicago, 11 LESS THAN 100 NET PASSING YARDS NET OFFENSE         140 yards, Green Bay 24, Minesoda 10 & Minesoda		LESS THAN 25 RUSHING YARDS	
Ouzer Last         Costs that no including transmission         Water Mark Huppened*         LESS THAN 50 NET PASSING YARDS         27 yards, Green Bay 24, Minnesola 10 & Minnesola 10 & Minnesola 10 (Minnesola	43 yards, New Orleans 38, Green Bay 3 @ New Orleans, 09/12/21	LESS THAN 50 RUSHING YARDS	09/05/19
12110000000000000000000000000000000000	74 yards, Green Bay 24, Arizona 21 @ Arizona, 10/28/21	LESS THAN 100 RUSHING YARDS	57 yards, Green Bay 24, Washington 10 vs. Washington, 10/24/21
12/19/20     LESS THAN 100 HET PASSING TARUS     PLACE TARUS     12/20/20       137 yrords, Green Bay 24, Chicago 14 @ Chicago.     LESS THAN 150 HET PASSING YARDS     96 yards, Green Bay 24, Chicago 14 @ Chicago.       138 yards, Green Bay 23, Minnesota 10 @     LESS THAN 150 YARDS NET OFFENSE     140 yards, Denver 29, Green Bay 20, Green Bay 20, Minnesota 10 @       138 yards, Green Bay 24, Chicago 14 @ Chicago.     LESS THAN 200 YARDS NET OFFENSE     129 yards, San Francisco 37, Green Bay 3 @ Indianapolis, 17/24/19       277 yerds, Green Bay 24, Chicago 14 @ Chicago.     LESS THAN 300 YARDS NET OFFENSE     229 yards, New Ofleans 38, Green Bay 3 @ Indianapolis, 17/24/19       1707/23     FORCED FOUR TURNOVERS     4 to, Green Bay 21, Minnesota 16 %. Minnesota, 10/28/19       1707/23     FORCED FOUR TURNOVERS     6 to, Green Bay 24, Arizona 21 @ Arizona, 10/28/21       FORCED FOUR TURNOVERS     3 to, Green Bay 24, Arizona 21 @ Arizona, 10/28/21       FORCED FOUR TURNOVERS     3 to, Green Bay 34, Arizona 21 @ Arizona, 10/28/21       FORCED FOUR TURNOVERS     3 to, Green Bay 34, Arizona 21 @ Arizona, 10/28/21       FORCED FOUR TURNOVERS     100 yards, Andre Roberts, 24, Arizona 21 @ Arizona, 10/28/21       FORCED FOUR TURNOVERS     100 yards, Green Bay 3 @ Herw Ofleans, 10/28/21       FORCED FOUR TURNOVERS     100 yards, Andre Roberts, 24, Arizona 21 @ Arizona, 10/28/21       FORCED FOUR TURNOVERS     100 yards, Andre Roberts, 24, Arizona, 10/28/21       FORCED FOUR TURNOVERS     100 yards,	* Never Has Happened *	LESS THAN 50 NET PASSING YARDS	
10.11/21     ELSO TIMM OF ALT HORING UNITION     12/19/20       139 yards, Green Bay 23, Minnesola 10 @     LESS THAN 150 YARDS NET OFFENSE     140 yards, Denver 29, Green Bay 10, Green Bay 30, Green Bay 60, Green Bay 60, Green Bay 20, Green Bay 30, Green Bay 30, Chicago 14 @ Chicago, 11/24/19       277 yards, Green Bay 24, Chicago 14 @ Chicago, 10/271     LESS THAN 300 YARDS NET OFFENSE     229 yards, New Orleans 38, Green Bay 30, Green Bay 30, Green Bay 30, Seattle 10 vs. Seattle, 09/12/21       10.11/221     FORCED FUE- TURNOVERS     6 to, Green Bay 24, Minnesola 16 vs. Minnesola, 00/12/21       10.11/221     FORCED FUE- TURNOVERS     6 to, Green Bay 24, Arizona 21 @ Arizona, 10/28/21       10.24/21     FORCED FUE- TURNOVERS     3 to, Green Bay 24, Arizona 21 @ Arizona, 10/28/21       10.24/21     FORCED FUE- TURNOVERS     3 to, Green Bay 34, Bew Orleans 38, Green Bay 3 @ New Orleans 38, Green Bay 30, Wew Orleans 3	96 yards, Green Bay 24, Carolina 16 vs. Carolina, 12/19/20	LESS THAN 100 NET PASSING YARDS	
Minnesota, 1223/19         Loss than to function of the ofference         110/11           Jayrich, Green Bay 23, Minnesota 10 @         LESS THAN 200 YARDS NET OFFENSE         198 yards, San Francisco 37, Green Bay 3 @ Bindianapolis, 1722/19           277 yards, Green Bay 24, Chicago 14 @ Chicago, 10/72/1         LESS THAN 300 YARDS NET OFFENSE         229 yards, New Orleans 38, Green Bay 3 @ Bindianapolis, 1722/20           100 joint/21         FORCED FUE- TURNOVERS         4 to, Green Bay 21, Minnesota 16 vs. Minnesota, 10/28/21           10 joint/21         FORCED FUE- TURNOVERS         6 to, Green Bay 24, Arizona 21 @ Arizona, 10/28/21           10 joint 10 joint 200         AT LEAST ONE TURNOVERS         3 to, Green Bay 24, Arizona 21 @ Arizona, 10/28/21           10 joint 200         SPECIAL TEAMS         99 yards, Andre Roberts, 2-M. Chosty kicks 64 yards from bas 0 site 14 s in Arizona, 10/28/21           108 yards, Randall Cobb, 6- Morenad kicks 73 yards from bas 0 site 14 s in Arizona, 10/28/21         FORCED THREE+ TURNOVERS         3 to, Green Bay 24, Arizona 21 @ Arizona, 10/28/21           108 yards, Randall Cobb, 6- Morenad kicks 73 yards from bas 0 site 14 s in Arizona, 10/28/21         FORCED THREE+ TURNOVERS         3 to, Green Bay 24, Arizona 21 @ Arizona, 10/28/21           109 yards, Mandall Cobb, 6- Morenad kicks 73 yards from bas 0 site 14 s in Arizona, 10/28/21         FORCED THREE+ TURNOVERS         3 to, Green Bay 24, Arizona 21 @ Arizona, 10/28/21           100 yards, Manda on tha Maxima Mark Mariao Mark Markon Marin Mark Mariao	137 yards, Green Bay 24, Chicago 14 @ Chicago, 10/17/21	LESS THAN 150 NET PASSING YARDS	96 yards, Green Bay 24, Carolina 16 vs. Carolina, 12/19/20
Minnesota, 12/23/19     Ecco Huncleo	139 yards, Green Bay 23, Minnesota 10 @ Minnesota, 12/23/19	LESS THAN 150 YARDS NET OFFENSE	
10/17/21     Orleans, 69/12/21     Orleans, 69/12/21       4 to, Indianapolis 34, Green Bay 31 @ Indianapolis, 17/22/20     FORCED FOUR TURNOVERS     4 to, Green Bay 31, Minnesota 16 vs. Minnesota 17 vs. Minnesota 16 vs.	139 yards, Green Bay 23, Minnesota 10 @ Minnesota, 12/23/19	LESS THAN 200 YARDS NET OFFENSE	198 yards, San Francisco 37, Green Bay 8 @ San Francisco, 11/24/19
11/22/20       PORCED FURCE FURNOVERS       6 to, Green Bay 38, Seattle 10 vs. Seattle, 12/11/16         5 to, Baltimore 23, Green Bay 0 vs. Baltimore, 11/19/17       FORCED FIVE- TURNOVERS       6 to, Green Bay 24, Arizona 21 @ Arizona, 10/28/21         1 to, Green Bay 24, Arizona 21 @ Arizona, 10/28/21       FORCED THREE+ TURNOVERS       3 to, Green Bay 24, Arizona 21 @ Arizona, 10/28/21         10 Agreen Bay 24, Arizona 21 @ Arizona, 10/28/21       FORCED THREE+ TURNOVERS       3 to, New Orleans, 38, Green Bay 3 @ New Orleans, 09/12/21         10 Agreen Bay 24, Arizona 21 @ Arizona, 10/28/21       FORCED THREE+ TURNOVERS       3 to, New Orleans, 38, Green Bay 3 @ New Orleans, 09/12/21         10 Agreen Bay 24, Arizona 21 @ Arizona, 10/28/21       FORCED THREE+ TURNOVERS       3 to, New Orleans, 38, Green Bay 3 @ New Orleans, 09/12/21         11 Dayards, Randall Cobb 6-1 Munchad kish 73 yeads to the Worleans, 10/12/01/11/11/11/11/11/11/11/11/11/11/11/11/	277 yards, Green Bay 24, Chicago 14 @ Chicago, 10/17/21	LESS THAN 300 YARDS NET OFFENSE	229 yards, New Orleans 38, Green Bay 3 @ New Orleans, 09/12/21
11/19/17       CURLED FIRES TORKOVERS       3 to, Green Bay 24, Arizona 21 @ Arizona, 10/28/21         1 to, Green Bay 24, Arizona 21 @ Arizona, 10/28/21       FORCED THREE+ TURNOVERS       3 to, New Orleans, 38, Green Bay 3 @ New Orleans, 09/128/21         108 Joint S, Randall Cobb, 6-1 Monthead koks 73 yards from 03 Sto E3, 1:64 Coals for the prints, TOUCHDOWN, vs.       SPECIAL TEAMS       99 yards, Andre Roberts, 2-Ad Drestly koks 64 yards from 63 Sto E3, 1:64 Coals for the prints, TOUCHDOWN, vs.         108 Joint S, Micch Hydre, Golp 6-3 Maring puts, 64 yards from 03 Sto E3, 1:64 Coals for the prints, TOUCHDOWN, vs.       PUNT RETURNED FOR A TOUCHDOWN       99 yards, Andre Roberts, 2-Ad Drestly koks 64 yards from 63 Storem 1947, Coalse-64 Higher, 1:0-Janger Marker, 1		FORCED FOUR TURNOVERS	
10/24/21     FORCED THREE+ TURNOVERS     3 to, New Orleans, 38, Green Bay 3 @ New Orleans, 09/12/21       3 to, Green Bay 24, Arizona 21 @ Arizona, 10/28/21     FORCED THREE+ TURNOVERS     3 to, New Orleans, 38, Green Bay 3 @ New Orleans, 09/12/21       SPECIAL TEAMS     SPECIAL TEAMS     99 yards, Andre Roberts, 2-M.Cnotby kick 64 yards from 03/5 to 8 + 18-4 cobe for 109 yards, DUCHDOWN     99 yards, Andre Roberts, 2-M.Cnotby kick 64 yards for 09 yards, DUCHDOWN       S5 yards, Micah Hyde, 60-01 65 shards, pointe 50 yards, TUCHDOWN     PUNT RETURNED FOR A TOUCHDOWN     99 yards, Andre Roberts, 2-M.Cnotby kick 64 yards for 09 yards, DUCHDOWN       S6 Zomer +60, Andrean, 19/28/11     PUNT RETURNED FOR A TOUCHDOWN     73 yards, Jalen Roberts, 2-M.Cnotby kick, 64 yards for 09 yards, DUCHDOWN       S6 Zomer +60, Andrean, 12/28/14     PUNT RETURNED FOR A TOUCHDOWN     88-24 Greene was injured during the play, VS. Philadelphila, 19/29 yards, Jalen, 19/29 yard field goal is BLOCKED FIELD GOAL RETURNED FOR A TOUCHDOWN       S6 Jarden A, Changer H, EDVYFRED by 687-4, Sapping E OS 30, 2-M.Cnotby 50, 2-M.Cnotby 50, 2-M.Cnotby 50, 2-M.Scotby 51, 2-M.Scotby 50, 2-M.Scotby 51, 2-M.Scotby 50, 2-M.Scotby 50, 2-M.Scotby 51		FORCED FIVE+ TURNOVERS	6 to, Green Bay 38, Seattle 10 vs. Seattle, 12/11/16
OP1221     SPECIAL TEAMS     99 yards, Andre Roberts 2-M Cresby kids 64 yards from     09/1221     SPECIAL TEAMS     99 yards, Andre Roberts 2-M Cresby kids 64 yards from     09 yards, Andre Roberts 2-M Cresby kids 64 yards from     09 yards, Andre Roberts 2-M Cresby kids 64 yards from     09 yards, Andre Roberts 2-M Cresby kids 64 yards from     09 yards, Andre Roberts 2-M Cresby kids 64 yards from     09 yards, Andre Roberts 2-M Cresby kids 64 yards from     09 yards, Andre Roberts 2-M Cresby kids 64 yards from     09 yards, Andre Roberts 2-M Cresby kids 64 yards from     09 yards, Andre Roberts 2-M Cresby kids 64 yards from     09 yards, Andre Roberts 2-M Cresby kids 64 yards from     09 yards, Andre Roberts 2-M Cresby kids 64 yards from     09 yards, Andre Roberts 2-M Cresby kids 64 yards from     09 yards, Andre Roberts 2-M Cresby kids 64 yards from     09 yards, Andre Roberts 2-M Cresby kids 64 yards from     09 yards, Andre Roberts 2-M Cresby kids 64 yards from     09 yards, Andre Roberts 2-M Cresby kids 64 yards from     09 yards, Andre Roberts 2-M Cresby kids 64 yards from     09 yards, Andre Roberts 2-M Cresby kids 64 yards from     09 yards, Andre Roberts 2-M Cresby kids 64 yards from     00 yards (11 yards, 21	1 to, Green Bay 24, Washington 10 vs. Washington, 10/24/21	AT LEAST ONE TURNOVER	3 to, Green Bay 24, Arizona 21 @ Arizona, 10/28/21
108 yards, Randall Cobb: 6-T.Morstead kicks 73 yards from N0 35 to 58 - 18-4. Cobb for 108 yards, TOUCHDOWN, VS.       99 yards, Andre Roberts for 89 yards, TOUCHDOWN, VS.         55 yards, Micah Hyde; (5:04) 6-S.Martin punts 45 yards to G8 45, Center-48-D Mulhabad, 35 Mityde for 55 yards, TOUCHDOWN, VS. Detroit, 12/28/14       73 yards, Jalen Reagor; (6:48) 6-J.Scott punts 52 yards to G8 45, Center-48-D Mulhabad, 35 Mityde for 55 yards, TOUCHDOWN, VS. Detroit, 12/28/14         57 yards, Milie Buchanon: Chester Marcol, kicker @ New Orleans, 12/17/72       BLOCKED FIELD GOAL RETURNED FOR A TOUCHDOWN G8 25 Norval, 12/206/20         66 sto, Center-48-H Bandey, Holzenson; TOUCHDOWN, VS. Detroit, 12/28/14       BLOCKED FIELD GOAL RETURNED FOR A TOUCHDOWN         67 yards, Collog, Mille Buchanon: Chester Marcol, kicker @ New Orleans, 12/17/72       BLOCKED FIELD GOAL RETURNED FOR A TOUCHDOWN       Canter 48-H Bandey, Holzensite H. New Seattle, 11/01/99         66 Alson, Center-47-H McBennett, RECOVERED by 68-37- Jacken at Min. TOUCHOOWN, WS. Milnesola, 2016/18       BLOCKED PUNT RETURNED FOR A TOUCHDOWN         61 yards, Mason Crosby; (30) 2-M.Creaby 51 yard field goal is GOOD, Center-48-H Bandey, Holzensite, Alson, at Minesola, 2016/18       BLOCKED PUNT RETURNED FOR A TOUCHDOWN         51 yards, Mason Crosby; (30) 2-M.Creaby 51 yard field goal is GOOD, Center-48-H Bandey, Holzensite, Algonde, Holzensite, 24 yards, Chris Boswell; (3-46) 9-C.Boswell S2 yard field goal is BLOCKED by G8-3-Jacken at Minesola, 2017/17         51 yards, Mason Crosby; (2012) -M.Creaby 51 yard field goal is BLOCKED DY 18-51-D.Deau at 18/52-24. VS. Washington, 10/28/21         34 yards, Mason Crosby; (2012) -M.	3 to, Green Bay 24, Arizona 21 @ Arizona, 10/28/21	FORCED THREE+ TURNOVERS	
NO 35 to 68 - 8.1 -8.4 Cobb for 108 yards, TOUCHDOWN. vs.       KICKOFF RETURNED FOR A TOUCHDOWN       GB 35 to NYJ 1. 19-A Roberts for 99 yards, TOUCHDOWN         Sty 2yards, Micah Hyde; (5.04) 6-S.Martin punts 45 yards to GB 45, Center-43-B.Mallybach, 33-M.Hyde for 55 yards, TOUCHDOWN       F73 yards, Jalen Reagor. (6.48) 6-J.Scott punts 52 yards to TOUCHDOWN         Sty 2yards, Micah Hyde; (5.04) 6-S.Martin punts 45 yards to GB 45, Center-43-B.Mallybach, 13-M.Fyde for 55 yards, TOUCHDOWN       F73 yards, Jalen Reagor. (6.48) 6-J.Scott punts 52 yards to TOUCHDOWN         Sty 2yards, Willie Buchanon: Chester Marcol, Kicker @ New Orleans, 12/17/72       BLOCKED FIELD GOAL RETURNED FOR A TOUCHDOWN       GB 35 to NYJ 1. 19-A Roberts for 59 yards, TOUCHDOWN         Geronimo Allison: (7:33) 6-M.Wie punt is BLOCKED by 81- Galison. Center-47-K.McGermott, RECOVERED by 68-37- Jackoon at MM -1. TOUCHDOWN. vs. Minnesola, 00/16/17       BLOCKED PUNT RETURNED FOR A TOUCHDOWN       Branan, Center-61-B.Gook, RECOVERED by 51- B.GOCKED DY GB 37- Jackoon at MM -1. TOUCHDOWN. vs. Minnesola, 00/16/17         St yards, Mason Crosby: (33) 2-M.Crosby 51 yard field goal is BLOCKED field GOAL OF 50 YARDS OR LONGER       Baranan, Center-61-B.Gook, RECOVERED by 51- B.Goore, RECOVERED by 51-B.Gook, RECOVERED by 51-B.Gook, RECOVERED by 53-Jackoon at MM -1. TOUCHDOWN. vs. Minnesola, 00/16/12         St yards, Mason Crosby: (33) 2-M.Crosby 34 yard field goal is BLOCKED Field GOAL       S2 yards, Chris Blewilt; (1122) 12-C Blewitt 42 yard field goal is BLOCKED field GOAL         St yards, Mason Crosby: (524) 2-M.Crosby 34 yard field goal is BLOCKED Field GOAL       S2 yards, Chris Blewitt (1122) 12-C Blewitt 42 yard field goal is BLOCK		SPECIAL TEAMS	
Bit Schett-48-D Muhlbash, 33-M Hyde for 55 yards, TOUCHDOWN, vs. Detroit, 12/28/14       PUNT RETURNED FOR A TOUCHDOWN       PHI 27, Center-43-H Bradley, 18-J Reager MUFS acta, and TOUCHDOWN         State Schett-48-D Muhlbash, 33-M Hyde for 55 yards, TOUCHDOWN, vs. Detroit, 12/28/14       PUNT RETURNED FOR A TOUCHDOWN       PHI 27, Center-43-H Bradley, 18-J Reager MUFS acta, TOUCHDOWN         State Schett-48-D Muhlbash, 33-M Hyde for 55 yards, New Orleans, 12/17/72       PUNT RETURNED FOR A TOUCHDOWN       PUNT RETURNED FOR A TOUCHDOWN       PUNT RETURNED FOR A TOUCHDOWN         State Schett, 17/17       PUNT RETURNED FOR A TOUCHDOWN       PUNT RETURNED FOR A TOUCHDOWN	NO 35 to GB -8. 18-R.Cobb for 108 yards, TOUCHDOWN. VS.	KICKOFF RETURNED FOR A TOUCHDOWN	GB 35 to NYJ 1. 19-A.Roberts for 99 yards, TOUCHDOWN. @
New Orleans, 12/17/72       BLOCKED FIELD GOAL RETURNED FOR A TOUCHDOWN       (92:LKng), Center-60:R.Daws, Holder-11-M.Hassebeck, RECOVERED by S6A-25-Springs at SEA 39, Springs at SEA 39, Spring at SEA 39, Springs at SEA 39, Spring at SEA 39, Spring at SEA 39, Springs at SEA 39, Spring at SEA 39, Springs at SEA 39, Spring at SEA 39, Sp	GB 45, Center-48-D.Muhlbach. 33-M.Hyde for 55 yards,	PUNT RETURNED FOR A TOUCHDOWN	PHI 27, Center-43-H.Bradley. 18-J.Reagor MUFFS catch, and recovers at PHI 27. 18-J.Reagor for 73 yards, TOUCHDOWN. GB-24-R.Greene was injured during the play. VS. Philadelphia,
G.Allison, Center-47-K-MCDermott, RECOVERED by GB-37- Jackson at MM -1. TOUCHDOWN. vs. Minnesola, 09/16/18       BLOCKED PUNT RETURNED FOR A TOUCHDOWN       BBraman, Center-67-B.B.Gode, RECOVERED by HST-11-D0-Rosey at GB 0. TOUCHDOWN. vs. Minnesola, 09/16/18         51 yards, Mason Crosby: (c3) 2-M. Crosby 51 yard field goal is GODD, Center-43-B. Endley, Holder-7-C. Bojorquez: @ San Francisco, 09/26/21       MADE FIELD GOAL OF 50 YARDS OR LONGER       52 yards, Chris Boswell (5:46) 9-C. Boswell 52 yard field goal is GODD, Center-43-B. Endley, Holder-7-C. Bojorquez: @ San Francisco, 09/26/21         34 yards, Mason Crosby: (c3/2)-2-M.Crosby 34 yard field goal is BLOCKED FIELD GOAL       42 yards, Chris Blewitt: (11:26) 12-C. Bewitt 42 yards field goal is BLOCKED FIELD GOAL         34 yards, Mason Crosby: (c3/2)-2-M.Crosby 34 yard field goal is BLOCKED FIELD GOAL       MADE FIELD GOAL         VS Scott: (12:17) 6-J. Scott punt: R. Scott: (12:17) 6-J. Scott punt: BLOCKED PUNT       BLOCKED FIELD GOAL         VS Scott: (12:17) 6-J. Scott punt: R. Scott: (12:17) 6-J. Scott punt: BLOCKED PUNT       Matt Wile: (7:30) 6-M. Wile punt is BLOCKED by GB-37-J. Jackson at MIN -1. TOUCHDOWN. vs. Minnesota, 09/16/18 -1. TOUCHDOWN. vs. Minnesota, 09/16/18         MISSED POINT AFTER TOUCHDOWN ATTEMPT BLOCKED PUNT       Jake Elliott: -4-J. Elliott extra point is No Good, Hit Left Upright, Louter-54-B Bandly, Holder-7-C. Bojorquez: @ Content-43+ Bandly, Holder-7-C. Bolorquez: @ Content-43+ Bandly, Holder-7-C. Bolorquez: @ Content-43+ D1/02/21       Mason Crosby [Ra Shede Hageman, benef-64- Bandly, Holder-7-C. Bolorquez: @ Content-43+ D1/02/21       Jake Elliott: -4-J. Elliott extra point is No Good, Wide Right, Center-43-R. Lovato, Holder-7-Bandly, Ma			(92-L.King), Center-60-R.Davis, Holder-11-M. Hasselbeck, RECOVERED by SEA-24-S.Springs at SEA 39. 24-S.Springs for 61 yards, TOUCHDOWN. PENALTY on GB-11-M. Hasselbeck, Unsportsmanlike Conduct, 15 yards, enforced between downs.
goal is GOOD, Center-43-H.Bandley, Holder-7-C.Bojorquez. @       MADE FIELD GOAL OF 50 YARDS OR LONGER       goal is GOOD, Center-45-K.Mariz, Holder-7-C.Bojorquez. @         San Francisco, 09/26/21       MADE FIELD GOAL OF 50 YARDS OR LONGER       goal is GOOD, Center-46-K.Mariz, Holder-7-C.Bojorquez. @         San Francisco, 09/26/21       MADE FIELD GOAL       42 yards, Mason Crosby: (524) 2-M.Crosby 34 yard field goal is BLOCKED (97-T Settle), Center-43-H Bradley, Holder-7-C.Bojorquez. @       BLOCKED FIELD GOAL       42 yards, Mason Crosby: (52-1) 2-M.Crosby 34 yards field goal is BLOCKED (93-T Slaton), Center-54-C.Cheeseman, Holder-5-T-Way. VS. Washington, 10/24/21         JK Scott: (12-17) 6-J.Scott punt is BLOCKED by 38-8.Hoveil, Center-43-H Bradley, Holder-7-C.Bojorquez. @       BLOCKED PUNT       Matt Wile: (7.33) 6-M.Wile punt is BLOCKED by 81-6.Allison, Center-47-K.McDerment, RECOVERED by 68-37-J.Jackson at MIN ePINT, Vol 82-8-K.Holman, Illega Use of Hands, 19 yards, enforced at G8 32. @ Houston, 10/25/20         Mason Crosby: 2-M.Crosby extra point is No Good, HL Lett Upint, Center-43-R.Bardley, Holder-7-C.Bojorquez. @       MISSED POINT AFTER TOUCHDOWN ATTEMPT BLOCKED       Jake Elliott: -J.Elliott extra point is No Good, Hie Right, Cincinnati, 10/10/21       Jake Elliott: -J.Elliott extra point is No Good, Hie Right, 20/6/20         Dan Balley (Tony Brown blocked]: 5-to Balley extra point is Blocked (2-P Heiman), Center-6-F.K.Lovato, Holder-7-C.Johnston, VS. Philladelphilae, 2-M.Crosby kicks onside 14 yards from 8 Stocked (2-P Heiman), Center-6-F.K. Altring, Holder-7-B. Booled, Hageman blocked]: 5-to Balley extra point is Blocked (2-P Heiman), Center-6-F.K. Altring, 12/08/14         Jernatine Whiteh	G.Allison, Center-47-K.McDermott, RECOVERED by GB-37- J.Jackson at MIN -1. TOUCHDOWN. vs. Minnesota,	BLOCKED PUNT RETURNED FOR A TOUCHDOWN	B.Braman, Center-61-B.Goode, RECOVERED by HST-11-D.Posey
goal is BLOCKED (97-1.Stitle), Center-43-BLFactalley, Holder-7       BLOCKED FIELD GOAL       goal is BLOCKED (93-1.Staton), Center-43-C.Reseman, Holder-5-C.Way. vs. Washington, 10/24/21         Washington, 10/24/21       JK Scott (12:17), 6-J.Scott punt is BLOCKED by 38-B.Howell, Center-43-REGREW (PEOVERED by 68-BA-Lowell, Holder-5-T.Way. vs. Washington, 10/24/21       Matt Wile: (7:3) 6-M Wile punt is BLOCKED by 38-B. Howell, Center-43-REGREW, PECOVERED by 68-BA-Lowell, Holder-5-T.Way. vs. Washington, 10/24/21         JK Scott (12:17), 6-J.Scott punt is BLOCKED by 38-B. Howell, Center-43-REGREW, PECOVERED by 68-BA-Lowell, Holder-5-T.Way. vs. Washington, 10/24/21       Matt Wile: (7:3) 6-M Wile punt is BLOCKED by 81-A Lalison, Center-43-REGREW, PECOVERED by 68-BA-Lowell, Holder-5-T.Way. vs. Winnesota, 09/16/18         PEINLTY on G8-28-K Hollman, Illegal Use of Hands, 10 yards, enforced at G8 az. @ Houston, 10/25/20       MISSED POINT AFTER TOUCHDOWN ATTEMPT       Jake Elliott: 4-J.Elliott extra point is No Good, Wile Right, Cincinnati, 10/10/21         Unght, Center-43-R.Bradley, Holder-7-C.Bojorquez: @ Cincinnati, 10/10/21       MISSED POINT AFTER TOUCHDOWN ATTEMPT       Jake Elliott: 4-J.Elliott extra point is No Good, Wile Right, Cincinnati, 10/10/21         Dan Balley (Tony Brown blocked]: 5-D.Balley extra point is Blocked (2-F Hangem), Center-5-R.Buoked), 2-M Bandey, Holder-7-E.Bolovel, 2-M Bandey, Holder-7-E.Bolovel, 2-M Bandey, Holder-8-T.Masthay, vs. Atlanta, 12/08/14       Mason Crosby [Ra Shede Hagerman blocked]: -B.Boleekeel, 2-M.Crosby kicks onside 14 yards from Backed (2-F Hangem), Center-5-B.Boleekeel, 2-M.Crosby kicks onside 14 yards from G8 35 to G8 49. RECOVERED by G8-3-L-Mintensda. @ SUCCESSFUL ONSIDE KICK       Michael Thomas: 7-K-Fai	goal is GOOD, Center-43-H.Bradley, Holder-7-C.Bojorquez. @	MADE FIELD GOAL OF 50 YARDS OR LONGER	goal is GOOD, Center-46-C.Kuntz, Holder-6-P.Harvin. VS.
Center-47-K McDermott, RECOVERED by IBT-51-Docke at GB 32. FINLTY OR GE-28-K Hollman, Illegal Use of Hands, 10 yards, enforced at GB 32. @ HOUSION, 10/25/20 Mason Crosby: 2-M.Crosby extra point is No Good, HiL ett Upright, Center-47-K Bradley, Holder-7-C.Bojorquez. @ Cincinnati, 10/10/21 Dan Balley [Tony Brown blocked]: 5-D Bailey extra point is Blocked (28-78 from), Center-47-K Autime, Holder-7- Bologaut: V. Minnesota, 09/15/19 POINT AFTER TOUCHDOWN ATTEMPT BLOCKED Backed (28-78 from), Center-47-K Autime, Holder-7- Bologaut: V. Minnesota, 09/15/19 POINT AFTER TOUCHDOWN ATTEMPT BLOCKED Backed (28-78 from), Center-47-K Autime, Holder-7- Boode, Holder-8-T Masthay, VS. Altarita, 12/08/14 Jermaine Whitehead: 2-M.Crosby kicks onside 14 yards from GB 35 to GB 49. RECOVERED by GB-3-J. Whitehead. @ SUCCESSFUL ONSIDE KICK Fig. Mason Crosby: (37, 40, 31, 48, 36) vS. Minnesota, Enve Elei D COALS S fg, Matt Prater: (26, 22, 41, 51, 54) vS. Detroit,	goal is BLOCKED (97-T.Settle), Center-43-H.Bradley, Holder-7- C.Bojorquez, recovered by GB-81-J.Deguara at WAS 28. VS.	BLOCKED FIELD GOAL	goal is BLOCKED (93-T.Slaton), Center-54-C.Cheeseman,
Upright, Center-43-Bradley, Holder-7-C.Bojorquez. @         MISSED POINT AFTER TOUCHDOWN ATTEMPT         Center-43-R.Lovato, Holder-1-C.Johnston. VS. Philadelphia, 2006/20           Dan Bailey [Tony Brown blocked]: 5-D.Bailey extra point Biocked (28-1Brown), Center-58-A.Cutting, Holder-2- B.Colquit. VS. Minnesota, 09/15/19         POINT AFTER TOUCHDOWN ATTEMPT BLOCKED         Mason Crosby [Ra'Shede Hageman, Center-64- B.Godquit. VS. Minnesota, 09/15/19           Jermaine Whitehead: 2-w Construction (28-54.Outling, Holder-2- B. 25 to 68 49. RECOVERED by GB-35-J.Whitehead. @         SUCCESSFUL ONSIDE KICK         Michael Thomas: 7-K Fairbain kicks onside 14 yards from B3 5 to 68 49. RECOVERED by ISF-28-M.Thomas. @           SUCCESSFUL ONSIDE KICK         SUCCESSFUL ONSIDE KICK         Michael Thomas: 7-K Fairbain kicks onside 14 yards from HST 35 to 68 47. RECOVERED by ISF-28-M.Thomas. @           5 10, Mason Crosby: (37, 40, 31, 48, 36) vs. Minnesota,         Envice LIP D.COALIS         5 10, Matt Prater: (26, 22, 41, 51, 54) vs. Detroit, 12/3/17	Center-43-H.Bradley, RECOVERED by HST-51-D.Cole at GB 32. PENALTY on GB-29-K.Holiman, Illegal Use of Hands, 10 yards,	BLOCKED PUNT	Center-47-K.McDermott, RECOVERED by GB-37-J.Jackson at MIN
is Blocked (28-T Brown), Center-S4A Cuitting, Holder-2- B Colquitt, VS. Minnesota, 09/15/19 Jermaine Whitehead: 2-M. Crosby extra point is Blocked (17-Ri Hageman), Center-61- B. Goode, Holder-8-T.Masthay. VS. Atlanta, 12/08/14 Jermaine Whitehead: 2-M. Crosby kicks onside 14 yards from BG 35 to 68 49, RECOVERED by GB-35-J.Whitehead. @ Detroit, 12/31/17 5 1g, Mason Crosby: (37, 40, 31, 48, 36) vS. Minnesota, EVEL EICH D COALS 5 1g, Mason Crosby: (37, 40, 31, 48, 36) vS. Minnesota, EVEL EICH D COALS 5 1g, Mason Crosby: (37, 40, 31, 48, 36) vS. Minnesota, EVEL EICH D COALS 5 1g, Mason Crosby: (37, 40, 31, 48, 36) vS. Minnesota, EVEL EICH D COALS 5 1g, Mason Crosby: (37, 40, 31, 48, 36) vS. Minnesota, EVEL EICH D COALS 5 1g, Mason Crosby: (37, 40, 31, 48, 36) vS. Minnesota, EVEL EICH D COALS 5 1g, Matt Prater: (26, 22, 41, 51, 54) vS. Detroit,	Upright, Center-43-H.Bradley, Holder-7-C.Bojorquez. @	MISSED POINT AFTER TOUCHDOWN ATTEMPT	Center-45-R.Lovato, Holder-1-C.Johnston, vs. Philadelphia,
GB 35 to GB 49. RECOVERED by GB-35-J.Whitehead. @         SUCCESSFUL ONSIDE KICK         HST 35 to GB 47. RECOVERED by HST-28-M.Thomas. @           Detroit, 12/31/17         Houston, 10/25/20         Houston, 10/25/20           5 fg, Mason Crosby: (37, 40, 31, 48, 36) vs. Minnesota,         EVECUEND COALS         5 fg, Matt Prater: (26, 22, 41, 51, 54) vs. Detroit, 54)	is Blocked (28-T.Brown), Center-58-A.Cutting, Holder-2-	POINT AFTER TOUCHDOWN ATTEMPT BLOCKED	M.Crosby extra point is Blocked (77-R.Hageman), Center-61-
5 fg, Mason Crosby: (37, 40, 31, 48, 36) vs. Minnesota, FIVE FIELD GOALS 5 fg, Matt Prater: (26, 22, 41, 51, 54) vs. Detroit, 10/14/19	GB 35 to GB 49. RECOVERED by GB-35-J.Whitehead. @	SUCCESSFUL ONSIDE KICK	HST 35 to GB 47. RECOVERED by HST-28-M.Thomas. @
	5 fg, Mason Crosby: (37, 40, 31, 48, 36) vs. Minnesota, 09/16/18	FIVE FIELD GOALS	

	THE LAST TIME	
* Never Has Happened *	SIX FIELD GOALS	* Never Has Happened *
54 yards, Mason Crosby: (:03) 2-M.Crosby 51 yard field goal is GOOD, Center-43-H.Bradley, Holder-7-C.Bojorquez. @ San Francisco, 09/26/21	50-59 YARD FIELD GOAL	52 yards, Chris Boswell: (5:46) 9-C.Boswell 52 yard field goal is GOOD, Center-46-C.Kuntz, Holder-6-P.Harvin. VS. Pittsburgh, 10/03/21
4 fg, Mason Crosby: (44, 44, 22, 49) @ Cincinnati, 10/10/21	FOUR FIELD GOALS	4 fg, Rodrigo Blankenship: (37, 32, 43, 39) @ Indianapolis, 11/22/20
60 yards, Ross Verba vs. Kansas City, 08/01/98	60+ YARD FIELD GOAL	63 yards, David Akers: (:02) 2-D.Akers 63 yard field goal is GOOD, Center-86-B.Jennings, Holder-4-A.Lee. vs. San Francisco, 09/09/12
3 fg, Mason Crosby: (54, 38, 51) @ San Francisco, 09/26/21	THREE FIELD GOALS	3 fg, Cairo Santos: (30, 27, 20) @ Chicago, 01/03/21
65 yards, Trevor Davis @ Cleveland, 12/10/17	50-69 YARD PUNT RETURN	62t yards, Devin Hester @ Chicago, 09/27/10
75t yards, Micah Hyde vs. Philadelphia, 11/16/14	70-89 YARD PUNT RETURN	73t yards, Jalen Reagor vs. Philadelphia, 12/06/20
53 yds, Corey Bojorquez @ San Francisco, 09/26/21	60-69 YARD PUNT	62 yds, Andy Lee @ Arizona, 10/28/21
93t yards, Micah Hyde @ Minnesota, 10/27/13	90+ YARD PUNT RETURN	91t yards, Keelan Cole Sr. vs. Jacksonville, 11/15/20
82 yds, Corey Bojorquez @ Chicago, 10/17/21	70+ YARD PUNT	73 yds, Jon Ryan @ Seattle, 09/24/12
64 yards, Jeff Janis vs. Chicago, 11/26/15	50-69 YARD KICKOFF RETURN	68 yards, Trenton Cannon @ San Francisco 09/26/21
10 punts, Jon Ryan vs. New England, 11/19/06	PUNTED 10+ TIMES	10 punts, Chris Kluwe vs. Minnesota, 12/21/06
70 yards, Jeff Janis @ Minnesota, 11/22/15	70-89 YARD KICKOFF RETURN	71 yards, Jamal Agnew @ Detroit, 12/13/20
108t yards, Randall Cobb vs. New Orleans, 09/08/11	90+ YARD KICKOFF RETURN TEAM/MISCELLANEOUS	99t yards, Andre Roberts @ N.Y. Jets, 12/23/18
522 yards, Green Bay 522, Minnesota 382 @ Minnesota, 09/13/20	500 TOTAL YARDS OF OFFENSE	563 yards, Dallas 563, Green Bay 335 @ Dallas 10/06/19
466 yards, Green Bay 466, Cincinnati 367 @ Cincinnati, 10/10/21	400 TOTAL YARDS OF OFFENSE	430 yards, Washington 430, Green Bay 304 vs Washington, 10/24/21
ST: (3.38) (Shotgun) A Rodgers pass short right to D.Adsms for 6 args, TOUCHOOWN ST: (10.45) (No Huddle, Shotgun) A Rodgers pass short right Nuddle, Shotgun JA Rodgers pass short left to E Laby Graduation JA Rodgers Pass Shot left to F Laby Child (Laby Rodger) and Shot left to F Laby Child (Laby Rodger) and Shot left to F Laby Child (Laby Rodger) and Shot Left (Laby Child (Laby Rodger) and Shot Left (Laby Child (Laby Rodger) and Shot (Laby Rodger) and	TOUCHDOWN ON OFFENSE, DEFENSE AND Special teams	ST: (4/20) (Shotgun) J.Freeman pass short right to S.Stroughte for 7 yards, TOUCHOWN ST: (5:2) (Shotgun), Jhreeman pass short right to D.Ward for 5 yards, TOUCHOOWNST: (11:4) (Shotgun) J.Freeman pass short lett to K.Winobur for 7 yards TOUCHOOWN.DEF: (52) (Shotgun) A Rodgers pass deep lef intended for D.Driver INTERPORTED by T.Jackson at G8 35 T.Jackson for 35 yards, TOUCHOOWN.OFF: (12:09) (Pun formation) J.Kapinos punt B.BUCKED by 6 Hayes, Center- B.Goode, RECOVERED by 18-R Barber at G8 31. R.Barber for 3 yards, TOUCHOOWN. @ Tampa Bay, 11/08/05
Jamaal Williams: TWO-POINT CONVERSION ATTEMPT. 30- Williams rushes up the middle. ATTEMPT FAILS. The Replay Michical reviewed the short of the goal line ruling, and the Jpal was REVERSED. TWO-POINT CONVERSION ATTEMPT. 30-J. Williams ushes up the middle. ATTEMPT SUCCEEDS. vs. Minnesota, 11/01/20	MADE TWO-POINT CONVERSION	Joe Burrow: TWO-POINT CONVERSION ATTEMPT. 9-J Burrow pass to 85-T.Higgins is complete. ATTEMPT SUCCEEDS. @ Cincinnati, 10/10/21
Aaron Jones: TWO-POINT CONVERSION ATTEMPT. 33- AJones rushes right guard. ATTEMPT FAILS. VS. Tennessee, 12/27/20	FAILED TWO-POINT CONVERSION	Dwayne Haskins Jr.: TWO-POINT CONVERSION ATTEMPT 7-D.Haskins rushes left tackle. ATTEMPT FAILS. VS. Washington, 12/08/19
Green Bay 53, Philadelphia 20 vs. Philadelphia, 11/16/14	50 POINTS	New Orleans 51, Green Bay 29 @ New Orleans, 11/24/08
Green Bay 40, Tennessee 14 VS. Tennessee, 12/27/20	40 POINTS	Washington 42, Green Bay 24 @ Washington, 11/20/16
Green Bay 25, Cincinnati 22 @ Cincinnati, 10/10/21	OVERTIME WIN	Indianapolis 34, Green Bay 31 @ Indianapolis, 11/22/20
ndianapolis 34, Green Bay 31 @ Indianapolis, 11/22/20	OVERTIME LOSS	Green Bay 25, Cincinnati 22 @ Cincinnati, 10/10/2
Minnesota 29, Green Bay 29 vs. Minnesota, 09/16/18	OVERTIME TIE	Minnesota 29, Green Bay 29 vs. Minnesota, 09/16/18
Green Bay 21, Carolina 0 VS. Carolina, 10/19/14	20 FIRST-QUARTER POINTS	Tennessee 21, Green Bay 0 @ Tennessee, 11/13/16
Green Bay 21, Chicago 6 @ Chicago, 01/03/21	20 SECOND-QUARTER POINTS	Tampa Bay 28, Green Bay 0 @ Tampa Bay, 10/18/20
Green Bay 20, Minnesota 0 @ Minnesota, 10/23/11	20 THIRD-QUARTER POINTS	Arizona 21, Green Bay 8 @ Arizona, 12/27/15
Green Bay 21, Chicago 3 VS. Chicago, 09/09/18	20 FOURTH-QUARTER POINTS	Minnesota 24, Green Bay 14 @ Minnesota, 09/13/20
Green Bay 22, Buffalo 0 vs. Buffalo, 09/30/18	SHUTOUT AT HOME	Detroit 31, Green Bay 0 vs. Detroit, 12/30/1
Green Bay 9, N.Y. Jets 0 @ N.Y. Jets, 10/31/10	SHUTOUT ON THE ROAD	* Never Has Happened *
Green Bay 26, Tampa Bay 20 vs. Tampa Bay, 12/03/17	OVERTIME WIN AT HOME	Miami 23, Green Bay 20 vs. Miami, 10/17/10
Green Bay 25, Cincinnati 22 @ Cincinnati, 10/10/21	OVERTIME WIN ON THE ROAD	Indianapolis 34, Green Bay 31 @ Indianapolis, 11/22/20
12 pen, Green Bay 31, Detroit 24 @ Detroit, 12/13/20	10 PENALTIES	11 pen, Green Bay 34, Dallas 24 @ Dallas, 10/06/19

3 td, Green Bay 24, Arizona 21 (12:59) A.Jones up the middle for 2 yards, TOUCHOUWN, AR.Rodgers pass short right to R.Cobb for 2 yards, TOUCHOUWN, PENALTY on ARZ-J.Phillips, Roughing the Passer, 15 yards, enforced between downs. (15:00) (Shotgun) Aa.Rodgers pass short middle to R.Cobb for 6 yards, TOUCHDOWN. @ Arizona, 10/28/21	THREE TOTAL TOUCHDOWNS	3 td, Green Bay 24, Arizona 21 (6:21) (Shotgun) Direct snap to C.Edmonds. C.Edmonds up the middle for 11 yards, TOUCHDOWN. (6:26) (No Huddle, Shotgun) J.Conner up the middle for 2 yards, TOUCHDOWN. (10:50) (Shotgun) J.Conner up the middle for 9 yards, TOUCHDOWN. @ Arizona, 10/28/21
0 to, Green Bay 24, Arizona 21 @ Arizona, 10/28/21	NO TURNOVERS	0 to, New Orleans 38, Green Bay 3 @ New Orleans, 09/12/21
4 td, Green Bay 31, Detroit 24 (8:10) (Shotgun) A.Rodgers pass short right to D.Adams for 56 yards, TOUCHDOWN. (14:18) (Shotgun) A.Rodgers pass short right to M.Valdes-Scantling for 14 yards, TOUCHDOWN. (6:19) (Shotgun) A.Rodgers scrambles left end for 6 yards, TOUCHDOWN. (12:07) A.Rodgers pass short left to R.Tonyan for 4 yards, TOUCHDOWN. @ Detroit, 12/13/20	FOUR TOTAL TOUCHDOWNS	4 td, Green Bay 30, San Francisco 28 (:02) 5-T.Lance in at 08 (Shofgun) T.Lance left end for 1 yard, TOUCHDOWN. (7:45) (Shofgun) J.Garoppolo pass short right to B.Aiyuk for 8 yards, TOUCHDOWN. (7:51) 10-J.Garoppolo at 0B. T.Sermon left guard for J.yard, TOUCHDOWN. (:43) (Shofgun) J.Garoppolo pass short middle to K.Juszczyk for 12 yards, TOUCHDOWN. Caught at GB 7. 7-YAC @ San Francisco, 09/26/21
41:16 TOP, Green Bay 43, Minnesota 34 @ Minnesota, 09/13/20	OVER 40:00 TIME OF POSSESSION (NON-OT)	40:26 TOP, Detroit 40, Green Bay 10 @ Detroit, 11/28/13
@ Detroit, 12/13/20	NO SACKS/NO INTERCEPTIONS ALLOWED	@ New Orleans, 09/12/21
(7, 7, 14, 7 Points), Green Bay 35, Detroit 17 vs. Detroit, 09/20/21	SCORE TOUCHDOWN IN EACH QUARTER	(10, 13, 7, 7 Points), San Francisco 37, Green Bay 8 @ San Francisco, 11/24/19
31 (first half), Green Bay 34, Detroit 27 vs. Detroit, 09/25/16	<b>30 ONE-HALF POINTS</b>	35 (first half), Tennessee 47, Green Bay 25 @ Tennessee, 11/13/16
Green Bay 40, Tennessee 14 vs. Tennessee, 12/27/20	WON GAME BY 20+ POINTS	New Orleans 38. Green Bay 3 @ New Orleans. 09/12/21

Green Bay 40, Tennessee 14 vs. Tennessee, 12/27/20

WON GAME BY 20+ POINTS

New Orleans 38, Green Bay 3 @ New Orleans, 09/12/21

## TRANSACTIONS BY DATE

	POS	PLAYER	TRANSACTION
11/2	LB	Aaron Adeoye	Released from practice squad
11/2	DL	Abdullah Anderson	Signed to practice squad
11/2	QB	Kurt Benkert	Placed on the practice squad
			reserve/COVID-19 list
11/2	LS	Hunter Bradley	Released
11/2 11/2	LB	Jaylon Smith Steven Wirtel	Released Signed to active roster from practice
11/2	LO	Steven winter	squad
11/1	RB	Kylin Hill	Placed on injured reserve
11/1	WR	Allen Lazard	Activated from reserve/COVID-19 list
11/1	TE	Robert Tonyan	Placed on injured reserve
10/28	TE	Dominique Dafney	Activated off injured reserve
10/28		Malik Taylor	Activated from reserve/COVID-19 list
10/26	WR	Allen Lazard	Placed on reserve/COVID-19 list
10/25		Davante Adams	Placed on reserve/COVID-19 list
10/23	G	Ben Braden	Elevated from the practice squad to the active roster for gameday as a COVID-19 replacement
10/23	C/G	Josh Myers	Placed on injured reserve
10/21		Whitney Mercilus	Signed
10/19		Aaron Adeoye	Signed to practice squad
10/19		Quinton Dunbar	Released from practice squad
10/16		Juwann Winfree	Elevated from the practice squad to the active roster for gameday as a
10/15	14/2	Mallin Taulan	COVID-19 replacement
10/15		Malik Taylor	Placed on reserve/COVID-19 list
10/13 10/13		Quinton Dunbar	Signed to practice squad
10/13	CB	Equanimeous St. Brown Jaire Alexander	Signed to active roster from practice squad Placed on injured reserve
10/9	G	Ben Braden	Elevated from the practice squad to the
			active roster for gameday
10/9	DL	Tyler Lancaster	Activated from reserve/COVID-19 list
10/9	WR	Equanimeous St. Brown	Elevated from the practice squad to the
10/7	LB	Chauncey Rivere	active roster for gameday Placed on injured reserve
10/7	LB	Chauncey Rivers Jaylon Smith	Placed on injured reserve Signed
10/7	CB	Rasul Douglas	Signed off of Arizona Cardinals
10/0	00	nasui Dougias	Practice Sqaud
10/2	WR	Equanimeous St. Brown	Elevated from the practice squad to the active roster for gameday as a
10/2	WR	Marquez Valdes-Scantling	COVID-19 replacement
9/28	TE	Tyler Davis	Signed off of Indinapolis Colts Practice Squad
9/28	DL	Tyler Lancaster	Placed on reserve/COVID-19 list
9/25	TE	Dominique Dafney	Placed on injured reserve
9/21	DL	Abdullah Anderson	Released from practice squad
			Released from practice squad
	G/T	Jacob Capra	
9/21	G/T S	Jacob Capra Shawn Davis	
9/21 9/21			Signed to practice squad
9/21 9/21 9/21	S	Shawn Davis	
9/21 9/21 9/21 9/21	S DL	Shawn Davis RJ McIntosh	Signed to practice squad Signed to practice squad Released Elevated from the practice squad to the
9/21 9/21 9/21 9/21 9/20 9/20	S DL TE	Shawn Davis RJ McIntosh Jace Sternberger	Signed to practice squad Signed to practice squad Released Elevated from the practice squad to the active roster for gameday
9/21 9/21 9/21 9/21 9/20 9/20	S DL TE WR	Shawn Davis RJ McIntosh Jace Sternberger Equanimeous St. Brown	Signed to practice squad Signed to practice squad Released Elevated from the practice squad to the
9/21 9/21 9/21 9/21 9/20 9/17 9/4	S DL TE WR LB P	Shawn Davis RJ McIntosh Jace Sternberger Equanimeous St. Brown La'Darius Hamilton Corey Bojorquez	Signed to practice squad Signed to practice squad Released active roster for gameday Signed off of Tampa Bay Buccaneers Practice Squad Acquired from Los Angeles Rams in exchange for 2023 sixth-round draft pick
9/21 9/21 9/21 9/21 9/20 9/17 9/4 9/2	S DL TE WR LB P DL	Shawn Davis RJ McIntosh Jace Sternberger Equanimeous St. Brown La'Darius Hamilton Corey Bojorquez Willington Previlon	Signed to practice squad Signed to practice squad Released Elevated from the practice squad to the active roster for gameday Signed off of Tampa Bay Buccaneers Practice Sqaud Acquired from Los Angeles Rams in exchange for 2023 sixth-round draft pick Released from practice squad
9/21 9/21 9/21 9/20 9/20 9/17 9/4 9/2 9/2	S DL TE WR LB P DL LS	Shawn Davis RJ McIntosh Jace Sternberger Equanimeous St. Brown La'Darius Hamilton Corey Bojorquez Willington Previlon Steven Wirtel	Signed to practice squad Signed to practice squad Released active roster for gameday Signed off of Tampa Bay Buccaneers Practice Squad Acquired from Los Angeles Rams in exchange for 2023 sixth-round dratt pick Released from practice squad Signed to practice squad
9/21 9/21 9/21 9/20 9/20 9/17 9/4 9/2 9/2 9/2 9/1	S DL TE WR LB P DL LS DT	Shawn Davis RJ McIntosh Jace Sternberger Equanimeous St. Brown La'Darius Hamilton Corey Bojorquez Willington Previlon Steven Wirtel Abdullah Anderson	Signed to practice squad Signed to practice squad Released active roster for gameday Signed off of Tampa Bay Buccaneers Practice Sqaud Acquired from Los Angeles Rams in exchange for 2023 sixth-round dratt pick Released from practice squad Signed to practice squad Signed to practice squad
9/21 9/21 9/21 9/20 9/20 9/17 9/4 9/2 9/2 9/1 9/1	S DL TE WR LB P DL LS DT QB	Shawn Davis RJ McIntosh Jace Sternberger Equanimeous St. Brown La' Darius Hamilton Corey Bojorquez Willington Previlon Steven Wirtel Abdullah Anderson Kurt Benkert	Signed to practice squad Signed to practice squad Released active roster for gameday Practice Squad to the active roster for gameday Practice Squad Acquired from Los Angeles Rams in exchange for 2023 sixth-round dratt pick Released from practice squad Signed to practice squad Signed to practice squad
9/21 9/21 9/21 9/21 9/20 9/17 9/4 9/2 9/2 9/1 9/1 9/1 9/1	S DL TE WR LB P DL LS DT QB WR	Shawn Davis RJ McIntosh Jace Sternberger Equanimeous St. Brown La'Darius Hamilton Corey Bojorquez Willington Previlon Steven Wirtel Abdullah Anderson Kurt Benkert Chris Blair	Signed to practice squad Signed to practice squad Released Elevated from the practice squad to the active roster for gameday Signed off of Tampa Bay Buccaneers Practice Squad Acquired from Los Angeles Rams in exchange for 2023 sixth-round draft pick Released from practice squad Signed to practice squad Signed to practice squad Signed to practice squad Signed to practice squad
9/21 9/21 9/21 9/21 9/20 9/17 9/4 9/2 9/1 9/1 9/1 9/1 9/1	S DL TE WR LB P DL LS DT QB WR G	Shawn Davis RJ McIntosh Jace Sternberger Equanimeous St. Brown La'Darius Hamilton Corey Bojorquez Willington Previlon Steven Wirtel Abdullah Anderson Kurt Benkert Chris Blair Ben Braden	Signed to practice squad Signed to practice squad Released Elevated from the practice squad to the active roster for gameday Signed off of Tampa Bay Buccaneers Practice Sqaud Acquired from Los Angeles Rams in exchange for 2023 sixth-round dratt pick Released from practice squad Signed to practice squad
9/21 9/21 9/21 9/20 9/17 9/4 9/2 9/2 9/2 9/1 9/1 9/1 9/1 9/1 9/1	S DL TE WR LB P DL LS DT QB WR G G/T	Shawn Davis RJ McIntosh Jace Sternberger Equanimeous St. Brown La'Darius Hamilton Corey Bojorquez Willington Previlon Steven Wirtel Abdullah Anderson Kurt Benkent Chris Blair Ben Braden Jacob Capra	Signed to practice squad Signed to practice squad Released active roster for gameday Fractice Squad bay Buccaneers Practice Squad Acquired from Los Angeles Rams in exchange for 2023 sixth-round drat pick Released from practice squad Signed to practice squad
0/21 0/21 0/21 0/21 0/21 0/20 0/17 0/17 0/2 0/2 0/2 0/2 0/1 0/1 0/1 0/1	S DL TE WR LB P DL LS DT QB WR G G/T CB	Shawn Davis RJ McIntosh Jace Sternberger Equanimeous St. Brown La'Darius Hamilton Corey Bojorquez Willington Previlon Steven Wirtel Abdullah Anderson Kurt Benkert Chris Blair Ben Braden Jacob Capra Kabion Ento	Signed to practice squad Signed to practice squad Released Elevated from the practice squad to the active roster for gameday Practice Squad Acquired from Los Angeles Rams in exchange for 2023 sixth-round draft pick Released from practice squad Signed to practice squad
9/21 9/21 9/21 9/20 9/20 9/17 9/4 9/2 9/1 9/1 9/1 9/1 9/1 9/1 9/1	S DL TE WR LB P DL LS DT QB WR G G/T CB S	Shawn Davis RJ McIntosh Jace Sternberger Equanimeous St. Brown La' Darius Hamilton Corey Bojorquez Willington Previlon Steven Wirtel Abdullah Anderson Kurt Benkert Chris Blair Ben Braden Jacob Capra Kabion Ento Innis Gaines	Signed to practice squad Signed to practice squad Released active roster for gameday Fractice Squad to the active roster for gameday Practice Squad Acquired from Los Angeles Rams in exchange for 2023 sixth-round drat pick Released from practice squad Signed to practice squad
9/21 9/21 9/21 9/22 9/20 9/17 9/4 9/2 9/1 9/1 9/1 9/1 9/1 9/1 9/1 9/1 9/1	S DL TE WR LB P DL LS DT QB WR G G/T CB S LB	Shawn Davis RJ McIntosh Jace Sternberger Equanimeous St. Brown La'Darius Hamilton Corey Bojorquez Willington Previlon Steven Wirtel Abdullah Anderson Kurt Benkert Chris Blair Ben Braden Jacob Capra Kabion Ento Innis Gaines Tipa Galeai	Signed to practice squad Signed to practice squad Released Elevated from the practice squad to th active roster for gameday Signed off of Tampa Bay Buccaneers Practice Squad Acquired from Los Angeles Rams in exchange for 2023 sixth-round dratt pick Released from practice squad Signed to practice squad
9/21 9/21 9/21 9/20 9/17 9/20 9/17 9/2 9/1 9/1 9/1 9/1 9/1 9/1 9/1 9/1 9/1 9/1	S DL TE WR LB P DL LS DT QB WR G G/T CB S	Shawn Davis RJ McIntosh Jace Sternberger Equanimeous St. Brown La' Darius Hamilton Corey Bojorquez Willington Previlon Steven Wirtel Abdullah Anderson Kurt Benkert Chris Blair Ben Braden Jacob Capra Kabion Ento Innis Gaines	Signed to practice squad Signed to practice squad Released Elevated from the practice squad to the active roster for gameday Signed off of Tampa Bay Buccaneers Practice Squad Acquired from Los Angeles Rams in exchange for 2023 sixth-round draft pick Released from practice squad Signed to practice squad
9/21 9/21 9/21 9/20 9/17 9/20 9/17 9/4 9/1 9/1 9/1 9/1 9/1 9/1 9/1 9/1 9/1 9/1	S DL TE WR LB P DL LS DT QB WR G G/T CB S LB TE	Shawn Davis RJ McIntosh Jace Sternberger Equanimeous St. Brown La'Darius Hamilton Corey Bojorquez Willington Previlon Steven Wirtel Abdullah Anderson Kurt Benkert Chris Blair Ben Braden Jacob Capra Kabion Ento Innis Gaines Tipa Galeai Bronson Kaufusi	Signed to practice squad Signed to practice squad Released Elevated from the practice squad to th active roster for gameday Signed off of Tampa Bay Buccaneers Practice Squad Acquired from Los Angeles Rams in exchange for 2023 sixth-round dart pick Released from practice squad Signed to practice squad
9/21 9/21 9/21 9/20 9/17 9/20 9/17 9/1 9/1 9/1 9/1 9/1 9/1 9/1 9/1 9/1 9/1	S DL TE WR LB P DL LS DT QB WR G G/T CB S LB TE K	Shawn Davis RJ McIntosh Jace Sternberger Equanimeous St. Brown La'Darius Hamilton Corey Bojorquez Willington Previlon Steven Wirtel Abdullah Anderson Kurt Benkent Chris Blair Ben Braden Jacob Capra Kabion Ento Innis Gaines Tipa Galeai Bronson Kaufusi JJ Molson	Signed to practice squad Signed to practice squad Released Elevated from the practice squad to the active roster for gameday Signed off of Tampa Bay Buccaneers Practice Squad Acquired from Los Angeles Rams in exchange for 2023 sixth-round draft pick Released from practice squad Signed to practice squad
9/21 9/21 9/21 9/20 9/17 9/20 9/17 9/1 9/1 9/1 9/1 9/1 9/1 9/1 9/1 9/1 9/1	S DL TE WR LB P DL LS DT QB WR G G/T CB S LB TE K DL	Shawn Davis RJ McIntosh Jace Sternberger Equanimeous St. Brown La'Darius Hamilton Corey Bojorquez Willington Previlon Steven Wirtel Abdullah Anderson Kurt Benkert Chris Blair Ben Braden Jacob Carpa Kabion Ento Innis Gaines Tinga Galeai Bronson Kaufusi JJ Molson	Signed to practice squad Signed to practice squad Released Elevated from the practice squad to th active roster for gameday Signed off of Tampa Bay Buccaneers Practice Squad Acquired from Los Angeles Rams in exchange for 2023 sixth-round dratt pick Released from practice squad Signed to practice squad
9/21 9/21 9/21 9/21 9/20 9/17 9/4 9/1 9/1 9/1 9/1 9/1 9/1 9/1 9/1 9/1 9/1	S DL TE WR LB P DL LS DT CB CB S LB TE K DL WR	Shawn Davis RJ McIntosh Jace Sternberger Equanimeous St. Brown La' Darius Hamilton Corey Bojorquez Willington Previlon Steven Wirtel Abdullah Anderson Kurt Benkert Chris Blair Ben Braden Jacob Capra Kabion Ento Innis Gaines Tipa Galeai Bronson Kaufusi JJ Molson Willington Previlon Equanimeous St. Brown	Signed to practice squad Signed to practice squad Released active roster for gameday Signed off of Tampa Bay Buccaneers Practice Squad Acquired from Los Angeles Rams in exchange for 2023 sixth-round drat pick Released from practice squad Signed to practice squad
9/21 9/21 9/21 9/21 9/21 9/21 9/21 9/2 9/1 9/1 9/1 9/1 9/1 9/1 9/1 9/1 9/1 9/1	S DL TE WR LB P DL LS DT QB WR G G T CB S LB TE K DL WR RB T/G LB	Shawn Davis RJ McIntosh Jace Sternberger Equanimeous St. Brown La'Darius Hamilton Corey Bojorquez Willington Previlon Steven Wirtel Abdullah Anderson Kurt Benkent Chris Blair Ben Braden Jacob Capra Kabion Ento Innis Gaines Tipa Galeai Bronson Kaufusi JJ Molson Willington Previlon Equanimeous St. Brown Patrick Taylor Cole Van Lanen Ray Wilborn	Signed to practice squad Signed to practice squad Released Elevated from the practice squad to th active roster for gameday Signed off of Tampa Bay Buccaneers Practice Squad Acquired from Los Angeles Rams in exchange for 2023 sixth-round draft pick Released from practice squad Signed to practice squad
9/21 9/21 9/21 9/21 9/20 9/21 9/20 9/2 9/2 9/1 9/1 9/1 9/1 9/1 9/1 9/1 9/1 9/1 9/1	S DL TE WR LB P DL LS DT QB WR G G/T CB S LB TE K DL K UR RB T/G LB WR	Shawn Davis RJ McIntosh Jace Sternberger Equanimeous St. Brown La'Darius Hamilton Corey Bojorquez Willington Previlon Steven Wirtel Abdullah Anderson Kurt Benkert Chris Blair Ben Braden Jacob Capra Kabion Ento Innis Gaines Tipa Galeai Bronson Kaufusi JJ Molson Willington Previlon Equanimeous St. Brown Patrick Taylor Cole Van Lanen Ray Wilborn Juwann Winfree	Signed to practice squad Signed to practice squad Released Elevated from the practice squad to the active roster for gameday Signed off of Tampa Bay Buccaneers Practice Squad Acquired from Los Angeles Rams in exchange for 2023 sixth-round dratt pick Released from practice squad Signed to practice squad
9/21 9/21 9/21 9/21 9/20 9/17 9/2 9/1 9/1 9/1 9/1 9/1 9/1 9/1 9/1 9/1 9/1	S DL TE WR LB P DL LS DT QB WR G G T CB S LB TE K DL WR RB T/G LB	Shawn Davis RJ McIntosh Jace Sternberger Equanimeous St. Brown La'Darius Hamilton Corey Bojorquez Willington Previlon Steven Wirtel Abdullah Anderson Kurt Benkent Chris Blair Ben Braden Jacob Capra Kabion Ento Innis Gaines Tipa Galeai Bronson Kaufusi JJ Molson Willington Previlon Equanimeous St. Brown Patrick Taylor Cole Van Lanen Ray Wilborn	Signed to practice squad Signed to practice squad Released Elevated from the practice squad to th active roster for gameday Signed off of Tampa Bay Buccaneers Practice Squad Acquired from Los Angeles Rams in exchange for 2023 sixth-round dratt pick Released from practice squad Signed to pract
9/21 9/21 9/21 9/20 9/17 9/20 9/17 9/2 9/1 9/1 9/1 9/1 9/1 9/1 9/1 9/1 9/1 9/1	S DL TE WR LB P DL LS DT QB WR G G G CB S LB LB LB UL WR RB T/G LB WR DT T WR	Shawn Davis RJ McIntosh Jace Sternberger Equanimeous St. Brown La'Darius Hamilton Corey Bojorquez Willington Previlon Steven Wirtel Abdullah Anderson Kurt Benkent Chris Blair Ben Braden Jacob Capra Kabion Ento Innis Gaines Tipa Galeai Bronson Kaufusi JJ Molson Patrick Taylor Cole Van Lanen Ray Wilborn Juwan Winfree Abdullah Anderson David Bakthari Reggie Begelton	Signed to practice squad Signed to practice squad Released Elevated from the practice squad to th active roster for gameday Signed off of Tampa Bay Buccaneers Practice Squad Acquired from Los Angeles Rams in exchange for 2023 sixth-round dark Released from practice squad Signed to practice squ
9/21 9/21 9/21 9/21 9/20 9/17 9/2 9/1 9/1 9/1 9/1 9/1 9/1 9/1 9/1 9/1 9/1	S DL TE WR LB P DL LS DT QB WR G G/T CB S LB TE K UB T/G LB WR RB T/G LB WR T/G LB WR T/G LB WR T/G LB WR CB T/G LB U CB	Shawn Davis RJ McIntosh Jace Sternberger Equanimeous St. Brown La'Darius Hamilton Corey Bojorquez Willington Previlon Steven Wirtel Abdullah Anderson Kurt Benkert Chris Blair Ben Braden Jacob Capra Kabion Ento Innis Galnes Tipa Galeai Bronson Kaufusi JJ Molson Willington Previlon Equanimeous St. Brown Patrick Taylor Cole Van Lanen Ray Wilborn Juwann Winfree Abdullah Anderson David Bakhtiari Reggie Begelton Kurt Benkert	Signed to practice squad Signed to practice squad Released Elevated from the practice squad to th active roster for gameday Signed off of Tampa Bay Buccaneers Practice Squad Acquired from Los Angeles Rams in exchange for 2023 sixth-round drain Signed to practice squad Signed to practice squad
9/21 9/21 9/21 9/21 9/20 9/17 9/4 9/2 9/4 9/1 9/1 9/1 9/1 9/1 9/1 9/1 9/1 9/1 9/1	S DL TE WR LB P DL LS DT CB S LB TE K DL CB S LB TE K UR RB T/G LB T/G LB T/G CB G/T CB S S C CB S C CB C C CB C C CB C C CB C C CB C C CB C C CB C C CB C C CB C C CB C C CB C C C C CB C	Shawn Davis RJ McIntosh Jace Sternberger Equanimeous St. Brown La'Darius Hamilton Corey Bojorquez Willington Previlon Steven Wirtel Abdullah Anderson Kurt Benkert Chris Blair Ben Braden Jacob Capra Kabion Ento Innis Gaines Tipa Galeai Bronson Kaufusi JJ Molson Willington Previlon Equanimeous St. Brown Patrick Taylor Cole Van Lanen Ray Wilborn Juwan Winfree Abdullah Anderson David Bakhtiari Reggie Begelton Kurt Benkert Ben Braden	Signed to practice squad Signed to practice squad Released Elevated from the practice squad to th active roster for gameday Signed off of Tampa Bay Buccaneers Practice Squad Acquired from Los Angeles Rams in exchange for 2023 sixth-round drat pick Released from practice squad Signed to space squad Signed to
9/21 9/21 9/21 9/21 9/20 9/17 9/4 9/4 9/1 9/1 9/1 9/1 9/1 9/1 9/1 9/1 9/1 9/1	S DL TE WR DL LS DT QB VR G G/T CB S LB LB T/G LB T/G LB WR RB T/G LB WR RB T/G CB G/T C G G/T C G G/T	Shawn Davis RJ McIntosh Jace Sternberger Equanimeous St. Brown La'Darius Hamilton Corey Bojorquez Willington Previlon Steven Wirtel Abdullah Anderson Kurt Benkert Chris Blair Ben Braden Jacob Capra Kabion Ento Innis Gaines Tipa Galeai Bronson Kaufusi JJ Molson Willington Previlon Equanimeous St. Brown Patrick Taylor Cole Van Lanen Ray Wilborn Juwann Winfree Abdullah Anderson David Bakhtiari Reggie Begelton Kurt Benkert Ben Braden Jacob Capra	Signed to practice squad Signed to practice squad Released Reversed from the practice squad to th active roster for gameday Signed off of Tampa Bay Buccaneers Practice Squad Acquired from Los Angeles Rams in exchange for 2023 sixth-round drat pick Released from practice squad Signed to practice
9/21 9/21 9/21 9/21 9/20 9/17 9/2 9/2 9/1 9/1 9/1 9/1 9/1 9/1 9/1 9/1 9/1 9/1	S DL TE WR DL LB DT DL LS DT GB CB S LB TE K DL WR RB T/G DL UL WR RB T/G DL WR RG G G/T G/T	Shawn Davis Shawn Davis RJ McIntosh Jace Sternberger Equanimeous St. Brown La'Darius Hamilton Corey Bojorquez Willington Previlon Steven Wirtel Abdullah Anderson Kurt Benkert Chris Blair Ben Braden Jacob Capra Kabion Ento Innis Gaines Tipa Galeai Bronson Kaufusi JJ Molson Willington Previlon Equanimeous St. Brown Patrick Taylor Cole Van Lanen Ray Wilborn Juwann Winfree Abdullah Anderson David Bakhtlari Reggie Begelton Kurt Benkert Ben Braden Jacob Capra Cole Capra Cole Van Lanen Ray Wilborn David Bakhtlari Reggie Begelton Kurt Benkert Ben Braden Jacob Capra Cole Cap	Signed to practice squad Signed to practice squad Released Elevated from the practice squad to th active roster for gameday Signed off of Tampa Bay Buccaneers Practice Squad Acquired from Los Angeles Rams in exchange for 2023 sixth-round drat pick Released from practice squad Signed to practice squad Released Released Released Released Released Released
9/21 9/21 9/21 9/21 9/21 9/20 9/17 9/4 9/1 9/1 9/1 9/1 9/1 9/1 9/1 9/1 9/1 9/1	S DL TE WR UR LB DL LS DT QB WR G G/T CB S S LB LB LB LB K DL CB S S CB S CB C T/G CB T/G CB T CB C CB C CB C CB C CB C CB C CB	Shawn Davis RJ McIntosh Jace Sternberger Equanimeous St. Brown La'Darius Hamilton Corey Bojorquez Willington Previlon Steven Wirtel Abdullah Anderson Kurt Benkent Chris Blair Ben Braden Jacob Capra Kabion Ento Innis Gaines Tipa Galeai Bronson Kaufusi JJ Molson Patrick Taylor Cole Van Lanen Ray Wilborn Juwan Winfree Abdullah Anderson David Bakhtiari Reggie Begelton Kurt Benkert Ben Braden Jacob Capra Coy Cronk Stephen Denmark	Signed to practice squad Signed to practice squad Released
9/21 9/21 9/21 9/21 9/21 9/20 9/17 9/2 9/1 9/1 9/1 9/1 9/1 9/1 9/1 9/1 9/1 9/1	S DL TE WR LB P DL LS DT OB WR G G/T CB S LB DT OL WR CB S LB DT UL WR DT T WR OB G/T CB CB CB CB	Shawn Davis RJ McIntosh Jace Sternberger Equanimeous St. Brown La'Darius Hamilton Corey Bojorquez Willington Previlon Steven Wirtel Abdullah Anderson Kurt Benkert Orhis Blair Ben Braden Jacob Capra Kabion Ento Innis Gaines Tipa Galeai Bronson Kaufusi JJ Molson Willington Previlon Equanimeous St. Brown Patrick Taylor Cole Van Lanen Ray Wilborn Jawan Winfree Abdullah Anderson David Bakhtiari Reggie Begelton Kurt Benkert Ben Braden Jacob Capra	Signed to practice squad Signed to practice squad Released Release Release Release Release Re
9/21 9/21 9/21 9/21 9/21 9/20	S DL TE WR UR LB DL LS DT QB WR G G/T CB S S LB LB LB LB K DL CB S S CB S CB C T/G CB T/G CB T CB C CB C CB C CB C CB C CB C CB	Shawn Davis RJ McIntosh Jace Sternberger Equanimeous St. Brown La'Darius Hamilton Corey Bojorquez Willington Previlon Steven Wirtel Abdullah Anderson Kurt Benkent Chris Blair Ben Braden Jacob Capra Kabion Ento Innis Gaines Tipa Galeai Bronson Kaufusi JJ Molson Patrick Taylor Cole Van Lanen Ray Wilborn Juwan Winfree Abdullah Anderson David Bakhtiari Reggie Begelton Kurt Benkert Ben Braden Jacob Capra Coy Cronk Stephen Denmark	Signed to practice squad Signed to practice squad Released
9/21 9/21 9/21 9/21 9/21 9/20 9/17 9/2 9/1 9/1 9/1 9/1 9/1 9/1 9/1 9/1 9/1 9/1	S DL TE WR UR LB DL LS DT QB WR G G(T CB G(T G(T G(T G(T G(T G(T G(T G(T CB CB CB	Shawn Davis RJ McIntosh Jace Sternberger Equanimeous St. Brown La'Darius Hamilton Corey Bojorquez Willington Previlon Steven Wirtel Abdullah Anderson Kurt Benkent Chris Blair Ben Braden Jacob Capra Kabion Ento Innis Gaines Tipa Galeai Bronson Kaufusi JJ Molson Willington Previlon Equanimeous St. Brown Patrick Taylor Cole Van Lanen Ray Wilborn Juwann Winfree Abdullah Anderson David Bakhtiari Reggie Begelton Kurt Benkert Ben Braden Jacob Capra Coy Cronk Stephen Denmark Kabion Ento Roysetta Ravis	Signed to practice squad Signed to practice squad Released Elevated from the practice squad to the active roster for gameday Signed off of Tampa Bay Buccaneers Practice Squad Acquired from Los Angeles Rams in exchange for 2023 sixth-round draft pick Released from practice squad Signed to practice squad Released Released Released Released Released Released Released Released Released Released Released Released Released

8/31	LB	De'Jon Harris	Released
8/31	WR	Damon Hazelton	Released
8/31 8/31	TE DL	Bronson Kaufusi Carlo Kemp	Released
8/31	K	JJ Molson	Released
8/31	DL	Willington Previlon	Released
8/31	LB	Delontae Scott	Released
8/31	Р	JK Scott	Released
8/31	WR	Equanimeous St. Brown	Released
8/31 8/31	TE RB	Jace Sternberger Patrick Taylor	Placed on reserve/suspended Released
8/31	S	Christian Uphoff	Released
8/31	T/G	Cole Van Lanen	Released
8/31	LB	Ray Wilborn	Released
8/31	RB	Dexter Williams	Released
8/31	WR	Juwann Winfree	Released
8/27 8/27	QB CB	Jake Dolegala	Released
8/25	DL	Rojesterman Farris Abdullah Anderson	Signed Signed
8/25	WR	Chris Blair	Released
8/25	CB	Stephen Denmark	Signed
8/25	WR	Devin Funchess	Placed on injured reserve
8/24	DL	Josh Avery	Released
8/24	CB	Ka'dar Hollman	Traded to Houston Texans in exchange for a 2022 seventh-round pick
8/24 8/24	LB S	Kamal Martin Will Redmond	Released Placed on injured reserve
8/23	TE	Daniel Crawford	Placed on injured reserve Released
8/20	WR	Damon Hazelton	Signed
8/20	CB	Dominique Martin	Released
8/18	QB	Jake Dolegala	Signed
8/18	CB	Josh Jackson	Traded to New York Giants in exchange for CB Isaac Yiadom
8/18	CB	Stanford Samuels	Released
8/18	CB	Isaac Yiadom	Acquired from New York Giants in
			exchange for CB Josh Jackson
8/17	G/T	Zack Johnson	Released
8/17	TE	Isaac Nauta	Placed on injured reserve
8/17 8/16	WR G/T	DeAndre Thompkins Jon Dietzen	Placed on injured reserve Released
8/16	P	Ryan Winslow	Released
8/12	CB	Dominique Martin	Signed
8/12	LB	Randy Ramsey	Placed on injured reserve
8/6	LB	Chauncey Rivers	Claimed off waivers from BAL
8/5	LS	Joe Fortunato	Released
8/4	DL	Josh Avery Bay Wilborn	Signed
8/4 8/3	LB TE	Ray Wilborn Daniel Crawford	Activated from reserve/COVID-19 list Signed
8/3	WR	Bailey Gaither	Placed on reserve/retired list
7/31	G	Simon Stepaniak	Placed on reserve/retired list
7/29	Т	Dennis Kelly	Signed
7/28	WR	Randall Cobb	Acquired via Trade from Houston Texans
7/27	QB	Blake Bortles	Released
7/27	QB	Jake Dolegala	Released
7/24	LB	Ray Wilborn	Placed on reserve/COVID-19 list
7/23	WR	Amari Rodgers	Signed
6/10 6/10	QB DL	Jake Dolegala Anthony Rush	Signed Released
6/9	LB	De'Vondre Campbell	Signed
6/9	RB	Mike Weber	Released
6/2	CB	Eric Stokes	Signed
5/26	WR	DeAndre Thompkins	Signed
5/24	CB	KeiVarae Russell	Released
5/17	QB	Kurt Benkert	Signed
5/14 5/14	RB CB	Kylin Hill Shemar Jean-Charles	Signed
5/14	LB	Isaiah McDuffie	Signed Signed
5/14	C/G	Josh Myers	Signed
5/14	T/G	Royce Newman	Signed
		T.J. Slaton	Signed
5/14	DL		
5/14	T/G	Cole Van Lanen	Signed
5/14 5/13	T/G QB	Cole Van Lanen Blake Bortles	Signed
5/14 5/13 5/3	T/G QB G/T	Cole Van Lanen Blake Bortles Jacob Capra	Signed Agreed to terms
5/14 5/13 5/3 5/3	T/G QB G/T G/T	Cole Van Lanen Blake Bortles Jacob Capra Coy Cronk	Signed Agreed to terms Agreed to terms
5/14 5/13 5/3 5/3 5/3	T/G QB G/T	Cole Van Lanen Blake Bortles Jacob Capra Coy Cronk Jon Dietzen	Signed Agreed to terms Agreed to terms Agreed to terms
5/14 5/13 5/3 5/3	T/G QB G/T G/T G/T	Cole Van Lanen Blake Bortles Jacob Capra Coy Cronk	Signed Agreed to terms Agreed to terms
5/14 5/13 5/3 5/3 5/3 5/3 5/3 5/3 5/3	T/G QB G/T G/T WR DL DL	Cole Van Lanen Blake Bortles Jacob Capra Coy Cronk Jon Dietzen Bailey Gaither	Signed Agreed to terms Agreed to terms Agreed to terms Agreed to terms
5/14 5/3 5/3 5/3 5/3 5/3 5/3 5/3 5/3 5/3	T/G QB G/T G/T G/T WR DL DL S	Cole Van Lanen Blake Bortles Jacob Capra Coy Cronk Jon Dietzen Bailey Gaither Jack Heflin Carlo Kemp Christian Uphoff	Signed Agreed to terms
5/14 5/3 5/3 5/3 5/3 5/3 5/3 5/3 5/3 5/3 4/2	T/G QB G/T G/T G/T WR DL DL S S	Cole Van Lanen Blake Bortles Jacob Capra Coy Cronk Jon Dietzen Bailey Gaither Jack Heflin Carlo Kemp Christian Uphoff Will Redmond	Signed           Agreed to terms           Reset to terms           Reset to terms           Reset to terms
5/14 5/3 5/3 5/3 5/3 5/3 5/3 5/3 5/3 5/3 5/3	T/G QB G/T G/T WR DL DL S S S DL	Cole Van Lanen Blake Bortles Jacob Capra Coy Cronk Jon Dietzen Bailey Gaither Jack Heflin Carlo Kemp Christian Uphoff Will Redmond Tyler Lancaster	Signed           Agreed to terms           Re-signed           Re-signed
5/14 5/13 5/3 5/3 5/3 5/3 5/3 5/3 5/3 5/3 5/3 4/2 3/30 3/30	T/G QB G/T G/T WR DL DL S S S DL TE	Cole Van Lanen Blake Bortles Jacob Capra Coy Cronk Jon Dietzen Bailey Gaither Jack Heffin Carlo Kemp Christian Uphoff Will Redmond Tyler Lancaster Marcedes Lewis	Signed           Agreed to terms           Resigned           Re-signed           Re-signed
5/14 5/13 5/3 5/3 5/3 5/3 5/3 5/3 5/3 5/3 5/3 5/	T/G QB G/T G/T WR DL DL S S DL TE RB	Cole Van Lanen Blake Bortles Jacob Capra Coy Cronk Jon Dietzen Bailey Gaither Jack Hellin Carlo Kemp Christian Uphoff Will Redmond Tyler Lancaster Marcedes Lewis Aaron Jones	Signed           Agreed to terms           Resigned           Re-signed           Re-signed           Resigned
5/14 5/13 5/3 5/3 5/3 5/3 5/3 5/3 5/3 5/3 5/3 4/2 3/30 3/30	T/G QB G/T G/T WR DL DL S S S DL TE	Cole Van Lanen Blake Bortles Jacob Capra Coy Cronk Jon Dietzen Bailey Galther Jack Heffin Carlo Kemp Christian Uphoff Will Redmond Tyler Lancaster Marcedes Lewis Aaron Jones Kevin King	Signed           Agreed to terms           Resigned           Re-signed           Re-signed
5/14 5/3 5/3 5/3 5/3 5/3 5/3 5/3 5/3 5/3 5/3	T/G QB G/T G/T UL DL DL S S S DL TE RB CB	Cole Van Lanen Blake Bortles Jacob Capra Coy Cronk Jon Dietzen Bailey Gaither Jack Hellin Carlo Kemp Christian Uphoff Will Redmond Tyler Lancaster Marcedes Lewis Aaron Jones	Signed           Agreed to terms           Re-signed           Re-signed           Re-signed           Re-signed           Re-signed

### TRANSACTIONS BY DATE

2/19	Т	Rick Wagner	Released	1/25	TE	Isaac Nauta	Signed
1/26	WR	Reggie Begelton	Signed	1/25	DL	Willington Previlon	Signed
1/26	С	Jake Hanson	Signed	1/25	DL	Anthony Rush	Signed
1/26	Κ	JJ Molson	Signed	1/25	CB	Stanford Samuels	Signed
1/26	CB	KeiVarae Russell	Signed	1/25	RB	Mike Weber	Signed
1/26	DL	Delontae Scott	Signed	1/25	RB	Dexter Williams	Signed
1/26	WR	Juwann Winfree	Signed	1/25	Ρ	Ryan Winslow	Signed
1/25	LB	Tipa Galeai	Signed	1/25	DL	Brian Price	Reverted to practice squad
1/25	LB	De'Jon Harris	Signed	1/25	CB	KeiVarae Russell	Reverted to practice squad
1/25	G	Zack Johnson	Signed	1/25	CB	Tramon Williams	Reverted to practice squad

### **TRANSACTIONS BY PLAYER**

Adams, Davante - WR

10/25/21 Placed on reserve/COVID-19 list

Adeoye, Aaron - LB 10/19/21 Signed to practice squad 11/2/21 Released from practice squad

Alexander, Jaire - CB 10/9/21 Placed on injured reserve

Anderson, Abdullah - DL 8/25/21 Signed 8/31/21 Released 9/1/21 Signed to practice squad 9/21/21 Released from practice squad 11/2/21 Signed to practice squad

#### Avery, Josh - DL

8/4/21 Signed 8/24/21 Released

Bakhtiari, David - T

8/31/21 Placed on reserve/physically unable to perform

Begelton, Reggie - WR 1/26/21 Signed 8/31/21 Released

#### Benkert, Kurt - QB

5/17/21 Signed 8/31/21 Released 9/1/21 Signed to practice squad 11/2/21 Placed on the practice squad reserve/COVID-19 list

Blair, Chris - WR

8/25/21 Released

9/1/21 Signed to practice squad

#### Bojorquez, Corey - P

9/4/21 Acquired from Los Angeles Rams in exchange for 2023 sixth-round draft pick

#### Bortles, Blake - QB

5/13/21 Signed 7/27/21 Released

#### Braden, Ben - G

8/31/21 Released9/1/21 Signed to practice squad10/9/21 Elevated from the practice squad to the active roster for

gameday 10/23/21 Elevated from the practice squad to the active roster for gameday as a COVID-19 replacement

Bradley, Hunter - LS

11/2/21 Released

Campbell, De'Vondre - LB 6/9/21 Signed

#### Capra, Jacob - G/T

5/3/21 Agreed to terms 8/31/21 Released 9/1/21 Signed to practice squad 9/21/21 Released from practice squad

Cobb, Randall - WR

7/28/21 Acquired via Trade from Houston Texans

Crawford, Daniel - TE 8/3/21 Signed 8/23/21 Released

Cronk, Coy - G/T 5/3/21 Agreed to terms 8/31/21 Released

Davis, Tyler - TE 9/28/21 Signed off of Indianapolis Colts practice sqaud

Davis, Shawn - S 9/21/21 Signed to practice squad

Dafney, Dominique - TE 9/25/21 Placed on injured reserve 10/28/21 Activated off injured reserve

Denmark, Stephen - CB 8/25/21 Signed 8/31/21 Released

Dietzen, Jon - G/T 5/3/21 Agreed to terms 8/16/21 Released

Douglas, Rasul - CB 10/6/21 Signed off of Arizona Cardinals practice sqaud

Dolegala, Jacob - QB 6/10/21 Signed 7/27/21 Released 8/18/21 Signed 8/27/21 Released

Dunbar, Quinton - CB 10/13/21 Signed to practice squad 10/19/21 Released from practice squad

Ento, Kabion - CB

8/31/21 Released 9/1/21 Signed to practice squad

Farris, Rojesterman - CB 8/27/21 Signed 8/31/21 Released

Fortunato, Joe - LS 3/24/21 Signed 8/15/21 Released

Funchess, Devin - WR 8/25/21 Placed on injured reserve

Gaines, Innis - S 8/31/21 Released 9/1/21 Signed to practice squad Gaither, Bailey - WR

5/3/21 Agreed to terms 8/3/21 Placed on reserve/retired list

Galeai, Tipa - LB

1/25/21 Signed 8/31/21 Released 9/1/21 Signed to practice squad

Hamilton, La'Darius - LB 9/20/21 Signed off of Tampa Bay Buccaneers practice soaud

Hanson, Jake - C 1/26/21 Signed

Harris, De'Jon - LB 1/25/21 Signed 8/31/21 Released

Hazelton, Damon - WR 8/20/21 Signed 8/31/21 Released

Heflin, Jack - DL 5/3/21 Agreed to terms

Hill, Kylin - RB 5/14/21 Signed rookie contract 11/1/21 Placed on injured reserve

Hollman, Ka'dar - CB 8/24/21 Traded to Houston Texans in exchange for a 2022 seventh-round pick

Jackson, Josh - CB 8/18/21 Traded to New York Giants in exchange for CB Isaac Yiadom

Jean-Charles, Shemar - CB 5/14/21 Signed rookie contract

Johnson, Zack - G/T 1/25/21 Signed 8/17/21 Released

Jones, Aaron - RB 3/26/31 Re-signed

Kaufusi, Bronson - TE 8/31/21 Released 9/1/21 Signed to practice squad

Kelly, Dennis - T 7/29/21 Signed

Kemp, Carlo - DL 5/3/21 Agreed to terms 8/31/21 Released

King, Kevin - CB 3/26/31 Re-signed

Kirksey, Christian - LB 2/19/21 Released Lancaster, Tyler - DL 3/30/31 Re-signed 9/28/21 Placed on reserve/COVID-19 list 10/9/21 Activated from reserve/ COVID-19 list

Lazard, Allen - WR 10/26/21 Placed on reserve/COVID-19 list 11/1/21 Activated from reserve/ COVID-19 list Lewis. Marcedes - TE

3/30/31 Re-signed

Lovett, John - TE 3/12/21 Released

Martin, Dominique -CB 8/12/21 Signed 8/20/21 Released

Martin, Kamal - LB 8/24/21 Released

McDuffie, Isaiah - LB 5/14/21 Signed rookie contract

McIntosh, RJ - DL 9/21/21 Signed to practice squad

Mercilus, Whitney - LB 10/21/21 Signed

Molson, JJ - K 1/26/21 Signed 8/31/21 Released 9/1/21 Signed to practice squad

Myers, Josh - C/G 5/14/21 Signed rookie contract 10/23/21 Placed on injured reserve

Newman, Royce - T/G 5/14/21 Signed rookie contract

Nauta, Isaac - TE 1/25/21 Signed 8/17/21 Placed on injured reserve

#### Previlon, Willlington - DL

- 1/25/21 Signed 8/31/21 Released 9/1/21 Signed to practice squad
- 9/2/21 Released from practice squad

Ramsey, Randy - LB 8/12/21 Placed on injured reserve

#### Redmond, Will - S

4/2/21 Re-signed 8/24/21 Placed on injured reserve Rivers, Chauncey - LB 8/6/21 Claimed off waivers from BAL 10/7/21 Placed on injured reserve

Rodgers, Amari - WR 7/23/21 Signed rookie contract

Russell, KeiVarae - CB 1/26/21 Signed 5/24/21 Released

Rush, Anthony - DL 1/25/21 Signed 6/10/21 Released Samuels, Stanford - CB 1/25/21 Signed 8/18/21 Released

Scott, Delontae - LB 1/26/21 Signed 8/31/21 Released

Scott, JK - P 8/31/21 Released

Slaton, T.J. - DL 5/14/21 Signed rookie contract

#### Smith, Jaylon - LB

10/7/21 Signed 11/2/21 Released

#### St. Brown, Equanimeous - WR

- 8/31/21 Released
- 9/1/21 Signed to practice squad
- 9/20/21 Elevated from the practice squad to the active roster for gameday
- 10/2/21 Elevated from the practice squad to the active roster for gameday as a COVID-19 replacement
- 10/9/21 Elevated from the practice squad to the active roster for gameday
- 10/13/21 Signed to active roster from practice squad

Stepaniak, Simon - G 7/31/21 Placed on reserve/retired list

Sternberger, Jace - TE 8/31/21 Placed on reserve/suspended 9/21/21 Released

Stokes, Eric - CB 6/2/21 Signed rookie contract

Taylor, Malik - WR

10/15/21 Placed on reserve/COVID-19 list 10/28/21 Activated from reserve/ COVID-19 list 
 Staylor, Patrick - RB

 8/31/21
 Released

 9/1/21
 Signed to practice squad

Thompkins, DeAndre - WR 5/26/21 Signed 8/17/21 Placed on injured reserve

Tonyan, Robert - TE 11/1/21 Placed on injured reserve

Uphoff, Christian - S 5/3/21 Agreed to terms 8/31/21 Released

Van Lanen, Cole - T/G 5/14/21 Signed rookie contract 8/31/21 Released 9/1/21 Signed to practice squad

Wagner, Rick - T 2/19/21 Released

Weber, Mike -RB 1/25/21 Signed

6/9/21 Released

#### Wilborn, Ray - LB

7/24/21 Placed on reserve/COVID-19 list 8/4/21 Activated from reserve/ COVID-19 list 8/31/21 Released

9/1/21 Signed to practice squad

#### Williams, Dexter - RB

1/25/21 Signed 8/31/21 Released

- Winfree, Juwann WR 1/26/21 Signed
  - 8/31/21 Released
  - 9/1/21 Signed to practice squad
  - 10/16/21 Elevated from the practice squad to the active roster for gameday as a COVID-19 replacement
- Winslow, Ryan P

1/25/21 Signed 8/16/21 Released

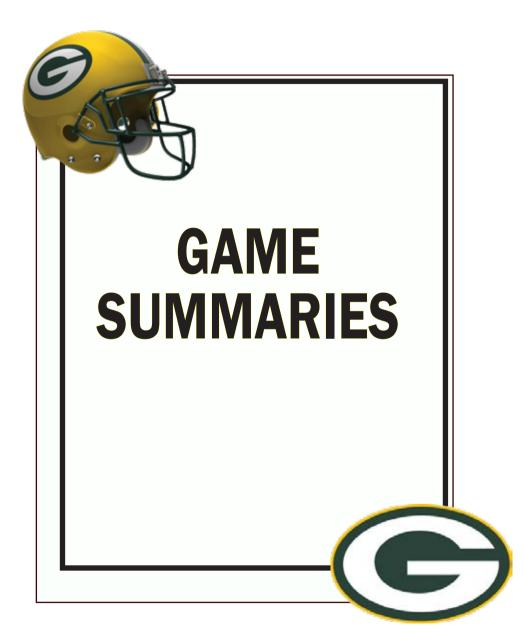
#### Wirtel, Steven - LS

9/2/21 Signed to practice squad 11/2/21 Signed to active roster from practice squad

Valdes-Scantling, Marquez - WR 10/2/21 Placed on injured reserve

#### Yiadom, Isaac - CB

8/18/21 Acquired from New York Giants in exchange for CB Josh Jackson



### GAME SUMMARY [LAST MATCHUP]

2019 WEEK 8 Green Bay Packers 31, Kansas City Chiefs 24 73,558 🐵 Arrowhead Stadium 💿 Oct 27, 2019 0 17 31 3 14 ň Kansas City Chiefs 24 **Kansas City Chiefs Starters Green Bay Packers Starters** OFFENSI OFF DF 0B M. Moore 97 A. Okafor WR G. Allison B. Martinez I DE 81 I R 50 RR 25 L. McCoy IDT 91 D. Nnadi WR 83 M. Valdes-Scantling LB 55 Z. Smith WR 10 T. Hill RDT 99 K. Saunders TE 80 J. Graham I B 91 P. Smith WR 14 S. Watkins RDE 90 E. Ogbah TE 89 M. Lewis CB 20 K. King TF 87 T. Kelce I B 53 A. Hitchens I G 74 F. Jenkins CB 23 J. Alexander 54 D. Wilson CB T. Williams IТ 75 C. Frving I B С 63 C. Linsley 38 M. Rankin 59 R. Ragland D. Bakhtiari s 25 W. Redmond I G 74 I B RT 69 A. Reiter LCB 21 B. Breeland RT B. Bulaga ŝ 26 D. Savage С 62 75 RG 76 L. Duvernay-Tardif RCB 35 C. Ward 0B 12 A. Rodgers s 31 A. Amos RT 71 M. Schwartz FS 22 J. Thornhill RB 33 A. Jones D. Robinson T. Mathieu WR 11 SS 32 SCORING DRIVES TEAM TIM SCORING PLAY KC G₿ 08:43 A.Jones 4 vd. pass from A.Rodgers (M.Crosby kick) (10-74, 6:17) Packers i 02:09 J.Williams 1 yd. run (M.Crosby kick) (4-60, 2:02) T.Kelce 29 yd. pass from M.Moore (H.Butker kick) (12-89, 6:14) 14 Õ Packers Chiefs 10.5514 14 7 1. Aelice 29 90, Dass Tolli M. MoDie (n. Butker Kick) (12-39, 6, 14) M. Hardman 30 94, Dass from M. Moore (H. Butker Kick) (5-62, 1:50) H. Butker 28 9d. Field Goal (15-72, 3:33) J. Williams 3 9d. Pass from A. Rodgers (M. Crosby kick) (5-27, 2:22) Dam. Williams 3 yd. run (H. Butker Kick) (10-75, 4:56) A. Jones 67 yd. pass from A. Rodgers (M. Crosby Kick) (2-75, 0:59) 06:14 14 Chiefs 00:56 14 17 Chiefs 3 17 01:31 Packers Packers 4 13:57 24 24 17 Chiefs 4 09.01 24 Packers Δ 08.02 31 24 GREEN BAY PACKERS ATT CP YDS SK/YD TD LG INT RTG 33 23 305 5/49 3 67t 0 129.0 **KANSAS CITY CHIEFS** PASSING PASSING ATT CP YDS SK/YD TD LG INT RTG 36 24 267 2/18 2 30t 0 107.1 Aaron Rodgers Matt Moore TOTAL 33 23 305 5/49 3 67t 0 129.0 TOTAL 36 24 267 2/18 2 30t 0 107.1 RUSHING YDS AVG LG TD RUSHING ATT YDS AVG LG TD ATT Aaron Jones 13 67 5.2 9 Ō LeSean McCoy 9 40 4.4 9 Ō Aaron Rodgers 6 29 4.8 15 Damien Williams 30 4.3 9 Jamaal Williams 22 118 31 14 1 Darrel Williams 10 5.0 85 0 2 TOTAL 26 4 5 15 1 5.0 õ Tyreek Hill 5 3 Matt Moore 3.0 3 Ô TOTAL 20 88 4.4 ğ ĭ RECEIVING TD NO YDS AVG LG TD RECEIVING NO YDS AVG LG 159 22.7 12.7 Aaron Jones 67t 200 Tyreek Hill 6 76 21 0 0 Allen Lazard 5 42 8.4 14 Sammy Watkins 54 45 9.0 25 Travis Kelce Jimmy Graham 3 20 67 11 63 15.8 29t 1 LeSean McCov 5.8 27.5 Jamaal Williams 32 1/ 17 7 1 42 23 10 55 48 24.0 ò Mecole Hardman Jake Kumerow 34 30t 1 Marcedes Lewis 11 ŏ Demarcus Robinson 2 3.0 ò 1 11 11.0 6 4 Geronimo Allison 7 0 0 Darwin Thompson 1.0 0 Marquez Valdes-Scantling Δ 4.0 Δ 0 TOTAL 24 267 11.1 30t 2 TOTAL 23 305 13.3 67t 3 TOP DEFENSE тот SOLO AST SCK YDS INT TOP DEFENSE TOT SOLO AST SCK YDS INT Adrian Amos 3 3 0.0 0.0 Damien Wilson 5 2 2 4 1.0 0.0 9.0 0.0 0 Δ Blake Martinez Anthony Hitchens 6 ŏ 4 Darnell Savage 5 5 0 0.0 0.0 Ó Juan Thornhill 5 3 2 0.0 0.0 0 FGM/FGA PERCENT FGM/FGA PERCENT FIELD GOALS **RESULTS** FIFLD GOALS RESULTS 1-2 Mason Crosby 1-1 100.0 (35) Harrison Butker 50.0 (50, 28) TOTAL 1-1 100.0 TOTAL 50.0 **TEAM STATISTICS** PACKERS CHIEFS First Dow 3rd-Down Eff. (Made/Att/Pct) 8/13/62% 6/11/55% 4th-Down Eff. (Made/Att/Pct) 0/0/0% 0/0/0% Total Net Yards 374 337 58 Total Plays 64 Yards Per Play 58 58 26/118 **Bushes/Net Yards** 20/88 Net Passing 249 256

33/23

0

5/49

3/35.3

4/25

0/0

33:13

36/24

2/18

3/51.3

3/30

1/1

26:47

0

Pass Attempts/Completions

Had Intercepted

Punts/Average

Penalties/Vards

Fumbles/Lost

Possession Time

Sacked/Yards Lost

### **GAME SUMMARIES**



#### WEEK 1 New Orleans Saints 38, Green Bay Packers 3

0

3

3

14

0

7

0

14

35,242 🔹 TIAA Bank Field 💠 Sep 12, 2021



Green Bay Packers ..... New Orleans Saints .....

Ne	w (	Orleans Sa	aints Sta	arte	ers	Gi	eei	n Bay Packer	s Star	ters	5
OFFEN	SE		DEFENSE			OFFEI	ISE		DEFEN	SE	
WR	1	M. Callaway	RDE	92	M. Davenport	WR	13	A. Lazard	DE	96	K. Keke
WR	84	L. Humphrey	DT	70	C. Ringo	LT	74	E. Jenkins	NT	97	K. Clark
LT	72	T. Armstead	DT	97	M. Roach	LG	62	L. Patrick	DE	94	D. Lowry
LG	75	A. Peat	LDE	94	C. Jordan	C	71	J. Myers	OLB	91	P. Smith
С	78	E. McCoy	WILL	5	K. Alexander	RG	70	R. Newman	OLB	52	R. Gary
RG	51	C. Ruiz	MLB	56	D. Davis	RT	77	B. Turner	ILB	51	K. Barnes
RT	71	R. Ramczyk	LCB	23	M. Lattimore	TE	89	M. Lewis	ILB	59	D. Campbell
TE	82	A. Trautman	FS	43	M. Williams	WR	83	M. Valdes-Scantling	CB	23	J. Alexander
TE	45	G. Griffin	SS	27	M. Jenkins	WR	17	D. Adams	CB	20	K. King
QB	2	J. Winston	RCB	29	P. Adebo	QB	12	A. Rodgers	S	31	A. Amos
RB	41	A. Kamara				RB	33	A. Jones	S	26	D. Savage

OFFICIALS: Referee: Carl Cheffers (51), Umpire: Tra Blake (33), Down Judge: Jerry Bergman (91), Line Judge: Jeff Seeman (45), Field Judge: Nathan Jones (42), Side Judge: Eugene Hall (103), Back Judge: Matt Edwards (96), Replay Official: Andrew Lambert, Replay Assistant: Kirt Shay

#### **SCORING DRIVES**

TEAM	QTR	TIME	SCORING PLAY	GB	NO
Saints	1	11:00	A.Rosas 44 yd. Field Goal (9-49, 4:00)	0	3
Saints	2	14:18	A.Kamara 3 yd. pass from J.Winston (A.Rosas kick) (15-76, 7:51)	0	10
Saints	2	01:07	J.Johnson 1 yd. pass from J.Winston (A.Rosas kick) (15-80,10:00)	0	17
Packers	2	00:00	M.Crosby 39 yd. Field Goal (6-54, 1:07)	3	17
Saints	3	03:07	C.Hogan 10 yd. pass from J.Winston (A.Rosas kick) (3-12, 1:26)	3	24
Saints	4	14:54	J.Johnson 8 yd. pass from J.Winston (A.Rosas kick) (4-21, 1:41)	3	31
Saints	4	10:46	D.Harris 55 yd. pass from J.Winston (A.Rosas kick) (4-66, 2:14)	3	38

GREEM	I BAY	P		KER	S			
PASSING	ATT	CP	YDS	SK/YD	TD	LG	INT	RTG
Aaron Rodgers	28	15	133	1/11	0	31	2	36.8
Jordan Love	7	5	68	1/4	0	32	0	102.1
TOTAL	35	20	201	2/15	0	32	2	49.8
RUSHING	1	١TT	Y	DS	AVG		LG	TD
AJ Dillon		4		19	4.8		6	0
Kylin Hill		5		14	2.8		8	0
Aaron Jones		5		9	1.8		3	0
Randall Cobb		1		1	1.0		1	0
TOTAL		15		43	2.9		8	0
RECEIVING	1	01	YD	S	AVG		LG	TD
Davante Adams		5	5	6	11.2		31	0
Marquez Valdes-Scantling		3	1	7	5.7		10	0
Allen Lazard		2	1	6	8.0		14	0
Malik Taylor		2	1	4	7.0		7	0
Aaron Jones		2	1	3	6.5		7	0
Robert Tonyan		2		8	4.0		5	0
Randall Cobb		1	3	2	32.0		32	0
Amari Rodgers		1	1	9	19.0		19	0
Marcedes Lewis		1	1	9	19.0		19	0
AJ Dillon		1		7	7.0		7	0
TOTAL		20	20	11	10.1		32	0
TOP DEFENSE	TO	Т	SOLO	AST	SC	K	YDS	INT
Adrian Amos		9	7	2	0	.0	0.0	0
Krys Barnes		8	7	1	0	.0	0.0	0
De'Vondre Campbell		6	5	1	0	.0	0.0	0
FIELD GOALS		GM	/FGA	PEF	CEN	Г	RE	SULTS
Mason Crosby			1-1		100.	D		39G
TOTAL			1-1		100.	0		

JACKSONVILLE, Fla. (AP) — Jameis Winston passed for five touchdowns and New Orleans intercepted reigning NFL MVP Aaron Rodgers twice, and the Saints kicked off the post-Drew Brees era with a 38-3 victory over the Green Bay Packers on Sunday. The game, originally scheduled for the Superdome, was moved while the New Orleans area continues to clean up wreckage left by Hurricane Ida, which struck southeast Louisiana as a Category 4 storm on Aug. 29, 16 years to the day after Hurricane Katrina devastated the same region. Winston, who led the NFL with 30 interceptions in his last season as a starter with Tampa Bay in 2019, was largely cautious and accurate in going an efficient 14 of 20 for 148 yards without an interception. New Orleans also rushed for 171 yards. Winston didn't take a sack, but did take off and run for a few key third-down conversions in the first half. The only risky throw that backfired on him — a deflected pass - was caught by Packers defensive back Darnell Savage in the end zone negated by a contested roughing-the-passer penalty called against edge rusher Z'Darius Smith. The penalty set up the second touchdown catch of the game by Juwan Johnson, who came in with four career catches and was converted from receiver to a tight end this offseason. Opening the third quarter down 17-3, the Packers squandered a chance to trim their deficit when Rodgers' wobbly pass under pressure was intercepted by rookie defensive back Paulson Adebo at the New Orleans 7 early in the third quarter. On Green Bay's next drive, Marcus Williams intercepted Rodgers' deep overthrow and returned it to the Packers 12, setting up Winston's 10yard TD to Chris Hogan.

NE	W ORLEA	NS	5 S/	VIN.	<u>тs</u>			
PASSING	ATT	CP	YDS	SK/YD	TD	LG	INT	RTG
Jameis Winston	20	14	148	0/0	5	55t	0	130.8
Taysom Hill	1	1	3	0/0	0	3	0	79.2
TOTAL	21	15	151	0/0	5	55t	0	131.2
RUSHING		ATT	YD	)S	AVG		LG	TD
Alvin Kamara		20	8	33	4.2		14	0
Tony Jones Jr.		11	Ę	50	4.5		9	C
Jameis Winston		6	3	37	6.2		15	0
Taysom Hill		2		1	0.5		2	C
TOTAL		39	17	71	4.4		15	0
RECEIVING	1	NO	YD	S	AVG		LG	TD
Juwan Johnson		3	2	1	7.0		12	2
Adam Trautman		3	1	8	6.0		8	C
Alvin Kamara		3		8	2.7		3t	1
Deonte Harris		2	7	2	36.0		55t	1
Marquez Callaway		1	1	4	14.0		14	0
Chris Hogan		1	1	0	10.0		10t	1
Ty Montgomery II		1		5	5.0		5	(
Tony Jones Jr.		1		3	3.0		3	(
TOTAL		15	15	1	10.1		55t	5

TOP DEFENSE	TOT	SOLO	AST	SCK	YDS	INT
Zack Baun	5	5	0	0.0	0.0	0
Demario Davis	4	2	2	0.0	0.0	0
Albert Huggins	3	2	1	0.0	0.0	0
FIELD GOALS	FG	M/FGA	PER	CENT	RES	ULTS
Aldrick Rosas		1-1		100.0		44G

1-1

100.0

<b>TEAM STATISTICS</b>	PACKERS	SAINTS
First Downs	14	22
3rd-Down Eff. (Made/Att/Pct)	1/10/10%	5/10/50%
4th-Down Eff. (Made/Att/Pct)	2/3/67%	2/2/100%
Total Net Yards	229	322
Total Plays	52	60
Yards Per Play	4.4	5.4
Rushes/Net Yards	15/43	39/171
Net Passing	186	151
Pass Attempts/Completions	35/20	21/15
Had Intercepted	2	0
Sacked/Yards Lost	2/15	0/0
Punts/Average	4/44.0	2/51.5
Penalties/Yards	5/33	6/36
Fumbles/Lost	1/1	0/0
Possession Time	25:24	34:36

TOTAL



#### WEEK 2 Green Bay Packers 35, Detroit Lions 17 77,240 C Lambeau Field Sep 20, 2021



0

14

10

Detroit Lions Starters							Green Bay Packers Starters						
OFFENS	SE		DEFENS	E		OFFI	NSE		DEFENS	E			
WR	11	K. Raymond	DE	91	M. Brockers	WR	17	D. Adams	DE	94	D. Lowry		
WR	87	Q. Cephus	DE	97	N. Williams	LT	74	E. Jenkins	NT	97	K. Clark		
LT	58	P. Sewell	ILB	8	J. Collins Sr.	LG	76	J. Runyan	DE	96	K. Keke		
LG	73	J. Jackson	ILB	34	A. Anzalone	C	71	J. Myers	OLB	91	P. Smith		
С	77	F. Ragnow	CB	26	I. Melifonwu	RG	70	R. Newman	OLB	52	R. Gary		
RG	72	H. Vaitai	CB	41	A. Parker	RT	77	B. Turner	ILB	51	K. Barnes		
RT	67	M. Nelson	CB	24	A. Oruwariye	TE	89	M. Lewis	ILB	59	D. Campbell		
TE	80	D. Fells	S	25	W. Harris	WR	83	M. Valdes-Scantling	CB	23	J. Alexander		
TE	88	T. Hockenson	S	21	T. Walker	WR	13	A. Lazard	CB	20	K. King		
QB	16	J. Goff	OLB	90	T. Flowers	QB	12	A. Rodgers	S	31	A. Amos		
RB	30	J. Williams	OLB	95	R. Okwara	RB	33	A. Jones	S	26	D. Savage		

OFFICIALS: Referent: Adrian Hill (29), Umpine: Roy Ellison (81), Line Judge: David Oliver (24), Line Judge: Mark Stewart (75), Side Judge: Mearl Robinson (31), Field Judge: Jim Quirk (5), Back Judge: Keith Ferguson (61), Replay Official: Roddy Ames, Replay Assistant: Joe Wollan

### **SCORING DRIVES**

TEAM	QTR	TIME	SCORING PLAY	DET	GB
Lions	1	10:36	Q.Cephus 5 yd. pass from J.Goff (A.Seibert kick) (7-75, 4:24)	7	0
Packers	1	03:49	A.Jones 4 yd. pass from Aa.Rodgers (M.Crosby kick) (11-75, 6:51)	7	7
Lions	2	07:22	T.Hockenson 8 yd. pass from J.Goff (A.Seibert kick) (9-61, 4:59)	14	7
Packers	2	01:52	A.Jones 1 yd. pass from Aa.Rodgers (M.Crosby kick) (10-56, 5:30)	14	14
Lions	2	00:03	A.Seibert 43 yd. Field Goal (7-35, 1:49)	17	14
Packers	3	10:26	R.Tonyan 22 yd. pass from Aa.Rodgers (M.Crosby kick) (8-87, 4:34)	17	21
Packers	3	00:07	A.Jones 11 yd. pass from Aa.Rodgers (M.Crosby kick) (11-75, 5:46)	17	28
Packers	4	12:42	A.Jones 1 yd. run (M.Crosby kick) (5-23, 2:21)	17	35

	DETROIT	Ľ	ION	S				
PASSING	ATT	CP	YDS	SK/YD	TD	LG	INT	RTG
Jared Goff	36	26	246	1/10	2	46	1	97.7
TOTAL	36	26	246	1/10	2	46	1	97.7
RUSHING	1	١TT	YD	S I	AVG	I	LG	TD
Jared Goff		4	4	6	11.5		26	0
D'Andre Swift		8	3	7	4.6		12	0
Jamaal Williams		7	2	5	3.6		8	0
TOTAL		19	10	8	5.7		26	0
RECEIVING		01	YDS		AVG		LG	TD
T.J. Hockenson		8	66		8.3		20	1
Quintez Cephus		4	63		5.8		46	1
D'Andre Swift		4	41		0.3		16	0
Amon-Ra St. Brown		3	18		6.0		7	0
Jamaal Williams		3	12	-	4.0		6	0
Kalif Raymond		2	18		9.0		10	0
Trinity Benson		1	24		24.0		24	0
Jason Cabinda		1	4		4.0		4	0
TOTAL		26	246	j -	9.5		46	2
TOP DEFENSE	TO	-	SOLO	AST	SCI	<i>,</i>	YDS	INT
Alex Anzalone	10		SULU 8	2	0.0		0.0	
Will Harris		0 6	8 6	2	0.0		0.0	0
Jamie Collins Sr.		ь 5	4	1	0.0			0
Jamie Collins Sr.		5	4	1	0.	J	0.0	U
FIELD GOALS		GM	/FGA	PER	CENT		RES	ULTS
Austin Seibert			1-1		100.0			43G
TOTAL			1-1	1	100.0			

GREEN BAY, Wis. (AP) — RB Aaron Jones caught three of Aaron Rodgers' four TD passes and rushed for a fourth score, and the Packers had a welcome return to normal, dominating the second half in a 55-17 win over the division rival Lions on Monday night. Jones became the first Packers running back to catch three touchdown passes in a game since Andy Uram against the Chicago Cardinals in 1942. He had 17 carries for 67 yards and six catches for 48 yards. Rodgers went 22 of 27 for 255 yards and surgared John Ellway for 10th all-time in passing yards with 51,633. Rodgers has followed up each of the Packers' last five regular-season losses by throwing four touchdown passes and no interceptions in his next game. Detroit's Jard6 Orf Compiled 13 of his first 14 passes to Listorses by throwing fract buchdown passes to Listor 26 depuiss and six faced brite-and-12 on their opening series of the second half when Rodgers' threw a 50-yard completion to Davante Adams, who ended the night with eight catches to radi touchdown pass to Jones to extend three May 25. Rodgers threw an incompletion on fourth-and-1 from the Green Bay 25. Rodgers threw an incompletion on pass to Jones to setted the Packer's 24 or 24. The ard touchdown passes to Robert 70 ard 25. Godgers threw an incompletion on fourth-and-1 from the Green Bay 25. Rodgers threw an incompletion on fourth-and-1 from the Green Bay 25. Rodgers threw an incompletion on fourth-and-1 from the Green Bay 25. Rodgers three Lions' next stang. Jones scored on a 1-yard run and that was that.

GRE	EN BAY	P	AC	KER	S			
PASSING	ATT	CP	YDS	SK/YD	TD	LG	INT	RTG
Aaron Rodgers	27	22	255	3/28	4	50	0	145.6
TOTAL	27	22	255	3/28	4	50	0	145.6
RUSHING	1	ATT	Y	DS	AVG		LG	TD
Aaron Jones		17		67	3.9		9	1
AJ Dillon		5		18	3.6		8	(
Kylin Hill		2		8	4.0		5	(
Aaron Rodgers		4		6	1.5		5	(
Jordan Love		3		-3	-1.0		-1	(
TOTAL		31		96	3.1		9	1
RECEIVING	1	0	YD	S	AVG		LG	TC
Davante Adams		8	12	21	15.1		50	(
Aaron Jones		6	4	8	8.0		13	3
Robert Tonyan		3	5	i2	17.3		22t	1
Randall Cobb		3	2	26	8.7		14	0
AJ Dillon		1		8	8.0		8	0
Equanimeous St. Brown		1		0	0.0		0	0
TOTAL	:	22	25	i5	11.6		50	4
TOP DEFENSE	TO	т	SOLO	AST	S	к	YDS	INT

I UF DEFENSE	101	SULU	ASI	30K	103	1141	
De'Vondre Campbell	13	10	3	0.0	0.0	1	
Adrian Amos	10	9	1	0.0	0.0	0	
Kenny Clark	5	2	3	0.0	0.0	0	
FIELD GOALS	FGI	//FGA	PER	CENT	RES	ULTS	
	No Field Goa	als					

TEAM STATISTICS	LIONS PA	CKERS
First Downs	19	25
3rd-Down Eff. (Made/Att/Pct)	4/9/44%	5/9/56%
4th-Down Eff. (Made/Att/Pct)	0/2/0%	0/0/0%
Total Net Yards	344	323
Total Plays	56	61
Yards Per Play	6.1	5.3
Rushes/Net Yards	19/108	31/96
Net Passing	236	227
Pass Attempts/Completions	36/26	27/22
Had Intercepted	1	0
Sacked/Yards Lost	1/10	3/28
Punts/Average	2/53.5	3/46.7
Penalties/Yards	9/78	5/50
Fumbles/Lost	2/1	0/0
Possession Time	26:35	33:25



## WEEK 3

Green Bay Packers 30, San Francisco 49ers 28 69,853 🏟 Levi's Stadium 🌍 Sep 26, 2021



Green Bay Packers San Francisco 49ers

WR

LT LG

BG

RT

TE

RB

FB

#### 0 San Francisco 49ers Starters **Green Bay Packers Starters** B. Aivuk LDE A. Armstead WB D. Adam: DE 94 D. Lowry D. Samuel T. Williams L. Tomlinson K Clark 10 IDT 00 .I Kinlaw IΤ 72 Y Niiman MT 07 D. Jones N. Bosa K. Keke P. Smith RDT J. Runyan J. Myers 93 76 71 DE 96 91 75 RDE 97 С OLB A. Mack D. Brunskill M. McGlinchey A. Al-Shaai F. Warner R. Gary K. Barnes 50 CAM DC 70 P Neumar 60 MIKE 54 BT 77 B. Turner ILB 51 69 WILL LCB 36 M. Harris TE 89 M. Lewis ILB 59 D. Campbell J. Alexander 85 G. Kittle 26 J. Norman WR 83 M. Valdes-Sca CB 23 T. Sermon J. Garoppo RCF E Mos OR A. Rodg Stol CB 2 A. Amos FS RB 33 A. Jones 31 J. Ward 44 K. Juszczyk SS J. Tartt 85 R. Tonvar 26 D. Savage

10

7

7

0

7

13

14

OFFICIALS: Referee: Bill Vinovich (52), Down Judge: Jerry Bergman (91), Side Judge: David Meslow (118), Back Judge: Perry Paganellii (46), Umpire: Terry Killens Jr. (77), Line Judge: Jeff Seeman (45), Side Judge: David Meslow (118), Back Judge: Perry Paganellii (46), Umpire: Terry Killens Jr. (77), Line Judge: Jeff Seeman (45), Side Judge: David Meslow (118), Back Judge: Perry Paganellii (46), Umpire: Terry Killens Jr. (77), Line Judge: Jeff Seeman (45), Side Judge: David Meslow (118), Back Judge: Perry Paganellii (46), Umpire: Terry Killens Jr. (77), Line Judge: Jeff Seeman (45), Side Judge: David Meslow (118), Back Judge: Perry Paganellii (46), Umpire: Terry Killens Jr. (77), Line Judge: Jeff Seeman (45), Side Judge: David Meslow (118), Back Judge: Perry Paganellii (46), Umpire: Terry Killens Jr. (77), Line Judge: Jeff Seeman (45), Side Judge: David Meslow (118), Back Judge: Perry Paganellii (46), Umpire: Terry Killens Jr. (77), Line Judge: Jeff Seeman (45), Side Judge: David Meslow (118), Back Judge: Perry Paganellii (46), Umpire: Terry Killens Jr. (77), Line Judge: Jeff Seeman (45), Side Judge: David Meslow (118), Back Judge: Perry Paganellii (46), Umpire: Terry Killens Jr. (77), Line Judge: Jeff Seeman (45), Side Judge: David Meslow (118), Back Judge: Perry Paganellii (46), Umpire: Terry Killens Jr. (77), Line Judge: Jeff Seeman (45), Side Judge: David Meslow (118), Back Judge:

### **SCORING DRIVES**

TEAM	QTR	TIME	SCORING PLAY	GB	SF
Packers	1	10:06	M.Crosby 54 yd. Field Goal (8-39, 4:54)	3	0
Packers	1	03:19	D.Adams 1 yd. pass from Aa.Rodgers (M.Crosby kick) (7-80, 4:06)	10	0
Packers	2	01:02	A.Jones 3 yd. run (M.Crosby kick) (9-87, 3:46)	17	0
49ers	2	00:00	T.Lance 1 yd. run (R.Gould kick) (8-32, 1:02)	17	7
49ers	3	07:41	B.Aiyuk 8 yd. pass from J.Garoppolo (R.Gould kick) (13-83, 7:19)	17	14
Packers	4	13:27	M.Valdes-Scantling 12 yd. pass from Aa.Rodgers (M.Crosby kick) (10-86, 5:57)	24	14
49ers	4	07:48	T.Sermon 1 yd. run (R.Gould kick) (9-81, 5:39)	24	21
Packers	4	02:39	M.Crosby 38 yd. Field Goal (5-18, 2:19)	27	21
49ers	4	00:37	K.Juszczyk 12 yd. pass from J.Garoppolo (R.Gould kick) (8-75, 2:02)	27	28
Packers	4	00:00	M.Crosby 51 yd. Field Goal (6-42, 0:37)	30	28

	GREEN	BAY	P	AC	KER	S			
PASSING		ATT	CP	YDS	SK/YD	TD	LG	INT	RTG
Aaron Rodgers		33	23	261	1/8	2	47	0	113.3
TOTAL		33	23	261	1/8	2	47	0	113.3

RUSHING	ATT	YDS	AVG	LG	TD
Aaron Jones	19	82	4.3	12	1
AJ Dillon	6	18	3.0	6	0
TOTAL	25	100	4.0	12	1

RECEIVING	NO	YDS	A	VG	LG	TD
Davante Adams	12	132	1	1.0	25	1
Marquez Valdes-Scantling	3	59	1	9.7	47	1
Aaron Jones	2	14		7.0	11	0
AJ Dillon	2	8		4.0	6	0
Allen Lazard	1	42	4	2.0	42	0
Robert Tonyan	1	6		6.0	6	0
Josiah Deguara	1	4		4.0	4	0
Aaron Rodgers	1	-4	-	4.0	-4	0
TOTAL	23	261	1	1.3	47	2
TOP DEFENSE	TOT	SOLO	AST	SCK	YDS	INT
De'Vondre Campbell	11	5	6	0.0	0.0	0
Darnell Savage	6	6	0	0.0	0.0	0
Adrian Amos	5	5	0	0.0	0.0	0
FIELD GOALS	FGM/	FGA F	ERCEN	Т	RES	ULTS
Mason Crosby		3-3	100	.0	54G, 38G	, 51G
TOTAL		3-3	100.	0		

SANTA CLARA, Calif. (AP) - With only seconds to play and no timeouts. Aaron Rodgers had no doubt where he'd look to drive the Green Bay Packers to a game-winning kick. Rodgers completed two deep passes to Davante Adams on a last-minute drive, setting up Mason Crosby's 51-yard field goal on the final play of the game that gave the Packers a 30-28 victory over the San Francisco 49ers on Sunday night. Rodgers did it twice on passes of 25 and 17 yards to Adams after the Packers took over at their 25 with 37 seconds left and no timeouts following Jimmy Garoppolo's 12-yard TD pass to Kyle Juszczyk. Adams came back after taking a hard hit from Jimmie Ward that looked like it could knock him out of the game and finished with 12 catches for 132 yards. All that was left was for Crosby to make the kick and the Packers (2-1) to celebrate a win that came after they blew a 17-point lead. The comeback spoiled the first game for the 49ers (2-1) with fans since beating Green Bay in the 2019 NFC title game. San Francisco had rallied from 17 points down to take the lead before getting crushed by Rodgers. Rodgers threw for 261 yards and two touchdowns to lead the Packers to back-to-back wins after a season-opening 38-3 loss to New Orleans. Rodgers had six TD passes and no interceptions in wins over San Francisco (2-1) and Detroit.

PASSING	ATT	CP	YDS	SK/YE	) TD	LG	INT	RTG
Jimmy Garoppolo	40	25	257	4/26	52	39	1	87.2
TOTAL	40	25	257	4/26	5 2	39	1	87.2
RUSHING	A	TT	Y	DS	AVG		LG	TD
Trey Sermon		10		31	3.1		16	1
Kyle Juszczyk		5		14	2.8		5	0
George Kittle		1		9	9.0		9	0
Brandon Aiyuk		1		8	8.0		8	0
Jimmy Garoppolo		1		4	4.0		4	0
Trey Lance		1		1	1.0		1t	1
Deebo Samuel		2		0	0.0		0	0
TOTAL		21		67	3.2		16	2
RECEIVING	N	10	YD	S	AVG		LG	TD
George Kittle		7	g	)2	13.1		39	0
Deebo Samuel		5	5	i2	10.4		19	0
Brandon Aiyuk		4	3	37	9.3		16	1
Kyle Juszczyk		4	3	37	9.3		12t	1
Mohamed Sanu		3	3	6	12.0		16	0
Trey Sermon		2		3	1.5		3	0
TOTAL	1	25	25	i7	10.3		39	2
TOP DEFENSE	TOT	Т	SOLO	AST	SC	K	YDS	INT
Azeez Al-Shaair	10	0	5	5	0.	0	0.0	0
Fred Warner	9	9	5	4	0.	0	0.0	0
Emmanuel Moseley		6	5	1	0.	0	0.0	0
FIELD GOALS	F	GM	FGA	PE	RCENT	ſ	RES	ULTS
No								

SAN FRANCISCO 49ERS

TEAM STATISTICS	PACKERS	<b>49ERS</b>
First Downs	21	26
3rd-Down Eff. (Made/Att/Pct)	5/11/45%	7/11/64%
4th-Down Eff. (Made/Att/Pct)	0/1/0%	0/0/0%
Total Net Yards	353	298
Total Plays	59	65
Yards Per Play	6.0	4.6
Rushes/Net Yards	25/100	21/67
Net Passing	253	231
Pass Attempts/Completions	33/23	40/25
Had Intercepted	0	1
Sacked/Yards Lost	1/8	4/26
Punts/Average	3/54.7	4/53.3
Penalties/Yards	7/87	4/86
Fumbles/Lost	1/0	2/1
Possession Time	30:08	29:52



## WEEK 4

7

n

3

17

0

10

7

n

Green Bay Packers 27, Pittsburgh Steelers 17 78,281 ⓒ Lambeau Field ⓒ Oct 3, 2021



#### 

Pit	ttsl	burgh Steele	rs Star	ter	'S	(	Gre	en	<b>Bay Packers</b>	Sta	rtei	'S
OFFEN	SE		DEFENSE			0	FFENSE			DEFENSI		
WR	19	J. Smith-Schuster	DT	97	C. Heyward	W	VR	17	D. Adams	DE	94	D. Lowry
LT	65	D. Moore Jr.	NT	96	I. Buggs	E	T	73	Y. Nijman	NT	97	K. Clark
LG	69	K. Dotson	DL	95	C. Wormley	L	.G	76	J. Runyan	DE	96	K. Keke
С	53	K. Green	LOLB	90	T. Watt	C	;	71	J. Myers	OLB	91	P. Smith
RG	51	T. Turner	LILB	55	D. Bush	R	RG	70	R. Newman	OLB	52	R. Gary
RT	71	J. Haeg	RILB	93	J. Schobert	R	RT .	77	B. Turner	ILB	59	D. Campbell
TE	88	P. Freiermuth	ROLB	56	A. Highsmith	T	E	89	M. Lewis	CB	23	J. Alexander
RB	22	N. Harris	LCB	23	J. Haden	W	VR	13	A. Lazard	CB	21	E. Stokes
QB	7	B. Roethlisberger	FS	39	M. Fitzpatrick	0	B	12	A. Rodgers	S	31	A. Amos
WR	18	D. Johnson	SS	34	T. Edmunds	R	RB	33	A. Jones	S	26	D. Savage
TE	85	E. Ebron	RCB	20	C. Sutton	т	E	85	R. Tonyan	CB	39	C. Sullivan

OFFICIALS: Reference: Scott Novak (1). Umpine: Ramon George (128), Down Judge: Derick Bowers (74), Line Judge: Walt Coleman IV (65), Field Judge: Mike Weatherlord (116), Side Judge: David Meslow (118), Back Judge: Terrence Miles (111), Replay Official: Matt Sumstine, Replay Assistant: Lawrence Hill Jr.

### **SCORING DRIVES**

TEAM	QTR	TIME	SCORING PLAY	PIT	GB
Steelers	1	10:04	D.Johnson 45 yd. pass from B.Roethlisberger (C.Boswell kick) (8-75, 4:56)	7	0
Packers	2	13:22	Aa.Rodgers 4 yd. run (M.Crosby kick) (13-64, 4:51)	7	7
Packers	2	10:55	R.Cobb 23 yd. pass from Aa.Rodgers (M.Crosby kick) (4-23, 1:33)	7	14
Steelers	2	05:41	C.Boswell 52 yd. Field Goal (10-41, 5:14)	10	14
Packers	2	00:05	M.Crosby 26 yd. Field Goal (13-76, 5:36)	10	17
Packers	3	09:31	M.Crosby 29 yd. Field Goal (12-64, 5:29)	10	20
Packers	3	04:46	R.Cobb 1 yd. pass from Aa.Rodgers (M.Crosby kick) (4-40, 2:15)	10	27
Steelers	4	04:04	N.Harris 1 yd. run (C.Boswell kick) (8-65, 2:53)	17	27

#### PITTSBURGH STEELERS

PASSING	ATT	CP	YDS	SK/YD	TD	LG	INT	RTG
Ben Roethlisberger	40	26	232	2/12	1	45t	1	78.3
TOTAL	40	26	232	2/12	1	45t	1	78.3
TOTAL	40	20	LUL	2/12		401		70.0
RUSHING	1	١TT	Y	DS	AVG		LG	TD
Najee Harris		15		62	4.1		11	1
Benny Snell Jr.		1		0	0.0		0	0
TOTAL		16		62	3.9		11	1
RECEIVING	1	01	YD	S I	AVG		LG	TD
Diontae Johnson		9	9	2 1	10.2		15t	1
Najee Harris		6	2	9	4.8		9	0
James Washington		4	6	i9 1	17.3		30	0
JuJu Smith-Schuster		2	1	1	5.5		9	0
Eric Ebron		2		8	4.0		4	0
Pat Freiermuth		1	1	1 1	11.0		11	0
Zach Gentry		1	1	0 1	10.0		10	0
Ray-Ray McCloud		1		2	2.0		2	0
TOTAL		26	23	2	8.9	4	15t	1
TOP DEFENSE	TO	T :	SOLO	AST	SC	К	YDS	INT
Cameron Heyward		8	5	3	0.	0	0.0	0
Joe Schobert		8	5	3	0.	0	0.0	0
Minkah Fitzpatrick		8	6	2	0.	0	0.0	0
FIELD GOALS	1	GM/	FGA	PER	CENT	ſ	RES	ULTS
Chris Boswell			1-1		100.0	)		52G
TOTAL			1-1		100.0	)		

GREEN BAY, Wis. (AP) — Randall Cobb demonstrated why Aaron Rodgers wanted the veteran receiver back in Green Bay. Rodgers connected with Cobb for two touchdowns and ran for another score as the Packers won their third straight, 27-17 over the Pittsburgh Steelers on Sunday. Cobb caught a 23-yard touchdown pass in the second quarter to put the Packers (3-1) ahead for good and scored again on a 1-yard reception that made it 27-10 in the third period. That short throw was the 420th TD pass of Rodgers's carect, tying Dan Marino for sixth all-time. Through the first three games, Cobb had four catches for 58 yards. He caught five passes for 69 yards Sunday. Rodgers and Cobb connected on two third-down completions that set up Green Bay's touchdown. Cobb's go-ahead score also came on third down. Rodgers ward tush in his first home start against the Steelers, the only team he hadn't faced at Lambeau Field. After falling behind 7-0, Green Bay stought to seize control. It was the first time Rodgers and Ban Roethibsbreger had faced off as starting quarterbacks since Green Bay edged Pittsburgh 31-25 in the Super Bow on Feb. 6, 2011.

GREEN	BAY	P	ACI	KER	S			
PASSING	ATT	CP	YDS	SK/YD	TD	LG	INT	RTG
Aaron Rodgers	36	20	248	3/12	2	28	0	95.6
TOTAL	36	20	248	3/12	2	28	0	95.6
RUSHING	ŀ	ATT	YD	S	AVG		LG	TD
AJ Dillon		15	8	1	5.4		25	0
Aaron Jones		15	4	8	3.2		15	0
Aaron Rodgers		3		2	0.7		4t	1
TOTAL		33	13	1	4.0		25	1
RECEIVING	1	00	YD	S	AVG		LG	TD
Davante Adams		6	6	4	10.7		21	0
Randall Cobb		5	6	9	13.8		25	2
Aaron Jones		3	5	1	17.0		26	0
Allen Lazard		2	3	3	16.5		28	0
Robert Tonyan		2		8	4.0		6	0
AJ Dillon		1	1	6	16.0		16	0
Marcedes Lewis		1		7	7.0		7	0
TOTAL		20	24	8	12.4		28	2
TOP DEFENSE	TO	Т	SOLO	AST	SC	K	YDS	INT
De'Vondre Campbell		9	5	4	0		0.0	0
Eric Stokes	;	8	8	0	0	.0	0.0	1
Oren Burks		6	3	3	0	.0	0.0	0
FIELD GOALS	F	FGM	/FGA	PEF	CEN	r	RES	ULTS
Mason Crosby			2-2		100.0	)	260	G, 29G

## TEAM STATISTICS STEELERS PACKERS

2.2

100.0

First Downs	17	23
3rd-Down Eff. (Made/Att/Pct)	4/11/36%	9/15/60%
4th-Down Eff. (Made/Att/Pct)	0/2/0%	0/1/0%
Total Net Yards	282	367
Total Plays	58	72
Yards Per Play	4.9	5.1
Rushes/Net Yards	16/62	33/131
Net Passing	220	236
Pass Attempts/Completions	40/26	36/20
Had Intercepted	1	0
Sacked/Yards Lost	2/12	3/12
Punts/Average	3/34.0	3/46.0
Penalties/Yards	5/34	3/25
Fumbles/Lost	1/1	1/1
Possession Time	25:19	34:41

TOTAL



## WEEK 5

Green Bay Packers 25, Cincinnati Bengals 22 (OT) 64,195 18 Paul Brown Stadium 18 Oct 10, 2021

0

16

3

ň

3 8



Green Bay Packers ... Cincinnati Bennals

Ci	ncin	nati Beng	nale Sta	rto	re
FFEN		nau beng	Jais Jla DEFENS		3
WR	1	J. Chase	LDE	94	S. Hubbard
	83	T. Boyd	DT	65	L. Ogunjobi
R	85	T. Higgins	DT	68	J. Tupou
1	73	J. Williams	NT	98	D. Reader
G	67	Q. Spain	RDE	91	T. Hendrickson
	66	T. Hopkins	LB	57	G. Pratt
łG	79	J. Carman	LB	55	L. Wilson
RT	71	R. Reiff	CB	22	C. Awuzie
TE	87	C. Uzomah	CB	26	T. Waynes
QB	9	J. Burrow	S	30	J. Bates III
HB	28	J. Mixon	S	24	V. Bell

OFFICIALS: Referee: Bill Vinovich (52), Umpire: Tony Michalek (115), Down Judge: Patrick Holt (106), Line Judge: Mark Perlman (9), Field Judge: Joe Blubaugh (57), Side Judge: Jimmy Buchanan (86), Back Judge: Jimmy Russell (82), Replay Official: Mark Butterworth

#### **SCORING DRIVES**

TEAM	QTR	TIME	SCORING PLAY	GB	CIN
Bengals	1	01:15	S.Perine 4 yd. pass from J.Burrow (E.McPherson kick) (10-51, 4:58)	0	7
Packers	2	11:49	A.Dillon 12 yd. pass from Aa.Rodgers (kick failed, hlu) (7-75, 4:26)	6	7
Packers	2	07:24	M.Crosby 44 yd. Field Goal (6-36, 2:20)	9	7
Packers	2	01:07	D.Adams 5 yd. pass from Aa.Rodgers (M.Crosby kick) (9-81, 4:48)	16	7
Bengals	2	00:36	J.Chase 70 yd. pass from J.Burrow (E.McPherson kick) (2-75, 0:31)	16	14
Packers	3	05:45	M.Crosby 44 yd. Field Goal (12-56, 7:38)	19	14
Packers	4	11:20	M.Crosby 22 vd. Field Goal (7-81, 3:48)	22	14
Bengals	4	03:27	J.Mixon 8 vd. run (J.Burrow-T.Higgins pass) (13-75, 7:53)	22	22
Packers	OT	01:55	M.Crosby 49 yd. Field Goal (6-29, 2:19)	25	22

GR	EEN	BAT	PACKER	

PASSING	ATT	CP	YDS	SK/YE	D TD	LG	INT	RTG
Aaron Rodgers	39	27	344	2/11	2	59	1	102.9
TOTAL	39	27	344	2/11	2	59	1	102.9
RUSHING	1	ATT	Y	DS	AVG		LG	TD
Aaron Jones		14	1	03	7.4		57	0
AJ Dillon		8		30	3.8		17	0
TOTAL		22	1	33	6.0		57	0
RECEIVING		NO	YD		AVG		LG	TD
Davante Adams		11	20	)6	18.7		59	1
AJ Dillon		4	4	19	12.3		24	1
Aaron Jones		4		6	1.5		5	0
Marcedes Lewis		2	3	34	17.0		20	0
Randall Cobb		2	3	30	15.0		15	0
Allen Lazard		2		6	3.0		7	0
Robert Tonyan		1		8	8.0		8	0
Kylin Hill		1		5	5.0		5	0
TOTAL		27	34	14	12.7		59	2
TOP DEFENSE	TO	-	SOLO	AST			YDS	INT
Adrian Amos		9	6	3		0.0	0.0	1
De'Vondre Campbell		9	5	4		0.0	0.0	1
Darnell Savage		6	5	1	C	0.0	0.0	0
FIELD GOALS	FGM/F	FGA	PERCE					SULTS
Mason Crosby		4-7	57	7.1				36WL, /L, 49G
TOTAL		4-7	57	.1				

CINCINNATI (AP) — Green Bay Packers kicker Mason Crosby fell into a nightmarish Sunday as the afternoon grew late and a stiff wind kept the flag billowing right to left in Paul Brown Stadium. The historically reliable kicker missed three straight potential winning field-goal attempts before hitting a 49-yarder in overtime to lift Green Bay (4-1) to a wild 25-22 win over the Bengals. Crosby had a chance to hit a potentially decisive kick with 2-12 left, and again with 3 seconds remaining in regulation. Both went wide left. He got another chance to win it in overtime, but fagins in the back of the and zone for the 2-point conversion with 3:27 left. Crosby was set up for a 36-yard sho with 2-12 left, that miss, the Bengals Grove to the Packers 47, but McPherson's attempt bounced off the right upright with 26 seconds left. Then it was Crosby's turn to miss again, a 51-yard attegmt Aaron Rodgers threw too touchdown passes to move into fifth place on the all-time list. Davante Adams had 11 catches for a career-hing 206 yards bac with 2-yard attegmt Ay ard Sor yas the 5-yard scoring toss to Adgers threw a 12-yard TD pass to AJ Dillon in the first quarter to tie for fifth place all-time with Philip Rivers. His 5-yard scoring toss to Aday ard Sor yards and a file.

CINCINNA	TI	B	EN	GAL	.s			
PASSING	ATT	CP	YDS	SK/YE	) TD	LG	INT	RTG
Joe Burrow	38	26	281	3/17		70t	2	85.5
TOTAL	38	26	281	3/17	72	70t	2	85.5
RUSHING	- A	١TT	YI	DS	AVG		LG	TD
Samaje Perine		11	1	59	5.4		11	0
Joe Mixon		10		33	3.3		10	1
Joe Burrow		3		11	3.7		9	0
TOTAL		24	1	03	4.3		11	1
RECEIVING	N	10	YD		AVG		LG	TD
Ja'Marr Chase		6	15	i9	26.5	- 7	70t	1
Tee Higgins		5	3	2	6.4		10	0
Samaje Perine		4		4	6.0		10	1
Tyler Boyd		4		4	6.0		9	0
C.J. Uzomah		2		6	8.0		9	0
Chris Evans		2	1	5	7.5		8	0
Drew Sample		2		9	4.5		6	0
Joe Mixon		1		2	2.0		2	0
TOTAL	:	26	28	11	10.8	7	70t	2
TAB REFELLAS	-						VBO	
TOP DEFENSE Jessie Bates III	TO	9	SOLO 8	AST 1		к. 0	YDS 0.0	INT
Vonn Bell		9	8	1	0		0.0	0
Chidobe Awuzie		9 6	8	1		.0		0
Unidode Awuzie		D	5	1	0	.0	0.0	1
FIELD GOALS	F	GM/F	GA	PER	CENT		RES	ULTS
Evan McPherson			0-2		0.0	5	7RU,	49WL
TOTAL			0-2		0.0			

First Downs	21	18
3rd-Down Eff. (Made/Att/Pct)	4/11/36%	5/14/36%
4th-Down Eff. (Made/Att/Pct)	0/0/0%	2/2/100%
Total Net Yards	466	367
Total Plays	63	65
Yards Per Play	7.4	5.6
Rushes/Net Yards	22/133	24/103
Net Passing	333	264
Pass Attempts/Completions	39/27	38/26
Had Intercepted	1	2
Sacked/Yards Lost	2/11	3/17
Punts/Average	2/33.5	5/38.8
Penalties/Yards	2/10	2/21
Fumbles/Lost	0/0	0/0
Possession Time	33:59	34:06



WEEK 6 Green Bay Packers 24, Chicago Bears 14 62,332 C Soldier Field C Oct 17, 2021

n

10

n

7 0 7



Ch	ica	go Bears S	Starters			G	Green Bay Packers Starters						
OFFENSE DEF			DEFENS	DEFENSE			OFFENSE						
WR	11	D. Mooney	DE	98	B. Nichols	WR	17	D. Adams	DE	94	D. Lowry		
WR	12	A. Robinson II	NT	90	A. Blackson	LT	74	E. Jenkins	NT	97	K. Clark		
LT	71	J. Peters	DT	96	A. Hicks	LG	76	J. Runyan	DE	96	K. Keke		
LG	65	C. Whitehair	OLB	52	K. Mack	C	71	J. Myers	OLB	91	P. Smith		
С	67	S. Mustipher	ILB	44	A. Ogletree	RG	70	R. Newman	OLB	52	R. Gary		
RG	68	J. Daniels	ILB	58	R. Smith	RT	77	B. Turner	ILB	51	K. Barnes		
RT	70	E. Wilkinson	OLB	94	R. Quinn	TE	89	M. Lewis	ILB	59	D. Campbell		
TE	85	C. Kmet	CB	22	K. Vildor	WR	13	A. Lazard	CB	21	E. Stokes		
TE	18	J. James	S	4	E. Jackson	QB	12	A. Rodgers	CB	24	I. Yiadom		
QB	1	J. Fields	S	38	T. Gipson Sr.	RB	33	A. Jones	S	31	A. Amos		
RB	24	K. Herbert	CB	33	J. Johnson	TE	85	R. Tonyan	S	26	D. Savage		

OFFICIALS: Referes: Bradley Rogers (126), Umpire: Carl Paganelli (124), Down Judge: Kent Payne (79), Line Judge: Thomas Eaton (87), Field Judge: Aaron Santi (50), Field Judge: Dominique Pender (114), Back Judge: Greg Steed (12), Replay Official: Kevin Brown, Replay Official: Bob Hubbell

### **SCORING DRIVES**

TEAM	QTR	TIME	SCORING PLAY	GB	CHI
Bears	1	06:45	K.Herbert 1 yd. run (C.Santos kick) (8-80, 4:24)	0	7
Packers	2	09:59	A.Lazard 1 yd. pass from Aa.Rodgers (M.Crosby kick) (12-80, 6:14)	7	7
Packers	2	04:09	M.Crosby 39 yd. Field Goal (7-38, 3:54)	10	7
Packers	3	06:00	A.Jones 12 yd. pass from Aa.Rodgers (M.Crosby kick) (10-90, 6:54)	17	7
Bears	4	08:44	D.Mooney 5 yd. pass from J.Fields (C.Santos kick) (10-80, 6:16)	17	14
Packers	4	04:30	Aa.Rodgers 6 vd. run (M.Crosby kick) (7-75, 4:14)	24	14

#### GREEN BAY PACKERS

	ONLEN	DAI	<b>_</b>			2			
PASSING		ATT	CP	YDS	SK/YD	TD	LG	INT	RTG
Aaron Rodgers		23	17	195	3/26	2	41	0	128.0
TOTAL		23	17	195	3/26	2	41	0	128.0
									-
RUSHING			ATT		DS	AVG		LG	TD
Aaron Jones			13		76	5.8		28	0
AJ Dillon			11		59	5.4		36	0
Aaron Rodgers			7		19	2.7		16	1
TOTAL			31	1	54	5.0		36	1
RECEIVING		1	00	YD	S	AVG		LG	TD
Davante Adams			4	8	9	22.3		41	0
Aaron Jones			4	3	4	8.5		12t	1
Allen Lazard			3	2	7	9.0		13	1
Marcedes Lewis			2	1	7	8.5		9	0
Robert Tonyan			2	1	0	5.0		6	0
Amari Rodgers			1	1	4	14.0		14	0
Josiah Deguara			1		4	4.0		4	0
TOTAL			17	19	15	11.5		41	2
TOP DEFENSE		то	т	SOLO	AST	S	.к	YDS	INT
De'Vondre Campt	الم		6	4	2		0	0.0	0
Dean Lowry			5	4	1	-	.0	10.0	0
Rasul Douglas			5	5	0		.0	0.0	0
FIELD GOALS			FGM	/FGA	PE	RCEN	т	RE	SULTS
Mason Crosby				1-1		100.	0		39G

 TOTAL
 1-1
 100.0

 The Packers (5-1) beat the Bears (3-3) for the 20th time in 23 games counting the playoffs and improved to 22-5 with Rodgers as the starter gainst Chicago. They also prevented their rivals from tying them for the NFC North lead. Rodgers shook off a sluggish start, throwing a 1-yard touchdown to Allen Lazard in the second quarter and a 12-yarder to Aaron Jones in the third, making it 17-7. Rodgers put away the Bears after Justin Fields threw a 5-yard touchdown to Darnell Mooney, cutting the lead to three with 8-44 left. He scrambled in from the 6 to cap a 75-yard trive, bumping the lead back up to 10. Rodgers finished 17 of 23 for 195 yards, including a 41-yarder that helped set up Rodgers' TD scramble. Jones ran for 76 yards and caught four passes for 34, helping the Packers remain unbeaten since a season-opening 38-3 loss to New Orleans in Jacksonville. Mason Crosby made his lone field goal and all three extra points coming off a shaky outing. A week earlier against Clincinnati, he missed three field goals and an extra point before booting the winning 49-yarder in overtime. Fields led the Bears on an 80-yard touchdown drive on their first possession, only to cool off after that. The No. 11 overall draft pick was 16 for 27 for 174 yards with a touchdown and an interception.

(10-90, 6:54)							17	1
0-80, 6:16)							17	14
							24	14
C	HICAGO	В	EAR	lS_				
PASSING	ATT	CP	YDS :	SK/YD	TD	LG	INT	RTG
Justin Fields	27	16	174	4/37	1	21	1	75.2
TOTAL	27	16	174	4/37	1	21	1	75.2
RUSHING		TT	YDS	2	AVG		LG	TD
Khalil Herbert	,	19	97		5.1		25	1
Justin Fields		6	43		7.2		16	0
Cole Kmet		1			0.0		0	Ő
TOTAL		26	140	)	5.4		25	1
101112		20		,	0.1		20	
RECEIVING	1	0	YDS		AVG		LG	TD
Darnell Mooney		5	45		9.0		15	1
Allen Robinson II		4	53		13.3		20	0
Cole Kmet		4	49		12.3		21	0
Khalil Herbert		2	15		7.5		8	0
Marquise Goodwin		1	12		12.0		12	0
TOTAL		16	174	1	10.9		21	1
TOP DEFENSE	TO	T	SOLO	AST	SC	K	YDS	INT
Roquan Smith	1:	2	6	6	0.	0	0.0	0
Eddie Jackson	;	В	6	2	0.	0	0.0	0
Tashaun Gipson Sr.	:	5	4	1	0.	0	0.0	0
FIELD GOALS	F No Field (	GM/		PER	CENT	1	RES	ULTS

TEAM STATISTICS	PACKERS	BEARS
First Downs	22	21
3rd-Down Eff. (Made/Att/Pct)	2/8/25%	4/11/36%
4th-Down Eff. (Made/Att/Pct)	1/1/100%	1/2/50%
Total Net Yards	323	277
Total Plays	57	57
Yards Per Play	5.7	4.9
Rushes/Net Yards	31/154	26/140
Net Passing	169	137
Pass Attempts/Completions	23/17	27/16
Had Intercepted	0	1
Sacked/Yards Lost	3/26	4/37
Punts/Average	3/56.0	4/40.3
Penalties/Yards	3/51	7/54
Fumbles/Lost	0/0	1/0
Possession Time	32:17	27:43



WEEK 7

Green Bay Packers 24, Washington Football Team 10 78,219 C Lambeau Field C Oct 24, 2021

7

0

0

7

3



Washington Football Team .... Green Bay Packers .....

	-				Starters			Bay Pack			-
OFFEN	6E		DEFENS			OFFEN			DEFENS	SE .	
WR	2	D. Brown	DE	99	C. Young	WR	17	D. Adams	DE	94	D. Lowry
WR	13	A. Humphries	DT	94	D. Payne	LT	74	E. Jenkins	NT	97	K. Clark
WR	17	T. McLaurin	DT	93	J. Allen	LG	76	J. Runyan	DE	96	K. Keke
LT	72	C. Leno	DE	90	M. Sweat	C	62	L. Patrick	OLB	52	R. Gary
LG	79	E. Flowers Sr.	OLB	55	C. Holcomb	RG	70	R. Newman	ILB	42	O. Burks
С	73	C. Roullier	MLB	52	J. Davis	RT	77	B. Turner	ILB	59	D. Campbel
RG	71	W. Schweitzer	CB	29	K. Fuller	TE	89	M. Lewis	CB	21	E. Stokes
RT	78	C. Lucas	CB	20	B. McCain	WR	13	A. Lazard	CB	29	R. Douglas
TE	83	R. Seals-Jones	DB	25	B. St-Juste	QB	12	A. Rodgers	S	31	A. Amos
QB	4	T. Heinicke	SS	26	L. Collins	RB	33	A. Jones	S	26	D. Savage
RB	24	A. Gibson	FS	31	K. Curl	TE	85	R. Tonvan	CB	39	C. Sullivan

OFFICIALS: Replay Assistant: Robert Lu, Roternee: Ronald Torbert (62), Umpire: Mark Pellis (131), Down Judge: Kevin Codey (16), Line Judge: Mark Steinkerchner (64), Field Judge: Ryan Dickson (25), Field Judge: Gary Cavaletto (60), Back Judge: Tony Josselyn (67), Replay Official: Saleem Choudhry, Replay Assistant: Meddie Kalegi

### SCORING DRIVES

TEAM	QTR	TIME	SCORING PLAY	WAS	GB
Packers	1	07:11	D.Adams 17 yd. pass from Aa.Rodgers (M.Crosby kick) (13-75, 7:49)	0	7
Washington	1	02:26	T.McLaurin 40 yd. pass from T.Heinicke (C.Blewitt kick) (8-83, 4:45)	7	7
Packers	2	00:15	A.Lazard 10 yd. pass from Aa.Rodgers (M.Crosby kick) (9-72, 2:43)	7	14
Packers	3	12:30	R.Tonyan 20 yd. pass from Aa.Rodgers (M.Crosby kick) (3-27, 1:37)	7	21
Packers	4	11:22	M.Crosby 39 yd. Field Goal (9-75, 4:43)	7	24
Washington	4	02:25	C Blewitt 45 vd Field Goal (6-11 3:14)	10	24

#### WASHINGTON FOOTBALL TEAM

		-						
PASSING	ATT	CP	YDS	SK/YD	TD	LG	INT	RTG
Taylor Heinicke	37	25	268	4/33	1	40t	1	86.3
TOTAL	37	25	268	4/33	1	40t	1	86.3
BUQUUQ								-
RUSHING	1	ATT	Y		AVG		LG	TD
Taylor Heinicke		10		95	9.5		38	0
Antonio Gibson		14		51	3.6		6	0
DeAndre Carter		1			27.0		27	0
J.D. McKissic		4		22	5.5		8	0
TOTAL		29	1	95	6.7		38	0
RECEIVING	1	10	YD	S I	AVG		LG	TD
Terry McLaurin		7	12	2 .	17.4		40t	1
Ricky Seals-Jones		6	5	1	8.5		14	0
J.D. McKissic		4	3	4	8.5		15	0
Adam Humphries		3	3	6 .	12.0		17	0
Dax Milne		2	1	6	8.0		13	0
Antonio Gibson		2		5	2.5		5	0
DeAndre Carter		1		4	4.0		4	0
TOTAL	1	25	26	8 1	0.7		40t	1
TOP DEFENSE	TO	T	SOLO	AST	SC	K	YDS	INT
Landon Collins		7	6	1	0	.0	0.0	0
Cole Holcomb	1	6	4	2	0	.0	0.0	0
Kamren Curl		6	5	1	0	0	0.0	0
FIELD GOALS	1	GM	FGA	PER	CEN	r	RES	ULTS
Chris Blewitt			1-2		50.	)	428	3, 45G
TOTAL			1-2		50.	)		

Packers QB Aaron Rodgers threw touchdown passes to three receivers and the defense stood tall in the red zone to help the Packers beat Washington 24-10 on Sunday for their sixth consecutive victory. Washington (2-5) lost its third straight despite outgaining Green Bay 430-304 and never punting all day. Washington had five scoreless trips inside Green Bay's 30-yard line, including back-to-back series that ended inside the 5. Before Sunday, Packers opponents had scored touchdowns every time they reached the red zone. Rodgers withstood back trouble and went 27 of 35 for 274 yards with touchdown passes to Davante Adams, Allen Lazard and Robert Tonyan. Washington's Taylor Heinicke was 25 of 36 for 268 yards with one touchdown and one interception. He also ran for a game-high 95 yards on 10 carries. After both teams scored touchdowns on their opening drives, the game remained tied at 7 until Green Bay took the lead for good with 15 seconds left in the first half on Lazard's 10-yard reception. Green Bay extended the lead early in the third quarter when a turnover set up Rodgers 20-yard touchdown pass to Tonyan. The touchdown came three plays after Gary sacked Heinicke and forced a fumble that Dean Lowry recovered at Washington's 27. Washington then wasted numerous chances to get back into the game. zone. On a fourth-and-goal sneak attempt from half a yard away, Heinicke fumbled and couldn't cross the goal line after he regained possession. Washington's next drive ended when Heinicke couldn't connect with Ricky Seals-Jones on fourth-and-2 from the 3. Heinicke later got the offense to Green Bay's 12 before Chandon Sullivan intercepted a pass on third-and-8 in the end zone.

G	REEN	BAY	Ρ	AC	KEF	۲S			
PASSING		ATT	CP	YDS	SK/YD	TD	LG	INT	RTG
Aaron Rodgers		35	27	274	3/27	3	26	0	127.6
TOTAL		35	27	274	3/27	3	26	0	127.6
RUSHING		1	ATT	Y	DS	AVG		LG	TD
Aaron Jones			6		19	3.2		9	0
Aaron Rodgers			2		17	8.5		15	0
Equanimeous St. Bro	wn		1		13	13.0		13	0
AJ Dillon			3		6	2.0		3	0
Kylin Hill			3		2	0.7		3	0
TOTAL			15		57	3.8		15	0
RECEIVING		1	NO	YE	)S	AVG		LG	TD
Davante Adams			6	1	76	12.7		26	1
Allen Lazard			5	(	50	12.0		19	1
Aaron Jones			5	:	20	4.0		10	0
Robert Tonyan			4	(	53	15.8		25	1
Marcedes Lewis			3	:	31	10.3		17	0
Randall Cobb			3	1	22	7.3		15	0
AJ Dillon			1		2	2.0		2	0
TOTAL			27	2	74	10.1		26	3
TOP DEFENSE		TO	Т	SOLO	AST	S	CK	YDS	INT
De'Vondre Campbell		1	4	11	3	0	0.0	0.0	0
Rashan Gary			7	3	4	2	.0	11.0	0
Adrian Amos			6	6	0	0	0.0	0.0	0
FIELD GOALS		1	FGM	/FGA	PE	RCEN	Т	RE	SULTS
Mason Crosby				1-2		50.	0	34	B, 39G
TOTAL				1-2		50.	0		

<b>TEAM STATISTICS</b>	WASHINGTON	PACKERS
First Downs	25	19
3rd-Down Eff. (Made/Att/Pct)	4/11/36%	6/12/50%
4th-Down Eff. (Made/Att/Pct)	1/4/25%	1/1/100%
Total Net Yards	430	304
Total Plays	70	53
Yards Per Play	6.1	5.7
Rushes/Net Yards	29/195	15/57
Net Passing	235	247
Pass Attempts/Completions	37/25	35/27
Had Intercepted	1	0
Sacked/Yards Lost	4/33	3/27
Punts/Average	0/0.0	3/46.3
Penalties/Yards	4/50	4/36
Fumbles/Lost	4/1	2/1
Possession Time	32:54	27:06



#### WEEK 8 Green Bay Packers 24, Arizona Cardinals 21 63,696 🐚 State Farm Stadium 🐚 Oct 28, 2021

0



21

Green Bay Packers Arizona Cardinals

#### 10 7 0 7 Cuson Boy Deales - 64

7

	201	na Cardina	lis ətar	ters	5	GI	een	n Bay Pack	ers Sta	rte	rs
DFFENS	ε		DEFENS	E		OFFEI	ISE		DEFENS	E	
NR	10	D. Hopkins	DE	94	Z. Allen	WR	19	E. St. Brown	DE	94	D. Lowry
VR	13	C. Kirk	DT	97	J. Phillips	LT	74	E. Jenkins	NT	97	K. Clark
NR	18	A. Green	OLB	55	C. Jones	LG	76	J. Runyan	OLB	91	P. Smith
.Τ	74	D. Humphries	OLB	44	M. Golden	C	62	L. Patrick	OLB	52	R. Gary
G	67	J. Pugh	ILB	9	I. Simmons	RG	70	R. Newman	ILB	51	K. Barnes
	64	S. Harlow	LB	58	J. Hicks	RT	77	B. Turner	ILB	59	D. Campbe
RG	79	J. Jones	CB	7	B. Murphy Jr.	TE	89	M. Lewis	CB	21	E. Stokes
RT	68	K. Beachum	CB	20	M. Wilson	WR	18	R. Cobb	CB	29	R. Douglas
TE .	86	Z. Ertz	CB	23	R. Alford	WR	8	A. Rodgers	S	31	A. Amos
QB	1	K. Murray	S	3	B. Baker	QB	12	A. Rodgers	S	26	D. Savage
RB	2	C. Edmonds	S	34	J. Thompson	RB	33	A. Jones	CB	39	C. Sullivan

OFFICIALS: Referee: Alex Kemp (55), Umpire: Richard Hall (49), Bown Judge: Mike Carr (63), Line Judge: Jeff Bergman (32), Field Judge: John Jenkins (117), Side Judge: Dale Shaw (104), Back Judge: Scott Helverson (32), Relay Official: Mike Chase

### **SCORING DRIVES**

TEAM	QTR	TIME	SCORING PLAY	GB	ARI
Cardinals	1	06:17	C.Edmonds 11 yd. run (M.Prater kick) (7-63, 3:43)	0	7
Packers	2	12:54	A.Jones 2 yd. run (M.Crosby kick) (14-75, 8:23)	7	7
Packers	2	06:24	M.Crosby 21 yd. Field Goal (4-0, 0:19)	10	7
Packers	3	11:37	R.Cobb 2 yd. pass from Aa.Rodgers (M.Crosby kick) (5-14, 2:16)	17	7
Cardinals	3	06:22	J.Conner 2 yd. run (M.Prater kick) (12-81, 5:15)	17	14
Packers	4	14:56	R.Cobb 6 yd. pass from Aa.Rodgers (M.Crosby kick) (12-91, 6:26)	24	14
Cardinals	4	10:45	J.Conner 9 yd. run (M.Prater kick) (11-75, 4:11)	24	21

	GREEN	BAY	P	ACI	KER	S			
PASSING		ATT	CP	YDS	SK/YD	TD	LG	INT	RTG
Aaron Rodgers		37	22	184	1/0	2	33	0	90.4
TOTAL		37	22	184	1/0	2	33	0	90.4
RUSHING			TT	YD	2	AVG		LG	TD
A.I Dillon			16		78	4.9		12	0
Aaron Jones			15		59	3.9		16	1
Amari Rodgers			1			11.0		11	0
Aaron Rodgers			2		3	1.5		4	0
TOTAL			34	15	i1	4.4		16	1
RECEIVING		1	10	YD	-	AVG		LG	TD
Aaron Jones			7	5		7.3		19	0
Juwann Winfree			4	3	-	7.5		12	0
Robert Tonyan			3	4	-	16.3		33	0
Randall Cobb			3	1	-	5.0		7	2
Josiah Deguara			2	2		10.0		12	0
Equanimeous St.	Brown		2	1		6.0		7	0
Amari Rodgers			1		7	7.0		7	0
TOTAL		1	22	18	4	8.4		33	2
TOP DEFENSE		TO.	г	SOLO	AST	SC	K	YDS	INT
Rasul Douglas			9	9	0	0.	0	0.0	1
De'Vondre Campb	ell		7	4	3	1.	0	4.0	0
Eric Stokes		1	6	5	1	0.	0	0.0	0
FIELD GOALS		F	GM	FGA	PFF	CENT		RES	ULTS
Mason Crosby			~	1-1	1.51	100.0			21G
TOTAL				1-1		100.0			210
TOTAL						100.0			

Rasul Douglas was living the life of an NFL journeyman just a few weeks ago, bouncing between camps and practice squads. Now he's a Thursday night hero for the league's hottest team — at one of his former team's expense. Douglas corralled an interception with 12 seconds left in the fourth quarter that helped the Packers knock off the previously unbeaten Arizona Cardinals 24-21 in a thriller that featured two of the NFL's top quarterbacks. The Cardinals looked like they were going to rally to win their eighth straight game but Kyler Murray threw the stunning interception on second-and-goal as the home crowd groaned in disbelief. A J. Green didn't expect the pass to come his way, never turned around and Douglas was there to snatch the ball in the corner of the end zone. Randall Cobb's clutch night was much needed since Green Bay was playing without their two top receivers. Davante Adams and Allen Lazard were put on the reserve/COVID-19 list earlier in the week, but the 31-year-old Cobb responded with two touchdowns that were both tough catches in traffic. Cobb's 6-yard touchdown catch on the first play of the fourth quarter put the Packers up 24-14. He only caught three passes on Thursday, but they were important ones. Green Bay (7-1) has won seven straight games after dropping the season opener. Green Bay grabbed a 10-7 halftime advantage by making a field goal after Cardinals rookie Rondale Moore mishandled a punt deep in Arizona territory. Early in the third quarter, Murray threw a pass that was deflected by Moore into the hands of Green Bay's Henry Black at the Arizona 14. Five plays later, Rodgers found Cobb in the corner of the end zone for a touchdown and 17-7 lead. The Cardinals responded but fell just short of the win. Murray finished with 274 yards passing and two interceptions

	ARIZONA	6	4.6		IA/	-2			
PASSING		ATT	CP	YDS	SK/Y	D TD	LG	INT	RTG
Kyler Murray		33	22	274	2/1	4 0	55	2	67.0
TOTAL		33	22	274	2/1	4 0	55	2	67.0
RUSHING		P	TT	YE	IS	AVG		LG	TD
Chase Edmonds			7	3	30	4.3		11t	1
James Conner			5	2	22	4.4		9t	2
Kyler Murray			6	2	21	3.5		9	0
Rondale Moore			2		1	0.5		2	0
TOTAL			20	7	74	3.7		11t	3
RECEIVING		1	0	YD	S	AVG		LG	TD
A.J. Green			5	5	0	10.0		23	0
Christian Kirk			4	4	6	11.5		29	0
Zach Ertz			4	4	2	10.5		20	0
Chase Edmonds			3	3	9	13.0		22	0
Rondale Moore			3	2	4	8.0		9	0
DeAndre Hopkins			2	6	6	33.0		55	0
Antoine Wesley			1		7	7.0		7	0
TOTAL		1	22	27	4	12.5		55	0
TOP DEFENSE		TO	Г	SOLO	AST	SC SC	K	YDS	INT
Jordan Hicks		13	2	7	Ę	5 0	.0	0.0	0
Jalen Thompson		1	0	4	6	6 0	.0	0.0	0
Budda Baker			7	6	1	0	.0	0.0	0
FIELD GOALS		F	GM	/FGA	PE	RCEN	Г	RES	ULTS
	No	Field (	Goal	s					

ADIZONA CADDINALC

## TEAM STATISTICS PACKERS CARDINALS

First Downs	24	22
3rd-Down Eff. (Made/Att/Pct)	6/14/43%	4/10/40%
4th-Down Eff. (Made/Att/Pct)	2/4/50%	2/2/100%
Total Net Yards	335	334
Total Plays	72	55
Yards Per Play	4.7	6.1
Rushes/Net Yards	34/151	20/74
Net Passing	184	260
Pass Attempts/Completions	37/22	33/22
Had Intercepted	0	2
Sacked/Yards Lost	1/0	2/14
Punts/Average	3/51.3	3/55.3
Penalties/Yards	7/60	7/59
Fumbles/Lost	2/0	2/1
Possession Time	37:35	22:25

## National Football League Game Summary

NFL Copyright © 2021 by The National Football League. All rights reserved. This summary and play-by-play is for the express purpose of assisting media in their coverage of the game; any other use of this material is prohibited without the written permission of the National Football League.

	day, 10/	/28/2021		G	at State Farm	ers at Arizona Stadium, Glendale				Sta	rt Time: 5:22	PM MST
						Day Weather —						
Game Weatl	her: Sur	nny						Temp: 86	° F (30.0° C) Humi	dity:	15%, Wind: N	IE 7 mpł
Played Retra	actable I	Roof - Oper	on Turf: Grass						Outdoor We	athe	r: Sunny, Win	d Chill: (
						Officials						
Do	force	Kemp, Alex	(EE)			all, Richard (49)			Down Judge: Carr	MIL	(6.)	
		Bergman, J				enkins, John (117)			Side Judge: Sha			
	-	Helverson,			Replay Official: Cl				g	,		
	0											
						Lineups ———						
	04		een Bay Packers		Defense				izona Cardinals		Defense	
	Offe				Defense	1		Offense			Defense	
	19 E.St.		DE		D.Lowry	WR		D.Hopkins	DE		Z.Allen	
	74 E.Jer 76 J.Rur		NT OLB		K.Clark R.Gary	TE LT		Z.Ertz D.Humphries	DT		J.Phillips I.Simmons	
	52 L.Pat	5	ILB		D.Campbell	LG		J.Pugh	ILB		J.Hicks	
	70 R.Ne				K.Barnes	C		S.Harlow	OLB		C.Jones	
RT 7	77 B.Tu	rner	OLB	91	P.Smith	RG	79	J.Jones	OLB	44	M.Golden	
TE 8	39 M.Le	ewis	CB	39	C.Sullivan	RT	68	K.Beachum	CB	7	B.Murphy	
WR 1	18 R.Co	bb	CB	21	E.Stokes	WR	13	C.Kirk	CB	20	M.Wilson	
WR	8 Am.F	Rodgers		29	R.Douglas	WR	18	A.Green	CB		R.Alford	
	12 Aa.R	-	S		A.Amos	QB		K.Murray	S		J.Thompson	
RB 3	33 A.Jor	nes	S	26	D.Savage	RB	2	C.Edmonds	S	3	B.Baker	
					CB 24 I.Yiadom, RB 2 43 H.Bradley, LB 44			5 M.Prater, RE	Substitutions			
A.Dillon, RB T.Summers, I.McDuffie, (	32 K.Hi , TE 49 I G 64 B.E vis, TE 8	ill, S 41 H.B D.Dafney, L Braden, C 6 35 R.Tonyan	CB 22 S.Jean-Char lack, LB 42 O.Burks B 50 W.Mercilus, LE 7 J.Hanson, T 73 Y. , WR 86 M.Taylor, '	, LS 3 53 Nijm	43 H.Bradley, LB 44	ILB 25 Z.Coll J.Wiggins, O T.Vallejo, OL	ins, LB 4 B 52 iels,	5 M.Prater, RE RB 29 J.Ward, 2 D.Kennard, C V.Dimukeje, I TE 84 D.Harris	3 6 J.Conner, P 14 A	3 A.H .S 46 63 D	Amilton, S 38 A.Brewer, ILE I.Isidora, OL 6	3 51 6 J.Mile:
A.Dillon, RB T.Summers, I.McDuffie, ( TE 84 T.Day	32 K.Hi , TE 49 I G 64 B.E vis, TE 8	ill, S 41 H.B D.Dafney, L Braden, C 6 35 R.Tonyan	CB 22 S.Jean-Char lack, LB 42 O.Burks B 50 W.Mercilus, LE 7 J.Hanson, T 73 Y. WR 86 M.Taylor, ' 96 K.Keke	, LS 3 53 Nijm	43 H.Bradley, LB 44 J.Garvin, LB 58 han, TE 81 J.Deguara,	ILB 25 Z.Coll J.Wiggins, O T.Vallejo, OL TE 81 D.Dan	ins, LB 4 B 52 iels,	5 M.Prater, RE RB 29 J.Ward, 2 D.Kennard, C V.Dimukeje, I TE 84 D.Harris <i>N</i> auro	B 6 J.Conner, P 14 A S 31 C.Banjo, CB 3: DLB 45 D.Gardeck, L LB 59 J.Walker, OL S, WR 85 A.Wesley,	3 A.H .S 46 63 D	Amilton, S 38 A.Brewer, ILE I.Isidora, OL 6	3 51 6 J.Miles
A.Dillon, RB T.Summers, I.McDuffie, ( TE 84 T.Dav T.Slaton, DL	32 K.Hi , TE 49 I G 64 B.E vis, TE 8 _ 95 T.La	ill, S 41 H.B D.Dafney, L Braden, C 6 35 R.Tonyan	CB 22 S.Jean-Char lack, LB 42 O.Burks B 50 W.Mercilus, LE 7 J.Hanson, T 73 Y. , WR 86 M.Taylor, '	, LS 3 53 Nijm	43 H.Bradley, LB 44 J.Garvin, LB 58 han, TE 81 J.Deguara,	ILB 25 Z.Coll J.Wiggins, O T.Vallejo, OL TE 81 D.Dan L.Fotu, DE 9	ins, LB 4 B 52 iels, 6 J.N	5 5 M.Prater, RE RB 29 J.Ward, 2 D.Kennard, C 2 V.Dimukeje, I TE 84 D.Harris <i>J</i> auro	3 6 J.Conner, P 14 A S 31 C.Banjo, CB 3 DLB 45 D.Gardeck, L LB 59 J.Walker, OL , WR 85 A.Wesley, Did Not Play —	3 A.H .S 46 63 D	Amilton, S 38 A.Brewer, ILE I.Isidora, OL 6	3 51 6 J.Miles
A.Dillon, RB T.Summers, I.McDuffie, ( TE 84 T.Day	32 K.Hi , TE 49 I G 64 B.E vis, TE 8 _ 95 T.La	ill, Š 41 H.B D.Dafney, L Braden, C 6 85 R.Tonyan ancaster, Dl	CB 22 S.Jean-Char lack, LB 42 O.Burks B 50 W.Mercilus, LE 7 J.Hanson, T 73 Y. , WR 86 M.Taylor, ' - 96 K.Keke - <b>Did Not Play</b> —	, LS 3 53 Nijm	43 H.Bradley, LB 44 J.Garvin, LB 58 han, TE 81 J.Deguara,	ILB 25 Z.Coll J.Wiggins, O T.Vallejo, OL TE 81 D.Dan L.Fotu, DE 9	ins, LB 4 B 52 iels, 6 J.N	5 M.Prater, RE RB 29 J.Ward, 2 D.Kennard, C 2 V.Dimukeje, I TE 84 D.Harris <i>J</i> auro OL 69 Z.Johnso	8 6 J.Conner, P 14 A S 31 C.Banjo, CB 3 JLB 45 D.Gardeck, L LB 59 J.Walker, OL , WR 85 A.Wesley, Did Not Play — on	3 A.H .S 46 63 D	Amilton, S 38 A.Brewer, ILE I.Isidora, OL 6	3 51 6 J.Mile:
A.Dillon, RB T.Summers, I.McDuffie, ( TE 84 T.Dav T.Slaton, DL QB 10 J.Lov	22 K.Hi , TE 49 I G 64 B.E vis, TE 8 95 T.La	ill, Š 41 H.B D.Dafney, L Braden, C 6 35 R.Tonyan ancaster, Dl	CB 22 S.Jean-Char lack, LB 42 O.Burks B 50 W.Mercilus, LE J J.Hanson, T 73 Y. WR 86 M.Taylor, ' 96 K.Keke - <b>Did Not Play</b> — - <b>Not Active</b> —	, LS 3 53 .Nijm WR	43 H.Bradley, LB 44 J.Garvin, LB 58 han, TE 81 J.Deguara,	ILB 25 Z.Coll J.Wiggins, O T.Vallejo, OL TE 81 D.Dan L.Fotu, DE 9 QB 12 C.McC	ins, LB 4 B 52 iels, 5 J.M	5 M.Prater, RE RB 29 J.Ward, 2 D.Kennard, C V.Dimukeje, I TE 84 D.Harris <i>J</i> auro OL 69 Z.Johnse r, WR 17 A.Isa	3 6 J.Conner, P 14 A S 31 C.Banjo, CB 3 DLB 45 D.Gardeck, L LB 59 J.Walker, OL , WR 85 A.Wesley, Did Not Play —	3 A.H .S 46 63 D DE 9	lamilton, S 38 o A.Brewer, ILE J.Isidora, OL 6 1 M.Dogbe, D	3 51 6 J.Miles T 95
A.Dillon, RB T.Summers, I.McDuffie, I TE 84 T.Dav T.Slaton, DL QB 10 J.Lov LB 9 J.Smith	22 K.Hi , TE 49 I G 64 B.E vis, TE 8 95 T.La	ill, Š 41 H.B D.Dafney, L Braden, C 6 35 R.Tonyan ancaster, Dl	CB 22 S.Jean-Char lack, LB 42 O.Burks B 50 W.Mercilus, LE J J.Hanson, T 73 Y. WR 86 M.Taylor, ' 96 K.Keke - <b>Did Not Play</b> — - <b>Not Active</b> —	, LS 3 53 .Nijm WR	43 H.Bradley, LB 44 J.Garvin, LB 58 an, TE 81 J.Deguara, 38 J.Winfree, DL 93 	ILB 25 Z.Coll J.Wiggins, O T.Vallejo, OL TE 81 D.Dan L.Fotu, DE 9 QB 12 C.McC	ins, LB 4 B 52 iels, 6 J.N oy, vele ce, [	5 M.Prater, RE RB 29 J.Ward, 2 D.Kennard, C V.Dimukeje, I TE 84 D.Harris <i>J</i> auro OL 69 Z.Johnse r, WR 17 A.Isa	3 6 J.Conner, P 14 A S 31 C.Banjo, CB 3: DLB 45 D.Gardeck, L E 59 J.Walker, OL B 59 J.Walker, OL WR 85 A.Wesley, Did Not Play — On Not Active —	3 A.H .S 46 63 D DE 9	lamilton, S 38 o A.Brewer, ILE J.Isidora, OL 6 1 M.Dogbe, D	3 51 6 J.Miles T 95
A.Dillon, RB T.Summers, I.McDuffie, I TE 84 T.Dav T.Slaton, DL QB 10 J.Lov LB 9 J.Smith	22 K.Hi , TE 49 I G 64 B.E vis, TE 8 95 T.La	ill, Š 41 H.B D.Dafney, L Braden, C 6 35 R.Tonyan ancaster, Dl	CB 22 S.Jean-Char lack, LB 42 O.Burks B 50 W.Mercilus, LE J J.Hanson, T 73 Y. WR 86 M.Taylor, ' 96 K.Keke - <b>Did Not Play</b> — - <b>Not Active</b> —	, LS 3 53 .Nijm WR	43 H.Bradley, LB 44 J.Garvin, LB 58 an, TE 81 J.Deguara, 38 J.Winfree, DL 93 	ILB 25 Z.Coll J.Wiggins, O T.Vallejo, OL TE 81 D.Dan L.Fotu, DE 9 QB 12 C.McC QB 12 C.Stre 90 R.Lawren	ins, LB 4 B 52 iels, 6 J.N oy, vele ce, [	5 M.Prater, RE RB 29 J.Ward, 2 D.Kennard, C V.Dimukeje, I TE 84 D.Harris <i>J</i> auro OL 69 Z.Johnse r, WR 17 A.Isa	3 6 J.Conner, P 14 A S 31 C.Banjo, CB 3: DLB 45 D.Gardeck, L E 59 J.Walker, OL B 59 J.Walker, OL WR 85 A.Wesley, Did Not Play — On Not Active —	3 A.H .S 46 63 D DE 9	lamilton, S 38 o A.Brewer, ILE J.Isidora, OL 6 1 M.Dogbe, D	3 51 6 J.Miles T 95
A.Dillon, RB T.Summers, I.McDuffie, ( TE 84 T.Dav T.Slaton, DL QB 10 J.Lov LB 9 J.Smith 90 J.Heflin	22 K.Hi , TE 49 I G 64 B.E vis, TE 8 95 T.La	ill, Š 41 H.B D.Dafney, L Braden, C 6 35 R.Tonyan ancaster, Dl	CB 22 S.Jean-Char lack, LB 42 O.Burks B 50 W.Mercilus, LE 7 J.Hanson, T 73 Y. 96 K.Keke - <b>Did Not Play</b> — - <b>Not Active</b> — 16 V.Scott, LB 54 L.	, LS 3 53 .Nijm WR	43 H.Bradley, LB 44 J.Garvin, LB 58 an, TE 81 J.Deguara, 38 J.Winfree, DL 93 	ILB 25 Z.Coll J.Wiggins, O T.Vallejo, OL TE 81 D.Dan L.Fotu, DE 9 QB 12 C.McC QB 12 C.Stre 90 R.Lawren	ins, LB 4 B 52 iels, 6 J.N oy, vele ce, [	5 M.Prater, RE RB 29 J.Ward, 2 D.Kennard, C V.Dimukeje, I TE 84 D.Harris <i>J</i> auro OL 69 Z.Johnse r, WR 17 A.Isa	3 6 J.Conner, P 14 A S 31 C.Banjo, CB 3: DLB 45 D.Gardeck, L E 59 J.Walker, OL B 59 J.Walker, OL WR 85 A.Wesley, Did Not Play — On Not Active —	3 A.H .S 46 63 D DE 9	lamilton, S 38 o A.Brewer, ILE J.Isidora, OL 6 1 M.Dogbe, D	3 51 6 J.Miles T 95 cia, DT
A.Dillon, RB T.Summers, I.McDuffie, ( TE 84 T.Dav T.Slaton, DL QB 10 J.Lov LB 9 J.Smith 90 J.Heflin	32 K.Hi , TE 49 I G 64 B.E vis, TE 8 _ 95 T.La re	ill, Š 41 H.B. D.Dafney, L Braden, C 6 55 R.Tonyan ancaster, DI	CB 22 S.Jean-Char lack, LB 42 O.Burks B 50 W.Mercilus, LE 7 J.Hanson, T 73 Y. 96 K.Keke - <b>Did Not Play</b> — - <b>Not Active</b> — - <b>Kot Active</b> — - <b>Kot Active</b> (21)	, LS 3 53 .Nijm WR	43 H.Bradley, LB 44 J.Garvin, LB 58 an, TE 81 J.Deguara, 38 J.Winfree, DL 93 	ILB 25 Z.Coll J.Wiggins, O T.Valiejo, OL TE 81 D.Dan L.Fotu, DE 9 OB 12 C.McC OB 12 C.McC OB 15 C.Stre 90 R.Lawren (made () & misso	ins, LB 4 B 52 iels, 6 J.N oy, vele ce, [	5 M.Prater, Rf RB 29 J.Ward, 2 D.Kennard, C 2 V.Dimukeje, I TE 84 D.Harris Mauro OL 69 Z.Johnso r, WR 17 A.Isa DE 99 J.Watt	8 6 J.Conner, P 14 A S 31 C.Banjo, CB 3; DLB 45 D.Gardeck, L LB 59 J.Walker, OL , WR 85 A.Wesley, Did Not Play — on Not Active — bella, RB 26 E.Benja	3 A.H .S 46 63 D DE 9	Iamilton, S 38 A.Brewer, ILE I.Sidora, OL 1 M.Dogbe, D , OL 73 M.Gard	3 51 6 J.Miles T 95
A.Dillon, RB T.Summers, I.McDuffie, I T.Slaton, DL QB 10 J.Lov LB 9 J.Smith 90 J.Heflin M.Crosby	32 K.Hi , TE 49 I G 64 B.E vis, TE 8 _ 95 T.La re	ill, S 41 H.B D.Dafney, L Braden, C 6 35 R.Tonyan ancaster, Di	CB 22 S.Jean-Char lack, LB 42 O.Burks B 50 W.Mercilus, LE 7 J.Hanson, T 73 Y. WR 86 M.Taylor, ' 96 K.Keke - <b>Did Not Play</b> — - <b>Not Active</b> — - <b>Kot Active</b> — - (21) - (21)	, LS 3 53 .Nijm WR	43 H.Bradley, LB 44 J.Garvin, LB 58 an, TE 81 J.Deguara, 38 J.Winfree, DL 93 	LB 25 Z.c01 J.Wiggins, O T.Valiejo, OL TE 81 D.Dan L.Fotu, DE 9 QB 12 C.McC OB 15 C.Stre 90 R.Lawren (made () & misse	ins, LB 4 B 52 iels, 6 J.N oy, vele ce, [	S M.Prater, RI RB 29 J.Ward, 2 D.Kennard, C V.Dimukeje, 1 TE 84 D.Harris Mauro OL 69 Z.Johnso r, WR 17 A.Isa DE 99 J.Watt	3 6 J.Conner, P 14 A S 31 C.Banjo, CB 3: 0LB 45 D.Gardeck, L E 59 J.Walker, OL , WR 85 A.Wesley, Did Not Play — n Not Active — bella, RB 26 E.Benja 3 4	3 A.H .S 46 63 D DE 9	Iamilton, S 38 A.Brewer, ILB I.Sidora, OL 6 1 M.Dogbe, D , OL 73 M.Gard	3 51 6 J.Mile: T 95 cia, DT
A.Dillon, RB T.Summers, I.McDuffie, I.McDuffie, I.McDuffie, I. TE 84 T.Dav T.Slaton, DL QB 10 J.Lov LB 9 J.Smith 90 J.Heflin M.Crosby VISITOR:	32 K.Hi , TE 49 I G 64 B.E vis, TE 8 _ 95 T.La re	ill, Š 41 H.B. D.Dafney, L Braden, C 6 55 R.Tonyan ancaster, DI 0 K.King, S 3 0 K.King, S 3	CB 22 S.Jean-Char lack, LB 42 O.Burks B 50 W.Mercilus, LE 7 J.Hanson, T 73 Y. WR 86 M.Taylor, ' 96 K.Keke - <b>Did Not Play</b> — - <b>Not Active</b> — - <b>Kot Active</b> — - (21) - (21)	, LS 3 53 .Nijm WR	43 H.Bradley, LB 44 J.Garvin, LB 58 ann, TE 81 J.Deguara, 38 J.Winfree, DL 93 ilton, T 79 D.Kelly, DI Field Goals	ILB 25 Z.Coll J.Wiggins, O J.Wiggins, O T.Valiejo, OL TE 81 D.Dan L.Fotu, DE 9 QB 12 C.McC QB 12 C.McC QB 15 C.Stre 90 R.Lawren (made () & misse 1 0	ins, LB 4 B 52 iels, 6 J.N oy, vele ce, [	2 M.Prater, Rf RB 29 J.Ward, 2 D.Kennard, C 2 D.Kennard, C 2 V.Dimukeje, I TE 84 D.Harris Mauro OL 69 Z.Johnso r, WR 17 A.Isa DE 99 J.Watt	3 6 J.Conner, P 14 A         S 31 C.Banjo, CB 3;         DLB 45 D.Gardeck, I         B 59 J.Walker, OL         , WR 85 A.Wesley,         Did Not Play         pn         Not Active         bella, RB 26 E.Benja         3         7         7	3 A.H .S 46 63 D DE 9	Iamilton, S 38 p A.Brewer, ILE I.Sidora, OL 6 1 M.Dogbe, D , OL 73 M.Gard OT 0	3 51 6 J.Mile: T 95 cia, DT Cia, DT Total 24
A.Dillon, RB T.Summers, I.McDuffie, I.McDuffie, I.McDuffie, I. TE 84 T.Dav T.Slaton, DL QB 10 J.Lov LB 9 J.Smith 90 J.Heflin M.Crosby VISITOR:	32 K.Hi , TE 49 I G 64 B.E vis, TE 8 _ 95 T.La re	III, S 41 H. B D. Dafney, L Braden, C 6 55 R. Tonyara ancaster, DI 9 K. King, S 3 9 K. King, S 3 Green Bay I Arizona Car	CB 22 S.Jean-Char lack, LB 42 O.Burks B 50 W.Mercilus, LE 7 J.Hanson, T 73 Y. WR 86 M.Taylor, ' - 96 K.Keke - Did Not Play — - Not Active — - 16 V.Scott, LB 54 L.I (21) Packers dinals	, LS 3 53 Nijn WR Ham	43 H.Bradley, LB 44 J.Garvin, LB 58 ann, TE 81 J.Deguara, 38 J.Winfree, DL 93 ilton, T 79 D.Kelly, DI Field Goals i	ILB 25 Z.c01 J.Wiggins, O J.Wiggins, O T.Valiejo, OL TE 81 D.Dan L.Fotu, DE 9 QB 12 C.McC QB 12 C.McC QB 15 C.Stre 90 R.Lawren (made () & misse 1 0 7 5 5 5 7 5 5 7 5 7 5 5 7 5 7 5 7 5 7	ins, LB 4 B 52 iels, 6 J.N oy, vele ce, [	2 M.Prater, Rf RB 29 J.Ward, 2 D.Kennard, C 2 D.Kennard, C 2 V.Dimukeje, I TE 84 D.Harris Mauro OL 69 Z.Johnso r, WR 17 A.Isa DE 99 J.Watt	3 6 J.Conner, P 14 A         S 31 C.Banjo, CB 3;         DLB 45 D.Gardeck, I         B 59 J.Walker, OL         , WR 85 A.Wesley,         Did Not Play         pn         Not Active         bella, RB 26 E.Benja         3         7         7	3 A.H .S 46 63 D DE 9	Iamilton, S 38 p A.Brewer, ILE I.Sidora, OL 6 1 M.Dogbe, D , OL 73 M.Gard OT 0	3 51 6 J.Mile: T 95 cia, DT Cia, DT Total 24
A.Dilon, RB T.Summers, I.McDuffie, J.McDuffie, J. TE 84 T.Dav T.Slaton, DL QB 10 J.Lov LB 9 J.Smith 90 J.Heflin M.Crosby VISITOR: HOME:	32 K.Hi , TE 49 I G 64 B.E G 64 B.E L 95 T.La re	III, S 41 H. B. D. Dafney, L Braden, C 6 55 R. Tonyara ancaster, DI 9 K.King, S 3 9 K.King, S 3 9 Green Bay I Arizona Car Time	CB 22 S.Jean-Char lack, LB 42 O.Burks 5 00 W.Mercilus, LE 7 J.Hanson, T 73 Y. WR 86 M.Taylor, ' 96 K.Keke - Did Not Play — - Not Active — - Not Active — - Kot Active — (21) - Ackers dinals	:, LS 3 53 .Nijn WR : Ham	43 H.Bradley, LB 44 J.Garvin, LB 58 ann, TE 81 J.Deguara, 38 J.Winfree, DL 93 ilton, T 79 D.Kelly, DI Field Goals	ILB 25 Z.Coll J.Wiggins, O T.Valiejo, OL TE 81 D.Dan L.Fotu, DE 9 QB 12 C.McC OB 15 C.Stre 90 R.Lawren (made () & misse 1 0 7 5 5 5 7 5 7 5 7 5 7 7 5 7 7 7 7 7 7	ins, LB 4 B 52 iels, 6 J.N oy, vele ce, [	2 M.Prater, Rf RB 29 J.Ward, 2 D.Kennard, C 2 D.Kennard, C 2 V.Dimukeje, I TE 84 D.Harris Mauro OL 69 Z.Johnso r, WR 17 A.Isa DE 99 J.Watt	3 6 J.Conner, P 14 A         S 31 C.Banjo, CB 3;         DLB 45 D.Gardeck, I         B 59 J.Walker, OL         , WR 85 A.Wesley,         Did Not Play         pn         Not Active         bella, RB 26 E.Benja         3         7         7	3 A.H .S 46 63 D DE 9	Iamilton, S 38 p A.Brewer, ILE I.Sidora, OL 6 1 M.Dogbe, D , OL 73 M.Gard OT 0 0	cia, DT <b>Total</b>
A.Dilon, RB T.Summers, I.McDuffie, I.McDuffie, I.McDuf	32 K.Hi , TE 49 I G 64 B.L vis, TE 8 _ 95 T.La re n, CB 20 Qtr	III, S 41 H.B. D.Dafney, L. Braden, C 6 55 R.Tonyan ancaster, DI 0 K.King, S 3 0 K.King, S 3 0 K.King, S 3 0 Green Bay I Arizona Car Time 6:17	CB 22 S.Jean-Char lack, LB 42 O.Burks 5 OW.Mercilus, LE 7 J.Hanson, T 73 Y. 96 K.Keke - <b>Did Not Play</b> — - <b>Not Active</b> — 16 V.Scott, LB 54 L. (21) - Packers dinals -	:, LS 3 53 Nijn WR Ham Ham	43 H.Bradley, LB 44 J.Garvin, LB 58 ann, TE 81 J.Deguara, 38 J.Winfree, DL 93 ilton, T 79 D.Kelly, DI Field Goals ( Field Goals ( Sco ctra Point) (Drive Ia	ILB 25 Z.Coll J.Wiggins, O T.Valiejo, OL TE 81 D.Dan L.Fotu, DE 9 OB 12 C.McC OB 12 C.McC OB 15 C.Stre 90 R.Lawren (made () & misse 1 0 7 poring Plays mfo) , 3:43)	ins, LB 4 B 52 iels, 6 J.N oy, vele ce, [	2 M.Prater, Rf RB 29 J.Ward, 2 D.Kennard, C 2 D.Kennard, C 2 V.Dimukeje, I TE 84 D.Harris Mauro OL 69 Z.Johnso r, WR 17 A.Isa DE 99 J.Watt	3 6 J.Conner, P 14 A         S 31 C.Banjo, CB 3;         DLB 45 D.Gardeck, I         B 59 J.Walker, OL         , WR 85 A.Wesley,         Did Not Play         pn         Not Active         bella, RB 26 E.Benja         3         7         7	3 A.H .S 46 63 D DE 9	Iamilton, S 38 p A.Brewer, ILE I.Sidora, OL 6 1 M.Dogbe, D , OL 73 M.Gard OT 0 0 Visitor	5 51 6 J.Mile T 95 cia, DT Cia, DT Total 24 21 Hom
A.Dillon, RB T.Summers, I.McDuffie, J. TE 84 T.Dav T.Slaton, DL QB 10 J.Lov LB 9 J.Smith 90 J.Heffin M.Crosby VISITOR: HOME: Team Cardinals	32 K.Hi , TE 49 I G 64 B.L vis, TE 8 95 T.La re n, CB 20 Qtr 1	III, S 41 H.B. D.Dafney, L Braden, C 6 55 R.Tonyan ancaster, DI 0 K.King, S 3 0 K.King, S 3 Green Bay I Arizona Car Time 6:17 12:54	CB 22 S.Jean-Char lack, LB 42 O.Burks 5 OW.Mercilus, LE 7 J.Hanson, T 73 Y. 96 K.Keke - <b>Did Not Play</b> — - <b>Not Active</b> — 16 V.Scott, LB 54 L. (21) - Packers dinals -	:, LS 3 53 Nijn WR Ham Ham	43 H.Bradley, LB 44 J.Garvin, LB 58 ian, TE 81 J.Deguara, 38 J.Winfree, DL 93 iiton, T 79 D.Kelly, DI Field Goals ( Field Goals ( Carta Point) (Drive In (M.Prater kick) (7-53 crosby kick) (14-75, 8	ILB 25 Z.Coll J.Wiggins, O T.Valiejo, OL TE 81 D.Dan L.Fotu, DE 9 OB 12 C.McC OB 12 C.McC OB 15 C.Stre 90 R.Lawren (made () & misse 1 0 7 poring Plays mfo) , 3:43)	ins, LB 4 B 52 iels, 6 J.N oy, vele ce, [	2 M.Prater, Rf RB 29 J.Ward, 2 D.Kennard, C 2 D.Kennard, C 2 V.Dimukeje, I TE 84 D.Harris Mauro OL 69 Z.Johnso r, WR 17 A.Isa DE 99 J.Watt	3 6 J.Conner, P 14 A         S 31 C.Banjo, CB 3;         DLB 45 D.Gardeck, I         B 59 J.Walker, OL         , WR 85 A.Wesley,         Did Not Play         pn         Not Active         bella, RB 26 E.Benja         3         7         7	3 A.H .S 46 63 D DE 9	Iamilton, S 38 A.Brewer, ILE I.Sidora, OL 6 1 M.Dogbe, D , OL 73 M.Gard OT 0 0 Visitor 0	B 51 6 J.Mile T 95 cia, DT Cia, DT Total 24 21 Hom
A.Dilon, RB T.Summers, I.McDuffie, V. T.Slaton, DL T.Slaton, DL QB 10 J.Lov LB 9 J.Smith 90 J.Heflin M.Crosby VISITOR: HOME: Team Cardinals Packers	32 K.H. TE 49 I 66 48 B.B 95 T.L: re n, CB 20 Qtr 1 2 2 3 3	III, S 41 H. B D. Dafney, L Braden, C 6 55 R. Tonyan ancaster, DI 0 K. King, S 3 0 K. King, S 3	CB 22 S.Jean-Char lack, LB 42 O.Burks B 50 W.Mercilus, LE 7 J.Hanson, T 73 Y. 96 K.Keke - Did Not Play — - Not Active — - Not Active — 66 V.Scott, LB 54 L. (21) Packers dinals Play Descriptior C.Edmonds 11 yd. A.Jones 2 yd. run M.Crosby 21 yd. F	, LS 3 53 Nijm WR Ham Ham	43 H.Bradley, LB 44 J.Garvin, LB 58 ian, TE 81 J.Deguara, 38 J.Winfree, DL 93 iiton, T 79 D.Kelly, DI Field Goals ( Field Goals ( Carta Point) (Drive In (M.Prater kick) (7-53 crosby kick) (14-75, 8	LB 25 Z.c01 J.Wiggins, O J.Wiggins, O T.Valiejo, OL TE 81 D.Dan L.Fotu, DE 9 OB 12 C.McC OB 12 C.McC OB 15 C.Stre 90 R.Lawren (made () & misso 1 0 7 5 5 5 7 5 5 7 5 5 7 5 7 5 7 5 7 5 7	ins, LB 4 B 52 iels, 6 J.N vele ce, [ ed) -	2 M.Prater, Rf RB 29 J.Ward, 2 D.Kennard, C 2 D.Kennard, C 2 V.Dimukeje, I TE 84 D.Harris Mauro OL 69 Z.Johnso r, WR 17 A.Isa DE 99 J.Watt	3 6 J.Conner, P 14 A         S 31 C.Banjo, CB 3;         DLB 45 D.Gardeck, I         B 59 J.Walker, OL         , WR 85 A.Wesley,         Did Not Play         pn         Not Active         bella, RB 26 E.Benja         3         7         7	3 A.H .S 46 63 D DE 9	Iamilton, S 38 A.Brewer, ILE I.Sidora, OL 6 1 M.Dogbe, D , OL 73 M.Gard , OL 73 M.Gard OT 0 0 Visitor 0 7	5 51 6 J.Mile T 95 cia, DT Total 24 21 Hom
A.Dillon, RB A.Dillon, RB T.Summers, I.McDuffie, J. TE 84 T.Dav T.Slaton, DL QB 10 J.Lov UB 9 J.Smith 90 J.Heflin M.Crosby VISITOR: HOME: VISITOR: HOME: Ceam Cackers Cackers Cackers Cackers Cackers	32 K. H.I. , TE 49 II 66 48 B.B. 95 T.L. re re vis, TE 8 0 G4 B.B. 2000 re re re 1 1 2 2 2 2 3 3 3 3	III, S 41 H. B. D.Dafney, L. Braden, C 6 55 R.Tonyan ancaster, DI 9 K.King, S 3 9 K.Ki	CB 22 S.Jean-Char lack, LB 42 O.Burks 5 OW.Mercilus, LE 7 J.Hanson, T 73 Y. 9 WR 86 M.Taylor, ' 9 OK.Keke - <b>Did Not Play</b> — - <b>Not Active</b> — 16 V.Scott, LB 54 L. (21) Packers dinals <b>Play Descriptior</b> C.Edmonds 11 yd. A.Jones 2 yd. run M.Crosby 21 yd. pass J.Conner 2 yd. rur	:, LS 3 53 Nijm WR : Ham Ham . run (M.C ield ; fror n (M.	43 H.Bradley, LB 44 J.Garvin, LB 58 Ian, TE 81 J.Deguara, 38 J.Winfree, DL 93 ilton, T 79 D.Kelly, Dl Field Goals I Field Goals I (M.Prater kick) (7-63 rosby kick) (14-75, 8 Goal (4-0, 0:19) n Aa.Rodgers (M.Cros Prater kick) (12-81, 5	ILB 25 Z.Coll           J.Wiggins, O           T.Vallejo, OL           TE 81 D.Dan           L.Fotu, DE 9           OB 12 C.McC           OB 12 C.McC           OB 12 C.McC           QB 15 C.Stre           90 R.Lawren           (made () & misse           1           0           7           poring Plays           mfo)           , 3:43)           :23)           tby kick) (5-14, 2:1	ins, LB 4 B 52 iels, 5 J.M coy, vele ce, [ ed] -	2 M.Prater, Rf RB 29 J.Ward, 2 D.Kennard, C 2 D.Kennard, C 2 V.Dimukeje, I TE 84 D.Harris Mauro OL 69 Z.Johnso r, WR 17 A.Isa DE 99 J.Watt	3 6 J.Conner, P 14 A         S 31 C.Banjo, CB 3;         DLB 45 D.Gardeck, I         B 59 J.Walker, OL         , WR 85 A.Wesley,         Did Not Play         pn         Not Active         bella, RB 26 E.Benja         3         7         7	3 A.H .S 46 63 D DE 9	Iamilton, S 38 A.Brewer, ILE I.Sidora, OL 6 1 M.Dogbe, D , OL 73 M.Gard 0 0 Visitor 0 7 10 17 17	8 51 6 J.Miled T 95 cia, DT <b>Total</b> 24 21 <b>Hom</b>
A.Dilon, RB T.Summers, I.McDuffie, J.McDuffie, J. RE 84 T.Dav T.Slaton, DL QB 10 J.Lov UB 10 J.Lov LB 9 J.Smith 90 J.Heflin M.Crosby VISITOR: HOME: Cardinals Packers Packers Packers	32 K.H. TE 49 I 66 48 B.B 95 T.L: re n, CB 20 Qtr 1 2 2 3 3	III, S 41 H.B. D.Dafney, L Braden, C 6 55 R.Tonyan ancaster, DI 0 K.King, S 3 0 K.King	CB 22 S.Jean-Char lack, LB 42 O.Burks B 50 W.Mercilus, LE 7 J.Hanson, T 73 Y. 96 K.Keke - Did Not Play — - Not Active — - Iot Active — - (21) - Cackers dinals - Play Description C.Edmonds 11 yd. A.Jones 2 y1 yd. F R.Cobb 2 yd. pass J.Conner 2 yd. run	Ham (M.C. Ham (M.C. Fron (M.C. Fron	43 H.Bradley, LB 44 J.Garvin, LB 58 am, TE 81 J.Deguara, 38 J.Winfree, DL 93 ilton, T 79 D.Kelly, DI Field Goals I Field Goals I (M.Prater kick) (7-63 Goal (4-0, 0:19) n Aa.Rodgers (M.Cros	LLB 25 Z.Coll J.Wiggins, O T.Valiejo, OL TE 81 D.Dan L.Fotu, DE 9 OB 12 C.McC OB 12 C.McC OB 15 C.Stre 90 R.Lawren (made () & misso 1 0 7 7 5 5 7 7 7 7 7 7 7 7 7 7 7 7 7 7 7	ins, LB 4 B 52 iels, 5 J.M coy, vele ce, [ ed] -	2 M.Prater, Rf RB 29 J.Ward, 2 D.Kennard, C 2 D.Kennard, C 2 V.Dimukeje, I TE 84 D.Harris Mauro OL 69 Z.Johnso r, WR 17 A.Isa DE 99 J.Watt	3 6 J.Conner, P 14 A         S 31 C.Banjo, CB 3;         DLB 45 D.Gardeck, I         B 59 J.Walker, OL         , WR 85 A.Wesley,         Did Not Play         pn         Not Active         bella, RB 26 E.Benja         3         7         7	3 A.H .S 46 63 D DE 9	Iamilton, S 38 p. A.Brewer, ILE I.Sidora, OL 6 1 M.Dogbe, D , OL 73 M.Gard OT 0 0 Visitor 0 7 10 17	5 51 6 J.Mile T 95 cia, DT Total 24 21 Hom

# **Final Individual Statistics**

		<b>^</b>		. D		IIai	Inu	IVIU	uai	30	ausuc			<b>.</b>				
RUSHING		Gree	en Bay	ATT	Kers YDS	AVG	LG	TD	RUSH			Ari	zona	Cardi ATT	nais YDS	AVG	LG	TD
	9					-	-								-	-	-	
A.Dillon				16	78	4.9	12	0	C.Edm					7 5	30	4.3	11 9	1
A.Jones				15 1	59	3.9	16	1 0	J.Conr						22 21	4.4 3.5	9	2
Am.Rodge				2	11	11.0 1.5	11 4	0	K.Mur					6 2	21	3.5 0.5	2	0 0
Aa.Rodger Total	15			2 34	3 151	4.4	4	1	R.Moo Total	ne				20	74	0.5 3.7	11	3
Total				54	131	4.4	10		Total					20				
PASSING	6	ATT	СМР	YDS	SK/YD		G IN	RT	PASS	ING		ATT	СМР	YDS	SK/YD		G IN	RT
Aa.Rodger	rs	37	22	184	1/0		3 0	90.4	K.Mur	ray		33	22	274	2/14		55 2	67.0
Total		37	22	184	1/0	2 3	3 0	90.4	Total			33	22	274	2/14	0	55 2	67.0
PASS RE	CEIVING		TAR	REC	YDS	AVG	LG	TD	PASS	RECE	IVING		TAR	REC	YDS	AVG	LG	TD
A.Jones			11	7	51	7.3	19	0	A.Gree	en			8	5	50	10.0	23	0
J.Winfree			6	4	30	7.5	12	0	C.Kirk				6	4	46	11.5	29	0
R.Tonyan			4	3	49	16.3	33	0	Z.Ertz				4	4	42	10.5	20	0
R.Cobb			5	3	15	5.0	7	2	C.Edm	nonds			4	3	39	13.0	22	0
J.Deguara	1		2	2	20	10.0	12	0	R.Moo	re			5	3	24	8.0	9	0
E.St. Brow			3	2	12	6.0	7	0	D.Hop	kins			2	2	66	33.0	55	0
Am.Rodge			3	1	7	7.0	7	0	A.Wes				3	1	7	7.0	7	0
M.Lewis			1	0	0	0.0	0	0		.,								
Total			35	22	184	8.4	33	2	Total				32	22	274	12.5	55	0
INTERCE	PTIONS			NO	YDS	AVG	LG	TD	INTE	RCEPT	TIONS			NO	YDS	AVG	LG	TD
H.Black				1	0	0.0	0	0										
R.Douglas	5			1	0	0.0	0	0										
Total				2	0	0.0	0	0	Total					0	0	0	0	0
PUNTING	G	NO	YDS	AVG	NET	тв	IN20	LG	PUNT	ING		NO	YDS	AVG	NET	тв	IN20	LG
C.Bojorqu	ez	3	154	51.3	46.7	0	2	58	A.Lee			3	166	55.3	51.3	0	1	62
Total		3	154	51.3	46.7	0	2	58	Total			3	166	55.3	51.3	0	1	62
PUNT RE	TURNS		NO	YDS	AVG	FC	LG	TD	PUNT	RETU	JRNS		NO	YDS	AVG	FC	LG	TD
Am.Rodge	ers		2	12	6.0	1	7	0	R.Moo	re			3	14	4.7	0	14	0
Total			2	12	6.0	1	7	0	Total				3	14	4.7	0	14	0
KICKOFF	RETURNS		NO	YDS	AVG	FC	LG	TD	кіск	OFF R	ETURNS		NO	YDS	AVG	FC	LG	TD
K.Hill			1	13	13.0	0	13	0	R.Moo	re			2	48	24.0	0	28	0
[TOUCHBA	ACK]		3	0	0.0	0	0	0	D.Hari	ris			1	12	12.0	0	12	0
									[TOUC	CHBAC	K]		2	0	0.0	0	0	0
Total			1	13	13.0	0	13	0	Total				3	60	20.0	0	28	0
	Green Bay Pa	ckers																
	FUMBLES				FUM		-	WN-REC	-	TD	FORCED	OPP	-REC	YDS	TD	OUT-		
	Am.Rodgers				1			0		0	0		0	0	0		0	
	J.Winfree				1	-		0		0	0		0	0	0		1	
	O.Burks				C			1		0	0		0	0	0		0	
	T.Summers				C			0		0	0		1	0	0		0	
	Total				2	c	)	1	0	0	0		1	0	0		1	
	Arizona Cardi	nals																
	FUMBLES				FUM			WN-REC		TD	FORCED	OPP	-REC	YDS	TD	OUT-		
	K.Murray				1			1		0	0		0	0	0		0	
	R.Moore				1			0		0	0		0	0	0		0	
	J.Ward				C			0		0	1		0	0	0		0	
	M.Wilson				C	-		0		0	1		0	0	0		0	
	Total				2	! 1		1	-8	0	2		0	0	0		0	

## **Final Team Statistics**

	Visitor Packers	Home Cardinals
TOTAL FIRST DOWNS	24	22
By Rushing	11	7
By Passing	10	12
By Penalty	3	3
THIRD DOWN EFFICIENCY	6-14-42.9%	4-10-40.0%
FOURTH DOWN EFFICIENCY	2-4-50.0%	2-2-100.0%
TOTAL NET YARDS	335	334
Total Offensive Plays (inc. times thrown passing)	72	55
Average gain per offensive play	4.7	6.1
NET YARDS RUSHING	151	74
Total Rushing Plays	34	20
Average gain per rushing play	4.4	3.7
Tackles for a loss-number and yards	1-2	1-1
NET YARDS PASSING	184	260
Times thrown - yards lost attempting to pass	1-0	2-14
Gross yards passing	184	274
PASS ATTEMPTS-COMPLETIONS-HAD INTERCEPTED	37-22-0	33-22-2
Avg gain per pass play (inc.# thrown passing)	4.8	7.4
KICKOFFS Number-In End Zone-Touchbacks	5-4-2	4-4-3
PUNTS Number and Average	3-51.3	3-55.3
Had Blocked	0	0
FGs - PATs Had Blocked	0-0	0-0
Net Punting Average	46.7	51.3
TOTAL RETURN YARDAGE (Not Including Kickoffs)	12	14
No. and Yards Punt Returns	2-12	3-14
No. and Yards Kickoff Returns	1-13	3-60
No. and Yards Interception Returns	2-0	0-0
PENALTIES Number and Yards	7-60	7-59
FUMBLES Number and Lost	2-0	2-1
TOUCHDOWNS	3	3
Rushing	1	3
Passing	2	0
EXTRA POINTS Made-Attempts	3-3	3-3
Kicking Made-Attempts	3-3	3-3
FIELD GOALS Made-Attempts	1-1	0-0
RED ZONE EFFICIENCY	3-5-60%	3-4-75%
GOAL TO GO EFFICIENCY	1-3-33%	1-2-50%
SAFETIES	0	0
FINAL SCORE	24	21
TIME OF POSSESSION	37:35	22:25

# **Ball Possession And Drive Chart**

### **Green Bay Packers**

#	Time Recd	Time Lost		How Ball Obtained	Drive Began	# Play	Yds Gain	Yds Pen	Net Yds	1st Down	Last Scrm	How Given Up
1	15:00	12:58	2:02	Kickoff	GB 25	4	14	-10	4	0	GB 29	Punt
2	11:09	10:00		Punt	GB 22	3	7	0	7	0	GB 29	Punt
3	6:17	12:54		Kickoff	GB 25	14	70	5	75	6	* ARZ 2	Touchdown
4	11:39	6:43	4:56	Punt	GB 15	7	34	0	34	2	GB 49	Punt
5	6:43	6:24	0:19	Muffed Punt	ARZ 3	4	0	0	0	0	* ARZ 3	Field Goal
6	4:30	0:00	4:30	Punt	GB 16	10	32	0	32	3	GB 48	Downs
7	13:53	11:37	2:16	Interception	ARZ 14	5	14	0	14	2	* ARZ 2	Touchdown
8	6:22	14:56	6:26	Kickoff	GB 9	12	91	0	91	5	* ARZ 6	Touchdown
9	10:45	3:23	7:22	Kickoff	GB 25	13	74	0	74	6	* ARZ 1	Downs
10	0:12	0:00	0:12	Interception	GB 20	1	-1	0	-1	0	GB 20	End of Game

(340) Average GB 34

ŧ	Time Recd	Time Lost		How Ball Obtained	Drive Began	# Play	Yds Gain	Yds Pen	Net Yds	1st Down	Last Scrm	How Given Up
1	12:58	11:09	1:49	Punt	ARZ 13	3	6	15	21	1	ARZ 34	Punt
2	10:00	6:17	3:43	Punt	ARZ 37	7	88	-25	63	3	* GB 11	Touchdown
3	12:54	11:39	1:15	Kickoff	ARZ 25	3	-5	0	-5	0	ARZ 20	Punt
4	6:24	4:30	1:54	Kickoff	ARZ 15	4	9	5	14	1	ARZ 29	Punt
5	15:00	13:53	1:07	Kickoff	ARZ 15	3	-6	0	-6	0	ARZ 9	Interception
6	11:37	6:22	5:15	Kickoff	ARZ 19	12	76	5	81	7	* GB 2	Touchdown
7	14:56	10:45	4:11	Kickoff	ARZ 25	11	64	11	75	5	* GB 9	Touchdown
8	3:23	0:12	3:11	Downs	ARZ 1	12	94	0	94	5	* GB 5	Interception

(150) Average ARZ 19

#### \* inside opponent's 20

Time of	Possession by Quarter	1st	2nd	3rd	4th OT	Total
Visitor	Green Bay Packers	9:28	11:51	8:38	7:38	37:35
Home	Arizona Cardinals	5:32	3:09	6:22	7:22	22:25
Kickoff	Drive NoStart Average	Packers: 4	- GB 21	Ca	rdinals: 5 - ARZ 20	

## **Final Defensive Statistics**

Green Bay Packers			R	egular	Defens	ive Pl	ays					S	pecial	Team	s			Misc		
	TKL	AST	сомв	SK	/ YDS	TFL	Q	IN	PD	FF	FR	TKL	AST	FF	FR	BL	TKL	AST	FF	FR
R.Douglas	9	0	9	0	0	0	0	1	2	0	0	0	0	0	0	0	0	0	0	0
D.Campbell	4	3	7	1	4	2	1	0	0	0	0	0	0	0	0	0	0	0	0	0
E.Stokes	5	1	6	0	0	0	0	0	1	0	0	0	0	0	0	0	0	0	0	0
A.Amos	3	2	5	0	0	0	0	0	0	0	0	0	0	0	0	0	0	0	0	0
K.Barnes	2	2	4	0	0	0	0	0	0	0	0	0	0	0	0	0	0	0	0	0
D.Lowry	3	0	3	1	10	1	1	0	0	0	0	0	0	0	0	0	0	0	0	0
D.Savage	2	1	3	0	0	0	0	0	0	0	0	0	0	0	0	0	0	0	0	0
H.Black	2	0	2	0	0	0	0	1	1	0	0	0	1	0	0	0	0	0	0	0
K.Clark	0	2	2	0	0	0	0	0	0	0	0	0	0	0	0	0	0	0	0	0
O.Burks	1	0	1	0	0	0	0	0	0	0	0	2	0	0	1	0	0	0	0	0
R.Gary	1	0	1	0	0	0	0	0	0	0	0	0	0	0	0	0	0	0	0	0
T.Lancaster	1	0	1	0	0	0	0	0	0	0	0	0	0	0	0	0	0	0	0	0
W.Mercilus	0	1	1	0	0	0	1	0	0	0	0	0	0	0	0	0	0	0	0	0
K.Keke	0	1	1	0	0	0	0	0	0	0	0	0	0	0	0	0	0	0	0	0
T.Slaton	0	1	1	0	0	0	0	0	0	0	0	0	0	0	0	0	0	0	0	0
C.Sullivan	0	1	1	0	0	0	0	0	0	0	0	0	0	0	0	0	0	0	0	0
A.Dillon	0	0	0	0	0	0	0	0	0	0	0	1	0	0	0	0	0	0	0	0
M.Taylor	0	0	0	0	0	0	0	0	0	0	0	1	0	0	0	0	0	0	0	0
T.Summers	0	0	0	0	0	0	0	0	0	0	0	0	0	0	1	0	0	0	0	0
Total	33	15	48	2	14	3	3	2	4	0	0	4	1	0	2	0	0	0	0	0

TKL = Tackle AST = Assist COMB = Combined QH=QB Hit IN = Interception PD =	Pass Defense FF = Forced Fumble FR = Fumble Recovery
--	--

Arizona Cardinals			R	egular	Defens	ive Pla	ays					s	pecial <sup>•</sup>	Team	s			Misc		
	TKL	AST	СОМВ	SK	/ YDS	TFL	QН	IN	PD	FF	FR	TKL	AST	FF	FR	BL	TKL	AST	FF	FR
J.Hicks	7	5	12	0	0	1	0	0	0	0	0	0	0	0	0	0	0	0	0	0
J.Thompson	4	6	10	0	0	0	0	0	1	0	0	0	0	0	0	0	0	0	0	0
B.Baker	6	1	7	0	0	0	0	0	0	0	0	0	0	0	0	0	0	0	0	0
B.Murphy	4	2	6	0	0	0	0	0	1	0	0	0	0	0	0	0	0	0	0	0
I.Simmons	3	3	6	0	0	0	0	0	1	0	0	0	0	0	0	0	0	0	0	0
Z.Allen	2	4	6	1	0	0	1	0	0	0	0	0	0	0	0	0	0	0	0	0
M.Dogbe	1	5	6	0	0	0	0	0	0	0	0	0	0	0	0	0	0	0	0	0
M.Golden	2	3	5	0	0	0	2	0	0	0	0	0	0	0	0	0	0	0	0	0
M.Wilson	3	0	3	0	0	0	0	0	0	1	0	0	0	0	0	0	0	0	0	0
J.Phillips	1	2	3	0	0	0	0	0	0	0	0	0	0	0	0	0	0	0	0	0
T.Vallejo	2	0	2	0	0	0	0	0	0	0	0	0	0	0	0	0	0	0	0	0
D.Gardeck	1	1	2	0	0	1	1	0	0	0	0	0	0	0	0	0	0	0	0	0
C.Jones	1	0	1	0	0	0	0	0	1	0	0	0	0	0	0	0	0	0	0	0
L.Fotu	1	0	1	0	0	0	0	0	0	0	0	0	0	0	0	0	0	0	0	0
D.Kennard	0	1	1	0	0	0	0	0	1	0	0	0	0	0	0	0	0	0	0	0
R.Alford	0	1	1	0	0	0	0	0	0	0	0	0	0	0	0	0	0	0	0	0
J.Ward	0	0	0	0	0	0	0	0	0	0	0	2	0	1	0	0	0	0	0	0
D.Harris	0	0	0	0	0	0	0	0	0	0	0	1	0	0	0	0	0	0	0	0
V.Dimukeje	0	0	0	0	0	0	0	0	0	0	0	0	1	0	0	0	0	0	0	0
J.Pugh	0	0	0	0	0	0	0	0	0	0	0	0	0	0	0	0	1	0	0	0
K.Murray	0	0	0	0	0	0	0	0	0	0	0	0	0	0	0	0	0	0	0	1
Total	38	34	72	1	0	2	4	0	5	1	0	3	1	1	0	0	1	0	0	1

## **First Half Summary**

							31	110		3	,,,,,,,,,,,,,,,,,,,,,,,,,,,,,,,,,,,,,,,	IIIC	-									
		PEI	RIOD SC										TIME	OF POS	SESSI	ON						
Packers				0 = 10	)				acker					21:19								
Cardinals			7 0	= 7					ardin					8:41								
Team	Qtr Tir	no 1	Diav Do	ecrinti	ion (Ext	ra Doi	nt)				Plays									Visito		lome
Cardinals	-		-	-	yd. run (		-			-											л г 0	10111e 7
Packers					un (M.Cri																7	7
Packers				-	I. Field G	-			, 0.23	)											0	7
Fackers	2 0.	24 1	vi.crosby	/ 21 yu	I. Fleid G	Jai (4-	0, 0.	19)													0	'
														Gree	n Bay				Ar	zona (	ardin	
TOTAL FIRST																1						5
	ns Rushing-F		ng-by Pe	enalty												7 - 3 -	-				2 - 1	_
THIRD DOWN		(													2-8	-25.0%				2-	5-40.	
TOTAL NET YA																15						98
	nsive Plays															4						17
NET YARDS R																9						29
NET YARDS P																6						69
	ds Passing															6						73
	own-yards lo		• -													0-	-					1-4
Pass Attempts	-		ad Intere	cepted												- 10 -					8 - 4	
Punts-Number	-															3 - 51.					3 - 5	
Penalties-Num																4 - 4						30
Fumbles-Num		t														1 -						- 1
Red Zone Effic	-														1	-2-50%				1.	1-10	
Average Drive	Start															GB 3	3				ARZ	22
		Gre	en Bay	Packe	ers										Arizo	ona Ca	ardina	ls				
RUSHING				ATT	YDS	AVG		LG	TD		RUSH	NG					ATT	YDS	A	/G	LG	т
A.Dillon				11	59	5.4		12	C	) (	C.Edmo	onds					2	15		7.5	11	
A.Jones				8	23	2.9		10	1	J	J.Conn	er					2	9		1.5	5	(
Am.Rodgers				1	11	11.0	)	11	C	)	K.Murra	ay					2	4	:	2.0	3	(
										F	R.Moor	e					2	1	(	0.5	2	(
Total				20	93	4.7		12	1	٦	Total						8	29	;	3.6	11	
PASSING	А	т	СМР	YDS	SK/YD	TD	LG	IN	RT	· •	PASSI	NG			АТТ	СМР	YDS	SK/YI	) то	LG	IN	R
Aa.Rodgers		21	10	64	0/0	0	15	0	54.5		K.Murra	ау			8	4	73	1/-	4 C	55	0	81.8
Total		21	10	64	0/0	0	15	0	54.5		Total				8	4	73	1/-	4 0	55	0	81.8
PASS RECEIV			TAR	REC	YDS	AVG		LG	TD		DACC			-		TAR	REC	YDS		/G	LG	т
A.Jones	ING		1 <b>AR</b>	4	18	4.5		9	0					3		1 <b>AR</b>	1	55		5.0	55	(
								9 12	C		D.Hopk							55		3.0 3.0	55	(
J.Winfree			4	2	16	8.0					A.Gree					2	1					(
R.Tonyan			3 2	2	16 7	8.0 7.0		15 7	C		R.Moor Z.Ertz	e				2	1 1	6 4		5.0	6 4	(
Am.Rodgers			2	1	7	7.0		7	C							1	0	4		4.0 ).0	4	(
R.Cobb			2	0	0	7.0		0	C		A.Wesl	ву					0	0	(	0.0	0	(
M.Lewis																						
E.St. Brown Total			1 20	0 10	0 64	0.0 6.4		0 15	C		Total					7	4	73	1	3.3	55	(
			20	10						· ·	TOLAI						4	/3			55	
Green Bay Pac	kers				-	lar De	fens	sive P	lays					Spe	cial T	eams				Misc		
D. Gammi		ткі				-	YDS		Q	IN		FF	FR	TKL	AST	FF	FR		KL	AST	FF	FR
D.Campbell			2 2		4	1	4	-		0		0	0	0	0		0	0	0	0	0	0
A.Amos			2 1		3	0	C			0		0	0	0	0		0	0	0	0	0	0
E.Stokes			2 0		2	0	C			0		0	0	0	0		0	0	0	0	0	0
K.Barnes			1 1		2	0	C			0	-	0	0	0	0		0	0	0	0	0	0
Total			74	L	11	1	4		21	0	0	0	0	0	0	0	0	0	0	0	0	0

## **First Half Summary**

Arizona Cardinals			R	egular	Defens	ive Pl	ays					5	Special	Team	IS			Misc		
	TKL	AST	СОМВ	SK	/ YDS	TFL	QH	IN	PD	FF	FR	TKL	AST	FF	FR	BL	TKL	AST	FF	FR
J.Thompson	3	4	7	0	0	0	0	0	1	0	0	0	0	0	0	0	0	0	0	0
J.Hicks	3	2	5	0	0	1	0	0	0	0	0	0	0	0	0	0	0	0	0	0
B.Baker	3	1	4	0	0	0	0	0	0	0	0	0	0	0	0	0	0	0	0	0
B.Murphy	3	1	4	0	0	0	0	0	1	0	0	0	0	0	0	0	0	0	0	0
Total	12	8	20	0	0	1	0	0	2	0	0	0	0	0	0	0	0	0	0	0

**First Ouarter** Play By Play 10/28/2021 ARZ wins the coin toss and elects to defer. GB elects to Receive, and ARZ elects to defend the north goal. M.Prater kicks 65 yards from ARZ 35 to end zone, Touchback. Green Bay Packers at 15:00 (15:00) A.Jones left end pushed ob at GB 27 for 2 yards (J.Thompson). 1-10-GB 25 PENALTY on GB-E.St. Brown, Offensive Holding, 10 yards, enforced at GB 27. 1-18-GB 17 (14:33) (Shotgun) Aa.Rodgers pass short right to A.Jones to GB 26 for 9 yards (B.Murphy). (13:53) A.Jones up the middle to GB 29 for 3 yards (I.Simmons; Z.Allen). 2-9-GB 26 3-6-GB 29 (13:09) (Shotgun) Aa.Rodgers pass incomplete short right to A.Jones [M.Golden]. 4-6-GB 29 (13:06) C.Bojorquez punts 58 yards to ARZ 13, Center-H.Bradley. R.Moore ran ob at ARZ 13 for no gain. Arizona Cardinals at 12:58 1-10-ARZ 13 (12:58) (Shotgun) K.Murray sacked at ARZ 2 for -11 yards (R.Gary). X1 PENALTY on GB-R.Gary, Face Mask (15 Yards), 15 yards, enforced at ARZ 13 - No Play. (12:44) (Shotgun) C.Edmonds up the middle to ARZ 32 for 4 yards (O.Burks). 1-10-ARZ 28 2-6-ARZ 32 (12:09) (No Huddle, Shotgun) R.Moore left end pushed ob at ARZ 34 for 2 yards (E.Stokes). 3-4-AR7 34 (11:30) (Shotgun) K.Murray pass incomplete deep left. 4-4-ARZ 34 (11:22) A.Lee punts 49 yards to GB 17, Center-A.Brewer. Am.Rodgers to GB 25 for 8 yards (J.Ward). FUMBLES (J.Ward), recovered by GB-O.Burks at GB 22. Green Bay Packers at 11:09 1-10-GB 22 (11:09) (Shotgun) Aa.Rodgers pass incomplete short right to Am.Rodgers. 2-10-GB 22 (11:06) Aa.Rodgers pass short left to Am.Rodgers to GB 29 for 7 yards (C.Jones). 3-3-GB 29 (10:18) (Shotgun) Aa.Rodgers pass incomplete deep right to A.Jones (I.Simmons) [M.Golden]. 4-3-GB 29 (10:12) C.Bojorquez punts 48 yards to ARZ 23, Center-H.Bradley. R.Moore to ARZ 37 for 14 yards (A.Dillon). Arizona Cardinals at 10:00 1-10-ARZ 37 (10:00) (Shotgun) C.Edmonds left tackle to ARZ 43 for 6 yards (D.Lowry). PENALTY on ARZ-S.Harlow, Offensive Holding, 10 yards, enforced at ARZ 37 - No Play. 1-20-ARZ 27 (9:36) (Shotgun) K.Murray pass short middle to Z.Ertz to ARZ 31 for 4 yards (D.Campbell; K.Barnes) [W.Mercilus]. 2-16-ARZ 31 (8:57) (Shotgun) K.Murray pass short right to A.Green to ARZ 39 for 8 yards (A.Amos). P2 3-8-ARZ 39 (8:18) (Shotgun) K.Murray pass deep left to D.Hopkins ran ob at GB 3 for 58 yards (E.Stokes). PENALTY on ARZ-D.Hopkins, Face Mask (15 Yards), 15 yards, enforced at GB 6. Timeout #1 by ARZ at 08:07. 1-10-GB 21 (8:07) (Shotgun) K.Murray pass short middle to R.Moore to GB 15 for 6 yards (D.Savage, D.Campbell). 2-4-GB 15 (7:39) (No Huddle, Shotgun) K.Murray right tackle to GB 12 for 3 yards (K.Barnes). 3-1-GB 12 (6:53) (Shotgun) K.Murray left tackle to GB 11 for 1 yard (A.Amos). R3 1-10-GB 11 (6:21) (Shotgun) Direct snap to C.Edmonds. C.Edmonds up the middle for 11 yards, TOUCHDOWN. R4 M.Prater extra point is GOOD, Center-A.Brewer, Holder-A.Lee. GB 0 ARZ 7, 7 plays, 63 yards, 3:43 drive, 8:43 elapsed M.Prater kicks 65 yards from ARZ 35 to end zone, Touchback. Green Bay Packers at 6:17 1-10-GB 25 (6:17) A Jones left end to GB 32 for 7 yards (I Hicks)

Green Bay Packers vs Arizona Cardinals at State Farm Stadium

1-10-01 25	(0.17) Alsones left end to GB 52 for 7 yards (J.Hieks).	
2-3-GB 32	(5:34) (Shotgun) A.Dillon up the middle to GB 36 for 4 yards (Z.Allen; J.Hicks).	R1
1-10-GB 36	(4:53) (Shotgun) Aa.Rodgers pass short right to A.Jones to GB 43 for 7 yards (B.Murphy).	
2-3-GB 43	(4:13) A.Dillon up the middle to ARZ 45 for 12 yards (B.Baker). ARZ-Z.Collins was injured during the play.	R2
1-10-ARZ 45	(3:40) (Shotgun) Aa.Rodgers pass incomplete short left to R.Tonyan.	
2-10-ARZ 45	(3:36) A.Dillon up the middle to ARZ 39 for 6 yards (B.Murphy; M.Dogbe).	
3-4-ARZ 39	(2:56) (Shotgun) PENALTY on ARZ-M.Golden, Neutral Zone Infraction, 5 yards, enforced at ARZ 39 - No Play.	X3
1-10-ARZ 34	(2:18) Aa.Rodgers pass short left to J.Winfree to ARZ 22 for 12 yards (B.Baker).	P4
1-10-ARZ 22	(1:37) Aa.Rodgers pass incomplete short right to E.St. Brown (C.Jones).	
2-10-ARZ 22	(1:33) A.Dillon up the middle to ARZ 17 for 5 yards (J.Phillips).	
2 5 4 0 7 17	(AQ) (Shotown) As Dedeens more short left to I Winface to ADZ 12 for 4 yands (D Mymhy)	

3-5-ARZ 17 (:48) (Shotgun) Aa.Rodgers pass short left to J.Winfree to ARZ 13 for 4 yards (B.Murphy).

		Green H	Bay Pa	ckers	vs Ari	izona (	Cardinals at S	tate Farm Stadium
END OF QUARTER		Time	F	irst D	owns		Effici	encies
	Score	Poss	R	Р	х	т	3 Down	4 Down
Green Bay Packers	0	9:28	2	1	1	4	0/3	0/0
Arizona Cardinals	7	5:32	2	1	1	4	2/3	0/0

Second Quarter Play By Play 10/28/2021 Green Bay Packers continued. 4-1-ARZ 13 (15:00) (Shotgun) A.Dillon up the middle to ARZ 11 for 2 yards (J.Hicks). R5 1-10-ARZ 11 (14:23) A.Dillon up the middle to ARZ 3 for 8 vards (B.Baker). Timeout #1 by GB at 13:37 2-2-ARZ 3 (13:37) (Shotgun) Aa.Rodgers pass short left to R.Tonyan to ARZ 2 for 1 yard (B.Baker; J.Thompson). (12:59) A.Jones up the middle for 2 yards, TOUCHDOWN. 3-1-ARZ 2 R6 M.Crosby extra point is GOOD, Center-H.Bradley, Holder-C.Bojorquez, GB 7 ARZ 7, 14 plays, 75 yards, 1 penalty, 8:23 drive, 2:06 elapsed M.Crosby kicks 65 yards from GB 35 to end zone, Touchback. Arizona Cardinals at 12:54 1-10-ARZ 25 (12:54) R.Moore left end ran ob at ARZ 24 for -1 yards (D.Campbell). 2-11-AR7 24 (12:27) (No Huddle, Shotgun) K.Murray pass incomplete deep left to A.Wesley. 3-11-ARZ 24 (12:22) (Shotgun) K.Murray sacked at ARZ 20 for -4 yards (D.Campbell). 4-15-ARZ 20 (11:50) A.Lee punts 62 yards to GB 18, Center-A.Brewer. Am.Rodgers to GB 35 for 17 yards (D.Harris, V.Dimukeje). PENALTY on GB-M.Taylor, Illegal Block Above the Waist, 10 yards, enforced at GB 25. Green Bay Packers at 11:39 1-10-GB 15 (11:39) A.Jones up the middle to GB 16 for 1 yard (J.Thompson; Z.Allen). 2-9-GB 16 (10:56) (Shotgun) Aa.Rodgers pass short right to A.Jones to GB 20 for 4 yards (J.Thompson, M.Golden). 3-5-GB 20 (10:18) (Shotgun) Aa.Rodgers pass short right to R.Tonvan pushed ob at GB 35 for 15 yards (L.Simmons), P7 1-10-GB 35 (9:39) Am.Rodgers left end pushed ob at GB 46 for 11 yards (J.Thompson; R.Alford). DQ (8:57) (Shotgun) A.Dillon up the middle to 50 for 4 yards (M.Dogbe). 1-10-GB 46 (8:17) (Shotgun) A.Dillon up the middle to ARZ 49 for 1 yard (L.Fotu). 2-6-50 Timeout #2 by GB at 07:35. (7:35) (Shotgun) Aa.Rodgers pass short left to A.Jones to GB 49 for -2 yards (D.Gardeck). 3-5-ARZ 49 4-7-GB 49 (6:52) C.Bojorquez punts 48 yards to ARZ 3. Center-H.Bradley, downed by GB-T.Summers Green Bay challenged the kick downed ruling, and the play was REVERSED. C.Bojorquez punts 38 yards to ARZ 13, Center-H.Bradley, R.Moore MUFFS catch, RECOVERED by GB-T.Summers at ARZ 3. Green Bay Packers at 6:43 1-3-ARZ 3 (6:43) Aa.Rodgers pass incomplete short right to M.Lewis. 2-3-ARZ 3 (6:38) Aa.Rodgers pass incomplete short left to J.Winfree (B.Murphy). 3-3-ARZ 3 (6:32) (Shotgun) Aa.Rodgers pass incomplete short left to R.Cobb. 4-3-ARZ 3 (6:28) M.Crosby 21 vard field goal is GOOD, Center-H.Bradlev, Holder-C.Bojorquez. GB 10 ARZ 7, 4 plays, 0 yards, 0:19 drive, 8:36 elapsed M.Crosby kicks 70 yards from GB 35 to ARZ -5. R.Moore to ARZ 15 for 20 yards (M.Taylor, H.Black). Arizona Cardinals at 6:24, (1st play from scrimmage 6:18) 1-10-ARZ 15 (6:18) (Shotgun) J.Conner up the middle to ARZ 19 for 4 yards (W.Mercilus; A.Amos). 2-6-ARZ 19 (5:41) (Shotgun) K.Murray pass short left to C.Kirk to ARZ 25 for 6 yards (C.Sullivan). PENALTY on GB-C.Sullivan, Defensive Holding, 5 yards, enforced at ARZ 19 - No Play. X5 1-10-ARZ 24 (5:19) (Shotgun) J.Conner left guard to ARZ 29 for 5 yards (K.Keke; K.Clark). 2-5-ARZ 29 (4:48) (No Huddle, Shotgun) K.Murray pass incomplete short left to A.Green (R.Douglas). 3-5-ARZ 29 (4:41) (Shotgun) K.Murray pass incomplete short middle to R.Moore. 4-5-ARZ 29 (4:37) A.Lee punts 55 yards to GB 16, Center-A.Brewer, fair catch by Am.Rodgers. Green Bay Packers at 4:30 1-10-GB 16 (4:30) A.Dillon up the middle to GB 19 for 3 yards (J.Thompson; M.Dogbe). 2-7-GB 19 (3:49) (Shotgun) Aa.Rodgers pass short left to R.Cobb to GB 26 for 7 yards (M.Wilson). P9 1-10-GB 26 (3:03) A.Dillon right end to GB 34 for 8 yards (J.Hicks; D.Kennard). 2-2-GB 34 (2:23) A.Dillon up the middle to GB 40 for 6 yards (J.Thompson). R10 Two-Minute Warning 1-10-GB 40 (2:00) A.Jones left tackle to GB 40 for no gain (Z.Allen). 2-10-GB 40 (1:28) (Shotgun) A.Jones up the middle to 50 for 10 yards (I.Simmons). R11

(1:02) (No Huddle, Shotgun) Aa,Rodgers pass incomplete short left to J,Winfree.

1-10-50

Green Bay Packers vs Arizona Cardinals at State Farm Stadium

		Score	Poss	R	Р	х	Т	3 Down	4 Down	
END OF QUARTER			Time	F	irst D	owns		Effici	encies	
4-12-GB 48	(:05) (Shotgun) Aa	.Rodgers p	ass incom	plete de	eep mi	ddle (.	J.Thom	pson) [D.Garc	leck].	
	Timeout #3 by GB	at 00:05.								
3-12-GB 48	(:12) (No Huddle, S	Shotgun) A	a.Rodgers	pass in	ncomp	lete sh	ort rigl	nt to A.Jones.		
2-10-50	(:57) (Shotgun) A.J	lones up th	e middle to	GB 4	8 for -	2 yard	s (J.Hi	cks).		
			Green l	Bay Pa	ckers	vs Ar	izona (	Cardinals at S	tate Farm Sta	adium

 
 10
 11:51
 5
 2
 0
 7
 2/5
 1/2

 7
 3:09
 0
 0
 1
 1
 0/2
 0/0
 Green Bay Packers Arizona Cardinals

	Third Quarter	
Play By Play	ve, and GB elects to defend the South goal.	/28/2021
	-	
	yards from GB 35 to ARZ -3. R.Moore pushed ob at ARZ 29 for 32 yards (O.Burks). D.Daniels, Offensive Holding, 10 yards, enforced at ARZ 25.	
	at 15:00, (1st play from scrimmage 14:55)	
1-10-ARZ 15	(14:55) (Shotgun) C.Edmonds up the middle to ARZ 19 for 4 yards (D.Lowry).	
2-6-ARZ 19	(14:39) (No Huddle, Shotgun) K.Murray sacked at ARZ 9 for -10 yards (D.Lowry).	
3-16-ARZ 9 Green Bay Packers	(13:58) (Shotgun) K.Murray pass short left intended for R.Moore INTERCEPTED by H.Black at ARZ 14. H.Black to ARZ 14 for no gain (J.Pugh). at 13:53	
1-10-ARZ 14	(13:53) A.Jones right end pushed ob at ARZ 7 for 7 yards (J.Hicks).	
2-3-ARZ 7	(13:17) (Shotgun) Aa.Rodgers pass incomplete short left to Am.Rodgers.	
3-3-ARZ 7	(13:15) A.Dillon left tackle to ARZ 7 for no gain (M.Golden, J.Phillips).	
	Timeout #1 by GB at 12:28.	
4-3-ARZ 7	(12:28) (Shotgun) Aa.Rodgers pass short left to E.St. Brown to ARZ 2 for 5 yards (M.Wilson).	P12
1-2-ARZ 2	(11:42) (Shotgun) Aa.Rodgers pass short right to R.Cobb for 2 yards, TOUCHDOWN.	P13
	PENALTY on ARZ-J.Phillips, Roughing the Passer, 15 yards, enforced between downs.	
	M.Crosby extra point is GOOD, Center-H.Bradley, Holder-C.Bojorquez.	
	GB 17 ARZ 7, 5 plays, 14 yards, 2:16 drive, 3:23 elapsed	
M.Crosby kicks 43 y	vards from 50 to ARZ 7. D.Harris to ARZ 19 for 12 yards (O.Burks).	
Arizona Cardinals	at 11:37, (1st play from scrimmage 11:33)	
1-10-ARZ 19	(11:33) (Shotgun) K.Murray pass short right to A.Green pushed ob at ARZ 28 for 9 yards (R.Douglas).	
2-1-ARZ 28	(11:17) (No Huddle, Shotgun) J.Conner up the middle to ARZ 30 for 2 yards (D.Lowry).	R6
1-10-ARZ 30	(10:49) (No Huddle, Shotgun) K.Murray pass short middle to C.Kirk to ARZ 38 for 8 yards (D.Campbell).	
2-2-ARZ 38	(10:34) (No Huddle, Shotgun) K.Murray pass short right to C.Kirk to ARZ 41 for 3 yards (R.Douglas).	P7
1-10-ARZ 41	(10:05) (No Huddle, Shotgun) K.Murray pass incomplete deep right to A.Green.	
2-10-ARZ 41	(9:59) (Shotgun) K.Murray pass short right to A.Green to ARZ 47 for 6 yards (R.Douglas).	
3-4-ARZ 47	(9:29) (No Huddle, Shotgun) K.Murray pass incomplete short right to C.Edmonds.	
4-4-ARZ 47	(9:22) (Shotgun) K.Murray pass short left to A.Wesley to GB 46 for 7 yards (E.Stokes).	P8
1-10-GB 46	(8:41) (No Huddle, Shotgun) PENALTY on GB-D.Lowry, Neutral Zone Infraction, 5 yards, enforced at GB 46 - No Play.	
1-5-GB 41	(8:15) (Shotgun) K.Murray pass short right to C.Edmonds to GB 33 for 8 yards (T.Slaton; A.Amos).	P9
1-10-GB 33	(7:28) (Shotgun) K.Murray pass short left to D.Hopkins to GB 22 for 11 yards (E.Stokes).	P10
1-10-GB 22	(6:58) (No Huddle, Shotgun) K.Murray pass short middle to Z.Ertz to GB 2 for 20 yards (A.Amos, D.Savage).	P11
1-2-GB 2	(6:26) (No Huddle, Shotgun) J.Conner up the middle for 2 yards, TOUCHDOWN.	R12
	M.Prater extra point is GOOD, Center-A.Brewer, Holder-A.Lee.	
	GB 17 ARZ 14, 12 plays, 81 yards, 1 penalty, 5:15 drive, 8:38 elapsed	
M.Prater kicks 69 ya	ards from ARZ 35 to GB -4. K.Hill to GB 9 for 13 yards (J.Ward). ARZ-J.Ward was injured during the play. GB-K.Hill was injured during the play.	
Green Bay Packers	at 6:22, (1st play from scrimmage 6:19)	
1-10-GB 9	(6:19) A.Dillon up the middle to GB 18 for 9 yards (B.Baker).	
2-1-GB 18	(5:33) Aa.Rodgers pass incomplete short left.	
3-1-GB 18	(5:30) A.Dillon up the middle to GB 22 for 4 yards (M.Dogbe; J.Phillips).	R14
1-10-GB 22	(4:48) A.Jones right tackle to GB 23 for 1 yard (M.Dogbe; J.Hicks).	
2-9-GB 23	(4:06) (Shotgun) Aa.Rodgers pass short left to A.Jones pushed ob at GB 42 for 19 yards (B.Murphy).	P15
1-10-GB 42	(3:27) (Shotgun) A.Jones up the middle to GB 46 for 4 yards (M.Golden; I.Simmons).	
2-6-GB 46	(2:41) (Shotgun) Aa.Rodgers pass deep middle to R.Tonyan to ARZ 21 for 33 yards (J.Thompson). GB-R.Tonyan was injured during the play.	P16
1-10-ARZ 21	(2:07) Aa.Rodgers pass short right to J.Deguara to ARZ 13 for 8 yards (T.Vallejo, J.Hicks).	
2-2-ARZ 13	(1:23) A.Dillon up the middle to ARZ 11 for 2 yards (I.Simmons; M.Dogbe).	R17
1-10-ARZ 11	(:39) Aa.Rodgers pass incomplete short middle to A.Jones.	
2-10-ARZ 11	(:36) (Shotgun) Aa.Rodgers pass short right to A.Jones to ARZ 6 for 5 yards (J.Hicks).	
END OF QUARTE		
	Score Poss R P X T 3 Down 4 Down	
Green Bay Packers Arizona Cardinals	$\begin{array}{cccccccccccccccccccccccccccccccccccc$	
Arizona Cardinals	14 0:22 2 3 0 7 0/2 1/1	

0/28/202
P18
_
X13
R14
P15
P16
R17
P19
P20
R21
R22
X23
X24
P18
P19

Two-Minute Warning

1-10-GB 47	(2:00) (Shotgun) K.Murray pass short left to R.Moore to GB 38 for 9 yards (E.Stokes; C.Sullivan).	
2-1-GB 38	(1:26) (No Huddle, Shotgun) K.Murray pass short left to C.Kirk ran ob at GB 32 for 6 yards.	P20
1-10-GB 32	(1:21) (No Huddle, Shotgun) K.Murray FUMBLES (Aborted) at GB 37, and recovers at GB 40.	
	Timeout #2 by ARZ at 01:16.	
2-18-GB 40	(1:16) (Shotgun) K.Murray pass short left to C.Edmonds to GB 18 for 22 yards (H.Black). GB-H.Black was injured during the play.	P21
1-10-GB 18	(:49) K.Murray right end ran ob at GB 9 for 9 yards (R.Douglas).	
2-1-GB 9	(:44) (No Huddle, Shotgun) K.Murray right tackle to GB 8 for 1 yard (D.Savage).	R22
1-8-GB 8	(:21) (No Huddle, Shotgun) C.Edmonds right tackle to GB 5 for 3 yards (K.Barnes).	
	Timeout #3 by ARZ at 00:15.	

2.5-GB 5 (:15) (Shotgun) K.Murray pass short right intended for A.Green INTERCEPTED by R.Douglas at GB -5. Touchback. ARZ-K.Murray was injured during the play. Green Bay Packers at 0:12

(:12) Aa.Rodgers kneels to GB 19 for -1 yards. 1-10-GB 20

END OF QUARTER		Time	F	irst D	owns		Effici	encies
	Score	Poss	R	Р	Х	Т	3 Down	4 Down
Green Bay Packers	24	7:38	2	3	2	7	3/4	0/1
Arizona Cardinals	21	7:22	3	6	1	10	2/3	1/1

## **Miscellaneous Statistics Report**

#### Green Bay Packers vs Arizona Cardinals 10/28/2021 at State Farm Stadium

## Ten Longest Plays for Green Bay Packers

Yards	Qtr	Play Start	Play Description
33	3	2-6-GB 46	(2:41) (Shotgun) Aa.Rodgers pass deep middle to R.Tonyan to ARZ 21 for 33 yards (J.Thompson). GB-R.Tonyan was injured during the play.
19	3	2-9-GB 23	(4:06) (Shotgun) Aa.Rodgers pass short left to A.Jones pushed ob at GB 42 for 19 yards (B.Murphy).
16	4	1-10-ARZ 28	(5:41) (Shotgun) A.Jones up the middle to ARZ 12 for 16 yards (B.Baker).
15	2	3-5-GB 20	(10:18) (Shotgun) Aa.Rodgers pass short right to R.Tonyan pushed ob at GB 35 for 15 yards (I.Simmons).
12	1	2-3-GB 43	(4:13) A.Dillon up the middle to ARZ 45 for 12 yards (B.Baker). ARZ-Z.Collins was injured during the play.
12	1	1-10-ARZ 34	(2:18) Aa.Rodgers pass short left to J.Winfree to ARZ 22 for 12 yards (B.Baker).
12	4	3-1-GB 34	(9:08) (Shotgun) Aa.Rodgers pass short left to J.Deguara to GB 46 for 12 yards (J.Hicks).
11	2	1-10-GB 35	(9:39) Am.Rodgers left end pushed ob at GB 46 for 11 yards (J.Thompson; R.Alford).
10	2	2-10-GB 40	(1:28) (Shotgun) A.Jones up the middle to 50 for 10 yards (I.Simmons).
10	4	1-10-GB 46	(8:22) (Shotgun) Aa.Rodgers pass short left to J.Winfree pushed ob at ARZ 44 for 10 yards (I.Simmons).
Ten Lo	ngest	Plays for Arizo	ona Cardinals

Yards	Otr	Play Start	Play Description

		. my oran e	
40	1	3-8-ARZ 39	(8:18) (Shotgun) K.Murray pass deep left to D.Hopkins ran ob at GB 3 for 58 yards (E.Stokes).
29	4	1-10-ARZ 24	(2:21) (No Huddle, Shotgun) K.Murray pass deep right to C.Kirk to GB 47 for 29 yards (R.Douglas).
23	4	3-10-ARZ 1	(2:46) (Shotgun) K.Murray pass deep middle to A.Green to ARZ 24 for 23 yards (H.Black).
22	4	2-18-GB 40	(1:16) (Shotgun) K.Murray pass short left to C.Edmonds to GB 18 for 22 yards (H.Black). GB-H.Black was injured during the
20	3	1-10-GB 22	(6:58) (No Huddle, Shotgun) K.Murray pass short middle to Z.Ertz to GB 2 for 20 yards (A.Amos, D.Savage).
11	1	1-10-GB 11	(6:21) (Shotgun) Direct snap to C.Edmonds. C.Edmonds up the middle for 11 yards, TOUCHDOWN.
11	3	1-10-GB 33	(7:28) (Shotgun) K.Murray pass short left to D.Hopkins to GB 22 for 11 yards (E.Stokes).
9	3	1-10-ARZ 19	(11:33) (Shotgun) K.Murray pass short right to A.Green pushed ob at ARZ 28 for 9 yards (R.Douglas).
9	4	3-10-GB 49	(13:24) (Shotgun) K.Murray pass short right to C.Edmonds pushed ob at GB 40 for 9 yards (R.Douglas).
9	4	4-1-GB 40	(13:17) (Shotgun) K.Murray pass short right to Z.Ertz to GB 31 for 9 yards (R.Douglas).

Touchdown S	Scoring Information	Offense	Defense	Special Teams
VISITOR	Green Bay Packers	3	0	0
HOME	Arizona Cardinals	3	0	0
Player Scorin	a Information			

	a beering information															
Club	Player	TD	Rush TD	Rec K TD	O TD	Punt In TD	t TD	Fum TD	Misc TD	FG	ХР	2Pt Rush		Sfty	Points	
GB	R.Cobb	0	0	2	0	0	0	0	0	0	0	0	0	0	12	
GB	A.Jones	0	1	0	0	0	0	0	0	0	0	0	0	0	6	
GB	M.Crosby	0	0	0	0	0	0	0	0	1	3	0	0	0	6	
ARZ	J.Conner	0	2	0	0	0	0	0	0	0	0	0	0	0	12	
ARZ	C.Edmonds	0	1	0	0	0	0	0	0	0	0	0	0	0	6	
ARZ	M.Prater	0	0	0	0	0	0	0	0	0	3	0	0	0	3	

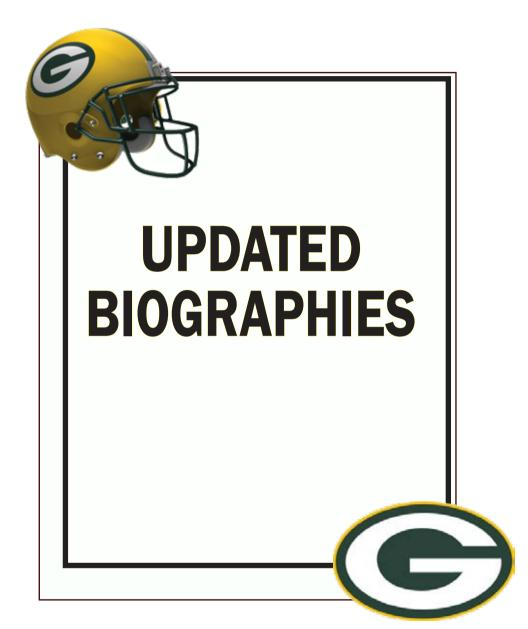
Possession Detail	First H	alf	Second	Half	Game		
	Visitor	Home	Visitor	Home	Visitor	Home	
Largest Lead	3	7	10	0	10	7	
Drives Leading	1	0	4	0	5	0	
Time of Possession Leading	4:30	0:00	16:16	0:00	20:46	0:00	
Largest Deficit	-7	-3	0	-10	-7	-10	
Drives Trailing	1	1	0	4	1	5	
Time of Possession Trailing	8:23	1:54	0:00	13:44	8:23	15:38	
Times Score Tied Up		1		0		1	
Lead Changes		2		0		2	

# **Playtime Percentage**

Percent of playtime per player on offense, defense and special teams (Unofficial)
Groon Ray Dackers
Arizona Cardinals

	Gre	en Bay Pack	ers				Ariz	zona Cardin	als		
		Offense	Defense	Special	Teams			Offense	Defense	Special	Teams
J Runyan	G	73 100%		4	18%	D Humphries	т	59 100%		3	14%
R Newman	Т	73 100%		1	5%	J Jones	G	59 100%		3	14%
L Patrick	G	73 100%				J Pugh	G	59 100%		3	14%
A Rodgers	QB	73 100%				K Beachum	т	59 100%		3	14%
B Turner	т	73 100%				K Murray	QB	59 100%			
E Jenkins	G	73 100%				S Harlow	G	59 100%			
E St. Brown	WR	67 92%				A Green	WR	56 95%			
J Winfree	WR	54 74%				C Kirk	WR	46 78%			
R Cobb	WR	50 68%				Z Ertz	TE	43 73%			
A Jones	RB	48 66%				R Moore	WR	36 61%		8	36%
R Tonyan	TE	35 48%				C Edmonds	RB	35 59%			
M Lewis	TE	31 42%				A Wesley	WR	31 53%			
A Dillon	RB	29 40%		5	23%	J Conner	RB	22 37%		1	5%
J Deguara	TE	16 22%		15	68%	D Hopkins	WR	15 25%			
A Rodgers	WR	16 22%		8	36%	D Harris	TE	10 17%		11	50%
D Dafney	TE	14 19%		12	55%	D Daniels	TE	1 2%		6	27%
M Taylor	WR	5 7%		15	68%	J Hicks	LB		73 100%	4	18%
C Sullivan	CB		59 100%			B Murphy	СВ		73 100%		
A Amos	FS		59 100%			I Simmons	LB		71 97%	4	18%
E Stokes	CB		59 100%			M Wilson	СВ		70 96%	6	27%
D Savage	SS		59 100%			B Baker	SS		67 92%		
D Campbell	LB		59 100%			J Thompson	FS		64 88%	6	27%
R Douglas	CB		59 100%			C Jones	LB		62 85%	4	18%
K Clark	NT		53 90%			Z Allen	DE		57 78%	4	18%
K Barnes	LB		38 64%	6	27%	J Phillips	DE		50 68%		
R Gary	LB		36 61%			R Alford	СВ		44 60%	7	32%
P Smith	LB		35 59%		5%	M Golden	LB		43 59%		
D Lowry	DE		29 49%	6	27%	L Fotu	DT		37 51%	7	32%
W Mercilus	DE		29 49%			T Vallejo	LB		29 40%	14	64%
J Garvin	LB		25 42%	4	18%	M Dogbe	DE		25 34%	4	18%
T Lancaster	NT		15 25%		32%	J Mauro	DE		17 23%		
H Black	SS		13 22%		82%	D Kennard	LB		12 16%		
K Keke	DE		9 15%	1	5%	D Gardeck	LB		5 7%	19	86%
O Burks	LB DT		7 12%	18 7	82% 32%	Z Collins	LB		3 4%		
T Slaton T Summers	LB		6 10%	7 18	32% 82%	D Thompson	SS		1 1%	12	55%
					82% 82%	C Banjo	FS			19	86%
l Yiadom	CB			18		J Walker	LB			19	86%
S Jean-Charles	CB			15	68% 50%	A Hamilton	CB			15	68%
I McDuffie	LB			11		V Dimukeje	LB			15	68%
T Davis	TE			10 9	45%	J Ward	RB			13	59%
M Crosby	K			9	41% 32%	J Wiggins	FS			7	32%
H Bradley	LS P					M Prater	K			7	32%
C Bojorquez				7	32% 27%	A Brewer	LS			6	27%
B Braden	G			6		A Lee	P			6	27%
K Hill	RB			6	21%	A LCC	г			U	21/0

Y Nijman	Т	4	18% D Isidora	G	3	14%
J Hanson	C	3	14% J Miles	Т	3	14%





Ht: 6-1 | Wt: 215 | Born: December 24, 1992 | NFL Games Played/Started: 107/100 | Acquired: D2-14

#### AT A GLANCE

- Set a franchise single-season record with 115 receptions in 2020 and tied WR Sterling Sharpe (1994) for the most receiving TDs in a season in team history with a league-best 18, becoming the first player in NFL history with 100-plus receptions and 18-plus receiving TDs in a season.
- tarned first-team All-Pro honors from *The Associated Press* last season, becoming the first Green Bay WR to receive first-team recognition since Antonio Freeman in 1998, and was selected to his fourth straight Pro Bowl (2017-20) as he joined
- team recognition since Antonio Freeman in 1998, and was selected to his fourth straight Pro Bowl (2017-20) as he joined James Lofton (1980-85) as the only WRs in team history to be selected in four-plus consecutive seasons. Led the NFL in receiving TDs, receiving yards per game (98.1) and receptions per game (8.2) in 2020, becoming the first NFL player to lead the league in all three categories since Sharpe in 1992. Leads the NFL in receiving TDs (61), red-zone receiving TDs (46) and games with at least one TD catch (46) since 2016. Was the only player in the league to rank in the top five in the NFL in receiving yards per game and receptions per game in each of the last three seasons (2018-20).
- »
- » Has posted 10-plus catches in a game 16 times in his career, the most in team history (Sharpe and WR Donald Driver, seven each)
- Registered 546 receptions from 2014-20, the second most in franchise history by a player in his first seven NFL seasons behind only Sharpe (595). Reached 500 catches in his 95th career game, the fastest in team history (Sharpe, 96). Posted 582 receptions and 64 receiving TDs in his first 100 starts, joining WRs Marvin Harrison (598/70) and Antonio Brown » 33 (716/68) as the only NFL players since the merger to record 575-plus receptions and 60-plus TD catches in their first 100
- starts 33 Ranks No. 2 in franchise history in receptions (598), tied for No. 3 in receiving TDs (65) and No. 6 in receiving yards (7,312).

2021 SEASON: Has started all seven games he has appeared in and leads the team with 52 receptions for a team-high 744 yards (14.3 avg.) and three TDs...Ranks No. 3 in the league in receptions and No. 4 in receiving yards...Is tied for No. 3 in the NFL with 35 receiving first downs and ranks No. 3 with 13 receptions of 20-plus yards...Was placed on the reserve/COVID-19 list on Oct. 25...Al New Orleans (Sept. 12): Started and played 40 of 57 snaps, pacing the team with five receptions for 56 yards (11.2 avg.). Hauled in a 31-yard pass down to the New Orleans 21 with seven seconds remaining in the first half to set up K Mason Crosby's 39-yard field goal. With his five catches on the day, brought his career reception total to 551 as he moved past WR Jordy Nelson (550) for No. 3 in team history... Vs. Detroit (Sept. 20): Started and appeared on 57 of 65 snaps, leading the team with eight receptions for 121 yards (15.1 avg.), the 24th 100-yard receiving game of his career as he moved into a tie with WR Don Hutson for the fourth most in team history... It also marked his 14th career game with eight-plus catches and 100-plus receiving yards, the second most by a Packer since 1950 (WR Sterling Share, 17). Posted a 50-yard reception on a third-and-12 early in the third quarter to the Detroit 26, his sixth straight season recording at least one catch of 50-plus yards... **At San Francisco** (Sept. 26): Started and played 56 of 63 snaps, leading the team with 12 receptions, with Hutson (two games) the only other player in franchise history to do so more than once. Posted a 1-yard TD catch in the first quarter, going in motion before coming back to make the wide-open catch in the flat. After being shaken up on a deep pass down the middle middle for 25 yards out to midfield and then a 17-yarder on third-and-10 to the San Francisco 33 to set up Crosby's game-winning drive. Finsthewith M aseason-high nine receiving first downs, the second most in agame in his career behind only his 0 at Houston in 2020.... **x**. **Pitsburgh (Oct.** streak in the league and Vake line of the clock. It marked ins for consecutive gaine with rive-plus receptionali, (lot. 10): Started and played 58 of 64 snaps, posting 11 receptions for a career-high 206 yards (18.7 avg.) and a TD, the most receiving yards by a Packer since Nelson registered 209 yards vs. the N.Y. Jets on Sept. 14, 2014. Recorded a career-high site receptions (59, 34, 24, 22, 20, 17) of 16-plus yards, the most by a Packer since WR Bill Schroeder fnad six vs. Indianapolis on Nov. 19, 2000. It marked the 26th 100yard receiving game of his career as he moved past Nelson (25) for sole possession of the No. 3 spot in franchise history. Matched his season high with nine receiving first downs. The performance was his seventh game since 2020 with 10-plus receptions, 100-plus Ins season high with nine receiving first downs. The performance was his seventh game since 2020 with 10-plus receptions, 100-plus receiving 70, three more than any other player in the league over that span. Became only the second Packer (Hutson, 1942) to post 10-plus catches, 100-plus receiving yards and a receiving 7D in back-to-back road games. **...At Chicago (Oct.** 17): Started and played 50 of 59 snaps, leading the team with 89 receiving yards on four catches (22.3 avg.). Midway through the fourth quarter, came out of the slot and beat CB Jaylon Johnson off the line before hauling in a pass down the sideline for a 41-yard gain to the Chicago 21...Vs. Washington (Oct. 24): Started and played 48 of 56 snaps, pacing the team with six receptions for a team-high 76 yards (12.7 avg.) and a TD. Capped off Green Bay's first drive with a 17-yard TD catch over the middle on fourth-and-3. Brought his career-reception total to 598 as he moved past Sharpe (595) for No. 2 in team history.

#### **REGULAR-SEASON COMPARISON: RECEIVING - KANSAS CITY CHIEFS**

DATE	OPP	W/L	GP/GS	REC	YDS.	AVG.	TD	LG	TGTS	YAC
9/28/15	GB vs. KC	W	S	0	0	0	0	0	2	0
TOTALS		1/0	1/1	0	0	0	0	0	2	0

## DAVANTE ADAMS' NFL REGULAR-SEASON RECEIVING STATISTICS

						RECEIVING		
DATE	TEAM	GP	GS	NO.	YDS.	AVG.	LG	TD
2014	Packers	16	11	38	446	11.7	45	3
2015	Packers	13	12	50	483	9.7	40	1
2016	Packers	16	15	75	997	13.3	66t	12
2017	Packers	14	14	74	885	12.0	55t	10
2018	Packers	15	15	111	1,386	12.5	57	13
2019	Packers	12	12	83	997	12.0	58	5
2020	Packers	14	14	115	1,374	11.9	56t	18
2021	Packers	7	7	52	744	14.3	59	3
NFL TO	DTALS	107	100	598	7,312	12.2	66t	65

## DAVANTE ADAMS' NFL POSTSEASON RECEIVING STATISTICS

	RECEIVING											
DATE	TEAM	GP	GS	NO.	YDS.	AVG.	LG	TD				
2014	Packers	2	2	8	124	15.5	46t	1				
2015	Packers	1	0	4	48	12.0	20	1				
2016	Packers	3	3	16	217	13.6	32	2				
2019	Packers	2	2	17	298	17.5	65	2				
2020	Packers	2	2	18	133	7.4	21	2				
NFL T	DTALS	10	9	63	820	13.0	65	8				

#### SINGLE-GAME HIGHS: RECEIVING

Receptions	14 at Minnesota Vikings, Sep 13, 2020 13 at Houston Texans, Oct 25, 2020	All-Purpose Yards	206 at Cincinnati Bengals, Oct 10, 2021 196 at Houston Texans, Oct 25, 2020
	2 more at 13.	Most TDs	3 vs. Tennessee Titans, Dec 27, 2020
Receiving Yards	206 at Cincinnati Bengals, Oct 10, 2021		3 vs. Minnesota Vikings, Nov 01, 2020
	196 at Houston Texans, Oct 25, 2020	Receiving Average	26.6 at Los Angeles Rams, Oct 28, 2018
Longest Receptions	66t vs. Seattle Seahawks, Dec 11, 2016		26.0 vs. Seattle Seahawks, Dec 11, 2016
	59 at Cincinnati Bengals, Oct 10, 2021		1 more at 26.0.
Receiving TDs	3 vs. Tennessee Titans, Dec 27, 2020		
	3 vs. Minnesota Vikings, Nov 01, 2020		
SINGLE-GAME	HIGHS - POSTSEASON: RECEIVIN	G	

Receptions	9 vs. Tampa Bay Buccaneers, Jan 24, 2021	Receiving TDs	2 vs. Seattle Seahawks, Jan 12, 2020
	9 vs. Los Angeles Rams, Jan 16, 2021		1 vs. Tampa Bay Buccaneers, Jan 24, 2021
	1 more at 9.		5 more at 1.
Receiving Yards	160 vs. Seattle Seahawks, Jan 12, 2020	All-Purpose Yards	160 vs. Seattle Seahawks, Jan 12, 2020
	138 at San Francisco 49ers, Jan 19, 2020		138 at San Francisco 49ers, Jan 19, 2020
Longest Receptions	65 at San Francisco 49ers, Jan 19, 2020	Most TDs	2 vs. Seattle Seahawks, Jan 12, 2020
	46t vs. Dallas Cowboys, Jan 11, 2015		1 vs. Tampa Bay Buccaneers, Jan 24, 2021 5 more at 1.

100-YAI	RD RECEIVING	GAMES (26): REGUI	AR-SEASON			
DATE	TEAM	NÓ.	YDS.	AVG.	LG	TD
11/30/14	PATRIOTS	6	121	20.2	45	0
10/20/16	BEARS	13	132	10.2	24	2
11/13/16	at Titans	6	156	26.0	46	0
11/28/16	at Eagles	5	113	22.6	50	2
12/11/16	SEAHAWKS	4	104	26.0	66t	1
11/19/17	RAVENS	8	126	15.8	33	0
10/07/18	at Lions	9	140	15.6	30	1
10/15/18	49ERS	10	132	13.2	38	2
10/28/18	at Rams	5	133	26.6	48	0
11/15/18	at Seahawks	10	166	16.6	57	0
12/16/18	at Bears	8	119	14.9	28	0
09/15/19	VIKINGS	7	106	15.1	39	0
09/26/19	EAGLES	10	180	18.0	58	0
11/10/19	PANTHERS	7	118	16.9	38	0
12/15/19	BEARS	7	103	14.7	34	1
12/23/19	at Vikings	13	116	8.9	18	0
09/13/20	at Vikings	14	156	11.1	40	2
10/25/20	at Texans	13	196	15.1	45t	2
11/05/20	at 49ers	10	173	17.3	49	1
11/22/20	at Colts	7	106	15.1	33	1
12/06/20	EAGLES	10	121	12.1	42	2
12/13/20	at Lions	7	115	16.4	56t	1
12/27/20	TITANS	11	142	12.9	32	3
09/20/21	LIONS	8	121	15.1	50	0
09/26/21	at 49ers	12	132	11.0	25	1
10/10/21	at Bengals	11	206	18.7	59	1
100-YAI	RD RECEIVING	GAMES (4): POSTSE	EASON			
DATE	TEAM	NO.	YDS.	AVG.	LG	TD
01/11/15	COWBOYS	7	117	16.7	46t	1
01/08/17	GIANTS	8	125	15.6	31	1
01/12/20	SEAHAWKS	8	160	20.0	40t	2
01/19/20	at 49ers	9	138	15.3	65	0

NFL debut: at Seattle, 9/4/14 First NFL start: vs. Minnesota, 10/2/14 First NFL reception: vs. N.Y. Jets, 9/14/14 (4 yards, A.Rodgers) First NFL TD reception: vs. Minnesota, 10/2/14 (11 yards, A.Rodgers)

CAREER TRANSACTIONS 2014 - Selected by Green Bay Packers in the second round (53rd overall) of '14 NFL Draft, May 9...Signed first contract, June 12. 2017 - Signed contract extension, Dec. 29.

## 2021 GXG REGULAR SEASON (PACKERS)

			REC	EIVING		
DATE OPPONENT	P/S	NO.	YDS.	AVG.	LG	TD
09/12 at Saints	S	5	56	11.2	31	0
09/20 Lions	S	8	121	15.1	50	0
09/26 at 49ers	S	12	132	11.0	25	1
10/03 Steelers	S	6	64	10.7	21	0
10/10 at Bengals	S	11	206	18.7	59	1
10/17 at Bears	S	4	89	22.3	41	0
10/24 Washington	S	6	76	12.7	26	1
10/28 at Cardinals			RESERV	E/COVID-	19	
2021 TOTALS	7-7	52	744	14.3	59	3



Ht: 5-10 | Wt: 196 | Born: February 9, 1997 | NFL Games Played/Started: 48/46 | Acquired: D1-18

#### AT A GLANCE

- » After leading the team in passes defensed for the third straight season (13, 23, 15), was named to his first career Pro Bowl, earned second-team All-Pro honors from The Associated Press and was selected to the All-NFC team by the Pro Football Writers of America in 2020.
- » Named a Pro Bow alternate after starting all 16 games and posting a career-high 23 passes defensed in 2019. Also started both postseason contests and ranked No. 2 on the team with 13 tackles (10 solo).
  » Was named to the PFWA's All-Rookie team in 2018, becoming just the second Packers CB to be honored since 1974 (CB
- Casey Hayward, 2012).
- Appeared in 13 games with 11 starts as a rookie and ranked No. 2 on the team with 76 tackles (61 solo) while adding a halfsack, three tackles for a loss, an interception and a QB pressure.
- In Week 8 at the Los Angeles Rams, finished with five passes defensed, the most by a Green Bay defender during the 2018 season
- » Earned second-team All-Atlantic Coast Conference recognition as a sophomore in 2016 after posting a team-high five INTs (tied for No. 11 in the country) along with a career-best 39 tackles (31 solo) and 14 passes defensed.

2021 SEASON: Started the first four contests, posting 13 tackles (nine solo), an interception and three passes defensed...Voted a captain by his teammates for the first time in his career...Suffered a shoulder injury in Week 4 and was placed on injured reserve on Oct 9...At New Orleans (Sept. 12): Started and tied for the second-most snaps played on defense (56), recording four tackles (two solo)...Ws. Detroit (Sept. 20): Tied for No. 4 on the team with four tackles (three solo)...At **Rem Francisco** (Sept. 26): Tied for No. 3 on the team with five tackles (four solo), led the team with a season-high three passes defensed and posted first interception of the second-most snaps played inter the second upset first interception of the second, picking off 0B Jimmy Garroppole and returning the INT 30 yards to the SF 32-yard line in the second quarter. It was the second-ingest INT return of his career (37 yards at Dallas, Oct. 6, 2019)...**Vs. Pittsburgh (Oct. 3)**: Started and played 36 snaps before a shoulder injury sidelined him late in the third quarter.

### **REGULAR-SEASON COMPARISON: DEFENSIVE - KANSAS CITY CHIEFS**

				1	FACKLES									MISC	
DATE	OPP	W/L	GP/GS	тот	SOLO	ASST	SACK	YDS.	INT	TFL	PD	QBH	TD	FF	FR
10/27/19	GB @ KC	W	S	5	5	0	0.0	0.0	0	1	1	0	0	0	0
TOTALS		1/0	1/1	5	5	0	0.0	0.0	0	1	1	0	0	0	0

#### JAIRE ALEXANDER'S NFL REGULAR-SEASON DEFENSIVE STATISTICS

							TAC	KLE	S			IN	TERC	EPT	101	IS						5	ST		MI	SC
YEAR	TEAM	GP	GS	TK	S	A	TFL	YDS	SK	YDS	QBH	NO	YDS	LG	TD	PD	FF	FR	TD	YDS	ΤK	S /	\ FI	FR	S	Α
2018	Packers	13	11	64	59	5	3	27	0.5	3.0	1	1	27	27	0	11	0	0	0	0	2	2	) (	) 2	0	0
2019	Packers	16	16	58	50	8	2	4	0.0	0.0	0	2	37	37	0	17	1	1	0	0	0	0	) (	0 0	0	0
2020	Packers	15	15	51	40	11	2	6	1.0	4.0	1	1	-4	0	0	13	1	0	0	0	0	0	) (	0 0	0	0
2021	Packers	4	4	13	9	4	0	0	0.0	0.0	0	1	30	30	0	3	0	0	0	0	0	0	) (	0 0	0	0
NFL TO	DTALS	48	46	186	158	28	7	37	1.5	7.0	2	5	90	37	0	44	2	1	0	0	2	2	וו	2	0	0

#### JAIRE ALEXANDER'S NFL POSTSEASON DEFENSIVE STATISTICS

							T	ACKL	ES			IN	TERC	EPT	ION	S							ST	ī		MIS	SC
YEAR	TEAM	GP	GS	TK	S	A	TFL	YDS	SK	YDS	QBH	NO	YDS	LG	TD	PD	FF	FR	TD	YDS	TK	S	A	FF	FR	S	Α
2019	Packers	2	2	12	10	2	0	0	0.0	0.0	0	0	0	0	0	1	0	0	0	0	0	0	0	0	0	0	0
2020	Packers	2	2	4	3	1	1	3	0.0	0.0	0	2	16	16	0	3	0	0	0	0	0	0	0	0	0	0	0
NFL T	DTALS	4	4	16	13	3	1	3	0.0	0.0	0	2	16	16	0	4	0	0	0	0	0	0	0	0	0	0	0

Tackles For Loss

Interceptions

Safeties

1 at New Orleans Saints, Sep 27, 2020 1 at Minnesota Vikings, Sep 13, 2020

1 at San Francisco 49ers, Sep 26, 2021 1 at Minnesota Vikings, Sep 13, 2020

27 vs. Buffalo Bills, Sep 30, 2018

1 at Minnesota Vikings, Sep 13, 2020

...5 more at 1.

.3 more at 1. Interception Return Yards 37 at Dallas Cowboys, Oct 06, 2019

#### SINGLE-GAME HIGHS: DEFENSIVE

Total Tackles	12 vs. Atlanta Falcons, Dec 09, 2018 10 vs. Minnesota Vikings, Sep 16, 2018
Sacks	1.0 at Minnesota Vikings, Sep 13, 2020
	0.5 vs. Minnesota Vikings, Sep 16, 2018
Passes Defensed	5 at Los Angeles Rams, Oct 28, 2018
	4 vs. Minnesota Vikings, Sep 15, 2019
Forced Fumbles	1 at Chicago Bears, Jan 03, 2021
	1 vs. Denver Broncos, Sep 22, 2019
Fumble Recoveries	1 vs. Denver Broncos, Sep 22, 2019

NFL debut: vs. Chicago, 9/9/18 First NFL start: at Washington, 9/23/18 First NFL sack: vs Minnesota, 9/16/18 (½, K.Cousins) First NFL interception: vs. Buffalo, 9/30/18 (J.Allen)

CAREER TRANSACTIONS 2018 - Selected by Green Bay Packers in the first round (18th overall) of '18 NFL Draft, April 26 (pick obtained from Seattle along with

a seventh-round choice for Packers' first-round pick that was originally obtained from New Orleans and a third-round choice and sixth-round pick)...Signed first contract, May 7.

2021	GXG REGUL	AR SEA	SON (PACKERS)
DATE	OPPONENT	P/S	TK S A SK YDS INT PD FF FR TD
09/12	at Saints	S	4220.0 0.0 0 0 0 0 0
09/20	Lions	S	4310.0 0.0 0 0 0 0 0
09/26	at 49ers	S	5410.0 0.0 1 3 0 0 0
10/03	Steelers	S	0000.0 0.0 0 0 0 0 0
10/10	at Bengals		INJURED RESERVE
10/17	at Bears		INJURED RESERVE
10/24	Washington		INJURED RESERVE
10/28	at Cardinals		INJURED RESERVE
2021 1	OTALS	4-4	13940.0 0.0 1 3 0 0 0



Ht: 6-0 | Wt: 214 | Born: April 29, 1993 | NFL Games Played/Started: 100/96 | Acquired: UFA (Chi.)-19

#### AT A GLANCE

- Ranks No. 3 among active NFL safeties in consecutive games started (58)
- In both of his first two years with the Packers (2019-20), has registered 80-plus tackles (87, 83), 60-plus solo tackles (64, 65), eight-plus passes defensed (eight, nine) and multiple interceptions (two, two) while starting all 32 contests.
- Finished the 2020 regular season ranked No. 1 on the team in both tackles (83) and solo tackles (65), tied for No. 2 and tied a career high in INTs (two), and ranked No. 3 on the team and set a career high in passes defensed (nine) while also posting career highs in sacks (twó) and QB hits (three). Named an alternate for the Pro Bowl in 2019 after starting all 16 games and finishing No. 3 on the team with 87 tackles (64
- solo) in his first season with the Packers
- Solo) in this instruction with the rackets. Played in 60 games with 56 starts for the Chicago Bears over four seasons (2015-18), recording 305 tackles (244 solo), 17 passes defensed, three interceptions, three forced fumbles, three fumble recoveries, 13 tackles for a loss, two sacks and six tackles on special teams. The Bears finished in the top 10 in the NFL in points allowed in each of his final two seasons (No. 1 in 2018 and No. 9 in 2017)
- » Named to PFWA's All-Rookie team in 2015 after he became the first Bears rookie to lead the team in tackles (based on coaches' review) since LB Brian Urlacher in 2000.
- In 49 career games (38 starts) at Penn State, notched 149 tackles, seven interceptions, 19 pass breakups, three sacks and nine tackles for a loss and earned All-Big Ten honorable mention three times.

2021 SEASON: Has started all eight contests and ranks No. 2 on the team with 52 tackles and 42 solo tackles...Also has an interception and three passes defensed...Has posted five-plus tackles in all but one game this season...At New Orleans (Sept. 12): Started and set team highs in defensive snaps played (60) and total tackles (nine) while tying for the team lead in solo tackles (seven)...Vs. Detroit (Sept. 20): Finished No. 2 on the team with a season-high 10 tackles (nine) leplaying all 57 defensive snaps. It was the fifth 10-plus tackle game of his career and second as a Packer...At San Francisco (Sept. 26): One of five GB defenders to play all 70 snaps on defense and tied for No. 3 on the team with five tackles (all solo)...Vs. Pittsburgh (Oct. 3): One of four GB defenders to play on all 60 snaps, posting five tackles (three solo)...At Cincinnati (Oct. 10): Tied for the team ead with eight tackles (six solo) while also recording a pass defensed and intercepting OB Joe Burrow on the first drive of the third quarter on a deep but to nive the Packers the ball at their own 54-year (line. Green Bay's pneumon drive resulted in a 44-year (lide noa hy Mason Croshy). ball to give the Packers the ball at their own 18-yard line. Green Bay's ensuing drive resulted in a 44-yard field goal by Mason Crosby to extend the lead to 19-14...**At Chicago (Oct. 17)**: One of three players to play all 61 defensive snaps, recording three tackles (all solo...**Vs. Washington (Oct. 24)**: Finished tied for No. 3 on the team with six tackles (all solo) and led the Packers with two passes defensed. With WFT on the GB 3-yard line, recorded a pass defensed defending TE Ricky Seals-Jones in the end zone on fourth-and-2 with just over a minute left in the third quarter... At Arizona (Oct. 28): Played all 59 defensive snaps, recording five tackles (three solo)

#### **REGULAR-SEASON COMPARISON: DEFENSIVE - KANSAS CITY CHIEFS**

				1	ACKLES								1	VIISC	
DATE	OPP	W/L	GP/GS	тот	SOLO	ASST	SACK	YDS.	INT	TFL	PD	QBH	TD	FF	FR
10/27/19	GB @ KC	W	S	4	4	0	0.0	0.0	0	0	1	0	0	0	0
TOTALS		1/0	1/1	4	4	0	0.0	0.0	0	0	1	0	0	0	0

ADR	IAN AMO	S' NFL RE	GUI	LAR	-SE	AS	SON	DE	FEI	NSIV	E S	TA	TIST	ГІС	S											
							TAC	CKLE	8			IN	TERO	EPT	ION	S						8	Т		MI	SC
YEAR	TEAM	GP	GS	TK	S	A	TFL	YDS	SK	YDS	QBH	NO	YDS	LG	TD	PD	FF	FR	TD	YDS	TK	S A	FF	FR	S	Α
2015	Bears	16	16	67	57	10	2	8	1.0	7.0	1	0	0	0	0	2	0	0	0	0	0	00		0	0	0
2016	Bears	15	14	62	54	8	3	8	0.0	0.0	0	0	0	0	0	5	1	1	0	21	3	30		0	0	0
2017	Bears	13	10	67	60	7	6	11	0.0	0.0	0	1	90	90t	1	3	2	1	0	4	2	20		0	0	0
2018	Bears	16	16	72	58	14	2	4	1.0	2.0	1	2	27	26	0	9	0	1	0	15	1	10		0	0	0
2019	Packers	16	16	81	65	16	4	8	1.0	4.0	1         0         0         0         0         2         0           0         0         0         0         0         5         1           0         1         90         90t         1         3         2           1         2         27         26         0         9         0			0	0	0	3	30		0	0	0				
2020	Packers	16	16	83	65	18	4	17	2.0	12.0	3	2	47	24	0	9	0	1	0	0	0	00		0	0	0
2021	Packers	8	8	52	42	10	0	0	0.0	0.0	0	1	0	0	0	3	0	0	0	0	0	0		0	0	0
NFL T	OTALS	100	96	484	401	83	21	56	5.0	25.0	6	8	176	90t	1	39	3	4	0	40	9	9 (		0	0	0

S

 A

#### ADRIAN AMOS' NFL POSTSEASON DEFENSIVE STATISTICS TEAM GP SK YDS QBH NO YDS LG TD PD FF FR TD YDS TK S A FF FR YEAR GS S A TFL YDS TK 0 0 0 **Bears** 0 0.0 0.0 0 0 0 0 0.0 0.0 Packers

0 0.0 0.0

5 23 16 

NFL TOTALS

Packers

0 0.0 0.0 

0 0 0 

### SINGLE-GAME HIGHS: DEFENSIVE

Total Tackles	11 at Minnesota Vikings, Dec 31, 2017 11 vs. Detroit Lions, Oct 02, 2016 1 more at 11.	Fumble Recoveries	1 at Houston Texans, Oct 25, 2020 1 vs. Detroit Lions, Nov 11, 2018 2 more at 1.
Sacks	1.0 vs. Carolina Panthers, Dec 19, 2020 1.0 at Houston Texans, Oct 25, 2020 3 more at 1.0.	Tackles For Loss	2 vs. Minnesota Vikings, Sep 15, 2019 2 at Minnesota Vikings, Dec 31, 2017 1 more at 2.
Passes Defensed	3 vs. Carolina Panthers, Dec 19, 2020 2 vs. Washington Football Team, Oct 24, 2021 4 more at 2.	Interceptions	1 at Cincinnati Bengals, Oct 10, 2021 1 at Chicago Bears, Jan 03, 2021 6 more at 1.
Forced Fumbles	1 at Philadelphia Eagles, Nov 26, 2017 1 at New Orleans Saints, Oct 29, 2017 1 more at 1.	Interception Return Yards	90 at Baltimore Ravens, Oct 15, 2017 26 vs. Minnesota Vikings, Nov 18, 2018

NFL debut/first start: vs. Green Bay, 9/13/15 First NFL interception: at Baltimore, 10/15/17 (J.Flacco) First NFL sack: vs. Denver, 11/22/15 (B.Osweiler) Touchdowns: at Baltimore, 10/15/17, 90-yard INT return (J.Flacco)

CAREER TRANSACTIONS 2015 - Selected by Chicago Bears in the fifth round (142nd overall) of '15 NFL Draft, May 2...Signed first contract, May 8. 2019 - Signed by Green Bay Packers as unrestricted free agent, March 14.

#### 2021 GXG REGULAR SEASON (PACKERS)

DATE	OPPONENT	P/S	ΤK	Ś	A SK	YDS	INT	PD	FF	FR	TD
09/12	at Saints	S	9	7	2 0.0	0.0	0	0	0	0	0
09/20	Lions	S	10	9	1 0.0	0.0	0	0	0	0	0
09/26	at 49ers	S	5	5	0.0 0	0.0	0	0	0	0	0
10/03	Steelers	S	5	3	2 0.0	0.0	0	0	0	0	0
10/10	at Bengals	S	9	6	3 0.0	0.0	1	1	0	0	0
10/17	at Bears	S	3	3	0.0 0	0.0	0	0	0	0	0
10/24	Washington	S	6	6	0.0 0	0.0	0	2	0	0	0
10/28	at Cardinals	S	5	3	2 0.0	0.0	0	0	0	0	0
2021 T	DTALS	8-8	52	42	10 0.0	0.0	1	3	0	0	0



#### AT A GLANCE

- >> Earned first-team All-Pro honors from The Associated Press in 2020, his second time receiving first-team recognition in the last three seasons as he became the only tackle in the league to earn first-team or second-team recognition each of the last five seasons (2016-20)
- » Is one of just two Green Bay offensive tackles in team history (Forrest Gregg, 1962-67) to earn AP All-Pro recognition in fiveplus consecutive seasons
- Was named to his third career Pro Bowl last season (also 2016 and 2019), his second straight year as an original selection.
   When he earned first-team AP All-Pro honors in 2018, became the first Packers offensive tackle to earn first-team recognition
- Since Gregg in 1967.
   >> Has started all 118 regular-season games he has appeared in at LT since entering the league in 2013. Has opened all 16 regular-season games in five of his eight seasons in the NFL.
   >> In 2013, became the first rookie to start every game at LT for Green Bay since the league went to a 16-game schedule in 1978.

2021 SEASON: Placed on reserve/physically unable to perform list on Aug. 31.

DAVI	D BAKH	<b>FIARI'S N</b>	IFL RE	EGULAR-SEASON STATISTICS
DATE	TEAM	0.0	0.0	
DATE	TEAM	GP	GS	
2013	Packers	16	16	
2014	Packers	16	16	
2015	Packers	14	14	
2016	Packers	16	16	
2017	Packers	12	12	
2018	Packers	16	16	
2019	Packers	16	16	
2020	Packers	12	12	
NFL TO	DTALS	118	118	

DAV	D BAKHT	IARI'S N	FL PO	<b>STSEASON STATISTICS</b>
DATE	TEAM	GP	GS	
2013	Packers	1	1	
2014	Packers	2	2	
2015	Packers	1	1	
2016	Packers	3	3	
2019	Packers	2	2	
NFL T	DTALS	9	9	

#### NFL debut/first start: at San Francisco, 9/8/13

#### CAREER TRANSACTIONS

2013 - Selected by Green Bay Packers as first of three choices in the fourth round (129th overall) of '13 NFL Draft, April 27...Signed first contract. May 10.

2016 - Signed contract extension, Sept. 13. 2020 - Signed contract extension, Nov. 14.

2021 - Placed on reserve/physically unable to perform, Aug. 31.



#### AT A GLANCE

- » Played in 13 games with 10 starts as a rookie in 2020, leading NFL undrafted rookies with 78 tackles (47 solo) and five tackles
- Prayed in 13 games with 10 starts as a rook in 2020, leading wrL undrated rook is with 78 tackies (47 solid) and live tackies for a loss. Also started both of the team's playoff games, leading the Packers with 13 tackies (eight solo). Became just the third undrafted player since 2000 to record 75-plus tackles as a rook (Paul Worrilow and Joplo Bartu, 2013). Played in 43 games with 31 starts in his four seasons at UCLA, recording 212 tackles (139 solo), 21 tackles for a loss, five sacks, a forced fumble, two interceptions and 15 passes defensed. 33 33
- 33 Was presented the Kenneth S. Washington Most Outstanding Senior Award at UCLA's team banquet following the 2019 season.
- Attended Liberty High School in Bakersfield, Calif., where he was a teammate of Packers QB Jordan Love. Was named to the PrepStar Dream Team and was selected to the Tacoma News-Tribune's Western 100 as a senior.

2021 SEASON: Has started five of the seven games he has appeared in at ILB, logging 26 tackles (18 solo), a sack, a fumble recovery and a tackle on special teams...At New Orleans (Sept. 12): Started and finished with eight tackles (seven solo), which was the thirdand a tackle on special teams...At New Urleans (Sept. 12): Started and finished with eight tackles (seven solo), which was the third-highest total for his career and was good for second on the team behind S Adrian Amos' nine tackles...Vs. Detroit (Sept. 20): Started and recorded four solo tackles and recovered a fumbled snap from Lions QB Jared Goff late in the third quarter, which set the Green Bay offense up at the DET 23 yard-line and led to a Packers TD to extend the lead...At San Francisco (Sept. 26): Made three tackles (one solo) before exiting the game with a concussion in the second quarter...Vs. Pittsburgh (Oct. 3): Inactive (concussion)...At Cincinnati (Oct. 10): Returned from his one-game absence and played on 23 snaps. Logged his first sack of the season, taking down QB Joe Burrow for a loss of 8 yards in the first quarter. Finished with six tackles (three solo), a sack and a QB hit...At Chicago (Oct. 17): Started and played 13 snaps, recording a solo tackle...**Xs. Washington (Oct. 24)**: Played on 17 detensive snaps, 13 special teams snaps and recorded a special teams tackle...**At Arizona (Oct. 28)**: Started and played on 38 snaps, logging four tackles (two solo). solo)

KRY	S BARNE	S' NFL RI	EGUI	LAF	l-S	EA	SO	N DI	EFE	NSI	VES	STA	TIS	TIC	S												
							TA	CKLE	S			IN	TERC	EPT	101	IS							ST			MI	SC
YEAR	TEAM	GP	GS	TK	S	Α	TFL	YDS	SK	YDS	QBH	NO	YDS	LG	TD	PD	FF	FR	TD	YDS	TK	S	Α	FF	FR	S	Α
2020	Packers	13	10	78	47	31	5	15	1.0	5.0	1	0	0	0	0	0	1	0	0	0	2	2	0	0	0	0	0
2021	Packers	7	5	26	18	8	1	8	1.0	8.0	1	0	0	0	0	0	0	1	0	0	1	1	0	0	0	0	0
NFL T	OTALS	20	15	104	65	39	6	23	2.0	13.0	2	0	0	0	0	0	1	1	0	0	3	3	0	0	0	0	0

#### KRYS BARNES' NFL POSTSEASON DEFENSIVE STATISTICS

							TACKL	.ES			IN	ITERC	EPT		S						_	<b>S</b> 1	Г		MI	SC
YEAR	TEAM	GP	GS	ΤK	S	A TFI	YDS	SK	YDS	QBH	NO	YDS	LG	TD	PD	FF	FR	TD	YDS	ΤК	S	Α	FF	FR	S	Α
2020	Packers	2	2	13	8	5 (	0 0	0.0	0.0	0	0	0	0	0	1	0	0							0		
NFL T	DTALS	2	2	13	8	5 (	0 0	0.0	0.0	0	0	0	0	0	1	0	0	0	0	0	0	0	0	0	0	0

### SINGLE-GAME HIGHS: DEFENSIVE

Total Tackles	14 at Chicago Bears, Jan 03, 2021
	10 at Tampa Bay Buccaneers, Oct 18, 2020
Sacks	1.0 at Houston Texans, Oct 25, 2020
Forced Fumbles	1 vs. Carolina Panthers, Dec 19, 2020

Fumble Recoveries Tackles For Loss

**Special Teams Tackles** 

1 vs. Detroit Lions, Sep 20, 2021 2 at Minnesota Vikings, Sep 13, 2020 1 at Chicago Bears, Jan 03, 2021 ...2 more at 1. 1 at New Orleans Saints, Sep 27, 2020 1 at Minnesota Vikings, Sep 13, 2020

NFL debut/first start: at Minnesota, 9/13/20 First NFL sack: at Houston, 10/25/20 (D.Watson)

CAREER TRANSACTIONS 2020 - Signed by Green Bay Packers as undrafted free agent, April 30...Signed by Packers to practice squad, Sept. 6...Signed from practice squad to active roster, Sept. 12...Placed on reserve/COVID-19 list, Nov. 6...Activated from reserve/COVID-19 list, Dec. 2.

DATE	OPPONENT	P/S	ΤK	S	A SK	YDS	INT	PD	FF	FR	TD
09/12	at Saints	S	8	7	1 0.0	0.0	0	0	0	0	0
09/20	Lions	S	4	4	0.0 0	0.0	0	0	0	1	0
09/26	at 49ers	S	3	1	2 0.0	0.0	0	0	0	0	0
10/03	Steelers				ON I	NAC	TIVE	LIS	SΤ		
10/10	at Bengals	Р	6	3	3 1.0	8.0	0	0	0	0	0
10/17	at Bears	S	1	1	0.0 0	0.0	0	0	0	0	0
10/24	Washington	Р	0	0	0.0 0	0.0	0	0	0	0	0
10/28	at Cardinals	S	4	2	2 0.0	0.0	0	0	0	0	0
2021 T	OTALS	7-5	26	18	81.0	8.0	0	0	0	1	0



Ht: 6-0 | Wt: 204 | Born: January 3, 1997 | NFL Games Played/Started: 16/0 | Acquired: FA-20

#### AT A GLANCE

- » Appeared in eight regular-season games and both postseason contests as a rookie. Finished the regular season ranked No. 5 on the team with five special teams tackles and led the team with four special teams tackles in the playoffs.
- 33 Played in 52 games with 24 starts in four seasons (2016-19) at Baylor and registered 119 tackles (77 solo), four tackles for a loss, two sacks, two forced fumbles and eight passes defensed for his career
- 33 Started all 14 contests as a senior in 2019, finishing with a career-high 62 tackles (40 solo), a tackle for a loss, a forced fumble, an INT and six passes defensed.
- 33 Earned Class 4A all-state honorable mention at CB as a senior in 2014 at Woodlawn High School (Shreveport, La.). Earned first-team all-district recognition at CB and second-team honors at WR as a senior.

2021 SEASON: Has appeared in all eight games, logging 13 tackles (11 solo), an INT and a PD...Leads the team with six special teams tackles...At New Orleans (Sept. 12): Appeared on a career-high 14 defensive snaps and also 19 plays on special teams...Vs. Detroit (Sept. 20): Logged 16 snaps on special teams and recorded a tackle...At San Francisco (Sept. 26): Played on 13 defensive Detroit (Sept. 20): Logged 16 snaps on special teams and recorded a tackle...At San Hrancisco (Sept. 26): Played on 13 detensive snaps, recording one tackle (assist). Also logged two tackles on special teams...Vs. Pittsburgh (Oct. 3): Played on 16 defensive snaps and 16 on special teams...At Cincinnati (Oct. 10): Played on 19 defensive snaps, recording one tackle (assist). Also played on 22 special teams snaps, posting two tackles (both assists)...At Chicago (Oct. 17): Played on 17 defensive snaps and recorded a career-high four tackles (all solo)...Vs. Wastlington (Oct. 24): Played on 17 defensive snaps and recorded two tackles (both assisted). Also played on 12 special teams snaps and had a tackle...At Arizona (Oct. 28): Played on 13 snaps and recorded his first career INT when he picked off Cardinals OB Kyler Murray in the third quarter at Arizona's 14-yard line. The turnover led to a Packers TD five plays later to extend the lead to 17-7. Finished the game with two solo tackles, an INT, a PD and a tackle on special teams teams

#### HENRY BLACK'S NFL REGULAR-SEASON DEFENSIVE STATISTICS

						_	T	ACKL	ES			IN	TERC	EPT	TION	IS						_	ST			MI	SC
YEAR	TEAM	GP	GS	TK	S	A	TFL	YDS	SK	YDS	QBH	NO	YDS	LG	TD	PD	FF	FR	TD	YDS	TK	S	Α	FF	FR	S	Α
2020	Packers	8	0	3	3	0	0	0	0.0	0.0	0	0	0	0	0	0	1	0	0	0	5	3	2	0	0	0	0
2021	Packers	8	0	10	8	2	0	0	0.0	0.0	0	1	0	0	0	1	0	0	0	0	6	4	2	0	0	0	0
NFL T	DTALS	16	0	13	11	2	0	0	0.0	0.0	0	1	0	0	0	1	1	0	0	0	11	7	4	0	0	0	0

### HENRY BLACK'S NFL POSTSEASON DEFENSIVE STATISTICS

							1	ACKL	.ES			IN	TERC	EPT	101	S							ST			MI	SC
YEAR	TEAM	G	P GS	<b>ТК</b>		S A	TFL	YDS	SK	YDS	QBH	NO	YDS	LG	TD	PD	FF	FR	TD	YDS	TK	S	Α	FF	FR	S	Α
2020	Packers		2 (	0 0	0	0 0	0	0	0.0	0.0	0	0	0	0	0	0	0	0	0	0	4	2	2	0	0	0	0
NFL T	DTALS		2 (	) (		) (	0	0	0.0	0.0	0	0	0	0	0	0	0	0	0	0	4	2	2	0	0	0	0

NFL Debut: at Houston, 10/25/21

CAREER TRANSACTIONS 2020 - Signed by Green Bay Packers as undrafted free agent, April 30...Released by Packers Sept. 5...Signed by Packers to practice squad, Sept. 6...Elevated from practice squad to active roster for gameday, Oct. 24...Elevated from practice squad to active roster for gameday, Oct. 31...Elevated from practice squad to active roster for gameday as a COVID-19 replacement, Nov. 5...Elevated from gameday, Oct. 31...Elevated from practice squad to active roster for gameday as a COVID-19 replacement, Nov. 5...Elevated from gameday, Oct. 31...Elevated from practice squad to active roster for gameday as a COVID-19 replacement, Nov. 5...Elevated from gameday, Oct. 31...Elevated from practice squad to active roster for gameday as a COVID-19 replacement, Nov. 5...Elevated from gameday, Oct. 31...Elevated from practice squad to active roster for gameday as a COVID-19 replacement, Nov. 5...Elevated from gameday, Oct. 31...Elevated from practice squad to active roster for gameday as a COVID-19 replacement, Nov. 5...Elevated from gameday, Oct. 31...Elevated from practice squad to active roster for gameday as a COVID-19 replacement, Nov. 5...Elevated from gameday, Oct. 31...Elevated from practice squad to active roster for gameday as a COVID-19 replacement, Nov. 5...Elevated from gameday, Oct. 31...Elevated from practice squad to active roster for gameday as a COVID-19 replacement, Nov. 5...Elevated from gameday, Oct. 31...Elevated from practice squad to active roster for gameday as a COVID-19 replacement, Nov. 5...Elevated from for the form of the square for gameday for ga practice squad to active roster for gameday as a COVID-19 replacement, Nov. 5...Elevated from practice squad to active roster for gameday as a COVID-19 replacement, Nov. 14...Signed from practice squad to active roster, Dec.

2021	GXG	REGULA	R SEASON	1 (P#	ACKERS)	

DATE	OPPONENT	P/S	TK S	A	SK	YDS	INT	PD	FF	FR	TD
09/12	at Saints	Р	00	0	0.0	0.0	0	0	0	0	0
09/20	Lions	Р	00	0	0.0	0.0	0	0	0	0	0
09/26	at 49ers	Р	10	1	0.0	0.0	0	0	0	0	0
10/03	Steelers	Р	00	0	0.0	0.0	0	0	0	0	0
10/10	at Bengals	Р	10	1	0.0	0.0	0	0	0	0	0
10/17	at Bears	Р	44	0	0.0	0.0	0	0	0	0	0
10/24	Washington	Р	22	0	0.0	0.0	0	0	0	0	0
10/28	at Cardinals	Р	22	0	0.0	0.0	1	1	0	0	0
2021 T	OTALS	8-0	108	2	0.0	0.0	1	1	0	0	0



Ht: 6-0 | Wt: 217 | Born: September 13, 1996 | NFL Games Played/Started: 48/0 | Acquired: T-21 (via LAR)

#### AT A GLANCE

- 33 Has played in 48 career games with the Buffalo Bills (40 games) and the Green Bay Packers.
- 33 For his career, has a 45.1 avg. on 190 punts with 83 punts inside the 20 yard-line.
- In 2020, led the NFL in gross yards per punt (50.8), which was tied for fourth-best mark in league history. Posted a career-long 82-yard punt in Week 6 of 2021, the longest punt recorded in the NFL since Andy Lee also hit an 82-33
- » yarder in 2008 and also broke his previous longest punt of 72 yards set in 2020 when he was a member of the Buffalo Bills.

2021 SEASON: Has played in all eight games and has punted 24 times for 1,146 yards (47.8 gross average., 43.3 net average.) with nine punts downed inside the 20...Ranks No. 7 in the NFL in net punting average. And in gross average...At New Orleans (Sept. 12): In his Packers debut, punted four times for 176 yards (44.0 gross avg., 40.8 net avg.), including a long of 59 and one punt inside the 20...Vs. Detroit (Sept. 20): Punted three times for 1140 yards (46.7 avg.) with a long of 56 and two inside the 20...At San Francisco (Sept. 26): Punted three times for 134 yards (54.7 gross avg., 47.0 net avg.), including a long of 57 and one punt inside the 20...Vs. Detroit (Sept. 20): Punted three times for 134 yards (54.7 gross avg., 41.3 net avg.), including a season-long punt of 63 yards...Vs. Pittsburgh (Oct. 3): Punted three times for 138 yards (46.0 gross avg., 41.3 net avg.), including a long of 57 and one punt downed inside the 20...At Cincinnati (Oct. 10): Punted twice for 67 yards (33.5 gross avg., 32.5 net avg.) with one pinned inside the 20... At Cincinnati (Oct. 10): Punted twice for 67 yards (33.5 gross avg., 32.5 net avg.) with one pinned inside the 20... At Cincinnati (Oct. 20): Punted three times for 168 yards (56.0 net avg., 45.7 gross avg.), his best net average of the season... Vs. Washington (Oct. 24): Punted three times for 154 yards (51.3 gross avg.), with one downed inside the 20 at the Washington 3-yard line...At Arizona (Oct. 28): Punted three times for 154 yards (51.3 gross avg.), with one downed inside the 20. at the was hington 3-yard line...At Arizona (Oct. 28): Punted three times for 154-yards (51.3 gross avg., 47. net avg.) with wo downed inside the 20. He became the first Packers punter to have a net average of 45-plus in three straight games since the first season of tracking net punting in 1976.

REGUL	AR-SEASO	N CO	OMPARI	SON: PUNTING	- KANSAS	CITY CHIEFS			
DATE	OPP	W/L	GP/GS	NO.	YDS.	AVG.	TB	120	LG
10/19/20	BUF vs. KC	L	Р	4	213	53.3	0	4	59
TOTALS		0/1	1/0	4	213	53.3	0	4	59

#### **POSTSEASON COMPARISON: PUNTING - KANSAS CITY CHIEFS**

DATE	OPP	W/L	GP/GS	NO.	YDS.	AVG.	TB	120	LG
1/24/21	BUF @ KC	L	Р	3	148	49.3	0	2	56
TOTALS		0/1	1/0	3	148	49.3	0	2	56

COR	EY BOJO	RQUE	Z'S NF	L REGUI	AR-SEA	SON P	UNTING	STATIS	TICS				
DATE	TEAM	GP	NO.	YDS.	AVG.	OPP. Ret.	YDS.	NET Yds.	AVG.	тв	IN20	LG	BK
2018	Bills	8	46	2,028	44.1	20	137	1,811	38.5	4	22	60	1
2019	Bills	16	79	3,313	41.9	18	157	3,016	37.7	7	34	67	1
2020	Bills	16	41	2,082	50.8	16	138	1,804	44.0	7	18	72	0
2021	Packers	8	24	1,146	47.8	11	87	1,039	43.3	1	9	82	0
NFL T	DTALS	48	190	8,569	45.1	65	519	7,670	39.9	19	83	82	2

COREY BOJORQUEZ'S NFL POSTSEASON PUNTING STATISTICS

							_						
						OPP.		NET					
DATE	TEAM	GP	NO.	YDS.	AVG.	RET.	YDS.	YDS.	AVG.	TB	IN20	LG	BK
2019	Bills	1	4	179	44.8	1	11	148	37.0	1	1	56	0
2020	Bills	3	11	483	43.9	2	14	449	40.8	1	5	58	0
NFL TO	OTALS	4	15	662	44.1	3	25	597	39.8	2	6	58	0

#### SINGLE-GAME HIGHS: PUNTER

Punts	8 at Green Bay Packers, Sep 30, 2018	Longest Punts	82 at Chicago Bears, Oct 17, 2021
	8 at Baltimore Ravens, Sep 09, 2018		72 vs. Los Angeles Rams, Sep 27, 2020
Gross Punting Yards	397 at Baltimore Ravens, Sep 09, 2018	Inside the 20	5 at Minnesota Vikings, Sep 23, 2018
	348 at Green Bay Packers, Sep 30, 2018		4 vs. Kansas City Chiefs, Oct 19, 2020
Gross Punting Avg	68.0 at San Francisco 49ers, Dec 07, 2020		3 more at 4.
	64.0 at Tennessee Titans, Oct 13, 2020	Pass Attempts	1 vs. Tennessee Titans, Oct 07, 2018
Net Punting Yards	343 at Baltimore Ravens, Sep 09, 2018	Rush Attempts	1 at Baltimore Ravens, Sep 09, 2018
	328 at Green Bay Packers, Sep 30, 2018	Special Teams Tackles	1 at Tennessee Titans, Oct 13, 2020
Net Punting Avg	63.0 at Denver Broncos, Dec 19, 2020		
	58.0 vs. Los Angeles Rams, Sep 27, 2020		

# SINGLE-GAME HIGHS - POSTSEASON: PUNTER

Punts	4 vs. Baltimore Ravens, Jan 16, 2021	Net Punting Avg	49.3 at Kansas City Chiefs, Jan 24, 2021
	4 vs. Indianapolis Colts, Jan 09, 2021		43.5 vs. Indianapolis Colts, Jan 09, 2021
	1 more at 4.	Longest Punts	58 vs. Indianapolis Colts, Jan 09, 2021
Gross Punting Yards	188 vs. Indianapolis Colts, Jan 09, 2021		56 at Kansas City Chiefs, Jan 24, 2021
	179 at Houston Texans, Jan 04, 2020		1 more at 56.
Gross Punting Avg	49.3 at Kansas City Chiefs, Jan 24, 2021	Inside the 20	2 at Kansas City Chiefs, Jan 24, 2021
	47.0 vs. Indianapolis Colts, Jan 09, 2021		2 vs. Baltimore Ravens, Jan 16, 2021
Net Punting Yards	174 vs. Indianapolis Colts, Jan 09, 2021	Pass Attempts	1 at Houston Texans, Jan 04, 2020
	148 at Kansas City Chiefs, Jan 24, 2021		
	1 more at 148.		

						OPP.		NET					
DATE	OPPONENT		NO.	YDS.	AVG.	RET.	YDS.	YDS.	AVG	TB	IN20	LG	BK
09/12	at Saints	Р	4	176	44.0	1	13	163	40.8	0	1	59	0
09/20	Lions	Р	3	140	46.7	1	10	130	43.3	0	2	56	0
09/26	at 49ers	Р	3	164	54.7	2	23	141	47.0	0	1	63	0
10/03	Steelers	Р	3	138	46.0	1	14	124	41.3	0	1	57	0
10/10	at Bengals	Р	2	67	33.5	1	2	65	32.5	0	1	36	0
10/17	at Bears	Р	3	168	56.0	2	11	137	45.7	1	0	82	0
10/24	Washington	Р	3	139	46.3	0	0	139	46.3	0	1	53	0
10/28	at Cardinals	Р	3	154	51.3	3	14	140	46.7	0	2	58	0
2021 T	OTALS	8	24	1,146	47.8	11	87	1,039	43.3	1	9	82	0



Ht: 6-3 | Wt: 233 | Born: March 21, 1995 | NFL Games Played/Started: 50/6 | Acquired: D3-18

# AT A GLANCE

- 33 Has played in 50 games with six starts in his three-plus (2018-21) while also appearing in four playoff contests.
- Has posted 28 tackles on special teams in his first three seasons, the most on the team from 2018-21. In 2020, finished No. 2 on the team and set a career high (2018) with 10 special teams tackles during the regular season. 33
- » Ranked No. 2 on the team in the postseason with three tackles on special teams.
- Tied for No. 4 on the team in special teams tackles for the 2019 regular season (five), led the team in the 2019 postseason 33
- (three) and ranked No. 2 on the team with eight tacked roles on special teams as a cookie in 2018. For the team in the 2019 posteducin the provided team and the 2019 posteducin team and te safety in 2014.
- Was a candidate for the Senior CLASS Award in 2017, a finalist for the Wooden Citizenship Cup in 2017 and a member of the Allstate-AFCA Good Works Team in 2016, which honored 12 Division I-A football players from across the country for their commitment to community service. Also served as president of the Vanderbilt Student-Athlete Advisory Committee in 2016-17.

2021 SEASON: Has played in all eight games with two starts, recording 15 tackles (nine solo), a half-sack and five tackles on special teams (No. 2 on team)...At New Orleans (Sept. 12): Appeared on seven defensive snaps and played 21 special teams snaps and logged one tackle... Vs. Detroit (Sept. 20): Played on 18 special teams snaps, logging a tackle...At San Francisco (Sept. 26): Was credited with a spit sack of OB Jimmy Garopolo with teammate Rashan Gary for a loss of 4 yards in the fourth quarter to force a third-and-long, marking his first career sack...Vs. Pittsburgh (Oct. 3): Played on 36 defensive snaps and logged a career-high six tackles (three solo), including a tackle for loss...At Cincinnati (Oct. 10): Started and played on 18 defensive snaps, recording two tackles (solo solo) in nine snaps of work...At Arizona (Oct. 28): Played on seven snaps and logged to tackle...ox Washington (Oct. 24): Started hand played two tackles (one solo) in nine snaps of work...At Arizona (Oct. 28): Played on seven snaps and logged to tackle...ox snaps and logged to tackle...ox snaps and logged to tackle...ox snaps and logged two tackles (one solo) in nine snaps of work...At Arizona (Oct. 28): Played on seven snaps and logged to tackle...ox snaps and logged tackle...ox snaps and logged to tackle...ox snaps and logged tackle a solo tackle. Also recorded two tackles on special teams, matching his career high.

# **OREN BURKS' NFL REGULAR-SEASON DEFENSIVE STATISTICS**

							T/	CKLE	S			IN	TERC	EPT	101	IS							ST			MI	SC
YEAR	TEAM	GP	GS	ТК	S	А	TFL	YDS	SK	YDS	QBH	NO	YDS	LG	TD	PD	FF	FR	TD	YDS	ТΚ	S	Α	FF	FR	S	Α
2018	Packers	14	4	16	12	4	0	0	0.0	0.0	0	0	0	0	0	0	0	0	0	0	8	6	2	0	0	0	0
2019	Packers	12	0	6	3	3	0	0	0.0	0.0	0	0	0	0	0	0	0	0	0	0	5	4	1	0	0	0	0
2020	Packers	16	0	11	8	3	1	1	0.0	0.0	0	0	0	0	0	0	1	0	0	0	10	6	4	1	0	0	0
2021	Packers	8	2	15	9	6	1	0	0.5	2.0	2	0	0	0	0	0	0	0	0	0	5	4	1	0	1	0	0
NFL T	DTALS	50	6	48	32	16	2	1	0.5	2.0	2	0	0	0	0	0	1	0	0	0	28	20	8	1	1	0	0

# OREN BURKS' NFL POSTSEASON DEFENSIVE STATISTICS

						1	ACKL	.ES			IN	TERC	EPT		S							ST			MI	SC
YEAR	TEAM	GP	GS	TK	S A	TFL	YDS	SK	YDS	QBH	NO	YDS	LG	TD	PD	FF	FR	TD	YDS	TK	S	A	FF	FR	S	Α
2019	Packers	2	0	3	03	0	0	0.0	0.0	0	0	0	0	0	0	0	0	0	0	3	2	1	0	0	0	0
2020	Packers	2	0	0	0 0	0	0	0.0	0.0	0	0	0	0	0	0	0	0	0	0	3	2	1	0	0	0	0
NFL T	OTALS	4	0	3	0 3	0	0	0.0	0.0	0	0	0	0	0	0	0	0	0	0	6	4	2	0	0	0	0

# SINGLE-GAME HIGHS: DEFENSIVE

Total Tackles	6 vs. Pittsburgh Steelers, Oct 03, 2021
	5 at San Francisco 49ers, Nov 05, 2020
Sacks	0.5 at San Francisco 49ers, Sep 26, 2021
Forced Fumbles	1 at Houston Texans, Oct 25, 2020
Tackles For Loss	1 vs. Pittsburgh Steelers, Oct 03, 2021
	1 at San Francisco 49ers, Nov 05, 2020

NFL debut: at Washington, 9/23/18 First NFL start: at Detroit, 10/7/18

CAREER TRANSACTIONS 2018 - Selected by Green Bay Packers in the third round (88th overall) of '18 NFL Draft, April 27...Signed first contract, May 17.

**Special Teams Tackles** 

5 more at 2

Special Teams Forced Fumbles

2 at Arizona Cardinals, Oct 28, 2021 2 vs. Detroit Lions, Sep 20, 2021

1 at New Orleans Saints, Sep 27, 2020

Special Teams Fumble Recoveries 1 at Arizona Cardinals, Oct 28, 2021

2021	GXG REGU	LAR SEA	SON	(PA	ск	ERS	5)			
DATE	OPPONENT	P/S	TK S A	SK	YDS	INT I	PD	FF	FR	TD
09/12	at Saints	Р		0.0 (	0.0	0	0	0	0	0
09/20	Lions	Р	000	0.0 (	0.0	0	0	0	0	0
09/26	at 49ers	Р	211	0.5	2.0	0	0	0	0	0
10/03	Steelers	Р	633	3 0.0	0.0	0	0	0	0	0
10/10	at Bengals	S	211	0.0	0.0	0	0	0	0	0
10/17	at Bears	Р	110	0.0 (	0.0	0	0	0	0	0
10/24	Washington	S	211	0.0	0.0	0	0	0	0	0
10/28	at Cardinals	Р	110	0.0 (	0.0	0	0	0	0	0
2021 T	OTALS	8-2	1596	6 O.5	2.0	0	0	0	0	0



Ht: 6-3 | Wt: 232 | Born: July 1, 1993 | NFL Games Played/Started: 83/78 | Acquired: FA-21

#### AT A GLANCE

- First name pronounced "duh-VONN-dray
- Started all 16 games and totaled 99 tackles, a career-high seven tackles for loss, a career-high-tying 2.0 sacks, six passes 33 defensed and one forced fumble for the Cardinals in his lone season with the team in 2020.
- Spent his first four seasons with Atlanta, playing in 59 games (54 starts) and had 363 tackles (234 solo), 5.5 sacks, five forced fumbles, three INTs, one fumble recovery and 18 tackles for loss. He also started five postseason games with the Falcons, including helping Atlanta win the NFC Championship and reach Super BowL II following the 2016 season. In 2019, led the Falcons with a career-high 129 tackles (75 solo) and three forced fumbles to go along with two sacks, two INTs and one fumble recovery while playing all 16 games (15 starts). Signed by Green Bay on June 9, 2021.

- Originally selected by Atlanta in the fourth round (115th overall) of the 2016 NFL Draft out of the University of Minnesota.

2021 SEASON: Has started all eight games at ILB and leads the defense with 75 tackles (49 solo)...Has two INTs, a sack, three TFLs, three PDs, two FF and one FR...Ranks No. 5 in the NFL among all defenders in tackles...Is currently one of two defenders with at least two interceptions, two forced fumbles and a fumble recovery this season (Colts LB Darius Leonard)...At New Orleans (Sept. least two interceptions, two forced fumbles and a fumble recovery this season (Colts LB Darius Leonard)...**At New Orleans (Sept.** 12): Started in his Packers debut, appearing in 56 of 60 snaps and posted six total tackles (five solo)...**Vs. Detroit (Sept. 20)**: Led the Packers defense with a season-high 13 tackles (11 solo), tied for the second most in his career (17 tackles, 9/29/19), and intercepted Lions OB Jared Goff late in the fourth quarter. It was his fourth career INT, and his first since 2019. Joins Blake Martinez (2017) as the only Packers defenders to record 12-plus tackles and an INT in a game in the last 10 seasons...**At San Francisco (Sept. 26)**: Logged a team-high 11 tackles (five solo) and had a fumble recovery late in the fourth quarter when Garoppolo fumbled, which led to a Packers FGE...**Vs. Pittsburgh (Oct. 3)**: Led the defense with nine tackles (five solo), and added one OB hit and a PD...**At Cincinnati** (Oct. 10): Logged eight tackles (five solo), at ackle for a loss and intercepted Joe Burrow on the first Jay of overtime, his second interception of the season and the fifth of his career... He also was the first Green Bay LB with multiple INTs in the first five games of the season since Nick Barnett (two) in 2007...His three takeaways in the first five games were tied for second most by a Packers LB only behind John Anderson (four, 1978)...**At Chicago (Oct. 17)**: Registered six tackles (four solo), Jaying on all 61 defensive snaps...**Vs. Washington (Oct. 24)**: Led the defense with 13 tackles (10 solo), which was tied for the second most of his career. Also forced two fumbles, matching his career high (9/29/2019), and became the first Packers defender to force two fumbles in a game since LB Clay Matthews did at Cincinnati on 9/22/2013...**At Arizona (Oct. 28)**: Logged his first sack as Packer, bringing down Cardinals' OB Kyler Murray for a loss of 4 yards in the second quarter. Finished the game with seven tackles (four solo), htwo fives which matched his career best, and had a sack.

# **REGULAR-SEASON COMPARISON: DEFENSIVE - KANSAS CITY CHIEFS**

				1	<b>FACKLES</b>								I	MISC	
DATE	OPP	W/L	GP/GS	TOT	SOLO	ASST	SACK	YDS.	INT	TFL	PD	QBH	TD	FF	FR
12/4/16	ATL vs. KC	L	S	5	3	2	0.0	0.0	0	1	0	0	0	0	0
TOTALS		0/1	1/1	5	3	2	0.0	0.0	0	1	0	0	0	0	0

# DE'VONDRE CAMPBELL'S NFL REGULAR-SEASON DEFENSIVE STATISTICS

							TAC	KLES	;			IN	TERC	EPT	101	IS						5	т		M	IISC
YEAR	TEAM	GP	GS	TK	S	Α	TFL	YDS	SK	YDS	QBH	NO	YDS	LG	TD	PD	FF	FR	TD	YDS	TK	S /	۱FI	F	R	S A
2016	Falcons	11	10	48	35	13	5	19	0.0	0.0	0	1	7	7	0	7	1	0	0	0	0	00	) (	0	0 (	0 0
2017	Falcons	16	16	92	61	31	3	17	2.0	15.0	6	0	0	0	0	4	1	0	0	0	0	00	) (	0	0 0	0 0
2018	Falcons	16	13	94	63	31	4	11	1.5	13.5	3	0	0	0	0	0	0	0	0	0	0	00	) (	0	0	0 0
2019	Falcons	16	15	129	75	54	6	38	2.0	18.0	2	2	-5	0	0	5	3	1	0	0	0	00	) (	0	0	0 0
2020	Cardinals	16	16	99	69	30	7	23	2.0	15.0	2	0	0	0	0	3	1	0	0	0	0	00	) (	0	0	0 0
2021	Packers	8	8	75	49	26	3	5	1.0	4.0	2	2	15	13	0	3	2	1	0	3	1	10	) (	0	0	0 0
NFL T	DTALS	83	78	537	352	185	28	113	8.5	65.5	15	5	17	13	0	22	8	2	0	3	1	10		D	0 1	0 0

# **DE'VONDRE CAMPBELL'S NFL POSTSEASON DEFENSIVE STATISTICS**

						_	T	ACKL	ES			IN	TERC	EPT		IS						_	<b>S</b> 1	ſ		MI	SC
YEAR	TEAM	GP	GS	TK	S	A	TFL	YDS	SK	YDS	QBH	NO	YDS	LG	TD	PD	FF	FR	TD	YDS	TK	S	A	FF	FR	S	Α
2016	Falcons	3	3	11	8	3	0	0	0.0	0.0	1	0	0	0	0	0	0	0	0	0	0	0	0	0	0	0	0
2017	Falcons	2	2	8	8	0	2	14	1.0	7.0	2	0	0	0	0	0	0	0	0	0	0	0	0	0	0	0	0
NFL T	DTALS	5	5	19	16	3	2	14	1.0	7.0	3	0	0	0	0	0	0	0	0	0	0	0	0	0	0	0	0

# SINGLE-GAME HIGHS: DEFENSIVE

Total Tackles	17 vs. Tennessee Titans, Sep 29, 2019	Tackles For Loss	2 at Arizona Cardinals, Oct 28, 2021
Sacks	14 vs. Washington Football Team, Oct 24, 2021 1.0 at Arizona Cardinals, Oct 28, 2021		2 at New England Patriots, Nov 29, 2020 3 more at 2.
	1.0 at New England Patriots, Nov 29, 2020 6 more at 1.0.	Interceptions	1 at Cincinnati Bengals, Oct 10, 2021 1 vs. Detroit Lions, Sep 20, 2021
Passes Defensed	3 vs. Arizona Cardinals, Nov 27, 2016		
	2 vs. Washington Football Team, Sep 20, 2020 2 more at 2.	Interception Return Yards	7 vs. Arizona Cardinals, Nov 27, 2016 2 vs. Detroit Lions, Sep 20, 2021
Forced Fumbles	2 vs. Washington Football Team, Oct 24, 2021	Special Teams Tackles	1 at San Francisco 49ers, Sep 26, 2021
Fumble Recoveries	2 vs. Tennessee Titans, Sep 29, 2019 1 at San Francisco 49ers, Sep 26, 2021		
	1 at San Francisco 49ers, Dec 15, 2019		

NFL debut: vs. Tampa Bay, 9/11/16 First NFL start: vs. Tampa Bay, 9/11/16 First NFL sack: vs. Green Bay, 9/17/17 (A. Rodgers)

10/24 Washington

10/28 at Cardinals

**2021 TOTALS** 

CAREER TRANSACTIONS 2016 - Selected by Atlanta Falcons in the fourth round (115th overall) of '16 NFL Draft, April 30...Signed first contract, May 5. 2020 - Signed as an unrestricted free agent by Arizona Cardinals, April 3. 2021 - Signed by Green Bay Packers, June 9.

#### 2021 GXG REGULAR SEASON (PACKERS) DATE OPPONENT P/S TK S A SKYDS INT PD FF FR TD 09/12 at Saints S 6 5 1 0.0 0.0 0 0 0 0 0 0 0 0 0 09/20 Lions S 131 0 3.0.0 0.0 1 1 1 0 0 0 0 0 0 1 1 0 0 09/26 at 49ers S 11 5 6 400 0.0 0 0 0 1 0 0 0 0 1 0 9 5 4 0.0 0.0 9 5 4 0.0 0.0 0 1 1 1 0 0 0 10/03 Steelers S S 0 0 10/10 at Bengals 0 6 4 2 0.0 0.0 10/17 at Bears Ś 0 0 0 0 0 14 11 3 0.0 0.0 0 0 2 0 7 4 3 1.0 4.0 0 0 0 0 0 75 49 26 1.0 4.0 2 3 2 1 0

ŝ

š

8-8



Ht: 6-3 | Wt: 314 | Born: October 4, 1995 | NFL Games Played/Started: 81/67 | Acquired: D1-16

### AT A GLANCE

- Started all 13 games he played in last season and led the defensive line with 41 tackles (28 solo). In two postseason contests, posted 11 tackles (six solo), a team-best 2½ sacks (eighth most by a GB player in the postseason since 1982), a team-high two tackles for a loss and tied for the team lead with three QB hits.
- Earned his first trip to the Pro Bowl (injury replacement for Rams DT Aaron Donald) after a 2019 season where he started all 16 games, ranked No. 2 on the team with a career-high 89 tackles (52 solo) and tied his career high with six sacks. Named a Pro Bowl alternate in 2018 after recording a career-high six sacks (No. 2 on the team) and finishing No. 3 on the
- team with 73 tackles (36 solo) despite missing three games. In 2017, started I15 games he appeared in, leading the Green Bay defensive line in tackles (78) and ranking No. 2 in both sacks (4½) and solo tackles (39).
- Played in all 16 games with two starts as a rookie (2016) and became the youngest player to appear in a season opener for the Packers since Arnie Herber (20 years old) in 1930. Earned third-team All-America honors from *The Associated Press* and first-team All-Pacific-12 recognition from the coaches »
- and media as a junior in 2015.

2021 SEASON: Has started all eight contests and is tied for No. 4 on the team with 28 tackles (14 solo)...Has also recorded three sacks (tied for No. 2 on the team), five tackles for a loss (No. 1 on the team), six OB hits (tied for No. 2 on the team) and a fumble recovery...According to Stats Pass, leads the Packers with 22.5 OB hurries (No. 5 among NFL players listed as a DT on Stats Pass)...At New Orleans (Sept. 12): Led the defensive line with 41 snaps played and five total tackles (three solo)... Vs. Detroit (Sept. 20): Finished No. 3 on the team with five tackles (two solo) and a OB hit...At San Francisco (Sept. 26): Players listed as a DT on Stats Pass)...At New Orleans (Sept. 12): Led the defensive line with 41 snaps played and five total tackles (three solo)... Vs. Detroit (Sept. 20): Finished No. 3 on the team with five tackles (two solo) and a OB hit...At San Francisco (Sept. 26): Played on 62 defensive snaps, No. 1 among defensive lineman and No. 6 on the team. Recorded two tackles (one solo), a sack and a OB hit. With just over five minutes left in the game and the 49ers with the ball at the GB 44-yard line, sacked QB Jimmy Garoppolo for a loss of 10 yards. Garoppolo attempted to throw the ball but threw it backwards and it was recovered by LB De Vondre Campbell and returned to the SF 38-yard line. K Mason Crosby hit a 38-yard field goal on the ensuing drive to give the Packers six-point lead with under three minutes to play...Vs. Pitsburgh (Oct. 3): Finished with four tackles (one solo), a tackle for a loss, a OB hit and recovered a fumble forced by DL Kingsley Keke on OB Ben Roethlisberger that gave GB the ball at the PIT 23-yard line. The ensuing drive resulted in a TD to give the Packers a 14-7 lead in the second quarter...At Cincinnati (Oct. 10): Finished with a season-high six tackles (three solo) and a tam-leading two tackles for a loss. On the Bengals first drive of the game, stopped OB Joe Burrow for no gain on third-and-1 to force a punt. Teamed up with LB Rashan Gary early in the second Chicago (Oct. 17): Posted three tackles (all solo), two sacks, two tackles for a loss and two QB hits. The two sacks on QB Justin Fields totaled a loss of 23 yards and came in the span of three plays in the fourth quarter, becoming the first Packers defensive lineman with two fourth-quarter sacks since Aaron Kampman vs. Washington on Oct. 14, 2007. It was the third two-sack game of his career and first since Dec. 15, 2019, vs. the Bears...**Vs. Washington (Oct. 24)**: Posted a QB hit...**At Arizona (Oct. 28)**: Led the line by playing 53 of 59 defensive snaps and tallied two tackles (both assists).

### **REGULAR-SEASON COMPARISON: DEFENSIVE - KANSAS CITY CHIEFS**

			1	TACKLES								1	MISC	
DATE OPP	W/L	GP/GS	тот	SOLO	ASST	SACK	YDS.	INT	TFL	PD	QBH	TD	FF	FR
10/27/19 GB@KC	; W	S	2	2	0	0.0	0.0	0	0	0	0	0	0	0
TOTALS	1/0	1/1	2	2	0	0.0	0.0	0	0	0	0	0	0	0

KEN	NY CLARI	K'S NFL R	EGI	ULA	R-SE	ASC	)N D	EFEI	NSIV	E STA	TIST	ICS	i i							
							TA	CKLES	5			I	NTERO	EPT	ONS	;				
YEAR	TEAM	GP	GS	TK	S	Α	TFL	YDS	SK	YDS	QBH	NO	YDS	LG	TD	PD	FF	FR	TD	YDS
2016	Packers	16	2	21	13	8	1	1	0.0	0.0	2	0	0	0	0	2	0	2	0	2
2017	Packers	15	15	55	32	23	6	24	4.5	26.5	6	0	0	0	0	1	2	0	0	0
2018	Packers	13	13	55	36	19	8	47	6.0	43.0	9	0	0	0	0	3	1	2	0	0
2019	Packers	16	16	62	31	31	9	34	6.0	36.5	28	0	0	0	0	1	1	0	0	0
2020	Packers	13	13	42	28	14	3	14	2.0	12.0	6	0	0	0	0	0	0	0	0	0
2021	Packers	8	8	28	14	14	5	26	3.0	38.0	6	0	0	0	0	0	0	1	0	0
NFL T	DTALS	81	67	263	154	109	32	146	21.5	156.0	57	0	0	0	0	7	4	5	0	2

KENI	KENNY CLARK'S NFL POSTSEASON DEFENSIVE STATISTICS																			
TACKLES INTERCEPTIONS																				
YEAR	TEAM	GP	GS	TK	S	Α	TFL	YDS	SK	YDS	QBH	NO	YDS	LG	TD	PD	FF	FR	TD	YDS
2016	Packers	3	0	6	5	1	1	2	0.0	0.0	0	0	0	0	0	0	0	0	0	0
2019	Packers	2	2	6	5	1	1	2	1.0	2.0	3	0	0	0	0	0	0	0	0	0
2020	Packers	2	2	11	6	5	2	11	2.5	15.5	3	0	0	0	0	0	0	0	0	0
NFL TO	DTALS	7	4	23	16	7	4	15	3.5	17.5	6	0	0	0	0	0	0	0	0	0

# SINGLE-GAME HIGHS: DEFENSIVE

Total Tackles	10 at Washington Football Team, Sep 23, 2018
	10 at Minnesota Vikings, Oct 15, 2017
Sacks	2.0 at Chicago Bears, Oct 17, 2021
	2.0 vs. Chicago Bears, Dec 15, 2019
	2 more at 2.0.
Passes Defensed	1 vs. Arizona Cardinals, Dec 02, 2018
	1 at Washington, Sep 23, 2018
	4 more at 1.

Forced Fumbles	1 vs. Minnesota Vikings, Sep 15, 2019 1 vs. Buffalo Bills, Sep 30, 2018
Fumble Recoveries	2 more at 1. 1 vs. Pittsburgh Steelers, Oct 03, 2021 1 vs. Buffalo Bills, Sep 30, 2018
Tackles For Loss	3 more at 1. 4 at Los Angeles Rams, Oct 28, 2018 3 vs. Chicago Bears, Dec 15, 2019

NFL debut: at Jacksonville, 9/11/16 First NFL start: vs. Detroit, 9/25/16 First NFL sack: vs. Tampa Bay, 12/3/17 (J.Winston)

<u>CAREER TRANSACTIONS</u> 2016 - Selected by Green Bay Packers in the first round (27th overall) of '16 NFL Draft, April 28...Signed first contract, June 17. 2018 - Placed on injured reserve (elbow), Dec. 25. 2020 - Signed contract extension, Aug. 15.

2021	GAG REGUL	AK SEAS	UN	(P	ACK	EKS	)					
DATE	OPPONENT	P/S	ΤK	S	A SK	YDS	INT	PD	FF	FR	TD	
09/12	at Saints	S	5	3	2 0.0	0.0	0	0	0	0	0	
09/20	Lions	S	5	2	3 0.0	0.0	0	0	0	0	0	
09/26	at 49ers	S	3	2	1 1.0	15.0	0	0	0	0	0	
10/03	Steelers	S	4	1	3 0.0	0.0	0	0	0	1	0	
10/10	at Bengals	S	6	3	3 0.0	0.0	0	0	0	0	0	
10/17	at Bears	S	3	3	0 2.0	23.0	0	0	0	0	0	
10/24	Washington	S	0	0	0 0.0	0.0	0	0	0	0	0	
10/28	at Cardinals	S	2	0	2 0.0	0.0	0	0	0	0	0	
2021 T	OTALS	8-8	28	14	143.0	38.0	0	0	0	1	0	



Ht: 5-10 | Wt: 192 | Born: August 22, 1990 | NFL Games Played/Started: 138/82 | Acquired: T-21 (via HOU)

# AT A GLANCE

- Was acquired by the Packers in July 2021 in a trade with Houston after playing one season for the Texans (2020) and one with the Dallas Cowboys. Played for Green Bay for the first eight seasons of his NFL career (2011-18). Ranks No. 7 in franchise history in receiptions (487), No. 11 in receiving yards (5,718) and tied for No. 10 in touchdown
- 33 catches (45)
- Is one of just six players in team history to register 60-plus receptions in four consecutive seasons (2014-17).
   Posted career highs in catches (91), receiving yards (1,287) and receiving TDs (12) in 2014 on the way to earning his first career Pro Bowl selection (injury replacement for WR Dez Bryant).
- Set a franchise single-season record with a league-high 2,342 combined net yards in 2012, topping the previous team mark of 2,250 yards by RB Ahman Green in 2003. Posted 954 receiving yards and 964 kickoff return yards in 2012 and remains the only player in NFL history to register 900-
- plus yards in each category in the same season.

2021 SEASON: Has appeared in all eight games with one start and has posted 17 receptions for 194 yards (11.4 avg.) and four TDs along (tied for tarm lead) with one carry for 1 yard...Is tied for No. 3 in the NFL with two games with multiple receiving TDs, his first time doing so since 2014 (three games)...Has posted eight receptions for 112 yards (14.0 avg.) and two TDs on third down, with seven of those catches picking up first downs (87.5 pct.)...Of his 17 receptions on the season, 13 have picked up first downs (76.5 pct.)...Of his 17 receptions on the season, 13 have picked up first downs (76.5 pct.)...Of provide a provide the three comparisons on the season, 14 new Orleans (Sept. 12). Appeared on 15 offensive snaps and posted a 32-yard reception, hauling in a pass from QB Jordan Love to the New Orleans 30 with just over three minutes remaining in the game...Ws. Detroit (Sept. 20): Played 12 snaps on offense, posting three receptions for 26 yards (8.7 avg.), including a 14-yard grab over the middle to convert a third-and-14 to the Green Bay 35 in the third quarter...At San Francisco (Sept. 26): Appeared on 21 snaps on offense...Vs. Pittsburgh (Oct. 3): Played 33 snaps and caught five passes for 69 yards (13.4 avg.) and two TDs, his first multi-TD game since he posted three TD catches with Green Bay vs. Kansas City on Sept. 28, 2015. His first four catches of the day came on third down, picking up first downs on all four and racking up 68 receiving yards (17 avg.). On a third-and-10 with just under 11 minutes remaining in the first half, found an opening to haul in the pass from OB Aaron Rodgers and take it in for the 23-yard score. Found the end zone again with 4.46 remaining in the third quarter for a 1-yard TD pass from Rodgers....At Clineinnati (Oct. 10): Played 35 snaps and had two catches for 30 yards (15.0 avg.). With just over two minutes remaining in overtime and the Packers facing a third-and-16 at the Clincinnati 47, made a 15-yard Ed to ver the middle to set up K Mason Crosby's game-winning 49-yar quarter, was the 50th receiving TD of his career.

# **REGULAR-SEASON COMPARISON: RECEIVING - KANSAS CITY CHIEFS**

DATE	OPP	W/L	GP/GS	REC	YDS.	AVG.	TD	LG	TGTS	YAC
12/18/11	GB @ KC	L	Р	4	53	13.3	0	16	4	13
9/28/15	GB vs. KC	W	S	7	91	13.0	3	29	12	49
9/10/20	HST @ KC	L	Р	2	23	11.5	0	17	3	21
TOTALS		1/2	3/1	13	167	12.8	3	29	19	83

# RANDALL COBB'S NFL REGULAR-SEASON RUSHING/RECEIVING STATISTICS

RECEIVING RUS									SHING				
DATE	TEAM	GP	GS	NO.	YDS.	AVG.	LG	TD	NO.	YDS.	AVG.	LG	TD
2011	Packers	15	0	25	375	15.0	61	1	2	5	2.5	4	0
2012	Packers	15	8	80	954	11.9	39t	8	10	132	13.2	28	0
2013	Packers	6	4	31	433	14.0	48t	4	4	78	19.5	67	0
2014	Packers	16	16	91	1,287	14.1	70t	12	11	37	3.4	12	0
2015	Packers	16	15	79	829	10.5	53t	6	13	50	3.8	12	0
2016	Packers	13	10	60	610	10.2	47	4	10	33	3.3	14	0
2017	Packers	15	14	66	653	9.9	46	4	9	17	1.9	10	0
2018	Packers	9	6	38	383	10.1	75t	2	0	0	0.0	0	0
2019	Cowboys	15	6	55	828	15.1	59	3	3	11	3.7	7	0
2020	Texans	10	2	38	441	11.6	34	3	0	0	0.0	0	0
2021	Packers	8	1	17	194	11.4	32	4	1	1	1.0	1	0
NFL TO	DTALS	138	82	580	6,987	12.0	75t	51	63	364	5.8	67	0

# RANDALL COBB'S NFL POSTSEASON RUSHING/RECEIVING STATISTICS

	RECEIVING									RUSHING						
DATE	TEAM	GP	GS	NO.	YDS.	AVG.	LG	TD	NO.	YDS.	AVG.	LG	TD			
2011	Packers	1	0	3	38	12.7	21	0	0	0	0.0	0	0			
2012	Packers	2	2	6	31	5.2	8	0	4	29	7.3	19	0			
2013	Packers	1	1	2	51	25.5	26	0	1	1	1.0	1	0			
2014	Packers	2	2	15	178	11.9	31	1	2	5	2.5	3	0			
2015	Packers	2	2	3	38	12.7	15	1	5	24	4.8	9	0			
2016	Packers	3	3	18	260	14.4	42t	3	0	0	0.0	0	0			
NFL T	OTALS	11	10	47	596	12.7	42t	5	12	59	4.9	19	0			

# RANDALL COBB'S NFL REGULAR-SEASON RETURN STATISTICS

			KICKOF	F RETURN		PUNT RETURNS							
DATE	TEAM	RET.	YDS.	AVG.	LG	TD	NO.	FC	YDS.	AVG.	LG	TD	
2011	Packers	34	941	27.7	108t	1	26	18	295	11.3	80t	1	
2012	Packers	38	964	25.4	46	0	31	21	292	9.4	75t	1	
2013	Packers	1	10	10.0	10	0	3	5	23	7.7	16	0	
2014	Packers	1	0	0.0	0	0	14	9	112	8.0	24	0	
2015	Packers	0	0	0.0	0	0	4	4	10	2.5	10	0	
2016	Packers	0	0	0.0	0	0	4	4	54	13.5	23	0	
2017	Packers	0	0	0.0	0	0	0	0	0	0.0	0	0	
2018	Packers	0	0	0.0	0	0	7	6	46	6.6	17	0	
2019	Cowboys	2	11	5.5	11	0	4	9	34	8.5	14	0	
2020	Texans	0	0	0.0	0	0	0	0	0	0.0	0	0	
2021	Packers	0	0	0.0	0	0	0	0	0	0.0	0	0	
NFL T	DTALS	76	1,926	25.3	108t	1	93	76	866	9.3	80t	2	

# RANDALL COBB'S NFL POSTSEASON RETURN STATISTICS

			KICKOFI	F RETURNS	PUNT RETURNS							
DATE	TEAM	RET.	YDS.	AVG.	LG	TD	NO.	FC	YDS.	AVG.	LG	TD
2011	Packers	2	51	25.5	27	0	1	0	16	16.0	16	0
2012	Packers	4	71	17.8	27	0	5	0	17	3.4	6	0
2013	Packers	4	87	21.8	23	0	0	0	0	0.0	0	0
2014	Packers	2	28	14.0	23	0	0	0	0	0.0	0	0
2015	Packers	0	0	0.0	0	0	0	0	0	0.0	0	0
2016	Packers	0	0	0.0	0	0	0	2	0	0.0	0	0
NFL T	DTALS	12	237	19.8	27	0	6	2	33	5.5	16	0

# SINGLE-GAME HIGHS: RUSHING/RECEIVING

Rush Attempts	5 vs. Chicago Bears, Oct 20, 2016 4 at Chicago Bears, Nov 12, 2017 1 more at 4.	Kickoff Return TDs Fair Catches	1 vs. New Orleans Saints, Sep 08, 2011 3 vs. Chicago Bears, Sep 09, 2018 3 at Minnesota Vikings, Nov 22, 2015
Rushing Yards	72 vs. Detroit Lions, Oct 06, 2013		2 more at 3.
Longest Runs	29 vs. Arizona Cardinals, Nov 04, 2012 67 vs. Detroit Lions, Oct 06, 2013	Punt Return Yards	80 vs. San Francisco 49ers, Sep 09, 2012 80 vs. Minnesota Vikings, Nov 14, 2011
Luigest huis	28 vs. Chicago Bears, Sep 13, 2012	Longest Punt Return	80t vs. Minnesota Vikings, Nov 14, 2011
Receptions	11 vs. Chicago Bears, Oct 20, 2016	Longoot Functional	75t vs. San Francisco 49ers, Sep 09, 2012
	11 at Tampa Bay Buccaneers, Dec 21, 2014	Punt Returns	5 at Chicago Bears, Sep 25, 2011
Receiving Yards	142 vs. Chicago Bears, Sep 09, 2018		4 at Washington, Sep 23, 2018
	131 at Tampa Bay Buccaneers, Dec 21, 2014		2 more at 4.
Longest Receptions	75t vs. Chicago Bears, Sep 09, 2018	Punt Return TDs	1 vs. San Francisco 49ers, Sep 09, 2012
	70t at New Orleans Saints, Oct 26, 2014		1 vs. Minnesota Vikings, Nov 14, 2011
Receiving TDs	3 vs. Kansas City Chiefs, Sep 28, 2015	Most TDs	3 vs. Kansas City Chiefs, Sep 28, 2015
	2 at Arizona Cardinals, Oct 28, 2021		2 at Arizona Cardinals, Oct 28, 2021
	7 more at 2.		8 more at 2.
All-Purpose Yards	230 vs. San Francisco 49ers, Sep 09, 2012	Receiving Average	28.8 at Detroit Lions, Nov 17, 2019
	227 at New York Giants, Nov 25, 2012		28.0 at Washington Football Team, Nov 20, 2016
Kickoff Returns	6 at New York Giants, Nov 25, 2012	Punt Return Average	26.7 vs. San Francisco 49ers, Sep 09, 2012
	5 at San Diego Chargers, Nov 06, 2011		20.0 vs. Minnesota Vikings. Nov 14, 2011
Kickoff Return Yards	156 at New York Giants, Nov 25, 2012	Kickoff Return Average	31.7 at Indianapolis Colts, Oct 07, 2012
	135 vs. New Orleans Saints, Sep 08, 2011		30.0 vs. Arizona Cardinals, Nov 04, 2012
Longest Kickoff Return	108t vs. New Orleans Saints, Sep 08, 2011		
	55 vs. Minnesota Vikings, Nov 14, 2011		

# 100-YARD RECEIVING GAMES (15): REGULAR-SEASON

DATE	TEAM	NO.	YDS.	AVG.	LG	TD
10/14/12	at Texans	7	102	14.6	24	0
12/09/12	LIONS	7	102	14.6	38	0
12/16/12	at Bears	6	115	19.2	31	0
09/08/13	at 49ers	7	108	15.4	38	1
09/15/13	WASHINGTON	9	128	14.2	35t	1
09/28/14	at Bears	7	113	16.1	46	2
10/19/14	PANTHERS	6	121	20.2	47	1
10/26/14	at Saints	5	126	25.2	70t	1
11/16/14	EAGLES	10	129	12.9	22	0
12/21/14	at Buccaneers	11	131	11.9	30	0
09/20/15	SEAHAWKS	8	116	14.5	25	0
10/09/16	GIANTS	9	108	12.0	21	0
09/09/18	BEARS	9	142	15.8	75t	1
11/10/19	VIKINGS	6	106	17.7	24	1
11/17/19	at Lions	4	115	28.8	49	1
100-YA	RD RECEIVING	GAMES (2): POST	TSEASON			
DATE	TEAM	NO.	YDS.	AVG.	LG	TD
01/11/15	COWBOYS	8	116	14.5	31	0
01/08/17	GIANTS	5	116	23.2	42t	3

NFL debut: vs. New Orleans, 9/8/11 First NFL start: at Houston, 10/14/12 First NFL TD: vs. New Orleans, 9/8/11 (A. Rodgers)

CAREER TRANSACTIONS 2011 - Selected by Green Bay Packers in the second round (64th overall) of '11 NFL Draft, April 29...Signed first contract, July 29. 2015 – Resigned contract extension with Green Bay. 2019 – Signed as unrestricted free agent with Ballas Cowboys, March 21. 2020 – Signed as unrestricted free agent with Houston Texans, April 1. 2021 – Traded from the Houston Texans to Green Bay Packers, July 28.

			REC	EIVING		
DATE OPPONENT	P/S	NO.	YDS.	AVG.	LG	TD
09/12 at Saints	Р	1	32	32.0	32	0
09/20 Lions	P	3	26	8.7	14	0
09/26 at 49ers	P	0	0	0.0	0	0
10/03 Steelers	P	5	69	13.8	25	2
10/10 at Bengals	P	2	30	15.0	15	0
10/17 at Bears	P	0	0	0.0	0	0
10/24 Washington	P	3	22	7.3	15	0
10/28 at Cardinals	S	3	15	5.0	7	2
2021 TOTALS	8-1	17	194	11.4	32	4



Ht: 6-1 | Wt: 207 | Born: September 3, 1984 | NFL Games Played/Started: 232/0 | Acquired: D6c-07

# AT A GLANCI

- With 1,742 career points, ranks No. 1 on the all-time franchise scoring list, having surpassed K Ryan Longwell (1,054) in 2015. Ranks No. 15 in NFL history in scoring.
   Is the all-time franchise leader in field goals (358), 50-yard field goals (41) and extra points (668).
   Has not missed a game in his career, playing in 232 straight contests in the regular season. Ranks No. 2 in team history for games played and consecutive games played (0B Brett Favre, 255).
   Has not heprosecutive games played (0B Brett Favre, 255). 33
- Has kicked the eight longest field goals in franchise history (58-yarder in 2011, two 57-yarders in 2013 and one in 2020, 56-yarders in 2010, 2011 and 2015, 55-yarder in 2014).
- »
- yarders in 2010, 2011 and 2015, 55-yarder in 2014). Among kickers with 50-puls career attempts, ranks No. 1 in franchise history with a field-goal percentage of 81.5 (358/439). Set a single-season franchise record (min. one attempt per game) for FG percentage when he connected on all 16 attempts in 2020 (100.0 pct.), eclipsing his mark (2019) and K Jan Stenerud's mark (1981) of 91.67 pct. (22 of 24). Registered a franchise-record 10 straight 100-point seasons (2007-16), one of only three players in NFL history to register 100-plus points in 10-plus consecutive seasons (Jason Elam, 16, 1993-2008; Adam Vinateri, 13, 1996-2008). Set a new club record in Week 4 of 2021, with 24 consecutive field goals made (2019-21), breaking his own mark set from 2010-11 (23). His streak continued until 27 straight makes before recording a miss in Week 5 at Clincinnati. Is the only player in franchise history to record five FGs in a game three times in his career (Week 5 vs. Detroit in 2013, Week 11 at Minnesota in 2015, Week 2 vs. Minnesota in 2018). Holds the NFL postseason record for most consecutive FGs made with 23 straight from 2010-16. Has scored 159 noints (uring his career in the nostseason, No. 1 in tram bistory and No. 4 in NFL playoff annals. »

- 33
- Has scored 159 points during his career in the postseason, No. 1 in team history and No. 4 in NFL playoff annals.

2021 SEASON: Has converted on 13 of 17 FG attempts (76.5 pct.) this season, including a game-winning 51-yard FG as time expired in Week 3 at San Francisco and a game-winning 49-yard FG in OT in Week 5 at Cincinnati... Is 2 for 3 on FGs from 50-plus yards and is also 21 for 22 (95.5 pct.) on XP attempts...Set a new franchise record in Week 4 with a streak of 24 consecutive field goals made (2019-2021), breaking his own mark set from 2010-11...The streak was extended into Week 5 where it was eventually stopped at 27 consecutive makes...At New Orleans (Sept. 12): Converted on his only FG attempt, a 39-yarder to put the Packers on the scoreboard right before the half. It was his 19th straight made field goal, tied for second in team history with his streak in 2013-14. He now traits only his streak of 23 straight FGs in 2010-11...Vs. Detroit (Sept. 20): Converted on all five XP attempts...At San Francisco (Sept. 26). The streak of 23 straight FGs in 2010-11...Vs. Detroit (Sept. 20): Converted on all five XP attempts...At San Francisco (Sept. 26). The streak of 23 straight FGs in 2010-11... Ks. Detroit (Sept. 20): Converted on all five XP attempts...At San Francisco (Sept. 26). So the streak of 23 straight FGs in 2010-11... Ks. Detroit (Sept. 20): Converted on all five XP attempts...At San Francisco (Sept. 26). So the streak of 26, 29) made, brought his streak of consecutive FGs made to 24, which set a new franchise record, breaking his own mark set from 2010-11 (23)...At Clinicinnati (0ct. 10): Converted on 4 of 7 FG attempts (most FG attempts in 39-yarder in the second quarter and was 3 of 3 on XPs...Vs. Washington (Oct. 24): Was 1 of 2 on FG attempts, ornwerd and the other attempt was blocked. Also was a perfect 3 for 3 on XP rise...At Arizona (Oct. 28): Connected on his lone FG attempt from 21 yards out in the second quarter and was 3 for 3 on XPs...

**REGULAR-SEASON COMPARISON: KICKING - KANSAS CITY CHIEFS** 

DATE	OPP	W/L	GP/GS	FGA	FGM	PCT	LONG	XPA	XPM	PTS	1-19	20-29	30-39	40-49	50+	KO	TB
11/4/0	7 GB @ KC	W	Р	4	5	80%	48	3	3	15	0-0	0-0	1-1	0-0	0-0	8	0
12/18/	11 GB @ KC	L	Р	0	1	0%	0	2	2	2	0-0	0-0	0-0	0-0	0-1	3	1
9/28/1	5 GB vs. KC	W	Р	1	1	100%	44	5	5	8	0-0	0-0	0-0	1-1	0-0	7	3
10/27/	19 GB@KC	W	Р	1	1	100%	35	4	4	7	0-0	0-0	1-1	0-0	0-0	6	2
TOTAL	S	3/1	4/0	6	8	133.3%	48	14	14	32	0-0	0-0	2-2	1-1	0-1	24	6

MAS	ON CROS	BY'S NE	L REGUL	AR-SEA	SON KICI	(ING S	STATIST	ICS			
DATE	TEAM	GP	FGM	FGA	PCT.	LG	ХР	XPA	PCT.	BLK	PTS
2007	Packers	16	31	39	79.5	53	48	48	100.0	1	141
2008	Packers	16	27	34	79.4	53	46	46	100.0	2	127
2009	Packers	16	27	36	75.0	52	48	49	98.0	0	129
2010	Packers	16	22	28	78.6	56	46	46	100.0	2	112
2011	Packers	16	24	28	85.7	58	68	69	98.6	0	140
2012	Packers	16	21	33	63.6	54	50	50	100.0	0	113
2013	Packers	16	33	37	89.2	57	42	42	100.0	0	141
2014	Packers	16	27	33	81.8	55	53	55	96.4	3	134
2015	Packers	16	24	28	85.7	56	36	36	100.0	1	108
2016	Packers	16	26	30	86.7	53	44	47	93.6	1	122
2017	Packers	16	15	19	78.9	50	33	35	94.3	1	78
2018	Packers	16	30	37	81.1	53	34	36	94.4	0	124
2019	Packers	16	22	24	91.7	54	40	41	97.6	0	106
2020	Packers	16	16	16	100.0	57	59	63	93.7	0	107
2021	Packers	8	13	17	76.5	54	21	22	95.5	1	60
NFL TO	DTALS	232	358	439	81.5	58	668	685	97.5	12	1,742

MAS	ON CROS	BY'S N	FL POSTS	EASON	KICKING	STATI	STICS				
DATE	TEAM	GP	FGM	FGA	PCT.	LG	ХР	XPA	PCT.	BLK	PTS
2007	Packers	2	2	2	100.0	37	8	8	100.0	0	14
2009	Packers	1	1	2	50.0	20	6	6	100.0	0	9
2010	Packers	4	3	4	75.0	43	16	16	100.0	0	25
2011	Packers	1	2	2	100.0	47	2	2	100.0	0	8
2012	Packers	2	2	2	100.0	31	7	7	100.0	0	13
2013	Packers	1	2	2	100.0	34	2	2	100.0	0	8
2014	Packers	2	7	7	100.0	48	3	3	100.0	0	24
2015	Packers	2	4	4	100.0	43	5	5	100.0	0	17
2016	Packers	3	3	4	75.0	56	10	10	100.0	0	19
2019	Packers	2	0	0	0.0	0	6	6	100.0	0	6
2020	Packers	2	4	4	100.0	39	4	4	100.0	0	16
NFL TO	DTALS	22	30	33	90.9	56	69	69	100.0	0	159

MAS	ON CROS	BY'S NFL	REGUL	AR-SEAS	ON FIE	LD-GOAL	ACCUR	ACY STA	TISTICS	i.	
DATE	TEAM	1-19	PCT.	20-29	PCT.	30-39	PCT.	40-49	PCT.	50+	PCT.
2007	Packers	1-1	100.0	8-8	100.0	10-11	90.9	9-14	64.3	3-5	60.0
2008	Packers	1-1	100.0	8-8	100.0	10-13	76.9	5-6	83.3	3-6	50.0
2009	Packers	1-1	100.0	13-13	100.0	7-9	77.8	4-7	57.1	2-6	33.3
2010	Packers	1-1	100.0	7-8	87.5	4-5	80.0	8-10	80.0	2-4	50.0
2011	Packers	1-1	100.0	4-5	80.0	14-14	100.0	3-5	60.0	2-3	66.7
2012	Packers	0-0	0.0	5-5	100.0	5-7	71.4	9-12	75.0	2-9	22.2
2013	Packers	1-1	100.0	13-13	100.0	8-8	100.0	6-8	75.0	5-7	71.4
2014	Packers	0-0	0.0	7-7	100.0	11-12	91.7	5-7	71.4	4-7	57.1
2015	Packers	1-1	100.0	7-7	100.0	4-4	100.0	8-11	72.7	4-5	80.0
2016	Packers	1-1	100.0	6-6	100.0	13-15	86.7	5-6	83.3	1-2	50.0
2017	Packers	0-0	0.0	8-8	100.0	2-4	50.0	4-4	100.0	1-3	33.3
2018	Packers	0-0	0.0	4-4	100.0	10-11	90.9	11-15	73.3	5-7	71.4
2019	Packers	1-1	100.0	2-2	100.0	11-11	100.0	7-8	87.5	1-2	50.0
2020	Packers	1-1	100.0	1-1	100.0	5-5	100.0	5-5	100.0	4-4	100.0
2021	Packers	0-0	0.0	4-4	100.0	4-6	66.7	3-4	75.0	2-3	66.7
NFL TO	DTALS	10-10	100.0	97-99	98.0	118-135	87.4	92-122	75.4	41-73	56.2

MAS	ON CROS	BY'S NFL	POSTSE	ASON FI	ELD-GO/	AL ACCU	RACY S	TATISTIC	:s		
DATE	TEAM	1-19	PCT.	20-29	PCT.	30-39	PCT.	40-49	PCT.	50+	PCT.
2007	Packers	0-0	0.0	0-0	0.0	2-2	100.0	0-0	0.0	0-0	0.0
2009	Packers	0-0	0.0	1-1	100.0	0-0	0.0	0-0	0.0	0-1	0.0
2010	Packers	0-0	0.0	1-1	100.0	1-1	100.0	1-1	100.0	0-1	0.0
2011	Packers	0-0	0.0	0-0	0.0	1-1	100.0	1-1	100.0	0-0	0.0
2012	Packers	0-0	0.0	1-1	100.0	1-1	100.0	0-0	0.0	0-0	0.0
2013	Packers	0-0	0.0	1-1	100.0	1-1	100.0	0-0	0.0	0-0	0.0
2014	Packers	2-2	100.0	0-0	0.0	1-1	100.0	4-4	100.0	0-0	0.0
2015	Packers	0-0	0.0	2-2	100.0	1-1	100.0	1-1	100.0	0-0	0.0
2016	Packers	0-0	0.0	0-0	0.0	1-1	100.0	0-1	0.0	2-2	100.0
2019	Packers	0-0	0.0	0-0	0.0	0-0	0.0	0-0	0.0	0-0	0.0
2020	Packers	0-0	0.0	3-3	100.0	1-1	100.0	0-0	0.0	0-0	0.0
NFL TO	DTALS	2-2	100.0	9-9	100.0	10-10	100.0	7-8	87.5	2-4	50.0

# SINGLE-GAME HIGHS: KICKER

Field Goals Made	5 vs. Minnesota Vikings, Sep 16, 2018 5 at Minnesota Vikings, Nov 22, 2015 1 more at 5.
Field Goal Attempts	7 at Cincinnati Bengals, Oct 10, 2021 6 vs. Minnesota Vikings, Sep 16, 2018
Longest Field Goals Made	58 at Minnesota Vikings, Oct 23, 2011 57 at Detroit Lions, Dec 13, 2020 2 more at 57.
PATs Made	7 vs. Chicago Bears, Nov 09, 2014 7 vs. Tennessee Titans, Dec 23, 2012 1 more at 7.
PAT Attempts	7 vs. Chicago Bears, Nov 09, 2014 7 vs. Tennessee Titans, Dec 23, 2012 1 more at 7.
Points	17 vs. Minnesota Vikings, Sep 16, 2018 16 at Minnesota Vikings, Nov 22, 2015 2 more at 16.

Special Teams Tackles	2 at Dallas Cowboys, Nov 29, 2007 1 at Detroit Lions, Dec 13, 2020 24 more at 1.
Longest Field Goals Attempt	69 vs. Detroit Lions, Dec 28, 2008 59 vs. New Orleans Saints, Oct 22, 2017
Kickoff Average	70.8 vs. Minnesota Vikings, Sep 08, 2008 70.7 vs. San Diego Chargers, Sep 23, 2007
Extra Point Attempt Percentage	
Field Goal Percentage	100.0 vs. San Francisco 49ers, Oct 15, 2018 100.0 at Minnesota Vikings, Nov 22, 2015 7 more at 100.0.

NFL debut: vs. Philadelphia, 9/9/07

First NFL field goal: vs. Philadelphia, 9/9/07 (53 yards)

CAREER TRANSACTIONS 2007- Selected by Green Bay Packers as third of three choices in the sixth round (193rd overall) of '07 NFL Draft, April 29...Signed first contract, July 23. 2011 - Re-signed by Packers as unrestricted free agent, July 30. 2016 - Signed contract extension, March 2. 2020 - Signed contract extension, Feb. 24.

				FIELD GO	ALS		E)	EXTRA POINTS			
DATE	OPPONENT		FGM	FGA	PCT	LG	ХР	XPA	PCT	BLK	PTS
09/12	at Saints	Р	1	1	100.0	39	0	0	0.0	0	3
09/20	Lions	Р	0	0	0.0	0	5	5	100.0	0	5
09/26	at 49ers	Р	3	3	100.0	54	3	3	100.0	0	12
10/03	Steelers	Р	2	2	100.0	29	3	3	100.0	0	9
10/10	at Bengals	Р	4	7	57.1	49	1	2	50.0	0	13
10/17	at Bears	Р	1	1	100.0	39	3	3	100.0	0	6
10/24	Washington	Р	1	2	50.0	39	3	3	100.0	0	6
10/28	at Cardinals	Р	1	1	100.0	21	3	3	100.0	0	6
2021 T	OTALS	8	13	17	76.5	54	21	22	95.5	0	60



Ht: 6-2 | Wt: 243 | Born: June 3, 1997 | NFL Games Played/Started: 8/2 | Acquired: FA-20

### AT A GLANCE

- » Appeared in five games with two starts as a rookie for the Packers in 2020, posting two catches for 26 yards (13.0 avg.) and a TD and two tackles on special teams.
- Was signed to Green Bay's practice squad on Oct. 12, 2020. Was a gameday elevation from the practice squad vs. Philadelphia in Week 13 and then was signed to the 53-man roster on Dec. 12. \* Entered the NFL as an undratted free agent with the Indianapolis Colts on Aug. 26, 2020, before being waived on Sept. 5.
- <sup>39</sup> Entered the NFL as an undrafted free agent with the indianapolis Colts on Aug. 26, 2020, before being waived on Sept. 5.
  Played in 35 games with six starts during his collegiate career, spending one season at Indiana State (2019) and two seasons at Iowa (2017-18).

2021 SEASON: Has appeared in three games, seeing time on offense and special teams...Was placed on injured reserve (hip) on Sept. 25 and then was activated on Oct. 28...At New Orleans (Sept. 12): Played 19 snaps on offense and 11 on special teams...Vs. Detroit (Sept. 20): Appeared on a career-high 29 plays on offense and 11 on special teams...At Arizona (Oct. 28): Played 14 snaps on offense and 12 on special teams.

DOMINIQUE DAFNEY'S NFL	. REGULAR-SEASON RUSHING/RECEIVING STATISTICS

	RECEIVING										SHING		
DATE	TEAM	GP	GS	NO.	YDS.	AVG.	LG	TD	NO.	YDS.	AVG.	LG	TD
2020	Packers	5	2	2	26	13.0	13t	1	0	0	0.0	0	0
2021	Packers	3	0	0	0	0.0	0	0	0	0	0.0	0	0
NFL TOTALS 8 2				2	26	13.0	13t	1	0	0	0.0	0	0

DOMINIQUE DAFNEY'S NFL POSTSEASON RUSHING/RECEIVING STATIST
---

RECEIVING										RUS	SHING		
DATE	TEAM	GP	GS	NO.	YDS.	AVG.	LG	TD	NO.	YDS.	AVG.	LG	TD
2020	Packers	2	0	0	0	0.0	0	0	0	0	0.0	0	0
NFL TOTALS 2 0 0					0	0.0	0	0	0	0	0.0	0	0

# SINGLE-GAME HIGHS: RECEIVING

Receptions	1 at Chicago Bears, Jan 03, 2021 1 vs. Tennessee Titans. Dec 27, 2020	All-Purpose Yards	13 at Chicago Bears, Jan 03, 2021 13 vs. Tennessee Titans. Dec 27, 2020
Receiving Yards	13 at Chicago Bears, Jan 03, 2021 13 vs. Tennessee Titans, Dec 27, 2020	Special Teams Tackles	1 at Chicago Bears, Jan 03, 2021 1 vs. Tennessee Titans, Dec 27, 2020
Longest Receptions	13t at Chicago Bears, Jan 03, 2021 13 vs. Tennessee Titans, Dec 27, 2020	Most TDs	1 at Chicago Bears, Jan 03, 2021
Receiving TDs	1 at Chicago Bears, Jan 03, 2021		

# SINGLE-GAME HIGHS - POSTSEASON: RUSHING

Kickoff Returns 1 vs. Tampa Bay Buccaneers, Jan 24, 2021

Special Teams Tackles

1 vs. Los Angeles Rams, Jan 16, 2021



- 33 Originally selected by the Jacksonville Jaguars in the sixth round (No. 206 overall) of the 2020 NFL Draft.

- Played in eight games as a rookie for the Jaguars in 2020.
   After being released by Jacksonville following the 2021 training camp, was signed to the Colts' practice squad on Sept. 3.
   In college, appeared in 48 games at Connecticut (2016-18) and Georgia Tech (2019), registering 64 receptions for 648 yards (10.1 avg.) and eight touchdowns.

2021 SEASON: Has appeared in five games, seeing time on offense and special teams, and has recorded two tackles on special teams...Was signed by Green Bay on Sept. 28 off the Indianapolis Colts' practice squad...Vs. Pittsburgh (Oct. 3): Appeared on seven plays on special teams in his Green Bay debut...At Cincinnati (Oct. 10): Saw his first action in a Green Bay uniform on offense, appearing on four plays, and registered a tackle on special teams in seven snaps of action...At Chicago (Oct. 17): Played eight snaps on special teams and registered a tackle...Vs. Washington (Oct. 24): Appeared on one play on offense and nine on special teams, recording a tackle...At Arizona (Oct. 28): Played 10 snaps on special teams.

# TYLER DAVIS' NFL REGULAR-SEASON RUSHING/RECEIVING STATISTICS

					RECI	EIVING				RUS	SHING		
DATE	TEAM	GP	GS	NO.	YDS.	AVG.	LG	TD	NO.	YDS.	AVG.	LG	TD
2020	Jaguars	8	0	0	0	0.0	0	0	0	0	0.0	0	0
2021	Packers	5	0	0	0	0.0	0	0	0	0	0.0	0	0
NFL T	OTALS	13	0	0	0	0.0	0	0	0	0	0.0	0	0

# SINGLE-GAME HIGHS: RUSHING/RECEIVING

Special Teams Tackles

1 vs. Washington Football Team, Oct 24, 2021 1 at Chicago Bears, Oct 17, 2021 ...1 more at 1.

				REC	EIVING				RUS	SHING		
DATE	OPPONENT	P/S	NO.	YDS.	AVG.	LG	TD	NO.	YDS.	AVG.	LG	TD
09/12	Seahawks					PRA	CTICE	SQUAD				
09/19	Rams					PRA	CTICE	SQUAD				
09/26	at Titans					PRA	CTICE	SQUAD				
					We	ent fro	m Colts	s to Pacl	kers.			
10/03	Steelers	Р	0	0	0.0	0	0	0	0	0.0	0	0
10/10	at Bengals	Р	0	0	0.0	0	0	0	0	0.0	0	0
10/17	at Bears	Р	0	0	0.0	0	0	0	0	0.0	0	0
10/24	Washington	Р	0	0	0.0	0	0	0	0	0.0	0	0
10/28	at Cardinals	Р	0	0	0.0	0	0	0	0	0.0	0	0
2021 TO	TALS	5-0	0	0	0.0	0	0	0	0	0.0	0	0



Ht: 6-2 | Wt: 238 | Born: February 14, 1997 | NFL Games Played/Started: 9/1 | Acquired: D3-20

### AT A GLANCE

- ast name is pronounced duh-gwa-rah.
- » Played in two games with one start as a rookie in 2020 and had one reception for 12 yards before sustaining a season-ending knee injury in Week 4 vs. Atlanta.
- Started in Week 1, becoming just the second rookie TE to start for the Packers in the season opener since the 1970 AFL-NFL merger (Richard Rodgers, 2014). 33
- » Posted 1,117 receiving yards at the University of Cincinnati, joining Brent Celek (1,135 yards) as the only tight ends in school history to post 1,000-plus receiving yards. Registered 92 career receptions for the Bearcats, the most in school history by a tight end, with 77 of those catches coming in
- his final two seasons
- His 504 receiving yards as a senior in 2019 were the second most in a season by a TE in school annals, trailing only Travis Kelce's 722 yards in 2012. »

2021 SEASON: Has appeared in seven games and has four receptions for 28 yards (7.0 avg.)...At New Orleans (Sept. 12): Appeared on five snaps on offense and six on special teams, departing the game after sustaining a concussion on the second play from scrimmage of the second half...Vs. Detroit (Sept. 20): Inactive (concussion)...At San Francisco (Sept. 26): Played 17 snaps on offense, posting a 4-yard reception, and six snaps on special teams...Vs. Pittsburgh (Oct. 3): Appeared on 24 plays on offense and 10 plays on special teams...At Cincinnati (Oct. 10): Played 13 snaps on offense and 15 on special teams...At Chicago (Oct. 17): Appeared on 15 plays on offense and 18 on special teams and posted a 4-yard reception...Vs. Washington (Oct. 22): Played 12 snaps on offense and 14 on special teams...At Arizona (Oct. 28): Played 16 snaps on offense and 15 on special teams, hauling in two passes for 20 vards (10 avg.) passes for 20 vards (10.0 avg.).

# JOSIAH DEGUARA'S NFL REGULAR-SEASON RECEIVING STATISTICS

						RECEIVING		
DATE	TEAM	GP	GS	NO.	YDS.	AVG.	LG	TD
2020	Packers	2	1	1	12	12.0	12	0
2021	Packers	7	0	4	28	7.0	12	0
NFL T	OTALS	9	1	5	40	8.0	12	0

# SINGLE-GAME HIGHS: RECEIVING

Receptions 2 at Arizona Cardinals, Oct 28, 2021 1 at Chicago Bears, Oct 17, 2021 2 more at 1. 20 at Arizona Cardinals, Oct 28, 2021 **Receiving Yards** 12 at Minnesota Vikings, Sep 13, 2020

Longest Receptions	
All-Purpose Yards	

12 at Arizona Cardinals, Oct 28, 2021 12 at Minnesota Vikings, Sep 13, 2020 20 at Arizona Cardinals, Oct 28, 2021 12 at Minnesota Vikings, Sep 13, 2020

NFL debut/first start: at Minnesota, 9/13/20 First NFL reception: at Minnesota, 9/13/20 (12 yards, A.Rodgers)

### CAREER TRANSACTIONS

2020 - Selected by Green Bay Packers in the third round (94th overall) of '20 NFL Draft, April 24...Signed first contract, July 21...Placed on injured reserve (knee), Oct. 13.



- Posted a career-best 124 yards rushing and a career-high two TDs on 21 carries (5.9 avg.) last season vs. Tennessee in Week 16, becoming the first rookie in franchise history to rush for 120-plus yards and two TDs in a game. Became the youngest player in franchise history to rush for 100-plus yards and two TDs in a game. 33
- 33 Appeared in 11 games as a rookie last season and had 242 rushing yards and two TDs on 46 carries (5.3 avg.).
- » Was a three-time All-Atlantic Coast Conference first-team selection and finished his career as Boston College's all-time leader
- Was one of only two FBS players (Wisconsin RB Jonathan Taylor) to finish in the top 15 in the country in rushing yards (4,238), rushing touchdowns (38) and all-purpose yards (4,618).
   Was one of only two FBS players (Wisconsin RB Jonathan Taylor) to finish in the top 15 in the country in rushing yards per game each season from 2017-19.
   Earned third-team All-America recognition from *The Associated Press* in 2019 after rushing for a career-high 1,685 yards and
- tying his career best with 14 rushing TDs.

2021 SEASON: Has played in all eight games, rushing for 309 yards on 68 carries (4.5 avg.) with 10 receptions for 90 yards (9.0 avg.) and a TD...Ranks No. 3 on the team with 399 yards from scrimmage and has posted 75-plus yards from scrimmage in three of the last five games....Has registered one tackle on special teams...At New Orleans (Sept. 12): Saw 16 snaps of action on offense, leading the team with 19 rushing yards on four carries (4.8 avg.) with and a yard reception.....At San Francisco (Sept. 26): Appeared on 19 plays on offense, carrying the ball five times for 18 yards (3.6 avg.) with and 8-yard reception....At San Francisco (Sept. 26): Appeared on 19 plays on offense, carrying the ball six times for 18 yards (3.0 avg.) with two receptions for 8 yards (4.0 avg.). VF. Pittsburgh (Oct. 3): Appeared on 29 snaps on offense and led the team with a season-high 81 yards rushing on 15 carries (5.4 avg.). Recorded a season-high five rushing first downs and racked up 56 yards on 11 carries (5.1 avg.) in the second half. Posted a 25-yard run down to the Pittsburgh 1-yard line in the third quarter, the longest run by a Packer this season, setting up a 0B Aaron Rodgers TD pass to WR Randall Cobb on the next play...At Cincinnati (Oct. 10): Played 21 snaps, posting a career-high 49 receiving Yards and a TD on four receptions (5.4 avg.). Augunt a 12-yard TD pass from Rodgers early in the second quarter, the first receiving TD of his NFL carries (5.4 avg.). Augunt a 12-yard TD pass form Rodgers early in the second quarter...As Washington (Oct. 24): Appeared on 13 plays on offense, posting three carries (3.8 avg.)...At Chicago (Oct. 17): Played 25 snaps on offense and rushed for 59 yards on 11 carries (5.4 avg.). highlighted by a career-long 36-yard run midway through the second quarter. To substance of the stance of the first receiving TD of his receiving TD on four eceptions (10.2 avg.). Augunt a 12-yard to the second quarter. The second quarter (10.2 avg.). Augunt a 12-yard to thighlighted by a career-long 36-yard ru Picked up a season-high six first downs on the ground, the second most in a game in his career (seven vs. Tennessee in 2020). Also appeared on five plays on special teams and posted a tackle.

### AJ DILLON'S NFL REGULAR-SEASON RUSHING/RECEIVING STATISTICS

					RU	SHING				REC	EIVING		
DATE	TEAM	GP	GS	NO.	YDS.	AVG.	LG	TD	NO.	YDS.	AVG.	LG	TD
2020	Packers	11	0	46	242	5.3	30t	2	2	21	10.5	16	0
2021	Packers	8	0	68	309	4.5	36	0	10	90	9.0	24	1
NFL T	OTALS	19	0	114	551	4.8	36	2	12	111	9.3	24	1

# AJ DILLON'S NFL POSTSEASON RUSHING/RECEIVING STATISTICS

					RU	SHING				REC	EIVING		
DATE	TEAM	GP	GS	NO.	YDS.	AVG.	LG	TD	NO.	YDS.	AVG.	LG	TD
2020	Packers	2	0	9	44	4.9	9	0	1	13	13.0	13	0
NFL T	OTALS	2	0	9	44	4.9	9	0	1	13	13.0	13	0

### SINGLE-GAME HIGHS: RUSHING/RECEIVING

Rush Attempts	21 vs. Tennessee Titans, Dec 27, 2020 16 at Arizona Cardinals, Oct 28, 2021	Longest Receptions	24 at Cincinnati Bengals, Oct 10, 2021 16 vs. Pittsburgh Steelers, Oct 03, 2021
Rushing Yards	124 vs. Tennessee Titans, Dec 27, 2020		1 more at 16.
	81 vs. Pittsburgh Steelers, Oct 03, 2021	Receiving TDs	1 at Cincinnati Bengals, Oct 10, 2021
Longest Runs	36 at Chicago Bears, Oct 17, 2021	All-Purpose Yards	129 vs. Tennessee Titans, Dec 27, 2020
	30t vs. Tennessee Titans, Dec 27, 2020		97 vs. Pittsburgh Steelers, Oct 03, 2021
Rushing TDs	2 vs. Tennessee Titans, Dec 27, 2020	Most TDs	2 vs. Tennessee Titans, Dec 27, 2020
Receptions	4 at Cincinnati Bengals, Oct 10, 2021		1 at Cincinnati Bengals, Oct 10, 2021
	2 at San Francisco 49ers, Sep 26, 2021	Rushing Average	5.9 vs. Tennessee Titans, Dec 27, 2020
Receiving Yards	49 at Cincinnati Bengals, Oct 10, 2021		5.4 vs. Pittsburgh Steelers, Oct 03, 2021
•	16 vs. Pittsburgh Steelers, Oct 03, 2021		1 more at 5.4.
	1 more at 16.	<b>Receiving Average</b>	12.3 at Cincinnati Bengals, Oct 10, 2021

NFL debut: at Minnesota, 9/13/20 First NFL touchdown: vs. Tennessee, 12/27/20 (30-yard run) First NFL 100-yard game: vs. Tennessee, 12/27/20 (124 yards)

#### CAREER TRANSACTIONS

2020 - Selected by Green Bay Packers in the second round (62nd overall) of '20 NFL Draft, April 24...Signed first contract, July 1...Placed on reserve/COVID-19, Nov. 2...Activated from reserve/COVID-19, Dec. 10...Activated from exempt/COVID-19, Dec. 12.

	0000000	2.0		VIDA					VIDA			-
DATE	OPPONENT	P/S	NO.	YDS.	AVG.	LG	TD	NO.	YDS.	AVG.	LG	TD
09/12	at Saints	Р	4	19	4.8	6	0	1	7	7.0	7	0
09/20	Lions	Р	5	18	3.6	8	0	1	8	8.0	8	0
09/26	at 49ers	Р	6	18	3.0	6	0	2	8	4.0	6	0
10/03	Steelers	Р	15	81	5.4	25	0	1	16	16.0	16	0
10/10	at Bengals	Р	8	30	3.8	17	0	4	49	12.3	24	1
10/17	at Bears	Р	11	59	5.4	36	0	0	0	0.0	0	0
10/24	Washington	Р	3	6	2.0	3	0	1	2	2.0	2	0
10/28	at Cardinals	Р	16	78	4.9	12	0	0	0	0.0	0	0
2021 TOT	ALS	8-0	68	309	4.5	36	0	10	90	9.0	24	1



Ht: 6-2 | Wt: 209 | Born: August 29, 1994 | NFL Games Played/Started: 63/31 | Acquired: FA-21 (PS-ARI.)

#### AT A GLANCE

- Prior to joining Green Bay this year, he played 60 games played with 29 starts (Philadelphia, 2017-19 / Carolina, 2020), totaling 178 tackles (144 solo), 10 tackles for loss, five INTs and 34 passes defensed.
- In his lone year with the Panthers in 2020, appeared in 14 games and made 11 starts, recording a career-high 62 tackles (50), while adding mine passes defensed.
- » As a rookie in 2017, made significant contributions on defense during the Eagles' Super Bowl LII run, playing in 14 contests with five starts, tallying 24 stops (22), two INTs and a career- best 11 passes defensed.
- » In six postseason appearances, has recorded 10 stops and one pass defensed.

2021 SEASON: Has appeared in three games with two starts, recording 18 tackles (all solo), an INT, three PDs and FF... Was signed to Green Bay's active roster on Oct. 6 off the Arizona Cardinals' practice squad...At Cincinnali (Oct. 10): Inactive (healthy soratch)...At Chicango (Oct. 17): Made his Packers debut, playing on 52 snaps and recording five tackles (all solo)...Vs. Washington (Oct. 24): Started his first game for Green Bay, playing on 58 snaps and recording four solo tackles, a PD and a forced fumble...At Arizona (Oct. 28): Recorded a game-winning interception, picking off Cardinals' OB Kyler Murray with 15 seconds remaining in the game, as Arizona had the ball down to Green Bay's 5-yard line looking for the go-ahead score. Started and played all 59 snaps, finishing the game with nine solo tackles (tied for the second best of his career), an INT and two PDs.

# REGULAR-SEASON COMPARISON: DEFENSIVE - KANSAS CITY CHIEFS

				T	ACKLES								1	AISC	
DATE	OPP	W/L	GP/GS	тот	SOLO	ASST	SACK	YDS.	INT	TFL	PD	QBH	TD	FF	FR
9/17/17	PHI @ KC	L	Р	4	4	0	0.0	0.0	0	0	1	0	0	0	0
11/8/20	CAR @ KC	L	S	5	5	0	0.0	0.0	0	0	0	0	0	0	0
TOTALS		0/2	2/1	9	9	0	0.0	0.0	0	0	1	0	0	0	0

# **RASUL DOUGLAS' NFL REGULAR-SEASON DEFENSIVE STATISTICS**

			_	_	_	_	TAC				_	111	TERO			10	_	_			_				_		
				_		_	TAU	KLE	<u>ہ</u>	_	_	IN	TERC	EP			_	_	_		_	_	ST	_	_	MIS	<u>ə 6</u>
YEAR	TEAM	GP	GS	TK	S	A	TFL	YDS	SK	YDS	QBH	NO	YDS	LG	TD	PD	FF	FR	TD	YDS	ΤK	S	All	FF	FR	S	Α
2017	Eagles	14	5	24	22	2	0	0	0.0	0.0	0	2	7	7	0	11	0	0	0	0	1	1	0	0	0	0	0
2018	Eagles	16	7	57	48	9	6	14	0.0	0.0	0	3	14	17	0	4	0	0	0	0	1	0	1	0	0	0	0
2019	Eagles	16	6	35	24	11	3	5	0.0	0.0	1	0	0	0	0	10	0	0	0	0	0	0	0	0	0	0	0
2020	Panthers	14	11	62	50	12	1	1	0.0	0.0	0	0	0	0	0	9	0	0	0	0	0	0	0	0	0	0	0
2021	Packers	3	2	18	18	0	0	0	0.0	0.0	0	1	0	0	0	3	1	0	0	0	0	0	0	0	0	0	0
NFL TO	DTALS	63	31	196	162	34	10	20	0.0	0.0	1	6	21	17	0	37	1	0	0	0	2	1	1	0	0	0	0

# **RASUL DOUGLAS' NFL POSTSEASON DEFENSIVE STATISTICS**

							T	ACKL	ES			IN	TERC	EPT	101	IS							ST	ī		MI	SC
YEAR	TEAM	GP	GS	ΤK	S	A	TFL	YDS	SK	YDS	QBH	NO	YDS	LG	TD	PD	FF	FR	TD	YDS	TK	S	Α	FF	FR	S	A
2017	Eagles	3	0	0	0	0	0	0	0.0	0.0	0	0	0	0	0	0	0	0	0	0	0	0	0	0	0	0	0
2018	Eagles	2	2	10	10	0	0	0	0.0	0.0	0	0	0	0	0	1	0	0	0	0	0	0	0	0	0	0	0
2019	Eagles	1	0	0	0	0	0	0	0.0	0.0	0	0	0	0	0	0	0	0	0	0	0	0	0	0	0	0	0
NFL T	OTALS	6	2	10	10	0	0	0	0.0	0.0	0	0	0	0	0	1	0	0	0	0	0	0	0	0	0	0	0

# SINGLE-GAME HIGHS: DEFENSIVE

Total Tackles	14 at Los Angeles Rams, Dec 16, 2018 9 at Arizona Cardinals, Oct 28, 2021 2 more at 9.	Interceptions	1 at Arizona Cardinals, Oct 28, 2021 1 at Washington Football Team, Dec 30, 2018 4 more at 1.
Passes Defensed		Interception Return Yards	17 at Dallas Cowboys, Dec 09, 2018
	3 at New York Giants, Dec 29, 2019	Special Teams Tackles	7 at Carolina Panthers, Oct 12, 2017 1 vs. Carolina Panthers, Oct 21, 2018
Forced Fumbles	1 vs. Washington Football Team. Oct 24, 2021	Special featils fackles	1 vs. Oakland Raiders, Dec 25, 2017
			T VS. Uakianu Raiders, Dec 25, 2017
Tackles For Loss	2 vs. Detroit Lions, Sep 22, 2019		
	1 at Tampa Bay Buccaneers, Sep 20, 2020		
	7 more at 1.		
SINGLE-GA	ME HIGHS - POSTSEASON: DEFENSIV	Έ	
Total Tackles	8 at Chicago Bears, Jan 06, 2019 2 at New Orleans Saints, Jan 13, 2019	Passes Defensed	1 at Chicago Bears, Jan 06, 2019

# 2021 GXG REGULAR SEASON (PACKERS)

DATE	OPPONENT	P/S	TK	SA	SK	YDS	INT I	PD	FF	FR	ΓD
09/12	at Saints				NOT	Γ ON	ROS	TE	3		
09/20	Lions				NOT	ON I	ROS	TEF	R		
09/26	at 49ers				NOT	ON I	ROS	TEF	R		
10/03	Steelers				NOT	ON I	ROS	TEF	R		
10/10	at Bengals				ON I	NACT	IVE	LIS	т		
10/17	at Bears	P	5	50	0.0	0.0	0	0	0	0	0
10/24	Washington	S	4	40	0.0	0.0	0	1	1	0	0
10/28	at Cardinals	S	9	90	0.0	0.0	1	2	0	0	0
2021 T	OTALS	3-2	18	18 0	0.0	0.0	1	3	1	0	0

TRANSACTIONS: Selected by the Philadelphia Eagles in the third round (99th overall) of the 2017 NFL Draft...Waived by Philadelphia (9/5/20)...Claimed off waivers by the Carolina Panthers (9/6/20)...Placed on the Reserve/COVID-19 list (10/23/20)...Activated from the Reserve/COVID-19 list (11/2/20)...Declared free agency (3/27/21)...Signed with the Las Vegas Raiders as an unrestricted free agent (4/19/21)...Waived by Las Vegas (8/23/21)...Signed with the Houston Texans as a free agent (8/25/21).



- » Logged his first full sack of his career on 10/17/21 at Chicago, taking down QB Justin Fields for a loss of 4 yards in the second quarter. Played in eight contests for the Packers in 2020, recording five tackles (two solo). 33
- >>
- Registered a career-best three tackles (two solo) at Tampa Bay (Oct. 18, 2020. Selected by the Packers with the second of two selections in the seventh round (No. 242 overall) of the 2020 NFL Draft, a pick >> obtained from Baltimore in 2018 in exchange for RB Ty Montgomery.

2021 SEASON: Has played in all eight games as a reserve on defense and on special teams, logging seven tackles (six solo), 1.5 2021 SEASUN: Has played in all eight games as a reserve on defense and on special teams, logging seven tackles (six solo), 1.5 sacks and five QB hits...At New Orleans (Sept. 12): Played a career-high 26 defensive snaps...Vs. Detroit (Sept. 20): Played on 13 defensive snaps, logging one tackle and his first career QB hit...At San Francisco (Sept. 26): Had two tackles (one solo), while adding a split sack with T.J. Slaton and also added two QB hits, a career best in both categories...Vs. Pittsburgh (Oct. 3): Played on 26 defensive snaps, recording one solo tackle...At Cincinnati (Oct. 10): Played on 20 snaps and logged one QB hit...At Chicago (Oct. 17): Recorded his first full sack, taking down QB Justin Fields for a loss of 4 yards in the second quarter. Finished with two tackles (both solo)...Vs. Washington (Oct. 24): Logged one tackle and had a QB hit on 43 snaps of work...At Arizona (Oct. 28): Played on 25 snaps as a reserve.

# JONATHAN GARVIN'S NFL REGULAR-SEASON DEFENSIVE STATISTICS

							TACKL	.ES			IN	ITERC	EPT		S							<b>S</b> 1			MI	SC
YEAR	TEAM	GP	GS	TK	S	A TFI	YDS	SK	YDS	QBH	NO	YDS	LG	TD	PD	FF	FR	TD	YDS	TK	S	A	FF	FR	S	Α
2020	Packers	8	0	5	2	3 (	0 0	0.0	0.0	0	0	0	0	0	0	0	0	0	0	0	0	0	0	0	0	0
2021	Packers	8	0	7	6	1 .	4	1.5	7.5	5	0	0	0	0	0	0	0	0	0	0	0	0	0	0	0	0
NFL TO	DTALS	16	0	12	8	4 .	4	1.5	7.5	5	0	0	0	0	0	0	0	0	0	0	0	0	0	0	0	0

# SINGLE-GAME HIGHS: DEFENSIVE

Total Tackles 3 at Tampa Bay Buccaneers, Oct 18, 2020 2 at Chicago Bears, Oct 17, 2021 ...1 more at 2.

Sacks 0.5 at San Francisco 49ers, Sep 26, 2021

DATE	OPPONENT	P/S	TK S	А	SK	YDS	INT	PD	FF	FR	TD
09/12	at Saints	Р	00	0	0.0	0.0	0	0	0	0	0
09/20	Lions	Р	11	0	0.0	0.0	0	0	0	0	0
09/26	at 49ers	Р	21	1	0.5	3.5	0	0	0	0	0
10/03	Steelers	Р			0.0	0.0	0	0	0	0	0
10/10	at Bengals	Р	00	0	0.0	0.0	0	0	0	0	0
10/17	at Bears	Р	22	0	1.0	4.0	0	0	0	0	0
10/24	Washington	Р	11	0	0.0	0.0	0	0	0	0	0
10/28	at Cardinals	Р	00	0	0.0	0.0	0	0	0	0	0
2021 T	OTALS	8-0	76	1	1.5	7.5	0	0	0	0	0



Ht: 6-5 | Wt: 277 | Born: December 3, 1997 | NFL Games Played/Started: 39/12 | Acquired: D1a-19

#### AT A GLANCE

- » Finished No. 2 on the team with five sacks and tied for No. 2 on the team with 11 QB hits last season. Also appeared in both postseason contests, finishing with 1½ sacks (No. 2 on the team) and three QB hits (tied for No. 1 on the team). Played in all 16 games as a rookie in 2019 and finished No. 5 on the team with 19 QB pressures. Also registered 30 tackles (14
- 33 solo), two sacks, three tackles for a loss, a fumble recovery and seven QB hits.
- 33 Earned first-team All-Big Ten recognition from the league's coaches as a sophomore and as a junior at the University of
- Michigan, also earning second-team honors from *The Associated Press* in both of those seasons. Was part of Michigan defenses that ranked in the top three in the country in total defense in all three of his seasons with the Wolverines (No. 2 in 2018, No. 3 in 2017, No. 1 in 2016). Was named the 2015 All-USA Defensive Player of the Year by *USA Today* following his senior season at Paramus (N.J.) Catholic High School and was rated as the top prospect in the nation by Rivals.com, Scout.com and ESPN.

2021 SEASON: Has started all eight contests in place of injured LB Za'Darius Smith and leads the team with 15 QB hits while also 2021 SEASON: Has started all eight contests in place of injured LB Za'Darius Smith and leads the team with 15 OB hits while also registering 26 tackles (12 solo), a team-high 3.5 sacks and a tackle for a loss...At New Orleans (Sept. 12): Played 37 snaps on defense and led the team with two OB hits...Vs. Detroit (Sept. 20): Played 44 snaps, registering two tackles (both solo) and led the team with two QB hits...At San Francisco (Sept. 26): Played on 51 defensive snaps, posting a tackle (assist), a half-sack and two QB hits. Early in the fourth quarter, combined with LB Oren Burks to sack QB Jimmy Garropolo for a loss of 4 yards to force a third and 15...Vs. Pittsburgh (Oct. 3): Played on 38 snaps, tying his career high with six tackles while setting a career high with four solo tackles. Also led the team with two QB hits, registered a tackle for a loss and sacked QB Ben Roentlisbeger for a loss of 4 yards to force a third fourth-quarter. The sack forced a second-and-16, and two plays later the Steelers turned it over on downs as they failed to convert a fourth-and-5...**At Cincinnati (Oct. 10)**: Posted five tackles (two solo) and a QB hit. Teamed up with DL Kenny Clark early in the second quarter to stop RB Joe Mixon for a loss of 1 yard on second-and-3...**At Chicago (Oct. 17)**: Racked up four tackles (laso) and a OB hit...**vs. Washington (Oct. 24)**: Led the team with a career-high two sacks and four QB hits while finishing No. 2 on the team with recovered by DL Dean Lowry at the Washington 27-yard line. The Packers scored three plays later to take a 21-7 lead...**At Arizona** (**Oct. 28**): Finished with one tackle (solo). (Oct. 28): Finished with one tackle (solo).

# **REGULAR-SEASON COMPARISON: DEFENSIVE - KANSAS CITY CHIEFS**

			1	<b>FACKLES</b>								I	MISC	
DATE OPP	W/L	GP/GS	TOT	SOLO	ASST	SACK	YDS.	INT	TFL	PD	QBH	TD	FF	FR
10/27/19 GB@KC	W	Р	0	0	0	0.0	0.0	0	0	0	1	0	0	0
TOTALS	1/0	1/0	0	0	0	0.0	0.0	0	0	0	1	0	0	0

# **RASHAN GARY'S NFL REGULAR-SEASON DEFENSIVE STATISTICS**

							T	ACKL	ES			IN	TERC	EPT		S							ST			MI	SC
YEAR	TEAM	GP	GS	ТΚ	S	A	TFL	YDS	SK	YDS	QBH	NO	YDS	LG	TD	PD	FF	FR	TD	YDS	TK	S	A	FF	FR	S	A
2019	Packers	16	0	21	13	8	3	16	2.0	13.0	7	0	0	0	0	0	0	1	0	0	0	0	0	0	0	0	0
2020	Packers	15	4	35	19	16	5	27	5.0	31.0	11	0	0	0	0	1	0	1	0	1	0	0	0	0	0	0	0
2021	Packers	8	8	26	12	14	1	6	3.5	19.0	15	0	0	0	0	0	1	0	0	0	0	0	0	0	0	0	0
NFL T	OTALS	39	12	82	44	38	9	49	10.5	63.0	33	0	0	0	0	1	1	2	0	1	0	0	0	0	0	0	0

## RASHAN GARY'S NFL POSTSEASON DEFENSIVE STATISTICS

						1	ACKL	.ES			IN	ITERC	EPT		IS							<b>S</b> 1			MI	SC
YEAR	TEAM	GP	GS	TK	S A	TFL	YDS	SK	YDS	QBH	NO	YDS	LG	TD	PD	FF	FR	TD	YDS	TK	S	A	FF	FR	S	Α
2019	Packers	2	0	2	0 2	2 0	0	0.0	0.0	0	0	0	0	0	0	0	0	0	0	0	0	0	0	0	0	0
2020	Packers	2	0	5	3 2	2 1	4	1.5	8.5	3	0	0	0	0	0	0	0	0	0	0	0	0	0	0	0	0
NFL T	DTALS	4	0	7	3 4	1	4	1.5	8.5	3	0	0	0	0	0	0	0	0	0	0	0	0	0	0	0	0

# SINGLE-GAME HIGHS: DEFENSIVE

Total Tackles	7 vs. Washington Football Team, Oct 24, 2021 6 vs. Pittsburgh Steelers, Oct 03, 2021
	2 more at 6.
Sacks	1.5 vs. Philadelphia Eagles, Dec 06, 2020
	1.5 vs. Detroit Lions, Sep 20, 2020
Passes Defensed	1 at Indianapolis Colts, Nov 22, 2020

Forced Fumbles Fumble Recoveries Tackles For Loss

- 1 vs. Washington Football Team, Oct 24, 2021 1 at Chicago Bears, Jan 03, 2021 1 vs. Denver Broncos, Sep 22, 2019
- 1 vs. Pittsburgh Steelers, Oct 03, 2021 1 at Chicago Bears, Jan 03, 2021

7 more at 1

NFL debut: at Chicago, 9/5/19 First NFL sack: vs. Denver, 9/22/19 (J.Flacco)

CAREER TRANSACTIONS 2019 - Selected by Green Bay Packers as first of two choices in the first round (12th overall) of '19 NFL Draft, April 25...Signed first contract, May 3.

DATE	OPPONENT	P/S	ΤK	S	A SK	YDS	INT	PD	FF	FR	TD
09/12	at Saints	S	0	0	0 0.0	0.0	0	0	0	0	0
09/20	Lions	S	2	0	2 0.0	0.0	0	0	0	0	0
09/26	at 49ers	S	1	0	1 0.5	2.0	0	0	0	0	0
10/03	Steelers	S	6	4	2 1.0	6.0	0	0	0	0	0
10/10	at Bengals	S	5	1	4 0.0	0.0	0	0	0	0	0
10/17	at Bears	S	4	3	1 0.0	0.0	0	0	0	0	0
10/24	Washington	S	7	3	4 2.0	11.0	0	0	1	0	0
10/28	at Cardinals	S	1	1	0 0.0	0.0	0	0	0	0	0
2021 T	OTALS	8-8	26	12	143.5	19.0	0	0	1	0	0



Ht: 6-2 | Wt: 261 | Born: January 18, 1998 | NFL Games Played/Started: 3/0 | Acquired: FA-21 (PS-TB.)

#### AT A GLANCE

- » Signed off Tampa Bay's practice sqaud on Sept. 17.
   » Made his NFL debut in Week 5 of 2021 at Cincinnati.
   » Orginally entered the NFL as an undrafted free agent with the Dallas Cowboys in 2020.
- » Played at North Texas (2016-19), totaling 67 tackles and 17 sacks.

2021 SEASON: Has appeared in three games as a reserve...Made his NFL debut in Week 5 at Cincinnati...Has been inactive for three games (healthy scratch)...Vs. Detroit (Sept. 20): Inactive (healthy scratch)...Vs. Pittsburgh (Oct. 3): Inactive (healthy scratch)...At San Francisco (Sept. 26): Inactive (healthy scratch)...At San Francisco (Healthy scratch)...A Arizona (Oct. 28): Inactive (healthy scratch).

### LA'DARIUS HAMILTON'S NFL REGULAR-SEASON DEFENSIVE STATISTICS

							TACKL	.ES			IN	ITERC	EPT		S							<b>S</b> 1	1		MI	SC
YEAR	TEAM	GP	GS	ТΚ	S	A TI	FL YDS	SK	YDS	QBH	NO	YDS	LG	TD	PD	FF	FR	TD	YDS	ΤK	S	Α	FF	FR	S	Α
2021	Packers	3	0	0	0	0	0 0	0.0	0.0	1	0	0	0	0	0	0	0	0	0	0	0	0	0	0	0	0
NFL TO	DTALS	3	0	0	0	D	0 0	0.0	0.0	1	0	0	0	0	0	0	0	0	0	0	0	0	0	0	0	0

# 2021 GXG REGULAR SEASON (BUCCANEERS/PACKERS)

DATE	OPPONENT	P/S	TK S A SK YDS INT PD FF FR TD
09/09	Cowboys		DID NOT PLAY
			Went from Buccaneers to
			Packers.
09/20	Lions		ON INACTIVE LIST
09/26	at 49ers		ON INACTIVE LIST
10/03	Steelers		ON INACTIVE LIST
10/10	at Bengals	Р	0 0 0 0 0 0 0 0 0 0 0 0 0
10/17	at Bears	Р	0 0 0 0 0 0 0 0 0 0 0 0 0 0 0 0 0 0 0 0
10/24	Washington	Р	0 0 0 0 0 0 0 0 0 0 0 0 0
10/28	at Cardinals		INACTIVE
2021 T	OTALS	3-0	0000.00.0000000000



- » Spent the first five weeks of the 2020 regular season on the Packers' practice squad before being placed on injured reserve-
- Was selected by the Packers with the second of three picks in the sixth round (No. 208 overall) of the 2020 NFL Draft.
   Was selected by the Packers with the second of three picks in the sixth round (No. 208 overall) of the 2020 NFL Draft.
   Started 49 games at center over four years at Oregon, earning second-team All-Pacific-12 honors from *The Associated Press*
- his final two seasons and honorable mention from the conference's coaches all four seasons.

2021 SEASON: Has appeared in three games...Dressed, but did not play in three games and has been inactive (healthy scratch) for two games (Weeks 1-2)...At New Orleans (Sept. 12): Inactive (healthy scratch)...Vs. Detroit (Sept. 20): Inactive (healthy scratch)...At San Francisco (Sept. 26): Was active on gameday for the first time in his career, but did not see any action...Vs. Pittsburgh (Oct. 3): Was active for the second straight week, but did not play...At Cincinnati (Oct. 10): Made his NFL debut, appearing on nine plays on special teams...At Chicago (Oct. 17): Played on one snap on special teams...Vs. Washington (Oct. 24): Dressed, but did not see any action....At Arizona (Oct. 28): Appeared on three plays on special teams..

# JAKE HANSON'S NFL REGULAR-SEASON STATISTICS

DATE	TEAM	GP	GS
2021	Packers	3	0
NFL TO	OTALS	3	0

DATE	OPPONENT	P/S		W/L	SCORE
09/12	at Saints		ON INACTIVE LIST	L	3-38
09/20	Lions		ON INACTIVE LIST	W	35-17
09/26	at 49ers		DID NOT PLAY (NON-INJURY)	W	30-28
10/03	Steelers		DID NOT PLAY (NON-INJURY)	W	27-17
10/10	at Bengals	Р		W	25-22+
10/17	at Bears	Р		W	24-14
10/24	Washington		DID NOT PLAY (NON-INJURY)	W	24-10
10/28	at Cardinals	Р		W	24-21
2021 TO	TALS	3-0		7-1	
· · Overtire					



- » Made his NFL debut in Week 3 of 2021 at San Francisco.
- Signed by Green Bay as an undrafted free agent on May 14, 2021.
   Played his graduate season at Iowa (2020), starting all eight games at defensive tackle after spending three seasons at Northern Illinois (2017-19), where he appeared in 39 games with 29 starts.

2021 SEASON: Has played in two games as a reserve...At New Orleans (Sept. 12): Inactive (healthy scratch)...Vs. Detroit (Sept. 20): Inactive (healthy scratch)...At San Francisco (Sept. 26): Made his NFL debut, playing four snaps on special teams...Vs. Pritsburgh (Oct. 3): Played on three defensive snaps, the first defensive action of his career, and also saw three snaps on special teams...At Chicago (Oct. 17): Inactive (healthy scratch)...Vs. Washington (Oct. 24): Inactive (healthy scratch)...Vs. Washington (Not. 24): Inactive (healthy scratch)....Vs. Washington (Not. 24): Inactive (healthy scratch)...Vs.

# JACK HEFLIN'S NFL REGULAR-SEASON DEFENSIVE STATISTICS

						1	ACKL	.ES			IN	ITERC	EPT		IS							ST			MI	SC
YEAR	TEAM	GP	GS	TK	S /	TFL	YDS	SK	YDS	QBH	NO	YDS	LG	TD	PD	FF	FR	TD	YDS	TK	S	Α	FF	FR	S	Α
2021	Packers	2	0	0	0 0	0 0	0	0.0	0.0	0	0	0	0	0	0	0	0	0	0	0	0	0	0	0	0	0
NFL TO	DTALS	2	0	0	0 0	0 0	0	0.0	0.0	0	0	0	0	0	0	0	0	0	0	0	0	0	0	0	0	0



Ht: 5-10 | Wt: 214 | Born: August 18, 1998 | NFL Games Played/Started: 8/0 | Acquired: D7-21

#### AT A GLANCE

- » Selected by the Packers in the seventh round (No. 256 overall) of the 2021 NFL Draft, the first RB drafted out of Mississippi State by Green Bay since Ode Burrell (third round) in 1964.
- 33 As a senior in 2020, set the single-game school record for receiving yards by an RB with 158 at LSU and tied the school mark for catches in a game (WR Eric Moulds, 1995) with 15 at Kentucky. Earned first-team All-Southeastern Conference honors from *The Associated Press* as a junior in 2019 after posting a career-33
- high 1,350 rushing yards (No. 4 in school history) and a career-best 10 rushing TDs. Registered four 150-yard rushing games as a junior, the most in a single season in school history, and was the lone running
- 33 back in the SEC to average 100-plus rushing yards per game (103.9) in 2019.

2021 SEASON: Has appeared in all eight games, seeing time on offense and special teams... Has posted 24 rushing yards on 10 2021 SEASON: Has appeared in all eight games, seeing time on offense and special teams...Has posted 24 rushing yards on 10 carries (2.4 avg.), one reception for 5 yards, 10 kickoff return yards for 199 yards (19.9 avg.) and one tackle on special teams...Was placed on injured reserve (knee) on Nov. 1...At New Orleans (Sept. 12): Rushed for 14 yards on five carries (2.8 avg.) in his NFL debut along with two kickoff roturns for 29 yards (14.5 avg.)...Vs. Detroit (Sept. 20): Returned two kickoffs for 60 yards (30.0 avg.), highlighted by a career-long 41-yarder out to the Green Bay 44 midway through the second quarter that helped set up a 1D drive. The return was the longest by a Green Bay rookie since WR Ty Montgomery's 46-yard return at Chicago on Sept. 13, 2015. Added two carries for 8 yards (4.0 avg.)...At San Francisco (Sept. 26): Posted one kickoff return for 21 yards...Vs. Pittsburgh (Oct. 3): Returned two kickoffs or 37 yards (18.5 avg.)...At Clicinanti (Oct. 10): Posted his first career reception, a 5-yard pickup on a screen from OB Aaron Rodgers on the opening drive of the game, and one kickoff return for 16 yards...At Chicago (Oct. 17): Played 11 snaps on special teams, carried the ball three times for 2 yards (0.7 avg.)...At Arizona (Oct. 28): Played six snaps on special teams, returning one kickoff return for 13 yards midway through the third quarter, but sustained a significant knee injury on the play that would sideling but for the game remainder of the game. would sideline him for the remainder of the game.

KYLI	KYLIN HILL'S NFL REGULAR-SEASON RUSHING/RECEIVING STATISTICS														
						REC	EIVING								
DATE	TEAM	GP	GS	NO.	YDS.	AVG.	LG	TD	NO.	YDS.	AVG.	LG	TD		
2021	Packers	8	0	10	24	2.4	8	0	1	5	5.0	5	0		
NFL T	OTALS	8	0	10	24	2.4	8	0	1	5	5.0	5	0		

### KYLIN HILL'S NFL REGULAR-SEASON RETURN STATISTICS

			KICKOFF	RETURNS					PUNT RETU	JRNS		
DATE	TEAM	RET.	YDS.	AVG.	LG	TD	NO.	FC	YDS.	AVG.	LG	TD
2021	Packers	10	199	19.9	41	0	0	0	0	0.0	0	0
NFL T	DTALS	10	199	19.9	41	0	0	0	0	0.0	0	0

### SINGLE-GAME HIGHS: RUSHING/RECEIVING

Rush Attempts	5 at New Orleans Saints, Sep 12, 2021	All-Purpose Yards	68 vs. Detroit Lions, Sep 20, 2021
Rushing Yards	3 vs. Washington Football Team, Oct 24, 2021 14 at New Orleans Saints, Sep 12, 2021	Kickoff Returns	43 at New Orleans Saints, Sep 12, 2021 2 vs. Pittsburgh Steelers, Oct 03, 2021
	8 vs. Detroit Lions, Sep 20, 2021		2 vs. Detroit Lions, Sep 20, 2021
Longest Runs	8 at New Orleans Saints, Sep 12, 2021		1 more at 2.
	5 vs. Detroit Lions, Sep 20, 2021	Kickoff Return Yards	60 vs. Detroit Lions, Sep 20, 2021
Longest Receptions	5 at Cincinnati Bengals, Oct 10, 2021		37 vs. Pittsburgh Steelers, Oct 03, 2021
		Longest Kickoff Return	41 vs. Detroit Lions, Sep 20, 2021
			23 at Chicago Bears, Oct 17, 2021

		, i		RU	SHING				REC	EIVING		
DATE	OPPONENT	P/S	NO.	YDS.	AVG.	LG	TD	NO.	YDS.	AVG.	LG	TD
09/12	at Saints	Р	5	14	2.8	8	0	0	0	0.0	0	0
09/20	Lions	Р	2	8	4.0	5	0	0	0	0.0	0	0
09/26	at 49ers	Р	0	0	0.0	0	0	0	0	0.0	0	0
10/03	Steelers	Р	0	0	0.0	0	0	0	0	0.0	0	0
10/10	at Bengals	Р	0	0	0.0	0	0	1	5	5.0	5	0
10/17	at Bears	Р	0	0	0.0	0	0	0	0	0.0	0	0
10/24	Washington	Р	3	2	0.7	3	0	0	0	0.0	0	0
10/28	at Cardinals	Р	0	0	0.0	0	0	0	0	0.0	0	0
2021 TO	TALS	8-0	10	24	2.4	8	0	1	5	5.0	5	0

2021	ONG RECO	LAN OL													
				KICKOFF	RETURI	NS			P	UNT RET	URNS				
DATE	OPPONENT	P/S	RET	YDS	AVG	LG	TD	NO	FC	YDS	AVG	LG	TD	W/L	SCORE
09/12	at Saints	Р	2	29	14.5	17	0	0	0	0	0.0	0	0	L	3-38
09/20	Lions	Р	2	60	30.0	41	0	0	0	0	0.0	0	0	W	35-17
09/26	at 49ers	Р	1	21	21.0	21	0	0	0	0	0.0	0	0	W	30-28
10/03	Steelers	Р	2	37	18.5	21	0	0	0	0	0.0	0	0	W	27-17
10/10	at Bengals	Р	1	16	16.0	16	0	0	0	0	0.0	0	0	W	25-22+
10/17	at Bears	Р	1	23	23.0	23	0	0	0	0	0.0	0	0	W	24-14
10/24	Washington	Р	0	0	0.0	0	0	0	0	0	0.0	0	0	W	24-10
10/28	at Cardinals	Р	1	13	13.0	13	0	0	0	0	0.0	0	0	W	24-21
2021 T	OTALS	8-0	10	199	19.9	41	0	0	0	0	0.0	0	0	7-1	
+ - Over	time														



- Last name is pronounced John Charles.
- Named a first team All American by the Walter Camp Football Foundation, second-team All American by Sporting News and PFF College and third-team All-American by Phil Steele's College Football after leading the nation with 17 passes defensed in 33 2020
- » Also earned first-team All-Sun Belt honors, was named PFF's Sun Belt Player of the Year and was a semifinalist for the Bednarik Award (nation's top defender) and the Thorpe Award (nation's top defensive back) as a senior. Appeared in all 14 games with 13 starts at cornerback in 2019 and was named third team All Sun Belt by PFF College. 33
- »
- Saw action in 24 games over his first two seasons (2017-18), contributing on special teams and as the third cornerback. Named second team All Broward County by the *Miami Herald* as a senior at Miramar (Fla.) High School and was selected to » represent Broward County in the 2015 Dade vs. Broward all star game.

2021 SEASON: Has played in six games as a reserve and has logged a solo tackle on defense and two tackles on special teams ... At New Orleans (Sept. 12): Inactive (healthy scratch)... Vs. Detroit (Sept. 20): Inactive (healthy scratch)... At San Francisco (Sept. 26): Made his NFL debut, playing 14 snaps on special teams ... Vs. Pittsburgh (Oct. 3): Played on six defensive snaps, 12 special teams snaps and logged his first career solo tackle on defense... At Cincinnati (Oct. 10): Played on one defensive snap and on 15 special teams snaps, recording one special teams tackle (assist)... At Chicago (Oct. 17): Played on three defensive snaps and on 15 special teams snaps, logging a solo tackle on special teams....Vs. Washington (Oct. 24): Played on 12 defensive snaps and on 10 special teams snaps... At Arizona (Oct. 28): Appeared on 15 special teams snaps.

# SHEMAR JEAN-CHARLES' NFL REGULAR-SEASON DEFENSIVE STATISTICS

							TACKL	.ES			IN	ITERC	EPT		S							<b>S</b> 1			MI	SC
YEAR	TEAM	GI	P GS	TK	S	TFL	YDS	SK	YDS	QBH	NO	YDS	LG	TD	PD	FF	FR	TD	YDS	TK	S	Α	FF	FR	S	Α
2021	Packers	(	60	1	1 (	) (	0	0.0	0.0	0	0	0	0	0	0	0	0	0	0	2	1	1	0	0	0	0
NFL T	DTALS		6 O	1	1	) (	0	0.0	0.0	0	0	0	0	0	0	0	0	0	0	2	1	1	0	0	0	0

DATE	OPPONENT	P/S	TKSA SK	YDS	INT F	D	FF	FR	TD
09/12	at Saints		ON	INAC	TIVE	LIS	ST		
09/20	Lions		ON	INAC <sup>®</sup>	TIVE	LIS	ST		
09/26	at 49ers	Р	0000.0	0.0	0	0	0	0	0
10/03	Steelers	Р	1100.0	0.0	0	0	0	0	0
10/10	at Bengals	Р	0000.0	0.0	0	0	0	0	0
10/17	at Bears	Р	0000.0	0.0	0	0	0	0	0
10/24	Washington	Р	0000.0	0.0	0	0	0	0	0
10/28	at Cardinals	Р	0000.0	0.0	0	0	0	0	0
2021 T	OTALS	6-0	1100.0	0.0	0	0	0	0	0



Ht: 6-5 | Wt: 311 | Born: December 26, 1995 | NFL Games Played/Started: 37/35 | Acquired: D2-19

# AT A GLANCE

- Was selected to his first career Pro Bowl last season, becoming just the third offensive lineman in team history to be named to the Pro Bowl within his first two seasons in the NFL (Derel Teteak, 1952; Charley Brock, 1940). Started games at three different positions in 2020 (12 at LG, three at C, one at RT), becoming the first Green Bay offensive lineman to start a game at guard, center and tackle in the same season since the 1970 AFL-NFL merger.
- 33
- » Was part of a line that allowed one sack or zero sacks in a league-best 13 games last season, tied for the most in a season in team history (2004)
- Was named to the PFWA All-Rookie team in 2019, only the second Packers guard to be selected since 1974 (Daryn Colledge,
- 2006), after appearing in all 16 games with 14 starts at L6. Helped clear the way for RB Aaron Jones, who posted 1,084 rushing yards and a career-best 16 rushing TDs, which was tied for the NFL lead in 2019 and was the second most in team history behind only FB Jim Taylor (19 in 1962).

2021 SEASON: Has started five games at LT (Weeks 1-2, 6-8) and was inactive (ankle) in Weeks 3-5...At New Orleans (Sept. 12): 2021 SEASON: Has started five games at LT (Weeks 1-2, 6-8) and was inactive (ankle) in Weeks 3-5. .At New Orleans (Sept. 12): Started at LT for the first time in his career and appeared on all 55 rangs. Made a tackle of CB Paulson Adebo at the New Orleans 40 early in the third quarter on a OB Aaron Rodgers interception...Vs. Detroit (Sept. 20): Started at LT and played all 65 snaps. protecting Rodgers as he connected on 22 of 27 passes for 255 yards and four TDs with no INTs (145.6 rating)...At San Francisco (Sept. 26): Inactive due to an ankle injury, his first NFL game missed due to injury as his streak of 34 consecutive games played came to an end...Vs. Pittsburgh (Oct. 3): Inactive (ankle)...At Clincinnati (Oct. 10): Inactive (ankle)...At Chicago (Oct. 17): Started at LT and played all 55 snaps, hepticing Rodgers as he threw for 274 yards and three TDs with no INTs (127.6 rating)...At Arizona (Oct. 28): Started at LT and played all 57 anass, protecting Rodgers as he threw for 274 yards and three TDs with no INTs (127.6 rating)...At Arizona (Oct. 28): Started at LT and played all 37 snaps, protecting Rodgers as he twas scaked just once on the evening as the Packers racked up 151 crisbing vards on 34 carries (4 avn). up 151 rushing yards on 34 carries (4.4 avg.).

ELG.	TON JENI	KINS' NFL	. REG	GULAR-SEASON STATISTICS
DATE	TFAM	GP	GS	
DATE	TEAM	ur	uə	
2019	Packers	16	14	
2020	Packers	16	16	
2021	Packers	5	5	
NFL T	OTALS	37	35	

ELG1	TON JENH	(INS' NFL	L POS	TSEASON STATISTICS
DATE	TEAM	GP	GS	
2019	Packers	2	2	
2020	Packers	2	2	
NFL T	OTALS	4	4	

NFL debut: at Chicago, 9/5/19 NFL first start: vs. Denver, 9/22/19

CAREER TRANSACTIONS 2019 - Selected by Green Bay Packers in the second round (44th overall) of '19 NFL Draft, April 26...Signed first contract, May 13.



Ht: 5-9 | Wt: 208 | Born: December 2, 1994 | NFL Games Played/Started: 62/50 | Acquired: D5b-17

# AT A GLANCE

- Is one of only two players in NFL history to post 3,000-plus rushing yards (3,364) and 35-plus rushing TDs (37) with an average of 5.00-plus yards per carry (5.17) in their first four seasons, joining RB Jim Brown (1957-60).
- 33
- 33
- Average of 5.00° pilos parts per carry (5.17) in their instruction seasons, pointing HS and point (1537-60). Among RBs with 700° pilos career carries, ranks No. 6 in league history with an average of 5.07 yards per carry. Ranks No. 3 in the NFL in rushing TDs (28) and No. 2 in total TDs (37) since 2019. Is one of only three players in the NFL to post 2,000° plus rushing yards and 25° plus rushing TDs over the past two seasons (Derrick Henry, Dalvin Cook). Became the first Packer to hit those marks over a two-season span since FB Jim Taylor » 1962-63)
- Ranked No. 4 in the NFL with 37 rushing TDs from 2017-20, the most in franchise history by a player in his first four seasons »
- Hanked No. 4 in the NFL with 37 rushing TDs from 2017-20, the most in tranchise history by a player in his first four seasons in the league (Taylor, 33). Ranked No. 4 in the league in rushing yards with a career-high 1,104 yards and nine TDs on 201 carries (5.49 avg.) last season, setting a single-season franchise mark for yards per carry (min. 200 att.) as he surpassed Taylor's mark of 5.42 yards per carry in 1962 (272-1,474). Was tied for the NFL lead in rushing TDs (16) in 2019, the second most in team history behind only. Taylor (19 in 1962), and was tied for the league lead with 19 total TDs, which tied for the second most in franchise annals behind only RB Ahman Green »
- (20 in 2003).
- 33 Ranked No. 1 in the league in vards per carry (5.47) in 2018 (min. 100 att.), the first Packer to lead the league in the category since the NFL went to a 16-game schedule in 1978
- 33 Among players with 100-plus carries, holds two of the top three single-season marks in team history for yards per carry (5.49 in 2020 and 5.47 in 2018).

2021 SEASON: Has started all eight games and has posted 463 rushing yards and three TDs on 104 carries (4.5 avg.)...Ranks No. 2 on the team with 33 receptions for 237 yards (7.2 avg.) and four TDs (filed for team lead)...Is tied for No. 7 in the league with a team-high seven total TDs and is tied for No. 2 in the NFL among RBs in receiving TDs...Became the only Green Bay RB since 1950 to register four receiving TDs in the first six games of the season...Posted five TDs in the first three games in each of the last two seasons (2020-21), becoming the first Packer since 1950 to register five total TDs and the first Six games of the season...Posted five TDs in the first three games in each of the last two seasons (2020-21), becoming the first Packer since 1950 to register five total TDs and a career-high three TDs along with two receptions for 13 yards (6.5 avg.)...Vs. Detroit (Sept. 20): Caught six passes for 48 yards (8.0 avg.) and a career-high three TDs along with for yards and a TD on 17 carries (3.9 avg.). Became the first Green Bay RB tor egister three receiving TDs in a game and only the third (Jamaal Charles, 2013; Danny Woodhead, 2015) to also have six-plus receptions. With the four total TDs, Jones tied the single-game Lambeau Field record (last by Panthers RB DeAngelo Williams in 2008). It marked his fourth career game with three-plus total TDs, tied with RB Paul Hornung for No. 3 in tam history behind only WR Don Hutson (nine) and EB Jim Taylor (eight)...At San Francisco (Sept. 26): Led the team with 82 rushing yards and a TD on 19 carries (4.3 avg.) along with two receptions for 14 yards (7.0 avg.), bisched for 48 yards on 15 attempts (3.2 avg.) and posted a season-high 51 receiving yards on three catches (17.0 avg.), highlighted by a season-long 26-yard grab over the middle in the third quarter down to the Pittsburgh 11. Posted his first career kickoff return, fielding Chris Boxwell's kick at the Green Bay 15 and returning in 10 yards - 40 yards (1.5 avg.), highlighted by a season-long 26-yard grab

**AARON JONES' NFL REGULAR-SEASON RUSHING/RECEIVING STATISTICS** 

					RUS	SHING				RECI	EIVING		
DATE	TEAM	GP	GS	NO.	YDS.	AVG.	LG	TD	NO.	YDS.	AVG.	LG	TD
2017	Packers	12	4	81	448	5.5	46t	4	9	22	2.4	9	0
2018	Packers	12	8	133	728	5.5	67	8	26	206	7.9	24t	1
2019	Packers	16	16	236	1,084	4.6	56t	16	49	474	9.7	67t	3
2020	Packers	14	14	201	1,104	5.5	77t	9	47	355	7.6	30	2
2021	Packers	8	8	104	463	4.5	57	3	33	237	7.2	26	4
NFL T	DTALS	62	50	755	3,827	5.1	77t	40	164	1,294	7.9	67t	10

### ARON JONES' NFL POSTSEASON RUSHING/RECEIVING STATISTICS

					RUS	SHING				REC	EIVING		
DATE	TEAM	GP	GS	NO.	YDS.	AVG.	LG	TD	NO.	YDS.	AVG.	LG	TD
2019	Packers	2	2	33	118	3.6	23	3	6	31	5.2	9t	1
2020	Packers	2	2	20	126	6.3	60	1	5	21	4.2	14	0
NFL T	OTALS	4	4	53	244	4.6	60	4	11	52	4.7	14	1

# SINGLE-GAME HIGHS: RUSHING/RECEIVING

Rush Attempts	25 at Detroit Lions, Dec 29, 2019	Receiving TDs
	23 at Minnesota Vikings, Dec 23, 2019	
	1 more at 23.	All-Purpose Yards
Rushing Yards	168 vs. Detroit Lions, Sep 20, 2020	
	154 at Minnesota Vikings, Dec 23, 2019	Longest Kickoff Return
Longest Runs	77t vs. Philadelphia Eagles, Dec 06, 2020	Miscellaneous Tackles
	75t vs. Detroit Lions, Sep 20, 2020	Most TDs
Rushing TDs	4 at Dallas Cowboys, Oct 06, 2019	
	3 vs. Carolina Panthers, Nov 10, 2019	Rushing Average
Receptions	7 at Arizona Cardinals, Oct 28, 2021	
	7 at Kansas City Chiefs, Oct 27, 2019	Receiving Average
	1 more at 7.	
Receiving Yards	159 at Kansas City Chiefs, Oct 27, 2019	
	75 at Dallas Cowboys, Oct 06, 2019	
Longest Receptions	67t at Kansas City Chiefs, Oct 27, 2019	
	50 at Kansas City Chiefs, Oct 27, 2019	

3 vs. Detroit Lions, Sep 20, 2021 2 at Kansas City Chiefs, Oct 27, 2019 236 vs. Detroit Lions, Sep 20, 2020 226 at Kansas City Chiefs, Oct 27, 2019 10 vs. Pittsburgh Steelers, Oct 03, 2021 1 at Minnesota Vikings, Dec 23, 2019 4 vs. Detroit Lions, Sep 20, 2021 4 at Dallas Cowboys, Oct 06, 2019 9.7 vs. Miami Dolphins, Nov 11, 2018 9.4 vs. Tennessee Titans, Dec 27, 2020 22.7 at Kansas City Chiefs, Oct 27, 2019 17.0 vs. Pittsburgh Steelers, Oct 03, 2021 ...1 more at 17.0.

# **100-YARD RECEIVING GAMES (1): REGULAR-SEASON**

DATE	TEAM	NO.	YDS.	AVG.	LG	TD
10/27/19	at Chiefs	7	159	22.7	67t	2
100-YA	RD RUSHING GAM	IES (12): REGULA	R-SEASON			
DATE	TEAM	ATT.	YDS.	AVG.	LG	TD
10/08/17	at Cowboys	19	125	6.6	22	1
10/22/17	SAINTS	17	131	7.7	46t	1
11/11/18	DOLPHINS	15	145	9.7	67	2
09/15/19	VIKINGS	23	116	5.0	15	1
10/06/19	at Cowboys	19	107	5.6	18t	4
12/08/19	WASHINGTON	16	134	8.4	42	1
12/23/19	at Vikings	23	154	6.7	56t	2
12/29/19	at Lions	25	100	4.0	14	0
09/20/20	LIONS	18	168	9.3	75t	2
12/06/20	EAGLES	15	130	8.7	77t	1
12/19/20	PANTHERS	20	145	7.3	46	1
10/10/21	at Bengals	14	103	7.4	57	0

NFL debut: at Atlanta, 9/17/17 First NFL start: at Dallas, 10/8/17 First NFL touchdown: vs. Chicago, 9/28/17 (2-yard run) First NFL 100-yard game: at Dallas, 10/8/17 (125 yards)

CAREER TRANSACTIONS 2017 - Selected by Green Bay Packers as second of two choices in the fifth round (182nd overall) of '17 NFL Draft, April 29 (free agency compensatory pick)...Signed first contract, May 5.

		, i		RU	SHING				REC	EIVING		
DATE	OPPONENT	P/S	NO.	YDS.	AVG.	LG	TD	NO.	YDS.	AVG.	LG	TD
09/12	at Saints	S	5	9	1.8	3	0	2	13	6.5	7	0
09/20	Lions	S	17	67	3.9	9	1	6	48	8.0	13	3
09/26	at 49ers	S	19	82	4.3	12	1	2	14	7.0	11	0
10/03	Steelers	S	15	48	3.2	15	0	3	51	17.0	26	0
10/10	at Bengals	S	14	103	7.4	57	0	4	6	1.5	5	0
10/17	at Bears	S	13	76	5.8	28	0	4	34	8.5	12t	1
10/24	Washington	S	6	19	3.2	9	0	5	20	4.0	10	0
10/28	at Cardinals	S	15	59	3.9	16	1	7	51	7.3	19	0
2021 TO	021 TOTALS		104	463	4.5	57	3	33	237	7.2	26	4



- Last name is pronounced kee-kee.
- » In 2020, tied for No. 3 on the team with four sacks and finished No. 4 with eight QB hits, leading Green Bay's defensive linemen in both categories.
- Played in 14 games as a rookie in 2019 and posted 11 tackles (seven solo) and a QB pressure. Also saw action in both playoff contests and recorded three tackles (all solo), including a tackle for a loss. 33
- » Moved into the starting lineup early in his sophomore campaign and went on to start the final 35 games of his career. Did not miss a game at Texas A&M, appearing in all 52 contests from 2015-18.
- Started all 13 games for the Aggies as a senior in 2018 and led the team with a career-high seven sacks. Ranked No. 2 on the team with a career-best 11 tackles for a loss.
- » Earned all-state honors as a senior at George Ranch High School in Richmond, Texas, after recording 60 tackles, 10 tackles for a loss and five sacks.

2021 SEASON: Has played in all eight games with six starts at DE, logging 19 tackles (eight solo), 2.5 sacks (No. 4 on the team), a forced fumble, two QB hits and a PD...At New Orleans (Sept. 12): Started and played 31 snaps, logging two tackles (both assists)...Vs. Detroit (Sept. 20): Started and appeared on 32 defensive snaps and had an assisted tackle... At San Francisco (Sept. 26): Started and played on 42 defensive snaps, logging two tackles (both assisted)...Vs. Pittsburgh (Oct. 3): Recorded a strip-sack on Steelers QB Ben Roethlisberger, which was recovered by DL Kenny Clark, his first sack of the season and the second forced fumble of his career. The turnover gave Green Bay the ball at the Steelers' 2-3 yard line, which led to a Packers TD to extend their lead to 14-7 early in the second quarter. Also added a PD...At Cincinnati (Oct. 10): Played on 31 snaps and logged two tackles (both assisted) assisted)...Vs. Washington (Oct. 24): Started and logged a career-high six tackles (four solo) and had 1.5 sacks on Washington QB Taylor Heinicke. It was the third game of bis career daying 15-40 sacks of his career having 1.5-plus sacks...At Arizona (Oct. 28): Appeared on nine snaps, logging a tackle before exiting with a concussion.

### KINGSLEY KEKE'S NFL REGULAR-SEASON DEFENSIVE STATISTICS

							T/	CKL	E <b>S</b>			IN	TERC	EPT	101	IS							ST			MI	SC
YEAR	TEAM	GP	GS	TK	S	A	TFL	YDS	SK	YDS	QBH	NO	YDS	LG	TD	PD	FF	FR	TD	YDS	TK	S	Α	FF	FR	S	Α
2019	Packers	14	0	10	3	7	0	0	0.0	0.0	1	0	0	0	0	0	0	0	0	0	0	0	0	0	0	0	0
2020	Packers	15	9	21	12	9	3	21	4.0	27.0	8	0	0	0	0	2	1	0	0	0	0	0	0	0	0	0	0
2021	Packers	8	6	19	8	11	1	13	2.5	23.0	2	0	0	0	0	1	1	0	0	0	0	0	0	0	0	0	0
NFL T	OTALS	37	15	50	23	27	4	34	6.5	50.0	11	0	0	0	0	3	2	0	0	0	0	0	0	0	0	0	0

# KINGSLEY KEKE'S NFL POSTSEASON DEFENSIVE STATISTICS

							T/	ACKL	.ES			IN	ITERC	EPT		S							<b>S</b> 1	1		MI	SC
YEAR	TEAM	GP	GS	ΤK	S	A	TFL	YDS	SK	YDS	QBH	NO	YDS	LG	TD	PD	FF	FR	TD	YDS	TK	S	Α	FF	FR	S	Α
2019	Packers	2	0	3	2	1	1	1	0.0	0.0	0	0	0	0	0	0	0	0	0	0	0	0	0	0	0	0	0
NFL TO	TALS	2	0	3	2	1	1	1	0.0	0.0	0	0	0	0	0	0	0	0	0	0	0	0	0	0	0	0	0

# SINGLE-GAME HIGHS: DEFENSIVE

Total Tackles	6 vs. Washington Football Team, Oct 24, 2021 5 at Tampa Bay Buccaneers, Oct 18, 2020
Sacks	2.0 vs. Philadelphia Eagles, Dec 06, 2020 2.0 at New Orleans Saints, Sep 27, 2020
Passes Defensed	1 vs. Pittsburgh Steelers, Oct 03, 2021 1 at Detroit Lions, Dec 13, 2020 1 more at 1.

Forced Fumbles Tackles For Loss

1 at New Orleans Saints, Sep 27, 2020 2 vs. Philadelphia Eagles, Dec 06, 2020 1 vs. Washington Football Team, Oct 24, 2021 ...1 more at 1.

NFL debut: vs. Denver, 9/22/19 First NFL start: at Minnesota, 9/13/20 First NFL sack: at New Orleans. 9/27/20 (D.Brees)

CAREER TRANSACTIONS 2019 - Selected by Green Bay Packers in the fifth round (150th overall) of '19 NFL Draft, April 27...Signed first contract, May 3.

2021	GXG REGUL	AR SEAS	5ON	(PAC	KEF	lS)				
DATE	OPPONENT	P/S	TK S	A SK	YDS	INŤ	PD	FF	FR	TD
09/12	at Saints	S	20	2 0.0	0.0	0	0	0	0	0
09/20	Lions	S	10	1 0.0	0.0	0	0	0	0	0
09/26	at 49ers	S	20	2 0.0	0.0	0	0	0	0	0
10/03	Steelers	S	11	0 1.0	6.0	0	1	1	0	0
10/10	at Bengals	Р	20	2 0.0	0.0	0	0	0	0	0
10/17	at Bears	S	43	1 0.0	0.0	0	0	0	0	0
10/24	Washington	S	64	2 1.5	17.0	0	0	0	0	0
10/28	at Cardinals	P	10	1 0.0	0.0	0	0	0	0	0
2021 T	OTALS	8-6	198	11 2.5	23.0	0	1	1	0	0



- Signed by the Packers as a free agent on July 29, 2021. Has played in 104 regular-season games with 47 starts with the Tennessee Titans (2016-20) and the Philadelphia Eagles (2012-15). Has started 30 games at RT, four at LT, four at RG, two at LG and seven as an extra tight end. 33
- (2012-13). How so that us of gaines at n.y. tour at L1, four at N0, two at L0 and severe as an extra duplication. So that us at the severe as an extra duplication of the first time in his career in 2020, helping RB Derrick Henry lead the NFL and set a team record with 2,027 rushing yards. Was part of a line that helped Tennessee rank No. 2 in the NFL in rushing offense (168.1 ypg) and tied for No. 2 in total offense (396.4 ypg).
  "Was originally selected by the Eagles in the fifth round (No. 153 overall) of the 2012 NFL Draft.

2021 SEASON: Has appeared in four games on special teams...At New Orleans (Sept. 12): Appeared on one snap on special teams in his Green Bay debut...VS. Detroit (Sept. 20): Played five snaps on special teams (extra points)...At San Francisco (Sept. 26): Appeared on six plays on special teams...VS. Pitsburgh (Oct. 3): Played six snaps on special teams...At Cincinnati (Oct. 10): Dressed, but did not see any action after being limited during the week (illness/back)...At Cincago (Oct. 17): Inactive (back)...VS. Washington (Oct. 24): Inactive (back)... At Arizona (Oct. 28): Inactive (back).

# **DENNIS KELLY'S NFL REGULAR-SEASON STATISTICS**

DATE	TEAM	GP	GS
2012	Eagles	13	10
2014	Eagles	3	3
2015	Eagles	14	2
2016	Titans	16	6
2017	Titans	16	1
2018	Titans	11	5
2019	Titans	15	4
2020	Titans	16	16
2021	Packers	4	0
NFL TO	OTALS	108	47
NILIC	UTALO	100	47

# DENNIS KELLY'S NFL POSTSEASON STATISTICS

DATE TEAM GP GS
2017 Titans 2 0
2019 Titans 3 0
2020 Titans 1 1
NFL TOTALS 6 1

NFL debut: at Arizona, 9/23/2012 First NFL start: vs. Atlanta. 10/28/2012 First NFL TD: vs. Jacksonville, 11/24/2019 (R. Tannehill)

# CAREER TRANSACTIONS

Originally selected by the Philadelphia Eagles in the fifth round (153rd overall) of the 2012 NFL Draft.

- Traded by the Eagles to the Titans in exchange for wide receiver Dorial Green-Beckham on Aug. 16, 2016.

- Signed as a free agent with Green Bay Packers, July 29.



Ht: 6-3 | Wt: 200 | Born: May 5, 1995 | NFL Games Played/Started: 44/39 | Acquired: D2a-17

#### AT A GLANCE

- Tied for No. 1 on the Packers with six interceptions from 2018-20 (Darnell Savage).
- » Among NFL cornerbacks who played 500-plus snaps during the 2020 regular season, was targeted the sixth-fewest times (51) and had the eighth-fewest burns with 32 (occurs when a targeted defensive player allows a completed pass), according to Sportradar.
- Appeared in 15 games with 14 starts in 2019 and posted career highs across the board with 59 tackles (45 solo), a sack, a team-leading five INTs (tied for No. 4 in the NFL) and 18 passes defensed (No. 2 on the team).
   Played in 15 games with 11 starts in his first two seasons (2017-18), recording 53 tackles (39 solo), an interception, two
- Played in all 48 games with 35 starts in his four seasons at Washington and registered 165 tackles (107 solo), 8½ tackles for a loss, six interceptions, 28 passes defensed, two forced fumbles and two fumble recoveries. Earned honorable mention All-
- Pacific-12 recognition as a junior and senior. Won the Tyee Sports Council Community Service Award at the team's postseason banquet and was an honorable mention Academic All-Pac-12 selection in 2016.

2021 SEASON: Has started in all three games that he has played, recording 10 tackles (seven solo), a PD and a QB hit...At New Orleans (Sept. 12): Started and played 56 of 60 snaps, posting one solo tackle...Vs. Detroit (Sept. 20): Started and played on 56 defensive snaps, logging a PD and a QB hit...At San Francisco (Sept. 26): Inactive (illness)...Vs. Pittsburgh (Oct. 3): Inactive (concussion)...At Cincinnati (Oct. 10): Returned to the starting lineup and recorded five tackles (four solo) on 42 snaps of work...At Chicago (Oct. 17): Inactive (shoulder)...Vs. Washington (Oct. 24): Inactive (shoulder)...At Arizona (Oct. 28): Inactive (shoulder)...At Arizona (Incine (Shoulder)

#### **REGULAR-SEASON COMPARISON: DEFENSIVE - KANSAS CITY CHIEFS**

			1	<b>FACKLES</b>								I	MISC	
DATE OPP	W/L	GP/GS	TOT	SOLO	ASST	SACK	YDS.	INT	TFL	PD	QBH	TD	FF	FR
10/27/19 GB@KC	W	S	5	5	0	0.0	0.0	0	0	0	0	0	0	0
TOTALS	1/0	1/1	5	5	0	0.0	0.0	0	0	0	0	0	0	0

# **KEVIN KING'S NFL REGULAR-SEASON DEFENSIVE STATISTICS**

						_	TA	CKLE	s			IN	TERC	FPT		IS	_	_	_		_		ST			MI	SC.
YEAR	TEAM	GP	GS	TK	S	A	TFL	YDS	SK	YDS	QBH	NO	YDS	LG		PD	FF	FR	TD	YDS	TK	_	-	FF	FR	S	A
2017	Packers	9	5	27	21	6	1	4	0.0	0.0	0	0	0	0	0	5	0	0	0	0	1	1	0	0	0	0	0
2018	Packers	6	6	16	13	3	1	2	0.0	0.0	0	1	0	0	0	2	0	1	0	0	1	1	0	0	0	0	0
2019	Packers	15	14	66	56	10	3	4	1.0	2.0	0	5	54	39	0	15	1	0	0	0	0	0	0	0	0	0	0
2020	Packers	11	11	57	45	12	0	0	0.0	0.0	1	0	0	0	0	5	1	1	0	48	0	0	0	0	0	0	0
2021	Packers	3	3	10	7	3	0	0	0.0	0.0	1	0	0	0	0	1	0	0	0	0	0	0	0	0	0	0	0
NFL T	DTALS	44	39	176	142	34	5	10	1.0	2.0	2	6	54	39	0	28	2	2	0	48	2	2	0	0	0	0	0

### KEVIN KING'S NFL POSTSEASON DEFENSIVE STATISTICS

							т	ACKI	56			IN	TFRC	EDT		8							<b>C</b> 1	-		MI	90
YEAR	TEAM	GP	GS	ТК	S	A		YDS		YDS	OBH			_			FF	FR	TD	YDS	ТК	S	A	FF	FR	S	A
2019	Packers	2	2	6	6	0	0	0	0.0				-									0	_			0	
2020	Packers	2	2	12	9	3	1	3	0.0	0.0	0	0	0	0	0	0	0	0	0	0	0	0	0	0	0	0	0
NFL T	DTALS	4	4	18	15	3	1	3	0.0	0.0	0	0	0	0	0	2	0	0	0	0	0	0	0	0	0	0	0

# SINGLE-GAME HIGHS: DEFENSIVE

Total Tackles	10 at Chicago Bears, Jan 03, 2021	Tackles For Loss	1 at Minnesota Vikings, Dec 23, 2019
	8 vs. Denver Broncos, Sep 22, 2019		1 vs. Carolina Panthers, Nov 10, 2019
	1 more at 8.		4 more at 1.
Sacks	1.0 at Chicago Bears, Sep 05, 2019	Interceptions	1 at Minnesota Vikings, Dec 23, 2019
Passes Defensed	4 vs. Philadelphia Eagles, Sep 26, 2019		1 at New York Giants, Dec 01, 2019
	3 vs. Chicago Bears, Nov 29, 2020		4 more at 1.
	1 more at 3.	Interception Return Yards	39 at Minnesota Vikings, Dec 23, 2019
Forced Fumbles	1 vs. Carolina Panthers, Dec 19, 2020		15 at Dallas Cowboys, Oct 06, 2019
	1 at Dallas Cowboys, Oct 06, 2019	Special Teams Tackles	1 vs. San Francisco 49ers, Oct 15, 2018
Fumble Recoveries	1 vs. Carolina Panthers, Dec 19, 2020		1 vs. Chicago Bears, Sep 28, 2017
	1 vs. San Francisco 49ers, Oct 15, 2018		-

NFL debut: vs. Seattle, 9/10/17 First NFL start: vs. Cincinnati, 9/24/17 First NFL interception: vs. San Francisco, 10/15/18 (C.Beathard) First NFL sack: at Chicago, 9/5/19 (M.Trubisky)

# CAREER TRANSACTIONS 2017 - Selected by Green

- Selected by Green Bay Packers as first of two choices in the second round (33rd overall) of '17 NFL Draft, April 28 (pick

obtained from Cleveland along with a fourth-round choice for Packers' first-round pick)...Signed first contract, May 11...Placed on injured reserve (shoulder), Dec. 6. 2018 - Placed on injured reserve (hamstring), Dec. 5.

2021	GXG REGU	LAR SEA	SON (PACKERS)
DATE	OPPONENT	P/S	TK S A SK YDS INT PD FF FR TD
09/12	at Saints	S	1100.0 0.0 0 0 0 0 0
09/20	Lions	S	4220.0 0.0 0 1 0 0 0
09/26	at 49ers		ON INACTIVE LIST
10/03	Steelers		ON INACTIVE LIST
10/10	at Bengals	S	5410.0 0.0 0 0 0 0 0
10/17	at Bears		ON INACTIVE LIST
10/24	Washington		ON INACTIVE LIST
10/28	at Cardinals		ON INACTIVE LIST
2021 T	OTALS	3-3	10730.00.0001000



Ht: 6-3 | Wt: 313 | Born: November 4, 1994 | NFL Games Played/Started: 50/18 | Acquired: FA-18

### AT A GLANCE

Played in 50 games with 18 starts over three-plus seasons (2018-21), recording 104 tackles (53 solo), six tackles for a loss, 11/2

- sacks, three QB hits, a pass defensed, a forced fumble and a fumble recovery. Set career highs in 2019 in games played (16), games started (10), tackles (36), tackles for a loss (four), sacks (1½), forced fumbles (one) and fumble recoveries (one). Also started both postseason contests and led the defensive line with seven tackles (four solo)
- 33 Played in 40 games over four seasons at Northwestern, starting the final 39 contests for the Wildcats. Racked up 101 tackles
- (46 solo), 18½ tackles for a loss, 3½ sacks, three passes defensed and two forced fumbles. Started all 13 games at DT as a senior, serving as a captain and earning honorable mention All-Big Ten recognition as he helped the Wildcats rank No. 9 in the NCAA in run defense (107.7 ypg).

2021 SEASON: Has played in seven games, totaling 12 tackles (five solo)...Was placed on the reserve-COVID-19 list on Sept. 28 prior to the Week 4 matchup vs. Pittsburgh...Returned from the COVID-19 list on Oct. 9 prior to Week 5 at Cincinnati...At New Orleans (Sept. 12): Logged two tackles (one solo), while playing 29 defensive snaps...Vs. Detroit (Sept. 20): Played on 18 snaps and had a tackle...At San Francisco (Sept. 26): Saw action on 17 defensive snaps...Vs. Detroit (Sept. 20): Played on 18 snaps and had a defensive snaps...Vs. Washington (Oct. 24): Played on 18 defensive snaps, and recorded two tackles (one solo)...At Arizona (Oct. 28): Played on 15 snaps, recording a solo tackle.

# **REGULAR-SEASON COMPARISON: DEFENSIVE - KANSAS CITY CHIEFS**

			1	<b>FACKLES</b>								1	MISC	
DATE OPP	W/L	GP/GS	TOT	SOLO	ASST	SACK	YDS.	INT	TFL	PD	QBH	TD	FF	FR
10/27/19 GB @ KC	W	Р	2	2	0	0.0	0.0	0	0	0	0	0	1	1
TOTALS	1/0	1/0	2	2	0	0.0	0.0	0	0	0	0	0	1	1

### TYLER LANCASTER'S NFL REGULAR-SEASON DEFENSIVE STATISTIC

							T/	CKL	S			IN	TERC	EP	ΓΙΟΝ	IS							ST	1		MI	SC
YEAR	TEAM	GP	GS	TK	S	A	TFL	YDS	SK	YDS	QBH	NO	YDS	LG	TD	PD	FF	FR	TD	YDS	TK	S	Α	FF	FR	S	Α
2018	Packers	12	5	26	19	7	1	4	0.0	0.0	2	0	0	0	0	0	0	0	0	0	0	0	0	0	0	0	0
2019	Packers	16	10	30	17	13	2	9	1.5	9.0	1	0	0	0	0	0	1	1	0	0	0	0	0	0	0	0	0
2020	Packers	15	3	23	8	15	0	0	0.0	0.0	0	0	0	0	0	1	0	0	0	0	0	0	0	0	0	0	0
2021	Packers	7	0	12	6	6	0	0	0.0	0.0	0	0	0	0	0	0	0	0	0	0	0	0	0	0	0	0	0
NFL TO	DTALS	50	18	91	50	41	3	13	1.5	9.0	3	0	0	0	0	1	1	1	0	0	0	0	0	0	0	0	0

# TYLER LANCASTER'S NFL POSTSEASON DEFENSIVE STATISTICS

	TACKLES INTERCEPTIONS											ST MIS				SC										
YEAR	TEAM	GP	GS	TK	S I	TFL	YDS	SK	YDS	QBH	NO	YDS	LG	TD	PD	FF	FR	TD	YDS	TK	S	A	FF	FR	S	Α
2019	Packers	2	2	4	3 1	0	0	0.0	0.0	0	0	0	0	0	0	0	0	0	0	0	0	0	0	0	0	0
2020	Packers	2	1	3	1 2	2 0	0	0.0	0.0	0	0	0	0	0	0	0	0	0	0	0	0	0	0	0	0	0
NFL T	DTALS	4	3	7	4 3	0	0	0.0	0.0	0	0	0	0	0	0	0	0	0	0	0	0	0	0	0	0	0

Forced Fumbles

Tackles For Loss

Fumble Recoveries

1 at Kansas City Chiefs, Oct 27, 2019

1 at Kansas City Chiefs, Oct 27, 2019

1 vs. Carolina Panthers, Nov 10, 2019

1 vs. Washington, Dec 08, 2019

...4 more at 1.

### SINGLE-GAME HIGHS: DEFENSIVE

Total Tackles	10 at Chicago Bears, Dec 16, 2018 8 vs. Denver Broncos, Sep 22, 2019
Sacks	1.0 vs. Carolina Panthers, Nov 10, 2
Passes Defensed	0.5 at Los Angeles Chargers, Nov 03 1 at Indianapolis Colts, Nov 22, 2020

2019 3.2019 1 at Indianapolis Colts, Nov 22, 2020

NFL debut: at Detroit, 10/7/18 First NFL start: at Minnesota, 11/25/18 First NFL sack: vs. Carolina, 11/10/19 (K.Allen)

CAREER TRANSACTIONS 2018 - Signed by Green Bay Packers as undrafted free agent, May 4...Released by Packers, Sept. 1...Signed by Packers to practice squad, Sept. 2...Signed from practice squad to active roster, Oct. 6. 2020 - Re-signed by Packers as exclusive-rights free agent, April 25. 2021 - Re-signed by Packers as free agent, March 30.

2021 GREEN BAY PACKERS

2021	GXG REGUI	AR SEA	SON	(PA	ск	ERS	5)			
DATE	OPPONENT	P/S	TK S A	SK	YDS	INT F	Ď	FF	FR	TD
09/12	at Saints	Р	211	0.0	0.0	0	0	0	0	0
09/20	Lions	Р	101	0.0	0.0	0	0	0	0	0
09/26	at 49ers	Р	211	0.0	0.0	0	0	0	0	0
10/03	Steelers		F	RESE	RVE	/COV	'ID	-19		
10/10	at Bengals	Р	202	0.0	0.0	0	0	0	0	0
10/17	at Bears	Р	220	0.0	0.0	0	0	0	0	0
10/24	Washington	Р	211	0.0	0.0	0	0	0	0	0
10/28	at Cardinals	Р	110	0.0	0.0	0	0	0	0	0
2021 T	OTALS	7-0	1266	0.0	0.0	0	0	0	0	0



- » Appeared in 26 games with 12 starts over the last two seasons for Green Bay, posting 69 receptions for 935 yards (13.6 avg.) and six TDs, with 47 of his catches picking up first downs. Registered 22 receptions for 408 yards on third down over the past two seasons, an average of 18.5 yards per catch that ranks
- 33 No. 2 in the NFL (min. 20 rec.).
- » Registered a career-high six receptions for a career-best 146 yards (24.3 avg.) and a TD at New Orleans last season in Week 3. His 146 receiving yards were the most by a Packer who entered the league as an undrafted player in the Common Draft Era since 1966)
- Played in all 16 games with three starts in 2019, ranking No. 2 on the team in receiving yards with a career-high 477 yards and three TDs on a career-best 35 receptions (13.6 avg.), with all of his catches coming in the final 11 contests. Entered the NFL as an undrafted free agent with the Jacksonville Jaguars in May 2018, spending the first 15 weeks of that season on Jacksonville's practice squad before being signed to Green Bay's active roster on Dec. 18, 2018.

catches coming on Green Bay's final drive of the first half. Four of the catches picked up first downs as he capped off the drive with a 10-yard TD grab.

# ALLEN LAZARD'S NFL REGULAR-SEASON RECEIVING STATISTICS

_			_			<b>DTOTUUO</b>		
						RECEIVING		
DATE	TEAM	GP	GS	NO.	YDS.	AVG.	LG	TD
2018	Packers	1	0	1	7	7.0	7	0
2019	Packers	16	3	35	477	13.6	43	3
2020	Packers	10	9	33	451	13.7	72	3
2021	Packers	7	6	15	184	12.3	42	2
NFL TO	DTALS	34	18	84	1,119	13.3	72	8

# ALLEN LAZARD'S NFL POSTSEASON RECEIVING STATISTICS

						RECEIVING		
DATE	TEAM	GP	GS	NO.	YDS.	AVG.	LG	TD
2019	Packers	2	2	3	36	12.0	19	0
2020	Packers	2	1	7	158	22.6	58t	1
NFL T	DTALS	4	3	10	194	19.4	58t	1

# SINGLE-GAME HIGHS: RUSHING/RECEIVING

Rush Attempts	1 at New Orleans Saints, Sep 27, 2020 1 at Minnesota Vikings, Sep 13, 2020 1 more at 1.	Receiving TDs	1 vs. Washington Football Team, Oct 24, 2021 1 at Chicago Bears, Oct 17, 2021 6 more at 1.
Rushing Yards	21 at San Francisco 49ers, Nov 24, 2019 19 at Minnesota Vikings, Sep 13, 2020	All-Purpose Yards	144 at New Orleans Saints, Sep 27, 2020 103 at New York Giants, Dec 01, 2019
Longest Runs	21 at San Francisco 49ers, Nov 24, 2019 19 at Minnesota Vikings, Sep 13, 2020	Special Teams Tackles	2 at New York Giants, Dec 01, 2019 1 vs. Carolina Panthers, Nov 10, 2019
Receptions	6 at New Orleans Saints, Sep 27, 2020 5 vs. Washington Football Team, Oct 24, 2021 3 more at 5.	Most TDs	3 more at 1. 1 vs. Washington Football Team, Oct 24, 2021 1 at Chicago Bears, Oct 17, 2021
<b>Receiving Yards</b>	146 at New Orleans Saints, Sep 27, 2020		6 more at 1.
Longest Receptions	103 at New York Giants, Dec 01, 2019 72 at New Orleans Saints, Sep 27, 2020 48 at New Orleans Saints, Sep 27, 2020	Receiving Average	34.3 at New York Giants, Dec 01, 2019 24.3 at New Orleans Saints, Sep 27, 2020

# **100-YARD RECEIVING GAMES (2): REGULAR-SEASON**

DATE	TEAM	NO.	YDS.	AVG.	LG	TD
12/01/19	at Giants	3	103	34.3	43	1
09/27/20	at Saints	6	146	24.3	72	1

# NFL debut: vs. Detroit, 12/30/18

First NFL start: vs. Oakland, 10/20/19 First NFL reception: vs. Detroit, 12/30/18 (7 yards, D.Kizer) First NFL TD reception: vs. Detroit, 10/14/19 (35 yards, A.Rodgers)

CAREER TRANSACTIONS 2018 - Signed by Jacksonville Jaguars as undrafted free agent, May 11...Signed to Green Bay Packers' active roster from Jaguars' practice squad, Dec. 18. 2019 - Waived by Packers, Aug. 31...Signed by Packers to practice squad, Sept. 1...Signed from practice squad to active roster, Sept.

4. 2020 - Re-signed by Packers as exclusive-rights free agent, April 27.

			REC	EIVING		
DATE OPPONENT	P/S	NO.	YDS.	AVG.	LG	TD
09/12 at Saints	S	2	16	8.0	14	0
09/20 Lions	S	0	0	0.0	0	0
09/26 at 49ers	Р	1	42	42.0	42	0
10/03 Steelers	S	2	33	16.5	28	0
10/10 at Bengals	S	2	6	3.0	7	0
10/17 at Bears	S	3	27	9.0	13	1
10/24 Washington	S	5	60	12.0	19	1
10/28 at Cardinals			RESERV	E/COVID-	19	
2021 TOTALS	7-6	15	184	12.3	42	2



Ht: 6-6 | Wt: 267 | Born: May 19, 1984 | NFL Games Played/Started: 225/195 | Acquired: FA-18

### AT A GLANCE

- Is one of only four tight ends in NFL history (Antonio Gates, Tony Gonzalez, Jason Witten) to play in 215-plus regular-season games (225) and post 400-plus receptions (412).
- Has played in 225 games since entering the NFL in 2006, the most in the league among tight ends over that span. 33
- Appeared in either 15 or 16 regular-season games in 12 of his first 15 seasons in the league.
   Finished his career with the Jacksonville Jaguars (2006-17) ranked No. 3 in team history in receiving yards (4,502), receptions
- Finished his career with the Jacksonville Jaguars (2006-17) ranked No. 3 in team history in receiving yards (4,502), receptions (375) and games played (170) and No. 2 in receiving TDs (33).
   Was named to the Pro Bowl in 2010, the first tight end in Jaguars history to be honored, after posting career highs in receptions (58), receiving yards (700) and receiving TDs (33).
   Was named to the Pro Bowl in 2010, the first tight end in Jaguars history to be honored, after posting career highs in receptions (58), receiving yards (700) and receiving TDs (10).
   Ranked No. 1 among NFL tight ends with an average of 16.2 yards per catch in 2009, the top mark by an NFL tight end (min. 32 rec.) since Jaguars TE Ernest Wilford registered a 16.6-yard average in 2005.
   Helped block for the top four single-season rushing-yardage totals in franchise history (2006-07, 2010, 2017). In 2017, helped the Jaguars lead the league in rushing (141.4 ypg) for the first time in franchise history.

2021 SEASON: Has started all eight games and has posted nine receptions for 108 yards (12.0 avg.)...Has registered nine catches on 10 targets...At New Orleans (Sept. 12): Started and played 15 snaps, posting a 19-yard reception on Green Bay's opening drive of the second half...Vs. Detroit (Sept. 20): Started and played 35 snaps...At San Francisco (Sept. 26): Started and appeared on 25 snaps...Vs. Pittsburgh (Oct. 3): Started and played 35 snaps, hauling in a 7-yard reception and helping to clear the way for the Packers' season-high 1131 rushing yards on 33 carries (4.0 avg.)...At Cincinnati (Oct. 10): Played 29 snaps and posted two receptions for 34 yards (17.0 avg.), including a 20-yard reception to the Cincinnati 41 on the Packers' smewining drive in OT...At Chicago (Oct. 17): Started and played 40 snaps, hauling in two passes for 17 yards (8.5 avg.)...Vs. Washington (Oct. 24): Started and played 13 snaps, variand played 13 snaps, with two of the grabs picking us first downs...At Arizona (Oct. 28): Played 31 snaps, helping to clear the way for the Packers' 151 rushing yards on 34 carcited and played 35 snaps...At Sange 1000 snaps, hauling in two passes for 17 yards (8.5 avg.)...Vs. Washington (Oct. 24): Started and played 13 snaps, helping to clear the way for the Packers' 151 rushing yards on 34 carcites (4.4 avg.).

# **PEGULAR-SEASON COMPARISON: RECEIVING - KANSAS CITY CHIEFS**

DATE	OPP	W/L	GP/GS	REC	YDS.	AVG.	TD	LG	TGTS	YAC
12/31/06	JAX @ KC	L	S	2	13	6.5	0	12	0	0
10/7/07	JAX @ KC	W	S	3	13	4.3	0	6	0	0
11/8/09	JAX vs. KC	W	S	1	3	3.0	0	3	2	0
10/24/10	JAX @ KC	L	S	3	44	14.7	0	26	9	20
11/6/16	JAX @ KC	L	S	2	23	11.5	0	17	4	0
10/27/19	GB @ KC	W	S	1	11	11.0	0	11	1	0
TOTALS		3/3	6/6	12	107	8.9	0	26	16	20

# MARCEDES LEWIS' NFL REGULAR-SEASON RECEIVING STATISTICS

RECEIVING											
DATE	TEAM	GP	GS	NO.	YDS.	AVG.	LG	TD			
2006	Jaguars	15	3	13	126	9.7	31	1			
2007	Jaguars	16	16	37	391	10.6	25	2			
2008	Jaguars	16	16	41	489	11.9	30t	2			
2009	Jaguars	15	15	32	518	16.2	47	2			
2010	Jaguars	16	16	58	700	12.1	42t	10			
2011	Jaguars	15	15	39	460	11.8	62	0			
2012	Jaguars	16	15	52	540	10.4	26	4			
2013	Jaguars	11	11	25	359	14.4	41	4			
2014	Jaguars	8	8	18	206	11.4	63t	2			
2015	Jaguars	16	16	16	226	14.1	45	0			
2016	Jaguars	10	10	20	169	8.5	37	1			
2017	Jaguars	16	16	24	318	13.3	37	5			
2018	Packers	16	4	3	39	13.0	30	0			
2019	Packers	16	11	15	156	10.4	25	1			
2020	Packers	15	15	10	107	10.7	36	3			
2021	Packers	8	8	9	108	12.0	20	0			
NFL T	DTALS	225	195	412	4,912	11.9	63t	37			

# ARCEDES LEWIS' NFL POSTSEASON RECEIVING STATISTICS

						RECEIVING		
DATE	TEAM	GP	GS	NO.	YDS.	AVG.	LG	TD
2007	Jaguars	2	2	6	90	15.0	34	0
2017	Jaguars	3	3	4	21	5.3	16	1
2019	Packers	2	2	2	14	7.0	11	0
2020	Packers	2	2	3	28	9.3	14	0
NFL T	OTALS	9	9	15	153	10.2	34	1

# SINGLE-GAME HIGHS: RECEIVING

Receptions	7 at Tennessee Titans, Dec 30, 2012	All-Purpose Yards	103 at Tennessee Titans, Dec 30, 2012
	7 at Cleveland Browns, Nov 20, 2011		77 vs. Tampa Bay Buccaneers, Dec 11, 2011
Receiving Yards	103 at Tennessee Titans, Dec 30, 2012	Miscellaneous Tackles	1 vs. Philadelphia Eagles, Sep 26, 2019
	77 vs. Tampa Bay Buccaneers, Dec 11, 2011		1 vs. Tennessee Titans, Dec 22, 2013
Longest Receptions	63t at Washington Football Team, Sep 14, 2014		10 more at 1.
	62 vs. Tampa Bay Buccaneers, Dec 11, 2011	Most TDs	3 vs. Baltimore Ravens, Sep 24, 2017
Receiving TDs	3 vs. Baltimore Ravens, Sep 24, 2017		2 at Houston Texans, Nov 18, 2012
	2 at Houston Texans, Nov 18, 2012		3 more at 2.
	3 more at 2.	Receiving Average	23.3 at Indianapolis Colts, Dec 29, 2013
			23.3 vs. Buffalo Bills, Nov 22, 2009

# **100-YARD RECEIVING GAMES (1): REGULAR-SEASON**

DATE	TEAM	NO.	YDS.	AVG.	LG	TD
12/30/12	at Titans	7	103	14.7	25	0

NFL debut: vs. Pittsburgh, 9/18/06

First NFL start: vs. NY. Jets, 10/806 First NFL start: vs. NY. Jets, 10/806 First NFL reception: at Washington, 10/1/06 (9 yards, B.Leftwich) First NFL touchdown: at Buffalo, 11/26/06 (1 yard, D.Garrard)

CAREER TRANSACTIONS 2006 - Selected by Jacksonville Jaguars in the first round (28th overall) of '06 NFL Draft, April 29...Signed first contract, July 28. 2011 - Signed by Jaguars as franchise player, March 3...Signed contract extension, Aug. 5. 2014 - Placed on injured reserve/designated for return (ankle), Sept. 16...Activated from injured reserve/designated for return, Nov. 17

Particle Re-signed by Jaguars as unrestricted free agent, March 16...Placed on injured reserve (calf), Nov. 21.
 Particle Released by Jaguars, March 20...Signed by Green Bay Packers as free agent, May 25.
 Pa-signed by Packers as unrestricted free agent, March 18.
 2020 - Re-signed by Packers as unrestricted free agent, March 24.
 Re-signed by Packers as unrestricted free agent, March 30.

			neu	EIVING		
DATE OPPONENT	P/S	NO.	YDS.	AVG.	LG	TD
09/12 at Saints	S	1	19	19.0	19	0
09/20 Lions	S	0	0	0.0	0	0
09/26 at 49ers	S	0	0	0.0	0	0
10/03 Steelers	S	1	7	7.0	7	0
10/10 at Bengals	S	2	34	17.0	20	0
10/17 at Bears	S	2	17	8.5	9	0
10/24 Washington	S	3	31	10.3	17	0
10/28 at Cardinals	S	0	0	0.0	0	0
2021 TOTALS	8-8	9	108	12.0	20	0



Ht: 6-4 | Wt: 219 | Born: November 2, 1998 | NFL Games Played/Started: 2/0 | Acquired: D1-20

# AT A GLANCE

- Was inactive (third QB) for all 16 games and both postseason games as a rookie in 2020.
- » Became just the fifth Utah State player in school history to be selected in the first round of the NFL draft, joining Bill Munson (L.A. Rams, 1964, No. 7 overall) as the only QBs in school history to be picked in the first round. Became the ninth QB in franchise history and the fourth since the 1970 AFL-NFL merger to be selected in the first round by the 33
- Packers
- Finished his career at Utah State ranked No. 2 in school history in passing yards (8,600), completions (689) and attempts (1,125), tied for No. 2 in TD passes (60), and No. 3 in completion percentage (61.2) despite playing just three seasons.
   Set school career records for total offense (9,003 yards), 300-yard passing games (12) and completions of 80-plus yards
- Earned honorable mention All-Mountain West recognition as a junior in 2019 after setting a single-season school record with 293 completions and posting 3,402 passing yards, the second most in a season in school history. As a sophomore in 2018, set Utah State single-season records for TD passes (32), passing yards (3,567) and 300-yard »
- » passing games (seven)

2021 SEASON: Has played in two games (Weeks 1-2), completing 5 of 7 passes for 68 yards (102.1 rating)...Dressed, but did not play in the other six contests (Weeks 3-8)...At New Orleans (Sept. 12): Made his NFL regular-season debut, taking over for QB Aaron Rodgers in the fourth quarter with the Packers trailing, 38-3. Completed 5 of 7 passes (71.4 ptc.) for 68 yards (102.1 rating), including a 32-yarder to WR Randall Cobb down to the New Orleans 30 with just over three minutes remaining. His first career completion came on a third-and-7 throw to WR Amari Rodgers that picked up 19 yards...Vs. Detroit (Sept. 20): Came in for the final series of the game (three kneel-downs) with the Packers leading, 35-17...At San Francisco (Sept. 26): Served as the No. 2 QB, but did not see any action...Vs. Pittsburgh (Oct. 3): Was the backup QB, but did not fsee any action...Vs. Detroit (Sept. 20): Served as the No. 2 QB, but did not see any action as the No. 2 QB....At Arizona (Oct. 28): Served as the No. 2 QB, but did not see any action as the No. 2 QB....At Arizona (Oct. 28): Served as the No. 2 QB, but did not see any action as the No. 2 QB....At Arizona (Oct. 28): Served as the No. 2 QB, but did not see any action set No. 2 QB....At Arizona (Oct. 28): Served as the No. 2 QB, but did not see any action set No. 2 QB....

# JORDAN LOVE'S NEL REGULAR-SEASON PASSING/RUSHING STATISTIC

								PASS	ING							RUS	SHING		
DATE	TEAM	GP (	GS	ATT.	CMP.	PCT.	YDS	AVG.	TD	INT.	LG	SK	LST	RATE	NO.	YDS.	AVG.	LG	TD
2021	Packers	2	0	7	5	71.4	68	9.7	0	0	32	1	4	102.1	3	-3	-1.0	0	0
TOTAL	.S	2	0	7	5	71.4	68	9.7	0	0	32	1	4	102.1	3	-3	-1.0	0	0

### CAREER TRANSACTIONS

2020 - Selected by Green Bay Packers in the first round (26th overall) of '20 NFL Draft, April 23...Signed first contract, July 1...Placed on reserve/COVID-19, Nov. 6...Activated from reserve/COVID-19, Nov. 10.

				,		- /	P	ASSING	i i						RUSHII	NG	
DATE	OPPONENT	P/S	ATT	CMP	YDS	PCT	Y/A	Y/C	TD	INT	LG	SK/YD	RATE	ATT	YDS	LG	TD
09/12	at Saints	Р	7	5	68	71.4	9.7	13.6	0	0	32	1/4	102.1	0	0	0	0
09/20	Lions	Р	0	0	0	0.0	0.0	0.0	0	0	0	0/0	0.0	3	-3	-1	0
09/26	at 49ers							DID NO	t pla	Y (NC	N-IN.	JURY)					
10/03	Steelers							DID NO	t pla	Y (NC	N-IN.	JURY)					
10/10	at Bengals							DID NO	t pla	Y (NC	)N-IN.	JURY)					
10/17	at Bears							DID NO	t pla	Y (NC	N-IN.	JURY)					
10/24	Washington							DID NO	t pla	Y (NC	)N-IN.	JURY)					
10/28	at Cardinals							DID NO	t pla	Y (NC	)N-IN.	JURY)					
2021 T	OTALS	2-0	7	5	68	71.4	9.7	13.6	0	0	32	1/4	102.1	3	-3	-1	0



Ht: 6-6 | Wt: 296 | Born: June 9, 1994 | NFL Games Played/Started: 87/59 | Acquired: D4b-16

# AT A GLANCE

- » Has only missed one game in his first five-plus seasons. Ranks No. 2 on the Packers in regular-season games played (87) and No. 7 in starts (59) since 2016.
- 33
- Joins K Mason Crosby as the only Packers to play in all 71 regular-season games since 2017. His 87 games played are tied for No. 3 in the NFL among defensive linemen since 2016, trailing only Cameron Jordan and Ndamukong Suh (87 each). » » Was one of four players (Ádrian Amos, Aaron Rodgers, Za'Darius Smith) to start all 32 regular-season games for the Packers
- over the last two seasons.
- Set a career high with three sacks in both 2018 and 2020.
- » Has registered sacks in back-to-back games three times in his career (Weeks 13-14 in 2020, Weeks 12-13 in 2018 and Weeks 13-14 in 2016).
- » Has appeared in seven postseason contests with four starts, recording 14 tackles (six solo).

2021 SEASON: Has started all eight contests at DE and has posted 27 tackles (15 solo), 3.0 sacks (tied for career best) and five QB hits on the season...Is tied for No. 2 on the team in sacks...At New Orleans (Sept. 12): Started and played 38 snaps, finishing with four tackles (three solo)...Vs. Detroit (Sept. 20): Started and played on 34 defensive snaps, logging three assisted tackles...At San Francisco (Sept. 26): Logged two tackles (one solo) and a QB hit in 44 defensive snaps of work...Vs. Pittsburgh (Oct. 3): Started and played on 38 snaps, logging two tackles (one solo) and a QB hit in 44 defensive snaps of work...Vs. Pittsburgh (Oct. 3): Started and played on 38 snaps, logging two tackles (one solo) and a QB hit in 44 defensive snaps of work...Vs. Pittsburgh (Oct. 3): Started and played on 38 snaps, logging two tackles (one solo) and a QB hit in 44 defensive snaps of work...Vs. Pittsburgh (Oct. 3): Started and played on 38 snaps, logging two tackles (one solo) and a CB hit in 44 defensive snaps of work...Vs. Pittsburgh (Oct. 3): Started and played on 38 snaps, logging two tackles (both solo)...At Cincinnati (Oct. 10): Played on 46 defensive snaps, recording a split sack shared with DL T.J. Slaton on Joe Burrow in the second quarter. Also added two tackles (both assisted) and tied his career high with two passes defensed...At Chicago (Oct. 17): Charted his first full sack of the season, bringing down OB Justin Fields for a loss of 10 yards. Also logged a season-high five tackles (four solo) and a sack...Vs. Washington (Oct. 24): Registered five tackles (mor solo) and had a split sack with treammate Rashan Gary in 42 snaps of work...At Arizona (Oct. 28): Registered three solo tackles and a sack of Cardinals! OB Kuyer Murray for a loss of 10 yards in the third quarter. sack of Cardinals' QB Kyler Murray for a loss of 10 yards in the third quarter.

### **REGULAR-SEASON COMPARISON: DEFENSIVE - KANSAS CITY CHIEFS**

				1	FACKLES									MISC	
DATE	OPP	W/L	GP/GS	TOT	SOLO	ASST	SACK	YDS.	INT	TFL	PD	QBH	TD	FF	FR
10/27/19	GB @ KC	W	S	2	0	2	0.0	0.0	0	0	0	1	0	0	0
TOTALS		1/0	1/1	2	0	2	0.0	0.0	0	0	0	1	0	0	0

### **DEAN LOWRY'S NFL REGULAR-SEASON DEFENSIVE STATISTICS**

							T/	CKL	E <b>S</b>			IN.	TERC	EPT	101	IS					_	S	Т		MI	SC
YEAR	TEAM	GP	GS	TK	S	A	TFL	YDS	SK	YDS	QBH	NO	YDS	LG	TD	PD	FF	FR	TD	YDS	TK	S A	FF	FR	S	Α
2016	Packers	15	0	8	6	2	3	20	2.0	19.0	2	0	0	0	0	1	0	0	0	0	0	00	0	0	0	0
2017	Packers	16	11	32	18	14	5	28	2.0	21.0	5	0	0	0	0	2	0	1	1	62	0	00	0	0	0	0
2018	Packers	16	8	44	31	13	5	27	3.0	23.0	4	0	0	0	0	3	1	1	0	0	0	00	0	0	0	0
2019	Packers	16	16	47	23	24	2	2	0.0	0.0	9	1	7	7	0	3	0	1	0	0	0	00	0	0	0	0
2020	Packers	16	16	36	14	22	2	19	3.0	19.0	4	0	0	0	0	2	0	0	0	0	0	00	0	0	0	0
2021	Packers	8	8	27	15	12	2	20	3.0	26.0	5	0	0	0	0	2	0	1	0	0	0	00	0	0	0	0
NFL TO	DTALS	87	59	194	107	87	19	116	13.0	108.0	29	1	7	7	0	13	1	4	1	62	0	0 0	0	0	0	0

### DEAN LOWRY'S NFL POSTSEASON DEFENSIVE STATISTICS

							T	ACKL	ES			IN	TERC	EPT		IS							ST	•		MI	SC
YEAR	TEAM	GP	GS	ΤK	S	Α	TFL	YDS	SK	YDS	QBH	NO	YDS	LG	TD	PD	FF	FR	TD	YDS	ΤK	S	Α	FF	FR	S	Α
2016	Packers	3	0	1	1	0	0	0	0.0	0.0	0	0	0	0	0	0	0	0	0	0	0	0	0	0	0	0	0
2019	Packers	2	2	3	2	1	0	0	0.0	0.0	0	0	0	0	0	0	0	0	0	0	0	0	0	0	0	0	0
2020	Packers	2	2	7	3	4	0	0	0.0	0.0	0	0	0	0	0	0	0	0	0	0	0	0	0	0	0	0	0
NFL T	OTALS	7	4	11	6	5	0	0	0.0	0.0	0	0	0	0	0	0	0	0	0	0	0	0	0	0	0	0	0

# SINGLE-GAME HIGHS: DEFENSIVE

Total Tackles	9 vs. Denver Broncos, Sep 22, 2019
	7 at Minnesota Vikings, Dec 23, 2019
Sacks	1.0 at Arizona Cardinals, Oct 28, 2021
	1.0 at Chicago Bears, Oct 17, 2021
	9 more at 1.0.
Passes Defensed	2 at Cincinnati Bengals, Oct 10, 2021
	2 vs. Detroit Lions, Dec 30, 2018
Forced Fumbles	1 at Chicago Bears, Dec 16, 2018
Fumble Recoveries	1 vs. Minnesota Vikings, Sep 15, 2019
	1 at Chicago Bears, Dec 16, 2018
	1 more at 1.

Tackles For Loss Interceptions

3 vs. Denver Broncos, Sep 22, 2019 2 at Minnesota Vikings, Nov 25, 2018 ...1 more at 2. 1 vs. Chicago Bears, Dec 15, 2019 7 vs. Chicago Bears, Dec 15, 2019

Interception Return Yards Longest Opponent's Fumble Return 62 vs. Tampa Bay Buccaneers, Dec 03, 2017

NFL debut: at Jacksonville, 9/11/16

First NFL start: vs. Seattle, 9/10/17 First NFL sack: vs. Houston, 12/4/16 (B.Osweiler) First NFL Interception: vs. Chicago, 12/15/19 (M.Trubisky) Touchdowns (1): vs. Tampa Bay, 12/3/17, 62-yard fumble return

CAREER TRANSACTIONS 2016 - Selected by Green Bay Packers as second of two choices in the fourth round (137th overall) of '16 NFL Draft, April 30...Signed first contract, May 6. 2019 - Signed contract extension, July 23.

DATE	OPPONENT	P/S	TK	S	A SK	YDS	ÍNT	PD	FF	FR	TD
09/12	at Saints	S	4	3	1 0.0	0.0	0	0	0	0	0
09/20	Lions	S	4	0	4 0.0	0.0	0	0	0	0	0
09/26	at 49ers	S	2	1	1 0.0	0.0	0	0	0	0	0
10/03	Steelers	S	2	2	0.00	0.0	0	0	0	0	0
10/10	at Bengals	S	2	0	2 0.5	1.0	0	2	0	0	0
10/17	at Bears	S	5	4	1 1.0	10.0	0	0	0	0	0
10/24	Washington	S	5	2	3 0.5	5.0	0	0	0	1	0
10/28	at Cardinals	S	3	3	0 1.0	10.0	0	0	0	0	0
2021 T	OTALS	8-8	27	15	12 3.0	26.0	0	2	0	1	0



- Earned second-team All-Atlantic Coast Conference honors in 2020 after ranking No. 5 in the nation and No. 2 in the ACC with a career-best 107 tackles (54 solo).
- According to stathead.com, was one of three players in the FBS to post at least 100 tackles (107), three sacks (three) and six tackles for a loss (61/2) in 2020.
- Was a preseason All-ACC selection by Athlon and Phil Steele's College Football, but missed all but the last four games of the 2019 season (starting three) due to injury and earned a redshirt.
- » Saw action in all 12 games with six starts at strongside linebacker in 2018, finishing No. 2 on the team with 85 tackles (48 solo).
- » Appeared in all 13 games on special teams and earned some playing time at linebacker as a freshman in 2017, finishing with 11 tackles (three solo) and a pass defensed.
- Was a three-time captain as a two-way performer at linebacker and running back at Bennett High School in Buffalo, N.Y., setting school records for single-season tackles (161), single-game tackles (29), career touchdowns (70) and career rushing yards (5,529).

2021 SEASON: Has played in six games...At New Orleans (Sept. 12): Inactive (healthy scratch)...Vs. Detroit (Sept. 20): Made his NFL debut, playing on 10 special teams snaps...At San Francisco (Sept. 26): Played on 16 special teams snaps...Vs. Pittsburgh (Oct. 3): Played on 14 special teams snaps...At Cincinnati (Oct. 10): Played on 15 special teams snaps...At Chicago (Oct. 17): Inactive (healthy scratch)...Vs. Washington (Oct. 24): Played on five special teams snaps...At Arizona (Oct. 28): Played on 11 special teams snaps.

# **ISAIAH MCDUFFIE'S NFL REGULAR-SEASON DEFENSIVE STATISTICS**

						1	FACKL	.ES			IN	ITERC	EPT	101	S							<b>S</b> 1			MI	SC
YEAR	TEAM	GP	GS	ТΚ	SA	TFL	YDS	SK	YDS	QBH	NO	YDS	LG	TD	PD	FF	FR	TD	YDS	ΤK	S	Α	FF	FR	S	Α
2021	Packers	6	0	0	0 0	0 0	0	0.0	0.0	0	0	0	0	0	0	0	0	0	0	0	0	0	0	0	0	0
NFL TO	DTALS	6	0	0	0 0	0	0	0.0	0.0	0	0	0	0	0	0	0	0	0	0	0	0	0	0	0	0	0

DATE	OPPONENT	P/S	TK S A	SK	YDS	INT F	PD	FF	FR	TD
09/12	at Saints			ON	INAC	TIVE	LI	ST		
09/20	Lions	Р	000	0.0	0.0	0	0	0	0	0
09/26	at 49ers	Р	000	0.0	0.0	0	0	0	0	0
10/03	Steelers	Р	000	0.0	0.0	0	0	0	0	0
10/10	at Bengals	Р	000	0.0	0.0	0	0	0	0	0
10/17	at Bears			ON	INAC	TIVE	LÉ	ST		
10/24	Washington	Р	000	0.0	0.0	0	0	0	0	0
10/28	at Cardinals	Р	000	0.0	0.0	0	0	0	0	0
2021 T	OTALS	6-0	000	0.0	0.0	0	0	0	0	0



Ht: 6-4 | Wt: 261 | Born: July 21, 1990 | NFL Games Played/Started: 136/102 | Acquired: FA-21

### AT A GLANCE

- 33 Signed with Green Bay on Oct. 21, 2021, making his debut Week 7 vs. Washington.
- » Spent his first nine-plus seasons as a member of the Houston Texans (2012-2021).
- » Ranks second in Houston Texans franchise history with 57.0 sacks
- The Texans' postseason sack leader with 7.0, which is also the second-most in the NFL since 2015 »
- » Became the first player in Texans history and the fifth player in the NFL since 1982 to post two games with 3.5-or-more sacks in a season in 2015
- Tied DE Mario Williams (12.0 in 2008) for the fifth-most sacks in a season in franchise history in 2015
   Joined J.J. Watt (2018) and Khalil Mack (2018) as the only players to record at least 5.0 sacks and four forced fumbles in the first four games of a season since 1993
- Has 13 career games with 2.0-or-more sacks, which is the second-most career games with multiple sacks in Texans history hehind Watt (26)

- Tied the franchise rookie record for sacks with 6.0 in 2012
   Has appeared in eight career playoff games, totaling 26 total tackles (15 solo), 7.0 sacks and forced fumble
   Joined Kevin Greene, Terrell Suggs and Von Miller as the only players since 1982 with 5.0 sacks over two playoff games
   Became the first player in franchise history to record multiple sacks in two straight postseason contests, dating back to 2016's
- AFC Wild Card matchup against Kansas City (1/9/16)
- » Recorded the most sacks (3.0) in a postseason game in Texans history, while tying for the fourth-most by any NFL player in a playoff contest, vs. Kansas City (1/9/16)

2021 SEASON: Has appeared in two games...Made his Packers debut in Week 7 vs. Washington after being signed Oct. 21...Vs. Washington (Oct. 24): Played on 31 snaps in his Packers debut... At Arizona (Oct. 28): Played on 29 snaps and logged a tackle and a QB hit.

# **REGULAR-SEASON COMPARISON: DEFENSIVE - KANSAS CITY CHIEFS**

				T	ACKLES								I	MISC	
DATE	OPP	W/L	GP/GS	TOT	SOLO	ASST	SACK	YDS.	INT	TFL	PD	QBH	TD	FF	FR
10/20/13	HST @ KC	L	S	2	2	0	0.0	0.0	0	0	0	0	0	0	0
9/13/15	HST vs. KC	L	S	2	1	1	0.0	0.0	0	0	1	0	0	0	0
9/18/16	HST vs. KC	W	S	3	1	2	0.0	0.0	0	0	0	1	0	0	1
9/10/20	HST @ KC	L	S	3	3	0	0.0	0.0	0	0	0	0	0	0	0
TOTALS		1/3	4/4	10	7	3	0.0	0.0	0	0	1	1	0	0	1

# POSTSEASON COMPARISON: DEFENSIVE - KANSAS CITY CHIEFS

				Т	ACKLES								I	MISC	
DATE	OPP	W/L	GP/GS	тот	SOLO	ASST	SACK	YDS.	INT	TFL	PD	QBH	TD	FF	FR
1/9/16	HST vs. KC	L	S	8	5	3	3.0	17.0	0	3	0	4	0	0	0
1/12/20	HST @ KC	L	S	1	1	0	0.0	0.0	0	0	0	1	0	0	0
TOTALS		0/2	2/2	9	6	3	3.0	17.0	0	3	0	5	0	0	0

# WHITNEY MERCILUS' NFL REGULAR-SEASON DEFENSIVE STATISTICS

							TA					IN	TEDC	EDT	101	10						0	-		1410	
								CKLE	_			_	TERC	_	101	9			_			S	_	_	MIS	56
YEAR	TEAM	GP	GS	TK	S	A	TFL	YDS	SK	YDS	QBH	NO	YDS	LG	TD	PD	FF	FR	TD	YDS	TK	SA	FF	FR	S	Α
2012	Texans	16	4	18	15	3	6	0	6.0	17.0	7	0	0	0	0	1	2	1	0	0	7	52	0	0	0	0
2013	Texans	16	16	47	33	14	6	31	7.0	36.0	18	0	0	0	0	0	0	0	0	0	0	00	0	0	0	0
2014	Texans	15	13	50	31	19	9	35	5.0	30.0	11	0	0	0	0	0	2	0	0	0	0	00	0	0	0	0
2015	Texans	16	10	50	32	18	14	63	12.0	60.0	16	0	0	0	0	2	1	1	0	5	2	02	0	1	0	0
2016	Texans	15	15	53	36	17	13	57	7.5	56.5	22	0	0	0	0	1	1	4	0	7	0	00	0	0	0	0
2017	Texans	5	5	10	9	1	1	1	1.0	6.0	1	0	0	0	0	0	1	0	0	0	0	00	0	0	0	0
2018	Texans	16	9	39	22	17	5	28	4.0	28.0	14	0	0	0	0	0	2	0	0	0	0	00	0	0	0	0
2019	Texans	16	16	48	33	15	9	25	7.5	44.5	16	2	88	86	0	2	4	1	0	2	0	00	0	0	0	0
2020	Texans	13	12	21	12	9	5	20	4.0	19.0	7	0	0	0	0	1	0	1	0	0	0	00	0	0	0	0
2021	Texans	6	2	12	6	6	4	25	3.0	25.0	3	0	0	0	0	0	0	0	0	0	0	00	0	0	0	0
2021	Packers	2	0	1	0	1	0	0	0.0	0.0	1	0	0	0	0	0	0	0	0	0	0	00	0	0	0	0
2021	TOTAL	8	2	13	6	7	4	25	3.0	25.0	4	0	0	0	0	0	0	0	0	0	0	00	0	0	0	0
NFL T	OTALS	136	102	349	229	120	72	285	57.0	322.0	116	2	88	86	0	7	13	8	0	14	9	54	0	1	0	0

# WHITNEY MERCILUS' NFL POSTSEASON DEFENSIVE STATISTICS

									- 0				TERC			10							• •				
VEAD	TEAM	G	P GS	ТК	0	0		CKL	=S SK	VDC	OBH	NO	VDC	EPI		PD	FF	FR	TD	VDC	ТК	_	ST A	FF	FR	MI S	10
YEAR	IEAW	G	r ui		3	A	TFL	TDS	SV	103	QBH	NU	109	LG	ID	PU	гг	<b>rn</b>	U	103	IN	9	A	ГГ	гn	Э	A
2012	Texans		2 (	) 1	0	1	0	0	0.0	0.0	0	0	0	0	0	0	0	0	0	0	1	1	0	0	0	0	0
2015	Texans		1 .	8	5	3	3	17	3.0	17.0	4	0	0	0	0	0	0	0	0	0	0	0	0	0	0	0	0
2016	Texans		2 2	2 11	7	4	4	23	3.0	20.0	5	0	0	0	0	1	0	0	0	0	0	0	0	0	0	0	0
2018	Texans		1 (	1	0	1	0	0	0.0	0.0	0	0	0	0	0	0	0	0	0	0	0	0	0	0	0	0	0
2019	Texans		2 2	2 5	3	2	0	0	1.0	0.0	4	0	0	0	0	0	1	0	0	0	0	0	0	0	0	0	0
NFL TO	DTALS		B (	5 26	15	11	7	40	7.0	37.0	13	0	0	0	0	1	1	0	0	0	1	1	0	0	0	0	0

# SINGLE-GAME HIGHS: DEFENSIVE

Total Tackles	9 vs. Philadelphia Eagles, Nov 02, 2014	Tackles For Loss	4 vs. Tennessee Titans, Nov 01, 2015
TUIDI TAGKIES		TAGRIES FUI LUSS	
	7 vs. Tennessee Titans, Oct 02, 2016		3 at Green Bay Packers, Dec 04, 2016
	1 more at 7.		2 more at 3.
Sacks	3.5 vs. Jacksonville Jaguars, Jan 03, 2016	Interceptions	1 at Tennessee Titans, Dec 15, 2019
	3.5 vs. Tennessee Titans, Nov 01, 2015		1 at New Orleans Saints, Sep 09, 2019
Passes Defensed	1 at Detroit Lions, Nov 26, 2020	Interception Return Yards	86 at Tennessee Titans, Dec 15, 2019
	1 at Tennessee Titans, Dec 15, 2019		2 at New Orleans Saints, Sep 09, 2019
	5 more at 1.	Special Teams Tackles	2 vs. Baltimore Ravens, Oct 21, 2012
Forced Fumbles	2 vs. Jacksonville Jaguars, Sep 15, 2019		2 at Denver Broncos, Sep 23, 2012
	2 at Jacksonville Jaguars, Oct 21, 2018	Special Teams Fumble Recoverie	s 1 vs. Tampa Bay Buccaneers, Sep 27, 2015
Fumble Recoveries	1 vs. Jacksonville Jaguars, Oct 11, 2020		
	1 at Indianapolis Colts. Oct 20, 2019		
	6 more at 1.		

### SINGLE-GAME HIGHS - POSTSEASON: DEFENSIVE

Total Tackles	8 vs. Kansas City Chiefs, Jan 09, 2016	Forced Fumbles	1 vs. Buffalo Bills, Jan 04, 2020
	7 vs. Oakland Raiders, Jan 07, 2017	Tackles For Loss	3 vs. Oakland Raiders, Jan 07, 2017
Sacks	3.0 vs. Kansas City Chiefs, Jan 09, 2016		3 vs. Kansas City Chiefs, Jan 09, 2016
	2.0 vs. Oakland Raiders, Jan 07, 2017	Special Teams Tackles	1 at New England Patriots, Jan 13, 2013
Passes Defensed	1 at New England Patriots, Jan 14, 2017		

### 2021 GXG REGULAR SEASON (TEXANS/PACKERS)

DATE	OPPONENT	P/S	TK S A SK YDS INT PD FF FR T	D
09/12	Jaguars	S	3211.013.0 0 0 0 0	0
09/19	at Browns	S	2110.0 0.0 0 0 0 0	0
09/23	Panthers	Р	2111.0 7.0 0 0 0 0	0
10/03	at Bills	Р	2111.0 5.0 0 0 0 0	0
10/10	Patriots	Р	1010.0 0.0 0 0 0 0	0
10/17	at Colts	Р	2110.0 0.0 0 0 0 0	0
			Went from Texans to Packers	
10/24	Washington	Р	0000.0 0.0 0 0 0 0	0
10/28	at Cardinals	Р	1010.0 0.0 0 0 0 0	0
2021 T	OTALS	8-2	13673.025.0 0 0 0 0	0



Ht: 6-5 | Wt: 310 | Born: July 16, 1998 | NFL Games Played/Started: 5/5 | Acquired: D2-21

### AT A GLANCE

- Played in 31 games in three years (2018-20) at Ohio State and started his final 21 contests for the Buckeyes.
- <sup>34</sup> Prayed in 37 grants in the back years (2016-20) at Onio State and state on Stat
- coaches, and was a Rimington Trophy finalist, an award given to the nation's best center.
- 33 Played over 900 offensive snaps in his first year as a starter (2019) and was named second-team All-Big Ten by the media and third team by the coaches.
- Part of a 2019 line that blocked for J.K. Dobbins, who became Ohio State's first 2,000-yard rusher (2,049), and QB Justin Fields, who was a Heisman Trophy finalist after finishing No. 3 in the nation with 51 total TDs. »

2021 SEASON: Has started all five games at C that he has appeared in...Was inactive (finger) in Week 5 and was placed on injured 2021 SEASUN: Has started all rive games at C that he has appeared in...Was inactive (linger) in Week's and was placed on injured reserve (knee) on Oct. 23... Alt we Orleans (Sept. 12): Started and played all 67 snaps in his NFL debut, becoming just the second Green Bay center to start in Week 1 as a rookie since the 1970 AFL-NFL merger (Corey Linsley, 2014)...Vs. Detroit (Sept. 20): Started at C and played all 65 snaps, protecting OB Aaron Rodgers as he connected on 22 of 27 passes for 255 yards and four TDs with no INTS (145.6 rating)...At San Francisco (Sept. 26): Edit C and played all 63 snaps, protecting Rodgers as he was sacked just once on the evening and as he completed 23 of 33 passes for 261 yards and two TDs (113.3 rating)...Vs. Pittsburgh (Oct. 3): Started and played all 72 snaps, helping to clear the way for the Packers' season-high 131 rushing yards on 33 carries (4.0 avg.). Protected Rodgers as he threw for 248 yards and two TDs on 20-of-36 passing...At Cincinnati (Oct. 102): Inactive (finger)...At Chicago (Oct. 17): Started, but left the game after just four snaps after sustaining a knee injury and did not return.

JOSH	I MYERS	' NFL REG	ULA	R-SEASON STATISTICS
DATE	TEAM	GP	GS	
2021	Packers	5	5	
NFL T	DTALS	5	5	



Ht: 6-5 | Wt: 310 | Born: August 17, 1997 | NFL Games Played/Started: 8/8 | Acquired: D4-21

### AT A GLANCE

- » Played in 43 games over four seasons at Mississippi, starting the final 22 games in his last two seasons.
- » Started all 10 games at right tackle in 2020 and helped Mississippi reach the Outback Bowl, its first bowl appearance since the 2015 season.
- » In 2019, started all 12 games at left guard and allowed just one sack in 416 pass blocks.
- » Appeared in 21 games as a reserve offensive lineman in his first two seasons (2017-18).

2021 SEASON: Has started all eight games at RG...At New Orleans (Sept. 12): Started and played all 57 snaps in his NFL debut, becoming just the third Green Bay rookie to start at right guard in Week 1 since the 1970 AFL-NFL merger (William Whitticker, 2005; Tony Moll, 2006)...Vs. Detroit (Sept. 20): Started and played all 65 snaps, protecting 0B Aaron Rodgers as he connected on 22 of 27 passes for 255 yards and four TDs with no INTs (145.6 rating)...At San Francisco (Sept. 26): Started and played all 63 snaps, blocking for Rodgers as he was sacked just once on the evening and as he completed 23 of 33 passes for 261 yards and two TDs (143.3 rating)...Vs. Pittsburgh (Oct. 3): Started and played all 72 snaps, helping to clear the way for the Packers' season-high 131 rushing yards on 33 carries (4.0 avg)... Protected Rodgers as he threw for 244 yards and two TDs on 20-of 36 passing...At Clincinnati (Oct. 10): Started and played all 64 snaps, helping the offense produce a 300-yard passer (Rodgers, 344), a 200-yard receiver (Davante Adams, 206) and a 100-yard rusher (Aaron Jones, 103) in the same game she helping clear the way for the Packers' season-high 166 total yards of offense...At Chicago (Oct. 17): Started and played all 59 snaps, helping clear the way for the Packers' season-high 146 total yards of offense...At chicago (Oct. 17): Started and played all 59 snaps, helping clear the way for the Packers' season-high 146 total yards of offense...At chicago (Oct. 17): Started and played all 59 snaps, helping clear the way for the Packers' season-high 154 rushing yards on 31 carries (5.0 avg.). Protected Rodgers as he completed 17 of 23 passes for 195 yards and two TDs (128.0 rating)...S. Washington (Oct. 24): Started and played all 56 snaps, protecting Rodgers as he twee for 274 yards and three TDs with no INTs (127.6 rating)...At Arizona (Oct. 28): Started and played all 59 snaps, protecting Rodgers as he was sacked just once on the evening as the Packers racked up 151 rushing yards on 34 carries (4.4 avg.).

# **ROYCE NEWMAN'S NFL REGULAR-SEASON STATISTICS**

DATE	TEAM	GP	GS
2021	Packers	8	8
NFL TO	DTALS	8	8

DATE	OPPONENT	P/S	W/L	SCORE
09/12	at Saints	S	L	3-38
09/20	Lions	S	W	35-17
09/26	at 49ers	S	W	30-28
10/03	Steelers	S	W	27-17
10/10	at Bengals	S	W	25-22+
10/17	at Bears	S	w	24-14
10/24	Washington	S	W	24-10
10/28	at Cardinals	S	W	24-21
2021 TO	TALS	8-8	7-1	
+ - Overtin	ne			



Ht: 6-7 | Wt: 314 | Born: January 2, 1996 | NFL Games Played/Started: 24/3 | Acquired: FA-19

### AT A GLANCE

- First name rhymes with Josh and last name is pronounced NY-man.
- » Appeared in all 16 regular-season games and both playoff contests last season, seeing limited action on offense and special teams
- Saw his first NFL action from scrimmage vs. Detroit in Week 2, taking over at LT for David Bakhtiari for the final five plays of the game with the Packers leading, 42-21.
   Was inactive for three games (Weeks 13-15) in 2019 before being placed on injured reserve (elbow) on Dec. 21. Spent the first
- 11 games of the season on Green Bay's practice squad.
- Played in 45 grames with 32 starts over four seasons at Virginia Tech, lining up as a starter at left tackle for two seasons (2016-17) before moving to right tackle for his senior season in 2018. Started all 14 games at LT as a sophomore in 2016 and blocked for record-setting QB Jerod Evans, who set single-season school marks for completions (268), passing yards (3,542) and passing TDs (29). »
- »

2021 SEASON: Has appeared in all eight games with three starts at LT...At New Orleans (Sept. 12): Appeared on one snap on special 2021 SEASON: Has appeared in all eight games with three starts at LT...Al New Orleans (Sept. 12): Appeared on one snap on special teams...Vs. Detroit (Sept. 20): Played five snaps on special teams...Vs. Detroit (Sept. 20): Played five snaps on special teams...Vs. Detroit (Sept. 20): Played five snaps on special teams...Vs. Detroit (Sept. 20): Played since of an injured Eigton Jenkins (ankle). Played all 63 snaps, protecting OB Aaron Rodgers as he was sacked just once on the evening and as he completed 23 of 33 passes for 261 yards and two TDs (113.3 rating)...Vs. Pittsburgh (Oct. 3): Started and played all 72 snaps, helping to clear the way for the Packers' season-high 131 rushing yards on 33 carries (4, 0 avg.). Protected Rodgers as he threw for 248 yards and two TDs on 20-of-36 passing...At Cincinnati (Oct. 10): Started at LT for the third straight week, appearing on all 64 snaps. Helping the Oten special teams and two TDs appearing on all 64 snaps. Helping the oten special case a 300-yard passer (Rodgers, 344), a 200-yard rescier (Davante Adams, 206) and a 100-yard rusher (Aaron Jones, 103) in the same game for the first time in team history as the Packers posted a seaon-high 46 total yards of offense...At Acticago (Oct. 17): Appeared on four plays on special teams...Vs. Washington (Oct. 24): Played five snaps on special teams...At Arizona (Oct. 28): Appeared on four plays on special teams.

YOSI	I NIJMAN	'S NFL F	REGUL	AR-SEASON STATISTICS
DATE	TEAM	GP	GS	
2020	Packers	16	0	
2021	Packers	8	3	
NFL TO	DTALS	24	3	

YOS	H NIJMAN	I'S NFL P	OSTSI	EASON STATISTICS
DATE	TEAM	GP	GS	
2020	Packers	2	0	
NFL T	DTALS	2	0	

NFL debut: at Minnesota, 9/13/20

CAREER TRANSACTIONS 2019 - Signed by Packers as undrafted free agent, May 3...Waived by Packers, Aug. 31...Signed by Packers to practice squad, Sept. 1...Signed from practice squad to active roster, Nov. 26...Placed on injured reserve (elbow), Dec. 21.



Ht: 6-3 | Wt: 313 | Born: July 30, 1993 | NFL Games Played/Started: 64/25 | Acquired: FA-16

# » Appeared in all 16 games last season for the first time as a pro, starting a career-high 15 contests (11 at RG, four at LG). » Helped the Packers rank tied for No. 2 in the NFL in sacks allowed (21) in 2020, the fourth fewest by Green Bay in a 16-game season, and was part of a line that allowed one sack or zero sacks in a league-best 13 games.

- Played in 14 games in 2019, seeing significant time at center in relief of an injured Corey Linsley in Week 5 at Dallas (55 snaps) and in Week 17 at Detroit (68 snaps). 33
- Shadps) and in view for at betroe, too snaps).
   Made four starts in 2018, opening two games at LG and two at RG.
   Spent the entire 2016 season on Green Bay's practice squad. Was originally signed by the Packers as an undrafted free agent on June 1, 2016, after participating in Green Bay's practice squad. Was originally signed by the Packers as an undrafted free agent on June 1, 2016, after participating in Green Bay's practice squad. Was originally signed by the Packers as an undrafted free agent.
   Appeared in 44 career games with 26 starts at Duke, closing out his career with 21 consecutive starts at LG.

2021 SEASON: Has played in all eight games with four starts, opening at LG in Week 1 and at C in Weeks 5, 7 and 8...At New Orleans (Sept. 12): Started at LG and played all 57 snaps...Vs. Detroit (Sept. 20): Was limited during the week due to a concussion sustained in Week 1, playing five snaps (extra points) on special teams...At San Francisco (Sept. 26): Appeared on six snaps on special teams...At Cincinnati (Oct. 10): Made his first career start at C and appeared on all 64 snaps. Helped the offense produce a 300-yard passer (Rodgers, 344), a 200-yard receiver (Davante Adams, 200-) and rules (Aaron Does, 103) in the same game for the first time in team history as the Packers posted a season-high 466 total yards of offense...At Chicago (Oct. 17): Didn't start, but took over at C on Green Bay's first drive after Josh Myers left the game with a knee injury. Played 55 of 59 snaps, helping clear the way for the Packers' season-high 154 rushing yards on 31 carries (5.0 avg.). Protected Rodgers as he completed 17 of 23 passes for 195 yards and two TDs (128.0 rating)...Vs. Washingtom (Oct. 24): Started at C and played all 64 snaps, protecting Rodgers as he threw for 274 yards and three TDs with no INTs (127.6 rating)...Vs. Washingtom (Oct. 28): Started at C and played all 73 snaps, protecting Rodgers as he was sacked just once on the evening as the Packers racked up 151 rushing yards on 34 carries (4.4 avg.).

### LUCAS PATRICK'S NFL REGULAR-SEASON STATISTICS DATE TEAM GP GS 2017 Packers 12 2 Δ 2018 Packers 14 ٥ 2019 Packers 14 2020 Packers 16 15 2021 Packers 8 4 NFL TOTALS 64 25

# LUCAS PATRICK'S NFL POSTSEASON STATISTICS

DATE	TEAM	GP	GS
2019	Packers	2	0
2020	Packers	2	2
NFL T	OTALS	4	2

NFL debut: at Atlanta, 9/17/17 First NFL start: vs. Chicago, 9/28/17

CAREER TRANSACTIONS 2016 - Signed by Green Bay Packers as undrafted free agent, June 1...Waived by Packers, Sept. 3...Signed by Packers to practice squad, Sept. 4.

2017 - Re-signed by Packers, Jan. 24.

2018 - Re-signed by Packers as exclusive-rights free agent, April 17.

2019 - Re-signed by Packers as exclusive-rights free agent, March 15...Signed contract extension, Dec. 28.



- » Appeared in 12 games for the Packers in 2020, recording two tackles (one solo) on defense and nine tackles on special teams
- (No. 3 on the team). Also played in both postseason contests and registered a tackle on special teams.
  » Originally signed by Green Bay as an undrafted free agent on May 3, 2019 and spent the entire 2019 season on the Packers'

 Played in 41 games with 22 starts over four seasons at Arkansas (2014, 2016-18), seeing action at linebacker and at defensive end. Totaled 105 tackles (54 solo), 18½ tackles for a loss, 7½ sacks, 16 QB hurries, four forced fumbles, two fumble recoveries and two passes defensed.

2021 SEASON: Placed on injured reserve on Aug. 12.

# RANDY RAMSEY'S NFL REGULAR-SEASON DEFENSIVE STATISTICS

						_	T	ACKL	.ES			IN	ITERC	EPT		S						_	<b>S</b> 1			MI	SC
YEAR	TEAM	GP	GS	ТΚ	S	A	TFL	YDS	SK	YDS	QBH	NO	YDS	LG	TD	PD	FF	FR	TD	YDS	ТΚ	S	A	FF	FR	S	A
2020	Packers	12	0	2	1	1	0	0	0.0	0.0	0	0	0	0	0	0	0	0	0	0	9	4	5	0	0	0	0
NFL T	DTALS	12	0	2	1	1	0	0	0.0	0.0	0	0	0	0	0	0	0	0	0	0	9	4	5	0	0	0	0

# RANDY RAMSEY'S NFL POSTSEASON DEFENSIVE STATISTICS

					_	_	T	ACKL	.ES			IN	ITERC	EPT	101	IS							<b>S</b> 1	Г		MI	SC
YEAR	TEAM	GP	GS	ΤK	S	A	TFL	YDS	SK	YDS	QBH	NO	YDS	LG	TD	PD	FF	FR	TD	YDS	TK	S	Α	FF	FR	S	Α
2020	Packers	2	0	0	0	0	0	0	0.0	0.0	0	0	0	0	0	0	0	0	0	0	1	0	1	0	0	0	0
NFL T	OTALS	2	0	0	0	0	0	0	0.0	0.0	0	0	0	0	0	0	0	0	0	0	1	0	1	0	0	0	0



- » In 2020, matched his career high with 13 games played, starting one, and posted 24 tackles (18 solo), two quarterback hits, one pass defensed and four special teams tackles. Also saw action on defense and special teams in both postseason contests. 33
- Set career highs in 2019 in games played (13), starts (four), total tackles (30), solo tackles (23) and passes defensed (one). Also led the team with a career-best eight tackles on special teams.
- Also led the team with a career-best eight tackles on special teams. After being released by the Kansas City Chiefs following the 2018 training camp, spent Weeks 2-9 on the Packers' practice squad before being elevated to Green Bay's active roster, where he would go on to play in five games before being placed on injured reserve (shoulder) on Dec. 22, 2018. Spent his entire rookie season (knee) and the first eight games of his second season (ankle) on injured reserve. After being released by the San Francisco 49ers on Oct. 31, 2017, was signed to the Kansas City Chiefs' practice squad on Nov. 9, 2017, where he would finish the season.
- Was selected by the San Francisco 49ers in the third round of the 2016 NFL Draft with the No. 68 overall pick.

2021 SEASON: Placed on injured reserve on Aug. 24.

### WILL REDMOND'S NFL REGULAR-SEASON DEFENSIVE STATISTICS

						_	TA	CKLE	S			IN	TERC	EPT	[0]	IS							ST			MI	SC
YEAR	TEAM	GP	GS 1	ĸ	S	А	TFL	YDS	SK	YDS	QBH	NO	YDS	LG	TD	PD	FF	FR	TD	YDS	TK	S	Α	FF	FR	S	Α
2018	Packers	5	0	0	0	0	0	0	0.0	0.0	0	0	0	0	0	0	0	0	0	0	1	1	0	0	0	0	0
2019	Packers	13	4 2	8	19	9	1	2	0.0	0.0	0	0	0	0	0	1	0	0	0	0	8	6	2	0	0	0	0
2020	Packers	13	1 2	24	18	6	0	0	0.0	0.0	2	0	0	0	0	1	0	0	0	0	4	3	1	0	0	0	0
NFL T	OTALS	31	5 5	12	37 1	15	1	2	0.0	0.0	2	0	0	0	0	2	0	0	0	0	13	10	3	0	0	0	0

WILL REDMOND'S NFL POSTSEASON DEFENSIVE STATISTICS

						1	ACKL	.ES			IN	TERC	EPT		IS							<b>S</b> 1			MI	SC
YEAR	TEAM	GP	GS	ΤK	S A	TFL	YDS	SK	YDS	QBH	NO	YDS	LG	TD	PD	FF	FR	TD	YDS	TK	S	A	FF	FR	S	Α
2019	Packers	2	0	1	1 0	0	0	0.0	0.0	0	0	0	0	0	0	0	0	0	0	1	1	0	0	0	0	0
2020	Packers	2	0	0	0 0	0	0	0.0	0.0	0	0	0	0	0	0	0	0	0	0	0	0	0	0	0	0	0
NFL T	DTALS	4	0	1	1 0	0	0	0.0	0.0	0	0	0	0	0	0	0	0	0	0	1	1	0	0	0	0	0

# SINGLE-GAME HIGHS: DEFENSIVE

Total Tackles 8 vs. Oakland Raiders, Oct 20, 2019 8 vs. Philadelphia Eagles, Sep 26, 2019 Passes Defensed 1 vs. Detroit Lions, Sep 20, 2020 1 vs. Detroit Lions, Oct 14, 2019

**Tackles For Loss Special Teams Tackles**  1 at Dallas Cowboys, Oct 06, 2019 3 at Los Angeles Chargers, Nov 03, 2019 3 at Dallas Cowboys, Oct 06, 2019

NFL debut: at Seattle, 11/15/18 First NFL start: vs. Philadelphia, 9/26/19

CAREER TRANSACTIONS 2016 - Selected by San Francisco 49ers in the third round of '16 NFL Draft (68th overall), April 29...Signed first contract, June 24...Placed on injured reserve (knee), Sept. 5.

2017 - Placed on injured reserve (ankle), Sept. 3...Released by 49ers, Oct. 31...Signed by Kansas City Chiefs to practice squad, Nov.

2018 - Released by Chiefs, Sept. 1...Signed by Green Bay Packers to practice squad, Sept. 11...Signed from practice squad to active roster, Nov. G...Placed on injured reserve (shoulder), Dec. 22. 2020 - Re-signed by Packers as unrestricted free agent, March 27. 2021 - Re-signed by Packers as unrestricted free agent, April 2.



- 33 Made his Packers debut in Week 1 against the New Orleans Saints.
- » Had logged one game in his career prior to this season when a member of Baltimore, seeing 15 defensive snaps at Pit.
- » Was one of the featured players on the Netflix docu-series "Last Chance U," which was filmed at East Mississippi Community College in Scooba, MS.

2021 SEASON: Has appeared in four games, seeing time on defense and special teams...Placed on injured reserve on Oct. 7...At New Orleans (Sept. 12): Made his Packers debut, playing 11 defensive snaps...Vs. Detroit (Sept. 20): Played on 11 defensive snaps and 19 special teams snaps...At San Francisco (Sept. 26): Played on 13 defensive snaps...Vs. Pittsburgh (Oct. 3): Played on 19 defensive snaps and logged one solo tackle.

### CHAUNCEY RIVERS' NFL REGULAR-SEASON DEFENSIVE STATISTICS

						T	ACKL	.ES			IN	ITERC	EPT	101	S							ST			MI	SC
YEAR	TEAM	GP	GS	TK	SA	TFL	YDS	SK	YDS	QBH	NO	YDS	LG	TD	PD	FF	FR	TD	YDS	ТΚ	S	A	FF	FR	S	Α
2020	Ravens	1	0	0	0 0	0	0	0.0	0.0	0	0	0	0	0	0	0	0	0	0	0	0	0	0	0	0	0
2021	Packers	4	0	2	2 0	0	0	0.0	0.0	0	0	0	0	0	0	0	0	0	0	0	0	0	0	0	0	0
NFL T	DTALS	5	0	2	2 0	0	0	0.0	0.0	0	0	0	0	0	0	0	0	0	0	0	0	0	0	0	0	0

NFL debut: at Pittsburgh, 12/2/2020.

### CAREER TRANSACTIONS

- Signed with the Ravens as an undrafted rookie free agent on 5/4/20.
- Waived by Baltimore on 9/5/20.
- Signed to the Ravens' practice squad on 9/6/20.
- Was activated from the practice squad (COVID replacement elevation) on 12/2/20 at Pit.
   Signed a Reserve/Future contract with Baltimore on 1/18/21.
- Claimed off waivers by Green Bay on 8/6/21.
  Placed on injured reserve on 10/7/21.

DATE	OPPONENT	P/S	TK S A SK YDS INT PD FF FR TD
09/12	at Saints	Р	0000.0 0.0 0 0 0 0 0
09/20	Lions		NOT ON ROSTER
09/26	at 49ers	Р	1100.0 0.0 0 0 0 0 0
10/03	Steelers	Р	1100.0 0.0 0 0 0 0 0
10/10	at Bengals		INJURED RESERVE
10/17	at Bears		INJURED RESERVE
10/24	Washington		INJURED RESERVE
10/28	at Cardinals		INJURED RESERVE
2021 T	OTALS	3-0	2200.0 0.0 0 0 0 0 0



Ht: 6-2 | Wt: 225 | Born: December 2, 1983 | NFL Games Played/Started: 205/198 | Acquired: D1-05

### AT A GLANCE

- Ranks No. 3 in NFL history (min. 1,500 attempts) in career passer rating (104.0) and No. 1 in TD/INT ratio (4.66, 429/92) and interception percentage (1.34). Has been named the NFL's Most Valuable Player by *The Associated Press* three times in his career (2011, 2014, 2020), one of only four players (since 1961) to win the league MVP three-plus times (Peyton Manning, Tom Brady, Brett Favre). Has posted the top two single-season passer-rating marks in league history (122.5 in 2011, 121.5 in 2020). Was named to the 2010s All-Decade Team by the Pro Football Hall of Fame, one of two QBs (Brady) selected to the team by
- 33
- » the HOF's 48-member selection committee
- the HOF's 48-member selection committee. Has been selected to the Pro Bowl in nine of the last 12 seasons (2009, 2011-12, 2014-16, 2018-20), with his nine career selections tied for No. 1 in team history with T Forrest Gregg and Favre. Is the only player in league history to register 500-plus passing attempts and single-digit INTs in three straight seasons, having done it twice in his career (2014-16, 2018-20). Among QBs with 30-plus passing TDs in a season, holds three of the top four single-season marks in NFL history for TD/INT ratio, including a league-record 9.60 mark (48/5) in 2020. Has the only three seasons in NFL history with 40-plus TD passes and seven or fewer INTs (45/6 in 2011, 40/7 in 2016 and 48/5 in 2020.
- »
- » 48/5 in 2020).
- Set an NFL single-season record in 2018 with his interception percentage of 0.34 (two INTs on 597 attempts), besting the previous mark held by Chiefs QB Damon Huard (0.41 in 2006). Also set a league record in 2018 for consecutive passing attempts without an INT (402). 33
- »
- Has thrown 224-plus passes with a single-digit INT total in each of the last 10 seasons (2011-20), the longest streak in NFL history ahead of Alex Smith (seven, 2013-18, 20) and Neil O'Donnell (five, 1991-95). In 198 career regular-season starts (since 2008), has posted 66 games with 300-plus passing yards (No. 5 in the NFL over that span), 125 without an interception (No. 1, min. 15 attempts) and 109 with a 100-plus passer rating (No. 2). In the franchise record books, holds eight of the top nine single-season marks for passer rating (2009-14, 2016, 2020), five of the top seven for passing TDS (2011-12, 2014, 2016, 2020), seven of the top eight for completion percentage (2010-14, 2016, 2020) and five of the top seven for passing yards (2009, 2011, 2014, 2016, 2018).

2020 that me of the top second top passing yards (2000, 2011, 2014, 2014, 2014, 2016, 2010).
2021 SEASON: Has started all eight games and has completed 173 of 258 passes (67.1 pct.) for 1,894 yards and 17 TDs with three INTs for a 105.7 rating ... Ranks No. 7 in the NFL in passer rating, tied for No. 3 in TD/INT ratio, No. 5 in INT percentage and tied for No. 5 in TD passes. Has posted a league-high six games on the season with multiple TD passes and no INTs... **AI New Orleans** (Sept. 12): Became the first player in franchise history to play in at least one regular-season game in 17 different seasons. Completed 15 of 28 passes (53.6 pct.) for 133 yards with two UNTs (36.8 rating)... **Vs. Detroit (Sept. 20**): Threw for 255 yards and four TDs on 22-of-27 passing (81.5 pct.) with no INTs for a 14.5.6 rating... Found WR Davante Adams on a 50-yard completion early in the third quarter, moving past John Elway (51.475 yards) for No. 10 on the NFL's all-time passing-yardage list. It marked the seventh time in its career that he threw four-plus TD passes and completed 80-plus percent of his passes, good for No. 3 in league history behind only Peyton Manning and Drew Brees (leight games each). It marked his 25th career game with four-plus TD passes and zero INTs, one shy of the NFL all-time mark held by QBs Tom Brady and Brees (26 each)...**AI San Francisco (Sept. 26**): Connected on 23 of 33 passes (69.7 pct.) for 261 yards and two TDs with no INTs for a 113.3 rating. Found Adams for a 1-yard TD pass in the first quarter and then connected with MR Marquez Valdes-Scantling for a 12-yard score early in the fourth quarter to put the Packers up. 24-1.4. After the 49ers took a 28-27 lead with 37 seconds remaining and Green Bay holding no timeouts, led the offense down the field for a six-play. 42-yard drive that was capped off by K Mason Crosby's game-winning 51-yard FG. On first down, found Adams deep down the midle over the outstretched arm of LB Fred Ware for a 25-yard gain to midfield. After spiking the ball to s pass to Adams late in the first half was the 422nd TD pass of his career as he moved past QB Philip Rivers (421) for No. 5 in NFL history. Posted a season-high eight completions of 16-plus yards. With just over two minutes remaining in overtime, found Cobb over the middle for a 15-yard gain on third-and-16, setting up Crosby's game-winning 49-yard FG...At Chicago (Oct. 17): Connected on 17 of 23 passes (73.9 pct.) for 195 yards and two TDs with no INTs (128.0 rating), his eighth consecutive divisional game with multiple TD passes, and no INTs as he tied his own NFL mark set in 2014-15. Brought his career passing-7D total at Solder Field to 25, tying Brett Favre for the most at the stadium in franchise history. Sealed the 24-14 win with a 4-yard TD run with 4:30 remaining in the game, his 13th career game with multiple TD passes, and TD run and no INTs, the most in NFL history. **... Vs. Washington (Oct. 24**): Threw for 274 yards and three TDs with no 10TS on 27-of-35 passing (77.1 pct.) for a 127.6 rating, his 19th career game with three-plus TD passes, zero INTs and a completion percentage of 75-plus, tied with Brady for No. 3 in NFL history (Brees, 29; Wanning, 23). **... At Arizona (Oct. 28**): Threw for 184 yards and two TDs on 22-of-37 passing (59.5 pct.) for a 90.4 rating despite being without Adams, Valdes-Scantling and WR Allen Lazard.

### **REGULAR-SEASON COMPARISON: PASSING - KANSAS CITY CHIEFS**

DATE	OPP	W/L	GP/GS	C	ATT	YDS.	AVG.	TD	LG	INT	SK	SKYD	RTG
12/18/11	GB @ KC	L	S	17	35	235	6.7	1	41	0	4	22	80.1
9/28/15	GB vs. KC	W	S	24	35	333	9.5	5	52	0	1	8	138.5
10/27/19	GB @ KC	W	S	23	33	305	9.2	3	67	0	5	49	129.0
TOTALS		2/1	3/3	64	103	873	8.5	9	67	0	10	79	

# AARON RODGERS' NFL REGULAR-SEASON PASSING/RUSHING STATISTICS

								PASS	ING						RUS	HING		
DATE	TEAM	GP	GS	ATT.	CMP.	PCT.	YDS	AVG.	TD	INT. LG	SK	LST	RATE	NO.	YDS.	AVG.	LG	TD
2005	Packers	3	0	16	9	56.3	65	4.1	0	1 16	3	28	39.8	2	7	3.5	8	0
2006	Packers	2	0	15	6	40.0	46	3.1	0	0 16	3	18	48.2	2	11	5.5	6	0
2007	Packers	2	0	28	20	71.4	218	7.8	1	0 43	3	24	106.0	7	29	4.1	13	0
2008	Packers	16	16	536	341	63.6	4,038	7.5	28	13 71t	34	231	93.8	56	207	3.7	21	4
2009	Packers	16	16	541	350	64.7	4,434	8.2	30	7 83t	50	306	103.2	58	316	5.4	35	5
2010	Packers	15	15	475	312	65.7	3,922	8.3	28	11 86t	31	193	101.2	64	356	5.6	27	4
2011	Packers	15	15	502	343	68.3	4,643	9.2	45	6 93t	36	219	122.5	60	257	4.3	25	3
2012	Packers	16	16	552	371	67.2	4,295	7.8	39	8 73	51	293	108.0	54	259	4.8	27t	2
2013	Packers	9	9	290	193	66.6	2,536	8.7	17	6 83t	21	117	104.9	30	120	4.0	18	0
2014	Packers	16	16	520	341	65.6	4,381	8.4	38	5 80t	28	174	112.2	43	269	6.3	19	2
2015	Packers	16	16	572	347	60.7	3,821	6.7	31	8 65t	46	314	92.7	58	344	5.9	18	1
2016	Packers	16	16	610	401	65.7	4,428	7.3	40	7 66t	35	246	104.2	67	369	5.5	23	4
2017	Packers	7	7	238	154	64.7	1,675	7.0	16	6 72	22	168	97.2	24	126	5.3	18	0
2018	Packers	16	16	597	372	62.3	4,442	7.4	25	2 75t	49	353	97.6	43	269	6.3	23	2
2019	Packers	16	16	569	353	62.0	4,002	7.0	26	4 74t	36	284	95.4	46	183	4.0	17	1
2020	Packers	16	16	526	372	70.7	4,299	8.2	48	5 78t	20	182	121.5	38	149	3.9	14	3
2021	Packers	8	8	258	173	67.1	1,894	7.3	17	3 59	17	123	105.7	18	47	2.6	16	2
TOTAL	S	205	198	6,845	4,458	65.1	53,139	7.8	429	92 93t	485	3,273	104.0	670	3,318	5.0	35	33

# AARON RODGERS' NFL POSTSEASON PASSING/RUSHING STATISTICS

								PASS	NG							RUS	SHING		
DATE	TEAM	GP	GS	ATT.	CMP.	PCT.	YDS	AVG.	TD	INT.	LG	SK	LST	RATE	NO.	YDS.	AVG.	LG	TD
2007	Packers	1	0	0	0	0.0	0	0.0	0	0	0	0	0	0.0	0	0	0.0	0	0
2009	Packers	1	1	42	28	66.7	423	10.1	4	1	44	5	19	121.4	3	13	4.3	13	1
2010	Packers	4	4	132	90	68.2	1,094	8.3	9	2	38	8	53	109.8	14	54	3.9	25	2
2011	Packers	1	1	46	26	56.5	264	5.7	2	1	21	4	23	78.5	7	66	9.4	16	0
2012	Packers	2	2	72	49	68.1	531	7.4	3	1	44	4	33	97.6	5	40	8.0	17	0
2013	Packers	1	1	26	17	65.4	177	6.8	1	0	26	4	20	97.8	2	11	5.5	9	0
2014	Packers	2	2	69	43	62.3	494	7.2	4	2	46t	3	26	91.1	4	8	2.0	12	0
2015	Packers	2	2	80	45	56.3	471	5.9	4	1	60	2	15	84.9	3	20	6.7	19	0
2016	Packers	3	3	128	80	62.5	1,004	7.8	9	2	42t	10	79	103.8	8	62	7.8	28	0
2019	Packers	2	2	66	47	71.2	569	8.6	4	2	65	5	38	104.9	6	14	2.3	14	0
2020	Packers	2	2	84	56	66.7	642	7.6	5	1	58t	5	32	104.4	4	-3	-0.8	1t	1
TOTAL	S	21	20	745	481	64.6	5,669	7.6	45	13	65	50	338	100.5	56	285	5.1	28	4

# SINGLE-GAME HIGHS: QUARTERBACK

Pass Attempts	61 vs. Detroit Lions, Nov 15, 2015	Passer Rating	158.3 vs. Oakland Raiders, Oct 20, 2019
	56 vs. Chicago Bears, Oct 20, 2016		155.4 at Cleveland Browns, Oct 25, 2009
Pass Completions	39 vs. Chicago Bears, Oct 20, 2016	Rush Attempts	12 at Atlanta Falcons, Nov 28, 2010
	37 at New York Jets, Dec 23, 2018		10 at Detroit Lions, Jan 01, 2017
Yards Passing	480 vs. Washington Football Team, Sep 15, 2013	Rushing Yards	60 at Atlanta Falcons, Oct 30, 2016
	442 at New York Jets, Dec 23, 2018		57 at Indianapolis Colts, Oct 07, 2012
	1 more at 442.	Longest Runs	35 vs. Minnesota Vikings, Nov 01, 2009
TD Passes	6 vs. Chicago Bears, Nov 09, 2014		27t vs. Detroit Lions, Dec 09, 2012
	6 at Houston Texans, Oct 14, 2012		1 more at 27.
Long Passes	93t vs. St. Louis Rams, Oct 16, 2011	Rushing TDs	2 at New York Jets, Dec 23, 2018
	86t vs. Miami Dolphins, Oct 17, 2010		2 vs. Denver Broncos, Oct 02, 2011
<b>Completion Percentage</b>	86.4 vs. Carolina Panthers, Oct 19, 2014	Rushing Average	6.5 at San Diego Chargers, Nov 06, 2011
	84.0 vs. Tennessee Titans, Dec 27, 2020		4.9 vs. St. Louis Rams, Oct 11, 2015
			1 more at 4.9.

DATE         TEAM         NO.         YOS.         AVG.         LO         VID           000508         FALCONS         25         313         12.5         441         3           100508         FALCONS         25         313         12.5         441         3           100509         at Tians         22         314         14.3         52         1           100509         at Visings         26         384         14.8         621         2           1011200         at Visings         26         384         14.8         621         2            11/2000         at Stelers         32         344         10.8         33         28         1           11/2000         at Stelers         34         316         9.3         28         1           11/21/1         at Visings         25         444         132         35         1           122010         at Stelers         34         316         3.3         28         1           112211         at Visings         25         444         132         35         1           102171         at Stelers         34         136         36 <th></th> <th></th> <th>MES (66): REGULA</th> <th></th> <th></th> <th></th> <th></th>			MES (66): REGULA				
1002008       FALCONS       25       313       12.5       441       3         11020200       ulONS       21       308       14.7       711       33         1002009       atViangs       26       334       14.8       621       22         1012009       atLons       29       338       12.3       4711       22         1122009       atLons       28       348       12.4       68       33         122009       atSeelers       26       383       14.7       881       33         122009       atSeelers       26       383       14.7       881       33         122010       atAcors       25       304       16.2       801       44         1121701       atAcors       25       404       16.2       801       42         1030711       atNors       27       308       16.2       841       22         1002111       atAcors       28       369       13.2       33       44         1002111       atAcors       28       369       13.2       33       45         1002111       atAcors       28       365       13.0       73	DATE	TEAM	NO.	YDS.	AVG.	LG	TD
110208     at Tkans     22     314     14.3     52     1       122200     LONS     21     308     14.7     711     3       1001000     Vikings     26     384     14.8     621     22       1172200     Jens     28     388     12.3     471     22       1172200     Jens     28     384     10.4     68     33       122000     Jens     28     383     14.7     681     33       122000     at Lons     28     383     14.7     681     31       122010     at Lons     28     383     14.7     681     31       1121010     at Kings     22     301     13.7     47     4       1122010     GIANTS     25     404     16.2     801     4       0304111     SAINTS     27     312     11.6     36     33       102211     BRONCOS     29     408     14.1     61     44       0304111     at Falcons     26     396     15.2     701     22       1002111     at Kins     18     31     31     31     31     31       112411     at Giants     28     399	09/14/08			328	13.7		
122808       LIONS       21       308       14.7       711       3         100500       atVikings       26       384       14.8       621       22         11/2209       49ERS       32       344       10.8       641       22         11/22009       at Bors       28       348       12.4       681       33         0327/10       at Bors       26       383       14.7       681       33         0327/10       at Bors       34       316       9.3       28       11         101710       DUPHINS       18       313       17.4       680       11         1128/10       at Vikings       22       301       13.7       47       44         1128/10       at Vikings       26       344       13.2       35       14         1128/10       at Falcons       26       344       13.2       361       4         1006/11       at Falcons       26       366       15.2       701       42         1006/11       at Falcons       26       369       13.2       33       4         1006/11       at Falcons       28       369       13.2 <t< td=""><td>10/05/08</td><td>FALCONS</td><td>25</td><td>313</td><td>12.5</td><td>44t</td><td>3</td></t<>	10/05/08	FALCONS	25	313	12.5	44t	3
100509       at Vikings       26       384       14.8       621       2         1017800       LONS       29       358       12.3       471       2         117209       94ERS       32       348       12.4       68       33         120200       at Shelers       26       383       14.7       686       11         10/17/10       DOLPHINS       18       313       17.4       861       11         11/2/10/1       at Kings       22       301       13.7       47       44         10/17/10       DOLPHINS       18       313       17.4       861       14         11/2/10/1       at Kacons       26       344       16.2       801       4         040/411       at Facons       26       396       15.2       701       2         10/02/11       at Kings       24       335       14.0       79t       33         10/23/11       at Kings       24       335       14.0       79t       32         10/24/11       at Gants       28       399       13.2       33       44         04/04/12       at Fams       30       303       10.1	11/02/08	at Titans	22	314	14.3	52	1
10/18/09       LONS       29       368       12.3       471       2         11/12/200       410ns       32       344       10.8       64t       2         11/12/200       at lons       28       383       14.7       831       33         12/20109       at Stelers       26       383       14.7       831       33         11/21/10       at Vikings       22       301       13.7       47       44         11/22/10       at Falcons       26       344       13.2       35       11         11/22/10       at Falcons       26       344       13.2       35       11         11/22/11       at Mints       19       308       16.2       84t       22         10/02/11       BKNCOS       29       488       14.1       61       44         10/02/11       at Minos       18       316       17.6       93t       33         10/02/11       BKNCOS       29       308       14.1       61       44         10/02/11       at Minos       28       369       13.2       33       14         10/02/11       at Bants       31       31       31	12/28/08	LIONS	21	308	14.7	71t	3
11/22/09     49ENS     32     344     10.8     64t     2       11/26/00     at Lons     28     348     12.4     68     3       10/27/10     at Bears     34     316     9.3     28     1       10/17/10     DULPHINS     18     313     17.4     86t     1       11/26/10     at Vikings     22     301     13.7     47     44       11/28/10     at Falcons     26     344     13.2     35     1       12/26/10     at Antrs     25     404     16.2     80t     4       09/0/11     at Natrs     29     408     14.1     61     4       10/0/11     at Panthers     19     308     16.2     94t     22       10/0/11     at Falcons     26     396     15.2     70t     28       10/0/11     at Kings     24     335     14.0     78t     33       10/2/11     at Gants     28     369     13.2     33     44       0/0/2/12     at Gants     28     369     13.2     33     44       0/0/2/12     at Gants     28     369     13.2     33     44       0/0/2/12     at Gants <td< td=""><td>10/05/09</td><td>at Vikings</td><td>26</td><td>384</td><td>14.8</td><td>62t</td><td>2</td></td<>	10/05/09	at Vikings	26	384	14.8	62t	2
11/26/09       at Skelers       28       348       12.4       68       3         12/20/0       at Bears       34       316       9.3       28       1         10/17/10       DULPHINS       18       313       17.4       46t       1         11/2/10       at Falcons       26       344       13.2       35       1         11/2/10       at Falcons       26       344       13.2       36       3         09/08/11       at Falcons       26       344       16.2       84t       2         09/08/11       at Falcons       27       312       11.6       36       3         09/18/11       at Falcons       26       396       15.2       70t       2         10/2/11       at MotOS       29       408       14.1       61       4         10/2/11       at MotOS       29       408       14.0       78       3         11/2/11       at Lons       22       307       14.0       68t       22         10/3/11       at Vings       28       389       13.2       33       14         10/2/11       at Gaints       28       313       119	10/18/09	LIONS	29	358	12.3	47t	2
12/20/09     at Steelers     26     383     14.7     83t     3       04/2/10     at Bears     34     316     9.3     28     1       11/2/10     at Vikings     22     301     13.7     47     44       11/2/10     at Vikings     22     301     13.7     47     44       11/2/10     at Altons     26     344     13.2     35     1       12/26/10     GIANTS     25     404     16.2     80t     4       00/01/11     at Falcons     26     396     15.2     70t     42       10/02/11     BRONCOS     29     408     14.1     61     4       10/02/11     BRONCOS     29     408     14.0     79t     33       10/21/11     BRONCOS     24     335     14.0     79t     33       10/21/11     at Falcons     26     396     15.2     70t     22       10/21/11     at Falcons     28     389     13.2     33     4       09/30/12     SAINTS     31     319     10.3     20     44       10/21/11     at Gants     28     389     13.2     33     4       09/30/12     SAINTS <t< td=""><td>11/22/09</td><td>49ERS</td><td>32</td><td>344</td><td>10.8</td><td>64t</td><td>2</td></t<>	11/22/09	49ERS	32	344	10.8	64t	2
09/27/10     at Bears     34     316     9.3     28     1       10/17/10     DUPHINS     18     313     17.4     86t     1       11/12/10     at Vainags     22     301     13.7     47     44       11/2/01     at Vainags     22     344     13.2     35     11       12/26/10     GIANTS     25     404     16.2     80t     44       09/08/11     SAINTS     27     312     11.6     36     33       10/27/10     BANCOS     29     408     14.1     61     44       10/09/11     at Panthers     19     306     15.2     70t     22       10/07/11     RAMS     18     316     17.6     93t     33       10/23/11     at Vikings     24     335     14.0     79t     33       11/24/11     at Lons     22     307     14.0     65t     22       03/09/12     49ERS     30     303     10.1     49t     42       03/09/12     atemas     27     342     12.7     34     33       12/24/12     atemas     30     342     11.4     48t     49       03/07/12     atemas     27 <td>11/26/09</td> <td>at Lions</td> <td>28</td> <td>348</td> <td>12.4</td> <td>68</td> <td>3</td>	11/26/09	at Lions	28	348	12.4	68	3
10/17/10       DOLPHINS       18       313       17.4       86t       1         11/21/10       at Falcons       26       344       13.2       35       1         11/21/10       at Falcons       26       344       13.2       35       1         11/21/10       at Falcons       26       344       13.2       35       1         12/26/10       GIANTS       27       312       11.6       36       3         00/08/11       at Pathters       19       308       16.2       84t       2         10/02/11       BONDOS       29       408       14.1       61       4         10/02/11       at Falcons       26       396       15.2       70t       2         10/14/11       at Saints       28       369       13.2       33       4         09/09/12       at Saints       28       369       13.2       33       4         09/09/12       at Bars       21       333       15.9       38       33         12/23/12       at Wans       30       342       11.4       52       34         10/14/12       at Bars       21       333       15.9	12/20/09	at Steelers	26	383	14.7	83t	3
11/21/10       at Vikings       22       301       13.7       47       4         11/22/010       at Jacons       26       344       13.2       35       1         12/26/10       GIANTS       25       404       16.2       801       44         09/08/11       SUMTS       27       312       11.6       36       33         09/08/11       BAINTS       29       408       14.1       61       44         10/02/11       at Pathers       19       308       16.2       84t       22         10/16/11       RAMS       18       316       17.6       931       33         10/23/11       at Vikings       24       335       14.0       79t       33         11/24/11       at Giants       28       369       13.2       33       44         09/03/12       SAINTS       31       319       10.3       20       44         10/21/12       at Rams       30       342       11.4       48       6         10/21/12       at Rams       30       342       11.4       52       33         12/2012       at Wars       21       333       15.9       <	09/27/10	at Bears	34	316	9.3	28	1
11/28/10       at Falcons       26       344       13.2       35       1         12/26/10       GIANTS       25       404       16.2       801       4         09/08/11       SAINTS       27       312       11.6       36       33         01/02/11       BRONCOS       29       408       14.1       61       44         10/02/11       at Pathbers       26       396       15.2       701       2         10/16/11       Falcons       26       396       15.2       701       2         10/16/11       AtMis       18       316       17.6       931       3         11/24/11       at Usings       24       335       14.0       791       3         12/04/11       at Giants       28       369       13.2       33       4         09/09/2       49FS       30       303       10.1       48       6         10/21/12       at Rams       31       319       10.3       20       44         10/31/13       at Reans       21       333       15.9       38       31         10/23/13       at Marps       21       333       15.9       3	10/17/10	DOLPHINS	18	313	17.4	86t	1
12/26/10       GIANTS       25       404       16.2       80t       4         09/08/11       SANTS       27       312       11.6       36       3         09/18/11       at Panthers       19       308       16.2       84t       22         10/02/11       BONDOS       29       408       14.1       61       44         10/02/11       at Noncos       26       396       15.2       70t       22         10/16/11       at Valors       22       307       14.0       65t       22         10/21/11       at Vikings       24       335       14.0       79t       33         10/21/11       at Giants       28       369       13.2       33       44         09/30/12       Sers       30       303       10.1       49       2         09/30/12       Sers       30       333       10.1       48       6         10/17/12       at Rams       30       342       11.4       52       33         12/30/12       at Nas       27       342       12.7       34       33         12/30/12       at Nas       25       316       13.0       7	11/21/10	at Vikings	22	301	13.7	47	4
09/08/11         SAINTS         27         312         11.6         36         3           09/18/11         at Panthers         19         308         16.2         844         2           10/02/11         BRONCOS         29         408         14.1         61         44           10/09/11         at Nacos         26         396         15.2         701         2           10/16/11         RAMS         18         316         17.6         931         3           10/21/11         at Lions         22         307         14.0         651         24           11/24/11         at Gaints         28         399         13.2         33         4           09/09/12         4FRS         30         303         10.1         49         2           09/09/12         at Rams         30         342         11.4         52         33           10/14/12         at Rams         30         342         11.4         52         33           12/23/12         at Rams         21         333         15.9         38         3           09/073         at Ravens         17         315         18.5         641	11/28/10	at Falcons	26	344	13.2	35	1
09/18/11       at Panthers       19       308       16.2       84t       2         1002/11       BRONCOS       29       408       14.1       61       4         1009/11       at Falcons       26       396       15.2       70t       2         1016/11       AtMS       18       316       7.6       93t       3         10/23/11       at Vikings       24       335       14.0       79t       3         11/24/11       at Lians       28       369       13.2       33       4         09/9/2       49ERS       30       333       10.1       49       2         09/9/2       44ERS       30       342       11.4       48t       6         10/14/12       at Rams       30       342       11.4       52       33         12/24/12       at Rams       27       342       12.7       34       3         12/24/13       at Rams       17       315       18.5       64t       1         10/3/3       at Bavens       17       315       18.5       64t       1         10/3/13       at Bavens       17       315       18.5       64t	12/26/10	GIANTS	25	404	16.2	80t	4
10/02/11       BRONCOS       29       408       14.1       61       4         10/09/11       at Falcons       26       366       15.2       701       2         10/16/11       RAMS       18       316       17.6       931       3         10/23/11       at Vikings       24       335       14.0       791       3         10/23/11       at Giants       28       369       13.2       33       44         09/09/12       SAINTS       31       319       10.3       20       44         09/09/12       SAINTS       31       319       10.3       20       44         10/21/12       at Rams       30       342       11.4       52       33         12/23/12       ITANS       27       342       12.7       34       33         12/23/12       at Rams       30       342       11.4       52       36         12/23/12       at Rams       21       333       15.9       38       30       34         09/08/13       at Baers       25       318       12.7       48       2       36       36       30       31       30       31	09/08/11	SAINTS	27	312	11.6	36	3
10/09/11       at Falcons       26       396       15.2       70t       2         10/6/11       RAMS       18       316       17.6       931       3         10/23/11       at Vikings       24       335       14.0       661       2         11/24/11       at Cions       22       307       14.0       66t       2         11/24/11       at Cions       28       369       13.2       33       4         09/09/12       49ERS       30       303       10.1       49       2         09/09/12       at Exans       24       338       14.1       48t       6         10/14/12       at Texans       24       338       14.1       52       3         12/23/12       TITANS       27       342       12.7       34       3         12/23/12       TITANS       27       342       12.7       34       3         09/05/13       WASHINGTON       34       480       14.1       57       44         10/33/13       at Revens       17       315       18.5       64t       1         12/29/13       at Bears       25       366       13.8 <td< td=""><td>09/18/11</td><td>at Panthers</td><td>19</td><td>308</td><td>16.2</td><td>84t</td><td>2</td></td<>	09/18/11	at Panthers	19	308	16.2	84t	2
10/16/11       RAMS       18       316       17.6       931       3         10/23/11       at Vikings       24       335       14.0       79t       3         11/24/11       at Lions       22       307       14.0       65t       2         12/04/11       at Lions       28       369       13.2       33       44         09/09/2       49ENS       30       303       10.1       49       2         09/09/2       49ENS       30       303       10.1       49       2         09/09/2       44       338       14.1       48t       6         10/14/12       at Texans       24       338       14.1       48t       6         10/21/12       at Rams       30       342       11.4       52       33         12/23/12       TTANS       27       342       12.7       34       33         09/08/13       at 9ers       21       333       15.9       38       33         09/08/13       at 9ers       25       318       12.7       48t       2         09/04/14       JETS       25       346       13.8       80t       3	10/02/11	BRONCOS	29	408	14.1	61	4
10/23/11       at Vikings       24       335       14.0       79t       3         11/24/11       at Lions       22       307       14.0       66t       2         12/04/11       at Giants       28       369       13.2       33       4         09/09/12       49ERS       30       303       10.1       49       2         09/09/12       40Kints       31       319       10.3       20       4         10/14/12       at Texans       24       338       14.1       48t       6         10/21/12       at Rams       30       342       11.4       52       3         12/23/12       at Hars       27       342       12.7       34       3         12/30/12       at Wikings       28       365       13.0       73       4         10/313       at Ravens       17       315       18.5       64t       1         12/29/13       at Bears       25       318       12.7       48t       2         09/15/13       WASHINGTON       34       480       14.1       57       4         10/29/14       at Bears       25       318       15.5	10/09/11	at Falcons	26	396	15.2	70t	2
11/24/11       at Lions       22       307       14.0       651       2         12/04/11       at Giants       28       369       13.2       33       44         09/09/12       48ERS       30       303       10.1       49       2         09/30/12       SAINTS       31       319       10.3       20       44         10/14/12       at Rexans       30       342       11.4       52       33         10/21/12       at Rams       30       342       11.4       52       33         12/23/12       TITANS       27       342       12.7       34       33         12/30/12       at Vikings       28       365       13.0       73       44         09/06/13       at Aevens       17       315       18.5       64t       1         12/29/13       at Bears       25       318       12.7       48t       2         09/14/14       JETS       25       346       13.8       80t       33         11/09/14       BEARS       18       315       17.5       73t       66         11/19/14       BEARS       24       368       15.3       45	10/16/11	RAMS	18	316	17.6	93t	3
11/24/11       at Lions       22       307       14.0       651       2         12/04/11       at Giants       28       369       13.2       33       44         09/09/12       48ERS       30       303       10.1       49       2         09/30/12       SAINTS       31       319       10.3       20       44         10/14/12       at Rexans       30       342       11.4       52       33         10/21/12       at Rams       30       342       11.4       52       33         12/23/12       TITANS       27       342       12.7       34       33         12/30/12       at Vikings       28       365       13.0       73       44         09/06/13       at Aevens       17       315       18.5       64t       1         12/29/13       at Bears       25       318       12.7       48t       2         09/14/14       JETS       25       346       13.8       80t       33         11/09/14       BEARS       18       315       17.5       73t       66         11/19/14       BEARS       24       368       15.3       45	10/23/11	at Vikings	24	335	14.0	79t	3
12/04/11       at Giants       28       369       13.2       33       4         09/09/12       49ERS       30       303       10.1       49       2         09/30/12       SAINTS       31       319       10.3       20       4         10/14/12       at Texans       24       338       14.1       481       6         10/21/12       at Rams       30       342       11.4       52       3         12/230/12       at Vikings       28       365       13.0       73       4         09/08/13       at 49ers       21       333       15.9       38       3         09/08/13       at 49ers       21       333       15.9       38       3         09/08/13       at 9aers       25       318       12.7       48       2         09/08/13       at Baers       25       318       12.7       48       2         09/14/14       JETS       25       346       13.8       801       3         09/28/14       at Baers       22       302       13.7       46       4         10/26/14       at Saints       28       418       14.9       701<		-					
09/09/12         49ERS         30         303         10.1         49         2           09/30/12         SAINTS         31         319         10.3         20         4           10/14/12         at Texans         24         338         14.1         481         66           10/21/12         at Rams         30         342         11.4         52         33           12/23/12         at Vikings         28         365         13.0         73         44           09/08/13         at 49ers         21         333         15.9         38         33           09/15/13         WASHINGTON         34         480         14.1         57         44           10/37.3         at Revens         17         315         18.5         64t         1           12/29/13         at Bears         25         318         12.7         48t         2           09/28/14         at Bears         22         302         13.7         46         4           10/26/14         at Barts         28         418         14.9         70t         1           11/09/14         BEARS         18         315         17.5							4
09/30/12       SAINTS       31       319       10.3       20       4         10/14/12       at Texans       24       338       14.1       48t       6         10/21/12       at Rams       30       342       11.4       52       3         12/23/12       TITANS       27       342       12.7       34       3         12/30/12       at Vikings       28       365       13.0       73       4         09/08/13       at 9ers       21       333       15.9       38       3         09/15/13       WASHINGTON       34       480       14.1       57       4         10/13/13       at Revens       17       315       18.5       64t       1         12/29/13       at Bears       25       318       12.7       48t       2         09/14/14       JETS       25       366       13.8       80t       3       3         09/28/14       at Bears       22       302       13.7       46       4       4         10/26/14       at Saints       28       418       14.9       70t       1         11/09/14       BEARS       18       315							
10/14/12       at Texans       24       338       14.1       48t       6         10/21/12       at Rams       30       342       11.4       52       3         12/23/12       TTANS       27       342       12.7       34       3         12/30/12       at Vikings       28       365       13.0       73       4         09/08/13       at Agers       21       333       15.9       38       33         09/15/13       WASHINGTON       34       480       14.1       57       4         10/13/13       at Ravens       17       315       18.5       64t       1         12/29/13       at Bears       25       318       12.7       48t       2         09/14/14       JETS       25       346       13.8       80t       3         09/28/14       at Bears       22       302       13.7       46       4         10/20/14       BEARS       18       315       17.5       73t       6         11/20/14       BEARS       18       315       17.5       64       3         11/20/14       ALCONS       24       327       13.6       60t <td></td> <td></td> <td></td> <td></td> <td></td> <td></td> <td></td>							
10/21/12       at Rams       30       342       11.4       52       3         12/23/12       TITANS       27       342       12.7       34       3         12/30/12       at Vikings       28       365       13.0       73       44         09/08/13       at 49ers       21       333       15.9       38       3         09/18/14       at Ravens       17       315       18.5       64t       1         10/13/13       at Ravens       17       315       18.5       64t       1         12/29/13       at Bears       25       318       12.7       48t       2         09/14/14       at Bears       22       302       13.7       46       44         10/26/14       at Saints       28       418       14.9       70t       1         11/09/14       BEARS       18       315       17.5       73t       66         11/16/14       EAGLES       22       341       15.5       64       33         11/20/14       At Buccaneers       31       318       10.3       30       11         11/20/14       At Buccaneers       31       318       10.3<							
12/23/12       TITANS       27       342       12.7       34       3         12/30/12       at Vikings       28       365       13.0       73       4         09/08/13       at 49ers       21       333       15.9       38       33         09/15/13       WASHINGTON       34       460       14.1       57       4         10/13/13       at Ravens       17       315       18.5       64t       1         12/29/13       at Bears       25       318       12.7       48t       2         09/14/14       JETS       25       346       13.8       80t       3         09/28/14       at Bears       22       302       13.7       46       4         10/26/14       at Saints       28       418       14.9       70t       1         11/09/14       BEARS       18       315       17.5       73t       6         11/109/14       BEARS       24       326       15.3       45t       2         12/21/14       at Buccaneers       31       318       10.3       30       11         09/28/15       CHEFS       24       333       3.9 <t< td=""><td></td><td></td><td></td><td></td><td></td><td></td><td></td></t<>							
12/30/12at Vikings2836513.073409/08/13at 49ers2133315.9383309/15/13WASHINGTON3448014.157410/13/13at Ravens1731518.564t112/29/13at Bears2531812.748t209/14/14JETS2534613.880t309/24/14at Bears2230213.746410/26/14at Saints2841814.970t111/09/14BEARS1831517.573t611/16/14EAGLES2234115.564311/30/14PATRIOTS2436815.345t212/20/14FALCONS2432713.660t312/21/14at Buccaneers3131810.330109/28/15CHIEFS2433313.9525511/08/15at Panthers2536914.853t411/20/16BEARS393268.4253311/20/16BEARS3137112.046211/20/16at Washington2635113.547311/20/16at Eagles3031310.450212/24/16ViKINGS2831111.132t109/10/17S							
09/08/13       at 49es       21       333       15.9       38       3         09/15/13       WASHINGTON       34       480       14.1       57       4         10/13/13       at Ravens       17       315       18.5       641       1         12/29/13       at Bears       25       318       12.7       481       22         09/14/14       JETS       25       346       13.8       80t       3         09/28/14       at Bears       22       302       13.7       46       4         10/26/14       at Sints       28       418       14.9       70t       1         11/09/14       BEARS       18       315       17.5       73t       66         11/16/14       EAGLES       22       341       15.5       64       33         11/20/14       FALCONS       24       368       15.3       45t       22         12/20/14       FALCONS       24       333       13.9       52       55         11/20/15       LHEFS       24       333       13.9       52       5         11/20/16       BEARS       39       326       8.4       25							
09/15/13       WASHINGTON       34       480       14.1       57       4         10/13/13       at Ravens       17       315       18.5       64t       1         12/29/13       at Bears       25       318       12.7       48t       2         09/14/14       JETS       25       346       13.8       80t       3         09/28/14       at Bears       22       302       13.7       46       4         10/26/14       at Saints       28       418       14.9       70t       1         11/09/14       BEARS       18       315       17.5       73t       6         11/16/14       EAGLES       22       341       15.5       64       3         11/16/14       EAGLES       22       341       15.5       64       3         11/13/14       PATRIOTS       24       368       15.3       45t       2         12/20/14       at Buccaneers       31       318       10.3       30       1         09/28/15       CHIEFS       24       333       13.9       52       5         11/08/15       at Panthers       25       369       14.8       <		-					
10/13/13at Ravens1731518.564t112/29/13at Bears2531812.748t209/14/14JETS2534613.880t309/28/14at Bears2230213.746410/26/14at Saints2841814.970t111/09/14BEARS1831517.573t6611/16/14EAGLES2234115.564311/30/14PATRIOTS2436815.345t2212/08/14FALCONS2432713.660t312/21/14at Buccaneers3131810.330109/28/15CHIEFS2433313.9525511/08/15at Panthers2536914.853t4411/15/15LIONS353339.5322211/20/16BEARS393268.4253311/20/16at Washington2635113.5473311/20/16at Eagles3031310.4502212/24/16VIKINGS2831111.1394409/10/17SEAHAWKS2831111.1312109/24/17BINGALS2831310.433t209/24/17BINGALS2831311.2723310/07/18							
12/29/13at Bears2531812.748t209/14/14JETS2534613.880t309/28/14at Bears2230213.746410/26/14at Saints2841814.970t111/09/14BEARS1831517.573t611/16/14EAGLES2234115.564311/30/14PATRIOTS2436815.345t212/08/14FALCONS2432713.660t312/21/14at Buccaneers3131810.330109/28/15CHIEFS2433313.9525511/08/15at Panthers2536914.853t4411/15/15LIONS353339.5322211/20/16BEARS393268.4253311/20/16at Washington2635113.5473311/20/16at Washington2635113.5473411/20/16at Eagles3031310.4502212/24/16VIKINGS2831111.1394409/10/17SEAHAWKS2831111.1312109/24/17BENGALS2831310.433t209/24/17BENGALS2831311.2723310/07/18 <t< td=""><td></td><td></td><td></td><td></td><td></td><td></td><td></td></t<>							
09/14/14JETS2534613.880t309/28/14at Bears2230213.746410/26/14at Saints2841814.970t111/09/14BEARS1831517.573t611/16/14EAGLES2234115.564311/30/14PATRIOTS2436815.345t2212/08/14FALCONS2432713.660t312/21/14at Buccaneers3131810.330109/28/15CHIEFS2433313.9525511/08/15at Panthers2536914.853t4411/15/15LIONS353339.5322211/20/16BEARS393268.4253311/20/16at Washington2635113.5473311/28/16at Eagles3031310.4502212/24/16VIKINGS2831111.1394409/10/17SEAHAWKS2831111.1312109/24/17BENGALS2831310.433t209/24/17BENGALS2831311.2723310/07/18at Lions3244213.85434							
09/28/14         at Bears         22         302         13.7         46         4           10/26/14         at Saints         28         418         14.9         70t         1           11/09/14         BEARS         18         315         17.5         73t         6           11/16/14         EAGLES         22         341         15.5         64         3           11/30/14         PATRIOTS         24         368         15.3         45t         22           12/08/14         FALCONS         24         327         13.6         60t         3           12/21/14         at Buccaneers         31         318         10.3         30         1           09/28/15         CHIEFS         24         333         13.9         52         55           11/08/15         at Panthers         25         369         14.8         53t         44           11/15/15         LIONS         35         333         9.5         32         22           10/20/16         BEARS         39         326         8.4         25         33           11/12/16         at Titans         31         371         12.0         4							
10/26/14at Saints2841814.970t111/09/14BEARS1831517.573t611/16/14EAGLES2234115.564311/30/14PATRIOTS2436815.345t212/08/14FALCONS2432713.660t312/21/14at Buccaneers3131810.330109/28/15CHIEFS2433313.9525511/08/15at Panthers2536914.853t4411/15/15LIONS353339.5322210/20/16BEARS393268.425311/12/16at Titans3137112.0462211/20/16at Bagles3031310.4502212/24/16VIKINGS2831111.1394409/10/17SEAHAWKS2831111.132t109/17/17at Falcons3334310.433t209/24/17BENGALS2831311.272310/07/18at Lions3244213.8543							
11/09/14         BEARS         18         315         17.5         73t         6           11/16/14         EAGLES         22         341         15.5         64         3           11/30/14         PATRIOTS         24         368         15.3         45t         2           12/08/14         FALCONS         24         327         13.6         60t         3           12/21/14         at Buccaneers         31         318         10.3         30         1           09/28/15         CHIEFS         24         333         13.9         52         55           11/08/15         at Panthers         25         369         14.8         53t         44           11/15/15         LIONS         35         333         9.5         32         22           10/20/16         BEARS         39         326         8.4         25         3           11/13/16         at Titans         31         371         12.0         46         2           11/20/16         at Washington         26         351         13.5         47         3           11/28/16         at Eagles         30         313         10.4 <td< td=""><td></td><td></td><td></td><td></td><td></td><td></td><td></td></td<>							
11/16/14       EAGLES       22       341       15.5       64       3         11/30/14       PATRIOTS       24       368       15.3       45t       2         12/08/14       FALCONS       24       327       13.6       60t       3         12/21/14       at Buccaneers       31       318       10.3       30       1         09/28/15       CHIEFS       24       333       13.9       52       55         11/08/15       at Panthers       25       369       14.8       53t       44         11/15/15       LIONS       35       333       9.5       32       22         10/20/16       BEARS       39       326       8.4       25       33         11/13/16       at Titans       31       371       12.0       46       22         11/20/16       at Washington       26       351       13.5       47       33         11/20/16       at Eagles       30       313       10.4       50       22         12/24/16       VIKINGS       28       311       11.1       39       44         09/10/17       at Ealens       33       343       10.4							
11/30/14PATRIOTS2436815.3451212/08/14FALCONS2432713.660t312/21/14at Buccaneers3131810.330109/28/15CHIEFS2433313.9525511/08/15at Panthers2536914.853t4411/15/15LIONS353339.5322210/20/16BEARS393268.425311/13/16at Titans3137112.0462211/20/16at Washington2635113.547311/28/16at Eagles3031310.4502212/24/16VIKINGS2831111.1394409/10/17SEAHAWKS2831111.132t109/17/17at Falcons3334310.433t209/24/17BENGALS2831311.272310/07/18at Lions3244213.8543							
12/08/14FALCONS2432713.660t312/21/14at Buccaneers3131810.330109/28/15CHIEFS2433313.952511/08/15at Panthers2536914.853t411/15/15LIONS353339.532210/20/16BEARS393268.425311/13/16at Titans3137112.046211/20/16at Washington2635113.547311/28/16at Eagles3031310.450212/24/16VIKINGS2834712.4484401/01/17at Lions2730011.139409/10/17SEAHAWKS2831111.132t109/17/17at Falcons3334310.433t209/24/17BENGALS2831311.272310/07/18at Lions3244213.8543							
12/21/14at Buccaneers3131810.330109/28/15CHIEFS2433313.952511/08/15at Panthers2536914.853t411/15/15LIONS353339.532210/20/16BEARS393268.425311/13/16at Titans3137112.046211/20/16at Washington2635113.547311/28/16at Eagles3031310.450212/24/16VIKINGS2834712.448409/10/17SEAHAWKS2831111.132t109/17/17at Falcons3334310.433t209/24/17BENGALS2831311.2723310/07/18at Lions3244213.8543							
09/28/15         CHIEFS         24         333         13.9         52         5           11/08/15         at Panthers         25         369         14.8         53t         4           11/15/15         LIONS         35         333         9.5         32         2           10/20/16         BEARS         39         326         8.4         25         3           11/13/16         at Titans         31         371         12.0         46         2           11/20/16         at Washington         26         351         13.5         47         3           11/28/16         at Eagles         30         313         10.4         50         2           12/24/16         VIKINGS         28         347         12.4         48         4           09/10/17         at Lions         27         300         11.1         39         4           09/10/17         SEAHAWKS         28         311         11.1         32t         1           09/17/17         at Falcons         33         343         10.4         33t         2           09/24/17         BENGALS         28         313         11.2         72							
11/08/15at Panthers2536914.853t411/15/15LIONS353339.532210/20/16BEARS393268.425311/13/16at Titans3137112.046211/20/16at Washington2635113.547311/28/16at Eagles3031310.450212/24/16VIKINGS2834712.448409/10/17SEAHAWKS2831111.132t109/17/17at Falcons3334310.433t209/24/17BENGALS2831311.272310/07/18at Lions3244213.8543							
11/15/15LIONS353339.532210/20/16BEARS393268.425311/13/16at Titans3137112.046211/20/16at Washington2635113.547311/28/16at Eagles3031310.450212/24/16VIKINGS2834712.448409/10/17SEAHAWKS2831111.1321109/17/17at Falcons3334310.4331209/24/17BENGALS2831311.272310/07/18at Lions3244213.8543							
10/20/16BEARS393268.425311/13/16at Titans3137112.046211/20/16at Washington2635113.547311/28/16at Eagles3031310.450212/24/16VIKINGS2834712.448401/01/17at Lions2730011.139409/10/17SEAHAWKS2831111.132t109/17/17at Falcons3334310.433t209/24/17BENGALS2831311.272310/07/18at Lions3244213.8543							
11/13/16at Titans3137112.046211/20/16at Washington2635113.547311/28/16at Eagles3031310.450212/24/16VIKINGS2834712.448401/01/17at Lions2730011.139409/10/17SEAHAWKS2831111.132t109/17/17at Falcons3334310.433t209/24/17BENGALS2831311.272310/07/18at Lions3244213.8543							
11/20/16at Washington2635113.547311/28/16at Eagles3031310.450212/24/16VIKINGS2834712.448401/01/17at Lions2730011.139409/10/17SEAHAWKS2831111.132t109/17/17at Falcons3334310.433t209/24/17BENGALS2831311.272310/07/18at Lions3244213.8543							
11/28/16at Eagles3031310.450212/24/16VIKINGS2834712.448401/01/17at Lions2730011.139409/10/17SEAHAWKS2831111.132t109/17/17at Falcons3334310.433t209/24/17BENGALS2831311.272310/07/18at Lions3244213.8543							
12/24/16VIKINGS2834712.448401/01/17at Lions2730011.139409/10/17SEAHAWKS2831111.132t109/17/17at Falcons3334310.433t209/24/17BENGALS2831311.272310/07/18at Lions3244213.8543							
01/01/17         at Lions         27         300         11.1         39         4           09/10/17         SEAHAWKS         28         311         11.1         32t         1           09/17/17         at Falcons         33         343         10.4         33t         2           09/24/17         BENGALS         28         313         11.2         72         3           10/07/18         at Lions         32         442         13.8         54         3							
09/10/17         SEAHAWKS         28         311         11.1         32t         1           09/17/17         at Falcons         33         343         10.4         33t         2           09/24/17         BENGALS         28         313         11.2         72         3           10/07/18         at Lions         32         442         13.8         54         3							
09/17/17         at Falcons         33         343         10.4         33t         2           09/24/17         BENGALS         28         313         11.2         72         3           10/07/18         at Lions         32         442         13.8         54         3							
09/24/17         BENGALS         28         313         11.2         72         3           10/07/18         at Lions         32         442         13.8         54         3							
10/07/18 at Lions 32 442 13.8 54 3							
10/15/18 49ERS 25 425 17.0 60 2							
	10/15/18	49ERS	25	425	17.0	60	2

11/15/18	at Seahawks	21	332	15.8	57	2
12/23/18	at Jets	37	442	11.9	49t	2
09/26/19	EAGLES	34	422	12.4	58	2
10/20/19	RAIDERS	25	429	17.2	74t	5
10/27/19	at Chiefs	23	305	13.3	67t	3
12/29/19	at Lions	27	323	12.0	33	2
09/13/20	at Vikings	32	364	11.4	45t	4
10/05/20	FALCONS	27	327	12.1	29	4
11/05/20	at 49ers	25	305	12.2	52t	4
11/15/20	JAGUARS	24	325	13.5	78t	2
11/22/20	at Colts	27	311	11.5	47	3
10/10/21	at Bengals	27	344	12.7	59	2
300-YAF	RD PASSING GAMES	(8): POSTSE	ASON			
DATE	TEAM	NO.	YDS.	AVG.	LG	TD
01/10/10	at Cardinals	28	423	15.1	44	4
01/15/11	at Falcons	31	366	11.8	34	3
02/06/11	STEELERS	24	304	12.7	38	3
01/11/15	COWBOYS	24	316	13.2	46t	3
01/08/17	GIANTS	25	362	14.5	42t	4
01/15/17	at Cowboys	28	355	12.7	35	2
01/19/20	at 49ers	31	326	10.5	65	2
01/24/21	BUCCANEERS	33	346	10.5	50t	3

NFL debut: vs. New Orleans, 10/9/05 First NFL start: vs. Minnesota, 9/8/08 First passing TD: at Dallas, 11/29/07 (11 yds., G.Jennings) First ushing TD vs. Minnesota, 98/08 (1 yd.) First INT: at Baltimore, 12/19/05 (C.Williams)

CAREER TRANSACTIONS 2005 - Selected by Green Bay Packers in the first round (24th overall) of '05 NFL Draft, April 23...Signed first contract, Aug. 1. 2006 - Placed on injured reserve (foot), Nov. 21. 2008 - Signed contract extension, Oct. 31. 2013 - Signed contract extension, April 26. 2017 - Placed on injured reserve (collarbone), Oct. 20...Activated from injured reserve/designated for return, Dec. 16...Placed on injured reserve (collarbone), Dec. 19. 2018 - Signed contract extension, Aug. 29.

							P/	ASSING							RUSHI	NG	
DATE	OPPONENT	P/S	ATT	CMP	YDS	PCT	Y/A	Y/C	TD	INT	LG	SK/YD	RATE	ATT	YDS	LG	TD
09/12	at Saints	S	28	15	133	53.6	4.8	8.9	0	2	31	1/11	36.8	0	0	0	0
09/20	Lions	S	27	22	255	81.5	9.4	11.6	4	0	50	3/28	145.6	4	6	5	0
09/26	at 49ers	S	33	23	261	69.7	7.9	11.3	2	0	47	1/8	113.3	0	0	0	0
10/03	Steelers	S	36	20	248	55.6	6.9	12.4	2	0	28	3/12	95.6	3	2	4t	1
10/10	at Bengals	S	39	27	344	69.2	8.8	12.7	2	1	59	2/11	102.9	0	0	0	0
10/17	at Bears	S	23	17	195	73.9	8.5	11.5	2	0	41	3/26	128.0	7	19	16	1
10/24	Washington	S	35	27	274	77.1	7.8	10.1	3	0	26	3/27	127.6	2	17	15	0
10/28	at Cardinals	S	37	22	184	59.5	5.0	8.4	2	0	33	1/0	90.4	2	3	4	0
2021 T	OTALS	8-8	258	173	1,894	67.1	7.3	10.9	17	3	59	17/123	105.7	18	47	16	2



Ht: 5-9 | Wt: 212 | Born: September 23, 1999 | NFL Games Played/Started: 8/1 | Acquired: D3-21

### AT A GLANCE

- Finished his career at Clemson ranked No. 6 in school history in receptions (181) and No. 12 in receiving yards (2,144). » Was one of only five players at Clemson from 2000-20 to record a rushing touchdown, a receiving TD and a TD on a punt return
- 33 Earned first-team All-Atlantic Coast Conference honors as a senior in 2020 after recording career highs in receptions (77), receiving yards (1,020) and receiving TDs (seven).

- <sup>necevining</sup> yarus (1,020) and recevining TDS (severi).
   <sup>necevining</sup> During the 2020 season, became the first player in school history to register six-plus receptions in seven straight games.
   <sup>necevining</sup> Earned honorable mention All-ACC recognition at both WR and as an all-purpose player as a junior in 2019.
   <sup>necevining</sup> Was named Mr. Football at the 4A level in the state of Tennessee in both his junior and senior seasons, finishing his career at Knoxville (Tenn.) Catholic High School with 3,498 receiving yards and 47 TD catches.

2021 SEASON: Has appeared in all eight games with one start and has posted three catches for 40 yards (13.3 avg.) and 10 punt returns for 62 yards (6.2 avg.) with four fair catches...Has also registered a tackle on special teams...At New Orleans (Sept. 12): returns for 62 yards (6.2 avg.) with four fair catches...Has also registered a tackle on special teams...At New Orleans (Sept. 12): Played on 15 snaps on offense and three on special teams in his NFL debut. Posted his first career reception with just over nine minutes remaining in the game, hauling in a 19-yard pass from OB Jordan Love to pick up a first down on a third-and-7. Added a 17-yard punt return later in the fourth quarter...Vs. Detroit (Sept. 20): Posted a 2-yard punt return along with one fair catch...At San Francisco (Sept. 26): Played two snaps on offense and four on special teams, recording a 6-yard punt return...Vs. Pitsburgh (Oct. 3): Appeared on seven plays on offense and four on special teams, returning one punt for zero yards...At Chicago (Oct. 10): Played on five snaps on offense and four on special teams, returning one punt for zero yards...At Chicago (Oct. 17): Appeared on six plays on offense and posted a 14-yard reception. Returned two punts for 16 yards (8.0 avg.), highlighted by a 16-yard return out to the Green Bay 42 midway through the second quarter...Vs. Washington (Oct. 24): Played four snaps on offense and registered a tackle in six snaps of action on special teams...Returned two punts for 16 yards (8.0 avg.), highlighted by a 16-yard return out to the Green Bay 42 midway through the second quarter...Vs. Washington (Oct. 24): Played four snaps on offense and registered a tackle in six vards (15 avg.) and two nut returns for 12 vards (6 avg.) carries for 3 vards (1.5 avg.) and two punt returns for 12 vards (6.0 avg.).

### AMARI RODGERS' NFL REGULAR-SEASON RUSHING/RECEIVING STATISTICS

					REC	EIVING				RUS	SHING		
DATE	TEAM	GP	GS	NO.	YDS.	AVG.	LG	TD	NO.	YDS.	AVG.	LG	TD
2021	Packers	8	1	3	40	13.3	19	0	1	11	11.0	11	0
NFL T	OTALS	8	1	3	40	13.3	19	0	1	11	11.0	11	0

### AMARI RODGERS' NFL REGULAR-SEASON RETURN STATISTICS

			KICKOFF	RETURNS					PUNT RETU	JRNS		
DATE	TEAM	RET.	YDS.	AVG.	LG	TD	NO.	FC	YDS.	AVG.	LG	TD
2021	Packers	0	0	0.0	0	0	10	4	62	6.2	17	0
NFL T	OTALS	0	0	0.0	0	0	10	4	62	6.2	17	0

		, i			REC	EIVING				RUS	SHING		
DATE	OPPONENT		P/S	NO.	YDS.	AVG.	LG	TD	NO.	YDS.	AVG.	LG	TD
09/12	at Saints		Р	1	19	19.0	19	0	0	0	0.0	0	0
09/20	Lions		Р	0	0	0.0	0	0	0	0	0.0	0	0
09/26	at 49ers		Р	0	0	0.0	0	0	0	0	0.0	0	0
10/03	Steelers		Р	0	0	0.0	0	0	0	0	0.0	0	0
10/10	at Bengals		Р	0	0	0.0	0	0	0	0	0.0	0	0
10/17	at Bears		Р	1	14	14.0	14	0	0	0	0.0	0	0
10/24	Washington		Р	0	0	0.0	0	0	0	0	0.0	0	0
10/28	at Cardinals		S	1	7	7.0	7	0	1	11	11.0	11	0
2021 TOT	ALS		8-1	3	40	13.3	19	0	1	11	11.0	11	0

				(ICKOFF	RETUR	IS			P	UNT RET	URNS				
DATE	OPPONENT	P/S	RET	YDS	AVG	LG	TD	NO	FC	YDS	AVG	LG	TD	W/L	SCORE
09/12	at Saints	Р	0	0	0.0	0	0	1	0	17	17.0	17	0	L	3-38
09/20	Lions	Р	0	0	0.0	0	0	1	1	2	2.0	2	0	W	35-17
09/26	at 49ers	Р	0	0	0.0	0	0	1	1	6	6.0	6	0	W	30-28
10/03	Steelers	Р	0	0	0.0	0	0	1	0	0	0.0	0	0	W	27-17
10/10	at Bengals	Р	0	0	0.0	0	0	2	0	9	4.5	8	0	W	25-22+
10/17	at Bears	Р	0	0	0.0	0	0	2	1	16	8.0	16	0	W	24-14
10/24	Washington	Р	0	0	0.0	0	0	0	0	0	0.0	0	0	W	24-10
10/28	at Cardinals	S	0	0	0.0	0	0	2	1	12	6.0	7	0	W	24-21
2021 T	OTALS	8-1	0	0	0.0	0	0	10	4	62	6.2	17	0	7-1	
+ - Overt	time														



Ht: 6-4 | Wt: 307 | Born: August 8, 1997 | NFL Games Played/Started: 24/7 | Acquired: D6a-20

# AT A GLANC

- » Played in all 16 contests last season, the only Green Bay rookie to appear in every game, seeing time at both guard spots.
  » Became the first Green Bay OL to be drafted in the sixth round or later to appear in every game as a rookie since T Mark
- Tauscher (seventh round) in 2000. Saw significant action in Week 11 at Indianapolis and in Week 12 vs. Chicago due to injuries on the line, playing the final 50 snaps of each game at left guard as the line allowed a total of one sack in those two contests
- » Earned first-team All-Big Ten honors from the conference's coaches as both a junior and a senior, also taking home first-team recognition from the media as a senior in 2019
- Was a two-time recipient (2018-19) of the Hugh R. Radar Award as the University of Michigan's top offensive lineman and was named to the watch list for the Outland Trophy in 2019.
- » Appeared in 32 career games with 25 starts for the Wolverines, opening 24 contests at left tackle and one at right tackle.

2021 SEASON: Has played in all eight games with seven starts (Weeks 2-8) at LG...4t New Orleans (Sept. 12): Appeared on one snap on special teams... Vs. Detroit (Sept. 20): Made his first career NFL start, opening at LG with Lucas Patrick (concussion) limited during the practice week. Played all 65 snaps, protecting QB Aaron Rodgers as he connected on 22 of 27 passes for 255 yards and four TDs with no INTs (145.6 rating)...At San Francisco (Sept. 22): Started at LG and played all 63 snaps, blocking for Rodgers as he was sacked just once on the evening and as he completed 23 of 33 passes for 261 yards and two TDs (11.3 rating)...Ys. Pittsburgh (Oct. 3): Started at LG and played all 72 snaps, helping to clear the way for the Packers' season-high 131 rushing yards on 33 carries (4.0 avg.). Protected Rodgers as he threw for 248 yards and two TDs on 20-of-36 passing...At Cincinnati (Oct. 10): Started at LG and played all 64 snaps, helping the offense produce a 300-yard passer (Rodgers, 344), a 200-yard receiver (Davante Adams, 206) and a 100-yard rusher (Aaron Jones, 103) in the same game for the first line in team history as the Packers posted a season-high 466 total yards of offense...At Chicago (Oct. 17): Started at LG and played all 59 snaps, helping clear the way for the Packers' season-high 154 rushing yards on 31 carries (5.0 avg.). Protected Rodgers as he completed 17 of 23 passes for 195 yards and two TDs (128.0 rating)...Vs. Washington (Oct. 24): Started at LG and played all 57 snaps, protecting Rodgers as he was sacked just once on the evening as the Packers racked up 151 rushing yards on 34 carries (4.4 avg.). 2021 SEASON: Has played in all eight games with seven starts (Weeks 2-8) at LG...At New Orleans (Sept. 12): Appeared on one snap

### JON RUNYAN'S NFL REGULAR-SEASON STATISTICS

DATE	TEAM	GP	GS
2020	Packers	16	0
2021	Packers	8	7
NFL TO		24	7
MIL IC	UTALO	24	

### JON RUNYAN'S NFL POSTSEASON STATISTICS

DATE	TEAM	GP	GS
2020	Packers	2	0
NFL TO	DTALS	2	0

### NFL debut: at Minnesota, 9/13/20

CAREER TRANSACTIONS 2020 - Selected by Green Bay Packers as first of three choices in the sixth round (192nd overall) of '20 NFL Draft, April 25...Signed



Ht: 5-11 | Wt: 198 | Born: July 30, 1997 | NFL Games Played/Started: 37/37 | Acquired: D1b-19

### AT A GLANCE

- » Posted six interceptions in his first two seasons (2019-20), tied for No. 8 among NFL safeties over that span (stathead.com).
- » His six INTs were the most by a Packers safety in their first two seasons since Tom Flynn (10) in 1984-85 (stathead.com).
  » Became the first Packers safety to have two-plus interceptions in both of his first two NFL seasons since Aaron Rouse in
- 2007-08. \* Among NFL safeties, finished the 2020 regular season No. 2 in passes defensed (12) and tied for No. 5 with four interceptions
- <sup>30</sup> Among NFL sateties, finished the 2020 regular season No. 2 in passes defensed (12) and field for No. 5 with four interceptions (stathead.com).
  <sup>31</sup> Enrord PEMA All Pockie team before in 2010 after starting all 14 games to appeared in and reporting 61 tackles (41 cele) a
- Earned PFWA All-Rookie team honors in 2019 after starting all 14 games he appeared in and recording 61 tackles (41 solo), a tackle for a loss, a team-high two forced fumbles, two INTs (tied for No. 2 on the team), seven passes defensed, a QB hit and two QB pressures.
- » Earned All-Big Ten honors from media and coaches in each of his final two seasons at Maryland, being named honorable mention in 2017 and second team in 2018.

2021 SEASON: Has started all eight contests and has posted 28 tackles (24 solo, No. 3 on the team), an interception, a tackle for a loss and three passes defensed (tied for No. 2 on the team)...At New Orleans (Sept. 12): Started and saw action on 51 defensive snaps, registering one tackle (assisted)...Vs. Detroit (Sept. 20): One of four players to play all 57 defensive snaps and finished with two tackles (both solo)...At San Francisco (Sept. 26): One of two plays on all 70 defensive snaps and let the team with six solo tackles and recorded a tackle for a loss...Vs. Pittsburgh (Oct. 3): One of four players to appear on all 60 defensive snaps, recording one tackle (solo)...At Chicago (Oct. 10): One of two players to taple and tied for No. 3 on the team with six tackles (five solo)...At Chicago (Oct. 17): Registered three tackles (all solo), an interception and a pass defensed on 51 defensive snaps before exiting the game in the third quarter with a concussion. Picked of CB Justin Fields on a long pass to the back of the end zone late in the first quarter. Green Bay took the ensuing drive 80 yards in 12 plays for a TD to tie the game as sever...Vs. Washington (Oct. 24): Tied his season high with six tackles (five solo) and posted a pass defensed on a third-and-3 at the GB 27-yard line in the second quarter that led to a fourth down that was not converted...At Arizona (Oct. 28): Saw action on all 59 defensive snaps, finishing with fire tackles (two solo).

# **REGULAR-SEASON COMPARISON: DEFENSIVE - KANSAS CITY CHIEFS**

			1	<b>FACKLES</b>								1	MISC	
DATE OPP	W/L	GP/GS	TOT	SOLO	ASST	SACK	YDS.	INT	TFL	PD	QBH	TD	FF	FR
10/27/19 GB@k	C W	S	7	6	1	0.0	0.0	0	0	0	0	0	0	0
TOTALS	1/0	1/1	7	6	1	0.0	0.0	0	0	0	0	0	0	0

# **DARNELL SAVAGE'S NFL REGULAR-SEASON DEFENSIVE STATISTICS**

							TA	CKLE	8			IN	TERC	EPT	101	IS							ST			MIS	C
YEAR	TEAM	GP	GS	TK	S	A	TFL	YDS	SK	YDS	QBH	NO	YDS	LG	TD	PD	FF	FR	TD	YDS	TK	S	A F	FF	R	S	A
2019	Packers	14	14	55	42	13	1	2	0.0	0.0	1	2	37	28	0	5	2	0	0	0	0	0	וו	0	0	0	0
2020	Packers	15	15	75	56	19	3	14	1.0	10.0	2	4	13	9	0	12	0	1	0	0	0	0	ו	0	0	0	0
2021	Packers	8	8	28	24	4	1	1	0.0	0.0	0	1	0	0	0	3	0	0	0	0	0	0	ו	0	0	0	0
NFL T	OTALS	37	37	158	122	36	5	17	1.0	10.0	3	7	50	28	0	20	2	1	0	0	0	0	D	0	0	0	0

### **DARNELL SAVAGE'S NFL POSTSEASON DEFENSIVE STATISTICS**

							T	ACKL	ES			IN	TERC	EPT	rion	IS							<b>S</b> 1			MI	SC
YEAR	TEAM	GP	GS	TK	S	A	TFL	YDS	SK	YDS	QBH	NO	YDS	LG	TD	PD	FF	FR	TD	YDS	TK	S	A	FF	FR	S	Α
2019	Packers	2	2	13	10	3	1	4	0.0	0.0	0	0	0	0	0	0	0	0	0	0	0	0	0	0	0	0	0
2020	Packers	2	2	4	3	1	0	0	0.0	0.0	1	0	0	0	0	0	0	0	0	0	0	0	0	0	0	0	0
NFL T	DTALS	4	4	17	13	4	1	4	0.0	0.0	1	0	0	0	0	0	0	0	0	0	0	0	0	0	0	0	0

# SINGLE-GAME HIGHS: DEFENSIVE

Total Tackles	10 at Chicago Bears, Jan 03, 2021 8 at Detroit Lions, Dec 13, 2020	Fumble Recoveries Tackles For Loss	1 at Indianapolis Colts, Nov 22, 2020 1 at San Francisco 49ers, Sep 26, 2021
Sacks	1.0 at Detroit Lions, Dec 13, 2020		1 vs. Carolina Panthers, Dec 19, 2020
Passes Defensed	3 vs. Tennessee Titans, Dec 27, 2020		3 more at 1.
	2 vs. Chicago Bears, Nov 29, 2020	Interceptions	2 vs. Chicago Bears, Nov 29, 2020
	2 more at 2.		1 at Chicago Bears, Oct 17, 2021
Forced Fumbles	1 vs. Washington, Dec 08, 2019		4 more at 1.
	1 vs. Minnesota Vikings, Sep 15, 2019	Interception Return Yards	28 at New York Giants, Dec 01, 2019
			9 vs. Tennessee Titans, Dec 27, 2020
			1 more at 9.

NFL debut/first start: at Chicago, 9/5/19 First NFL interception: vs. Denver, 9/22/19 (J.Flacco) First NFL sack: at Detroit, 12/13/20 (M.Stafford)

# CAREER TRANSACTIONS

2019 - Selected by Green Bay Packers in the first round (21st overall) of '19 NFL Draft, April 25 (pick obtained from Seattle for Packers' first-round pick and two fourth-round choices)...Signed first contract, May 3.

2021	<b>GXG REGUL</b>	AR SEAS	501	N (P	AC	KE	RS)				
DATE	OPPONENT	P/S	TK	SA	SK	YDS	INT	PD	FF	FR	TD
09/12	at Saints	S	1	01	0.0	0.0	0	0	0	0	0
09/20	Lions	S	2	20		0.0	0	0	0	0	0
09/26	at 49ers	S	6	60	0.0	0.0	0	1	0	0	0
10/03	Steelers	S	1	10	0.0	0.0	0	0	0	0	0
10/10	at Bengals	S	6	51	0.0	0.0	0	0	0	0	0
10/17	at Bears	S	3	30	0.0	0.0	1	1	0	0	0
10/24	Washington	S	6	51	0.0	0.0	0	1	0	0	0
10/28	at Cardinals	S	3	21	0.0	0.0	0	0	0	0	0
2021 T	OTALS	8-8	28	24 4	0.0	0.0	1	3	0	0	0



- » Appeared in 15 games as a rookie and finished No. 4 on the team with six special teams tackles. Also saw action in one postseason contest and recorded a tackle on special teams
- » Among players selected in the seventh round of the 2020 NFL Draft, was one of four players in the league to play in 15-plus games last season (Washington S Kamen Curl 16, Atlanta P Sterling Hofrighter 16, L.A. Chargers WR K.J. Hill 15), according to stathead.com.
- Saw action in 46 games with 12 starts in four seasons at TCU and posted 88 tackles (58 solo), two tackles for a loss, a sack, two interceptions, a fumble recovery, two forced fumbles and 12 passes defensed.
   Earned first-team all-district honors and all-state honorable mention as a junior and as a senior at Summit High School in
- Arlington, Texas.

2021 SEASON: Has played in one game...At New Orleans (Sept. 12): Inactive (hamstring)...Vs. Detroit (Sept. 20): Inactive (hamstring)...At San Francisco (Sept. 26): Inactive...Vs. Pittsburgh (Oct. 3): Made his season debut and played three snaps on special teams...At Cincinnati (Oct. 10): Inactive (healthy scratch)...At Arizona (Oct. 24): Inactive (healthy scratch)...

5 NFL REGULAR-SEASON DEFENS	

						1	ACKL	.ES			IN	ITERC	EPT	TION	S							ST	Г		MI	SC
YEAR	TEAM	GP	GS	TK	S A	TFL	YDS	SK	YDS	QBH	NO	YDS	LG	TD	PD	FF	FR	TD	YDS	TK	S	Α	FF	FR	S	Α
2020	Packers	15	0	7	70	2	4	1.0	1.0	1	0	0	0	0	0	0	0	0	0	6	4	2	0	0	0	0
2021	Packers	1	0	0	0 0	0 0	0	0.0	0.0	0	0	0	0	0	0	0	0	0	0	0	0	0	0	0	0	0
NFL T	OTALS	16	0	7	70	2	4	1.0	1.0	1	0	0	0	0	0	0	0	0	0	6	4	2	0	0	0	0

						T	ACKL	.ES			IN	TERC	EPT	101	S							<b>S</b> 1	ſ		MI	SC
YEAR	TEAM	GP	GS	TK	S A	TFL	YDS	SK	YDS	QBH	NO	YDS	LG	TD	PD	FF	FR	TD	YDS	ΤК	S	Α	FF	FR	S	Α
2020	Packers	1	0	0	0 0	0	0	0.0	0.0	0	0	0	0	0	0	0	0	0	0	1	0	1	0	0	0	0
NFL T	DTALS	1	0	0	0 0	0	0	0.0	0.0	0	0	0	0	0	0	0	0	0	0	1	0	1	0	0	0	0

### SINGLE-GAME HIGHS: DEFENSIVE

Total Tackles Sacks

2 vs. Tennessee Titans, Dec 27, 2020 2 vs. Detroit Lions, Sep 20, 2020 1.0 vs. Detroit Lions. Sep 20, 2020

**Tackles For Loss** 

Special Teams Tackles

1 at Houston Texans, Oct 25, 2020 1 vs. Detroit Lions, Sep 20, 2020 2 vs. Chicago Bears, Nov 29, 2020 1 vs. Tennessee Titans, Dec 27, 2020 3 more at 1

NFL debut: at Minnesota, 9/13/20 First NFL sack: vs. Detroit, 9/20/20 (M.Stafford)

<u>CAREER TRANSACTIONS</u> 2020 - Selected by Green Bay Packers as the first of two choices in the seventh round (236th overall) of '20 NFL Draft, April 25...Signed first contract, June 1.

DATE	OPPONENT	P/S	TK S A SK YDS INT PD FF FR TD
09/12	at Saints		ON INACTIVE LIST
09/20	Lions		ON INACTIVE LIST
09/26	at 49ers		ON INACTIVE LIST
10/03	Steelers	Р	0 0 0 0 0 0 0 0 0 0 0 0 0
10/10	at Bengals		ON INACTIVE LIST
10/17	at Bears		ON INACTIVE LIST
10/24	Washington		ON INACTIVE LIST
10/28	at Cardinals		ON INACTIVE LIST
2021 T	OTALS	1-0	0000.00.0000000000



Ht: 6-4 | Wt: 330 | Born: October 3, 1997 | NFL Games Played/Started: 8/0 | Acquired: D5a-21

### AT A GLANCE

- >> Played in 45 games with 14 starts in four seasons at Florida (2017-20), recording 98 tackles (34 solo), 31/2 sacks, 10 tackles for a loss, nine QB hurries, a pass defensed and a fumble recovery.
- 33 Started all 12 games at defensive tackle for the Gators in 2020, recording a career-high 37 tackles (13 solo), 31/2 tackles for a loss, 11/2 sacks and five QB hurries
- » Appeared in 12 contests as a junior in 2019, posting 29 tackles (12 solo) and career highs in tackles for a loss (four) and sacks (two).
- 33 Selected by the Packers in the fifth round (No. 173 overall) of the 2021 NFL Draft, the first defensive lineman drafted out of the
- University of Florida in franchise history. Was selected to the 2017 U.S. Army All-American Bowl as an offensive lineman following his senior season at American Heritage School (Plantation, Fla.), where he was coached by former NFL correntback Patrick Surtain Sr. Earned first-team all-county recognition at right tackle as a senior in 2016 and helped the Patriots win FHSAA 5A state titles in
- 2014 and 2016

2021 SEASON: Has played in all eight games, posting eight tackles (four solo), a sack and a blocked FG...At New Orleans (Sept. 12): Made his NFL debut and recorded two tackles (both solo) in 16 snaps of work...Vs. Detroit (Sept. 20): Played on six snaps and had one solo tackle...Al San Francisco (Sept. 26): Appeared in two defensive snaps and was credited with a split sack with teammate Jonathan Garvin in the second quarter...Vs. Pittsburgh (Oct. 3): Played on nine defensive snaps and had one tackle (assist)...At Cincinnati (Oct. 10): Played on 13 defensive snaps and had a split sack with DL Dean Lowry, finishing the game with two tackles (both assist), a half-sack and two OB hits....At Chicago (Oct. 17): Had a solo tackle on seven defensive snaps...Vs. Washington (Oct. 24): Played on seven snaps. Blocked a 42-yard Chris Blewitt FG attempt, the first FG blocked by Green Bay since DE Datone Jones on 10/11/2015 vs. St. Louis. He also became the first Packers rookie to block an FG attempt since Doug Evans on 11/8/1993 vs. Kansac Cit. 4t Attempt All Played on seven snaps. Played on seven snaps...Vs. Washington vs. Kansas City... At Arizona (Oct. 28): Played on six defensive snaps, registering a tackle.

### T.J. SLATON'S NFL REGULAR-SEASON DEFENSIVE STATISTICS

						1	ACKL	.ES			IN	ITERO	EPT		IS							<b>S</b> 1			MI	SC
YEAR	TEAM	GP	GS	ΤK	S A	TFL	YDS	SK	YDS	QBH	NO	YDS	LG	TD	PD	FF	FR	TD	YDS	ΤК	S	Α	FF	FR	S	Α
2021	Packers	8	0	9	4 5	0	0	1.0	4.5	2	0	0	0	0	0	0	0	0	0	0	0	0	0	0	0	0
NFL T	OTALS	8	0	9	4 5	0	0	1.0	4.5	2		0	0	0	0	0	0	0	0	0	0	0	0	0	0	0

DATE	OPPONENT	P/S	TK S A	SK	YDS	INT	PD	FF	FR	TD
09/12	at Saints	Р	220	0.0	0.0	0	0	0	0	0
09/20	Lions	Р	110	0.0	0.0	0	0	0	0	0
09/26	at 49ers	Р	101	0.5	3.5	0	0	0	0	0
10/03	Steelers	Р	101	0.0	0.0	0	0	0	0	0
10/10	at Bengals	Р	202	0.5	1.0	0	0	0	0	0
10/17	at Bears	Р	110	0.0	0.0	0	0	0	0	0
10/24	Washington	Р	000	0.0	0.0	0	0	0	0	0
10/28	at Cardinals	Р	101	0.0	0.0	0	0	0	0	0
2021 T	OTALS	8-0	945	i 1.0	4.5	0	0	0	0	0



Ht: 6-5 | Wt: 265 | Born: November 17, 1992 | NFL Games Played/Started: 103/86 | Acquired: UFA (Was.)-19

### AT A GLANCE

- » After playing the first 102 regular-season games of his career, missed Week 7 in 2021 with an oblique injury.
  » Was the only player in the NFL with 25-plus sacks (40.5), five-plus INTs (five) and four-plus forced fumbles (four) from 2015-20
- Banked No. 2 on the team in tackles for a loss (seven), tied for No. 2 in QB hits (11) and tied for No. 3 in sacks (four) in 2020. Was named a Pro Bowl alternate in 2019 in his first season with the Packers after ranking No. 8 in the NFL with a career-best 12 sacks and finishing No. 2 on the team with 29 QB hits and 43 QB pressures. 33 »
- » In 2019, joined LB Za'Darius Smith (13½) as the only duo in NFL history with 12-plus sacks each in their first season as teammates
- Played in 64 games with 50 starts for the Washington Football Team (2015-18), including starts in all 48 games over his final
- three seasons with the team. Played collegiately at Mississippi State from 2011-14. As a senior, earned first-team All-SEC honors from the league's coaches and became the first player in conference history to be named SEC Defensive Lineman of the Week for three consecutive weeks

2021 SEASON: Has started seven contests, recording 13 tackles (eight solo), two sacks, two tackles for a loss and six QB hits (tied for No. 2 on the team)...Missed the first game of his career (Week 7) due to an oblique injury...At New Orleans (Sept. 12): Started and played 38 defensive snaps, recording five tackles (four solo) and a QB hit...Vs. Detroit (Sept. 20): Started and led Packer OLBs with 46 snaps played, registering a QB hit and forcing QB Jared Goff into an intentional-grounding penalty on third-and-9 that sent Detroit back to a fourth-and-23 from its own 37-yard line early in the second quarter...At San Francisco (Sept. 26): Played on 57 defensive snaps, registering four tackles (three solo), a sack, a tackle for a loss and a game-high three QB hits...Vs. Pittsburgh (Oct. 3): Played on 36 defensive snaps, nis 100th career game and missed some time due to a shoulder injury...At Cincinnati (Oct. 10): Saw action on 49 defensive snaps, recording four tackles (one solo), a sack, a DB hit and a tackle for a loss. Sacked QB Joe Burrow for a loss of 7 yards on third-and-4 early in the second quarter to force a punt...At Chicago (Oct. 17): Played eight snaps before an oblique injury sidelined him for the rest of the game...Vs. Washington (Oct. 24): Inactive due to an oblique injury. It was the first missed game of his career, ending a streak of 102 consecutive games played...At Arizona (Oct. 28): Returned to action, anopearing on 35 defensive snaps. appearing on 35 defensive snaps.

# **REGULAR-SEASON COMPARISON: DEFENSIVE - KANSAS CITY CHIEFS**

				1	ACKLES								1	AISC	
DATE	OPP	W/L	GP/GS	тот	SOLO	ASST	SACK	YDS.	INT	TFL	PD	QBH	TD	FF	FR
10/2/17	WAS @ KC	L	S	2	1	1	1.0	9.0	0	1	0	2	0	0	0
10/27/19	GB @ KC	W	S	4	4	0	0.0	0.0	0	0	0	1	0	0	0
TOTALS		1/1	2/2	6	5	1	1.0	9.0	0	1	0	3	0	0	0

# **PRESTON SMITH'S NFL REGULAR-SEASON DEFENSIVE STATISTICS**

							<u> </u>	CKL	<u>es</u>			<u>IN</u>	TERC	EPT	101	IS_						_ {	ST_		M	ISC
YEAR	TEAM	GP	GS	TK	S	A	TFL	YDS	SK	YDS	QBH	NO	YDS	LG	TD	PD	FF	FR	TD	YDS	TK	S	۱FI	FFF	i S	Α
2015	Washington	16	2	30	20	10	6	39	8.0	77.0	10	0	0	0	0	4	2	1	0	0	5	4	1	1 (	0 0	0
2016	Washington	16	16	38	22	16	8	37	4.5	31.5	12	1	22	22	0	3	0	0	0	0	0	00	) (	ו	0   C	0
2017	Washington	16	16	42	31	11	10	48	8.0	40.5	21	2	26	18	0	3	1	1	0	12	0	00	) (	ו ו	0  0	0
2018	Washington	16	16	53	30	23	5	26	4.0	32.5	16	1	3	3	0	3	0	1	1	1	0	0	) (	ו	0  0	0
2019	Packers	16	16	56	36	20	11	69	12.0	88.0	29	1	5	5	0	4	1	0	0	0	0	0	) (	ו ו	0  0	0
2020	Packers	16	13	42	29	13	7	25	4.0	24.0	11	0	0	0	0	3	0	1	1	14	0	0	) (	ו	0  0	0
2021	Packers	7	7	13	8	5	2	10	2.0	7.0	6	0	0	0	0	0	0	0	0	0	0	00	) (	) (	0   0	0
NFL TO	DTALS	103	86	274	176	98	49	254	42.5	300.5	105	5	56	22	0	20	4	4	2	27	5	4 1	1	1	0 0	0

# PRESTON SMITH'S NFL POSTSEASON DEFENSIVE STATISTICS

							T	ACKL	ES			IN	TERC	EPT		IS							ST			MI	SC
YEAR	TEAM	GP	GS	TK	S	A	TFL	YDS	SK	YDS	QBH	NO	YDS	LG	TD	PD	FF	FR	TD	YDS	TK	S	A	FF	FR	S	Α
2015	Washington	1	0	3	2	1	1	5	1.0	5.0	1	0	0	0	0	0	0	0	0	0	0	0	0	0	0	0	0
2019	Packers	2	2	4	4	0	1	6	2.0	6.0	3	0	0	0	0	0	0	0	0	0	0	0	0	0	0	0	0
2020	Packers	2	2	6	4	2	0	0	0.0	0.0	2	0	0	0	0	2	0	0	0	0	0	0	0	0	0	0	0
NFL TO	TALS	5	4	13	10	3	2	11	3.0	11.0	6	0	0	0	0	2	0	0	0	0	0	0	0	0	0	0	0

# SINGLE-GAME HIGHS: DEFENSIVE

Total Tackles	9 vs. Carolina Panthers, Nov 10, 2019	Fumble Recoveries	1 vs. Chicago Bears, Nov 29, 2020
	9 at Los Angeles Chargers, Nov 03, 2019		1 vs. Dallas Cowboys, Oct 21, 2018
Sacks	3.0 vs. Denver Broncos, Sep 22, 2019		2 more at 1.
	3.0 at Philadelphia Eagles, Dec 26, 2015	Tackles For Loss	2 vs. Jacksonville Jaguars, Nov 15, 2020
Passes Defensed	1 vs. Tennessee Titans, Dec 27, 2020		2 vs. Carolina Panthers, Nov 10, 2019
	1 vs. Philadelphia Eagles, Dec 06, 2020		8 more at 2.
	17 more at 1.	Interceptions	1 vs. Minnesota Vikings, Sep 15, 2019
Forced Fumbles	1 vs. Denver Broncos, Sep 22, 2019		1 vs. Houston Texans, Nov 18, 2018
	1 vs. Denver Broncos, Dec 24, 2017		3 more at 1.
	2 more at 1.	Interception Return Yards	22 vs. Minnesota Vikings, Nov 13, 2016
			18 vs. Arizona Cardinals, Dec 17, 2017

NFL debut: vs. Miami, 9/13/15 First NFL start: at Chicago, 12/13/15 First NFL sack: vs. Miami, 9/13/15 (R.Tannehill) First NFL interception: vs. Minnesota, 11/13/16 (S.Bradford) Touchdowns (1): vs. Dallas, 10/21/18, 1-yard fumble return

CAREER TRANSACTIONS 2015 - Selected by Washington Football Team in the second round (38th overall) of '15 NFL Draft, May 1...Signed first contract, May 11. 2019 - Signed by Green Bay Packers as unrestricted free agent, March 14.

2021	GXG REGUL	AR SEA.								
DATE	OPPONENT	P/S	TK S A	SK	YDS	INT F	D	FF	FR	TD
09/12	at Saints	S	541	0.0	0.0	0	0	0	0	0
09/20	Lions	S	000	0.0	0.0	0	0	0	0	0
09/26	at 49ers	S	431	1.0	0.0	0	0	0	0	0
10/03	Steelers	S	000	0.0	0.0	0	0	0	0	0
10/10	at Bengals	S	413	1.0	7.0	0	0	0	0	0
10/17	at Bears	S	000	0.0	0.0	0	0	0	0	0
10/24	Washington			ON I	INAC	TIVE	LI	ST		
10/28	at Cardinals	S	000	0.0	0.0	0	0	0	0	0
2021 T	OTALS	7-7	1385	2.0	7.0	0	0	0	0	0



Ht: 6-4 | Wt: 272 | Born: September 8, 1992 | NFL Games Played/Started: 91/48 | Acquired: UFA [Bat.]-19

# AT A GLANCE

- First name is pronounced zuh-DAIR-ee-us.
- In his first two years with the Packers, was named to the Pro Bowl twice (2019-20), earned second-team All-Pro honors from The Associated Press (2020) and was named to the All-NFC team by the Pro Football Writers of America (2020). 33
  - Was the first Packer defensive player to earn a Pro Bowl selection in consecutive years since LB Clay Matthews in 2014-15.
- » Posted the most sacks (26.0) by a player in his first two seasons (2019-20) with the Packers and tied for No. 3 in the NFL in sacks in 2019-20.

- sacks in 2019-20.
  With 13% sacks in 2019 and 12½ in 2020, matched the longest streak in team history with back-to-back seasons with 12-plus sacks (five others), and was the first to do so since DE Aaron Kampman (2006-07).
  Was one of only three NFL players (Aaron Donald and T.J. Watt) with 12-plus sacks in both 2019 and 2020.
  Posted the most sacks in franchise history by a player in his first season with the Packers, with his 13½ sacks ranking No. 6 in the NFL in 2019 and tying for No. 5 for a single season in team history.
  Spent the first four seasons of his career in Baltimore (2015-18), helping the Ravens rank in the top five in the league in overall defense (No. 3, 319.4 ypg), run defense (No. 2, 96.8 ypg) and scoring defense (No. 5, 20.5 ppg) over that span.
  Started all 24 games in his two seasons at Kentucky, recording 120 tackles (50 solo), 14 tackles for a loss, 10½ sacks, three nasese defensed and two fumple recoveries
- passes defensed and two fumble recoveries.

2021 SEASON: Played in Week 1 and was placed on injured reserve on Sept. 17 (back)...At New Orleans (Sept. 12): Limited due to a back injury, appeared on 18 defensive snaps and recorded a solo tackle.

ZA'D	ARIUS S	MITH'S N	FL R	EG	UL/	٩R	-SE	ASC	DN D	EFE	ISIV	<u>E</u> :	STA	TIS	STI	CS	5									
							T/		ES			IN	TERC	EPT		IS						S	т		MI	SC
YEAR	TEAM	GP	GS	TK	S	Α	_	YDS	SK	YDS	QBH	NO	YDS	LG	TD	PD	FF	FR	TD	YDS	ТΚ	SA		FR		_
2015	Ravens	15	0	30	20	10	7	28	5.5	24.5	7	0	0	0	0	1	0	0	0	0	0	00		0 (	0	0
2016	Ravens	13	4	20	10	10	4	16	1.0	9.0	4	0	0	0	0	1	1	0	0	0	0	00		0 (	0	0
2017	Ravens	14	4	24	15	9	3	16	3.5	22.0	16	0	0	0	0	1	1	0	0	0	0	00		0 0	0	0
2018	Ravens	16	8	45	26	19	10	56	8.5	61.0	25	0	0	0	0	2	1	0	0	0	0	00		0 (	0	0
2019	Packers	16	16	55	41	14	17	126	13.5	112.5	51	0	0	0	0	0	1	0	0	0	0	00		0 0	0	0
2020	Packers	16	16	52	35	17	12	60	12.5	81.5	23	0	0	0	0	2	4	2	0	0	0	00		0 0	0	0
2021	Packers	1	0	1	1	0	0	0	0.0	0.0	0	0	0	0	0	0	0	0	0	0	0	00		0 0	0	0
NFL T	DTALS	91	48	227	148	79	53	302	44.5	310.5	126	0	0	0	0	7	8	2	0	0	0	0 0		0	0	0

# ZA'DARIUS SMITH'S NFL POSTSEASON DEFENSIVE STATISTICS

							T	ACKL	.ES			IN	ITERC	EPT	101	IS							<b>S</b> T	ī		MI	SC
YEAR	TEAM	GP	GS	ΤK	S	A	TFL	YDS	SK	YDS	QBH	NO	YDS	LG	TD	PD	FF	FR	TD	YDS	ΤK	S	Α	FF	FR	S	A
2018	Ravens	1	1	1	1	0	0	0	0.0	0.0	0	0	0	0	0	0	0	0	0	0	0	0	0	0	0	0	0
2019	Packers	2	2	7	5	2	1	4	2.0	4.0	3	0	0	0	0	0	0	0	0	0	0	0	0	0	0	0	0
2020	Packers	2	2	5	3	2	1	7	1.0	7.0	2	0	0	0	0	0	0	0	0	0	0	0	0	0	0	0	0
NFL T	OTALS	5	5	13	9	4	2	11	3.0	11.0	5	0	0	0	0	0	0	0	0	0	0	0	0	0	0	0	0

# SINGLE-GAME HIGHS: DEFENSIVE

Total Tackles	10 at Los Angeles Chargers, Nov 03, 2019 8 vs. Atlanta Falcons, Oct 05, 2020 1 more at 8.
Sacks	3.5 at Minnesota Vikings, Dec 23, 2019 3.0 vs. Atlanta Falcons, Oct 05, 2020 1 more at 3.0.
Passes Defensed	1 at Detroit Lions, Dec 13, 2020 1 at Indianapolis Colts, Nov 22, 2020 5 more at 1.

Forced Fumbles	1 vs. Tennessee Titans, Dec 27, 2020
	1 vs. Chicago Bears, Nov 29, 2020
	6 more at 1.
Fumble Recoveries	1 at San Francisco 49ers, Nov 05, 202
	1 at New Orleans Saints, Sep 27, 2020
Tackles For Loss	5 at Minnesota Vikings, Dec 23, 2019
	4 vs. Atlanta Falcons, Oct 05, 2020

2020 2020

NFL debut: at Oakland, 9/20/15 First NFL start: at N.Y. Giants, 10/16/16 First NFL sack: at Pittsburgh, 10/1/15 (M.Vick)

CAREER TRANSACTIONS 2015 - Selected by Baltimore Ravens as first of three choices in the fourth round (122nd overall) of '15 NFL Draft, May 2...Signed first contract, May 8.

2019 - Signed by Green Bay Packers as unrestricted free agent, March 14.



- 33 First name is pronounced eck-wah-nihm-ee-ous
- » Of his 28 career receptions, 19 have picked up first downs (67.9 percent) and 17 have been for 15-plus yards (60.7 percent).
- » Appeared in 12 games with one start last season and posted seven catches for 117 yards (16.7 avg.) and a TD.
  » Played in 12 games with seven starts in 2018 and posted 21 receptions for 328 yards (15.6 avg.). Ranked No. 5 in the league
- among rookies (min. 15 rec.) in yards per catch. Teamed with WR Marquez Valdes-Scantling to become the first rookie duo in team history to both register 20-plus receptions
- 33 with an average of 15.0-plus yards per catch.
- Played in 32 games with 25 starts in three seasons at Notre Dame, catching 92 passes for 1,484 yards (16.1 avg.) and 13 TDs. Named Notre Dame's Offensive Player of the Year as a sophomore in 2016 after leading the Irish with 58 receptions for 961 yards (16.5 avg.) and nine TDs. Ranked No. 6 in receiving yards, tied for No. 6 in TD receptions and No. 7 in receiving yards per game (80.1) among FBS freshmen and sophomores. »

2021 SEASON: Has appeared in six games with one start and ranks No. 3 on the team with four tackles on special teams... Has posted 2021 SEASON: Has appeared in six games with one start and ranks No. 3 on the team with four tackles on special teams...Has posted three receptions for 12 yards (4.0 avg.) and one carry for 13 yards...Was signed to the active roster from the practice squad on Oct. 13...Was on the Packers' practice squad or the first five weeks, but was elevated to the active roster for three games (Weeks 2 and 5 as a standard elevation, Week 4 as a COVID-19 replacement)...**At San Francisco (Sept. 26**): Played on six snaps on offense and 10 on special teams, recording one reception for 0 yards...**Vs. Pittsburgh (Oct. 3**): Appeared on 11 plays on offense and 10 on special teams, recording a tackle on a third-quarter kickoff return...**At Cincinnati (Oct. 10**): Played on 12 snaps on offense and registered a tackle in 11 snaps of work on special teams...**Has Inciargo (Oct. 17**): Appeared on 12 plays on offense and 3 on special teams, recording the teams...**At Cincinnati (Oct. 10**): Played on 12 snaps on offense and 13 on special teams, second on the teams...**At Cincinnati (Oct. 10**): May on 12 snaps on offense and 13 on special teams, starke in 11 snaps of work on special teams...**At Cincinnati (Oct. 10**): May on 12 snaps on offense and 13 on special teams, the cording a tackle on the starke in 11 snaps of work on special teams...**At Cincinnati (Oct. 10**): May on 12 snaps on offense and 13 on special teams, the cording and the target start of the second quarter...**At Atrizona (Oct. 28**): Made his first start of the season with WBS Davante Adams and Allen Lazard sidelined (COVID-19/reserve), appearing on 67 of 73 snaps and posting two receptions for 12 yards (6.0 avg.) vards (6.0 avg.).

### EQUANIMEOUS ST. BROWN'S NFL REGULAR-SEASON RUSHING/RECEIVING STATISTICS

					REC	EIVING				RUS	SHING		
DATE	TEAM	GP	GS	NO.	YDS.	AVG.	LG	TD	NO.	YDS.	AVG.	LG	TD
2018	Packers	12	7	21	328	15.6	54	0	1	5	5.0	5	0
2020	Packers	12	1	7	117	16.7	24	1	1	7	7.0	7	0
2021	Packers	6	1	3	12	4.0	7	0	1	13	13.0	13	0
NFL T	OTALS	30	9	31	457	14.7	54	1	3	25	8.3	13	0

# EQUANIMEOUS ST. BROWN'S NFL POSTSEASON RUSHING/RECEIVING STATISTICS

					REC	EIVING				RUS	SHING		
DATE	TEAM	GP	GS	NO.	YDS.	AVG.	LG	TD	NO.	YDS.	AVG.	LG	TD
2020	Packers	2	0	2	37	18.5	27	0	0	0	0.0	0	0
NFL TO	OTALS	2	0	2	37	18.5	27	0	0	0	0.0	0	0

# SINGLE-GAME HIGHS: RUSHING/RECEIVING

Rush Attempts	1 vs. Chicago Bears, Nov 29, 2020	Receiving TDs	1 vs. Tennessee Titans, Dec 27, 2020
	1 at Minnesota Vikings, Nov 25, 2018	All-Purpose Yards	94 at New York Jets, Dec 23, 2018
Rushing Yards	7 vs. Chicago Bears, Nov 29, 2020		89 at Detroit Lions, Oct 07, 2018
	5 at Minnesota Vikings, Nov 25, 2018	Special Teams Tackles	2 at Chicago Bears, Oct 17, 2021
Longest Runs	13 vs. Washington Football Team, Oct 24, 2021		1 at Cincinnati Bengals, Oct 10, 2021
	7 vs. Chicago Bears, Nov 29, 2020		2 more at 1.
Receptions	5 at New York Jets, Dec 23, 2018	Miscellaneous Tackles	1 vs. Tennessee Titans, Dec 27, 2020
	3 at Minnesota Vikings, Nov 25, 2018	Most TDs	1 vs. Tennessee Titans, Dec 27, 2020
	1 more at 3.	Receiving Average	29.7 at Detroit Lions, Oct 07, 2018
Receiving Yards	94 at New York Jets, Dec 23, 2018		18.8 at New York Jets, Dec 23, 2018
	89 at Detroit Lions, Oct 07, 2018		
Longest Receptions	54 at Detroit Lions, Oct 07, 2018		
	34 at New York Jets, Dec 23, 2018		

NFL debut: vs. Chicago, 9/9/18 First NFL start: at Detroit, 10/7/18 First NFL reception: at Detroit, 10/7/18 (17 yards, A.Rodgers)

### CAREER TRANSACTIONS

2018 - Selected by Green Bay Packers in the sixth round (207th overall) of '18 NFL Draft, April 28 (free agency compensatory pick)...Signed first contract, May 7. 2019 - Placed on injured reserve (ankle), Aug. 31.

20210	NO REGULAR JEAS	ON (PACKERS)										
				REC	EIVING				RU	SHING		
DATE	OPPONENT	P/S	NO.	YDS.	AVG.	LG	TD	NO.	YDS.	AVG.	LG	TD

09/12	at Saints					PRA	CTICE S	QUAD				
09/20	Lions	Р	1	0	0.0	0	0	0	0	0.0	0	0
09/26	at 49ers					PRA	CTICE S	QUAD				
10/03	Steelers	Р	0	0	0.0	0	0	0	0	0.0	0	0
10/10	at Bengals	Р	0	0	0.0	0	0	0	0	0.0	0	0
10/17	at Bears	Р	0	0	0.0	0	0	0	0	0.0	0	0
10/24	Washington	Р	0	0	0.0	0	0	1	13	13.0	13	0
10/28	at Cardinals	S	2	12	6.0	7	0	0	0	0.0	0	0
2021 TOT	TALS	6-1	3	12	4.0	7	0	1	13	13.0	13	0



Ht: 6-0 | Wt: 194 | Born: March 1, 1999 | NFL Games Played/Started: 8/6 | Acquired: D1-21

### AT A GLANCE

- » Was tied for No. 2 in the country in 2020 with two INT returns for TDs, posting a 30-yard TD at Arkansas and a 37-yard TD vs. Florida
- 33 Was named to the preseason watch lists for the Bednarik Award (collegiate defensive player of the year) and the Bronko Nagurski Trophy (nation's top defensive player) in 2020. Earned second-team *AP* All-SEC honors as a sophomore in 2019 after leading the Bulldogs with nine passes defensed and
- 33 helping Georgia to a No. 1 national ranking in scoring defense (12.6 ppg). Selected by the Packers in the first round (No. 29 overall) of the 2021 NFL Draft, the first player drafted out of the University of
- Became the highest-drafted cornerback out of the University of Georgia since Champ Bailey, who was selected in the first round with the No. 4 overall pick by Washington in 1999.
   Earned Class 4A honorable mention from the Atlanta Journal-Constitution as a senior at Eastside High School (Covington, Ga.)
- in 2016 after posting 20 tackles, two INTs and five passes defensed.

2021 SEASON: Has played in all eight games with six starts, logging 30 tackles (23 solo), a team-high nine PDs and an INT...Ranks tide for No. 6 in the NFL in PDs...His nine PDs are the second most by a Packers rookie since 1999 through the first eight games behind Damarious Randall (10, 2015)...Ranks No. 3 on the team in tackles...At New Orleans (Sept. 12): Made his NFL debut, playing eight defensive snaps. Recorded his first career pass defensed on a third-and-11, breaking up a pass intended for TE Adam Trautman to prevent the Saints from converting in the third quarter. Also played 17 snaps on special teams...Vs. Detroit (Sept. 20): Appeared as a reserve and played on 44 snaps, recording a tackle and two PDs. Also made a key defensive play in the third quarter, playing excellent coverage on a key stop on fourth-and-1 while Detroit was on the GB 25 yard-line...At San Francisco (Sept. 26): Made his first career rass tool), and a Dig. 40, Son special teams...Vs. Detroit (Sept. 26): Made his first career rest reserve and played on 44 snaps, recording a tackle and two PDs. Also made a key defensive play in the third quarter, blay ing the tackles (lose olo), two PDs, and recorded his first career rest of the Substitut tackles (all solo), two PDs, and recorded his first career rest of the Substitut tackles (all solo), two PDs, and recorded his first career role blight tackles (all solo), two PDs, and recorded his first career role of the Substitut tackles (all solo), two PDs, and recorded his first career role of the Substitut tackles (all solo), two PDs, and recorded his first career share hight duarter have and played on 65 snaps, recording four tackles (three solo) and one PD. Has had at least one PD in all five games this season...At Chicago (Oct. 17): Started and played on all 72 snaps, logging three solo tackles, and also recording a PD on a fourth-and-3 in the second quarter when Washington threatened at Green Bay's 27-yard line....At Arizona (Oct. 28): Logged six tackles (five solo), playing in all 59 snaps plaving in all 59 snaps.

### ERIC STOKES' NFL REGULAR-SEASON DEFENSIVE STATISTICS

_																											
							T.	ACKL	ES			IN	TERC	EP1	ION	S							ST	Ċ,		MI	SC
YEAR	TEAM	GP	GS T	ĸ	S	A	TFL	YDS	SK	YDS	QBH	NO	YDS	LG	TD	PD	FF	FR	TD	YDS	TK	S	A	FF	FR	S	Α
2021	Packers	8	63	30	23	7	0	0	0.0	0.0	0	1	0	0	0	9	0	0	0	0	0	0	0	0	0	0	0
NFL T	OTALS	8	6 3	80	23	7	0	0	0.0	0.0	0	1	0	0	0	9	0	0	0	0	0	0	0	0	0	0	0

DATE	OPPONENT	P/S	TK	SI	A SK	YDS	INT	PD	FF	FR	TD
09/12	at Saints	Р	0	0 (	0.0 0	0.0	0	1	0	0	0
09/20	Lions	Р	1	1 (	0.0 0	0.0	0	2	0	0	0
09/26	at 49ers	S	5	14	4 0.0	0.0	0	1	0	0	0
10/03	Steelers	S	8	8 (	0.0 0	0.0	1	2	0	0	0
10/10	at Bengals	S	4	3 .	1 0.0	0.0	0	1	0	0	0
10/17	at Bears	S	3	2 .	1 0.0	0.0	0	0	0	0	0
10/24	Washington	S	3	3 (	0.0 0	0.0	0	1	0	0	0
10/28	at Cardinals	S	6	5 '	1 0.0	0.0	0	1	0	0	0
2021 TOTALS 8-6		30	23	70.0	0.0	1	9	0	0	0	



Ht: 5-11 | Wt: 189 | Born: August 7, 1996 | NFL Games Played/Started: 45/15 | Acquired: FA-19

#### AT A GLANCE

- » Saw action in all 16 regular-season contests for the Packers in 2020 for the second straight season and set career highs in games started (10), tackles (40) and solo tackles (31) while also scoring his first touchdown. Also started both postseason contests and tied for the team lead with nine solo tackles and finished tied for No. 2 on the Packers with 12 total tackles. Played in all 16 regular-season games in 2019 for Green Bay, seeing time on defense and special teams, and started one of

- Prayed in all rolegular-season games in 2019 for Green Bay, seeing third on dense and special reality, and stated one of two playoff games he appeared in.
   In 2019, he posted 26 tackles (17 solo), an interception, a forced fumble, a QB hit and eight passes defensed on defense while returning three kickoffs for 48 yards (16.0 avg.) and adding two tackles on special teams.
   Originally entered the NFL as an undrafted free agent with Philadelphia in 2018 and spent the first seven weeks of the 2018 season on the Eagles' practice squad before being promoted to the active roster on Oct. 26, where he would appear in five appear in five names with one start

**2021 SEASON:** Has played in all eight games with four starts and has posted 12 tackles (nine solo), an INT and two PDS...At New Orleans (Sept. 12): Played 35 defensive snaps and logged one solo tackle...Vs. Detroit (Sept. 20): Played on 18 defensive snaps and had one assisted tackle...At San Francisco (Sept. 26): Played on 44 defensive snaps, recording a PD...Vs. Pittsburgh (Oct. 3): Started as the third CB and played 50 snaps, totaling three tackles (two solo)...At Cincinnati (Oct. 10): Started and played 50 snaps, totaling three tackles (two solo)...At Cincinnati (Oct. 10): Started and played 50 snaps, totaling three tackles (two solo)...At Cincinnati (Oct. 10): Started and played 50 snaps, totaling three tackles (two solo)...At Cincinnati (Oct. 10): Started and played on 51 snaps, recording his first INT of the season where he picked off Washington QB Taylor Heinicke in the fourth quarter (third INT of his career). Finished the game with four solo tackles, a PD and an INT....At Arizona (Oct. 28): Started as the third CB, playing on all 59 snaps and recording a tackle.

#### **REGULAR-SEASON COMPARISON: DEFENSIVE - KANSAS CITY CHIEFS**

			1	<b>FACKLES</b>								I	AISC	
DATE OPP	W/L	GP/GS	TOT	SOLO	ASST	SACK	YDS.	INT	TFL	PD	QBH	TD	FF	FR
10/27/19 GB @ KC	W	Р	0	0	0	0.0	0.0	0	0	1	0	0	0	0
TOTALS	1/0	1/0	0	0	0	0.0	0.0	0	0	1	0	0	0	0

#### **CHANDON SULLIVAN'S NFL REGULAR-SEASON DEFENSIVE STATISTICS**

							T/	CKLE	S			IN	TERC	EPT	101	IS							ST			MI	SC
YEAR	TEAM	GP	GS	TK	S	A	TFL	YDS	SK	YDS	QBH	NO	YDS	LG	TD	PD	FF	FR	TD	YDS	TK	S	Α	FF	FR	S	Α
2018	Eagles	5	1	7	7	0	0	0	0.0	0.0	0	0	0	0	0	0	0	0	0	0	0	0	0	0	0	0	0
2019	Packers	16	0	28	26	2	0	0	0.0	0.0	1	1	7	7	0	6	1	0	0	0	2	1	1	0	0	0	0
2020	Packers	16	10	40	31	9	0	0	0.0	0.0	0	1	7	7t	1	6	0	0	0	0	1	1	0	0	0	0	0
2021	Packers	8	4	12	9	3	0	0	0.0	0.0	0	1	0	0	0	2	0	0	0	0	1	1	0	0	0	0	0
NFL T	OTALS	45	15	87	73	14	0	0	0.0	0.0	1	3	14	7t	1	14	1	0	0	0	4	3	1	0	0	0	0

#### CHANDON SULLIVAN'S NFL POSTSEASON DEFENSIVE STATISTICS

							T	ACKL	ES			IN	TERC	EPT	101	IS							ST			MI	SC
YEAR	TEAM	GP	GS	TK	S	A	TFL	YDS	SK	YDS	QBH	NO	YDS	LG	TD	PD	FF	FR	TD	YDS	ΤK	S	Α	FF	FR	S	A
2019	Packers	2	1	1	1	0	0	0	0.0	0.0	0	0	0	0	0	0	0	0	0	0	0	0	0	0	0	0	0
2020	Packers	2	2	12	9	3	0	0	0.0	0.0	0	0	0	0	0	0	0	0	0	0	1	1	0	0	0	0	0
NFL T	DTALS	4	3	13	10	3	0	0	0.0	0.0	0	0	0	0	0	0	0	0	0	0	1	1	0	0	0	0	0

#### SINGLE-GAME HIGHS: DEFENSIVE

Total Tackles	6 at Chicago Bears, Jan 03, 2021	Interceptions	1 vs. Washington Fo
	6 vs. Jacksonville Jaguars, Nov 15, 2020		1 vs. Detroit Lions,
	1 more at 6.		1 more at 1.
Passes Defensed	2 vs. Detroit Lions, Sep 20, 2020	Interception Return Yards	7 vs. Detroit Lions,
	2 at Detroit Lions, Dec 29, 2019		7 at Dallas Cowboys
Forced Fumbles	1 vs. Chicago Bears, Dec 15, 2019	Special Teams Tackles	1 at Cincinnati Beng
			1 vs. Carolina Panth

Football Team. Oct 24, 2021 Sep 20, 2020 Sep 20, 2020 ys, Oct 06, 2019 gals, Oct 10, 2021

thers, Dec 19, 2020 ...2 more at 1

NFL debut: at Jacksonville, 10/28/18 First NFL start: vs. N.Y. Giants, 11/25/18 First NFL interception: at Dallas. 10/6/19 (D.Prescott)

Touchdowns (1): vs. Detroit, 9/20/20, 7-yard INT return (M.Stafford)

<u>CAREER TRANSACTIONS</u> 2018 - Selected by Philadelphia Eagles as undrafted free agent, May 11...Waived by Eagles, Sept. 2...Signed by Eagles to practice squad, Sept. 2...Signed from practice squad to active roster, Oct. 26...Waived by Eagles, Dec. 25...Signed by Eagles to practice squad, Dec. 26.

2019 - Re-signed by Eagles as reserve/future free agent, Jan. 14...Waived by Eagles, May 2...Signed by Green Bay Packers as free agent, May 6.

2021	GYO VEGO	LAR JEA	3014	( = =	<b>NOR</b>	EN,				
DATE	OPPONENT	P/S	TK S A	SK	YDS	INT	PD	FF	FR	TD
09/12	at Saints	Р	110	0.0	0.0	0	0	0	0	0
09/20	Lions	Р	101	0.0	0.0	0	0	0	0	0
09/26	at 49ers	Р	000	0.0	0.0	0	1	0	0	0
10/03	Steelers	S	321	0.0	0.0	0	0	0	0	0
10/10	at Bengals	S	220			0	0	0	0	0
10/17	at Bears	Р	000			0	0	0	0	0
10/24	Washington	S	440	0.0	0.0	1	1	0	0	0
10/28	at Cardinals	S	101	0.0	0.0	0	0	0	0	0
2021 T	OTALS	8-4	1293	0.0	0.0	1	2	0	0	0



- >> Played in all 32 regular-season games (one start) and all four postseason contests in 2019-20, contributing on defense (27 total tackles, 19 solo) and special teams (16 tackles) during the regular season.
- 33 Lead the Packers with 12 special teams tackles in 2020.
- » Joined LB Rashan Gary and G Elgton Jenkins as the only Green Bay rookies to play in all 16 games and both postseason contests in 2019.
- Played in 51 games with 32 starts for TCU (2014-18) and recorded 319 tackles (168 solo), the second most by a Horned Frog in the first 18 seasons of the tenure of head coach Gary Patterson.
   Tallied 14 games with 10-plus tackles from 2015-18, ranking No. 3 in the Big 12 over that time span (Kansas LB Joe Dineen,
- 22, and TCU LB Travin Howard, 17), according to sports-reference.com.

2021 SEASON: Has played in all eight games, logging four tackles (all solo) on defense and three tackles and a FR on special teams...At New Orleans (Sept. 12): Appeared on 21 special teams snaps, tied for the team high and logged a special teams tackle...Vs. Detroit (Sept. 20): Played 18 special teams snaps with an assisted special teams tackle...At San Francisco (Sept. 26): Appeared on 20 defensive snaps, filing in for the injured Krys Barnes (concussion) and had three tackles (all solo)...Vs. Pittsburgh (Oct. 3): Played on 20 defensive snaps, and 17 special teams snaps, recording one solo tackle...At Cincipnati (Oct. 10): Played on 22 special teams snaps...Vs. Washington (Oct. 24): Played on 14 special teams snaps..., At Cincipnati (Oct. 17): Played on 15 exclat teams snaps..., At Arizona (Oct. 28): Recovered a fumble (first of NFL career) on a muffed punt from Arizona returner Rondale Moore at Arizona's Avard line. at Arizona's 3-yard line. The turnover led to a Green Bay field goal.

TY S	UMMER	S' NFL REG	GULA	١R	- <b>S</b> I	E/	\SO	N D	EFE	INS	IVE :	ST/	ATIS	<b>TI</b>	CS												
				_		_	T/	ACKL	ES			IN	TERC	EPT	'ION	S							ST			MIS	SC
YEAR	TEAM	GP	GS 1	TK	S	A	TFL	YDS	SK	YDS	QBH	NO	YDS	LG	TD	PD	FF	FR	TD	YDS	TK	S	Α	FF	FR	S	Α
2019	Packers	16	0	0	0	0	0	0	0.0	0.0	0	0	0	0	0	0	0	0	0	0	4	2	2	0	0	0	0
2020	Packers	16	1 2	27	19	8	0	0	0.0	0.0	0	0	0	0	0	1	0	0	0	0	12	8	4	0	0	0	0
2021	Packers	8	0	4	4	0	0	0	0.0	0.0	0	0	0	0	0	0	0	0	0	0	3	2	1	0	1	0	0
NFL T	DTALS	40	1	31	23	8	0	0	0.0	0.0	0	0	0	0	0	1	0	0	0	0	19	12	7	0	1	0	0

# TY SUMMERS' NFL POSTSEASON DEFENSIVE STATISTICS

						1	ACKL	.ES			IN	ITERC	EPT	10N	S							<b>S</b> 1	<b>,</b>		MI	SC
YEAR	TEAM	GP	GS	ΤK	S A	TFL	YDS	SK	YDS	QBH	NO	YDS	LG	TD	PD	FF	FR	TD	YDS	TK	S	Α	FF	FR	S	Α
2019	Packers	2	0	0	0 0	0	0	0.0	0.0	0	0	0	0	0	0	0	0	0	0	2	0	2	0	0	0	0
2020	Packers	2	0	2	2 0	1	1	0.0	0.0	0	0	0	0	0	0	0	0	0	0	1	1	0	0	0	0	0
NFL T	OTALS	4	0	2	2 0	1	1	0.0	0.0	0	0	0	0	0	0	0	0	0	0	3	1	2	0	0	0	0

### SINGLE-GAME HIGHS: DEFENSIVE

Total Tackles 9 at New Orleans Saints, Sep 27, 2020 7 vs. Atlanta Falcons, Oct 05, 2020 1 vs. Tennessee Titans, Dec 27, 2020 Passes Defensed

Special Teams Tackles

3 vs. Carolina Panthers, Dec 19, 2020 2 vs. Tennessee Titans, Dec 27, 2020 ...1 more at 2.

NFL debut: at Chicago, 9/5/19 First NFL start: vs. Atlanta, 10/5/20

CAREER TRANSACTIONS 2019 - Selected by Green Bay Packers in the seventh round (226th overall) of '19 NFL Draft, April 27...Signed first contract, May 3.

DATE	OPPONENT	P/S	TK S A	SK	YDS	INT	PD	FF	FR	TD
09/12	at Saints	Р	000	0.0	0.0	0	0	0	0	0
09/20	Lions	Р	000	0.0	0.0	0	0	0	0	0
09/26	at 49ers	Р	330	0.0	0.0	0	0	0	0	0
10/03	Steelers	Р	110	0.0	0.0	0	0	0	0	0
10/10	at Bengals	Р	000	0.0	0.0	0	0	0	0	0
10/17	at Bears	Р	000	0.0	0.0	0	0	0	0	0
10/24	Washington	Р	000	0.0	0.0	0	0	0	0	0
10/28	at Cardinals	Р	000	0.0	0.0	0	0	0	0	0
2021 T	OTALS	8-0	440	0.0	0.0	0	0	0	0	0



Ht: 6-1 | Wt: 220 | Born: December 21, 1995 | NFL Games Played/Started: 21/1 | Acquired: FA-19

#### AT A GLANCE

- » Appeared in 15 games with one start in 2020, posting five receptions for 66 yards (13.2 avg.) and a TD, one carry for 9 yards, three tackles on special teams and nine kickoff returns for 167 yards (18.6 avg.).
- With injuries to WRs Davante Adams and Allen Lazard, made his first career start in Week 4 vs. Atlanta, posting a 20-yard reception on a fourth down to set up a Green Bay TD late in the first half.
- » Spent the entire 2019 season on Green Bay's practice squad. Originally signed with the Packers on July 7, 2019, after a brief stint with Tampa Bay in May 2019 as an undrafted free agent.
  » Played in 45 games with 30 starts at Ferris State (2015-18) and posted 121 receptions for 2,091 yards (17.3 avg.) and 12 TDs,
- Played in 45 games with 30 starts at Ferris State (2015-18) and posted 121 receptions for 2,091 yards (17.3 avg.) and 12 TDs, finishing his career ranked No. 7 in school history in receiving yards.
   Earned first-team All-Great Lakes Intercollegiate Athletic Conference honors as a junior in 2017 atter he led the team in
- Description 2012 Search 201
- Posted 47 receptions for a career-high and team-leading 1,017 yards (21.6 avg.) and five TDs as a sophomore in 2016 for a Ferris State team that advanced to the national semifinals.

#### MALIK TAYLOR'S NFL REGULAR-SEASON RUSHING/RECEIVING STATISTICS

					RECI	EIVING				RUS	SHING		
DATE	TEAM	GP	GS	NO.	YDS.	AVG.	LG	TD	NO.	YDS.	AVG.	LG	TD
2020	Packers	15	1	5	66	13.2	26	1	1	9	9.0	9	0
2021	Packers	6	0	2	14	7.0	7	0	0	0	0.0	0	0
NFL T	OTALS	21	1	7	80	11.4	26	1	1	9	9.0	9	0

#### MALIK TAYLOR'S NFL POSTSEASON RUSHING/RECEIVING STATISTICS

					REC	EIVING				RUS	SHING		
DATE	TEAM	GP	GS	NO.	YDS.	AVG.	LG	TD	NO.	YDS.	AVG.	LG	TD
2020	Packers	2	0	0	0	0.0	0	0	0	0	0.0	0	0
NFL T	DTALS	2	0	0	0	0.0	0	0	0	0	0.0	0	0

## MALIK TAYLOR'S NFL REGULAR-SEASON RETURN STATISTICS

			KICKOFI	F RETURNS	3				PUNT RETU	JRNS		
DATE	TEAM	RET.	YDS.	AVG.	LG	TD	NO.	FC	YDS.	AVG.	LG	TD
2020	Packers	9	167	18.6	24	0	0	0	0	0.0	0	0
2021	Packers	0	0	0.0	0	0	0	0	0	0.0	0	0
NFL T	OTALS	9	167	18.6	24	0	0	0	0	0.0	0	0

### MALIK TAYLOR'S NFL POSTSEASON RETURN STATISTICS

			KICKOFF	RETURNS					PUNT RETU	JRNS		
DATE	TEAM	RET.	YDS.	AVG.	LG	TD	NO.	FC	YDS.	AVG.	LG	TD
2020	Packers	2	43	21.5	26	0	0	0	0	0.0	0	0
NFL TO	DTALS	2	43	21.5	26	0	0	0	0	0.0	0	0

# SINGLE-GAME HIGHS: RUSHING/RECEIVING

Rush Attempts	1 at San Francisco 49ers, Nov 05, 2020	Kickoff Returns	4 at Chicago Bears, Jan 03, 2021
Rushing Yards	9 at San Francisco 49ers, Nov 05, 2020		2 vs. Tennessee Titans, Dec 27, 2020
Longest Runs	9 at San Francisco 49ers, Nov 05, 2020		1 more at 2.
Receptions	2 at New Orleans Saints, Sep 12, 2021	Kickoff Return Yards	79 at Chicago Bears, Jan 03, 2021
	2 at Houston Texans, Oct 25, 2020		45 vs. Philadelphia Eagles, Dec 06, 2020
Receiving Yards	26 vs. Minnesota Vikings, Nov 01, 2020	Longest Kickoff Return	24 vs. Tennessee Titans, Dec 27, 2020
	20 vs. Atlanta Falcons, Oct 05, 2020		23 at Chicago Bears, Jan 03, 2021
Longest Receptions	26 vs. Minnesota Vikings, Nov 01, 2020		1 more at 23.
	20 vs. Atlanta Falcons, Oct 05, 2020	Special Teams Tackles	1 at Arizona Cardinals, Oct 28, 2021
Receiving TDs	1 at Houston Texans, Oct 25, 2020		1 at Cincinnati Bengals, Oct 10, 2021
All-Purpose Yards	79 at Chicago Bears, Jan 03, 2021		3 more at 1.
	59 vs. Philadelphia Eagles, Dec 06, 2020	Miscellaneous Tackles	1 vs. Minnesota Vikings, Nov 01, 2020
		Most TDs	1 at Houston Texans, Oct 25, 2020
		Kickoff Return Average	19.8 at Chicago Bears, Jan 03, 2021

NFL debut: at Minnesota, 9/13/20 First NFL start: vs. Atlanta, 10/5/20 First NFL reception: vs. Atlanta, 10/5/20 (20 yards, A.Rodgers) First NFL TD reception: at Houston, 10/25/20 (1 yards, A.Rodgers)

CAREER TRANSACTIONS 2019 - Signed by Tampa Bay Buccaneers as undrafted free agent, May 10...Waived by Buccaneers, May 13...Signed by Green Bay Packers, July 7...Waived by Packers, Aug. 31...Signed by Packers to practice squad, Sept. 1. 2020 - Re-signed by Packers as exclusive-rights free agent, May 21.

		, i		REC	EIVING				RUS	SHING		
DATE	OPPONENT	P/S	NO.	YDS.	AVG.	LG	TD	NO.	YDS.	AVG.	LG	TD
09/12	at Saints	Р	2	14	7.0	7	0	0	0	0.0	0	0
09/20	Lions	Р	0	0	0.0	0	0	0	0	0.0	0	0
09/26	at 49ers	Р	0	0	0.0	0	0	0	0	0.0	0	0
10/03	Steelers	Р	0	0	0.0	0	0	0	0	0.0	0	0
10/10	at Bengals	Р	0	0	0.0	0	0	0	0	0.0	0	0
10/17	at Bears					RESI	ERVE/C	OVID-19	9			
10/24	Washington		RESERVE/COVID-19						9			
10/28	at Cardinals	Р	0	0	0.0	0	0	0	0	0.0	0	0
2021 TOT	ALS	6-0	2	14	7.0	7	0	0	0	0.0	0	0



Last name is pronounced TUN-yin.

- Tied the single-season franchise record (Paul Coffman, 1984) for the most TD receptions by a tight end with 11 last season, which was also tied with Chiefs TE Travis Kelce for the league lead among TEs.
- 33 Became the first Green Bay TE to lead the NFL in TD receptions since Bubba Franks in 2002 (tied for No. 1 with seven).
- <sup>w</sup> Becardie the first Green Bay 1E to fead the NFL in 1D receptions since Bubba Franks in 2002 (fied n No. 1 Will Seven).
   <sup>w</sup> Posted career highs for receptions (52) and receiving yards (586) in 2020, joining Orffman (54-814-11 in 1983) as the only TEs in team history to register 45-plus catches, 500-plus receiving yards and nine-plus receiving TDs in a season.
   <sup>w</sup> Registered a TD catch in five straight games last season (Weeks 11-15), the longest streak by a TE in franchise history.
   <sup>w</sup> Joined the Packers in December 2017 and spent the final four weeks that season on Green Bay's practice squad. Originally entered the NFL with the Detroit Lions in May 2017 as an undrafted free agent.
   <sup>w</sup> Played WR for his final three seasons at Indiana State, where the finished as the school's leader in career TD receptions (20), single-season TD receptions (10, 2016) and most consecutive games with a reception (21, 2015-16).

**2021 SEASON:** Has played in all eight games with five starts and has posted 18 receptions for 204 yards (11.3 avg.) and two TDS...Was placed on injured reserve (knee) on Nov. 1...At New Orleans (Sept. 12): Appeared on 28 plays on offense and posted two receptions for 8 yards (4.0 avg.)...Ws. Detroit (Sept. 20): Played 28 snaps on offense and posted three receptions for 52 yards (17.3 avg.) and two avg.), highlighted by a 22-yard TD grab early in the third quarter...At San Francisco (Sept. 26): Started and played 66 of 63 snaps, hauling in a 6-yard reception and also drawing a 24-yard pass interference on LB Fred Warner to convert a third down late in the third quarter...At San Francisco (Sept. 26): Started and played 56 of 72 snaps, posting two receptions for 8 yards (4.0 avg.)...At Chicago (Oct. 17): Started and played 36 of 64 snaps, hauling in one pass for 8 yards (8.0 avg.)...At Chicago (Oct. 17): Started and played 36 of 64 snaps, hauling in one pass for 8 yards (8.0 avg.)...At Chicago (Oct. 17): Started and played 36 of 64 snaps, hauling in one pass for 8 yards (8.0 avg.)...At Chicago (Oct. 17): Started and played 36 of 64 snaps, hauling in one pass for 8 yards (8.0 avg.)....At Chicago (Oct. 17): Started and played 37 snaps, recording two catches for 10 yards (5.0 avg.)....Vs. Washington (Oct. 24): Started and played 38 snaps, finishing with a season-high four receptions for a season-best 63 yards (15.3 avg.), and a TD. Early in the third quarter, made a 20-yard TD grab to give the Packers a 21-7 lead....At Arizona (Oct. 28): Played 35 snaps and hauled in three passes for 49 yards (15. avg.), havg. Snaps and share a strate in the third quarter the leaders a strate inte third quarter the 18 avg. highlighted by a 33-yard grab to the Arizona 21 late in the third quarter the 19 avg. the 33-yard catch and did not return.

### **ROBERT TONYAN'S NFL REGULAR-SEASON RECEIVING STATISTICS**

				RECEIVING									
DATE	TEAM	GP	GS	NO.	YDS.	AVG.	LG	TD					
2018	Packers	16	1	4	77	19.3	54t	1					
2019	Packers	11	1	10	100	10.0	28	1					
2020	Packers	16	8	52	586	11.3	45	11					
2021	Packers	8	5	18	204	11.3	33	2					
NFL T	OTALS	51	15	84	967	11.5	54t	15					

#### ROBERT TONYAN'S NFL POSTSEASON RECEIVING STATISTICS

	RECEIVING								
DATE	TEAM	GP	GS	NO.	YDS.	AVG.	LG	TD	
2019	Packers	2	0	0	0	0.0	0	0	
2020	Packers	2	0	8	82	10.3	33	1	
NFL T	OTALS	4	0	8	82	10.3	33	1	

### SINGLE-GAME HIGHS: RECEIVING

Receptions	6 vs. Atlanta Falcons, Oct 05, 2020 5 at Detroit Lions, Dec 13, 2020	All-Purpose Yards	98 vs. Atlanta Falcons, Oct 05, 2020 79 vs. Minnesota Vikings, Nov 01, 2020
	4 more at 5.	Special Teams Tackles	1 at Chicago Bears, Dec 16, 2018
Receiving Yards	98 vs. Atlanta Falcons, Oct 05, 2020	Most TDs	3 vs. Atlanta Falcons, Oct 05, 2020
	79 vs. Minnesota Vikings, Nov 01, 2020		1 vs. Washington Football Team, Oct 24, 2021
Longest Receptions	54t at Seattle Seahawks, Nov 15, 2018		11 more at 1.
	45 vs. Minnesota Vikings, Nov 01, 2020	Receiving Average	17.3 vs. Detroit Lions, Sep 20, 2021
Receiving TDs	3 vs. Atlanta Falcons, Oct 05, 2020		16.3 at Arizona Cardinals, Oct 28, 2021
	1 vs. Washington Football Team, Oct 24, 2021		1 more at 16.3.
	11 more at 1.		

NFL debut: vs. Chicago, 9/9/18 First NFL start: vs. Detroit. 12/30/18

First NFL reception/touchdown: at Seattle, 11/15/18 (54 yards, A.Rodgers)

CAREER TRANSACTIONS 2017 - Signed by Detroit Lions as undrafted free agent, May 16...Waived by Lions, Sept. 2...Signed by Green Bay Packers to practice squad, Dec. 5.

2018 - Re-signed by Packers as reserve/future free agent, Jan. 2.

2019 - Re-signed by Packers as exclusive-rights free agent, April 8.

2020 - Re-signed by Packers as exclusive-rights free agent, April 24.

2021 - Re-signed by Packers as restricted free agent, May 27.

			REC	EIVING		
DATE OPPONENT	P/S	NO.	YDS.	AVG.	LG	TD
09/12 at Saints	Р	2	8	4.0	5	0
09/20 Lions	P	3	52	17.3	22t	1
09/26 at 49ers	S	1	6	6.0	6	0
10/03 Steelers	S	2	8	4.0	6	0
10/10 at Bengals	S	1	8	8.0	8	0
10/17 at Bears	S	2	10	5.0	6	0
10/24 Washington	S	4	63	15.8	25	1
10/28 at Cardinals	Р	3	49	16.3	33	0
2021 TOTALS	8-5	18	204	11.3	33	2



Ht: 6-5 | Wt: 310 | Born: October 17, 1991 | NFL Games Played/Started: 78/63 | Acquired: UFA [Den.]-19

#### AT A GLANCE

- » Has played in 78 games with 63 starts during his career and has started games at four different positions (34 at right quard. 16 at right tackle, eight at left guard, five at left tackle). Helped the Packers rank tied for No. 2 in the NFL in sacks allowed (21) in 2020, the fourth fewest by Green Bay in a 16-game
- 33 season, and was part of a line that allowed one sack or zero sacks in a league-best 13 games. Started a career-high 16 games for Green Bay in 2019, opening every game at RG in his first season with the Packers.
- 33 Appeared on 99.8 percent of the offensive snaps, the highest percentage on the team in '19. Appeared in 20 games with 11 starts for Denver from 2016-18, including 16 games played with 11 starts for the Broncos in
- 33
- »
- Played in 20 games with 14 starts for the Miami Dolphins from 2014-16, including a 2015 campaign that saw him start 12 games (all at RG). Was selected by the Dolphins in the third round (No. 67 overall) of the 2014 NFL Draft, the highest-drafted offensive lineman to that point out of North Dakota State.

2021 SEASON: Has started all eight games at RT...At New Orleans (Sept. 12): Started at RT and played all 57 snaps...Vs. Detroit 2021 SEASUM: Has started all eight games at HI...At New Urleans (Sept. 12): Started at HI and played all 5/ snaps...Vs. Detroit (Sept. 20): Started at HT and played all 65 snaps, protecting (DB Aaron Rodgers as he connected on 22 of 27 passes for 255 yards and four TDs with no INTs (145.6 rating)...At San Francisco (Sept. 26): Started at H and played all 65 snaps, protecting Rodgers as he convected on 22 of 27 passes for 255 yards was sacked just once on the evening and as he completed 23 of 35 passes for 261 yards and two TDs (113.7 strating)...Vs. Pittsburgh (Oct. 3): Started and played all 72 snaps, helping to clear the way for the Packers' season-high 131 rushing yards on 33 carries (4.0 avg.). Protected Rodgers as he threw for 248 yards and two TDs on 20-of-36 passing...At Cincinnati (Oct. 10): Started and played all 64 snaps, helping the offense produce a 300-yard passer (Rodgers, 344), a 200-yard receiver (Davante Adams, 206) and a 100-yard rusher (Aaron Jones, 103) in the same game for the first time in team history as the Packers posted a season-high 466 total yards of offense...At Chicago (Oct. 17): Started at RT and played all 165 snaps, helping clear the way for 195 yards and two TDs (128.0 rating)...Vs. Washington (Oct. 20): Started at RT and played all 65 snaps, helping the offense for 195 yards and two TDs (128.0 rating)...Vs. Washington (Oct. 24): Started at RT and played all 56 snaps, protecting Rodgers as he three vor 727 yards and three TDS with no INTs (127.6 rating)...At Arizona (Oct. 28): Started at RT and played all 73 snaps, protecting Rodgers as he was sacked just once on the evening as the Packers racked up 151 rushing yards on 34 carries (4.4 avg.).

BILL	Y TURNE	R'S NFL	REGU	LAR-SEASON STATISTICS	
DATE	TEAM	GP	GS		
2014	Dolphins	2	0		
2015	Dolphins	13	12		
2016	Dolphins	5	2		
2016	Broncos	3	0		
2016	TOTAL	8	2		
2017	Broncos	1	0		
2018	Broncos	16	11		
2019	Packers	16	16		
2020	Packers	14	14		
2021	Packers	8	8		
NFL TO	TALS	78	63		

BILL	Y TURNE	R'S NFL	POSTS	SEASON STATISTICS
DATE	TEAM	GP	GS	
2019	Packers	2	2	
2020	Packers	2	2	
NFL T	OTALS	4	4	

NFL debut: vs. Minnesota, 12/21/14 First NFL start: at Tennessee, 10/18/15

#### CAREER TRANSACTIONS

CAREER TRANSACTIONS 2014 - Selected by Miami Dolphins in the third round (67th overall) of '14 NFL Draft, May 9...Signed first contract, July 19. 2016 - Waived by Dolphins, Oct. 11...Claimed off waivers by Baltimore Ravens, Oct. 12...Waived by Ravens, Oct. 15...Claimed off waivers by Denver Broncos, Oct. 17.

2017 - Placed on injured reserve (hand), Oct. 17.

2018 - Re-signed by Broncos as unrestricted free agent, March 17. 2019 - Signed by Green Bay Packers as unrestricted free agent, March 14.



- First name is pronounced mar-KWEZ
- » Led the NFL with an average of 20.9 yards per catch last season (33-690), the first Packer to lead the league in that category (min. two rec. per team game) since WR James Lofton (22.0) in 1984.

- mm. two rec. per team game) since WH James Lofton (22.0) in 1984.
  Has averaged 17.5 yards per catch since entering the league in 2018, No. 3 in the NFL over that span.
  Ranks No. 1 in the NFL with three TD receptions of 70-plus yards since 2019 and ranks No. 4 in the league in receptions of 40-plus yards (16) and tied for No. 4 in receiving TDs of 40-plus yards (seven) since 2018.
  His 15 receptions of 40-plus yards from 2018-20 were the second most by a Packer in his first three seasons among players whose careers began in the last 40 years, trailing only WR Greg Jennings (17).
  Is one of only three players in franchise history (WR Boyd Dowler and Lotton) to register 25-plus receptions and an average of 15-plus yards per catch in each of his first three NFL seasons.
  Has three career games with 100-plus receiving yards on three or fewer catches, the most in the NFL since 2018 and tied for the most in team in team.
- the most in team history
- Posted 38 catches for 581 vards and two TDs in 2018, an average of 15.3 yards per catch that was the top mark posted by a Green Bay rookie (min. 25 rec.) since Lofton (17.8 in 1978).

2021 SEASON: Has started all three games he has played in and has recorded six catches for 76 yards (12.7 avg.) and a TD...Was placed on injured reserve (hamstring) on Oct. 2...At New Orleans (Sept. 12): Started and played 36 of 57 snaps, posting three receptions for 17 yards (5.7 avg.)...Vs. Detroit (Sept. 20): Started and appeared on 43 of 65 snaps...At Sam Francisco (Sept. 26): Started and played 40 f 63 snaps, hauling in three passes for 59 yards (17.7 avg.) and a TD...Has marter, came out of the slot and got behind S Jaquiski Tartt to make a 47-yard reception to the San Francisco 19. Early in the fourth quarter, caught a 12-yard TD pass from QB Aaron Rodgers to put the Packers up, 24-14, getting behind CB Deommodore Lenoir to make the grab in the corner of the end zone. Left the game in the fourth quarter (hamstring).

## PEGULAR-SEASON COMPARISON: RECEIVING - KANSAS CITY CHIEFS

DATE	OPP	W/L	GP/GS	REC	YDS.	AVG.	TD	LG	TGTS	YAC
10/27/19	GB @ KC	W	S	1	4	4.0	0	4	2	1
TOTALS		1/0	1/1	1	4	4.0	0	4	2	1

MAR	QUEZ VA	LDES-SC	ANTL	ING'S N	IFL REG	ULAR-S	EASO	N RUS	6HING/R	ECEIVI	NG STA	TISTIC	:s
					REC	EIVING				RUS	SHING		
DATE	TEAM	GP	GS	NO.	YDS.	AVG.	LG	TD	NO.	YDS.	AVG.	LG	TD
2018	Packers	16	10	38	581	15.3	60	2	2	29	14.5	21	0
2019	Packers	16	10	26	452	17.4	74t	2	2	9	4.5	9	0
2020	Packers	16	12	33	690	20.9	78t	6	4	13	3.3	9	0
2021	Packers	3	3	6	76	12.7	47	1	0	0	0.0	0	0
NFL T	DTALS	51	35	103	1.799	17.5	78t	11	8	51	6.4	21	0

ARQUEZ VALDES-SCANTLING'S NFL POSTSEASON RUSHING/RECEIVING STATISTICS

					REC	EIVING				RUS	SHING		
DATE	TEAM	GP	GS	NO.	YDS.	AVG.	LG	TD	NO.	YDS.	AVG.	LG	TD
2019	Packers	2	0	1	8	8.0	8	0	0	0	0.0	0	0
2020	Packers	2	2	8	148	18.5	50t	1	0	0	0.0	0	0
NFL T	OTALS	4	2	9	156	17.3	50t	1	0	0	0.0	0	0

# SINGLE-GAME HIGHS: RUSHING/RECEIVING

Rush Attempts	2 vs. Arizona Cardinals, Dec 02, 2018	Longest Receptions	78t vs. Jacksonville Jaguars, Nov 15, 2020
	1 at Chicago Bears, Jan 03, 2021		74t vs. Oakland Raiders, Oct 20, 2019
	5 more at 1.	Receiving TDs	2 at San Francisco 49ers, Nov 05, 2020
Rushing Yards	29 vs. Arizona Cardinals, Dec 02, 2018		1 at San Francisco 49ers, Sep 26, 2021
	9 at Houston Texans, Oct 25, 2020		8 more at 1.
	1 more at 9.	All-Purpose Yards	149 vs. Jacksonville Jaguars, Nov 15, 2020
Longest Runs	21 vs. Arizona Cardinals, Dec 02, 2018		133 vs. Oakland Raiders, Oct 20, 2019
	9 at Houston Texans, Oct 25, 2020	Receiving Average	37.3 vs. Jacksonville Jaguars, Nov 15, 2020
	1 more at 9.		34.3 vs. San Francisco 49ers, Oct 15, 2018
Receptions	7 at Detroit Lions, Oct 07, 2018		
	6 at Detroit Lions, Dec 13, 2020		
	2 more at 6.		
Receiving Yards	149 vs. Jacksonville Jaguars, Nov 15, 2020		
	133 vs. Oakland Raiders, Oct 20, 2019		

100-YAI	RD RECEIVING	GAMES (4): R	EGULAR-SEASO	N		
DATE	TEAM	NO.	YDS.	AVG.	LG	TD
10/15/18	49ERS	3	103	34.3	60	0
11/04/18	at Patriots	3	101	33.7	51	0
10/20/19	RAIDERS	2	133	66.5	74t	1
11/15/20	JAGUARS	4	149	37.3	78t	1
100-YA	RD RECEIVING	GAMES (1): P	OSTSEASON			
DATE	TEAM	NO.	YDS.	AVG.	LG	TD
01/24/21	BUCCANEERS	4	115	28.8	50t	1

NFL debut: vs. Chicago, 9/9/18 First NFL start: vs. Buffalo, 9/30/18 First NFL reception: vs. Minnesota, 9/16/18 (3 yards, A.Rodgers) First NFL TD reception: at Detroit, 10/7/18 (3 yards, A.Rodgers)

CAREER TRANSACTIONS 2018 - Selected by Green Bay Packers as third of three choices in the fifth round (174th overall) of '18 NFL Draft, April 28 (free agency compensatory pick)...Signed first contract, May 7.

	RECEIVING											
DATE OPPONENT	P/S	NO.	YDS.	AVG.	LG	TD						
09/12 at Saints	S	3	17	5.7	10	0						
09/20 Lions	S	0	0	0.0	0	0						
09/26 at 49ers	S	3	59	19.7	47	1						
10/03 Steelers	3 Steelers INJURED RESERVE											
10/10 at Bengals			INJURED	RESER	/E							
10/17 at Bears			INJURED	RESER	/E							
10/24 Washington			INJURED	RESER	/E							
10/28 at Cardinals			INJURED	RESER	/E							
2021 TOTALS	3-3	6	76	12.7	47	1						



- » Signed to the active roster by Green Bay on Nov. 2.
   » Joined the Packers' practice squad on Sept. 2.
   » Signed with the Los Angeles Rams during the 2021 offseason, but was released on Aug. 26.
   » Originally signed with the Detroit Lions in May 2020 as an undrafted free agent and spent the entire season on their practice squad.
- In four seasons at lowa State, he did not miss a single game in his career (51 total) while handling all snapping duties.



Ht: 6-1 | Wt: 188 | Born: February 20, 1996 | NFL Games Played/Started: 53/20 | Acquired: T-21 (via NYG)

#### AT A GLANCE

Has played in 52 games with 20 starts in three-plus NFL seasons.

Totals include 106 tackles (75 solo), one interception, 12 passes defensed, one forced fumble and 12 special teams tackles. In his lone season with the Giants (2020), played in all 16 games with a career-high 10 starts and contributed 47 tackles (28 solo), a half-sack, five passes defensed and one forced fumble.

2021 SEASON: Has played in all eight games, starting one...Has logged six tackles (five solo) on defense and three tackles on special teams...At New Orleans (Sept. 12): Made his Green Bay debut, playing six defensive snaps and recording a solo tackle. Also played 21 snaps on special teams, tied for the team high...Vs. Detroit (Sept. 20): Played on 18 special teams snaps...At San Francisco (Sept. 26): Played on 21 snaps on special teams...Vs. Detroit (Sept. 26): Played on 18 special teams snaps...At San Francisco (Sept. 26): Played on 21 snaps on special teams...Vs. Pittsburgh (Oct. 3): Saw an increased workload on defense, filling in for an injured Jaire Alexander (shoulder). Played 18 defensive snaps, totaling three tackles (two solo), while also adding two tackles on special teams...At Cincinnati (Oct. 10): Played on 26 defensive snaps and logged one solo tackle. Also had a tackle on special teams...At Cincinnati (Oct. 10): Played on 26 defensive snaps and logged one solo tackle. Also had a tackle on special teams... Spectra Cantib And Chicago (Oct. 17): Made his first start as a Packer, opening in place of CB Kevin King (shoulder), and played on nine defensive snaps...Vs. Washington (Oct. 24): Played on 14 defensive snaps and logged a solo tackle. Also appeared on 13 special teams snaps...Al Arizona (Oct. 28): Played on 18 pecial teams snaps.

#### **REGULAR-SEASON COMPARISON: DEFENSIVE - KANSAS CITY CHIEFS**

TACKLES											I	MISC				
DATE OPP	W/L	GP/GS	TOT	SOLO	ASST	SACK	YDS.	INT	TFL	PD	QBH	TD	FF	FR		
12/15/19 DEN @ KC	L	S	3	2	1	0.0	0.0	0	0	1	0	0	0	0		
TOTALS	0/1	1/1	3	2	1	0.0	0.0	0	0	1	0	0	0	0		

ISAA	C YIADO	M'S NFL F	REG	UL/	٩R	-SI	AS	ON	DE	FEN	SIVI	E S'	ТАТ	IST	ГІС	S											
							TA	CKLE	S			IN	TERC	EPT	101	IS							ST			MIS	SC
YEAR	TEAM	GP	GS	TK	S	A	TFL	YDS	SK	YDS	QBH	NO	YDS	LG	TD	PD	FF	FR	TD	YDS	ΤK	S	Α	FF	FR	S	A
2018	Broncos	13	1	17	14	3	0	0	0.0	0.0	0	1	4	4	0	3	0	0	0	0	3	3	0	0	0	0	0
2019	Broncos	16	8	38	28	10	1	9	0.0	0.0	0	0	0	0	0	4	0	0	0	0	5	4	1	0	0	0	0
2020	Giants	16	10	45	28	17	0	0	0.5	7.5	1	0	0	0	0	5	1	0	0	0	1	1	0	0	0	0	0
2021	Packers	8	1	6	5	1	0	0	0.0	0.0	0	0	0	0	0	0	0	0	0	0	3	3	0	0	0	0	0
NFL TO	DTALS	53	20	106	75	31	1	9	0.5	7.5	1	1	4	4	0	12	1	0	0	0	12	11	1	0	0	0	0

**Tackles For Loss** 

Interception Return Yards

Special Teams Tackles

Interceptions

1 vs. Chicago Bears, Sep 15, 2019

1 vs. Los Angeles Chargers, Dec 30, 2018

4 vs. Los Angeles Chargers, Dec 30, 2018

2 vs. Pittsburgh Steelers, Oct 03, 2021 1 at Chicago Bears, Sep 20, 2020 ....8 more at 1.

#### SINGLE-GAME HIGHS: DEFENSIVE

Total Tackles	8 vs. Tampa Bay Buccaneers, Nov 02, 2020
	8 vs. San Francisco 49ers, Sep 27, 2020
	1 more at 8.
Sacks	0.5 at Washington, Nov 08, 2020
Passes Defensed	2 at Seattle Seahawks, Dec 06, 2020
	2 vs. Oakland Raiders, Dec 29, 2019
Forced Fumbles	1 at Los Angeles Rams, Oct 04, 2020

NFL debut: at Baltimore, 9/23/2018 First NFL start: at San Francisco, 12/9/2018 First NFL INT: vs. L.A. Chargers, 12/30/2018 (P. Rivers)

#### CAREER TRANSACTIONS

- Originally a third-round (99th pick overall) draft choice by the Denver Broncos in 2018.

- Traded to the Giants for a seventh-round draft choice on Sept. 3, 2020.
- Acquired from Giants for CB Josh Jackson on Aug 18, 2021.

2021	GAG REGU	LAK SEA	JUN	( 24	1UN	EKS	)			
DATE	OPPONENT	P/S	TK S A	SK	YDS	INT F	Ď	FF	FR	TD
09/12	at Saints	Р	110			0	0	0	0	0
09/20	Lions	Р	000			0	0	0	0	0
09/26	at 49ers	Р	000	0.0	0.0	0	0	0	0	0
10/03	Steelers	Р	321			0	0	0	0	0
10/10	at Bengals	Р	110	0.0	0.0	0	0	0	0	0
10/17	at Bears	S	000			0	0	0	0	0
10/24	Washington	Р	110	0.0	0.0	0	0	0	0	0
10/28	at Cardinals	Р	000			0	0	0	0	0
2021 1	OTALS	8-1	651	0.0	0.0	0	0	0	0	0

# 24 GVC DECILLAD SEASON (DACKEDS)